Dractical Wireless amateur radio & more! MFJ SUPER HI-9 LOOP light Results Freezing In Beijing The G3SWH Report





PLC Ask for leaflet on the fabulous Kachina

Main Road, Hockley, Essex. SS5 4QS

Open Mon-Sat 9.00AM - 5,30PM

Military quality fully PC controlled HF Rig.

Web Site:- http://www.waters-and-stanton.co.uk

Read the latest Hot News on our Web Orders: 0500 73 73 88

01702 206835

Enquiries 01702 206835 01702 204965

01702 205843 E-mail

sales@wsplc.demon.co.uk

W&S


UK's Best Prices?

Even Lower Than our Advert -- on some items!



Call Us Now ISO 9002 4 Engineers 10 Days Approval

Just Published 1999 Catalogue & Product Guide



240 Pages Full Colour Crammed with Products Almost 2000 items £3.95 post paid. Full refund if not delighted



SSB - FM - CW - AM

100W 1.8 - 54MHz

IC-706 M

Fitted FREE



Your last chance to Purchase at This Price

- * Complete coverage HF & VHF * DSP Filter Option Fitted * Detachable Front Panel
- * General coverage Receiver * Spectrum Scope * 102 Memories * Alphanumeric Display * Digital Peak Metering * Tx Compression * CTCSS & 1750Hz Tone

Inbeatable imited stock at these prices! brand new stock with 2 year warranty.



FT-11R 2m Handy

144 - 146MHz FM Two independent VFOs 151 channels or 75 Alphanumeric 7 channel steps

4 power levels 5W @ 9.6V DC

5W @ 9.6V DC Alphanumeric DTMF CTCSS (optional) Automatic batt. saver 4 - 12V DC 57 x 102 x 25.5 280g (approx) Nicad and charger

FT-290RII 2m Multi-mode Portable



14 - 146MHz VI, SSB (LSB,USB), CW 5W RF output VI Steps: 12.5,25, 50KHz SB/CW: 25, 100, 2500Hz

Audio: 1W output Supply: 8 - 15.8V DC Size: 150 x 57 x 194mm 1.2Kg (less FBA-8)



Memories Dual Watch - Military

rated *5W from 12v DC input *Ni-cads and AC Charger

This is a very solid rig that is proving one of the most popular dual band handhelds



FT-41R 70cms Handy

- 430 440MHz FM Two independent VFOs 151 channels or 75 Alphanumeric 7 channel stens
- channel steps power levels .5W @ 9.6V DC
- Alphanumeric
 Alphanumeric
 DTMF
 CTCSS (optional)
 Automatic batt. saver
 4 12V DC
 5 x 102 x 25.5
- RÔg (approx) cad and charger



YAESU FT-847 1.8MHz 435.508.000 CA to 432MHz Includes 70MHz Transceive

100W 1.8 - 50MHz * 50W 2m/70cm* SSB - CW - FM - AM * CTCSS * Alphanumeric * 0.1Hz steps * Packet ready 1200 & 9600 * DSP filtering * Dual display * squelch * IF shift * Notch filter * Power control * Tx monitor Electronic keyer * 12.5 / 25kHz switched FM filtering * Switchable pre-amp * Size 260 x 86 x 270mm * weight 7kg

YAESU

FT-920 1.8 - 54MHz



* 1.8 - 54MHz 100W * DSP filter * MOSFET PA * Internal ATU * Auto notch 'Twin VFOs ' Auto glow display ' Shuttle Jog ' Digital voice memory ' Electronic keyer ' RS-232C converter ' Quick memory bank + lots more phone or e-mail for colour leaflet

YAESU FT-1000MPDC (AC £2199)



* 1.8 - 30MHz 100W * SSB - CW - FM - AM * Rx 100kHz - 30MHz * Message memory ' Dual in-band nx ' EDSP filter ' RF processor ' RF pre-amp ' Electronic keyer ' IF shift width ' Collins filters ' omprehensive menu system * RS-232 Interface and more - send for details

Hz - 146MHz **ICOM** Performance ur Best Seller! Superb HF 195 Free PSU Free Base Mic

YAESU

FT-840 1.8 - 30MHz



If you are looking for a good, reliable 100W transceiver, then this is just the job. Supplied with FREE Base Mic.

YAESU

FT-8100 Dual Bander Mobile



Yaesu's top selling dual band mobile transceiver, very thing you could wish for including wideband receiver

ICOM New IC-2100 2M Mobile &



TheIC-2100 Mobile transceiver from ICOM features switched filtering, 55 Watts with 113 memories. And all this at a very competitive price. In stock NOW

email: sales@wspic.demon.co.uk

Alinco DX-70 HF Base / Mobile



- 1.8 54MHz
- SSB CW FM AM 100W HF 10W 50MHz
- CTCSS Tone unit

ICOM

IC-207H 2m/70cm Mobile





Rechargeable Alkaline Cells For Starter Kit

£599.95



- 1.5V cells
- * No memory effects
- Charge mid cycle is OK
- 5 year charge shelf life
- 3 x capacity of ni-cads Very low cost

In stock now! ' Note: you must use the special charger supplied with Starter Kit.

Starter Kit: Comprise 4 x AA cells and dedicated AC wall charger C13 99 + 52 p&n £13.99 + £2 p&p

- 4 x AA cells (ready charged) 8 x AA cells (ready charged
- 4 x AAA cells (uses standard charger)

£5.99 (£1.00 post) £10.99 (£1,50 post) £6.25 (£1.00 post)

2m & 70cms FM & AM Rx

This pocket handheld provides 300mW of FM on 2m & 70cms plus wideband receive FM AM WEM from 30MHz - 1300MHz no gaps. Runs from 2 x AA cells

In Stock about NOW

mobile bar none. It out performs and out specifies any other model. The only choice left is which dealer you buy it from! We offer you an unbeatable price and an unbeatable back-up service plus optional extended 5 year warranty for an extra £98!

Now includes FREE DSP Module - a W&S Deal

The IC-706 Mk II transceiver as the best compact hf

ICOM IC-706 Mk II 1.8 - 146MHz

New LOW Price!

Phone For

Deal

Phone



KENWOOD

THG-71E Dual band

- Dual Band 2m/70cm 200 memories
- Alphanumeric Display
- Full CTCSS
- DTMF
- Up to 6W out
- Wideband Receive
- Illuminated Keypad
- PC Compatible

Windows Programming Send For Brochure



Кеурав Еппу **IC-T8E Dual Band handy** ICOM

6_m PRICE MATCH

70cms

All in one

small package.

- * 5W output (13V) * 25 / 12.5kHz ready
- Wideband Rx Nickel Hydride batt
- Wide FM broadcast
- AM for airband
- Rapid scanning Alphanumeric







The Best DSP Filter in the World!

MEL tunable DSP filter MFJ-784B

Hear those weak signals - Get rid of the QRM - works better than any Internal rig DSP - 16 memories - totally programmable

Inductor



- 1.8 54MHz 300 Watts
- Built-in 300W Load
- Wire balanced or coax
- Roller Coaster Inductor
- Active PEP meter (PP9 Batt)
- 4-way Antenna Switch
- Cross Needle metering

UK's Top-Selling Linear

- 160 10 Metres
- 600 W linear 7.5dB Gain
 - Like a 3 element Monobander! Uses low cost 811A tubes
- Built-In rugged AC Supply
- Instant by pass switch
- PA V/A meter + Grid meter
- Over rated variable capacitors
- Fan cooled for long life



CW 50, 100,200,500Hz filter Suits all data modes * Full adjustable pass band & filter

DSP Data Audio Filter

DX Machina

Ameritron AL-811X

£139.95

MFJ-781

FREE 48 Page Catalogues With Discount Vouchers

Just phone, write or e-mail for your copy of the complete 48 page MFJ UK catalogue with discount vouchers. Your chance to see the huge range plus save money on normal prices and it's completely


MFJ-969



1.8-30MHz 300W ATU



- 300 Watts PEP 150W CW
- 1.8 30MHz with ease!
- Balun included for best match



30 / 300W power meter - PEP / RMS Antenna selector, by-pass etc.



Same as MFJ-948 above but with internal £115.95

New QRN Noise Filter



- * Phases out noise at the antenna socket * Kills local QRN lets signals through
- * No more electrical interference!
- * Rf sensed for transceiver use (150W)
- Up to 20dB noise reduction
- * Recovers signals below the noise!
- Adjust to suit local problems £129,95

1.8 - 30MHz 3kW ATU

MFJ-989C



- 1.8 30MHz with roller coaster
- Cross needle VSWR & PEP "T" network with 4:1 balun
- Long wire, coax and balanced feed * By-pass and Antenna select switch
- * 270 x 375 x 115mm

MFJ-418



"It's an Amazing Idea!"

Auto ATU Matcher



Lets your Auto ATU match any coax aerial

£59.95

MFJ-914

Auto-Tuner Extender Connect between transceiver and antenna -

no more problems with G5RVs and all those difficult antennas - 160 to 10 metres

Displays words, letters and numbers 3 to 35WPM with natural CW note

- Various modes including Farnsworth Enormous vocabulary of words
- Actually sends QSOs as well!
- Individual characters or groups
- Headphone socket; Power from PP3
- Sends text just like an actual test.
- A tutor that displays what it sends


Nothing Compares £58.95

MFJ-901B HF Atu



- 160 10 ATU 300W PEP
- Very easy to adjust and match
- Well rated components
- A really low cost winner from MFJ
- Wires, Coax and Balanced Feeder

Amazing Magnetic Loop Antenna for Loft or Garden



The antenna for those with small gardens or no gardens at all! Just 3ft in diameter it. performs as well as a full-sized dipole. Tuning control signals are sent up the coax cable. The only extra you need is a length of coax cable to go between the supplied control box and the loop. 2" mast mounting brackets included for loop

- 7 21.5MHz Size <1m (36")

- 750 Ohm feed 150W
 Remote control head included auto band select Fast/Slow tune
 Cross needle VSWR meter

Other Model

MFJ-1786 10m - 30m Loop

£299 95

Vectronics



- * 1.8MHz 30MHz 300W ATU
- * Balanced, coax, long wire
- PEP, Average and VSWR
- 3-way antenna selector
- * Built-in dummy load
- * Thru position * Size 257 x 85 x 197mm

Vectronics HFT-1500 ATU



- 1.8 30MHz * 2kW Power
- Graphici PEP Meter * Roller Inductor
- Wire, Balanced or Coax * 6-way antenna switch * Crosse-needle meter
- Built-in 4:1 Balun

MFJ-564 Paddle £59.95



A high quality padle designed for ude with the modern transceivers with built-in keyers. Fully adjustavle and built on a very heavy base.

4-Way Coax Switch



Rated at 1kW with a frequency range from DC - 1GHz. Fitted SO-239 sockets. Ideal for shack antenna switching

MFJ-260C Dummy Load



300 W Dry Load SO-239 Socket

We stock a wide range of dummy loads up 2.5kW. Phone for information

Data Decoder

MFJ-462B



- Decodes CW, RTTY, ASCII, AMTOR FEC
- LCD 2 x 16 characters 8000 character RAM
- Key input for CW practice
 - Epson compatible printer port Requires 12V at 300mA DC

£149,95

Waters & Stanton PLC

22, Main Road, Hockley, Essex SS5 4QS Orders FREEPHONE 0500 73 73 88 Technical 01702 206835

E-mail sales@wsplc.demon.co.uk Web http://www.waters-and-stanton.co.uk



DECEMBER 1998 (ON SALE NOVEMBER 12) **VOL. 74 NO 12 ISSUE 1101 NEXT ISSUE (JANUARY 1999) ON SALE DECEMBER 10**

EDITORIAL OFFICES

Practical Wireless Arrowsmith Court, Station Approach. Broadstone, Dorset BH18 8PW

☎ (01202) 659910

(Out-of-hours service by answering machine)

FAX: (01202) 659950

Editor

Rob Mannion G3XFD

Technical Projects Sub-Editor

NG ("Tex") Swann GITEX

News & Production Editor

In Williams

ADVERTISEMENT DEPARTMENT

ADVERT SALES & PRODUCTION

(General Enquiries to Broadstone Office)

Chris Steadman MBIM (Sales)

Steve Hunt (Art Director)

John Kitching (Art Editor)

Peter Eldrett (Typesetting/Production)

T (01202) 659920

(9.30am. - 5.30pm)

FAX: (01202) 659950

ADVERTISING MANAGER

Roger Hall G4TNT

PO Box 948, London SW6 2DS

☎ 0171-731 6222

FAX: 0171-384 1031

Mobile: (0585) 851385

BOOKS & SUBSCRIPTIONS

Michael Hurst

CREDIT CARD ORDERS

T (01202) 659930

(Out-of-hours service by answering machine)

FAX: (01202) 659950

E-MAIL

PW's Internet address is:

pwpublishing.ltd.uk

You can send mail to anyone at PW, just insert their name at the beginning of the address

e.g. rob@pwpublishing.ltd.uk

16 THE REAL 1998 ORP TABLE OF RESULTS

We are aware that an unfortunate error (a computer problem) occurred in last month's ORP Results. We apologise and have reprinted the tables.

17 1998 CLUB SPOTLIGHT RESULTS

Rob Mannion G3XFD reports on the results and presentation ceremony of our annual Club Spotlight Magazine Competition.

19 SPECIAL OFFER

How can you refuse our special offer on the Hora C408?

20 WHATISA ?

lan Poole G3YWX continues his regular series by answering the question. "What is A...Bi-polar Transistor"?

22 RADIO BASICS
Rob Mannion G3XFD takes you through the first part of how to build his 'Tinny Dipper' f.e.t. dip meter project.

26 THE RELUCTANT DXER John WorthIngton GW3COI, our reluctant DXer, describes why he will probably stick to "simple natter either on the key or the microphone" in the futurel

30 CARRYING ON THE PRACTICAL WAY

The Rev. George Dobbs G3RJV describes some novel ideas for Christmas Day in the workshop ...accompanied by the usual appropriate seasonal quote!

32 ERRORS & UPDATES

Geoff Billington G3EAE's article in the September issue of PW, 'Sources, Sinks and Electromotive Forces' drew some further comments and edits from the author himself

36 MAKING WAVES

Bryan Wells G3MND asks if it's time we moved on from the 'steam-driven' antennas in use today, to more efficient systems

40 THE MFI HI-Q LOOP ANTENNA & CONTROL BOX John Goodall GOSKR takes a look at another interesting unit from MFJ this month - it's a loop antenna and associated control unit.

42 ANTENNA WORKSHOP

Gerald Stancey G3MCK looks at the mathematics behind the L-network and shows you how to design two a.t.u.s.

44 AN EXPERIMENTAL VARIOMETER

Dennis Wood G3EAY takes a look at the variometer - as he thinks it can still prove to be an effective element in an antenna tuner.

Mark Haynes 2EOAPH faces a test - Page 50



50 THE STORY OF A NOVICE

Mark Haynes 2EOAPH gives an entertaining account of how he became Interested in Amateur Radio, took the Novice Course and Morse test - all in two years!

52 VALVE & VINTAGE

Phil Cadman G4JCP is in charge of the wireless shop' this month and is bathed in a gentle green glow as he takes a look at 'magic eye' Indicator valves

56 THE COHERER

Charles Miller takes a look at the story behind the Coherer and throws in some interesting historical facts for good measure!

58 POLDHU CRADLE OF DX

L. D. Davey-Thomas G3AGA looks back at the history of the pioneering Marconi station at Poldhu on Cornwall's Lizard peninsula.

63 AMATEUR RADIO IN CHINA

Phil Whitchurch G35WH takes you through a Radio Amateur's tour of China, with some Interesting Insights Into Chinese Amateur Radio,

67 ELECTRONICS IN ACTION

Tex Swann GITEX has three pages of all things electrical for you this month.

84 INDEX 98

A complete listing of all articles that have appeared in Practical Wireless this year.

- Q KEYLINES
- 10 LETTERS
- 12 NEWS
- RADIO DIARY 29
- 48 **BOOK PROFILES** 72 BARGAIN BASEMENT
- RADIO SCENE 75
- BOOK STORE RR
- 91 COMING NEXT MONTH

The Ten-Tec Review scheduled for this month has had to be held over until next month, my apologies. Editor

The Club Spotlight Competion Results - Page 17





We have a new column in Radio Scene for you this month: Data 'Scape is the replacement for Radio 'Scape and is written by roger Cooke G3LDI - we hope that you enjoy it!



100 Watt HF Transceiver plus 100 Watts on 6 mtrs

ward winning F Performant

TX - all HF + 6mtr
RX - general coverage 150kHz - 30-MHz 50MHz - 54MHz

· SSB, CW, AM, FM and digital modes

SSB, CW, AM, FM and digital mod 100 memories
Detachable faceplate and remote mounting kit available
Speech processor standard
Narrow filters fitted as standard
100W output on HF & 6mtrs
Selectable 4 stage RF gain
20dB to +10dB
Superb TX audio and RX
Excellent RX sensitivity
Full break in on CW
All mode squelch

All mode squelch Scan facilities CTCSS encoder

Noise blanker Quick offset for DX pile-ups

IF shift control
Separate HF & 6M antenna sockets

£699.00

The DX70 TH packs a hefty 100W punch on all Ham bands 1.8 - 50MHz. It is backed by a superb receiver with narrow filters fitted as standard. Make no mistake - this is a real DX operators transceiver Ideal for use at home, in the car, or for that portable DXpedition. General coverage receive is included and wideband transmit facilities for export customers. The detachable front panel allows remote mounting and additional security.





 Covers all HF Amateur Bands

 General coverage receive (150kHz - 30MHz)

• 100 memories

 100W, SSB, CW & FM. 40W AM

Built in speech compressor

 Computer control with optional ERW-4

Full QSK in CW modes

 QRM/QRN reduction with IF shift. RF attenuator and optional CW filter

Two VFOs + memory operation mode

 Basic model upgradeable to (T) model with

EJ33U Electronic keyer EJ34U CTCSS

EJ35U CW filter

6599.00

A rugged easy to use 70cm mobile transceiver with optional extended receive coverage

400 - 490MHz

• 35W RF output

CTCSS encoder

20 memories expandable to 100

Frequency or channel display

EDX-1 HF Antenna Tuner



The EDX-1 is a coaxial tuner with built in Power and SWR meters. The ATU is rated at 120W and covers 160-10 meters including WARC bands.

Automati Rondom Wir Antenna Tunia

Quickly matches random wire antennas.

mobile whips, verticals, inverted Ls. Wired for DX70 - but can be used with most HF Transceivers.

• 1,6MHz - 30MHz

• 200W PEP

HFM-1 HF stainless steel mobile antenna complete with spring base.

Covers: 3.5 - 30MHz (when used with EDX-2 auto ATU)

• Length: 2.7 metres

659.95

EMS-49 Speaker Mic

Miniature speaker mic with lapel clip for use with DJ-C1 and DJ-C4.

£22.95 EZ PAG



A slim line 70 cms transceiver that's easy to use and has an enormous clear display. A unique feature is the ability to display either frequency readout or just a channel number.

Up to 5W output (with 9.6V NiCad pack)
40 memories channels
RX expandable to
430 - 450MHz
Programmable steps 5-50kHz
Auto power off with alert
Multi function memory channel
Cloning capable
CTCSS encoder
DTMF fitted as standard
Battery save facility
Scan functions
Time out timer
Inc EBP36N 650mAH NiCad & charger

DJ=C5E



Micro sized handheld

• 144 - 146MHz transmit

• 430 - 440MHz transmit Extendable receive

118 - 174MHz including (AM) air band

 Extendable receive 420 - 450MHz



Slimline 70cms Handheld

Wideband Coverage TX: 430 - 440MHz RX: 420 - 458MHz (w

• 500mW Output

Both CTCSS and Encode

· Repeater Offset

£39.95



UK Distributors for Alinco products

tel: 01705 662145 fax: **01705 690626**

- 189 LONDON ROAD NORTH END PORTSMOUTH HANTS PO2 9AE
- e-mail: info@nevada.co.uk website: http://www.nevada.co.uk



A brilliant twin band handheld that does everything including spectrum display of adjacent channels. The RX has a superb front end that does not suffer with breakthrough like some other handhelds. It has CTCSS/DTMF built

• Spectrum channel display

- Optional extended receive including Airband 108-173.995MHz 400-511.995MHz 800-999.990MHz
- Full VHF/UHF Duplex
- Over air cloning
- · Cross band repeat
- Up to 5W RF output
- 100 memories

in as standard. **NEW LOWER PRICE**

> DJ-191E 2 Metre Handheld

A new slim line 2 meter handheld that's easy to use and has an enormous clear display.

- Up to 5W output (with 9.6V NiCad pack)
- 40 memories channels
- Cloning capable
- CTCSS encoderDTMF fitted
- Battery save facility
- Scan functions





DJ-190E Low Cost 2mtr Handheld

A powerful super slim 2mtr handheld with a huge easy to read disploy.

- Up to 5W RF output (with opt, EBP-36N battery pack
- 40 memory channels
 Includes NiCads and charger

 CTCSS tone encoder fitted
- Battery save functionScan function
- Time out timer setting



E429.00 simultaneously giving you quick visual scanning capability and the potential for making numerous contacts. 120 memorlesVHF 50W/UHF 35W max Channel Scope · Full duplex k · CTCSS encoder

The DR140 is simple to operate, easy to program and dependable

in use. The clean design, large controls and display show that

Alinco are listening to what operators are saying. The DR140

A full featured 50W 144MHz FM mobile radio that's

features and advanced functions.

The DR-150 takes mobile radios into the

 Optional extended receive AM/FM 135-950MHz with gaps Channel Scope

The DR-610E dual band transceiver equipped with Alinco's Advanced

Channel Scope utilises a 'Real Time Monitor' on 11 different frequencies

crammed full of extras

21st century!

• CTCSS encoder • 100 memory channels

On air cloning

combines solid construction and easy maintenance with popular

VC6 6mtr V Dipole

V configuration allows both repeater and DX operation. 50 - 54MHz 300 Watts.



DR-MO6TH 6mtr FM Mobile 50 - 54MHz

With the new 6 metre repeaters now up and running, this is the ideal radio for the Band. With an optimised receive front end, CTCSS encode and easy to use controls you will be amazed at the range achievable.

 Optional receive to cover Airband, PMR & Marine 118-135 995MHz (AM) Alpha numeric display
 50W FM output

136-173,995MHz (FM)

AI INCO

NEW LOWER PRICE

Electronic squelch
 c/w DIMF mic

219.95

DR-150 2 Metre Mobile



DR-610E Twin Band Mobile

440 10

 AM Airband RX Optional extended receive inc airband

· Suality

H/LSOL

VHF 108 - 174MHz

UHF 420 - 470MHz

£279.95

DR-605E Dual Band Mobile

Easy to use twin band mobile TX that delivers both high power and performance with user friendly features.

- 50W (2m) 35W (70cms)
- 100 memories
- Full Duplex
- CTCSS encoder fitted









Why Buy

10 GOOD REASONS TO TRUST
THE PROFESSIONALS

- 40 Years Service
- Full Time Service Facilities
- R & D and CE test laboratory
- Manufacture Radio Equipment
- Manufacture Masts & Aerials
- Advisors to Government Bodles
- Suppliers to the Armed Force
- Suppliers to Aid Agencies
- Suppliers to Explorers

but above all

We will serve you well

CALL NOW
FOR THE DEAL
OF A LIFETIME

FRG-100







Scanners Scanners

and Receivers from £139

ATS-909

TH-G707E VX-1R

FINANCE AVAILABLE

IC-T8E



Dual Band Handhelds from £189



FT-920

HF Transceivers from £899





IC-746

25 Amp PSU FREE with selected models

A superb Range of Sony / Kenwood Audio and Hi-Fi is also available at our shop in Axminster

01297 34918

Open Tuesday - Saturday 9.00 - 5.30pm

Don't forget our BUSINESS RADIO AND

Reg Ward and Co . 1 Westminster House . West Street . Axminster . Devon . EX13 5NX

South Midlands Comm

from SMC?

The Professionals





Bits 'n' Bob's

Bob Coleman's pick of the month

STAR

I HAVE FOUND A NEW - FT-208R - £95

USED EQUIPMENT		NEW ALINCO			
1 x TS-820	£390	DG-180	£150		
1 x TS-520 from	£200	DJG-5	£230		
1 x FT-1000 mint conditi	on £1860	DJS-41C	£100		
1 x TS-140	£490	DJS-11C	£85		
2 x IC-725	£450	DJ-605E	£325		
1 x TS-930S	£770	DR-140E	£195		
		DJG-5EY	£245		
EX DEMO		DJX-1D	£245		
1 x IC-707 EX DEMO	£590	DJF-4E	£225		



Rodney's Raves Rodney Perry's pick of the month

USED EQUIPMENT

4 X 15-8505 from	£/50
2 x TS-50S from	£525
1 x IC-R8500 mint from	£1195
1 x IC-970 with Ext Rcv	£1150
2 x TS-690 with ATU fitted	£925
3 x TS-830 from	£395
Selection of FT101Z / ZD's	- make me an offer
Loads of 2m Handies from	£75

EX DEMO

DR-430E

2 x T	S-570D	EX	DEMO	£895
1 x T	M-255E	EX	DEMO	£695

£209

NEW EQUIPMENT

JST-245		£229
TSB3603	2m/70cm/23cm	£89

A superb range of Sony / Kenwood Audio and Hi-Fi is also available at our shop in AXMINSTER

comprehensive MAST HIRE SERVICE

01703 246222

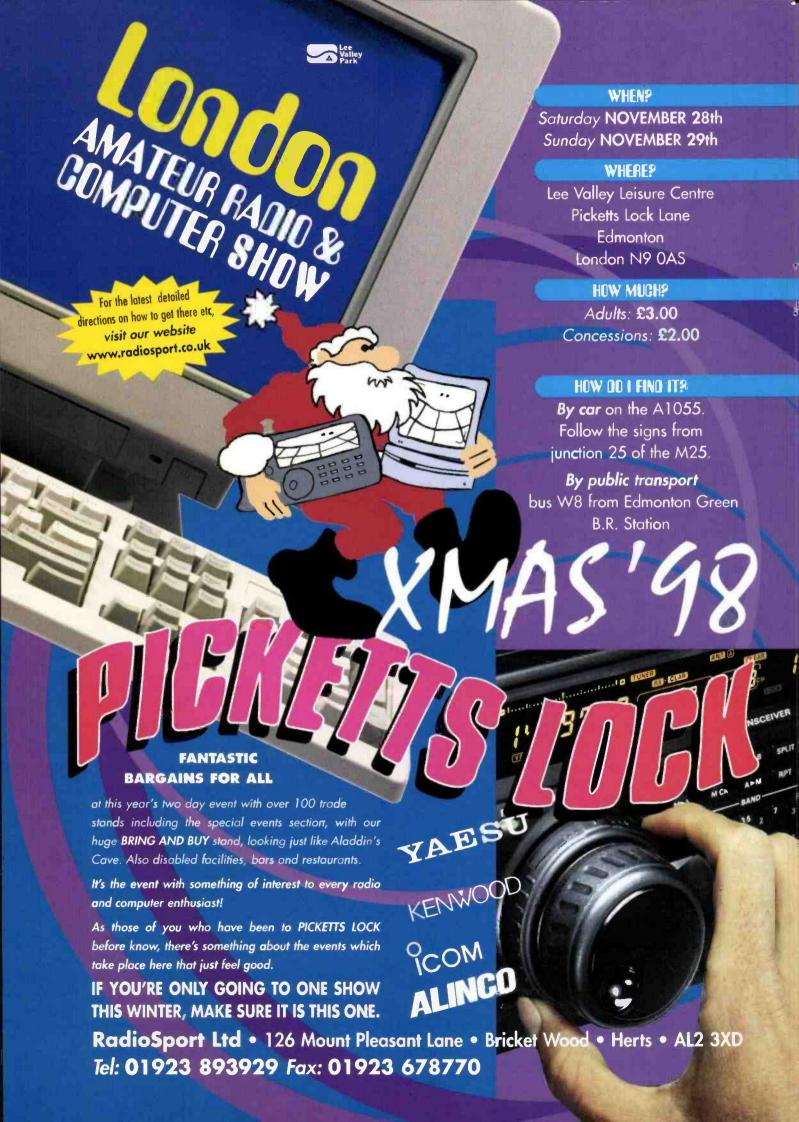
Open Monday - Friday 9.00 - 5.00pm / Sat 9 till 1pm

HQ . S.M. House . School Close . Chandlers Ford Ind Est . Eastleigh . Hants . SO53 4BY

unications Ltd

http://www.smc-comms.com email: amateur@smc-comms.com

R





he first 'Leicester' show to be held at the Castle Donington Exhibition
Centre near the East Midlands
Airport took place amidst much interest and incident. And although the event was marred by a failure of the electricity supply around lunchtime on Friday 25th of September - the new venue is undoubtedly a great success.

The building is clean, with excellent access and the necessary public facilities are also clean - helping us to forget the dreadful state of the old Granby Halls. It was also good to see so many familiar and friendly faces - particularly so the helpful staff working at the ticket desks.

Getting to the show is also much easier - although the last mile or so could do with some 'Leicester Show' road signs. This comment comes from experience - because even though I had been to the site before - I found myself driving through the campsite before getting to the car parking area proper! So, a few signs could certainly help.

Several readers thanked me for the Information provided in the October PW on the approach to the show from the south as they found it very helpful. However, I had some adverse comment regarding my instructions on the approach from the north - and it was quite justified because I too discovered that there's no south-bound exit at the Tonge junction on the A42 for those people who became confused at Junction 23A and found themselves heading for Birmingham!

I've used the M42/A42 route northbound on many occasions and have also left at the north-bound Tonge A453 junction when travelling to the East midlands Airport. However, I did not realise that there's no corresponding south-bound exit! I discovered this when I ended up (after missing the exit to find my Hotel at Junction 23A) and found myself heading towards Birmingham on the A42. A victim of my own published directions I had to drive to the Ashbyde-la-Zouch junction and then head back to my Hotel near the M1. Lesson learned readers...sorry about the misinformation!

Light In The Darkness

Despite the valiant efforts of the power supply company the lights stayed off for the rest of the afternoon on the

Friday, although large stand-by generators were in operation on the Saturday. But, every dark cloud has a silver lining and as a direct result of the problem - another was temporarily solved.

As the exhibition centre building is of the very large 'warehouse' type with windowless industrial

roofing - ventilation is obviously a problem. During the Friday morning it became very hot and stuffy - as is common at such events and it got worse after the power cut.

However, the show organisers quickly arranged to have the roller-shutter type doors at each end of the building opened to provide extra light. And although the affect on the light was minimal - the improvement in ventilation was immediate and refreshing.

I mentioned the improved ventilation to the organisers. Hopefully next year, bearing in mind the large amount of electrical equipment and people attending (all producing heat!) that they try to arrange that the end doors are kept open to the benefit of everyone especially as there isn't a 'No Smoking' rule in place.

Finally, there's an odd little incident that took place at the show which can't pass by un-reported. It involved Bernie and Brenda Godfrey of Radiosport Ltd (organisers of the London Amateur Radio Show at Picketts Lock) who were 'asked to leave' the building by the organisers.

Bernie and entourage did as the organisers asked - but shortly after they departed the lights went out! When I spoke to Bernie about the incident - jokingly suggesting there was some 'connection' between his sudden departure and the power



failure - he in return enjoyed the joke but added that "As Moses was able to part the waters of the Red Sea to help my ancestors escape from Egypt back to Israel....surely he could arrange an electrical fault to brighten my day"?

Our cartoonist John
Worthington GW3COI thought we'd
better produce an illustration showing
that the incident was a pure
colncidence. (or divine
intervention?).

So, with a smile on my face (and yours too I hope) I'm looking forward to the next Leicester Show as I'm sure it will continue to be a truly excellent event. See you there!

Radio 'Scape & Data Diary

As briefly mentioned last monthwe've said 'goodbye' to Mike Richards G4WNC our 'Radio 'Scape' columnist. Unfortunately, due to pressure of work Mike has had to shed some load so he can enjoy a little more life with his family again. However, I'm sure that readers will join with us and wish him well in the future and that he may find time to occasionally do some work for us! Good luck Mike!

Readers will remember that 'Data Diary' often 'overlapped' in coverage

of the same topics as 'Radio 'Scape' and because of this, some time ago we dropped the 'Data Diary' column. But, now that Mike G4WNC's column has ceased, I'm delighted to say that it can be re-started by Roger Cooke G3LDI, the previous author who is an extremely active Radio Amateur and very busy using computers, data modes and the Internet.

So, thanks again Mike G4WNC and good luck to Roger G3LDI and the relaunched column – 'Data 'Scape'.

Rob Mannion G3XFD





Amateur Radio

Dear Sir

I am responding to Mr Wilkie GMORMT's letter in the November issue of PW.

In my opinion...our hobby is like going for a Sunday afternoon drive, you often never know where you're going to end up. So it is with Amateur Radio.

Preparation of equipment, fine tuning, etc. before starting off helps to provide extreme satisfaction...even if you can't reach the intended goal. The sense of achievement of making a contact with a signal generated using your own rig and antenna system is not unlike that of a lone yachtsman making a single-handed transatiantic crossing or perhaps a venture on safari through Africa. Quite a boost for the ego!

Can you really compare this with switching on the computer and dialling up the local ISN or even clamouring to join the melee a couple of miles from the repeater which is doing all the work for you? That's not my idea of a good hobby!

Thanks for a wonderful magazine keep up the good work! Richard Jones GW4XXJ Llandrindod Wells

On Target With AKD

Dear Sir

I thought that the Editorial team and the readers of *Practical Wireless*, might be interested in the following.

Some time ago, I wrote you that I had bought an AKD Target HF3 receiver and what a wonderful little radio it was for the price. You were kind enough to send me a review on it that had been published in the November 1996 *PW* (thank you).

It is a good little radio but there were two things lacking. One was lighting behind the digital readout and the second was the lack of memory facilities.

Fear not, salvation was at hand!
For a radio to have a two year
guarantee must mean that the
manufacturers have great faith in it, I
thought to myself. So, I wrote to AKD
asking them if any such modification to
the back lighting and memories was
envisaged in the near future. I had a
very nice letter back from them with
the good news that they would not
only fit back lighting facilities into my
receiver but also a ten memory bank.
The price? £20 plus £6 P&P. My receiver
was in the post within the hour.

I could have traded my present receiver in for an HF3S plus £70 - but I think the first option the best.

So, for anyone owning an AKD HF3, for a small outlay they can have a receiver guaranteed for two years that can compare favourably with many higher priced receivers on the market.

Also, with reference to 'Radio Basics' in the September issue of PW, I see the old problem has arisen. Coil winding or rather the formers.

The answer is simple. Go to your nearest supermarket, have a quiet word with the manager and I am sure they'll fit you up with a supply of the little plastic formers from inside the till rolls.

There are apparently two sizes.

One is approximately 11mm outside measurement and the other is 21mm.

These can be easily fitted to the p.c.b. board or chassis by carving a piece of dowel to a tight sliding fit and either glue it or drill it and screw it.

John Noble G20961

More On Morse

Dear Sir

I have followed the debate on Morse/No Morse and changes in the

licensing regulations with interest over the past few months but I think that many of the subscribers miss the main point which (in my opinion) - what's going to happen to Amateur Radio in the future?

We read constantly of surveys which document the falling numbers of Radio Amateurs throughout the world. I believe that we must do something to attract new members to our hobby and that if it Is necessary to relax the entry conditions, then we have to take the appropriate steps now.

We often read of 'frequency auctions' in the USA and if our numbers decline at the rate they appear to do I would not be surprised if parts of our frequency allocations are up for sale in the future.

One reader was quite worried about what the rest of the world would think if the Morse speed was reduced. I can assure you sir, nothing. Last year here in Denmark we simplified the license categories, upped the maximum power to 1kW and dropped the Morse speed for a full license to five w.p.m. I have not noticed any deterioration in operations by Danish amateurs.

So, come on you good people out there, support your national organisation's attempts to brighten the future and avoid the situation that "the last 25 c.w. operators on 80m will hold their last net on Friday before that portion of the band is sold".

Tony Woodcock OZ2ZZZ Copenhagen Denmark

....And The Future?

Dear Sir

My reason for putting fingers to keyboard are two-fold. Firstly, let me begin by congratulating you on such a brilliant magazine. I have been reading PW fairly regularly since 1984 and possess issues dating back to about 1975. The progress in presentation over the years has been remarkable, culminating in what has become a second-to-none specialist publication which everyone interested in radio can enjoy.

My second point is with regards to the many letters published in your letters column for and against keeping the Morse test as a compulsory prerequisite for access to the h.f. bands.

Callsign Number Plates

Dear Sir

I think everyone is missing the point about callsign number plates! Of course you can save money by having your callsign made up as a sticker for your windscreen, or printed on your actual plate where dealers sometimes have their name displayed. Anyone can do this, by having the actual vehicle registration number the same as your callsign is obviously 'exclusive', or at least it was before the DVLC got on the bandwagon by offering these numbers for sale at exorbitant prices.

However, please remember those poor G0 series callsign holders who will never get a chance for this so-called 'exclusivity due to there being no G0xxx formatted DVLC licence numbers. Similarly GM, GW, etc. would also miss out.

Never mind, I know of a chap near me who has called his house G0...! I would like to do the same but my YL won't let me! Excellent publication, keep up the good work

Jon Kessel G7RWH Boscastle Cornwall

Top Band

Dear Sir

I read in the September 1998 issue of *Practical Wireless* that **David Perry G4YVM** of Salisbury was particularly interested in top band: 1.8MHz, for which he'd like to see more references.

I am a Radio Amateur myself (GM3VOX) and am also a professional in electronics (now specifically interested in Radio Astronomy designing). I built an RSGB article design 'Top Two' transmitter (16W) including a voice modulator to another RSGB design article. This home-brew transmitter has been tuned up by me, the 1.8MHz being v.f.o. tuneable and the 144MHz being a crystal frequency.

I suspect that the circuitry could be obtained from the RSGB archives in London. I am prepared to sell mine, with a power unit, but a p,a, power unit variable in voltage from, say, 150-350V, offering up to 100mA, would be required to permit tuning up. High voltage transistors are now easily and cheaply available.

I built the top two transceiver for use on the Oscar 6 satellite, but this was delayed several years. If this top two transceiver is of interest to any licensed Radio Amateur, I am prepared to sell it, with power unit, for £250. It would still require the PA variable voltage power supply mentioned above, however.

As there is a considerable interest in both 1.8 and 144MHz, I thought the subject might merit the publication of this letter.

Tony Thomson GM3VOX

108 Tannahill Drive, Calderwood 12, East Kilbride, Glasgow G74 3HT

Editor's comment: As GM3VOX is not listed in the current RSGB Yearbook & Directory (formerly Callbook) we've provided the full address. Readers who are interested in 1.8MHz may like to look again at the PW 'Chatterbox' a.m. transmitter designed by Rev. George Dobbs G3RJV, originally published in August (part 1) and September (part 2) 1991. The transceiver has proved very popular and an interesting modification (eliminating the modulation transformer) by Doug Gibson G4RGN, was published in the February 1997 issue of PW. Also, the 'Top-Band Tourer' by G4SLU from July 1998 PW may be of interest.

I should say now, that I am not yet a licensed amateur. However, I have been involved with radio since about 1980 at the age of 15, via CB. Gradually, I became interested in short wave listening and borrowed my uncle's Yaesu FRG-7 receiver. This opened up the world of Amateur Radio to me and I have been hooked ever since.

Having finally realised my education and academic aspirations, I am fully committed to taking the RAE, which I hope to do either this December or next March. However, the point I'm making is that once I have passed the RAE, I will still be unable to join those on the 3.5MHz net to whom I have listened for a very long time with eager anticipation of the time when I may 'rag chew with the best of them'!

I attended the Blackwood and
District Amateur Radio Rally at Oakdale
Comprehensive School on Sunday 4th
October and was surprised - shocked
would be better - at the decline in
popularity of what was once a very well
attended 'convention'. Many of the
people attending the event were, shall
we say, not getting any younger and
the average age being around the late
40s mark, with only a very few in their
early 30s such as myself.

I think the Radio Society of Great
Britain (RSGB) and the United Kingdom
Radio Society (UKRS) should be asking
themselves why? Even the UKRS
stand, advertising themselves as a
young, enthusiastic and forward
looking alternative to the RSGB was
manned by a 60 or so year old and
another fellow in his 40s. Is this hobby
exclusive to retired people with the
under 60s deemed to be young
upstarts? I sincerely hope not!

Returning to the issue of the compulsory Morse test. Does an ability to receive and send Morse code make you a better operator than those who

merely possess a pass in the RAE? Personally I think not.

The RAE is an imposing prospect in its own right. It requires many hours of careful study for those of us not well versed in electrical theory and this should be all that is required for access to the h.f. bands. The RAE has already provided knowledge of how the bands are allocated, so the operators will refrain from straying onto telegraphy only portions of the band being worked. Knowledge of Morse does not add to this appreciation of the amateur band plan in anyway!

In my opinion, if the hobby and enjoyment of all things radio is to survive into the millennium, both the RSGB and the UKRS must put their heads together and take a good long look at how Amateur Radio can be promoted and encouraged in the future.

Simply, it's my belief that the RAE should remain as it is. We all need to understand how our radios work and how we may inadvertently cause nuisance and irritation to our neighbours through poor installations which cause EMC problems Personally, being of a musical disposition, my Morse ability isn't bad and with practice it will no doubt improve sufficiently to achieve 12 w.p.m., but why? New-comers will no doubt ask the same question and may be put off from attempting the RAE. reasoning that once passed, they will still be denied world contact, being instead relegated to a relatively short range system with the odd contact now and then if the propagation is good or someone happens to be mobile and opens their local repeater.

They will, instead, probably nip down to the local 'cyber cafe' and jack into the net, make contact anywhere in the world via video conferencing and actually see the other person for around £2 for an hour's chat,

Also and probably more importantly, why aren't true CB enthusiasts encouraged or invited to attend amateur radio clubs and societies? Radio is radio after all. So why be elitist at the expense of the hobby? Many amateurs (who may now not admit to it) made their way into the hobby via an introduction to radio from CB.

The millennium is looming and technology is racing to provide us all with increased access to world-wide communication and information. So how does the RSGB and UKRS aim to promote Amateur Radio to prospective licensees and keep the hobby alive and healthy into the next century?

Kevin Dawson
Gwent

Editor's comments: Another good selection of letters and opinions this month readers. But please bear in mind that by keeping yours as short and concise as possible...means we'll have room to provide even more interesting reading on these very popular pages.





HEADLINE NEWS

MARCONI'S DAUGHTER **RE-ENACTS HISTORY**



In an event that mirrored history, Princess Elettra daughter of Guglielmo Marconi - visited the Isle of Wight for the first time on August 31st. The Princess was happy to be at Osbourne House on the Isle of Wight where her father had spent so much time and where, 100 years earlier, he had helped Queen Victoria make broadcasts to her son, the Prince of Wales, on board the Royal Yacht.

A marquee was erected on the site of Osbourne Cottage and it was from here that the Princess, with the help of Douglas Byrne G3KPO (on the right of the Princess in the picture), who played the part of the operator) and Peter Botterill, sent messages by Morse (c.w. and NOT spark!) to Rod Burman on the historic tall ship, Sedov, which is moored in Portsmouth BBC Digital Radio Coverage in the UK

harbour.

Peter Boterill (on the left of the picture) constructed an authentic copy of Marconi's first spark transmitter from Marconi's original plans and it really is a shame that he couldn't use it. Still, although the messages were conveyed on a modern set, everything else was extremely authentic. Everybody got into the spirit of the historic venture and dressed up in authentic Victorian attire and played the parts of several people who were present at the original event.

THE DIGITAL **REVOLUTION?**

With the increase in publicity over the 'Digital Revolution' in both TV and radio, the News desk here at PW has received a number of interesting press releases from the BBC concerning their successes in this field and some information on digital products that will soon become available. The coverage map is an updated version which has been sent to all retailers who stock digital radios and shows who can receive BBC digital radio broadcasts.

There are five manufacturers who have already produced digital radio for use in the car but the BBC are keen to encourage manufacturers to produce home hi-fi units. Three UK manufacturers have announced that they are developing digital radio hi-fi tuners for use in the home.

Arcam have announced their launch of a digital radio tuner (DRT) - the Arcam Alpha 10 **DRT** priced at an astonishing £799 and is designed in



collaboration with Roke Manor Research using their DAB Gold Card - a hi-fi component that can be easily added to an existing hifi system. Initial production begins in late October and full production should start in

> Cymbol have launched their C-DAB I Tuner this month! It's a digital radio tuner which includes a highquality DAC board and a four line display for all data and text information, Full production has already begun and tuners will be available late November/early December. Another company,

Meridian, is looking to launch an upgrade to its existing f.m. tuner in early 1999 to provide reception for both DAB and

> Still on the subject of Digital Radio, the BBC

have recently won an award

for: 'Most Innovative Radio Broadcaster' for its work in Digital Audio Broadcasting (DAB), at the International Broadcasting Convention in Amsterdam. The Judge stated that the BBC was the 'unequivocal winner'.

MORE & MORSE...

One look at our letters page this month will tell you that the debate over whether the Morse test should still be valid or not is very much at the forefront of Amateur Radio politics at the moment, It is, therefore, probably very topical for Waters & Stanton to be promoting two new Morse code related products from MFJ.

First up is the MFJ-414 Classroom Morse Code Tutor. If



one of the Radio Amateurs who does feel that it is still worth taking the Morse test and are considering having a go, then this Morse Tutor, W & S state, has all the necessary features: memory keyer; h.f./v.h.f. interface: I.c.d. readout: 1000 character store; computer and printer ports - to name but a few. It costs just £189.95 and is in stock at Waters & Stanton now.

Of course, if you're really serious, there's always the MFJ-554 Classroom Morse **Practice Oscillator.**



make it a pair? This also has all you need in a Morse Practice Oscillator, says Waters & Stanton. Pure sinewave, adjustable volume control, tones 400-1000Hz again to name only a few. The MFJ Morse Practice Oscillator costs just £79.95 and is also in stock now.


Waters & Stanton also bring us news of other products from MFJ. With the countdown to the millennium being on everyones minds at the moment, a new clock which gives the time, year, month & day might be handy. The MFJ-118 and

the MFJ-119

are two different clocks. The MFJ-118 is an hour clock (batteries only) which has both 12 and 24 hour clock and gives you the year, month and day. Waters & Stanton say that you can also choose the language you would like: English, Spanish, German or French. The MFJ-118 costs £28.95.

The MFJ-119 is a calendar clock, Waters & Stanton say that it has a large l.c.d., 12 or 24 hour clock, day, month, date, and temperature. It costs slightly more than the MFJ-118 at £48.95. Waters & Stanton say that you can get more details by calling their Dealer Hotline on Tel: (01702) 203353.

Still with Waters & Stanton, they are also promoting the new GB-3 Tri-band Base Antenna.



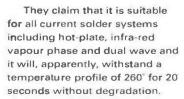
Apparently a directive array that doesn't take up much room, this new antenna (covers 6m, 2m and 70cm) is mounted on a single mast. Waters & Stanton state that if it is used with a modest rotator it is probably one of the most efficient models. At £129.95, Waters & Stanton say that it is "good value" when you consider the cost of a 50MHz antenna alone

For more information on any of these new products from Waters & Stanton, you can call their Dealer Hotline on Tel: (01702) 203353.

MINIATURE MEGGIT 3315

As you can see from the photograph supplied by **Easby Electronics**, it is easy to see

why they claim
that these are
the smallest
SMD trimmers
ever seen.
Featuring a very
small outline
package, the
Meggit 3315 is
particularly well
suited to surface
mounting and hybrid
systems according to
Easby Electronics.

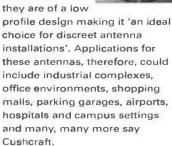


Also available from Easby Electronics are their new SM diodes which they say have ultra-fast recovery times. For more information on either product, you can contact lan Hepworth at Easby Electronics, Gallowfields Trading Estate, Richmond, North Yorkshire DL10 4TQ. Alternatively, you can telephone them on (01748) 850555.

CUSHCRAFT'S NEW DIRECTIONAL PATCH ANTENNA

The communications and antennas specialists - Cushcraft - have recently introduced a

PCS/DCS & ISM Band linearly polarised dual patch antenna series. The beauty of this antenna series, according to Cushcraft, is that they are of a low



Designed for the following bands: 1850-1990, 1710-1880 and 2400-2500MHz, these new Directional Patch Antennas consist of a high quality etched copper circuitry which, Cushcraft say, aims to "substantially

improve the reception and transmission of communication signals".

The antennas are said to provide a minimum of 12dBi gain with nominal 66 by 25° half power beamwidth for the 1850-1990 and 2400-2500MHz frequency bands and a nominal 64 by 26° half power beamwidth for the 1710-1880MHz frequency band, with

Continued over...

AMATEUR RADIO CLUB SPECIAL

Boston's Hundred & Fifty On Line

On the weekend of **September 12/13**, Boston in **Lincolnshire** celebrated 150 years of their railway and in

order to celebrate in style, a special event station - **GB4BR** - was set up on the railway station itself.

A senior conductor for Central Trains, Selwyn Auty G3JRY, set up GB4BR with the help of other people from the British Railway's ARS and, altogether, they made

some 150 contacts with 18 countries. There were also a number of other things to see that weekend, with many displays and shows along the railway theme.

Congratulations on the 150 years of the railway and let's hope there are many more years still to come!

Reddish Radio Rally Report

Peter Knowles has been in touch with us to say what a wonderful turn-out they had at the Annual Reddish Radio Rally which was held at St. Mary's Church Hall in

Reddish, Stockport on September 12. It is always good to hear that radio rallies are still going strong and that they are still getting a good turnout.

Peter reported that with all the usual home-brew 'goodies' and radio components there were new additions to the Rally this year. These came in the form of the first computer stall to ever appear at the Rally manned by Mark M1CYW (seen in the photo). Also new was a visit from Dave Wilson G7OBW and his wife Kath Wilson M1CNY who manned a stand for the FM Repeater Group (Western). With

all this going on, there was something for everyone!



A Big Thankyoul

The members of Central Lancashire Amateur Radio Club (CLARC) have been in touch with the PW news desk with a wish to express their thanks to all amateurs and s.w.l.s who helped to make GB350BOP such a success!

The operators at CLARC inform us that they made over 4000 contacts and worked over 146 countries over the course of the whole event which took place between May 24 and August 17. On July 18 they were on the station at Flag Market in Preston which was attended by the Mayor of Preston, Councillor Rose Kinsella.

The callsign was clearly well received and their publicity officer tells us that hey had some encouraging comments such as "a refreshing change from normal

special events"
and "a history
lesson on air".
CLARC would also
like to say
thankyou to
Martin Lynch &
Sons who
sponsored their
OSL cards.



Fig. 1 left to right: Alan Floyd G3PHQ, Brian Boulton G0UTJ (Chairman of CLARC), Mayor and Mayoress of South Ribble Borough Council: Councillor Jim Owen & Mrs Joan Owen, Brian Birkby G0NEI (President of CLARC), Ken Simms G0LBT and G0GVA handling the pile-up.



an impedance of 50Ω and a v.s.w.r. of 1.5:1. Cushcraft also say that each patch antenna combines excellent r.f. performance with a discrete and stylish antenna housing which are easy to mount in all many challenging situations.

For more details and prices, you can contact the Cushcraft Corporation on Tel: 603-627 7877 or FAX: 603-627 1764.

MARK SHEPHERD -YOUNG AMATEUR OF THE YEAR

The 1998 Young Amateur of The Year Award has been won by Mark Shepherd from Brighton. Mark who holds the callsigns MOAGO and G7WHL was conferred the honour and the awards that accompany it, including a cheque for £300 from the Radiocommunications

Agency (RA) and an invitation to a conducted tour of the RA's Monitoring Station near Baldock in Hertfordshire at a ceremony at the Radio Society Of Great Britain's HF Convention at Old Windsor on Sunday 11th of October.

Mark has done a great deal to raise the profile of Amateur Radio - particularly at Brighton College where the 17-year old is a student. He's been the Secretary of the school radio club for three years, is a GB2CW broadcaster and is also active in the RAF Cadet Force (Air Training Corps) where he teaches radio communication skills to cadets.

The 1998 'Runner Up' in the YAOTY award is 16-year old **Peter Evans MOBOO** from Orpington in Kent. He received a £50 cheque from the RA and also receives a conducted tour of the Baldock Monitoring station.



This year's holder of the Young Amateur of The Year Award Mark Shepherd M0AGQ/G7WHL (front row left) with proud father behind after the ceremony at the RSGB's HF Convention with the runner-up Peter Evans M0BOO to his left accompanied by his parents and RSGB President Ian Kyle GI8AYZ/MI0AYZ. Hazel Canter (front row left) the newly appointed Director of the RA's RA2 Section presented the awards.



ONE HUNDREDS YEARS - CELEBRATION DINNER

One hundred years of 'Amateur' Radio was celebrated by a special dinner held on the evening of the first day of the newly-relocated 'Leicester' Show - held for the first time at the Castle Donington venue. The dinner - attended by distinguished friends and guests of the hobby was an enjoyable evening organised by the RSGB at the Donington Thistle Hotel and hosted by the Society's General Manager Peter Kirby GOTWW.

The event - despite the importance of the celebration was not well supported by the Amateur Radio Fraternity. However, for those who did attend-including myself and **Tex Swann G1TEX**, invited by the RSGB and representing *Practical Wireless* - were entertained by good company, had an interesting time and heard several varied speeches - and in one case a particularly inspiring challenge - by the Amateurs invited to speak during the evening.

'Top of the table' speeches came from none other than Louis Varney G5RV himself who - despite losing his notes - provided a splendid series of 'off the cuff' memories dating back to the 1930s. It even included one of G5RV's original rigs from the period which Louis assured us was "still in working order"!

lan Poole G3YWX provided a brief 'guided talk' illustrating the passage of the history of the hobby before the 1997 Young Amateur of the Year Emma Constantine 2E1BVJ held the attention of the audience with a well-written speech announcing 'Emma's Challenge'. The challenge (further details in PW later) sets the task for any group or individual to produce a practical 'phone' project for the Novice for under £40. An interesting challenge indeed!

The President of the French Amateur Radio Society Jean-Marie Gaucheron F3YP also addressed the gathering and we were all thoroughly entertained by the RSGB columnist John Hall G3KVA's nonchalantly delivered humour where no personality escapes the 'verbal sword'! But joking apart...it was good to see John fully recovered from a relatively recent serious illness although it was a great shame that there weren't more people in the audience to enjoy the evening and John's 'dead-pan' delivery service!

So, here's to the next 100 years - with all the challenges we're yet to encounter!

Rob Mannion G3XFD.

PRACTICAL WIRELESS QRP COMPETITION AWARD PRESENTATIONS

Oldham Told 'Em....We Won!

Anyone who can remember the old advertising slogan: "I told them...Oldham' (it helped sell car batteries for many years) will understand the jubilant cry from the operators of the Oldham Radio Club's G10RC/P's station when they learn the group came first in this

problem!
(See page
16 for the
'real
results').
The
Oldham
Radio Club
are
pictured
receiving

the coveted
winner's cup at the new
'Leicester' Show on
Saturday 26th of
September from myself
G3XFD, and also their prize
Alinco DJ-190 from Mike
Devereux G3SED of

Nevada

Communications, who kindly donated the prize.



Well done 'North Wales Wafflers '...but I'm sorry your portable mast (over 10 metres high!) donated by Bob Keyes GW4IED of Key Solar Products - is too big to get into the photograph!

Solar Products. They chose a mast because they already have a full range of Bob's products from previous year's wins!

Keith's 'Stereo' Pair!

The PW El/Gl Trophy was won this year by Peter Lowrie Gl7JYK/P and as he won it in the inaugural year of 1997 - He's now got a 'stereo pair' of trophies for his mantelpiece in Northern Ireland.

Peter is seen photographed at the show receiving the award from me - as I'd threatened to withhold it as he did not let us have a photograph of him receiving the award in 1997! It was a very closely fought contest between Peter and Paul Martin EI2CA - and I'm very pleased to continue sponsoring the friendly aspect of competitions between Amateur Radio friends in El and Gl as I strongly value the friendship between the different nations within our group of Islands. So, I look forward to next year's event with interest!



Now he's got a 'stereo pair' of trophies! Peter Lowrie GI7JYK accepts his second EI/GI Trophy from G3XFD.

'I told 'em ... it's Oldham' who won this year! The operators of G1ORC/P receive the coveted Winner's Cup from the Editor at the Donington Park 'Leicester' Show.

year's contest!

The success of the G10RC Group's entry was only marred by a computer problem at PW - when we inadvertently published two year old results in the November issue due to an unexplained computer

Wafflers From Wales

The 'North Wales Wafflers' GWONWR/P

last year's winners - came second in 1998. Always a closely fought friendly 'battle' for the group - they are shown being congratulated by the Editor minus their prize at the presentation at the show. We couldn't get the prize in the photograph because it was an 11 metre high mast - kindly donated by Bob Keyes GW4IED of Key



The Oldham Club operators receiving their Alinco DJ-19 hand-held transceiver from Mike Devereux G3SED.

ROB'S RED

much a case of 'Rob's Red Face' this year. There was a real 'comedy of errors' at the various presentation ceremonies (they all seemed to arrive at once and I got the various parties for the 'Club Spotlight', QRP Contest', etc., allmixed up!) and although our much valued QRP Contest Adjudicator Dr. Neill Taylor G4HLX and family were within earshot of the presentation - I was so busy arranging everything, I forgot them and Neill was left out of the photographs...despite all his hard work throughout the year arranging everything. So I'm afraid that I have to publicly apologise for my unintentional rudeness Neil. We do appreciate all your hard work - let's hope next year we can arrange the photocalls separately and that I

can remember which
one I'm arranging!
So,
congratulations
everyone you've all
done extremely
well...although the
Editor is the only one
who definitely scored

Editor is the only one who definitely scored 'below par' this year.
Oh well...perhaps I'll get better at arranging

it all next year!

Rob Mannion G3XFD

THE REAL 1998 QRP TABLE OF RESULTS

We are aware that an unfortunate error (a computer problem) occurred in last month's QRP Results. We apologise and have reprinted the corrected tables here.

Practical Wireless 144MHz QRP Contest 1998

Pos.	Callsign	Points	Pos.	Callsign	Points
1	G1ORC/P	6216	36	GM0FRC/P	870
.2	GWONWR/P	5456	37	MIOAYR/P	840
3	GW8ZRE/P	5226	38	G4LQL/P	826
4	G7OCI/P	4530	39	GW3LNR/P	806
5	G0OVA/P	4480	40	G00WX/P	767
6	G8DDY/P	3885	4.4	M1BUU/P	750
7	G8VOI/P	3422	42	GOREL/P	732
8	GW0PZO/P	3318	43	GM4YEQ/P	720
9	G3RIK/P	3150	43	G7AXE/P	720
10	GW4IDF/P	2772	44	G7LNO/P	720
11	G0HDV/P	2736	45	G3MAE/P	720
12	G1WOR/P	2675	46	MOAYB/P	720
12	G6ZYD/P	2675	48	EI9GJ/P	702
14	G1POS/P	2489	49	GWOPLP	592
15	GW7LQD/P	2413	50	GODLR	533
16	G4RUL/P	2134	51	G3VGG/P	520
17	GMOCLN/P	1848	52	G1JGE/P	468
18	GI7JYK/P	1826	53	GORRC	462
19	EI2CA/P	1702	53	G3HIU/P	462
.20	G3BPK/P	1680	55	GW7VEU/P	456
21	EIGARB/P	1679	56	G7MWR	452
22	G4RSE/P	1674	57	GW30IN/P	451
23	G4NVM/P	1600	58	G7TUA	440
24	EI9HQ/P	1482	58	G7DFV	440
25	G5ZG/P	1400	60	G6WRC/P	418
26	G1VVKS/P	1343	61	GX0NWM/P	408
27	G1MDG/P	1336	62	G0ECR/P	385
28	G4HRS/P	1314	63	G0GZI/P	240
29	GM4WLL/P	1292	64.	GM3NHQ/P	216
30	G6MXL/P	1127	65	G3NPB	180
31	MOBAO/P	1095	65	GW7EVG	180
32	MOACW/P	1080	67	MOBCQ/P	144
33	G4LAD	1071	68	G7PAA	126
34	GOSRC/P	924	69	G3PLE/P	92
35	G6WIR/P	896	70	G7TBJ/P	42

Checklogs were gratefully received from:
G0TOU/P in square IO83 and G0CRW/P in square J001

Leading Stations

Leading Eire Station	Paul Martin	EI2CA/P
Leading N. Ireland Station	Peter Lowrie	GI7JYK/P
Leading Scottish Station	Cockenzie & Port Seton ARC	GM0CLN/P
Leading Welsh Station	North Wales Wafflers	GW0NWR/P
Leading English Station	Oldham Radio Club	G1ORC/P
Leading Fixed Station	Leeds & District ARS	G4LAD
Runner-up Single Op.	Tony Crake	GOOVA/P
Leading Single Operator	Dave Hewitt	GW8ZRE/P
Runners Up	North Wales Wafflers	GW0NWR/P
Overall Winners	Oldham Radio Club	G1ORC/P

Leading stations using a single antenna

Pos	Name	Callsign	Antenna
3	Dave Hewitt	GW8ZRE/P	7-ele ZL-special
4	John Rudd & Kevin Porter	G7OCI/P	Maspro 10-ele Yagi
5	Tony Crake	GOOVAP	Tonna 13-ele Yagi
6	Peter Thompson	G8DDY/P	MET 19-ele Yagi
7	Bob Reeves	G8VOIP	Tonna 13-ele Yagi
8	Charlie & Sue Jordan	GW0PZO/P	home-brew 5-ele quad
9	Rochdale & District ARS	G3RIK/P	Jaybeam 10-ele Parabeam
10	Dave Hobro & Dan Esdale	GW4IDF/P	Tonna 17-ele Yagi
11	The North East Ex-pats	GOHDV/P	Tiger 9-ele Yagl
12-	Andrew Jervis	G6ZYD/P	Jaybeam 14-ele Parabeam

Leading stations in each locator square

DON'T FORGET

The 17th PW
144MHz QRP
Contest will
take place
on Sunday
20th June
1999.

Square	Name	Callsign	No. entrants in square
IN79	David Barlow	G3PLE/P	1
1062	Paul Martin	EI2CA/P	2
1063	John O'Sullivan	EI6ARB P	1
1070	David Blackford	G3NPB	2
1072	Decian Lennon	EI9HQ/P	2
1074	Peter Lowrie	GI7JYK/P	-2
1075	Falkirk Radio Club	GM0FRC/P	1
1080	Poole Radio Society	G6MXL/P	3
1081	Dave Hobro & Dan Esdale	GW4IDF/P	5
1082	North Wales Wafflers	GWONWRIP	3
1083	Dave Hewitt	GW8ZRE/P	10
1084	Phil Davies	MOAYB/P	1
1085	Cockenzie & Port Seton ARC	GM0CLN/P	.3.
1086	Tom Harrison	GM3NHQ/P	1
1090	Peter Thompson	G8DDY/P	5
1091	Tony Crake	G0OVA/P	4
1092	John Rudd & Kevin Porter	G7OCI/P	5
1093	Oldham Radio Club	G1ORC/P	9
1094	Hambleton Amateur Radio Society	G3MAE/P	3
1095	Tynemouth Amateur Radio Club	GX0NWM/P	\$1
J000	Alastair Turner & Peter Hutchinson	G4RUL/P	٦,
J001	South Essex ARS	G4RSE/P	.6
J002	Roy Smith	GORRC	1

Leading multi-operator stations

Pos	Name	Callsign	Score	oso	Squ	Loc	Ant	a.s.l.(m)	TX/RX
1	Oldham Radio Club	G10RC/P	6216	222	28	1093	2×9Y	660	FT290R
2	North Wales Wafflers	GW0NWR/P	5456	176	31	1082	2x17Y	560	FT736
4	John Rudd & Kevin Porter	G7OCI/P	4530	151	30	1092	10Y	140	FT290R2
В	Charlie & Sue Jordan	GW0PZO/P	3318	158	21	1083	5Q	450	FT290R
9	Rochdale & District ARS	G3RIK/P	3150	150	21	1083	10Y	335	FT290R
10	Dave Hobro & Dan Esdale	GW4IDF/P	2772	132	21	1081	17Y	420	IC202
11	The North East Ex-pats	G0HDV/P	2736	144	19	1093	9Y	300	TR751E
12	Worthing & District ARC	G1WOR/P	2675	107	25	1090	30col	240	IC275E
16	Alastair Turner & Peter Hutchinson	G4RUL/P	.2134	97	22	1000	16Y	185	IC251
17	Cockenzie & Port Seton ARC	GM0CLN/P	1848	88	21	1085	3x14Y	415	IC275E

Leading single operator stations

Pos	Name	Callsign	Score	oso	Squ	Loc	Ant	a.s.l.(m)	TX/RX	
3	Dave Hewitt	GW8ZRE/P	5226	201	26	1083	72	305	TR751E	
5	Tony Crake	G00VA/P	4480	128	35	1091	13Y	295	TR751E	
6	Peter Thompson	G8DDY/P	3885	111	25	1090	19Y	240	FT221R	
7	Bob Reeves	G8VOI/P	3422	118	29	1090	13Y	270	IC211E	
12	Andrew Jervis	G6ZYD/P	2675	107	25	1093	14Y	425	IC260E	
14	Jon Page	G1POS/P	2489	131	19	1092	16Y	300	FT480R	
15.	Mike Baguley	GW7LQD/P	2413	127	19	1082	2x9Y	360	FT290R2	
18	Peter Lowrie	GI7JYK/P	1826	83	22	1074	12Z	150	FT290R	
19.	Paul Martin	EI2CA/P	1702	74	23	1062	11Y	400	FT290R	
21	John O'Sullivan	EI6ARB/P	1679	73	23	1063	9Y	440	FT290R	



ollowing the suggestions from last year's entrants. we're introducing a new feature to the results this time and each entrant will automatically receive a personal photocopy of the adjudication sheet so that they can see the comments their magazine drew from the panel of judges. In this way, the adjudicators hope to encourage everyone, not just those who are successful.

Now in its third year, the magazine competition has attracted entries from outside the UK - including one in a foreign language. The foreign language - you might have thought - would have been a barrier to achieving a good result...but as you'll read later it certainly wasn't the case!

Adjudicating Panel

Unfortunately, the adjudicating panel lost one of its founding members during the run-up to the start of final judging when Donna Vincent G7TZB was appointed to a new post as Editor of her own magazine. So, I had to take the decision to replace her before the 'PW side' of the judging took place by appointing Tex Swann G1TEX, PWs Technical Projects Sub-editor and staff photographer.

Appointing Tex G1TEX to replace Donna was an appropriate action because he's been a club magazine Editor himself and is active in the Poole Club (which did not enter

the competition). He joined Jim Bacon G3YLA, David Barlow G3PLE, Dave Wilkins G5HY, and myself on the 'local clubs' section and we were joined by the Chairman of the Salisbury Club Jerry Pennell GOWHE.

National Category Winners

The 'National'
Club category is open to those
Amateur Radio clubs who cover more than 'local' areas. And of course... there's nothing to stop a club from overseas joining in the fun - which they did for the first time this

year! There were four entries and all came with high standard magazines.

The adjudication panel were delighted to receive entries from 'national' clubs in the UK - and one which is based in Holland. In fact - despite being in the Dutch language - the panel were immensely impressed by the entry and I'm pleased to announce that The 'National' Club winners in 1998 are the Benelux QRP Club.

Although only two of the judges can read Dutch everyone had something really encouraging to say about Nieuswbrief, Fig. 1, which scored 44 out of a possible 50 points. Jim Bacon G3YLA commented "I really liked this one, the print quality of the text and diagrams was very high".

Tex Swann (one of the Judges able to read Dutch [haltingly] and who is also As Chairman of the panel of adjudicators, Rob Mannion G3XFD presents the results of the 1998 Practical

Wireless & Kenwood Electronics 'Club Spotlight' Club Magazine Competition.

well-versed in German) said.... "Excellent coverage for a QRP Club, well laid out with good diagrams...made me want to read it even though I found it hard going to read in Dutch in places. Very professionally done". My

own comments on the adjudication sheet were: "Excellent... even for the English reader. Lots to 'do', lots of news and full of 'character' and charm".

Robert van der Zaal PA3BHK produces the magazine - it covers Holland, Belgium and ed the Leicester Show at Castle Donnington on Saturday 26th September to collect the National Club category prize - the **G2FIX** Memorial Trophy otherwise known as 'Bert's Bell' in memory of Bert Newman G2FIX. Presented by the late G2FIX's sister Hilda Rusbridge (she'd travelled from Andover). 'Bert's Bell' (made by Hilda's son-in-law and sponsored by the entire family) was gratefully accepted in the presence of many generations of the family, Fig. 2. In return Robert presented Hilda with a fresh Edam cheese - straight from

The photograph in Fig. 3, clearly shows Hilda's delight and she thanked Robert and everyone and said she (and her

Hollandi



Fig. 1: The Benelux Nieuwsbrief which so impressed the judging panel.



Fig. 2: Hilda Rusbridge (sister of the late G2FIX) presenting the Bert Newman G2FIX Trophy - 'Bert's Bell' - to Robert van der Zaal PA3BHK of the Benelux QRP Club. Hilda was ably supported by many generations of her family!

Luxembourg - the
'Benelux' countries of
course - together with
four others. These include
Henk PAOGHS,
Veronica PA3DWA
(Widow of the Benelux
QRP Club's Founder Frans
PAOGG), Wim PAOWDW
and Adriaan PAOATG.

Robert PA3BHK attend-

family) will continue to support the competition for as long as they can because they consider it to be so important and an appropriate way to commemorate Bert G2FIX who was a natural 'communicator' himself.

Other entries in the 'National Category' were



Flg. 3: A surprise gift from Holland! Robert PA3BHK presents fresh Edam cheese to Hilda Rusbridge.

the 1998 winners the **British Amateur Radio** Teledata Group -BARTG - (Second with 43 points), the Royal Air **Force Amateur Radio** Society - RAFARS - (joint 3rd with 40 points) and the **Royal Signals Amateur** Radio Society (also 3rd with 40 points).

Incidentally, the adjudicators were very impressed with all the 'national' entries, stating that they all offered' excellent value for membership' rates. Personally, I can also state how pleased I was to see an entry from RAFARS because I often listened to **Bert Newman G2FIX** acting as their 'net controller'. So, well done the 'nationals' and you'll get your individual adjudication sheets soon.

Club Spotlight Trophy

As the PW 'Club Spotlight' magazine contest goes from year-to-year the standard of entries is also increasing at a great rate of knots. There were 11 entries in the 'Local Club' category this year - and the standard was supremely high.

However, despite the very high standard of the entries the adjudicators had no hesitation in awarding the first prize to the Crowborough &

District Amateur Radio Society whose magazine Crowstalk, Fig. 4, won an excellent 49.5 points out of a maximum of 50!

Eric Tucker G3TXZ, Chairman of the C&DARS and Editor of Crowstalk is seen accepting the PW & Kenwood Electronics 'Spotlight' Trophy, Fig. 5. from Dave Wilkins G5HY at the Leicester Show.

accompanied by a group of enthusiastic supporters from the Society.

Dave G5HY's own comments on the adjudication sheet were: "A truly excellent production...congratulations". Jim Bacon G3YLA commented "A very nice newsletter indeed, clearly set out, with sensible use of colour....in my view the best here". David Barlow G3PLE said: " Wow - this is it - fantastic annual subs for 11 issues a year, value great, layout great - colour great - 10 points (maximum) no bother"!

My comments were "Truly Superb editorial, presentation, style and approach. Best club magazine l've ever seen". However, I'd like to leave the last words to Tex Swann G1TEX as they are most appropriate! Tex commented: (amongst other things) "...they deserve to win. Offer the perpetrator a job on PWquick"! So, well done Crowborough, the adjudicators have no doubt you'll look after and 'treasure' the trophy until next year!

High Standards

The other entries also had very high standards - and the adjudicators were impressed at the quality of editorial and design which came from (literally) 'one man' (person really!) band productions. Well done everyone

Runners-Up (nobody 'loses' in this friendly competition!) The

Chestnut & District ARC scored 45.5, and the Cheltenham Amateur Radio Association scored 44.5 along with the Yeovil Amateur Radio Club who also scored 44.5. Congratulationsl

The Cayman **Amateur Radio Society** ZF1A (Yes - the 'Exotic DX' Cayman Islands) scored a very creditable 43.5 for their fascinating

entry. Well done!

Last year's winners Cockenzie & Port Seton scored 43, followed by North Ferriby United Amateur Radio Society (East Yorkshire

formerly scored 41.5.

A special

mention must District ARS. be made for the 'one man band' produced magazine Flightpath (Flight Refuelling Amateur

Radio Society) which scored 41 points because of the tremendous efforts of the severely disabled Editor. Trevor Taberner GOUGS suffered a severe stroke some years ago and has difficulty in walking, writing and speaking but still manages to produce Flightpath. An inspi-

ration to us all so the adju-

dicators thought. Well done Trevor!

The Wythall Radio Club were awarded 38 points for their entry, and the Warrington Amateur Radio Club scored 37.5 points. And just to demonstrate that the last is certainly not the least - the **Gloucester Amateur** Radio & Electronics Society's entry was awarded 36.5 points and drew the comment "A

> promising good ideas" from judge Jim Bacon G3YLA. So, hopefully...Jim's comment will encourage their entry for 1999.

In finalising the 1998 results reports - and on behalf of the judging panel I congratulate everyone who entered. It doesn't matter if you didn't win - because

no matter how well you scored in our competition - you are serving your club and its members. Our hobby can only go from strength-to-strength with efforts like yours. So, keep up the good work - keep sending the magazines into us for news 'mentions' in PW and most importantly make sure you enter next year's competition!




Fig. 4: Winning entry 'Humberside') in the 'local' club category - Crowstalk from the Crowborough &





Fig. 5: Eric Tucker G3TXZ, Chairman of the C&DARS and Editor of Crowstalk accepting the PW & Kenwood Electronics 'Spotlight' Trophy from Dave Wilkins G5HY at the Leicester Show, accompanied by a group of enthusiastic supporters from the Society.


TREAT YOURSELF FOR CHRIST

- AND THEY **DON'T COME** THAN THIS!

PLUS £3.50 P&P.

n pages 30 & 31 of the May issue of Practical Wireless, Dick Pascoe GOBPS reviewed the Hora C408 430MHz transceiver. He reported that "...despite its small size it feels like a 'real' radio" and that it is "...maybe the best yet"!

So, if you cannot wait to get your hands on this little rig but didn't want to pay the full price, or perhaps you may know someone who would like a Hora C408 for Christmas! Now's your chance to purchase it. Standard price is £89.95, but we have arranged a special offer with Waters & Stanton PLC which gives you the opportunity to buy a Hora C408 for just £75 plus £3.50 P&P.



For full details on the Hora C408 430MHz transceiver you can read the GOBPS Review in the May 1998 issue of Practical Wireless, back issues are available from the PW Bookstore, Tel: (01202) 659930.

ORDER FORM

Name:						****	• • • • • • • • • • • • • • • • • • • •
Address:	****************	f-1875			***************	*****************	
		4		• • • • • • • • • • • • • • • • • • • •	****************	ę śróżnie i przez jeżny je s śr	
Postcode:			Telepho	one:	• • • • • • • • • • • • • • • • • • • •		**********
l enclose a	Cheque/Pos	tal order (naval	ble to PW Pub	dishing Ltd)	for f		

☐ Please charge my Access/Visa card the sum of £

Card No:

Valid From To Signature

Offer open until 31st December 1998.



special offer

LL SIZE THE HORA C408 FEELS LIKE A REAL RAD



lan Poole G3YWX continues his regular series by answering the question..."What is a bi-polar transistor"?

The bipolar junction transistor is used today in vast quantities, both individually as discrete components and inside integrated circuits. It's a very versatile device, found in many applications and at a wide range of frequencies.

The bipotar transistor is over 50 years old now. Three scientists named **Bardeen**, **Brattain**, and

Spring to hold the perspex wedge onto the Germanium

Emitter Collector connection

Perspex Wedge

Metallisation Base connection

Germanium

Fig. 1: The original point contact transistor - dating back to 1947 (see text).

Shockley working at Belt Laboratories in the USA discovered the device.

The scientific trio had been researching an idea for a field effect device, but they had been unable to make it work. And as they had not been able to discover why the device did not function they'd decided to follow some other lines of research. In doing this they came across the idea for the bipolar transistor, Fig. 1, and they quickly succeeded in making it work in late 1947.

Only A Week

It was only a week after their initial discovery that the team

demonstrated it in front of a group of executives at Bell Laboratories. The form of device they demonstrated was called a 'point contact transistor' because it consisted of two metal contacts placed very close to one another on a piece of n-type germanium.

During the 1950s, other types of transistor based on the same principle were developed. These

included the junction transistor which is 'grown' from two junctions fabricated on the same substrate.

It took some while for transistors to become generally accepted, initially they were very expensive and their performance

was poor. However, at the beginning of the 1960s transistor prices began to fall and their use rose dramatically. Now the world would not be the same without them!

The Structure

In practice, the internal structure of the transistor can be made either in a p-n-p format where an n-type region is sandwiched between two p-type regions.

Alternatively it can use an n-p-n format where the centre section is of p-type material, as illustrated in Fig. 2.

The centre region is called the **Base**. It derives its name from the first point contact transistors where the centre connection also formed the mechanical 'base' for the structure.

It's essential that the base region should be as thin if high levels of current gain are to be achieved. Often it may only be about 1µm (one millionth of a metre) across.

A variety of different structures are used to make transistors today. The diagram, Fig. 3, illustrates two of the many variations that are used.

How They Work

So, let's now look at how the bipolar transistor works. And simply speaking, the transistor

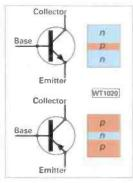


Fig. 2: Transistor symbols and diagrammatic structures.

can be considered as two p-n junctions that are placed back-toback.

In operation, the base emitter Junction Is forward biased and the base collector junction is reverse biased, as shown in Fig. 4. When a current flows through the base emitter junction...a corresponding and larger current is seen to flow in the collector circuit.

To understand how the effect occurs, I'll take the example of an n-p-n transistor. (The

same is found to be true for a p-n-p transistor except that holes are the majority carriers instead of electrons and the voltages are reversed).

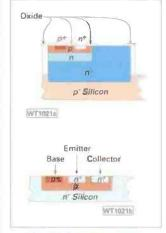


Fig. 3: Some transistor structures in use in today's electronics.

Collector base junction is reverse biased Collector current Base current flows across forward biased junction

Fig. 4: Transistor operation (see text).

Collector Base Junction

Now let's take a look at the collector base junction. This is reverse biased and (as I described in 'What is a PN Junction' in the April 1997 issue of PW it will be remembered that the majority carriers in the n-type region are electrons and in the p-type region they are holes.

In other words in an n-type region there are free electrons that are able to move around the lattice structure of the semiconductor. Similarly in a p-type region there are free holes.

When the junction is forward biased the electrons move from the *n*-type region towards the *p*-type region and the holes move towards the *n*-type region. Finally, when they reach each other they combine enabling a current to flow across the junction.

When the junction is reverse biased the holes and electrons move away from one another resulting in a depletion region between the two areas and no current flows. In the case of the transistor the second junction between the base and emitter plays a vital role.

In use and when a current flows between the base and emitter, electrons leave the emitter and flow into the base. Normally the electrons would combine when they reach this area however, the doping level in this region is very low and the base is also very thin. This means the most of the electrons are able to travel across this region without recombining with the holes.

As a result the electrons migrate towards the collector, because they are attracted by the positive potential. In this way they are able to flow across what is effectively a reverse biased junction and current flows in the collector circuit.

It is found that the collector current is significantly higher than the base current. The ratio of the base to collector current is given the Greek symbol 8. Typically the ratio 8 may be between 50 and 500 for a small signal transistor. This means that the current in the collector will be between 50 and 500 times that flowing in the base. For high power transistors the value of 8 is likely to be smaller, with figures of 20 being not unusual.

Current Amplifying

The transistor is a current amplifying device, unlike the thermionic valve and the field effect transistor (f.e.t.), both of which depend upon voltage changes to operate.

It's the amount of current flowing in the base circuit that controls the amount of current flowing in the collector circuit. And although it is a current operated device, the bi-polar transistor can be used in just as many applications as f.e.t.s, proving to be more suitable in many applications.

Next time I'm going to answer the question "What is a Thyristor"?

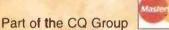
FIRST FOR MAIL ORDER WWW.COCOCO.COM

Cavendish House, Happisburgh,

Norfolk NR12 ORU



UK Mainland carriage included in pricing!















BARGAINS GALORE I JMN STOCK-TAK

U.S.A. H.F. ANTENNAS

Mosley Antennas have pre-drilled, colour coded elements making assembly quick and easy. Hardware is Stainless Steel; Tubing, aircraft grade, drawn, aluminium. The telescopic tubing is therefore closer tolerance, so no unsitely hose clamps like other makes. Mosely have two traps in each trap assembly. A Mosley 3 element, has 6 trap assemblies, other makes have twelve!

Consider the difference this all makes to wind loading and

structural stability

Stipetulal Stipinty.										
VERTICALS.	RV-4-C	10/15/20/40m		£278	£249					
	RV-6-C-WARC	10/12/15/17/20/40m		£369	£329					
	RV-7-C-WARC	10/12/15/17/20/30/40m		£390	£349					
STANDARD	TA-33-JR-N	10/15/20m	3 EL	£359	£319					
	TA-33-JR-N-WARC	10/12/15/17/20m	4 EL	£511	£439					
HEAVY DUTY	TA-33-M	10/15/20m	3 EL	£521	£449					
	TA-33-M-WARC	10/12/15/17/20m	4 EL	£672	£569					
CLASSIC	CL-33-M	10/15/20m	3 EL	£693	£529					
	CL-36-M	10/15/20m	6 EL	£1006	£659					
WARC BANDS	TW-33	12/17/30m	3 EL	£844	£299					

FOR OUR FULL CATALOGUE SEND £2 IN STAMPS

Lightweight makes fold in the first wind, and have poor bandwidth due to small diameter elements. CQ-DX have excellent bandwidth - and no trimming capacitors! D.C. grounded, sealed to prevent moisture ingress, and with 'N' socket downleads

Don't throw money away on short term solutions. Buy a beam that will last! BUY CQ-DX!

Model	Band	Elements	Gain	Boom	Price	
CQ-DX 50/4Y	6m	4 EI	10.6dB	3.8m	£114.95	89.95
CQ-DX 144/4Y	2 m	4 El	10.6dB	1.5m	£72.45	56.95
CQ-DX 144/10Y	2m	10 EI	13.6dB	3.6m	£97.45	69.95
CQ-DX 144/10XY	2m	10 El Crossed	13.6dB	4.0m	£119.95	79.95
CQ-DX 430/10Y	70cm	10 EI	13.6dB	1.5m	£77.45	54.95
CQ-DX 430/18Y	70cm	18 EI	17.6dB	2.8m	£87.45	64.95
CQ-DX 430/18XY	70cm	18 El Crossed	17.6dB	3.2m	£102.45	79.95



SWR/POWER METERS

CROSS NEEDLE CN-144

140-170MHz 15/150/1500W

£87.45 £64.95

AUTEK RF ANTENNA ANALYSERS RF1 HF £179.95 .2 to 35 MHz in 5 bands

RF5 VHF/UHF £299.95

35 to 75 MHz, and 138 to 500MHz (typically 530MHz) in 3 bands

Protective Case £14.95 FREE WITH RF1 or 5

The RF1 adjusts antennas, feedlines, and RF networks. It measures RF values of true impedance (0-2000(2), SWR (1 to 15:1), C (0-9999pf) and L (<0.04 to 300pH). It instantly reads out impedance and SWR. Feedline loss and phasing, Q, tuned-circuit resonance can be accurately measured and adjusted. L and C are measured at the RF frequency of interest, not at 1kHz or 100 kHz as with other L/C meters.

The RF1

The RF5 measures RF values of true impedance (0-600Ω), SWR (1 to 6:1), and its INSTANT SWR mode finds the frequency of minimum SWR (or Z) on command automatically

Both units fit in the pocket, and run on a standard 9v battery (or 7 - 12v). Practical Wireless, December 1998

The World's Largest Wire Antenna Manufacturer Sigma Antennas are easy to assemble using the supplied instructions

Trapped Dipoles SO239 TERMINATION



All trapp	ed dipoles can have a	3kW Current	Balun optio	n for only £	18 extra.
SD-32	20/15/10m	2 Trap	27' long	£91.45	79.95
SD-34	20/15/10m	4 Trap	24° long	£152.95	129.95
SD-42	40/20/15/10m	2 Trap	55' long	£97.45	84.95
SD-44	40/20/15/10m	4 Trap	47' long	£157.95	134.95
SD-52	80/40/20/15/10m	2 Trap	105' long	£113.95	94.95
SD-54	80/40/20/15/10m	4 Trap	97' long	£171.95	139.95
SD-56	80/40/20/15/10m	6 Trap	82' long	£228.95	189.95
SD-68	160/80/40/20/15/10m	8 Trap	154' long	£307.95	259.95
SD-610	160/80/40/20/15/10m	10 Trap	148' long	£359.95	289.95
SD-162	160/80m	2 Trap	208' long	£135.95	119.95

CALLSIGN CLOCK £39.95 includes world-wide delivery

Hand finished with CALLSIGN on the face. An ideal gift for Radio Amateurs. A useful addition to any radio shack, and a valuable operating aid. A large face gives excellent visibility across a radio room. The hour is indicated in 12/24 hour format. Three colour with blue sky effect background. Global map shows countries with their bearing in degrees.

Models are available centred on other world areas.

WHEN ORDERING STATE, CALLSIGN & AREA OF WORLD



GRAPHICAL SWR ANALYSERS

NEW FROM AEA

Produces a graphical display of SWR. Can be linked to a PC to save plots or print out.

SWR 121 HF 1-32MHz £299 £259 SWR 121 V/U 120-175, 200-225, 400-475MHz £399



PROTECT YOUR INVESTMENT WITH A **DELTA 1.5KW COAX SWITCH**



The only antenna switches with built in Arc Protection

4 WAY 4 WAY

S0239 to 600MHz £102.95 N TYPE to 1300MHz £119.95

79.95 89.95



2 Way illustrated **HEAVY DUTY PSU's**

These top quality, stabilized, protected power supplies, are the most compact design available, measuring only 160 x 120 x 280mm

HT1420 £149.95 89 95 HT1520 13.8v DC Voltage 20/25A

Current Rating

£169.95 With Voltage & Current Meters Voltage 3.5-18v DC, 20/25A

99.95

Introducing...

The 'Tinny Dipper'

In the first part of the 'Tinny Dipper' project, I'm going to introduce you to an extremely simple and effective method of making the plug-in coil units required for the project. The plug-in coils will be fabricated from the Synthetic Resin Paper Board (SRPB) printed circuit board material I've recommended you to use in the past.

The 'Tinny Dipper' project - so called because it's built into a Mackerel, Herring or Kipper tin (oval shaped, fabricated from aluminium type with the 'peel back the lid' opener) is designed to cover all the useful frequencies from l.f. to h.f. And by following my design approach, very little in the way of calibration will be needed - resulting in a very useful little


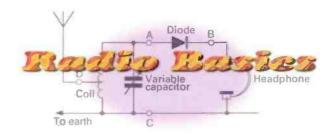


Fig. 1: Sections of the synthetic resin paper board (SRPB) p.c.b. material cut for use as coil formers. Both sections are 30mm wide, the longer section is 100mm long and the shorter is 55mm long. The slot in both sections is 35mm (see text for description of assembly technique).



instrument to help you create further projects.

The circuit - I claim no originality here because it's been around for perhaps 30 years or so - only requires one MPF102 field effect transistor (f.e.t.) and by now you'll be very familiar with this device! Incidentally, although I think I first saw the circuit in the ARRL Handbook in 1970 - It's been published so many times it must be one of the most popular (and reliable) design of its type and can work with moving coils meters ranging 50µA full scale deflection (f.s.d.) to 500µA f.s.d.

The coils are extremely easy to make - but they do take time so I suggest you start

making the basic units now ready for the electronic construction stages. Incidentally, the plug-in type of coil I'm introducing in this project will also feature later on in the series - in early 1999 - in use with a small valved receiver project.

The valved receiver will use the plug-in units and they have proved so successful that I've managed to make a coil unit with eight (yes eight!) connections! Interested ...?... just read on...you'll be surprised just how easy and effective the coil units are.

Basic Board

By making the plug-in units from basic p.c.b. material the coil formers can become virtually standard and if you follow my instructions you should end up with the same results. The first job is to cut strips 30mm wide from the large board. (You'll

need around a dozen of these strips).

It will be to your advantage to cut the strips from the main sheet by using the

scraping/grooving method I've described in the previous projects using the material. This is because the file-cut edges provide a 'chamfer' which eases insertion into the eventual p.c.b. style 'sliding socket connector'. (make sure you cut from the backing material towards the copper plated side of the p.c.b material).

The photograph,
Fig. 1, shows the
p.c.b. material cut
to length ready for
the coils to be
assembled. The
shorter strip is
55mm long. The
longer strip is
100mm long.

The slot on both sections of p.c.b. strip is 35mm long and it's important to use

a full size hacksaw blade to ensure the resulting slot is wide enough to take the second part of the coil, as illustrated in Fig. 2.

You'll see that on the left hand side of Fig. 2 that the two sections are in the process of being slotted together to form a cruciform section of material. And although it's not easy to see in the right-hand side photograph - the two sections are forming a free-standing cruciform former.

If you make a fairly neat cut, the p.c.b. material will form a firm (end profile) 'cross' (cruciform) shape. But don't worry if you don't make it that neat (perhaps it 'wobbles' slightly?) because you can stabilise the assembly in the final stages with very small amounts of epoxy resin adhesive.

If you don't have access to a full size hacksaw you can

buy suitable blades for mounting inside a standard 'Stanley' knife. And in fact that's just what I used myself when making the prototypes.

Etching Contacts

After you've cut the p.c.b. material to size, and tested the assembly to see if all is well you can proceed to the next stage – etching the contacts and tracks. However, you'll find that they're a tight fit (a very stiff push-to-fit, although gently tapping them together



Fig. 2: The prepared section in process of assembly (see text).

with a tack hammer or the back of a dust-pan brush will work) but with the slot length suggested the assembly should work extremely effectively.

Warning: Do not exceed the length of slot recommended because although a longer slot makes assembly easier the finished result is not so stable. The measurements I've given are those that have proved reliable in practice.

Once you've tested your batch of former assemblies - it's time to prepare the longer unit (100mm) for uses as the 'plug in' element. The diagram, Fig. 3, shows one of these sections of material ready for

This month in Part 1 of the project, the Editor Rob Mannion G3XFD, introduces the 'Tinny Dipper' transistorised dip meter project. But before you start soldering - it's time to make the coil units and prepare the main board!




Fig. 3: Completed prototype plug-in coil unit (left) showing coil wound over cruciform former unit. Plug-in section (right) ready for etching. Note pvc masking (2mm in from edge of board) to provide final copper track 'plug-in' contacts, and etch resist tracks for coil connections. (See Text).




Fig. 4: How the 'plug in' colls worked. A demonstration unit made from a completed coil unit and a pieces of scrap p.c.b. material. (See Text).

etching in the ferric chloride (on the right) with a completed unit with a demonstration coil wound on the cruciform former.

Note that the section of copper track which is to form the 'plug in' element on the right is protected by pvc masking tape (you can use ordinary insulating tape for this purpose). The shorter track to the wire anchoring point terminates with a small drill hole with a larger area or etch resist around it. The longer track, as shown in Fig. 3, goes to the top of the p.c.b. material strip where it too terminates at a wire anchoring point.

Note also that the pvc masking tape on the section awaiting etching is narrower than the earlier prototype. This is to provide a final narrower etched p.c.b. etched track to avoid the opportunity of short circuits between the unit and the main board and supports - in practice I found a 2mm gap to be adequate.


The completed coil illustrates how it looks when etched, assembled, and with the coil wound. In practice, the wire can be fixed with very small amounts of wax and/or by gently winding coloured pvc insulating tape which then also acts as a colour code identifier aid. Now it's time to look at the 'socket' end of the assembly which is to be on the main p.c.b. of the project.

Raised Contact Points

The 'socket' end for the plugin coil bases are simplicity itself and rely on raised solder pads on the printed circuit we're to etch onto the board. The photograph, Fig. 4, shows the basic idea demonstrated on a piece of scrap board and a completed coil unit- with the top 'cover' of the 'socket' (a section of Interested? Want to join in p.c.b. material which and have a go yourself, you is held down

by selftapping screws or small nuts and bolts) removed for clarity.

can...by just sending a large s.a.e. (with 50p stamp) asking for the free "Radio Basics" The plug-in Guide - Issue 1,283. coil unit slides in between the two sections (track side facing downwards) until the 'shoulder' of the coil unit reaches the top of the main p.c.b. The two large solder pads are tinned with solder (as illustrated) so as to be 'proud' of the p.c.b. itself. These make contact with the p.c.b. tracks on the underside (represented on the demonstration board by a 'track' illustrated by dotted lines on what is of course the



reverse side of the material).

With the top section of the p.c.b. acting as a restraint the naturally slightly 'springy p.c.b. material is forced slightly upwards. And once in place, the same natural springy effect ensures that contact is maintained until the coil unit is pulled clear.

I suggest that you make up a 'dummy' socket arrangement to ensure that all your coils fit snugly and that there's no shortcircuiting. The experience won't be wasted because you'll be familiar with how it works when it comes to the final assembly of the main p.c.b. - and we're now going to start the preparations by looking at how the board is prepared!

Template Time

It's template time - that is after you've got hold of the empty tin to use as an external casing for the project. (If you don't like tinned fish - you can always buy a tin and donate the contents to someone in the family who does. However, my Labrador, Mandy, shares my love of tinned fish...as did our cat Ginger. So, you

shouldn't find it too difficult to get hold of a tin if you've got pets and none of your family like tinned fish!

Turn the empty and cleaned tin upside down, place a sheet of paper underneath and run a soft pencil around the

perimeter. Cut the resultant oval shape out of the paper and then measure (or cut, judging by eye) a slightly smaller template (using the first as a quide) in stiff card until it makes a slightly stiff push fit' as a lid. (Don't dispose of the template - it'll come in handy later on in the series for future projects).

The photograph, Fig. 5, shows one of my prototypes

Fig. 5: Prepared p.c.b. section (copper side up) to provide lid and eventual 'chassis' for the 'Tinny Dipper'. See text for preparation details.

ready for use and posed with the p.c.b. 'lid' (the copper side on which the components are to be mounted is shown) to show the cut and folded down section required for the plugin coil unit to be mounted in. You should use the 'Ring Pull' end for this purpose carefully cutting the (soft) aluminium down 10mm (the tins seem to be a standard 20mm deep on the inside) and fold the metal over to form a double thickness.

Finally, with the help of a 'Self Grip' wrench (usually known as 'Mole Grips' in the UK) set the jaws to squeeze the metal 'sandwich' and crimp them together. This restiffens the end of the tin and forms the entry port for the plug-in unit. Carefully file the exposed container edges so they're not sharp.

Incidentally, it's worth having a pair of 'Mole Grips' in the workshop. They're extremely versatile and can hold p.c.b. material for cutting (clamped to your workbench) among many other jobs - including the task ve already mentioned.

Next month I'll describe the final assembly stages of the 'Tinny Dipper'. However, in the meantime there's more than enough to keep you busy. Cheerio until DW

Radio Basics November

Up-date & Corrections: Annotated photograph - p.c.b. design for the 'Radio Basics' 3.5MHz to medium wave converter. Please see the 'Errors & Up-dates' on P61 of this issue.

Rob Mannion G3XFD.



IULTICOMM 200

★ FINANCE AVAILABLE ★ LARGE SHOWROOM ★ BEST PRICES



$U \star YAESU$ $YAESU \star YA$

FINANCE AVAILABLE

FOR A FINANCE EXAMPLE, PLEASE LOOK ON THE NEXT PAGE

FINANCE AVAILABLE



FREE SP-8 - MID-100

YAESU FT-1000MP AC

Yaesu's flagship 1.8 - 30MHz 100W all mode. EDSP filter, auto ATU. Collin's filters. The ultimate

OUR PRICE £2199.00 or 36 mths @ £71.82

The most remarkable
HF/VHF/UHF transceiver
available today. Remarkable
performance. Fabulous price:
CALL US NOW FOR OUR
BEST PRICE.

or 36 milis @ £45.56

YAESU FT-847



FREE PSU & MD-100



FREE PSU

YAESU FT-920

Despite competition from Icom & Kenwood, the 920 clearly remains our most popular transceiver ever sold, Full HF + 6m coverage. No‰ supplied with AM & FM.

OUR PRICE £1299.00

or 36 mths @ £42.43

YAESU FT-8100

This great value for money dual band mobile transceiver features detachable front panel, 50W on 2m, 35W on 70cms, wide band receive & easy to read display.

OUR PRICE £399.00

or 36 mths @ £13,03



FRÉE LUALBAND ANZENNA



FREE FM.

YAESU FT-840

Yaesu's entry model HF transceiver. General coverage receive. Full 100W output. Great value for money and fabulous performance for its price.

OUR SPECIAL PRICE £649.00 or 36 mths @ £21.20

YAESU VX-1R
What a superb dual band hand-held transceiver and scanner. All in one complete package. Alpha numeric display, CTCSS, dual watch & 16 hours receive compatability

OUR PRICE £239.00 or 36 mths @ £7.81



FREE SOFT CASE & SMA ADAPTOR

ICOM



ICOM IC-746

Latest HF + 6 + 2mtr transceiver. Extremely high spec and great value for money at £1369.00

or 36 mths @ £44,06.



ICOM IC-207H

Dual band transceiver. Detachable front panel, 50W on 2mtrs & 35W on 70cms. Super wide band receive with AM airband.
OUR PRICE £299.00

or 36 mths @ £9.41.

ICOM IC-R8500

Professional quality all mode **OUR PRICE £1199.00** or 36 inths @ £39.16.



ICOM

ICOM IC-706MkII

How much more can they cram into such a small transceiver? (DSP optional) HF + 6 + 2m OUR PRICE £829.00

or 36 mths @ £27.08.



WE NOW OFFER FINANCING

10% DEPOSIT

NEW OR USED EQUIPMENT Take up to 36 months to pay

ALL MAKES



Remote control head. Auto

PHONE FOR OUR PRICE

Financing can be arranged.

ICOM ACCESSORIES

ICOM ACCESS	CILLIS
AT-180 auto ATU	£299.00
AH-4 Auto tuner	£249.00
SP-7 Speaker	£36.00
SP-21 Speaker	£60.00
SM-8 Desk mic	£99.00
SM-20 Desk mic	£110.00

Filters always available

ICOM IC-T8E

Tri-band hand-held. Great rformance for it's size OUR PRICE £299.00 or 36 mths @ £9.77.



ICOM PCR-1000

Computer controlled receiver. Big reception from this little unit. 500kHz-1300MHz. All mode **OUR PRICE £259.00**

Standard version.



LOMBARD

CHARGE CARDS ACCEPTED 19.9% APR



SALES HOTLINE 01480 406770

★ USED EOUIPMENT ALWAYS WANTED ★ GUARANTEED TOP PRICES PAID



ALINCO DX-70T (H) HIF + 6, 100W CTCSS & CW

> **OUR PRICE £649.00** or 36 mths @ £21.20.

DR-150

DR-605

R-140





ALINCO DX-77 Interesting HF transceiver. Great Alinco value. reat Alinco quality. OUR PRICE £599.00 or 36 mths @ £19.56.





DR-610 Twin band high power.....£499.00



ALINCO DI-G5 EY

Brilliant value for money. Dual Vew low price

or 36 mths @ £7.35.

....£149.00 FDX-1 HE ATLL. Auto HF ATU £269.00 2mtr hand-held £149.00 EDX-2 DJ-191 DR-430 70cms, 35Ws,.....£219.00



DR-M06T (日) 20W, 6m.....£210.00

2mtr. 50W.....£249.00

Dual band..x...£329.00 2m 50W£215.00

JRC NRD-545 DSP

A remarkable receiver at a remarkable

SPECIAL OFFER PRICE £1499.00 or 36 mths @ £48.96.





IRC IST-245 HF + 6m transceiver, 150W. Remarkable

SPECIAL OFFER PRICE £1799.00 or 36 mths @ £58.76.

ALL PRICES INCLUDE VAT

AOR AR7030

AOR AR5000

CASH

PRICE

£38.51.

£1179.00

CASH PRICE £679.00 or 36 miles @



AOR AR8200

CASH PRICE

£369.00

£12.05.

or 36 mths @



RECEIVE

FAIRHAVEN RD-500

This is the most incredible receiver that we have ever seen. Phone to find out why. **OUR PRICE £799.00**

or 36 mths @ £22.83.



PRICES DO NOT



FINANCE EXAMPLE

All examples do not include PPP. Payment Protection Plan is available upon request.

10% APR Cash 36 Total deposit months @ credit price £289.00 £29.00 £9.44 £368.84 19.9%

WRITTEN QUOTATIONS AVAILABLE UPON REQUEST

BEARCAT 9000XLT

AM/FM switchable. **OUR SPECIAL PRICE**



£229.00 **ALINCO DJX-10**

> CASH PRICE £259.00 or 36 mths @ £8.46

WE HAVE AN EXTENSIVE RANGE OF NEW AND PREVIOUSLY OWNED EQUIPMENT.

FOR THE MOST ACCURATE AND UP-TO-DATE LIST, PLEASE VISIT OUR WEBSITE AT: http://www.multicomm2000.com

MOST OF OUR USED EQUIPMENT CARRIES A FULL 12 MONTH WARRANTY



CASH PRICE £429.00

or 36 inths @ £14.01

UNIT 3, 86 CAMBRIDGE STREET, ST. NEOTS, CAMBS PE19 1PI

FAX: 01480 356192 E-mail: sales@multicomm2000.com Website: http://www.multicomm2000.com



The Reluctant DXer

John
Worthington
GW3COI, our
reluctant DXer,
describes why
he will
probably stick
to "simple
natter either
on the key
or the
microphone"
and steer clear
of DX from
now on.

have never wanted to be a rare DX, but in 1988 I had to attend the birth of a grandchild and I found myself wielding the callsign VK7COI in Tasmania. What a flight! I had been to Sydney some three years before on a similar mission and knew all about jet lag and thought I knew what to expect, but the 'jet lag' symptoms on this VK7 trip made the Sydney one feel like a pleasant afternoon.

However, after a month's recuperation I set about setting up my set which I had bought with me in my hand luggage. It consisted of a Kenwood TS-120S, a mains 25A p.s.u., an a.t.u. (home brew, he added proudly), a multi-meter, a field strength meter, a Sony 7600D pocket h.f. band receiver, headphones and various bits like crocodile clips, insulation tape, small screwdriver, side cutters, electronic keyer and microphone.

For folk planning a similar trip, I should advise them to take a three month course of body building in the UK. You have to manhandle your 'hand' luggage quite often in many types of climates and when I staggered out onto the tarmac of Hobart, there were onlookers who thought they were witnessing the homecoming of a Beirut hostage.

I had been led to believe that our quarters in VK7 was to be a pleasant bungalow overlooking the harbour with ample space for a rhombic. But in fact, it turned out to be a single storey, tin roofed pioneer's joint with no garden at all, and squeezed into a narrow street packed with similar dwellings. However,

I was not dismayed as I have had QTHs that were just as bad in the UK.

Price Shake

The first thing I did was to buy an antenna wire, the price of this was a 'shaker' which worked out at 50p per foot for electric twin flex. My tight-fisted alter-ego cursed me for not having bought a length with me.

However, swallowing hard I erected - or rather 'placed' might be a better word - an '80m' and '20m' band dipoles on the same feeder with its centre on a telephone pole in the street. The 'legs' came away higgledy-piggledy (posing as telephone wires) to the house and I rehearsed my story for when the VK7 telephone men arrived. They never did come, probably because the street was a mass of mains, wire guys and phone wires, a common sight in VK.

Well, you'll want to know about all the DX I worked, or perhaps not. I'm not really a DX man as I prefer a simple natter either on the key or microphone, but in VK7 I found this simple pleasure was not available during daytime due to lack of activity. In the evenings it was not a great deal better and '80m', my favourite band, appeared as a huge stretch (3.5-4MHz) of very little except static crashes every night. It was possible to get a QSO but I had to call 'CQ' relentlessly and search diligently as if I'd been paid handsomely. The reason for this lack of stations is simple...a lack of stations!

The Australian mainland lay hundreds of miles away and even there, as I knew from my Sydney days, you had to work at it to get a QSO. The VKs have a c.w. net every Sunday morning in order to drum up stations, but it involves CQ after CQ and on a few occasions I was asked to take over from the fagged out net master. It wasn't a real net at all, but merely a rallying point for what few c.w. blokes there are on the VK scene.

I was thus driven to trying '40' at the DX hour for G land (about 5pm VK7 clock time). One evening, I was rewarded after several fruitless shouts by a QRZ from a Manchester station who soon lost patience with my weak signal and told me not to come on the band with such a lousy antenna and thereafter ignored my calls.

Chastened, I resorted to '20m' and in six weeks I managed to work 35 chaps who all gave me poor reports, but at least they got the callsign right. I began to get homesick for the racket of 'eighty' in the UK with its breakers and tuners.

I felt only pity for the poor VK lads and their empty bands and realised that the reason we Gs sometimes find it difficult to work VK is because there just aren't many about and the few that are make jolly sure they hang on to whoever they're in contact with. Come to think of it, a nice Christmas gift for a VK would be a cassette of what things are like over here on '80' and '40m' or '20' or '15m'. They'd be amazed!



Cartoon by John WorthIngton: Calling CQ relentlessly!

SRPTRADING

1686 Bristol Road South, Rednal, Birmingham B45 9TZ

WM-918 ELECTRONIC WEATHER STATION

WM-918 Electronic Weather Station allows the measurement and display of weather data.

> Displays indoor/outdoor temperature, relative humidity, dew point, wind speed, wind direction, wind chill, barometric pressure and daily & accumulated rainfall.

Four weather symbols show you a weather

forecast: sunny, partly cloudy, cloudy and rainy.

Memory for highest/lowest temperature, relative humidity, dew point temperature, maximum wind speed, minimum

wind chill, daily and accumulated rainfall.

Weather alarm warns you of high and low temperature extremes, rate of rainfall, wind chill, wind speed and drops in pressure.

E185.95 +£10 P&P



RS-232 port for connection to PC.



Antenna Rotator AR-300XL

Max load 60kg (with support

bearing). 360 deg rotation in approx 65 sec. (cable not supplied). Support bearing optional extra. £49.95 inc P&P.



Syncron SX-144/430

2m/70cm cross needle direct reading

SWR/1000W power meter. £39.95 inc P&P.



2m/70cm dual band mobile antenna featuring super strength mini-magnet (only 30m diameter) c/w miniature coax and plug.

SRP Mini-Mag

£19.95 inc P&P.

Gold Peak 1300

1300mAH Nickel Metal Hydride (NiMH)



AA size rechargeable cells. No memory effect. Over

twice the capacity of Nicads. £3.00 inc P&P.



Electronic Barometer/Thermometer

A unique LCD readout electronic barometer with weather forecast.

barometric pressure (with trend), indoor/outdoor temperature and clock/calendar displays. Features selectable 12-24hr clock and °C/°F temperature formats, audible storm warning and maximum/ minimum temperature memories. Can be free standing or wall mounted. Supplied with waterproof external temperature sensor on a 3m cable. £32.95 inc P&P.

P&P and carriage rates apply to mainland UK only. Please phone for overseas rates.

Opening times: Mon-Sat 9.30am to 5.15pm. We are Kenwood, Yaesu, Icom, & Alinco dealers.

Call Rod (G8SUP), Richard (G60RA) or Mary (M0BMH) on

TEL: 0121-460 1581, 0121-457 7788 FAX: 0121-457 9009



HORT WAVE RECEIVER UPER PACKAGE



Receive: SLOW SCAN TV WEATHERFAX SYNOPTIC RTTY etc. etc

JVFAX 7.1 using

HamComm 3.1

which is included in the package



System reg: 386 SX25 min, with 2.5Mb hard disc space VGA, 4Mb mem, serial port

Included in the HF35 package:

- ★ The popular HF3 short wave receiver with NEW 10 memory facility
- ★ Data output on the receiver and data lead for connection to your computer
- ★ UK power supply & long wire aerial
- ★ 2 year guarantee

Web site:

http://www.kbnet.co.uk/akd E-mail: akd@kbnet.co.uk

Telephone: (01438) 351710











Unit 5, Parsons Green Estate
Boulton Road, Stevenage
Herts SG1 4QG



Mail Order to: Eydon, Daventry,



Northants. NN11 3PT **T** 01327 260178



Build Your Station in Easy Stages!

DC2000 SSB & CW Receiver Kit

Great for the beginner as well as the experienced QRPer. Plug-In band system. DC2000 Kit: £22.90 (one band module included). Extra band module kits: £7.90 each, from 160 to 10M. HA22R hardware (pictured top left): £18.90

TX2000 QRP Transmitter Kit

5W CW RF output (adjustable) on160 to 20M bands, about 1W on 10M. Plug-In band filter. Very clean signal. Use with Rx and linking module for transceive. TX2000 Kit: £24.90 (with one band filter). Extra band filter kits: £6.90 each. HA23R hardware pack (pictured lower left): £16.90.

LM2000 Linking Module

 $Fits in receiver to link to transmitter. Side-tone, muting, IRT, CW filter. Kft: {\bf £16.30}$

Total to build this QRP Station: £99.90 (plus postage)



Multiband SSB Receiver

DXR20. Covers SSB and CW on 20, 40 & 80M bands as standard. Optional extra plug-in band modules available. Can link to TX2000 or AT160 for transceive (by adding LM2000 linking module). Versatile and popular, with great performance!

DXR20 Kit: £39.90. DCS2 "S meter" Kit: £10.90. HA20R hardware pack: £28.90

Enjoy the fun of home built equipment with HOWES KITS!



Top Value Receiving ATUs

CTU8: covers 500kHz to 30MHz. Efficient, flexible "T match" circuit. SO239 sockets. Improve your antenna performance!

Factory Built: £49.90. Kit (including case and all hardware): £29.90.

CTU9: as CTU8 plus balun, bypass switch and terminal posts. The fully featured Rx ATUI Factory Built: £69.90. CTU9 Kit (including case and all hardware): £39.90.

ACCESSORY KITS

Active Antenna. 150kHz to 30MHz E8.90 DFD4 Add-on Digital Readout for superhets £49.90 AA4 25 to 1300MHz Active Antenna £19.90 DFDS Digital Frequency Counter/Readout £54.90 AB118 118 to 137MHz Active Antenna £18.80 SPA4 Scanner Preamp. 4 to 1300MHz £15.90 RX Antenna Selector/Attenuator Morse Side-tone/Practice Oscillator ASU8 £27.90 Internal SSB & CW Filter for our RXs £10.50 CSL4 SWB30 SWR/Power Indicator, 30W 1-200MHz £13 90

"S Meter" for direct conversion RXs £10.90 Crystal Calibrator, 8 intervals + ident £16.90 Counter Buffer (fit to Rx to feed DFD5) £5.90 (optional hardware packs are available to suit many of the above kits, please enquire]



Audio Filter - £29.801

Clean up your reception!

Reduce noise and interferencel • Sharp SSB / Speech filter with faster roll-off than If

crystal filters! • 300Hz bandwidth CW filter • Printed and punched front panel • All aluminium case Simply connects between radio and external loudspeaker or headphones . Sults receivers & transceivers • ASL5 Kit plus HA50R hardware: £29.80

Please add £4.00 P&P, or £1.50 P&P for electronics kits without hardware.

HOWES KITS contain good quality printed circuit boards with screen printed parts locations, full, clear instructions and all board mounted components. Sales, constructional and technical advice are available by phone during office hours. Please send an SAE for our free catalogue and specific product data sheets, or you can browse this information on our Internet Website (URL at top). UK delivery is normally within seven days.

73 from Dave G4KQH, Technical Manager.



November 14: The SAMS '98 Computer & Electronics Show is to be held in the Bingley Hall, Staffordshire Showground, Weston Road, Stafford (A518 Stafford-Uttoxeter Road). signposted from junction 14 on-M6, (bus shuttle from Stafford Railway Station). Doors open 1000 to 1600. Admission for adults is £3, children under 14, 50p, Concessions, OAPs, RSGB Members, Student Card, UB40, £2, (Advance Tickets £2 plus s.a.e.). There will be masses of free parking, a licensed bar from 1100 and refreshments, meals and a cafeteria. A great day out! Sharon Alward, Sharward Promotions, Knightsdale Business Centre, 30 Knightsdale Road, Ipswich, Suffolk IP1 4JJ, Tel: (01473) 741533, FAX: (01473) 741361 or E-mail: services@sharward.co.uk

November 22: The Bishop Auckland Radio Amateurs Club (BARAC) Rally will take place at

Spennymoor Leisure Centre. Please note that this is a new venue, ideally suited for both trader and disabled as it boasts good parking and easy access to large ground floor hall. There will be the usual radio, computer, electronics and Bring & Buy stalls as well as catering and bar facilities. Morse tests will be available on demand. As you can imagine, there is lots to do for all the family within the confines of the leisure centre for those of the family not quite interested in radio. Doors open at 1100 (1030 for any disabled visitors). Admission is £1, and under 14s go free of charge, if accompanied by an adult. Talk-in on S22. Keith MOBLN on (01388) 601401 or (0374) 417660

November 28/29: The London Amateur Radio & Computer Show Is to be held at the Lee Valley Leisure Centre, Picketts Lock Lane, Edmonton, London N9 0AS. Doors open 1000 until 1700 each day. Admission is £3 for adults, £2 for OAPs and under 14s. There will be free parking for 2000 cars, a large trade show, Bring & Buy, catering, licensed bar, on-site camping, special interest groups, disabled facilities, cloakroom, Morse tests on demand, a talk in on 2m and 70cm and family attractions.

December 5: The Rochdale & District Amateur Radio Society are holding their traditional radio rally at a new venue, two miles NW of Rochdale Town Centre on the A680 Rochdale to Edenfield Road at Cutgate. Look for the orange arrows. Talk-in on S22. There will be components, vintage radio and Junk. More information from Rochdale & DARS, John G7OAI on (01706) 376204 or (0973) 689077 or E-mail: johng7oai@which.net

December 13: The Leeds & District Amateur Radio Society is to be held at the Pudsey Civic Centre (Dawsons Corner). There will be all the usual traders. Doors open at 1100 (1030 for any disabled visitors). There will be a talk-in, a licensed bar, etc. John Mortimer M1CAI on (01943) 874650 or Malcolm Robertson G7VCK on Leeds 0113-225 3379.

*December 13: The Verulam Amateur Radio Club will hold its annual rally at the Watford Leisure Centre, Horseshoe Lane, Garston, Watford, Hertfordshire. lan Forsyth GOPAU on (01923) 265572.

1999

January 17: The Oldham ARC Mobile Rally is to be held at the Queen Elizabeth Hall, Civic Centre, West Street, Oldham, Lancs. Doors open at 1100 (1030 for disabled visitors). The event features the usual traders and a Bring & Buy stall. Morse tests are available on demand. Talk-in on S22 via GB4ORC commencing at 0730. There will be refreshments and free parking. (01706) 846143 or 0161-652 4164.

February 7: The 14th South Essex Amateur Radio Society Radio Rally is to be held at the Paddocks, Long Road, Canvey Island, Essex. The Paddocks is situated at the end of the A130. Doors open at 1030. Features include Amateur Radio, computer and electronic component exhibitors, Bring & Buy, RSGB Morse testing on demand (two passport photos required) home-made refreshments, free car parking with space outside main doors for disabled visitors. David G4UVJ on (01268) 697978.

February 14: The 14th Northern Cross Rally is to be held at Thornes Park Athletics Stadium, Wakefield. There is one large hall, just out of town on the Horbury Road. Easy access from M1 juncts 39 & 40 - well signposted and with a talk-in on 2m and 70cm. Doors open 1100 (1030 for disabled visitors and Bring & Buy). Roy GOTBY on (01924) 893321 or packet GOTBY@GB7WRG, E-mail rally@waveg.demon.co.uk or visit the web page at http://www.waveg.demon.co.u k/rally/

February 21: The Barry Amateur Radio Society Radio & Computer Fair has changed its venue. The new and improved venue will be held at the Holmview Leisure Centre, Skomer Road, Barry. Facilities include lounge bar, catering and parking. Admission is £1.50 and doors open at 1000 for disabled visitors and 1030 for general public. **Brian GWOPUP** on (01222) 832253 combined telephone and FAX number.

March 21: The Bournemouth Radio Society are holding their 12th Annual Sale at Kinson Community Centre, Pelhams Park, Millhams Road, Kinson, Bournemouth. Doors open at 1030 and close at 1630. Talk-in from G1BRS on 2m S22. There will be Amateur Radio and Computer Traders, clubs and specialised groups, excellent refreshments and a Bring & Buy. Admission is just £1. More details from Olive or Frank Goodger, 66 Selkirk Close, Merley, Wimborne, Dorset BH21 1TP or telephone on (01202) 887721.

May 9: The Drayton Manor Radio & Computer Rally is to be held at Drayton Manor Park, Fazeley, Tamworth, Staffs on the A4091. The main traders will be in four marquees with a large outside traders flea market. There will also be a Bring & Buy stall, local clubs and special interest stands. Open from 1000 onwards. Trader information from Norman on 0121-422 9787, other information from Peter G6DRN on 0121-443 1189 evenings please.

May 18: The Ripon & DARS are pleased to announce that the Northern Mobile Rally will take place at the Great Yorkshire Showground. There will be all the usual stalls, talk-in, Bring & Buy, free car park, disabled access, etc. Details on (01765) 640229 or Email M1BDZ@AOL.COM

If you're travelling a long distance to a rally, it could be worth 'phoning the contact number to check all is well, before setting off.

The Editorial Staff of PW cannot be held responsible for information on Rallies, as this is supplied by the organisers and is published in good faith as a service to readers. If you have any queries about a particular event, please contact the organisers direct. Editor

FINDING PW	TEAC	VET IV	TON'	THO
FINDING FW	DAC	ATT TA	IUN	1111
We need to know if any of you	u are having	problems	obtaining	Practical
Wireless. If you can't find a regu	ular o de , th	ien let us k	now. Plea	se contact
Distribution Complai	ints by telepi	hone (012 0	2) 659910,	
FAX: (01202) 659950, E-mail: dist	-comp@pwp	publishing	.ltd.uk or	by letter to:
Distribution Complaints, P	PW Publishir	na Ltd., Arr	owsmith	Court

Station Approach, Broadstone, Dorset BH18 8PW.
WE CAN HELP YOU, I YOU KEEP US INFORMED.

You can always place a regular order with your local newsagent. To help make this easier, please fill in and cut out the coupon on this page.

Dear Newsagent, please reserve/deliver my monthly copy	Distributed by Seymour of <i>Practical Wireless</i>
Name	
Address	
Annual de la completa del la completa de la completa del la completa de la comple	ilgasinggissinus (initantingan)
Postcoda	
Signed	To the proofession to a solution profile and the

In his last column for 1998 the Rev. **George Dobbs G3RJV** describes some novel ideas for Christmas Day in the workshop (despite the fact it is probably the busiest day of the year for George himself!)... accompanied by the appropriate seasonal quote!

Carrying on the Practical World Y

hristmas festivities be a tricky time the radio constructor. In the midst of the cold turkey, old films and wider family bonding, thoughts soon stray to the haven of the workshop! All this free time and a soldering iron laying cold in its holder does seem an awful waste. But what about family duty? 'Being present' can be a pressing requirement at such times!

Perhaps a compromise could be found? Saying: " I'm just slipping into the workshop to make

something for the children/grandchildren" can sometimes work.

It may also be possible to include a project for

yourself with a little novelty for the children. To this end....this month I am suggesting a novelty item for the family together with what I could a call a 'left-

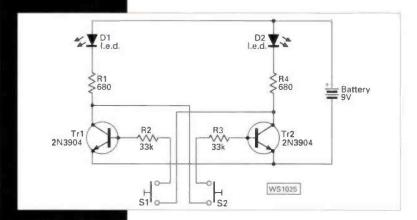
overs project' - something which uses up the bits.

"It was Christmas Day in the Workhouse. George R. Sims (Song)

Fig. 1: Circuit of the electronic 'Who's First'? novelty project.

Who's First Switch

The first idea - 'The Who's First' switch project is something like the electronic equivalent of 'Snap'. There



are also of course other games and quizzes when being the first to respond gains the advantage.

Sometimes, even often - with children, there are times when there can be doubt or conflict over who responded first. This little circuit is a priority indicator which shows who is the first of two players to push a button.

The project might be used in a variety of games or even form a game of its own by being a reaction time indicator. It could become its own game by using a signal or command at which the two players must push a button. The circuit will then show who pressed their button first.

The circuit is shown in Fig. 1, and is very simple. Each transistor is a light emitting diode (I.e.d.) driver circuit. If either of the transistors conduct current, the I.e.d. in that collector circuit will light. So, now let's look at what happens when a button is pressed.

Positive Bias

If the left button is pushed closed, positive bias is applied, via a series resistance to the base of the left transistor. The transistor then conducts and the l.e.d. Illuminates. The positive bias is taken from the collector of the right transistor. The same would happen to the right transistor if

Fig. 2: The 'Who's First' project built using 'perf board' with the l.e.d.s mounted through the lid of the ABS plastic box (see text).

the right push button were closed.

However, if the left button is pressed first and held down and then the right push button is pressed, the right hand side l.e.d. will not illuminate. This is because the right transistor is conducting. Therefore either one of the buttons by being pressed first can prevent the other button illuminating its l.e.d.

If the two buttons are pressed quickly in succession, the first button to close the switch will light its own l.e.d. So, it's in this way the circuit acts as a priority indicator.

In practice, the value of the series resistors in the base of the transistors is set low enough to enable the bias to switch the transistor and high enough to reduce glowing through leakage in the l.e.d. on the other side. The value given does give a slight glow in the other l.e.d., but the difference is great enough to make it quite clear which button 'wins'.

My Version

My version of the project was built on a small piece of perforated plain matrix board ('perf-board') with the l.e.d.s (on full lead length) sticking out above the board, as shown in Fig. 2. I mounted the prototype in a small ABS plastic box.

The holes for each l.e.d. were reamed out so that the diodes would form a push-fit and hold the circuit board in place. (The push buttons I used were surplus types for keyboard applications).

A PP3 battery would not fit in the box so the supply leads, with a snap-on connector, are brought through a hole

Fig. 3:

Circuit

using a

and a

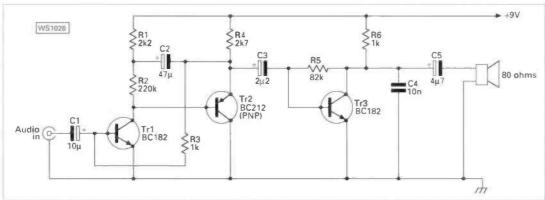
surplus higher impedance speaker (see text).

diagram of

the simple amplifier

'complimentary pair' of

transistors



tantalum bead capacitors. If I had the value in tantalum bead types, I used them to reduce the space requirement as it's really not critical. Remember to be careful about the polarity of the polarised capacitors and that the second transistor is a pnp type used 'upside-down'.

Time For Yourself?

simply snapped on to the battery.

Having built a project for the family, why not take up a little more time in the workshop building something for yourself? I suggest this because sometimes it's fun to build up a circuit from bits and pieces found in the Junk box!

in the outside of the case. This does mean that a switch is not required and to apply power the PP3 connector is

The diagram, Fig. 3, shows the circuit of a small amplifier made from a collection of items I had to hand. I often buy items at radio rallies think that they will come in useful one day. One such item was a small flat 80Ω loudspeaker.


It has lain unused for several years. Then I recalled a small discrete audio amplifier circuit that I have used in the past for simple receivers that has an output impedance of something like 80Ω .


The circuit of the audio amplifier uses very few parts to give a useful amount of gain. The first two stages are npn/pnp 'complimentary pair' of transistors. (I happened to have lots of BC182 and BC212 transistors but many other combinations would do the job).

Other choices include BC318/BC321, BC319/BC322, BC414/BC416, etc. Try what you have as most pairs of npn/pnp transistors would probably work.

I built up the circuit on a piece of perf-board using the parts. I had in stock. Some of the electrolytics were

Fig. 4: The simple amplifier mounted in ABS plastic box. See text for possible applications.





The little surplus loudspeaker worked well with the amplifier. A long way from hi-fi but an acceptable little circuit. I built my amplifier into another ABS plastic box,

Fig. 4, and as there was enough space to contain the speaker and a PP3 battery as a supply, I added a small on/off switch and a 3.5mm jack socket on the input.

Many Applications

The amplifier could be used for many applications and one possible job is an audio signal tracer. To do this I made up a small probe: just a piece of wire on the centre of a 3.5mm plug and a lead with a crocodile clip connected to the outer sleeve.

The plug-in probe allows the amplifier to be applied to a circuit to check if any audio signal is present. The project cost me nothing to build because I had everything to hand. The loudspeaker is an odd type but there are plenty of miniature speakers around this impedance listed in the mail order catalogues or to be found of component traders tables at radio rallies and higher impedance speakers are often found in older scrap radios.

So, there you have them! Two little projects, both useful in their own ways and a fair excuse to attend the workbench during Christmas. Have a happy and peaceful time!

completed 'Christmas Projects' ('Who's First' above and the amplifier below) possibly completed between Morning Service and Festival of Carols at St. Aidan's Church in Rochdale!

Fig. 5: The


two



Treat Yourself FOR CHRISTMAS

1999 ARRL Handbook

The 1999 ARRL
Handbook is available
from our Bookstore NOW
for only £24.



With a number of new and interesting topics such as: a new 40-A switched mode power supply; a new Svetlana 4CX1600B h.f. amplifier; a new and improved version of the N6BV high-power antenna tuner that debuted last year and a 'Simple Voice Keyer' from K1KP the ARRL

Handbook is a fully updated guide in electronics and communications for Radio Amateurs. It also has templates for weekend projects!

Whether you are a veteran Radio Amateur, a newcomer, an engineer or simply just a technically-minded person - you will find this book very 'handy' to have in your workshop or shack. So don't waste time - Order your copy today!

1999 RSGB YEARBOOK.

Also now in stock is the 1999 RSGB Yearbook. For only £14.50 including P&P you can own the latest edition of the most comprehensive callsign listing. This completely updated callbook includes the UK and Irish Republic callsigns. Compiled by the RSGB, it contains most callsigns with name and address (although not every Radio Amateur is included), so if you ever needed that address you could find it very simply with this

callbook.

There is a lot that has changed from the other callbooks of years gone past. The callsigns are much more compact allowing for an improvement in quality and colour photographs have been used for the first time.

A must for any Radio Amateur, the RSGB Yearbook should be top of your Christmas list!



TO ORDER YOU CAN USE THE ORDER FORM ON PAGE 90 OR TELEPHONE THE BOOK DEPARTMENT ON (01202) 659930.

Sources, 'Sinks' And Electromotive Forces, p45 September 1998 PW.

eoffrey Billington G3EAE, contacted us and asked us to make the following additions and changes to his article that appeared on pages 45 and 46 of the September 1998 issue of *PW*. In his letter, G3EAE wrote:

"I would be grateful if you could bring the following points to the attention of readers who may have found the article difficult to follow.

1) The words '...but as a

source of e.m.f..' occur in bold type in the section 'Alternating Current Conventions'. These words are not mine and were added without my approval. I should like readers to ignore them.

2) The graph in Fig. 5: does not match the reference made to it in 'Alternating Current Conventions'. The red curve correctly shows the e.m.f. lagging on the current, whilst the whilst the text states that the voltage across the coil leads the current and refers the reader to the graph. This is confusing.

When I wrote 'the voltage across the coil' I referred to the voltage which would be measured by a voltmeter connected across the coil in

the usual way (assuming that the meter would sample the voltage at any instant).

3) Again in the section headed 'Alternating Current Conventions' there is an editorial note. Whilst not wanting to take issue with these comments I should like to point out that in the case of a series circuit, the phases of the voltages across the different circuit components is most conveniently expressed relative to the current as a common standard of reference.

4) There are a few minor misprints. The worst is the use of an asterisk ('*') instead of a plus ('+') sign in the formulas at the top of page 46."

Geoffrey Billington G3EAE

London showroom & Mail Order 132 High St. Edgware, Middx HA8 7EL. Tel: 0181-951 5781/2. Fax: 0181-951 5782 Open Mon-Fri 9.30-5.30pm. Sat 9.30-2pm

W. Midlands showroom Unit 1, Canal View Ind. Est., Brierley Hill, W. Mids. Open Mon-Fri 9.30-5pm. Sat 9.30-2pm ALL ENQUIRIES BY PHONE TO 0181-951-5782

(Next day delivery £10 to most areas)

RECOMMENDATION AND PRICE ARE TWO GOOD REASONS WHY YOU SHOULD BUY FROM US!

BASE COLINEARS P&P 18.50

★ ★ NEW LOW PRICES ★ ★

QT-S2 GF 144MHz 4.5dB (86*)	£54.95
QT-S70 GF 70cm 5dB (60")	£54.95
TSB-3608 GF 50/144/70, 2.15/6.2/8.4dBi gain	£59.95
TSB-3315 GF 144/70, 8.5/11dB (5.4m)	£99.95
TSB-3301 GF 144/70,6.5/9dB (3m)	£54.95
TSB-3302 GF 144/70, 4.5/7.2dB (1.7m)	£39.95
TSB-3303 GF 144/70, 3/6dB (1.1m)	£29.95
ACCESSORIES PSeP 52 50 on the follown	ina

TSA-6001N Duplexer (+Coax) 2/70 (N/N259) £24.95 TSA-6003 Duplexer (Coax) 2/70 (PL/259's) CFX-514 Triplexer (6/2/70) (Coax) £56.95

MOBILE ANTENNAS £6.50 delivery

TSM-1612	6/2/70 (2.15/6/8.4dB) 2.1M £54.95
DB-7900	144/70 cms, (5/7,6dB) 1.5m£29.99
DB-770M	144/70 cms, (3/5.5dB) Im£24.95
DB-1304	144/70 cms, (2.15 / 3.8dB) .41cms£19.95
DB-EL2E	144MHz, ¼ths, 4.5dB (1.8m)£29,95
DB-285	144MHz, 5ths, 3.4dB (1.3m)£15.95

ACCESSORIES P&P £2.50 on the following

MT-1301	H/Duty Mag Mnt + Coax Top Quality £24.95
MT-3302	H/Duty Hatch/Trunk Mnt.Top Quality £24.95
CF-BPF2	2m band pass filter £49.95
Q-Tek	6m band pass filter£42.95

O-TER ANTENNAS P&P E8.50 O-TEK ZL SPECIALS

2m	5ele (boom 45"/9dBd)	£36.95
2m	7ele (boom 60"/11dBd)	£45.95
2m	12ele (boom 126"/13.8dBd)	£69.95
70cm	7ele (boom 28"/11dBd)	£24.95
70cm	12ele (boom 48"/13.8dBd)	£44.95
O MINT	VACIC FOR 0 /4 /C - BO	

Q-TEK YAGIS FOR 2/4/6m + 70cm

2m	5ele (boom 63"/9dBd)	£36.95
2m	8ele (boom 125"/11dBd)	£46.95
2m	Hele (boom 186"/12.7dBd)	£65.95
2m	5ele crossed (boom 64"/9dBd)	£69.95
2m	8ele crossed (boom 126"/11dBd)	£85.95
4m	3ele (boom 45" /7dBd)	£39.95
4m	5ele (boom 128"/9dBd)	£59.95
6m	3ele (hoom 72"/7dBd)	£49.95
6m	5ele (boom 142"/9dBd)	€69:95
70cm	13ele (boom 76"/12dBd)	£36.95
70cm	13ele crossed (boom 83"/12dBd)	£55.95

Phasing harness for 2 x 2m yagis 'N' types £25.00 P&P £4.50

O-TEK HB9-CV

70cm.	HB9CV (boom 12")	£16.95
2mtr	HB9CV (boom 20")	£19.95
4mtr	HB9CV (boom 22.5")	£29.95
6mtr	HB9CV (boom 32.5")	£36.95
10mtr	HB9CV (boom 52")	£65.95

NEW HF MOBILE WHIPS (PL-259)

hasy to m	fount HF mobile whips ready to go with PL-259 tilling.
PL-80	80m whip (approx 1.5m long)£21.95
PL-40	40m whip (approx 1.5m long)£19.95
PL-20	20m whip (approx 1.5m long)£19.95
PL-6m	6m whip (approx 1.2m long)£16.95
END	FED HALF WAVES Ground plane free

Length 92" (SO239) Length 126" (SO239) ...

Q-TER ACCESSORIES

O-TEK PENETRATOR

*	1.8 -	60MHz	HF	vertical	

					•
*	15	foot	his	gh	

* No ATU or ground radials required



ONLY £150.00 delivery £10

O-TEK INTREPID - Half waves HF single band end fed wire antenna - "requires no

ATU". (1	kW).			
1TP-80	80m version (40.7m)	£69.95	P&P	£
1TP-40	40m version (20.3m)	£59.95	P&P	£(
ITP-20	20m version (10.1m)	£49.95	P&P	£
ALS	O AVAILABLE IN OTHER RANDS.	PLEASE PHON	NE.	

DELUXE G5RV Multi-stranded plastic



coated heavy duty antenna wire. All parts reusable. Stainless steel and galvanised fittings. Full size - 102ft. Only £39.95
Half size 51ft. Only £34.95

Carriage £6.00.

STANDARD G5RV

Full size	102ft £24.00	P&P	£6
Half size	51ft£21.00	P&P	£6-

NEW Q-TEK INDUCTORS

80mtr inductors. Add them to your \(\frac{1}{2} \) size G5RV and convert it to a full size. £22.95 P&P £2

COPPER ANTENNA WIRE [All 50mm]

P&P	£5
P&P	£5
	P&P P&P P&P P&P P&P P&P

Q-TEK BALUNS

Wound on ferrite rod and encapsulated into a dipole centre with an SO239 socket. Brass terminals form the balun output and stainless steel screw eyes offer an anchor point for the ends of the antenna. Ratio power rating is 1000 watts.

1.1	Balun£24.95	P&P	£2
4.1	Balun£24.95	P&P	€2
	Balun£24.95	P&P	£2

Q-TEK TRAPS

40 mtrs	Traps£25,00	P&P	£4
80 mtrs	Traps£25.00	P&P	£4
10 mtrs	Traps£25.00	P&P	£4
	Traps£25.00		
20 mtrs			

O-TEK WINCHES

OW-400	400LB	£21.00
OW-800	800LB	£27.00
QW-1000	1000LB	£\$1.00
QW-1200	1200LB	£36.00
QW-1400	1400LB	
	BRAKE WINCHES AVAILABLE	E

DESK MICS & NEADSETS

D-308B BLACK DELUXE

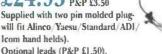


8 pin "Alinco" round	£9.95
8 pin "Kenwood" round	29.95
8 pin "Icom" round	£9.95
Modular phone "Alinco"	
Modular phone "Yaesu"	£9.95
Modular phone "Icom"	
	8 pin "Kenwood" round 8 pin "Icom" round Modular phone "Alinco" Modular phone "Yaesu"

U-120 headset

A high quality headset that will fit most hand portable and most HF & VHF/UHF tevrs via optional interface.

£24.95 P&P £3.50 Supplied with two pin molded plugwill fit Alinco/Yaesu/Standard/ADI/ Icom hand helds).



F-3035	8 pin "Standard" round	£16.95
F-303Y	8 pin "Yaesu" round	
F-303K	8 pin "Kenwood" round	£16.95
F-3031	8 pin "lcom" round	£16.95
F-303YP	Modular "Yaesu" phone	£16.95

F-303KP Modular "Kenwood" phone £16.95 F-303IP Modular "Icom" phone

TELESCOPIC MASTS

5 section telescopic mats. Starting at 2 2" in diameter and finishing with a top section of 114" diameter we offer a 8 metre and a 12 metre version. Each mast is supplied with guy rings and stainless steel pins for locking the sections when erected. The closed height of the 8 metre mast is just 5 feet and the 12 metre version at 10 feet. All sections are extruded aluminium tube with a 16 gauge wall thickness 8 mtrs £69.95 12 mtrs £99.95 Carriage £10.00

Free standing tripod for the above telescopic masts £84.95 P&P£10

GUY WIRE KITS	P&P £6
Standard kits (complete with wire)	£22.95
Heavy duty kits (complete with wire)	
MAST HEAD PULLEY Easy to fit pulley wi	th mast
clamp (up to 2")£7.50	P&P £1.50

SECTIONAL MASTS Carriage £8.50

T A 3 100	rt datumanini	an sections cach swaged at one cita
114" dia	£19.95	
l‰ dia	£29,95	
l‰" dia	£36.95	
2" dia	£45.95	

WALL BRACKETS + MAST BASE PLATES

WALL DIACING 15 T MAST DASE I LATES				
2"	Mast base plate	£12.00 P&P £5		
6"	Stand off	£6.95 P&P £5		
9"	Stand off	£8.95 P&P £5		
12"	T&K Brackets	£12.00 P&P £8		
18"	T&K Brackets	£18.00 P&P £8		
9411	The Reachas	690 00 Pg.P 68		

VICATIONS

* * MAIL ORDER: 0181-951 5781/2 * *

London showroom & Mail Order 132 High St. Edgware, Middx HA8 7EL. Tel: 0181-951 5781/2. Fax: 0181-951 5782 Open Mon-Fri 9.30-5.30pm. Sat 9.30-2pm

W. Midlands showroom Unit 1, Canal View Ind. Est., Brierley Hill, W. Mids. Open Mon-Fri 9.30-5pm. Sat 9.30-2pm ALL ENQUIRIES BY PHONE TO 0181-951-5782

(Next day delivery £10 to most areas)

LOW RATE FINANCE AVAILABLE 19.9% APR

VMF/UNF TRANSCE/VERS



KENWOOD **TM-G707E**

Our best selling dual-band mobile with detachable head. (Optional

exra Rx available) available)
TEN PIECES ONLY £279.00



YAESU FT-8100R

True dual-band mobile with detachable head + wide-band Rx. FIVE PIECES ONLY

FT-290R11	2m all mode£349.95
FL-2035	25W linear for above£139.95



ALINCO DR-140

2m FM mobile transceiver.

(50W). Optional wideband Rx available. FIVE PIECES ONLY £189.00

DR-M06 Alinco DR-430 Alinco DR.150 Alinco

6m FM mobile (20W)	£215.00
70cm FM mobile	£219.95
2m FM mobile	£249.00



KENWOOD TH-G71E

Dual-hand transceiver with optional wide-hand TEN PIECES ONLY

£219.95



ALINCO DJ-G5E Our best selling true dual-band hand-held

transceiver with optional wide-band receive. SIX PIECES ONLY

00 0000

DJ-190	2
Alinco Cl	21
Alinco C4	70
Hora C-408	70

2443.00		
2m hand-held	£129.00	
2m hand-beld (1 only)	£79.00	
70cm hand-held (2 only)	£69.00	
70cm hand-held		



YAESU FT-50R

Military spec dual-band transceiver with optional wide-band Rx.

FIVE PIECES ONLY £219.95

VX-IR

miniature dual-band transceiver.....EPhone



ICOM IC-07E

Miniature dual-band transceiver with wideband Rx: 30-1300MHz (no gaps).

DEMO MODEL ONLY (Never used)

IC-TRE

Demo model (never used).....£279.00

MF TRANSCEIVERS AND ACCESSORIES





KENWOOD TS-570DG MkII New upgraded version to

replace the popular TS-570D.

ONLY £899.00

TS-870S One piece only



ALINCO DX-70TH HF - 6m transceiver

£1495.00

with CTCSS + CW filter ONLY £649.00



RANGER 811

Easy to tune HF linear amplifier. (Up to 800 watts).

ONLY £895.0 (Interest free credit available)



ICOM IC-706MkII

WHILST STOCK LAST £799.00

IC-746	Display model (1 only)£1299.00
IC-756	Few remaining£1495.00
IC-706 MkIII	New model est. price£1049.00



Yaesu G450C

Very heavy duty rotator

£289.00

GC-0-038 lower clamps £25.00 pair.

SGC PRODUCTS

SGC-2020 SGC Power Talk SGC-230 SGC-231

ORP HF trans demo model...£549.95 Demo model (1 only)£999.00 200W auto ATU (remote)£279.00 HF/+6m smartuper only......£329.00



P-2512 'M'

25-30 amp power supply with variable volts (3-15). Dual meters (Volts + amps). The UKs best selling power supply. RRP 109.95. £89. C

.....our price £94.95 Watson W-25 30 amn PSU PS-200 Portable PSU ...to clear £39.95

COMMUNICATION RECEIVERS



ICOM IC-8500 Next generation wideband communication receiver covers

Demo model (never used)

0.1-2GHz (all mode). ONE PIECE ONLY £1299.00



PCR-1000

Computer receiver. 100kHz-1300MHz (all mode). £349.00.

£249.00 WHILST STOCKS LAST



AR3000A

Wide-band receiver covers 100kHz-2GHz (all mode)

ONE PIECE ONLY £599.00



AR7030 plus

ANNIVERSARY SPECIAL With free notch filter & noise blanker & telescopic antenna.

ONLY £879.00 Last few remaining



YAESU FRG-100

Award winning SW receiver.

FIVE PIECES ONLY £399.00 incl's PSU



AR8200

The latest all mode innovation in handies. There's too many features to list.

OUR PRICE £349.00 AR8000 Ten pieces only £249.00 Soft case for 8200/8000£17.95



MVT-7100

Wide-band hand-held scanner 0.5-1650MHz (all mode).

ONLY £199.00

MVT-9000 (5 pieces only)£299.95 Soft case for MVT-9000/7100.....£19.99



ICOM IC-R2

Minature wideband hand-held scanner covers 0.5-1300MHz (AM, FM/WFM).

ONLY £139.00

Soft case for IC-R2..... £14.95 IC-R10 One piece only.....

STOCK TAKING CLEARANCE SALE

£200,000 OF STOCK TO CLEAR BEFORE JANUARY 1999. WE WOULD RATHER SELL IT THAN COUNT IT!

SW PORTABLES



SONY SW-100E

Award winning miniature portable SW receiver. Its performance is brilliant for its size. The best short wave receiver for under £250. RRP £220. C140 0F

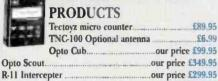
	SAL	E PRICI	L149.	90
hort	wave	portable		235.00
hort	wave	portable	****************	£99.00

£6.99

Sony SW-55E ATS-818 R-861 R-898

Short	wave	portable	
Short	wave	portable	299.00
Short	wave	portable	with RDS£169.00
Short	wave	portable	+ cassette£199.00

OPTOELECTRONICS



K-11 intercepter	
Opto Xplorer	our price £795.00
Opto Lynx computer interface	£129.95
Micro DTMF decoder	£89.95
Now Mini Count	our price \$160 00

MFJ PRODUCTS



MFJ-259 MkII HF digital SWR analyser + 1.8-170MHz

ONLY £169.00 P&P 55

1		
MFJ-949	300W ATU + dummy load,	£115.00
MFJ-969	HF + 6m ATU	£139.00
MFJ-962D	1.5kW versa tuna	£239.00
MFJ-784B	DSP filter	£176.00
MFI-418	CW tutor	£58.00

CUSHCRAFT PRODUCTS

R-6000	6-20 meters	£275.00
R-7000	10-40 meters	£329.00
X-7	10, 15, 20 meters 7 ele yagi	£449.00
X-9	10, 15, 20 meters 9 ele yagi	£649.00
A-35	10, 15, 20 meters 3 ele vagi	
	, ,	



SP-350V

Be protected this summer! In-line lightning surge protector.

OAV CUITCITEC

CO	AA SWII CHES (P&P £3.00)
CX-401	4 way (SO-239)£49.95
CX-401 'N'	4 way (N TYPE)£54.95
CX-201	2 way (SO-239)£18.95
CX-201 'N'	2 way (N-type)£24.95



GARMIN GPS-III

Latest UK version complete with moving map of UK & Europe. £449:00.

OUR PRICE £319.95

GPS-12	Navigator	£129.95
Cigar powe	r lead	£20.00
Active mag	mount antenna	£39.95

**** STAR BUY ****

★A 30ft six section 2" ★ dia aircraft grade ONLY £35.00 ***** * aluminium mast set. P&P £10

SCOOP PURCHASE

O-TEK HF-M5

5 band HF mobile antenna system (with interchanging cable whips). RRP £39.95. Antenna length: 130cm. Longest whip: 100cm. Fitting: 8 UNF base. Freq cov.: 20-10m (incl WARC). Max power: 200W PEP. (can be used for base by adding 1/4 wave radials).

SPECIAL PRICE

£29.95, Del £4,50

NISSEI METERS



SALE NOW

RS-102	1.8-150MHz (200W) £59.95£49.95	р&р	£5
RS-402	125-525MHz (200W) £59.95£49.95	р&р	£5
RS-101	1.8-60MHz (3kW) £79.95£69.95	р&р	£5
RS-502	1.8-525MHz (200W) £99.95£89.95	р&р	£5
RS-40	144/430MHz Pocket PWR/SWR		
	Meter (200W) (SO239)£34.95	рёр	21
RS-40N	As above with N-type£39.95	р&р	£1

DL-60 * Dummy load * DC-500MHz * 60W max * PL-259 fitting £16.99 P&P £1 THE IDEAL SHACK



VECTRONICS VC-300DLP

UK's most popular 300W ATU

n dummy load. \$99.95 with built-in dummy load.

RECHARGEABLE ALKALINE CELLS

Starter kit includes charger & 4 x AA



Extra cells available @ 8 x AA pack £10.99 4 x AA pack £5.99 4 x AAA £6.25

Rechargeable Alkaline. No memory effects. 1.5V cells. 3 x capacity of nicads. NO QUIBBLE WARRANTY

INTERENCE – STOP IT

Rectangular snap-fixing ferrite cores suitable for :- Radio coax/TV/mains/telephone/PC & data cables. Plastic teeth prevent it from sliding on

cable. Simply snap close onto cable and job is done! (Will fit large coax).

rge coax).
BULK PURCHASE hence 2 for £5 (P&P £2.50). HURRY - LIMITED STOCK

HANDHELD ACCESSORIES



Nissei EP-320

Hanging type earphone with boom mic & PTT. Fits Kenwood, Alinco, Yaesu or Icom.

£24.95 PAPI



Nissei EP-300T

Over the ear earpiece with lapel mic & PTT. Fits Kenwood, Alinco, Yaesu or Icom.
New low price £19.95 P&P £1

This Ear/Mic comes with an "over the ear" earpiece as EP-300

MS-107 Fist microphone to fit Kenwood, Yaesu,

Icom & Alinco. £16.95

+ £1 P&P (PLEASE SPECIFY MAKE OF RADIO WHEN ORDERING)



NB-30W 2M FM handheld amplifier 2-5W input. 30W output (for 5W ip). Turn your handheld into a mobile for under £50

TEN PIECES ONLY £29.95 P&P \$4.00

T-2602

2m/70cm/23cm (2/3/5.5dB) flexible antenna with widehand receive (14" long BNC). **OUR PRICE** £22.95 P&P £1

DB-770H

High gain 2m + 70cm telescopic antenna with widehand receive. **OUR PRICE** £24.95 P&P £1

POLICE STYLE **HOLSTER HHC-2**

Matches all hand helds. Can be worn on the belt or attached to the quick release body holster.

£19.95 +P&P £1



OS-200

Mounts on the air vent grille on a cardashboard to allow easy and safe operation of most handhelds.

50 PIECES ONLY \$4.95 P&P £2 MA-339 mobile holder for h/h 50 pieces only ... £4.99 P&P £2



A fully adjustable desk top stand for use with all handhelds. Fitted coaxial fly (FAI) with BNC & SO239 connectors

20 PIECES ONLY £9.99 P&P £3



EP-300 Deluxe over the ear earpieces

100 PIECES ONLY £7.99 + P&P £1

Making Waves In more senses than one

Causing a stir in the 'æther'! Bryan Wells G3MND asks if it's time we moved on from the 'steamdriven' antennas in use today, to more efficient systems.

Fig. 1: Two orthogonally

mounted full sized delta

loops for 3.5MHz, to be

with equal lengths of

300Ω twin feeder.

fed in the 'Hately manner'

ago I have continued to be puzzled by two unanswered questions. The first question is: Why, apparently, has so little research been carried out on alternate ways of coupling electromagnetic energy to space? Since the inception of radio, we've used nothing other than conventional resonant and travelling wave antennas.

One general, if fundamentally unsatisfactory, answer to the first

ver since I was a student at radio school many years

One general, if fundamentally unsatisfactory, answer to the first question is that if a solution to a technical problem is found to provide acceptable utility in practice this does tend to inhibit further investigation, even if the solution is neither particularly elegant or efficient.

A good example of the premise mentioned, is the incandescent light bulb. They work - even if they tend to produce more heat than light, It's only recently that the need to conserve energy has resulted in the development of low-energy electric lamps.

Second Question

The second question is: Exactly how is oscillatory energy, generated in a conventional circuit and then coupled to an antenna, translated into a radio wave travelling away at the speed of light? What is the precise sequence of events that achieves this transformation?

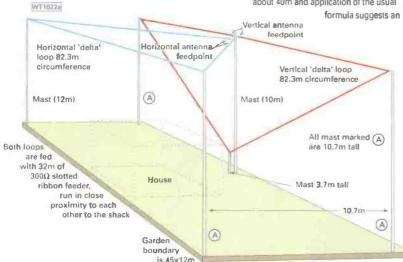
It is now well over 100 years since James Clerk Maxwell developed the equations which showed that 'Wire-Less' communication was possible. Why, therefore, has so little work been carried out on alternative forms of antennas which might provide more elegant and efficient ways of coupling electromagnetic energy to space?

In answer to this second question, it has to be said that the mathematical explanations normally advanced are of considerable complexity and do not admit of simple visualisation. However, some comments made in print by Maurice Hately GM3HAT have helped me to form something more of a coherent picture.

The Beginning

But to begin at the beginning and to suppose that we have an efficient resonant horizontal dipole for 3.7MHz, erected high enough

to be considered to be in 'free space'. It will have a length of about 40m and application of the usual



inductance of about 86µH. In free space the intrinsic capacitance for quarter wave resonance either side of its centre will be about 86pF.

An air-cored coil with an inductance of $86\mu H$ should, even if made from thin wire, have a high Q, possibly up in the hundreds. Yet an average dipole only has a Q between 10 and 15 - I'll assume a value of 10. Admittedly a long, small diameter coil would have a lower Q than a short wide diameter coil of the same inductance and a long thin wire antenna is the ultimate in long 'thin' coils.

But a reduction of Q by factor of 10 seems to imply some subtle difference between the behaviour of distributed inductance and capacity and the lumped constant values. Is it possible that the desired radiation resistance lowers the Q and flattens the response in a similar way to resistance in a lumped constant tuned circuit? Do both 'resistances' constitute an energy drain?

We also have to think about a few more relevant constants, such as the impedance of free space which is normally stated to be 120p or 377 Ω . But again the travelling wave impedance of a wire conductor is between 800 and 1000Ω - so some form of transformation is required if the antenna is to be matched to the impedance of space.

Resonant Dipole

A resonant dipole will certainly have some points along its length where the impedance is actually 377 Ω . But will an effective match to space be achieved if matching is effected at a few very limited points?

If the antenna is supplied with power from a transceiver through a properly matched feedline there will be the usual magnetic and electric fields rising and falling in, around and on to the wire. This gives rise to standing waves and the so-called near field.

A view is frequently advanced that most of the energy supplied to an efficient antenna must in fact be 'radiated' - else where does it go? What in effect has happened so far is a transfer of energy from the antenna to the near field, local to the antenna, accompanied by various forms of loss during the process.

Such losses will include a coupling factor, possibly magnetic hysteresis and electric dielectric losses, together with the continued resistance loss in the copper caused by the current flowing to maintain the standing wave and 'near field'.

No Plane Waves

So far, however, we have not arrived at the point where a 'plane wave' (a wave able to travel away from the vicinity of the antenna at the speed of light) has been produced. A 'plane wave' is usually considered to become evident at a distance of three to five wavelengths from the antenna.

One other question remains: What has happened between the near, or induction fields and points somewhere further away where the plane wave is in evidence? After all, in a radio wave the electric and magnetic fields are in phase, whereas in a standing wave pattern they are 90° out of phase.

Carrier Particle

In modern physics the carrier particle of electromagnetic energy is the photon. So on the basis of wave/particle duality, is a radio wave a well organised shower of photons? Is this a situation where the Schrödinger wave functions for each of billions of photons will finally result in a plane wave being established in a statistical sense?

The hypotheses, put forward by GM3HAT, touch on my original questions in a practical manner by attempting, in the face of some opposition, to formulate an alternative way of coupling radio energy to space. However, I have at least convinced myself that his method has some merit.

Maurice Hately's hypotheses contain two predictions. One is that the initiation of the plane wave from a dipole takes place in a relatively thin but circular interaction zone at a distance of $\lambda/2$ from the antenna centre. This zone is where the phase and other relationships become correctly ordered to start the formation of the wanted wave. Inevitably, in that formation process there will be some further transient loss as the plane wave becomes organised.

The second prediction, made by Maurice, is that a $\lambda 2$ dipole has a Ω of 10 because the proportion of the power that was originally applied to the antenna, and that becomes evident in the plane wave, is only a relatively small part of the stored energy. If this is shown to be the

Practical Wireless, December 1998

Fig. 2: A simple

phasing circuit

the antenna

layouts illustrated in this

article.

to feed either of

case, is there a possibility that we can by-pass some of this seemingly long-winded process?

For example, could the applied energy be 'persuadled' to move directly to the interaction zone without the intervention of induction fields and standing waves? After all with the antennas presently in use, there's no particular attention given to 'matching to space'. Instead the antenna system is left to achieve whatever coupling efficiency can be effected in a more or less random manner.

The Hately approach is to split output power equally between two suitable antenna elements having provided ±45° phasing to provide synchronism and orthogonality so, synthesising the Poynting radiation vector directly. Again the mathematics of this process is by no means simple, but the system does seem to have potential for saving both power and space.

I do not pretend (even to myself) that the description is either precise or complete. There are still far too many unanswered questions. Perhaps this is why antennas are so fascinating. And even with all the computer analysis and the introduction of quantum physics, achieving greater efficiency from any particular antenna is still something of a 'black art'.

However, if any reader feels that any of my approach to 'making waves' is mistaken or inaccurate then here's an opportunity to tell me, and other readers, where I am mistaken and to put forward your own views.

Indeed, if there is anyone out there who can throw real light on this subject I am sure that I am not the only person who would welcome further enlightenment.

Useful Ideas

Two useful ideas have arisen from my experiments with Maurlce Hately's theories and practice. Maurice has concentrated on electrically small antennas for operation where there are space limitations. My approach has been: Can the Hately system be advantageously applied to full size resonant antenna systems? In my opinion, the answer appears to be yes.

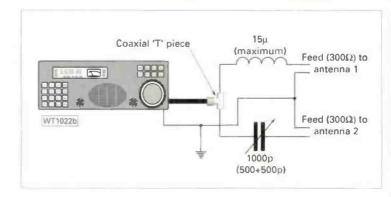
The illustration of Fig. 1 shows the layout of two narrow delta loops one horizontal and one vertical, which, when excited using a Hately phasing device produce on-air receive reports at least 3dB better than any other single or multi system I have tried. The main reports are derived from QSOs with GW4CNM (Anglesey) and GM0IJV (Orkney) with whom I make daily contacts.

The circuit of **Fig. 2** is a simplified phasing arrangement which should be a suitable replacement for the proprietary Hately device for anyone who wishes to try splitting power between two similar antenna elements. At the same time it provides quadrature phasing of $\pm 45^{\circ}$ between the two.

Correct adjustment should result in a near 50Ω impedance for the transceiver. With some configurations a little help may be required from an a.t.u. The simplified arrangement does not have the reliable matching and multi-band ability of the Hately unit.

For me there is little doubt that the Hately System can provide a modest improvement over other full size antennas. I have found it to be particularly useful at low frequency when considering the height restrictions affecting most Radio Amateurs.

I acknowledge that erecting twin full size loops requires a lot of effort, wire and feeder. However the system can be applied to any pair of similar antennas, erected in close proximity. Two full size 3.5MHz doublets, Fig. 3, can be excited in the Hately manner and at



the same time compressed into a ground area of about 12×18m. In this configuration they showed the same degree of advantage over other compressed antennas that I have tried as that achieved with the two delta loops.

In his 'Capacitor Dipoles' Maurice Hately has used what amounts to a capacitor balun at the centre feedpoint. I've shown a modified pnetwork matching unit, in **Fig. 4**, which incorporates a capacitor balun in the output capacitor position. Both antennas have a common terminal in the earth return.

In use, either capacitor pair may be connected to the antenna output connector and the remaining capacitor pair connect to the other

antenna. This circuit provides the facility for feeding balanced lines without the disadvantages of the Fig. 3: Using two doublets for traditional inductive 3.5MHz, fed with balun. ±45° signals via equal lengths of 300Ω twin Pole (10.7m) feeder. Elements (20.1m) Pole (2.5m) Pole (2.5m)

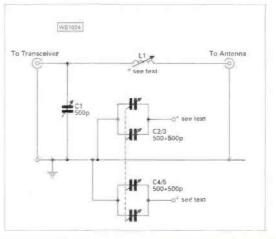


Fig. 4: A simple tuning unit and 'capacitor balun'. See text for more information.

Useful References

M. C. Hately, 'Multiband dipole and ground plane antennas'. UK Patent 2112 579, US Patent 4518 968 (21 May 1985), (Now public domain).

Proximity coupling section

Both elements are

20.1m long in total

7.62m

Pole (12m)

WT1023

B

M. C. Hately's Letter to the Editor in EW+WW* published in Dec 1992 p1007.

Hately, Kabary & Stewart 'Maxwell's Equations and the Crossed Field Antenna'. EW+WW* Mar 1989 p216-218.

Hately & Kabary 'Electromagnetic Delay Line Radiator' UK Patent Application 9508376.2

'The Crossed Field Antenna in Practice' by C. B. Wells in Nov 1989 EW+WW* p1109-1111,

'CFA Experiments' by C.B.Wells in Dec 1990 EW+WW* p253-255.

*Originally two separate magazines Electronics World and Wireless World, the two are now combined into Electronics World and Wireless World.



TELEPHONE

SALES ON:

922

Ask for Dave

(G1LBE)

Open 7 days per week till 9.00pm

WEB SITE

http://freespace.virgin.net/radio.world

E-mail

radio.world@virgin.net

SWITCH There is NO CHARGE for

using credit cards

USED

EQUIPMENT

PX WELCOME

(WEST MIDLANDS)

37 COPPICE LANE CHESLYN HAY, WALSALL WEST MIDLANDS WS6 7HA

WE ARE 5 MINS AWAY FROM J11 M6

TEL SALES/FAX: 01922 414796 SERVICING TEL/FAX: 01922 417829 MOBILE TEL: 0850 099244

Main dealers for Alinco, Icom, Yaesu & Kenwood Manufacturers warranty on all new equipment



IC-706 DSP

HF 6m, 2m. Smallest DSP radio on the market. £950



IC-746

HF, 6m, 2m 100W, 100W, 100W with tuner built in. £1445



FT-920

HF & 6m built-in tuner with FM & FREE AM/FM Filter. £1274

FT-1000MP AC

Dual Receiver. Digital

100W Competition radio.

£2124

FT-VK 1R

VHF/UHF

Handie.

Micro small.



KENWOOD

TS-870

Still the only true DSP radio with TX,EQ N/R. £1699

TS-570D

Dedicated HF mobile-

base DSP with built-in

tuner. £899

TH-G71E

Full 5 Watts

power. Wide

band receive.

£239



DX-70TH HF +6M £658



DR-MO6 6M MOBILE 20W £215



DR-140





DR-430

Mobile 70cm



£220



SPECIAL OFFERS ON ICOM



PCR 1000

Computer driven receiver. RRP £349, RADIOWORLD PRICE **£249**



IC-2710H

Top of the range true dual band mobile. 2-70cm dual display. RRP £595. RADIOWORLD PRICE £395



IC-T22E

2m handie 5W. RRP £259: RADIOWORLD PRICE £155 while stocks last.



FT-847

The new mobilebase. DSP HF 2m-70cm 50MHz. £1495



TM-G707

The new mobile package with features: High visability display, 5-in-1 programme memory, memory name function, multiscan facility & builtin CTCSS. £299



FT-100

HF 6m/2m/70cm extra small mobile. Information to follow.

PRICE MATCH

Up to 5% extra discount may be available on selected items,

WE STOCK ALL ACCESSORIES FOR THE MAIN BRANDS DISCOUNTED BY 10%

Microphones - Icom	
SM6 ohm, 8 pin, desk mic	£59
SM8 1.3/600 ohm selectable, 8 pin	
desk mic	£100
SM20 600ohm, 8 pin, deluxe	
desk mic	£108
Speakers - Icom	
SP20 base station loudspeaker with	audio
filter	£125
SP21 base station loudspeaker	£65
Microphones - Kenwood	
C-60A dual impedance desk mic inte	rnal pre-

amp	£106
MC-80 electret desk mic with pre-amp	£65
MC-85 electret desk mic with pre-amp	
& compressor	£125
MC-90 desk mic for DSP transceivers	£169
Speakers - Kenwood	
SP-23 station loudspeaker for	
TS-450/690S/570D	£62
SP-31 station loudspeaker for	
TS-850/870S	£74.50
SP-950 station loudspeaker for	
TS-950SDX	£96

Yaesu FT-847 options ATAS-100 active tuning ant system. FC-20 automatic ant tuner... MD-100 A8X desk top mic. £99 YF-115C 455kHz/500Hz Collins Mechanical fR9 YF-1158 02 2.7kHZ SSB filter Collins Mechanical.

FOR OUR SECOND-HAND **EQUIPMENT SEE TRADERS TABLE** IN THIS ISSUE



RADIOWORLD'S

37 COPPICE LANE
CHESLYN HAY, WALSALL
WEST MIDLANDS WS6 7HA

EL SERVICE /FAX: 01922 417829

WE ARE 5 MINS AWAY FROM J11 M6

TELEPHONE SERVICING ON:

01922 417829

Open 7 days per week till 9.00pm

WEB SITE http://treespace.virgin.neVradio.world E-mail radio.world@virgin.net











here is NO CHARGE for using credit cards

Due to our success, we have now opened a Service Department to give our customers excellent after-sales service.

- All types of repairs undertaken and carried out by experienced staff
- ✓ Alignment and calibration using 'state-of-the-art' equipment
- **✓** Modifications undertaken

- ✓ Original manufacturers spares fitted
- **✓** All repairs guaranteeed
- ✓ We aim to turn around repairs within 7 working days at very competitive rates

Call now on 01922 417829 phone & fax and ask for Kevin



The RSGB Yearbook 1999 Edition

UK and Eire callsigns, totally up to date information directory -A must for all radio amateurs and SWLs.



RSGB Pocket Guide to Propagation

The mysteries of amateur radio propagation and its effect on the contacts you can achieve are explained in a simple and readable way. A must for all radio amateurs - beginners and experienced operators.





RSGB Callseeker '99 CD Rom

Complete 1999 UK callsign listing. Companion product to the 1999 Yearbook!

(Windows 95 or later)

Bublications

from the

Radio Society of Great Britain



All copies of RadCom, including text.diagrams, illustrations and adverts, are searchable, making finding that clusive article much easier. Using the latest version of Adobe Acrobat.

(Windows 3.1 or later)

Cheques made payable to: Radio Society of Great Britain



To order any of the above items, or for a complete list of publications, contact the sales office at:



Radio Society of Great Britain Lambda House, Cranborne Road, Potters Bar, Herts EN6 3JE. Tel: 01707 660888, Fax: 01707 645105, E-Mail: Sales@rsgb.org.uk



P+P is £1.25 for one item, £2.50 for two or more items
All major credit cards accepted

The MFJ Super Hi-Q Loop Antenna & Control Box

John Goodall GOSKR takes a look at another interesting unit from MFJ's Starkville -Mississippi factory in the USA. This month it's a loop antenna and associated control unit.

reported on MFJ's 'roller coaster' tuner, but there's no rest for the wicked! I say this because I also got the job of trying the MFJ Hi-Q Loop and control (Model 1788) which operates from 7 to 21MHz. The loop antenna is only just 1m (approximately) in diameter and constructed of thick walled, high quality aluminium.

ast month I

The necessary tuning control attached to the loop, is in the form of a large tuning capacitor with the associated d.c. motor and gearbox to turn the capacitor, Fig. 1. The whole assembly is protected from the weather by the 'blown' hard plastic casing*, as shown in Fig. 2.

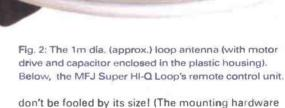
*Explanatory comment: On reflection, the editorial team think this component is actually made by using a 'vacuum forming' process. Editor.

> The only connection to the control unit, Figs. 3 and 4, is the standard 50\O coaxial cable supplying r.f. to the loop. The d.c. power, as required for the capacitor motor, is fed through the coaxial cable. In operation the control unit can be powered from either its own internal batteries (not supplied), or an external, 9-15V d.c. source (a nominal 13.8V) which is supplied.



The loop antenna, for the bands on which it may be used, is extremely small and is ideally suited for those radio enthusiasts who have limited space. These will include flat dwellers or those who must use the loft for all their 'aluminium'!

Actually, the loop antenna is so small (approx. 1m dia.) it can comfortably be mounted vertically or horizontally...but



supplied with the antenna allows for either method of operation).

Price of the system - I think it's low for what you get - does not reflect the high quality and effective control. However, a word of caution at this point: Because the antenna generates very strong

electromagnetic fields, this fact should be taken into account if it's used indoors, as it could cause interference particularly in household wiring.

Be careful also of the potentially dangerous situation with the high localised level of r.f. to anyone fitted with Medical Electronic Implants - Pacemakers and the like. And although I come into this category myself - I

acted sensibly, operated safely away from the loop itself and suffered no ill effect whatsoever.

* John describes himself as being a 'bionic man' as he's one of the very few people in the UK fitted with an electronic unit placed directly



Fig. 1. The remote control unit shown (for size

comparison) on top of the large motor-driven

tuning capacitor used on the loop. The motor and gearbox (partially hidden) can be seen

below the tuning capacitor base-plate.

into his body and working via electrodes into the spinal column. It's designed to help overcome very high levels of pain due to spinal injuries and partial paraplegia and helps him lead an extremely active life as I can testify! He's an inspiration to us all. Editor.

Control Box

Connecting the loop antenna to the control box couldn't be easier. Simply connecting the standard 50Ω cable between the two is all that is required. The low power, low current required for operation of the loop, is fed through the coaxial cable and the distance between the two is irrelevant.

> The power source for the control box can be either eight AA sized cells mounted internally, as already briefly mentioned, or by a non-grounded (separate) supply of 9 to 15V dc. (The MFJ -1315X, 240V a.c. to 12V d.c. unit being the ideal mains supply according to the manufacturers.

The controls on the front panel of the small control box or 'Head' as referred to in the instructions, are simple but effective. A row of seven push buttons to the top of the control operate the On/Off of the unit; Hi/Lo Power setting; Lamp On/Off; two buttons for frequency "I was amazed at how simple it was to operate" control Fine Tuning -Up/Down and two buttons for Auto Band Select -

There's also a small, twin cross needle v.s.w.r./power meter located to the left of the front panel. And from experience, I found that tuning is simple once I'd have got used to the automatic operation of the unit.

Teshno The Unit

Up/Down.


Once connected and switched on, I first followed the instructions for testing

> the unit and the loop antenna. This is simply achieved by toggling between the Auto Band

> > Select, Up and Down, with the respective light emitting diode (l.e.d) switching off (nonilluminated) on reaching the maximum Down frequency and similarly with the maximum Up frequency when the respective l.e.d. illuminates; After this process is completed the loop is left. set for the highest

Next, r.f. power on the desired band is applied, and pressing the Down Auto Band Select will start the loop's motor-driven capacitor to tune down frequency. This will stop when it reaches the frequency of the transceiver, giving an audible warning. Releasing the Down button will stop the

frequency.



audible warning. An I.e.d. for Up or Down will then illuminate and the respective button should be pressed accordingly.

The tuning on the loop is very sharp indeed. But practice will dictate how smoothly and quickly you can reduce the v.s.w.r. to a minimum for the frequency in operation.

On The Air

However, once on air it is surprising how quickly and efficiently the unit can be used, I was amazed at

> how simple it was to operate. I operated mainly on 7MHz. with a later excursion to 21MHz - and the

results were very good indeed using s.s.b. at around the 100W level. (The loop is rated at 150W d.c.).

On 7MHz I worked stations all over Europe, down as far as Italy (during the day) and as close as The Netherlands on s.s.b. Most signal reports were at the readability 5 and strength 7 (5&7) level - although 1 should point out that I gave them reciprocal reports because they were at the same level.

Up on 21MHz I found the loop was less 'sharp' to tune and I worked some

European and one or two American stations on s.s.b. with ease and good reports. And quite frankly - bearing in mind the size of the antenna and the fact it was erected in the loft space of my bungalowthe results were in my opinion - exceptional!

Altogether it was an interesting experience. I really do think this form of antenna can provide an alternative for anyone stuck for space or with planning problems. And I look forward to the next time I get my hands on this loop - or should I just forget to send it back?

My thanks go to Waters & Stanton Electronics PLC of 22 Main Road, Hockley, Essex SS5 4QS, Tel: (01702) 206835, Fax: (01702) 205843. for the loan of the review unit which is available from them at £349 plus £7 P&P. The alternative Model 1786 (covering 10 to 30MHz) is also available and costs £229 DU plus £7 P&P.

Fig. 4: The rear remote control appropriate

view of the

unit.

remote control



panel of the unit, with important and warnings regarding the power supply (see text).



The results were - in mu oninion - exc

Practical Wireless, December 1998



Antenna Workshop an'l' of an atu

Gerald Stancey G3MCK shows that the mathematics behind the L-network is very straightforward by showing how to design two a.t.u.s. It's easier than you think!

common problem in electronics is how to couple two circuits whose impedances differ. There are many ways of accomplishing this and one of the simplest is the Lnetwork. If your interest in the design side of amateur radio is minimal you may think that this is of academic interest only. However many amateurs need to connect their transceivers to a load that is not 50 Ω . In other words they have to use a matching circuit, namely an a.t.u. This article shows how the L-network can be used for this application.

Basic Circuit

The basic circuit and the most usual representation of the L-network is shown in **Fig.**1. As shown it matches two resistive loads with the state that R1 is less than R2. The network is reversible, that is either R1 or R2 can be the input.

The reactances of L and C are given by the following equations:

$$Q = \sqrt{\frac{R2}{R1}} - 1$$

$$X_{L} = Q \times R1$$

$$X_{C} = \frac{R2}{Q}$$

Conversion of reactances to their respective capacitance or inductance values is by the well known formulae:

$$L(\mu H) = \frac{X_L}{2 \pi F}$$
 $C(\rho F) = \frac{10^6}{2 \pi F X_0}$

These simple equations can be easily solved using either a basic calculator or a slide rule. Frequently, radio handbooks give charts for converting reactance to either capacity or inductance.

An alternative configuration for the L-network is shown in Fig. 2. The equations which give the values of X_L and X_C are virtually identical to

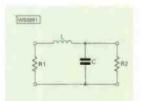


Fig. 1: The 'L-match' circuit, which works best when R2 is of higher impedance than R1.

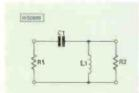


Fig. 2: The alternative, 'L-match', this time R2 should ideally be of lower impedance than R1.

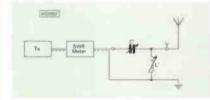


Fig. 3: The 'L-match' in use. on an end-fed antenna. (See text).

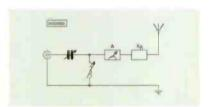


Fig. 4: If using this layout to reduce the static build-up on an antenna, then an additional impedance XR may be needed to get maximum output.

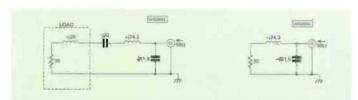


Fig. 5: If the load has reactance (+j20 Ω) then this must be 'tuned' out with the 'opposite' component reactance (-j20 Ω).

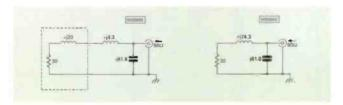


Fig. 6: An alternative is to incorporate the load reactance $(+j20\Omega)$ into the matching components so, reducing their values and losses.

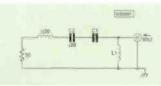
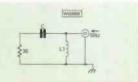


Fig. 7: Changing the layout of the 'L-match' can lead to a reduction of components and losses (C1 and C2 combine to give a component (C) with a smaller capacitance).



those given in Fig. 1. However in this case the value of X_{C1} and of X_{C1} are given by:

$$X_{C1} = Q \times R1$$

$$X_{L1} = \frac{R2}{Q}$$

There are circumstances where the configuration of Fig. 2, is the better of the two, as we shall see in a later example But let's now use these equations to design two a.t.u.s for use with a transceiver which requires a resistive load of 50Ω .

End-Fed

Let's first consider an a.t.u. for an end-fed half-wave. Let us start with our assumptions. We already know that R1 = 50Ω and a good impedance value to assume for the impedance at the end of a half wave is 2500Ω . Hence R2 = 2500Ω resistive.

Applying the equations given for Fig.1, we get

$$Q = \sqrt{\frac{2500}{50}} - 1$$

$$Q = \sqrt{50 - 1}$$

$$Q = \sqrt{49} = 7$$

If the a.t.u. is to be used on 3.5MHz, these reactance values convert to 127pF and 15.9µH. To allow scope for adjustment, 150pF and 20µH would be appropriate values.

Life is a series of judgements and an advantage of this design is that one side of the tuning capacitor is earthed making construction very easy. However there is no d.c. path to earth from the antenna. Hopefully, you will not operate when there is any thunder about but it is not unknown for antennas to collect high static charges which in this case will have no earth path by which they can bleed away.

This problem of build-up of static can be resolved by making the a.t.u. to the circuit which is shown in Fig. 2. I leave you to do the calculations yourself but the answers are $X_C = 130 pF$ and $X_L = 16.2 uH$.

The a.t.u. In use, as shown in **Fig. 3**, is adjusted by adjusting L' and C' to give unity s.w.r. As there are only two variables this circuit is very suitable for amateur use where the correct settings can be found by trial and error. Indeed if the values of capacity and inductance were large enough it would be quite feasible to adjust the a.t.u. merely by trial and error.

However, having some idea of the correct settings for C' and L' will make the job a lot faster. A refinement is to put an r.f. ammeter in the circuit at position 'Y' in Fig. 3. The correct settings for L' and C' are those which give the maximum current reading on the r.f. ammeter with an acceptable s.w.r. on the coaxial cable from the rig.

In this example I've assumed a resistive load of 2500 Ω but what if this is not the case? What if there is a reactive component in the load? In both of these cases if there is not too much reactance present and the load does not differ greatly from 2500 Ω you should be able to adjust C' and L' to give a match.

However if excessive reactance is present in the load, it may be necessary to tune it out by adding series capacitance or inductance to the antenna as shown in **Fig. 4**. The amount of reactance (shown as X_R in Fig. 4) that's needed in this case will be a matter of trial and error. An r.f. current meter is used to show the level of antenna current.

However, in the next example, we will look at more scientific ways of dealing with the problem of a more reactive load.

Acceptable Match

Many amateurs will find that on 3.5MHz, a dipole will only give an acceptable match to 50Ω coaxial cable over part of the band. To get full band coverage some sort of matching unit is needed to ensure that the rig looks at a load of 50Ω . At one time these units were called 'line flatteners'. Note: they will only provide a resistive load for your rig; they will NOT alter the s.w.r. on the line.

Again you need to know values for R1 and R2 so you start by finding the impedance at the end of the coaxial cable in the shack. You could use a bridge that measures reactance and resistance directly, or you could estimate it from a Smith Chart. But for this example let's assume that the impedance is 30Ω resistive in series with an inductive reactance of 20Ω , which may be written as $(30+j20)\Omega$.

Start by ignoring the reactance! Then we can say that R1 = 30 and R2 (at the input socket) = 50Ω . Using configuration 1, we calculate $X_C = 61.8\Omega$ and $X_L = 24.3\Omega$. We now have to consider the reactive component of the load. This can be handled either by 'tuning' it out or by allowing for it in the design.

To tune the reactance out all we need to do is to add a capacitor of 20Ω reactance in series with the load to give the a.t.u. shown in **Fig. 5**. The other solution is to reduce the inductive reactance of the calculated L to 4.3Ω , (24.3-20) to allow for the inductive component of the load as is shown in **Fig. 6**. This is a better solution as we don't introduce an extra component with its extra cost and losses.

Alternatively we could use configuration 2 as Is shown in Fig. 7. In this case the compensating capacitor C2 can be incorporated into C1 and so, enable the use of a smaller value capacitor (C) for this component (the total reactance is the sum of two '-j' values). Adopting this method could be helpful if you are making the a.t.u. from junk box components.

Quality Components

Always use good quality components with adequate voltage ratings. Even when using moderate powers the voltage present at the end of a half wave can be quite high. A roller coaster inductor is a good choice for the inductor but a tapped coil can be used as the tuning of these circuits is usually very flat. Note that if you are using a tapped coil remove the power before changing the tap!

Some idea of the inductance of either a roller coaster, or a tapped coil can be found from the formula:

$$L(\mu H) = \frac{a^2 x b^2}{9a+10b}$$

Where 'n' is the number of turns on the coil, 'a' is the radius of the coil and 'b' the length with the dimensions in inches. If you wish, you can use a metric measurements formula, but the numbers are not so convenient to use and the diameter of many coil formers is still specified in Inches!

Summary

For clarity and simplicity I chose to show how to design an Lnetwork when one of the terminations is a 50Ω resistive load. However. virtually any two impedances can be matched, either or both of them having reactive components. The design procedure is as I have shown. First calculate the network values for matching the resistive components. Then either incorporate or 'tune-out' the reactive components. Selecting the correct configuration, that is Fig. 1 or Fig. 2, may make it easier to incorporate the reactive components onto your design. I hope that I have shown that the Lnetwork is very easy to design and to construct. Having only two vanables it is ideally suited for amateur use where the optimum settings can be easily obtained by trial and error. However a little attention to the design can save a lot of time when it comes to adjusting the a.t.u. It can also help you to

understand and

solve the problem

where 'my antenna

won't load!.

Variometer

Dennis Wood G3EAY found that the variometer isn't dead - it can still prove to be an effective element in an antenna tuner

hen I was building myself a loading and 'tuning' unit for my long wire antenna, I found that I required a 40-turn coil tapped every turn (to make it easy to adjust). I found this coil a little difficult to make and as to where I would find a switch for it! A roller coaster unit was also out of the question.

Whilst mulling over the problems I'd set myself, I read an article on variometers used in the Second World War and how they performed. I decided that this was the ideal solution and to make one out of upto-date, easily available materials for use in place of the tapped coil.

Basically a variometer consists of two coils, with one coil fitted inside the other. The inner coil should be similar to the

> outer coil and able to through 180°. This rotation allows the two coils to interact to give a range inductance. from (L1+L2) to (L1-L2), created by rotating the inner coil.

I thought that this would be the nearest thing to a continuously variable coil and so it turned out to be. I have called it an experimental variometer because I have not the equipment to measure inductance and Q but in practice it seems to function like the desired 40-turn tapped coil and I am delighted with the results.





Fig. 1: The larger of the two coils is 85mm diameter and occupies a length of a little over 40mm. The smaller (inner) coil is wound with a diameter of 60mm and over a length of of 40mm. Both coils have similar numbers of turns.



No Special Tools

No special tools are required, just a pair of scissors or tenon saw and nails, the nails are held in locking-law pliers and made red hot to bore suitable holes in the plastic bottles used. As can be seen in the photographs I used two plastic bottles originally 'on loan' from my wife.

An 85mm diameter bottle was used as the former for the outer coil. The inner, rotating coil, was wound on a 60mm bottle. Both bottles were cut to size with scissors but a tenon saw could be used. Leave the bottoms of the bottles intact as this increases the strength.

Fix the first turns with vinyl bond cement, leave to set before continuing winding and the turns are less likely to fall off. (Have several cut pieces of sticky tape handy to hold wires in place temporarily). I used white coated standard wire for both colls and wound 20 turns on each former. reasoning that (L1+L2) equals 40 turns.

The rod controlling the rotation of the inner coil was made from glass fibre material (g.r.p.) as used in construction of kites, but wooden dowelling will do. Coat both coils with vinyl bond cement, as this also increases the constructional strength

of the competed coils.

All holes were made with a suitable size red-hot nail (held in pliers heated over a gas flame until hot enough, but please take care during the procedure). The rotating rod is held in position by sliding on tight fitting pvc tubing. I also fitted two washers at each

When winding, don't be too concerned about the bottle formers tending to flatten out, as when coil is completed, reshaping is possible. Wire the two coils in series as per the photograph and adjust the wire tails of

> the inner coil so that 180° rotation is satisfactory.

The variometer took me two hours to make and seems to work extremely well, although I think a slow motion drive would be an asset, I am about to build an a.t.u. of the p-tank unit type and will use this variometer in place of the tapped coil.

DON'T 'BOTTLE UP' YOUR IDEAS...BUILD THEM INSTEAD" SAYS DENNIS G3EAY

Fig. 2: Looking into the unit after construction. The shaft is made from a plastic knitting needle or a piece of wood dowelling.

Universal Radio Communications trading as:

• Suppliers of all leading brands •

Dennis, G4SOT and Andy, G6MRI have had many years experience of amateur radio. They are familiar with all the current products and will be only too happy to pass their knowledge on to you, the customer, when you visit their new shop in Herne Bay

112, Reculver Road, Beltinge Herne Bay Kent CT6 6PD. Telephone (01227) 749352

E-mail: unicom@cqdx.co.uk Web site: www.cqdx.co.uk/unicom

KENWOOD ICOM



AOR ALINCO YAESU

FOR ALL COMMUNICATIONS

Sunday 13th December 10am to 4pm

WATFORD LEISURE CENTRE

Horseshoe Lane, Garston, Watford

5mins M1 junction 6, M25 junction 21A off junction A405/412

Food and Bar

Trade stands, Bring and Buy RSGB stand. PW & SWM stand. Morse Tests

Talk-in S22

INFORMATION 01923 265572

Complete **Projects**

... America's Best!



T-Kit Modules

2m and 6m FM mobile transceivers.

40m, 30m and 20m QRP CW transceivers, short wave receivers, 20m - 6m, 2m -6m, 10m - 2m all-mode transverters, SWR bridge and RF wattmeter, RF ground counterpoise, transmatch tuning bridge, electronic keyer smart squelch, universal BFO, active antenna, receive convertor, speech processor.

PLUS! Repair service for all Ten-Tec kits

Adur Communications

Tel: (01903) 879526

ttkits@adurcomms.com

Belmont Buildings, The Street, Bramber, West Sussex BN44 3WE



For those of you that came to the mour beloester בויטווועים בינ עומוניים ליני עופולי over held for American Regio. Despite disaster on the Friday (Someon booking for next year before they that aren inforced

Vaesu FT-847 FREE accessories & £100 off your ext purchase!



The best all mode all band HF 6 4 2 70 Transceiver in the world. Buy on our ML&S Budget Plan & this month and receive a full compliment of filters free of chargetogether with the voice synthesizer AND £100 off your next purchase! Price £1695, or £8.99 deposit & 50 x £50 p/m.

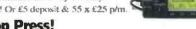
Icom IC-746 FREE PS85 & £100 off your next purchase!



For the operator who puts more emphasis on H.F. operating but still wants 2m and 6m. Built in ATU and DSP. Buy on our ML&S Budget Plan and take it away for only £8.99 deposit & receive a matching PS-85 Icom PSU AND £100 off your next purchase!

Icom IC-706mkHDSP for a Fiver!

The best HF Mini just got better - its DOWN in price! Take a brand new IC-706mkHDSP away for only £899! Or £5 deposit & 55 x £25 p/m.



New IC-706mkIIG, same as mkII but with 70cm & increased power on 2m! RRP £1195, call for availability.

Icom IC-775DSP FREE SM8 Microphone and SP5

The only 200 Watt H.F. base available today. Superbly made and one of Martin's favorites... Big on features, size and performance. Even better with a new discounted price & our budget plan scheme.



RRP £2999 ML&S £2695. or £809.35 deposit (or your tradein's?), then 60 x £50 p/m.

Vaesu FT-920AF


What an H.F. line up those boys at Yaesu are giving us and the FT-920AF is no exception. 100W on H.F.+ 6M with an auto tuner. However, we go one better. Buy one today and we'll throw in a free MD-100 matching desk microphone.

RRP £1499 ML&S price £1299, or £18.56 deposit & 57 x £35 p/m



FT-1000MP/AC

I'm writing this copy the week of the HE/IOTA convention. Funny that. Most of the chaps visiting already have one! The FT-1000MP, still the worlds best selling



Buy an FT-1000MP/AC for £2199 (list £2499) & receive the following accessories FREE:

- 1. Matching SP8 Desk Speaker (worth £139.00)
- 2. Matching MD100 Desk Microphone (worth
- 3. Both SSB narrow filters (worth £179)

FT-1000MP/AC with the above goodies FREE at only £2199, (total list £2927), or £313.35 deposit & 60 x £50 p/m

SU FT-900ATC Only 5 left so hurry!

What a fabulous performer! For all of you that require a good H.F. transceiver, fitted with Collins SSB Filter & internal Auto Tuner. Superbly made and no frills. Lovely.

RRP £949 £799 or £24.32 deposit & & 44 x £25 p/m

u FT-8100

A full Dual Bander (i.e. you can receive two bands at once). Remote. 50W on 2m 35W on 70cm. One of the best in the RX division too!

RRP £449 ML&5 £399 or £13.08 deposit, then £13.08 deposit & 18 x £25 p/m



Vaesu VX-1R

GUARANTEED LOWEST PRICE AVAILABLE

Because the VX-1R is the smallest Handie in the world, we know that you will take this postage stamp radio with you

when vou wouldn't bother with the othersl One Watt out

on 2m &

70cm, wide hand RX 0.5-1.7MHz AM & 76-999MHZ FM/WBFM.

TMG-707

The clearest, easiest Twin Band 2/70 Mobile on the market. Okav? Now order one.

Only £299.99 or £10 deposit & 13 # £25 n/m

TS-8705

NO DEPOSIT AND NOTHING FOR 6 MONTHSE

Still the reigning DSP Base HF Transceiver. Get used to the operation of the Digital machine and you won't want to go to bed. Unless there is a 6°2' blue-eyed blonde waiting for you.



RRP £1999. ML&5 £1699 or £12.99 deposit then 50 x £50

Yaesu FT-100



Not available until the end of '98. Once again we're asking for a £25 deposit to secure earliest delivery, just like all of you that placed a deposit for the FT-847GX and got ahead of the rest of the suppliers! HF + 6m + 2m + 70cm (4m 9? Don't know!)

All in a package the size of a Dual Band mobile.

Icom IC-T8E

The only TRIPLE BAND 2/6/70 Handie on the market Fortunately it's brilliant.

RRP £349 or only £1 deposit, then 16 payments of £25 p/m.

ACCESSORIES

42

equipment is always in stock or on order with the manufacturer. You can include a selection of filters, a power supply or Tuner in the new finance deal.

WIDEST CHOICE

As the official U.K's largest dealer of Yaesu, Icom, Standard & Kenwood products, you'll find everything you could ever dream of under one roof. Our frien (and non pushy) sales team will be delighted to show you around and supply you with as much coffee as you can drink.

SELLING YOUR EQUIPMENT

We're always short of good quality used gear and currently have £150,000 to spend on increasing our used stock. So if you're wanting to sell your current transceiver (or accessory) for cash we would be pleased tio hear from you.

CALL TODAY FOR THE LARGEST SELECTION OF NEW & USED EQUIPMENT IN EUROPE.

- TEL: 0181 566 1120 FAX: 0181 566 1207
- CUSTOMER CARE: 0181 566 0 566
- WEB SITE: http://www.martin-lynch.co.uk
- E-MAIL: sales@martin-lynch.co.uk

Nothing Cash Deposit Pay within Price £1 to pay £340 6 months for 6 at ZERO APR months

Written quotations ava

FINANCE E

All examples do no

Martin Lynch can also offer finance terms up to 60 months. Deposits from a mill for used() product, provided its clean and in good working order. Call the Sales to 36 months. All units are brand new and boxed and offered with full manufad Switch/Deha card. No eddingnal charges for credit cards. Martin Lynch is available on request. Finance is subject to status. E&OE. £10 pd

ALL ITEMS ARE AVAILABLE ON THE ML&S BUDGET PLAN

Vhat a Show!

), I'm sure you will agree is was one of the itest organised, best alterded and ricest values the meter and the lights wants ont...!), the show was a total success with west of the traders I make sure you don't in 1999 - the Paulo Show of the year without doubt.



Kenwood



The latest 'Technology Up-Grade" as the Kenwood Press Release tells us pushes the popular TS-570D further up the charts. Ideally suited for the operator that wants the latest in technology but only requires H.F. operation, DSP, Internal ATU, a new CPU, and DSP provides 9 new or revised functions. In stock and the price has been lowered still. further!

RRP £999 ML&S £899 or £5.00 deposit, then £55 x £25 p/m

Yaesu FP1030A

If you want a power supply to be built properly then I guess you have no choice but



to turn to the 'big three.' Yaesu have just introduced a high quality Regulated DC PSU specifically designed to work with their current (including the FT-847GX) range of HF Transceivers.

RRP £229 Special Introductory Offer £149.00

New Kennood VC-H1 Handheld Slow Scan TX/RX

Plug in to any transceiver and instantly transmit and receive digitallystored Images

back to a base station or another handheld. Ideal for professional and commercial applications.

RRP £399.95

New Icom IC-QZE

Micro Twin Bander. One of the smallest handheld transceivers with a built-in scanner. Frequency coverage: 30MHz - 1300MHz. Four ex-demonstrators available at only

MyDel antennas

MULTITRAP

Built exclusively for MARTIN LYNCH, the new wire antenna is trapped for 80 through to 10 metres, uses heavy gauge multi strand plastic-sheathed wire, heavy duty 1 kW traps and totals only 20 metres in length. It's very easy to install, takes minutes to tune, guaranteeing an SWR of less than 1:5:1 on spot frequencies throughout the entire 5 bands. A far better alternative to the old G5RV antenna. Impedeance: 52 0hm. Overall length: 20m. Power Handling: 1kW. Max SWR: 1:5:1. Weight: 2.5kg. Input socket: S0239.

M ∙DEL

MEGATRAP 160M - 40M



New Icom IC-2100

Durable 55W. 2m rig with excellent RX IMD performance.

A few only at £229.95



HEIL SOUND Hearing is believing

he Pro Series Headsets are designed to meet the demands of top contesters and DX chasers. The light and comfortable headset combines with a flexible boom which houses either a HC4 or HC5 mic. insert. The range has 3 models, the original "Proset" full headset, the "Pro 5" which only uses a single ear piece, and the "Pro Micro" lightweight unit. All 3 designs may be fitted with either of the "HC" inserts, and require an AD-1 adapter. To PTT the transceiver you can add a foot switch, or utilise either the VOX or MOX control on your transceiver. The HC4 (DX), and HC5 (full articulation) microphone inserts are available separately.



NEW! Attention Icom Users!

Audio Guro Bob Heil has developed an in-line preamp to increase the transmit audio from your Icom when used with the award winning Heil Boom headsets. This unique product gives you 8dB of mic gain and 4dB of equalisation at 1500Hz that will make your Icom audio sparkle! About time too! Available soon.

STOP PRESS

New Yaesu FT-90 Micro Mobile Twin Bander.
PHONE FOR DETAILS

IC-PCR1000

£179.95

The only PC controlled wide band all mode receiver on the market. Operating in Windows 95, just plug this small box into the back of your PC and turn it into a 100kHz-1300MHz receiver. Ideal as a shack monitor.

RRP £349.95.
ML&S only £249.95 or £299.95

WILES only £249.95 or £299.95 with DSP module (UT-106) fitted.



NEW

Microwave Modules 200W, 2m Linear Amplifier.

The latest generation, high power amp from MM. Up to 25W input with 200W out, and switchable pre-amp.

£399.95 AVAILABLE NOW!

Heil Proset

Adaptor Leads

Professional Headset & Boom Microphone

rolessional ricauset a boom microphone	
	£129 95
HC-4 (DX Quality) & HC-5 (High Quality)	
Inserts	£29.95
Foot Switch	£27.95
Heil Pro Micro	
Lightweight Headset & Boom Microphone	
	£119.95

XAMPLE

t include P&P.

Or 16 Total payments credit of £28 price of

APR 21.9%

lable on request

imum of EZS. We welcome your part exchange against any new Desk today, APR: 21.9%. Payment protectioning also available up furers RTB warranty, All prices quoted for cashicheque or a licensed credit broker. Full written definis are p on all major trems.



Christmas is on its way and the PW Editorial team recommend taking a look at some possible stocking fillers. This month we have an assortment of books for you - an array of antenna handbooks mixed in with a compilation of callsign listings finished off with a topping of world-wide radio and TV listings. So, sit back and relax but get that cheque book and pen out - we quarantee that you will want at least one of these books!



Book PROFILES

Simple Low-Cost Wire Antennas For Radio Amateurs.

William Orr & Stuart D. Cowan.

For those of you who are looking to build a better antenna and want an efficient, yet economical, system you need look no further then Orr & Cowan's comprehensive

Cowan's comprehensive handbook: Simple Low-Cost Wire Antennas For Radio Amateurs.

Perhaps you are just one of those Radio Amateurs who likes to keep themselves up-to-date with all the new. cheaper techniques which may help you in your quest to have the best antenna. Whatever kind of Radio Amateur you are, this book will no doubt make an interesting read. As the very experienced authors Orr & Cowan state, the antenna is a very important part of your station - although you might well have a very good transmitter but what is it without a decent antenna? In this 188 page handbook, you will find everything you need to build a low-cost wire

The book has some fascinating chapters, such as: 'Sugar-Coated Antenna Fundamentals'; 'Radio Waves And The Nature Of Things'; 'Work DX With An "Invisible" Antenna' and 'A Universal HF Antenna System'. Well illustrated with diagrams, circuit boards and black and white photos, we feel that it would make an informative read - you could be planning your New Year projects on Christmas Day with this book! Recommended.

Antenna Toolkit (with CDROM). Joseph J. Carr.

Intended for the radio enthusiast -

whether you are a Radio Amateur, listening hobbyist or radio science observer - if you want to build and use antennas, then this book would be an adequate information source for you. With the added bonus of a CDROM, this Antenna Toolkit could be just the book you are looking for.

There's no doubt

that you'll recognise the name, because Joe Carr has written many definitive books on antennas and this one is his latest. All of the antennas in this book are wire antennas which are "easy to install", "easy to get working properly" and they are "cheap"!

There is quite a bit of technical material to wade through, as Joe Carr readily admits, but unless you wish to become a

Antenna Toolkit
Joe Carr

MICLIORE FREE ANTENNA
DESIGN SOFTWARE CO

professional antenna engineer, you will only need to follow a few of the simple guidelines in the book to get good results.

The free CDROM with this book is Microsoft Windows-based antenna software and will calculate the critical lengths and other parameters of the antennas described in the book when the user selects the antenna type and sets the frequency. Also included is a Windows freeware package from the 'Voice Of America' organisation called VOACAP, which is an h.f propagation predictor.

With sections covering from 'Antenna basics' to 'Limited space antennas', 'Large loop antennas' and 'Wire array antennas', you should be able to find what you need.

Recommended.

Practical Antenna Handbook. Third Edition. (Including CDROM) Joseph J. Carr.

Claimed as being 'The World's Favourite Antenna Book', **Joseph J. Carr's** *Practical Antenna Handbook* (Third Edition), is all that you would expect from this experienced author. Even if you haven't seen a copy of the other editions, you will probably have heard of Joe Carr. Some have deemed this handbook as

this handbook as "the antenna builder's bible"!

As has come to be expected from Joe Carr, this edition of Practical Antenna Handbook would be helpful to novices and experts alike. With new additions such as wire antenna construction methods, antenna modelling software (miniNEC. WinNEO, antennas for radio astronomy, antennas for Radio Direction Finding (RDF) antenna noise temperature this is a truly totally updated handbook

Once again wellillustrated with diagrams
and circuits it's the sort of book
you probably couldn't do without - keep
it in your library, or store it in your
toolbox - but keep it somewhere very
handy! Highly Recommended.

er form in this issue or telephone Michael or Shelagh on [01202] 659930.

World Radio TV Handbook 1999.

With the new year quickly approaching



Following its usual high standard, the World Radio TV

Handbook is packed full of all the information you need on radio and television anywhere in the world! Completely updated, it is one of the most extensive handbooks around.

One of the main attractions of this book, is that it has more than 350 pages of international radio station listings with a graphical guide to English programmes, along with world-wide TV station contacts and addresses.

There are also new listings for clandestine stations, broadcaster Web sites and E-mail addresses and updated data on what is available in short wave receivers and accessories. Basically, everything you need to know about where to find and how to receive every radio and TV station you can think of - worldwide! You will also find specially commissioned articles by radio experts covering topics such as technical

information and recommended programmes.

You could be of the first people to order this comprehensive handbook, this 'must-have' guide to broadcasting. You could be the first to receive it as it does not go on general release in Europe until 14th December 1998.


Highly recommended.

RSGB Yearbook 1999. Edited by Mike Dennison.

This completely updated callbook includes the UK and Irish Republic callsigns. Altogether, there are 60 000 callsigns in this very handy reference book - we here at *PW* find it invaluable at times - and it has 144 pages of revised and updated information with a new colour section.

There's a lot that has changed from the other callbooks of years gone past. For starters, the callsigns are much more compact allowing for an improvement in quality and colour photographs have been used for the first time.

As it is with the Call Seeker 1999
CDROM (see profile), it has its flaws, as any telephone book or listing of information does. Sometimes you just can't find that particular callsign and not everyone is in it, but it is nevertheless an essential reference book for any Radio



For Ideal Christmas Gifts

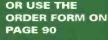
(01<mark>20</mark>2) 659930

rapid delivery on most books

are using the computer and need to look up a callsign from a name, or the name from a callsign you can simply load the CD and search for it. If you are not using the computer, however you can revert to the RSGB Yearbook.

Again, the PW team think that most readers would agree that the way the old RSGB Callbook worked wasn't always the simplest and therefore the CDROM will solve a number of problems. You can go by callsign, surname or postcode and when it works well, it works well but sometimes you will have difficulty with certain callsigns and not everyone's callsign is in

Recommended



Please note: Cash not

Call Seeker 1999 CDROM.

The **RSGB** is the latest in a long line of organisations to produce their literature in both book form and on CDROM. This CDROM is probably easier to use then the **RSGB Yearbook**, except that you'd have to boot up your computer every time you needed to use it - if you've got a computer that is!

We would strongly recommend this CDROM to anyone who has a computer as something to go hand-in-hand with the RSGB Yearbook therefore, when you



A Whole New World In Two Years

The Story of a Novice

Mark Haynes 2EOAPH gives an entertaining account of how he became interested in Amateur Radio, took the Novice Course and Morse test and all in two years! If you are young or old and thinking of beginning the hobby this account should help you to make the final decision.

t was August 1995. My family were in a Britannia Airbus 36 000 feet somewhere over France on our return flight from a holiday on the Costa Brava. I was looking out of the window and, amongst various things, crossing my mind was the fact that on the following Friday evening, I was commencing the Novice Licence Course at the QTH of G40BE in Enfield, North London. Although I had watched my father operate his station for many years, it did seem rather complicated to understand at times and I wasn't sure that I'd make it to being licensed. But, the desire was there and I was determined.

My father had often talked about Radio Amateurs being the 'salt of the earth', which I really didn't understand, but I must say that it became plain once I got settled in on the course. Robert Snary G4OBE and his family are wonderful hosts and I was really made to feel at home. I always looked forward to the mid-way tea break when Robert would always come out with amusing stories of his various experiences with the hobby.

A Friend In Need...

Another student on the course was Andy who became 2E1EQP and has since gone on to obtain 2E0APD. He has

The Novice Exam was taken in the President's Room at RSGB Headquarters - with all the past RSGB Presidents watching over!



become a great friend and a source of encouragement.

About half-way through the course, we had a mock examination and this was a sad evening for me as Andy did very well, but a lot of my answers were wrong which made me rather depressed. For a few minutes I was thinking "to hell with It", but when Robert had finished marking the papers, the 'old man' (G3WRO), who thought he'd be clever and do the paper himself also, apparently, made some silly errors. So, I then began to feel better again.

When I took the examination at RSGB Headquarters, it was gulte an experience. We took the paper in the President's room, where there are photographs on all four walls of past Presidents of the Society going back many years.

I began to realise how unique this wonderful world of Amateur Radio is. All of these people, at some stage, sat their examination and went on to enjoy their hobby and now it was my turn. If possible, I was determined to do well.

Andy was the first out and I remember thinking "I hope he has passed as it would be great to have my first QSO with him as we had done the course together". At the end, we were all in the RSGB reception discussing the questions and our answers and coming away with mixed feelings as to whether we had done well.

The First OSO

Both Andy and I passed first go and we were delighted. The first QSO was made and it was a great feeling! On the day my licence arrived, my father arrived home from work and I told him my callsign - 2E1ERN. There was a big grin on his face and he said that was a very significant callsign. I then learned of G3ERN, who is now a silent key but was apparently a very well known amateur and lived in my home town of Harlow for many years. My father used to have many QSOs with him on 'Top-band' in the 1960s and 70s.

In the next few months, I became more and more interested in c.w. and went on to pass the Morse test, My current callsign - 2E0APH - was issued on 1st October 1996. My activities are QRP on 3.5 and 28MHz and simplex repeater work on 430MHz.

I can honestly say that I prefer to run 3W c.w. than run 100W using my father's callsign under supervision, because there is so much sense of achievement when you can call CQ with very low power and then hear a distant station under the QRM coming back to you.

I have set up a Radio Club at my school in Sawbridgeworth and we are teaching Morse and are gradually getting a worthwhile station together. There are so many facets to this wonderful hobby that makes it unique, but one thing that really gives me a buzz, is working through the UK repeater network. As an example of this, over the last couple of years we have spent a week at Easter time in a caravan park in Cornwall.

QSO In Cornwall

When we first went to Cornwall in 1996, I had only had my licence for a few weeks. On the way down to the West Country, as we proceeded, various repeaters gradually became easier to access.

As an example, GB3TD in Swindon. I talked to my friends in that area, which is normally only possible in lift conditions from home. Then, when we reached our destination, there was GB3CH on Caradon Hill, which was end-stop from our caravan.

Many new friends were made. Also the 144MHz repeater GB3WD on Dartmoor which I could work through using my father's callsign under supervision.

We have since been back to the same place in Easter 1997, October 1997 and Easter 1998 and it's lovely talking to the old friends again every time we go back. When we arrive, Mum and Dad go into Tavistock to get the groceries for the week. Dad and I keep in touch on 430MHz and, for bedtime reading material, Dad calls in the book shop for the current issue of *PW*. Great!

As I have put for the heading: 'A Whole New World In Two Years'. I am really enjoying my Amateur Radio. My father recently showed me a book World At Their Fingertips by the late John Clarricoats G6CL, where the last words are "Amateur Radio - the greatest of all scientific hobbies". It's true! If there is anyone of any age reading this, contemplating taking up the hobby, take my advice - go for it! You will be greatly rewarded!

SALE SALE SALE SALE

DEDUCT 25% DISCOUNT OFF ALL ORDERS **OVER \$40 BEFORE POST AND PACKING**

Janes Military Communications 1990-1991. 11th edition. 886pp. A vast volume. Published at over \$100.

Janes Military Communications 1991-1992. 12th edition. 814pp. Nov. £20. P&P £6.50.

The Ultra Magic Deals by B. F. Smith. A well researched book on ultra codebreaking operations including pooling of cryptological intellegence, 276 pages, \$11.50, P&P \$2.75.

Radar by P. S. Hall. A study of military radar from Chain Home to Patriot. Numerous photos and illustrations of equipment, \$7.50, P&P \$2.50.

WW2 German Italian Japanese Military Equipment Manuals. Facsimile reprint of the original manuals compiled by the War Dept on captured enemy wireless equipment. Volume 1 contains photos, technical data, weights, dimensions and tactical information on German and Italian military receivers and transmitters, etc. Approx 150 pages, large format. Volume 2 covers additional German equipment and contains hard-to-obtain nation and photos on Japanese military equipment. Approx 88 pages large format. The two volume set

VALVE AND VINTAGE COMPONENTS 32432µF at 350V Hunts electrolytics. Can type £4

each, 2 for £7 post free.

50+50µF 300V TCC electrolytics. Can type £3.25 each. 2 for £6 post free.

2-gang 0.0005µF Tuning Caps. Standard size, as fitted to old valve sets. Slightly solid but electrically sound and unused. List price over £15. Our price £5.50 each. P&P £1.50.

Octal valve holders: 60p each. 5 for £2.50 post free B9A valve holders. 5 for £2 post free. B7G valve holders skirted. 4 for £2 post free. MES dial bulbs 6.3V .3A. Box of 10, £2.95 + 60p

High Voltage Caps: 0.1µF 1000V wkg. Mixed dielectric 1%" x %" axial wire ended. 80p each, 5 for £3.50 incl. post. 0.068µF 800V wkg. Mylar dipped. 18" x 8" akial: wire ended, 70p each, 5 for £3 incl. post. 0.5µF "Metalpack" paper/foil, Wire ended, 350V 2%" x k", 70p each, 5 for £3 incl. post.

0.22μF 1000V wkg. Mixed dielectric. 1% x X 70p each, 5 for £3 incl. post.

0.01µF 1500V wkg. Mixed dielectric, 1%" x %" wire ended, 80p each, 5 for £3.50 incl. post. tµF 400V wkg. Mixed dielectric, 130 x 10 wire ended. 80p each. 5 for £3.50 incl. post.

The Vintage Wireless Trader

Published at approx six week intervals. Now incorporates 'The Vintage Wineless Listing'. Contains 100s of out of print old and collectable wireless books and magazines, vintage and valve communications receivers, valves and components for the short wave enthusiast and amateur as well as subscribers. wants and sales. Send six first class stamps for one copy or \$8 for the next eight issi

> Callers welcome to our vintage wireless shop by prior arrangement. Lots of interesting items but please telephone before visiting

(Dept PW) CHEVET SUPPLIES LTD.



157 Dickson Road, BLACKPOOL FY1 2EU Tel: (01253) 751858, Fax: (01253) 302979. Telephone orders accepted.



PHONE FAX LANGREX SUPPLIES LTD 0181 684 DISTRIBUTORS OF ELECTRONIC VALVES 1166 TUBES AND SEMICONDUCTORS AND I.C.S. 1 MAYO ROAD • CROYDON • SURREY CRO 2QP 24 HOUR EXPRESS MAIL ORDER SERVICE ON STOCK ITEMS

10.00 574GT

Part of	£ p	K166 China	10.00	52461	3.00	6V6G	8.00
AZ31	6.00	KT88 China	12.00	6AQ5	2.00	6V6GT	4.00
CL33	10.00	N78	8.00	6AR5	20.00	6X4	3.00
E88CC	8.50	DA2	3.00	6AS7G	7.50	6X5GT	3.00
E180F	3.50	082	3.00	6AU5GT	4.00	12AT7	3.00
E810F	20.00	OC3	3.00	6AU6	2.00	12AU7	3.50
EABC80	2.00	003	3.00	6AVV8A	4.00	12AX7	5.00
EB91	1,50	PCFBO	2.00	5B4G	22.00	12AX7A	7.50
EBF80	1.50	PCLB2	2.00	6BA6	1.50	12AX7WA	6.00
EBF89	1.50	PCL85/805	2.50	6BE6	1.50	12BA6	2.00
EBL31	15.00	PCL86	2.50	68H6	2.00	12BE6	2.00
ECC33	12.00	P0500	6.00	6BQ7A	2.00	128H7/A	10.00
ECC35	12.00	PL36	3.00	6BR7	4.00	12BY7A	
ECC81	3.00	PL36	2.00	6BR8	4.00	12DW7	7.00
ECC82	3.50	PL504	3.00	68W6	4.00	12E1	10.00
ECC83	5.00	PL508	3.00	6BW7	3.00	13E1	B5.00
ECC85	3.50	PL509/519	10.00	6826	3.00	57 2B	95,00
ECC88	6.00	PL802	4,00	6C4	2.00	805	45.00
ECC808	15.00	PY500A	3.00	6CB6A	3.00	807	7.50
ECF80	1.50	PY800/801	1,50	6CD6G	5.00	811A	25.00
ECH35	3.50	QQV02-6	12.00	6CL6	3.00	812A	55.00
ECH42	3.50	QQV03-10	5.00	6CG7	7.50	813	27.50
ECH81	3.00	QQV03-20A	10.00	6CH6	3.00	833A	85.00
ECL82	3.50	QQV06-40A	12.00	6CVV4	6.00	866A	20.00
ECL86	3.50	U19	8.00	6005	17.50	872A	30.00
ECLL800	25,00	UABC80	1.50	6DQ6B	10.00	931A	25.00
EF37A	3.50	UCH42	5,50	6F6G	6.00	2050A	12.50
EF39	2.75	UCL82	2.00	6FQ7	7.50	5751	6.00
EF40	4.00	UCL83	2.00	6GK6	4.00	5753	6.00
EF86	10.00	LIF89	4.00	6J5G	6.00	5814A	5.00
EF91	2.00	UL41	12.00	BJ5M	4.00	5842	12.00
EF183/4	2.00	-UL84	3.00	6.17	3.00	5072A	6.00
EL33	15.00	UY41	4.00	6JB6A	27.50	5080	6.00
EL34	8.00	LIY85	2.00	6JE6C	27.50	6146B	15.00
EL34G	6.00	VR105/30	3.00	6JS6C	27.50	6201	8.50
EL36	5.00	VR150/30	3.00	6K6GT	4.00	5336A	35.00
EL41	3.50	Z75 9	16.00	61.6G	15.00	6550A	25.00
EL84	2.25	Z803U	15.00	6L6GC	15.00	6883B	15.00
EL95	2.00	2D21	3.50	6L6WGB	10.00	7025	7.50
EL360	15.00	3B28	12.00	507	3.00	7027A	25.00
EL509/519	12.00	4CX250B	45.00	6SA7	3.00	7199	15.00
EM34	15.00	5R4GY	7.50	6SC7	3.00	7360	25.00
EM81/4/7	4.00	SU4G	10.00	6SG7	3.00	7581A	15.00
EN91	7.50	5U4GB	10.00	6SJ7	3.00	7586	15.00
EZ80/81	3.50	5V46	4.00	6SK7	3.00	7587	20.00
GZ32	8.50	5Y3GT	2.50	6SL7GT	5.00	1	
GZ33/37	6.00	5Z3	5.00	5SN7GT	5.00	Prices corre	
KT61	15.00	5.24G	6.00	SU8A	1.50	going to a	ress

OPEN TO CALLERS MON - FRI 9AM - 4PM. CLOSED SATURDAY. This is a selection from our stock of over 6000 types. Please enquire for types not listed. Obsolete items are our speciality. Valves are new mainly original British or American brands. Terms CWO/ min order F010 for credit cards.

P&P 1-3 valves £2.00. 4 - 6 valves £3.00. Add 17.5% VAT to total including P&P. E-mail: langrex@aol.com

Unit 5, Huffwood Trading Estate, Brookers Road, Billingshurst, West Sussex RH14 9RZ

> Tel: 0 (44) 1 403 786 559 Fax: 0 (44) 1 403 786 560

> > £35.25

н	Set of RA17 valves	£29.50
ı	Set of RA17L valves	£31.80
ı	P&P (UK) on each set of valve	£4.55
ı	Large stock of valves available	2.
ı	Please ring for an instant quote	11
ı	19 SET	
ı	Meter 19 set	£11.75
H	Central Box	
l	No17	£17.65
ı	No16	£23.50
ı	No15	£41.50
ı	No2 Mk2	£23.50
	laads	
	Aerial lead	£5.90
ı	6 way two core power, ZA22009	
	6 way lead	
	12 way lead	
	12 way dog bone lead	
	R210 receiver for spares and repair	£29.50
	CRRC 26 A41/42 mangack radio test si	et No2
ı	with leads & tools	
ı	Antenna loading coil. A unit of model	
ı	radio type CML 47205 in metal box inc	
ı	high power ceramic 6 way switch 2%	
ı	diameter, 6° coil	
ı	BBC 221 frequency meter with charts	
۱	Power supply, rotary for C12, new	
ı	PSU for HRO, new.	£35.25
ш		

Set of AR88 valves.

	_
PSU for C11	£35.25
12V PSU for PCR receiver	£29.50
Army nickel plated brass morse key.	£14.10
Army bakelite 8 amp No2 Mk3 morse	
key	
Marconi TF 1152A/1RF absorption wa	tmeter.
50 ohms, 10 & 25W	
TFT Marconi microwave RF power m	
mW to 18GHz	£147.00
Set of leads for Clansman	£29.50
Remote ATU Clansman	£47.00
Varia nicad charger type CC306C, 14	
timer, 0-600 mA in two ranges	£47.00
Phillips oscilloscope, 3217, 50MHz du	al trace,
dual delay time base	£352.50
EF Johnson roller coaster, 37 turns, o	oil 2"
diameter, 3% long X' shaft, as new	£25.85
Turns counter for above roller coaste	er.
diecast, 36 turns W shaft	£17,65
Rexible coupling, ceramic insulated	K shaft.
£2.80	
New, mains isolation transformer, 25	OV 50Hz,
1kVA, 13 amp Skt & plug, class F	£112.00
240V transformer output 18.5V, 26V, 2	
26V, 5A	
4CX250B bases AE1 with PTFE	
chimney	£11.75
4CX250B EIMAC, ex new equipment.	
2C39BA	£29.50
JONES PAIGNTON PLESSEY PL	ugs R

SOCKETS AVAILABLE. ALL PRICES INCLUDE VAT. CARRIAGE EXTRA

Radio Astronomy **Supplies**

International supplier of quality radio astronomy products

RADIO TELESCOPES - LOW NOISE AMPLIFIERS - BOOKS - VIDEOS -SOFTWARE AND ALL ASSOCIATED ITEMS

UNITED STATES LOCATION:-

Jeffrey M Lichtman 190 Jade Cove Drive, Roswell, **GA 30075 USA**

(001) 770 992 - 4959

or E-mail jmlras@juno.com European representative:-J Peter Riese

E-mail:- 100331.1131@compuserve.com

http://www.nitehawk.com/rasmit/ras/html

Phil Cadman G4JCP is bathed in a gentle green glow this month as he looks after the 'wireless shop'. But don't worry, the page is not radioactive...Phil's only looking at 'magic eye' indicator valves!

> utumn greetings, fellow thermionic followers! Welcome to my final column of 1998, and as you might guess, I've long considered thermionic valves to be magical. This might seem rather fanciful but there really are such things as 'magic' valves....l know because it says so in the valve manuals and I'm making them the subject of this month's column!

Actually, the valves in question should be referred to as electron ray tubes but they're more commonly known as 'magic eyes'.

Electron ray 'tubes' first came into use in the mid-1930s as visual tuning indicators in receivers incorporating automatic volume control (a.v.c.) circuitry. Their a.v.c. action caused such receivers to exhibit an apparent broadening of tuning which made it difficult for unskilled users to correctly tune in a station.

Previously, inexpensive radios had used a specialised form of neon lamp as a cheap tuning indicator but something better was clearly needed. Not unexpectedly, manufacturers were rejuctant to use the obvious solution - a costly moving coil meter - in all but their most expensive sets.

In 1935, in answer to the problem, the Radio Corporation of America (RCA) introduced the 6E5. It

became known as a 'Magic Eye' tube, a description no doubt coined by some imaginative marketing person. (Can anyone out there in vacuumland confirm this?)

Basically, the 6E5 is a small cathode-

ray tube which has a tiny fluorescent

Fluorescent Screen



WT1002

Fig. 2: Diagrams

difference between

metallic targets of

the early tubes

(above) and the

target of the

linear, 'on-glass'

EM84/EM87 (below, see text and Fig. 6).

showing the

the circular.

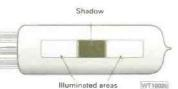


Fig. 1: The EM81 'Magic Eye' indicator valve. Note that this valve uses an internal metal fluorescent screen (see text).

screen or target. A control or deflection electrode is positioned between the cathode and the fluorescent target. By making this deflection electrode less positive than the target, so electrons moving between the cathode and the target are deflected, and a shadow appears on the fluorescent screen.

Realising that there was no suitable varying voltage in a superhet receiver able to drive the deflection electrode, RCA incorporated an amplifier triode in the same envelope as the indicator. This triode, plus a resistor or two, allowed the indicator to be driven directly from the receiver's a.v.c.

Unfortunately, the 6E5 could only cope with a small range of a.v.c. voltages and so a new version, the 6G5, was introduced. This tube incorporated a vari-mu (meaning literally 'variable gain') triode which allowed it to handle significantly greater a.v.c. voltages.

Later indicators introduced by RCA were the 6N5 (specifically for battery sets) and the 6U5. All these tubes had 6-pin bases and produced a fan-shaped shadow on a circular target positioned at the end of the tube

British Eue

The first British magic eye tube, the Y63, was introduced by the Marconi-Osram Valve Co. (M-OV.) in 1937. It was electrically equivalent to the American 6U5 but had an International Octal base

Later came the Y61, Y62, Y64 and Y65. I wonder why the '63 was the first in the series and not the '617 Strange that!

Also in 1937, Mullard introduced their TV4 and TV6. equivalents of Philips' side-contact AM1 and EM1. Mazda made the AC/ME and ME920, both of which had 7-pin bases, and the Mazda octal-based ME41 and ME91. At the

> end of 1949 Mullard introduced the EM34, a popular octal-based indicator which found its way into many radios of the 1950s

With the advent of miniaturisation allglass indicator tubes appeared. The first of these was the EM80. This too had a fanshaped shadow but the fluorescent screen was viewed from the side of the tube rather than from the end.

Similar examples were the later types EM81 and EM85 - the valve in Fig. 1 is an EM81. Interestingly, miniature indicator tubes were very much a European phenomena with the Americans copying us (for a change).

Final Development

In 1956 the final development in the successful saga of the magic eye tube took place with the introduction of the EM84 and EM87. These indicators were unique in that the fluorescent screen was deposited on the inside of the glass envelope rather than on part of the metallic structure within the tube.

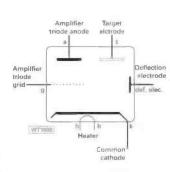
The diagram, Fig. 2, shows the difference between the circular, metallic targets of the early tubes and the linear, onglass target of the EM84/EM87. (An EM84 is illustrated in Fig. 6, which can be compared with the EM81 pictured in Fig. 1).

One last point; if you happen to have any magic eye tube which is not of all-glass (miniature) construction then please take care of it. These early indicator tubes really are irreplaceable.

Theory And Elements

Let's now look at the theory and main elements of an electron ray tube, Fig. 3. On circuit diagrams and in valve

Fig. 3: The main elements of a 'magic eye' valve, illustrating a basic indicator vales' internal connections (see text).



-250V

V1 EM87

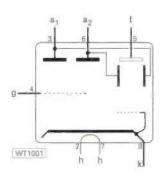


Fig. 4: Some magic eye tubes have two deflection electrodes, as in the example, the EM34, shown here.

data books the common cathode, triode grid and triode anode are usually denoted by the letters k, g and a respectively.

The target electrode will probably be marked with the letter t (don't confuse the 't' with triode, it means target) while the deflection electrode will be labelled in full or simply marked defl. or defl. elec.

Some magic eye tubes have two deflection electrodes, for example, the EM34 shown in Fig. 4. The EM34's amplifier triode has two electrically separate anodes - each anode being internally connected to one of the deflection electrodes.

In normal operation the

cathode is operated at or near ground potential while the target will be at 200 to 250V. The triode anode is fed from the same supply as the target but via a resistor - see Fig. 5.

The value of the resistor is critical to the correct operation of the tube and is always quoted by the manufacturer. (You should understand that if you change the value of this resistor then the tube will not operate as per its published specification).

If a large negative voltage is applied to the grid, such that no significant current flows in the triode, then no voltage will be developed across the anode load resistor (R3 in Fig. 4). The deflection electrode will, therefore, be at the same potential as the target and so have no effect on the electrons as they flow from the cathode to the target. Under these conditions the whole of the target will glow.

As the grid is made less negative, current through the triode will increase and thereby lower the voltage on the deflection electrode (due to the voltage dropped across R3). As the deflection electrode becomes increasingly negative with respect to the target, the electron stream will be deflected in proportion and less of the fluorescent target will glow

When the grid reaches the same potential as the cathode maximum voltage will be developed across the load resistor. (The triode grid is not meant to be run at a positive potential with respect to the cathode). By this time only a small portion of the target will be glowing.

The visible effect is a shadow which appears to fall across the target. The shadow's size will vary in sympathy with the voltage on the grid of the triode.

Significant Differences

Apart from the obvious physical differences between the various magic eye tubes there can be a significant electrical difference. (This was due to the characteristics of the amplifier triode).

The first magic eye tube had a reasonably linear characteristic. That is, the size of the shadow varied in direct (though inverse) proportion to the negative voltage on the grid.

Unfortunately, the a.v.c. voltage generated by even moderately strong signals could reduce the shadow to nothing, (Oh dearl),

The 6G5 addressed the problem by using a vari-mu triode. As the negative voltage on the grid increased, the gain of the triode decreased, thus slowing the rate at which the voltage on the deflection electrode changed.

Visually, the indicator appeared to become progressively less sensitive as the shadow got smaller. Now it took a much larger a.v.c. voltage to remove the shadow completely making it just as easy to tune in strong signals as weak ones.

Practical Applications

The most common use for magic eye tubes is their raison d'être - indicating signal strength in superhet receivers. Here, the triode grid is usually taken directly to the

receiver's a.v.c. line and the common cathode connected to h.t. negative. Alternatively, if the receiver uses what is known as delayed a.v.c., the grid might be fed from the audio detector diode.

Just to fool you, depending on how the set's

designer has arranged the detector and a.v.c. stages, the magic eye's cathode might be connected to the cathode of the first audio amplifier. It might even be tapped part way up the bias resistor of the output valve. You have been

C1 100p

C2

WS0999

Magic eve tubes became incredibly popular as audio level indicators in domestic tape recorders. They provided a fast and reliable means of indicating those last few decibels before over modulation occurred.

Mullard's EM87, Fig. 6, (incorporating an 'on glass' fluorescent screen) was specifically designed for use in tape recorders and the data sheet shows an almost linear though inverse - relationship between the length of the shadow and the negative voltage applied to the grid of the triode. An unusual feature of the EM87 is that at large negative grid voltages the shadow can go 'negative' itself!

Visually, the shadow gets shorter until it reduces to nothing. Further increasing the negative grid voltage makes the two columns of light (that were either side of the

shadow) actually overlap. The resulting marked increase in brightness at the centre of the target is used to indicate over modulation or a similar overload condition.

The circuit shown in Fig. 5 is typical of what can be found in valved tape recorders. It's easy to build if you want to experiment but note that the sensitivity is rather low by modern standards; it needs about 5V peak to reduce the shadow to zero

Those of you who want to try adding a magic eye to a radio can substitute an EM84 in Fig. 5; change R3 to 470k\(\) and feed the triode grid (pin 1) directly from the set's a.v.c. line. Components R1, R2, C1, C2 and D1 are not required. If you make the addition permanent, please ensure that the set's power supply can provide the additional heater current (0.21A) and h.t. current (3mA).

Radio Amateur Use

Radio Amateurs, amongst others involved in electrical engineering, found several uses for magic eye tubes. They were sometimes used as modulation indicators in amateur 'phone (a.m.) transmitters.

The indicators were also popular in test equipment; resistance and capacitance bridges frequently used them to indicate 'balance'. Their high input impedance, immunity to overload and sheer simplicity, made them particularly attractive in this type of application.

Finally, how's this for ingenuity? There's at least one design of grid dip oscillator that uses a magic eye tube. The triode is used in the oscillator circuit and the deflection electrode is wired so that the fluorescent screen displays the 'dip'. I bet the designer even used a second hand valve!

Talking of hands, my watch tells me it's time to vacate the premises. So, merry Christmas, happy New Year, and cheerio until it's my turn 'in the shop' again. Please send your comments and letters to me either via the PW offices. via E-mail to phil@oldpark.demon.co.uk or direct to: 21, Scotts Green Close, Scotts Green, Dudley, West Midlands DY1 2DX. See you all in 1999! PW

OV Fig. 5: In normal operation the cathode is operated at or near ground potential while the target will be at 200 to 250V. The triode anode is fed from the same







ICOMN

★ FINANCE AVAILABLE ★ LARGE SHOWROOM * BEST PRICES



AMERITRON 811CEX

600W linear, 1.8 - 30MHz. **OUR PRICE £659.00**

or 36 in the @ £21.52 AL-811HCEX £775.00



AMERITRON 1200CEX

1500W output. 3CX1200A7

OUR PRICE £1799.00

or 36 mths @ £58.77



AMERITRON 800CEX

OUR PRICE £1395.00

or 36 mths @ £45.56



AMERITRON 82CEX

1500W output. 2 x 3-500Z valves OUR PRICE £1699.00

or 36 mths @ £55.50

.00

.00

.00

.00

.00

B-5016 £299.00 A-0105 6mtr, 150W. £325.00 B-1016 2mtr. 160W. £349.00 B-1030 2mtr. 300W..... £715.00 2mtr. 80W. **B-108** £225.00 B-215 2mtr, 150W B-2516 2mtr, 160W



D-3010	70cms, 100W	£359
D-26n	70/60	£269
BD-35	2/70	£119
D-100ATVN	70/100	£405
B-34	2mtr, 35Wx.	£99
B-34	2mtr, 35W	
D 1000	Omes GOOM	



BENCHER IAMBIC KEYERS

BY-1 £69.00 BY-2 £78.00 BY-3 Gold£175.00 Original de-luxe£149.00 Vibro keyer de-luxe £139.00 lambic de-luxe £139.00





CUSHCRAFT RANGE OF ANTENNAS NOW IN STOCK R-7000 HF VERTICAL GRAT PERFORMANCE £329.00



KENWOOD **TS-570DG OUR PRICE** £889.00



PALSTAR 30 amp fan cooled PSU

PRICE £89.00

TIMEWAVE **DSP-599ZX**

OUR PRICE £299.00





VECTRONICS VC-300DLP 1.8 to 30MHz 300W ATU OUR PRICE £119.00



VECTRONICS HFT-1500 ATU OUR PRICE £295.00



VECTRONICS PM-30HF .8 to 60MHz, 300 to 3kW OUR PRICE £59.95


"LINEAR AMP UK" ... Linears are now available. Phone for best price.



SGC POWER CLEAR

DSP speaker. **OUR PRICE £269.00**

SGC-230 OUR PRICE £269.00



SGC-2020

HF QRP transceiver. Orders being, taken nov

> **OUR PRICE** £569.00





OTLINE 01480 406770

GUARANTEED TOP PRICES PAID ★ 12 MONTH GUARANTEE

IMPORTED DIRECT FROM THE USA















BEST UK

PRICES

MFI 259 MkII HF/VHF antenna analyser. £159.00

MFT 862 VHF/UHF SWR power meter £44.00

MFJ 941 E 300W HF ATU including 4:1 Bahm £85.00

MFJ 901 B Brilliant BUDGET HF ATU £52.00

Closed Sundays. WORLD-WIDE DELIVERY

Monday - Friday 9.30-5.00pm Saturday 9.30-2.00pm.

Our efficient couriers ensure a guaranteed next day delivery in the UK and a 48-hour worldwide service if required.



MFJ 934

MFJ 945 E

MFJ 264 dummy load £45.00

PART EXCHANGE

We urgently require your treasured set. We buy outright for cash. Alternatively, use your old equipment as a deposit on finance for a new or used set,





Antenna tuner & artificial ground £129.00



300W ATU £75.00



MFI 418

MFJ 784 B

Fully featured DSP filter £169.00

MFI 959 B Receiver antenna pre-amp £69.00



CW'tutor £55.00

FINANCE. We now can offer you a

competitive finance package with only 10% deposit. Multicomm 2000 is a licensed credit broker. Written quotations are available upon request.





MFJ 948 B





ACCESSORIES

Here at Multicomm 2000 we also have a large selection of books, antennas, linears, etc. If we don't have it in stock we can order it!





MFI 986

MFI 949 E 300₩ HF ATU + dummy load £105.00




MFJ 921/924 VHF or UHF ATU's £65.00





MFI 817 Dual band SWR watt meter £59.00







MFJ 812B

field strength £29.00

VHF/SWR watt meter

MFJ 906 6 mtr ATU SWR/ PWR 200W £68.00

MFJ 914 Auto tune

warranty and can be purchased on finance (if required). LARGE SHOWROOM We have a large, modern,

extender £52.00



memory keyer £119.95



MFI 9420X

20 mtr SSE

transceiver £189.00

PRICING POLICY

showroom crammed full of

new and used couloment.

All are available for demonstration. Callers are welcome anytime!

We source many products direct and usually offer an unmatchable price on all of our products.



Multi mode data controller £299.00

MFJ 462B Data recorder £139.00

MFJ 564 lambic key £52.00

DSP data filter £125.00

UNIT 3, 86 CAMBRIDGE STREET, ST. NEOTS, CAMBS PE19 1PJ

FAX: 01480 356192 **SALES HOTLINE 01480 406770**

EMAIL: Sales@multicomm2000.com WEBSITE: www.multicomm2000.com

The First Practical Detector of Radio Waves

The Coherer

Charles Miller, one of our resident Valve & Vintage' authors, takes a look at the story behind the Coherer with some interesting historical facts.

he coherer was the first really effective practical detector of radio waves. When Heinrich Hertz began to investigate the latter, his transmitter consisted of no more than a glorified induction coil capable of producing electrical sparks and the receiver was even simpler, being merely a miniature spark gap across which tiny sparks occurred in unison with those at the transmitter.

The range of the transmitter was minimal and the receiver inefficient but this did not matter, because Hertz's aim was not to develop a new means of communication but to win a prize offered by his university professor for a successful investigation into James Clerk Maxwell's theories concerning radio waves.


For a number of years, scientists appeared to treat radio as a subject of pure research

and didn't grasp the commercial possibilities of being able to send messages without the need for wires. When they did get

around to considering this aspect they thought in terms of sending Morse code signals, the dots and dashes easily being obtained by simply interrupting the operation of the induction coil.

Increasing the range was just a matter of building bigger and better spark generators and the Victorians were good at electrical machines. What was lacking was a sensitive detector that would be able to reproduce





Morse code signals either audibly or visibly. Necessity being the mother of invention, along came the coherer. (See Fig. 1).

As is often the case with new developments no one person can claim all the credit but the man


who perfected the Coherer was the British scientist Sir Oliver Lodge. I think it's he who truly deserves to be called the "father of radio" rather than

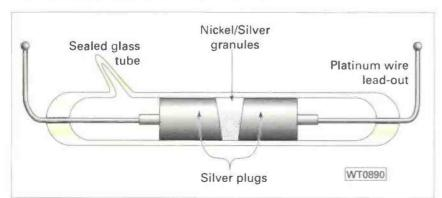
Marconi, who was more the adoptive father. (Much more deserves to be said on this subject!).

During the course of experiments with various kinds of detector, Sir Oliver had noticed that two metal surfaces separated from each other by a very small air gap tended to stick together or 'cohere' when affected by wireless waves from a spark transmitter. This led to 'coherer' being adopted as the generic term for all sorts of detectors working on this basic principle.

Following on from Sir Oliver, a Frenchman called Branly made a coherer consisting of a glass tube containing granules of an alloy of 95% nickel and 5% silver, held between two silver plugs. At rest, the device had a high resistance between the plugs but when a signal from a spark transmitter arrived the resistance fell sharply. If, for instance, you connected an electric bell and a battery in series with the thing, the lowered resistance (when a wireless signal arrived) would cause the bell to ring.

Unfortunately, there was a snag. Once the Ni/Ag granules in the Branly coherer had stuck together they stayed that way, so the





electric bell would have continued ringing indefinitely. The only way to stop it was to administer a light tap on the coherer with a handy implement, such as a cricket bat or housebrick, which made it 'de-cohere'. This process being a little too tedious if long messages were to be received, the 'self-clouting coherer' was developed.

Old For New?

A good example of old technology being adapted for a new purpose, the 'self-clouting coherer' employed the works of an ordinary electric bell less the contact breaker and gong, the little hammer that usually hits the latter being aligned to 'thwack' the glass tube whenever the operating coils were energised.

The coherer was wired between the antenna and earth terminals (with the necessary tuning coil) and in addition was connected in series with a battery and a relay. The relay contacts in turn were in series with a larger battery and a telegraphic sounder, as used for ordinary wired telegraphy. (As shown in Fig. 2).

In the absence of a radio signal, with the resistance between the plugs in the coherer high, the relay and sounder remained at rest. On the arrival of a signal the coherer resistance dropped, the relay operated and the sounder sounded as good sounders should sound. The coils of the modified bell were wired in parallel with those of the sounder so that as soon as it had registered a dot or dash the little hammer struck the glass tube and 'de-cohered' the Ni/Ag granules.

It's said that the the response of this set-up was good enough for reasonably fast Morse signals to be received but there were drawbacks, the most obvious of which was the necessity for an exact balance to be obtained between getting the little hammer to do its work effectively without being overenthusiastic and shattering the glass tube. In addition the coherer was prone to spurious responses caused by unwanted nearby

Fig. 2: Circuit arrangement of a coherer.

transmissions and 'atmospherics'.

In the search to obviate the problems, alternative types of coherer were developed. Sir Oliver Lodge found that he could use ordinary iron filings between steel plugs at a considerable saving in cost over the Branly silver and nickel-silver combination. The sensitivity was excellent and the resistance range was impressive - from several thousands of ohms at rest down to a few hundred when a signal was received.

Incidentally, one of the coherers found its way into the South Kensington Science Museum and more than 60 years after it was made, still worked as well as ever when demonstrated in a television programme. Unfortunately, it still had physically to be decohered.

Other Inventors

Other inventors took up the challenge of making a fully automatic self-decohering detector. In America an experimenter called **Stone** made one which was employed for a while by the US Army Signal Corps. Using carbon granules sandwiched between steel plugs, it duly self-decohered and was robust, but it suffered from poor sensitivity.

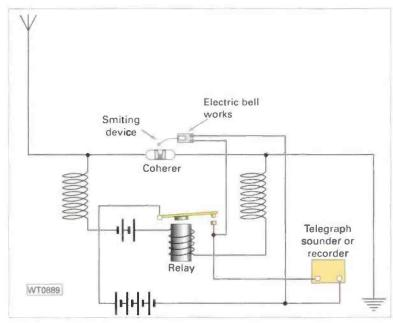
In Italy a certain Naval Officer Lt. Salari pointed the way to future developments by replacing granules, either metal or carbon, with a single drop of mercury between steel plugs. The Italian Navy coherer, as it became known, was fully self-decohering but failed to become popular.

It was left to Sir Oliver Lodge to produce the definitive automatic coherer, which featured a small clock-work driven, edge-sharpened disc mounted above a little bath containing mercury, on the surface of which floated a thin film of oil. The disc formed one terminal of the coherer and the mercury bath the other, and in the absence of a wireless signal the resistance between them was high, due to the intervening oil film. On the arrival of a signal the oil film broke down and the resistance fell sharply, only to rise again as the disc rotated and the oil film was restored.


The automatic device was built for Sir Oliver

by Alexander Muirhead, a master mechanic long established in making telegraphic equipment and was made to exceptionally high standards. It was sold commercially and, abandoning Stone, the US Army Signal Corps became an early and satisfied user of what it described as equipment "having beautiful workmanship and extreme reliability".

The Lodge coherer was never bettered and was superseded only when the thermionic valve was perfected. As to what Marconi thought about it - well, that's another story!



Poldhy, Cornwall Cradle Of DX



To round off
PW's year
celebrating 100
years of Amateur
Radio - 'Davey'
L. D. DaveyThomas G3AGA
looks back at the
history of the
pioneering
Marconi station
at Poldhu on
Cornwall's Lizard
peninsula.

Fig. 1: The Poldhu antenna system as planned and originally erected for the Atlantic tests in 1901 - wrecked by a storm in September of that year.



here can be few radio enthusiasts who, at some time or other, have not read the story of Guglielmo Marconi and the early days of 'wireless'.
How, at only 20 years of age, he began his experiments in Italy and developed a system of 'wireless telegraphy' with a range of a few kilometres, a system which he offered to the Italian government only to have it rejected. How, in 1896, he came to Britain where he was well received, prospered and soon set up the Marconi Wireless Telegraph Company.

Towards the end of the 1890s 'wireless' was under development in several countries. There was intense commercial rivalry to build systems which could supplant the wire and cable telegraph circuits then in use.

Most scientists and engineers of that era, knowing that 'wireless waves' were akin to light waves, believed that these waves always travelled in straight lines and would not follow the curvature of the earth.

Communication beyond the horizon would therefore be impossible.

However, Marconi had never subscribed to the 'straight lines' theory and the range of his equipment had been increased from a few kilometres in 1896 to well over 100 by 1899.

".... the transmitter was at least 100 times more powerful than any spark transmitter which had ever been built"

Across The Atlantic

In 1900 Marconi persuaded the board of

the Marconi Co. that it should be possible to send signals across the Atlantic - a bold gamble which, if it succeeded, would confirm the Marconi Co. as the world leader in this new technology.

Marconi decided that he needed an unobstructed path to launch his signals across the Atlantic and in July

1900, together with R. N. Vyvyan and the Secretary of the Marconi Co. he came to Cornwall and selected two sites to be used for the "great experiment" which, by the way, was carried out in some secrecy.

The sites selected were both on the Lizard Peninsula, one at Poldhu for the high power transmitter site and the other at Bass Point for a low power monitoring station to be used during the development of the former. (Both these sites are now the property of the National Trust). Incidentally, Poldhu is situated some 10km north of the Lizard Point, near the village of Mullion while Bass Point is at The Lizard itself.

Work began on both sites in the autumn of 1900 and the first tests were carried out at Poldhu

In January, 1901 - no mean feat when you consider that the transmitter, designed by **Sir Ambrose Fleming**, was at least 100 times more powerful than any spark transmitter which had ever been built. This transmitter consisted of two Poulson arcs in series running at 20kV and it has been estimated that the output was some 10kW. Marconi stated that the wavelength as 366 metres, although there were no accurate means of checking wavelength at that time.

The first long distance test took place in February 1901 between Poldhu and Crookhaven in south west Ireland, a distance of some 360km, using a temporary antenna at Poldhu, because the main system had not yet been built. (This planned main system consisted of 20 masts, each 65m high, in a circle 65m in diameter).

In his book R. N. Vyvyan* (chief site engineer) recalls how he warned that the design of the planned antenna

system was mechanically unsafe due to the planned guying arrangement but he was overruled. Once the buildings at Poldhu had been completed Vyvyan was dispatched to Cape Cod, Massachusetts in the USA, to

Hotel and the

contemporary

postcard in 1930.

shown in a

Marconi station as

supervise the construction of a similar station, to be used in the "great experiment".

* Wireless Over Thirty Years by R. N. Vyvyan.

Almost as soon as the same main antenna system had been set up at Cape Cod it could be seen that the structure was unstable. Vyvyan informed the Company of the danger, but before anything was done a violent storm on the 27th September, 1901, brought down the newly erected masts at Poldhu. Fortunately there were no injuries or damage to equipment but a few weeks later the masts at Cape Cod also came crashing down, wrecking the station building and narrowly missing Vyvyan himself!

Temporaru Antenna

Marconi decided to press ahead with a modified experiment using a temporary antenna system at Poldhu. This consisted of two 50m masts (salvaged from the original wrecked antenna system) with a rope slung between them. To the rope was attached a 'fan' of 54 wires.

Since it was impossible to repair the damage at Cape Cod quickly Marconi decided to take receiving equipment to St. Johns, Newfoundland, where he and his party arrived on 5th December 1901

The story of the success of the experiment, the famous 'three dots' transmitted from Poldhu which were first received at 1230pm local time on 12th December, 1901, is well documented. Less well known is the fact that the experiment had to be cut short when the rival Anglo-American Telegraph Co., which held the monopoly of telegraph communications in Newfoundland, forced Marconi to close down.

The Canadian government (Newfoundland was not part of Canada at that time) immediately invited Marconi to construct a station on the east coast of Canada and even offered financial assistance. This led to the building of a station at Tablehead near Glace Bay.

In February 1902, Marconi carried out range tests using receiving equipment on board the SS Philadelphia in the Atlantic. Signals from Poldhu were received at 1100km by day and 3100km at night - an effect not previously noted.

In the summer of that year the Italian government loaned Marconi a fine naval vessel, the Carlo Alberto, for further tests in the Baltic and the Mediterranean, Poldhu could always be received at night but day ranges seldom exceeded 800km. The station continued to be used for tests and in 1902 the old 50m masts were replaced by four wooden towers each 70m high.

Teething Troubles

The Glace Bay station was completed in October 1902 but there were teething troubles and the first official message



Fig. 3: Marconi's yacht Elettra shown on the GB2GM QSL card. The Elettra took part in many of the short wave tests and was obviously a stylish vessel- with a fascinating history of its own.

was not received at Poldhu until 20th December 1902, although contact had been estblished several days earlier. Experimental work continued at the station until 1905.

In 1905 Poldhu took its place as a commercial station (MPD) communicating with other Marconi Co. stations and with ships at sea, transmitting news and weather information for mariners. This role was maintained until the outbreak of the First World War in August 1914

During the First World War, Poldhu continued to provide a reliable service for shipping, especially for trans-Atlantic convoys. By night it transmitted war bulletins and other official notices.

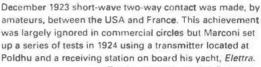
After 1918 the station continued as a Marconi commercial station until June 1922 when, due to the obsolescence of the equipment, commercial operation ceased. The site then became the Marconi Company's research and development centre.

Short Waves

Although the part played by Poldhu in the 1901 tests is well known, few people appreciate its importance in the development of short wave communication, Prior to 1920 little interest had been shown by professional radio engineers in wavelengths of less than 200m. because it was believed that only long wavelengths and high power could deliver reliable communications over great distances.

Marconi appears to have been interested in the short waves as early as 1916 and experiments were conducted by C. S. Franklin and Captain Round for the Marconi Co. in 1920. Additionally, in 1921/1922 a group of amateurs organised tests between the USA and Britain to see if they could of 200m.

The tests (which were 'oneway') proved successful. In



The wavelength used at first was 97 and later reduced to 32m. Results were impressive, especially when, in September 1924, signals were received: at great strength on board the Elettra off the coast of Syria, a distance of some 3800km

As part of the short-wave tests work was in progress to develop 'beam' antenna systems as a means of improving signal strengths and reliability. Early efforts to concentrate radio signals in one direction had used the Beverage, rhombic or 'V' antennas. all of which needed to be many wavelengths long in order to achieve useful gain and directivity. (For example, the antenna at the long wave station at Caernavon in North Wales during the 1920s was 1.5km long!).

Poldhu, under C. S. Franklin's direction, was used to evaluate various beam systems energised by a 20kW transmitter, designed by Franklin. It was used to communicate with the Elettra at sea and with other Marconi Company stations world wide.




Imperial Nebwork

In the early 1920s, the British Government decided to implement the Imperial Network (originally proposed by Vyvvan in 1908). This was a network of radio stations to link the parts of the (then) far-flung British Empire. The contract was awarded to the Marconi Co., which proposed to use the short wave beam system developed at Poldhu.

The Imperial Network proved a great success, meeting and exceeding its targets for transmission speed and reliability. Much of the success of the network stemmed from the research and development work carried out at Poldhu.

Pioneer work carried out under Franklin's direction included a parabolic reflector system, in-line arrays on a

Continued on Page 61...



postcard showing a close up view of Poldhu in its later days (see text).


Essex Amateur Radio Services

"The smallest" brings you the largest stock of secondhand checked equipment in the UK. 3 months warranty, PLUS 101 bargains that "knocks spots" off our competitors. Handhelds, dualbanders etc.

4 NORTHERN AVENUE BENFLEET, ESSEX SS7 5SI

Call Alan on 01268 752522





VΔ	CC	U
IA	EO	u

FT80C

FL7000

FP757HD NEW!

FC1000+NEW!

FT7200H NEW!

FT 690MkII

FT290i

FT290ii

FT50R

FT10R

VX1R NEW!

KENWOOD TS940S

TS570D TS50+ATU

TS790E

TM732E

TM 701E

TS440SAT

TS140S

TR9130

TR9000+

FL6020 NEW! FT 7025 NEW!

FC700 ATU NEW! £100

FT736R+6+23 £1499 NEW

FP700 NEW

FC 10 ATU

		ICOM	
FT1000D	£1395	IC735MKII	£450
FT1000MPAC	£1495	IC725+FM	£395
FT1000DC	£1295	IC726+6	£495
FT920	£995	IC781	£2250
FT900AT	£69 9	IC756 NEW!	£1495
FT847 FT840	£1195 £499	IC746 NEW!	£1495
Ft890	£699	IOT TO METT:	21430
FT747	£399		

£399

£1095

£165

£125

£150

£350

£265

£295 £100

£125

£150

£265

£195

£125

£199

£795 £750

£650

£895

£395

£250

£495

£495

£300 £295

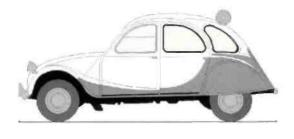


NEW FT-847 £1295

IC706	£595
IC575H	£795
IC505+FM	£350
IC275E	£595
IC490E	€275
IC290D	£275
ICT8E	£265
IC207H	£299
ICT7E	£199
IC21E	£225
ALINCO	
Dx70	£495
DJG5EY NEW	£220

DJ580E	£150
DR610E	£400
DR605E	£300
DJ190E	£100
DJ180E	£90
DJC4	290
AKD 4001	£125
AKD 6001	£125
AKD HF3	£125
30AMP PSU	£79.95
TOKO HL2K	£12.95
Ft707 + Accessories	£495
Ft707 + Accessories	€445
FT902DM Accessor	ies £500
AT250	£150
SP930	£65
SP230	£100
KW109ATU	£65
SP21 NEW	083
SP20	083
SM8 NEW	£100
MD10.8 MIC	£50
ADONIS 708	£100
ADONIS 608	£65

PLUS HUNDREDS OF OTHER ACCESSORIES TOO NUMEROUS TO MENTION HERE



STOCK CHANGES DAILY - PHONE FOR LATEST INFORMATION

SECONDHAND NEARLY NEW EQUIPMENT. PHONE TODAY FOR BEST PRICES Cash or cheque. Same day. 01268 752522. We have people waiting

Continued from Page 59

wavelength of four metres and arrays of multiple dipoles fed in-phase, the basis of the Franklin array. A 'revolving' antenna system was also developed in 1924.

It's also interesting to note that experiments were also carried out on a wavelength of eight metres in the late 1920s. The records show that its signals were received clearly in New York for five hours in each twenty four.

In May 1924 good quality radiotelephony was received in Sydney, Australia, from an improved transmitter at Poldhu. In the same year a commercial service was opened with Cape Tpwn, South Africa on a wavelength of 92 metres. Needless to say, beam antennas were used on both occasions.

Franklin was also the first to advocate the use of a coaxial feeder to drive antenna arrays as an alternative to the commonly used open wire feeders. Much of the success of the Imperial Network stemmed from the research work carried out at Poldhu. Incidentally...Franklin also developed the oscillator which bears his name and remains one of the most stable variable frequency oscillator (v.f.o.) known to radio engineering.

During the recession in the 1930s the Marconi Co. decided to dispense with Poldhu because its continuation solely as a Research and Design centre could no longer be justified, partly on account of its remoteness and somewhat inhospitable location. The station finally closed down in 1933.

Commemorative Pillar

The site remained derelict for several years but in 1937 the station buildings were completely demolished and a commemorative pillar was erected on the site. The four plaques at the base of the pillar record the highlights of the station's history.

The inscriptions on the pillar read: "One hundred yards northeast of this column stood, from 1900 to 1933, the famous Poldhu wireless station designed by John Ambrose Fleming and erected by the Marconi Company of London, from which were transmitted the first signals ever conveyed across the Atlantic by wireless telegraphy.


The signals consisted of a repetition of the Morse letter

'S' and were received at St. John's, Newfoundland, by Guglielmo Marconi and his British associates on 12th December 1901. The Poldhu wireless station was used by the Marconi Company for the first transoceanic service of wireless telegraphy, which was opened with a second Marconi station at Glace Bay in Canada in 1902.

When the Poldhu station was erected in 1900, wireless was in its infancy; when it was demolished in 1933, wireless was yet established for communications on land, at sea and in

the air, for direction finding, broadcasting and television. From the Marconi Company's Poldhu station, In 1923 and 1924, Charles Samuel Franklin, inventor of the Franklin beam aerial, directed his short wave wireless beam transmissions to Guglielmo Marconi on his yacht "Elettra" cruising in the South Atlantic.

The epoch making results of these experiments laid the foundation of modern high speed radiotelegraphic communications to and from all quarters of the globe. To commemorate the pioneer work done by Guglielmo Marconi and his research experts and radio engineers at the Poldhu Wireless Station between 1900 and 1933 the Marconi Company presented this historic land to the National Trust. Some six acres of cliff land were given in 1937 and forty acres behind the cliffs, on which stood the station and masts, were given in 1960".



The original Poldhu antenna system.

Apparatus In Museum

Some of the apparatus used in the early days at Poldhu is now in the museum of the Institute of Electrical and Electronic Engineers in London. Today, the famous site has been returned to grazing land.

Nowadays, the only visible signs of radio are the antennas of the adjoining Poldhu Amateur Radio Club, where visiting amateurs are always welcome on club nights - Tuesdays and Fridays. Licensed amateurs may enjoy operating the Club rigs with the callsign GB2GM or G3MPD.

You'd be more than welcome to join us at Poldhu - the 'cradle of DX'.

Radio Basics November - Errors & Up-Dates

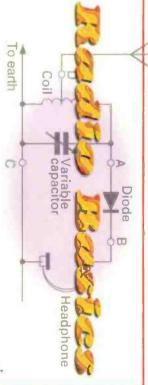
Up-date & Corrections: Annotated photograph - p.c.b. design for the 'Radio Basics' 3.5MHz to medium wave converter, page 15 November issue of *PW*.

Antenna CT.

nfortunately, the annotated photograph in the November issue shows the connections for L2A wrongly. The correct connections are as shown in the reproduced illustration. However, most readers who contacted me

on this error (fortunately) were able to complete the project by referring to the circuit diagram. I've also heard from readers who were confused regarding the winding of L3 and L4 and I apologise for not making it clear to readers (bearing in mind the series is aimed at less experienced constructors) that they have to be multilayer (wound in layers) to achieve the required number of turns. Sorry for the confusion caused.

Rob Mannion G3XFD.



Great Value ATUs! - improve your reception!

If you want to get the best results from your antenna, it needs to be impedance matched to the receiver. If there is a mismatch, then not all of the signal energy will be transferred to the receiver, and signals will be weaker than they could be. An ATU (antenna tuning unit) should be used to correct the antenna mismatch and so improve reception. A well designed receiving ATU will also reduce signal levels away from the desired frequency, and so help reduce noise and interference too. Both these benefits are proved by the Howes CTU9 tuners. Fully guaranteed and backed by our expert technical advice service, these ATUs are an excellent way to improve your reception.

HOWES CTU8

- · Receiving ATU
- . 500kHz to 30MHz
- · "T" Match
- · SO239 sockets
- . 12 month warranty

£49.90



HOWES CTU9

- · Receining ATU
- 500kHz to 30MHz
- · "T" Match
- 4:1 Balun
- · Bypass switch
- SO239 sockets
- Terminal Posts
- · 12 month warranty

£69.90



HOWES ASU8

- · Antenna Selector / Attenuator
- · DC to 30MHz
- · Three SO239 inputs
- · SO239 output
- · 0/5/10/15/20/25dB Attenuator
- · 12 month warranty

£49.50



Please add 14.00 PGP to your order. Delivery normally within 7 days. These are factors built items, please see separate advert for the Houses Kits range.

Mail Order to: Eydon, Daventry,

VISA Modernia 5


Northants. NN11 3PT \$\overline{\Omega}\$ 01327 260178

www.howes-comms.demon.co.uk

C.M.HOWES COMMUNICATIONS

FERRELL'S CONFIDENTIAL FREQUENCY LIST

11th Edition 1999



Your essential h.f. utility frequency guide.

Contents include: World time chart, abbreviation list, NAVAREA frequency lists, reverse listing, NAVTEX, maritime services, and much, much more!

only £19.95 from:

PW Publishing Ltd, Arrowsmith Court
Station Approach, Broadstone, Dorset BH18 8PW

Tel: (01202) 695530

Long Johns in Beijing!

Amateur Radio in China

e must have been mad to have booked a holiday in Beijing in December 1996, but we did! After we investigated the charts of temperatures and found them to be typically between 10°C and freezing, my wife Jan bought long thermal underwear for us both. Very fetching I can tell you!

Once the novelty of the underwear had worn off, I started to think about the possibility of meeting up with some of the Beijing amateur population and (maybe) operating one of their stations during our visit. With a busy sightseeing schedule and even with an XYL as understanding as Jan, I didn't believe that I would be able to operate for more than a few hours, although the prospect of meeting some 'real' Chinese people appealed to us both.



Those thermals look as though they must have come in very handy!

Chinese Contacts

I contacted Roger G3LQP who had attended the Beijing DX Convention in October 1995 and he gave me a FAX number for the Chinese Radio Sports Association (CRSA). I duly sent a FAX to their Secretary General, Mr Chen Ping BA1HAM and received a reply after some time requesting that I send them a copy of my passport and UK licence together with US\$5, upon receipt of which they would Issue an Operator's Certificate for Visitors. They also gave me an E-mail address for Mr Yao Shun BZ1LUV, President of the Tsing Hua University Amateur Radio Club station BY1QH. They also kindly sent an E-mail to Shun to introduce me.

I sent the documents by return and arranged to contact the CRSA when in Beijing to pay the fee. I also sent an E-mail to Shun, which was very promptly acknowledged giving a telephone number to contact him when we arrived. As I wasn't sure which (if any) day I would be active, advance publicity was difficult, but I did try to pass the word round the UK DX community beforehand.

We arrived in Beijing at about 0600 local time on 17th December after a nine hour direct flight from Heathrow. It was dark and bitterly cold, but we were soon whisked off to the Shangri-La Hotel and settled in. The hotel really is five star and probably the best I've ever stayed in anywhere in the world.

I'd read some horrendous stories about the Beijing telephone system and after some sleep prepared to do battle. I got through to Shun surprisingly easily and we arranged to meet after lunch on Saturday 21st December,

Fig. 1: The BY1BJ/BY1PK Shack



when he would come to the Hotel to collect me and take me to the University campus which is quite close to the hotel. I also telephoned the CRSA and arranged to meet Chen during the morning of Friday 20th.

Travel around the city is very easy by

taxi which is very cheap, costing as little as one or two Yuan (one Yuan is about eight pence) per kilometre, depending upon the quality of the car. Most taxi drivers' speak little, or no, English and it is vital to have your destination written down in Chinese characters before boarding the taxi. The Hotel thoughtfully provides cards in both English and Chinese, which makes it easy to get back, but getting to anywhere but the main tourist sites was fraught with problems - and great fun!

Chen also spoke by telephone to the hotel concierge, who wrote down in Chinese the directions to the CRSA offices. He also gave them to me in English. They were extremely complex, because only the main streets in Beijing have names. The five storey building is shared with the administrations of the Sports of Aeronautics and Models under the State Sports Commission of China and is down a back lane or hutong near the junction of Yongdingmendong Road and Tiantandong Road, opposite the International Tennis Centre.

However, I was sure the taxi driver had taken us to the right place when I spotted the large array of h.f. antennas of BY1PK on top of the building. Jan and I were greeted by Mr Wang Xinmin BA10K, Deputy Secretary General of CRSA, who introduced us to Chen and his delightful assistant Miss Cao Huicong.

My Operator's Certificate was already made out, I paid my \$5 and was then invited to operate. I declined this kind offer as I had planned only to talk to Chen and Wang about the current state of Amateur Radio in China during this visit and we were planning to visit the nearby Temple of Heaven afterwards.

Membership Increase

The CRSA now have a membership of over 6000, an increase of some 3000 since 1994. Apart from about 110 club stations, there are now about 500 home stations, 26 of which are in Beijing. But only about 50 or 60 of these hold licences with h.f. privileges, the remainder being v.h.f. only. Prior to 1992, only club stations were permitted, but it is now official policy to encourage the setting up of home stations. However, many operators do not speak English well and prefer to talk to each other on 144MHz.

Equipment is a major difficulty as individual wages are

Continued on Page 65...

Phil Whitchurch G3SWH takes you through a tour of China from the point of view of the Radio Amateur abroad. From thermal underwear to Chinese food, there's nothing left out about his adventures with radio and Radio Amateurs in China!

CHRISTMAS SUBSCRIPTION OFFER

Does someone else read your copy of Practical Wireless every month?

Then why not surprise them and buy them a PW CHT SUBSCRIPTION? In addition to this you can select them a Christmas gift in the form of 2 extra issues of PW (14 issues for the price of 12)!



To: PW Publishing Ltd., Subscription Offer, Arrows<u>mi</u>th Court, Station Approach, Broadstone, Dorset BH18 BPN

Credit Card Orders taken on (01202) 659930.

PRACTICAL WIRELESS 1 YEAR SUBSCRIPTION RATES

- □ £25 (UK)
- ☐ £30 (Europe 1st class)
- ☐ £32 (Rest of World Airsaver)
- ☐ £37 (Rest of World Airmail)

☐ Please send a one year subscription to Practical Wireless starting with the January 1999 issue.

2 Extra issues of PW (14 for the price of 12)

to:

Recipient's Name & Address

Address:

So, why not give your loved-one, your best friend or a fellow radio enthusiast (or why not treat yourself!) a subscription to their favourite magazine this Christmas.

Order a subscription to Practical Mireless now and we'll send a card telling them that their gift from you will be their own personal copy of Practical Wireless delivered by the postman every more next year.

To qualify for this offer please fill in the form on this page and send it back to us by December 20 (UK orders only) and the order will be despatched in time for Christmas. But, remember, overseas orders take longer to reach their destination.

Name, Address And Payment Details Of Person

Name:

Address:

Postcode:

I enclose cheque/PO (payable to PW Publishing Ltd.) £

Card No:

Valid from to

If you do not want to cut your copy of PW, a photocopy of this form is acceptable.

Continued from Page 63

unbelievably low by Western standards and the cost of imported, Japanese transceivers consequently is prohibitively high. There is some surplus military equipment of 1960s vintage which can be modified and some home brew kits available. All must then be submitted to the Radio Regulatory Commission for checking prior to use.

The club station of the CRSA, BY1PK, is housed in the same room as BY1BJ, the club station of the Beijing RSA (see Fig. 1). The equipment was mainly donated by Japanese, Canadian and US people and consisted of a Trio R-1000, an Icom IC-781, Kenwood TS-711A, TS-811B, TS-670 and TS-940S with HL-200A and Drake L4B amplifiers along with many peripheral items such as power meters, TNCs and rotators. There are a variety of antennas on the roof, including several yagis and caged dipoles, but I understand that they suffer badly from TVI problems.

OSLino China

Unfortunately, Chinese club stations suffer from the same problems as do many club stations worldwide: many enthusiastic operators and no-one responsible for, or prepared to deal with, the incoming OSL cards. Chen explained that when there were only a few club stations OSLs were not a major problem. There is no OSL bureau as such and with the sharp increase in the number of active stations, a huge backlog has accumulated at the CRSA. A bureau is being organised, but it is a low priority.

Outgoing airmail postage is relatively expensive at about five Yuan - equivalent to a five kilometre taxi ridel Chen recommends DXers to QSL the individual station's home address direct with IRCs or US Dollars. Incoming mail is claimed to be fairly secure from theft, but mail to BY1QH is opened by the University authorities and any currency removed. However, IRCs are safely delivered with the cards.

Chen announced that the next expedition to Scarborough Reef BS0H, was being planned for April/May 1997. The CRSA have formed a liaison with a Chinese oceanographic institute who regularly visit the area and who can provide transport at sensible cost.

As arranged, Shun BZ1LUV collected me from the hotel the following day. Jan decided not to come to the University, but we invited Shun and his girlfriend to come out to dinner later and show us some 'real' Chinese cuisine.

Shun is fluent in English, including slang! He is an engineering student specialising in fibre optics and just about to start on his thesis. Looking for sponsorship to attend a University in England or the USA, he is in touch with 29 colleges. He was born in Guangzhou (Canton) in the south, where his father is a nuclear physicist. He also told me his name was pronounced Sean (as in Connery).

Second Largest University

Tsing Hua University is the second largest of 15 Universities in Beijing, having about 20 000 students. The Chinese name is Qing Hua, hence the BY1QH callsign. The station is located on the fourth floor of a dormitory building on the campus, with yagi, cubical-quad and wire antennas mounted on the roof (see Fig. 2). Shun occupies the room next door. Although there are 11 members of the club, only four of whom are active, I didn't meet any of the others.

Since it is the University club station, the operators change but the equipment, antennas and location stay the same. Unfortunately, much of it is suffering from lack of maintenance: the cubical-quad for 14, 21, 28MHz had been damaged in a gale and never repaired and all of the several amplifiers were faulty for lack of spares.

Shun explained that the club only gets 1000 Yuan (about £70) per year towards its upkeep, so I was pleased to make a donation to their funds. Since returning, I've learned that the yagi has been damaged in another storm. Shun has promised to repair it, but they are now only active on 1.8, 3.5, 7 and 144MHz.

The h.f. rig is an Icom IC-750A, running 100W of c.w. and which has a built in electronic keyer. There was an interface problem with my trusty and well travelled Vibroplex mechanical bug. I've never learned to use an electronic keyer and a quick look at the manual failed to tell me how to switch the keyer off, so I wound the speed down and set the gaps wide on the Bencher paddle.

A 486 computer in the shack runs Windows and LOG-EQF as a logging program, which is the same as I use at home, although a much older version without keyboard generated c.w. I thus brought the log away with me on disk rather than paper. The Operator's Certificate ruled that the callsign to be used should be "the home call of the holder followed by '/' and the callsign of the operating station (e.g. WA1AA/BY1PK)". I bent this rule slightly

and used BY1QH/G3SWH.

A few minutes practice with Bencher 'off the air' gave me enough confidence to turn the four element monoband yagi towards Europe and put out a CQ on 14025kHz at 0640UTC (1440 local). I was immediately answered by OH2BLV, followed by SP3NA. I must confess that I was looking forward to being on the end of a big pile-up, but conditions were poor, the noise level high and demand surprisingly low. I only worked 56 stations in the first hour, with just less than half being Japanese.

The first G was Fred G4BWP at 0832UTC, following up an earlier Packet Cluster spot by ON5UK. A few more Gs followed before the band began to die at local sunset, being completely dead by 0930UTC. I then wanted to try 10MHz, but Shun has no antenna, so we moved on to 7002kHz with a sloping dipole facing north. The first CO produced a pile-up of Japanese and I worked 67 stations in a matter of about 40 minutes. Unfortunately, time was running out as I'd promised Jan that we would be back between 1800 and 1900 local time, Shun's Finnish girlfriend Marike arrived promptly at 1830 and I had to close down with 182 QSOs in the log after a total of three and three quarter hours operating.

Marike also speaks excellent English and is studying anthropology and learning Mandarin, the main Chinese dialect. The three of us went back to the Shangri-La to collect Jan and go for a drink whilst I got changed.



Fig. 2: Yag1, cubical-quad and wire antennas mounted on the roof of Tsing Hua University BY1QH.



Fig. 3: Eating Out! Phil G3SWH and his wife Jan visit a Cantonese Restaurant with Shun BZ1LUV and his Finnish qirlfriend, Marike.



Fig. 4: Phil G3SWH's QSL card.

Authentic Cantonese?

Shun took us to an authentic Cantonese restaurant where Jan and I caused great consternation by asking for forks (see Fig. 3). We had a wonderful meal with century eggs, jellyfish, chicken soup, aubergines and several delicious but unidentified dishes, all carefully selected by Shun so as not to offend our Western palates and washed down with Chinese beer.

The bill for the four of us was about £25. Despite a Master Card sign clearly displayed in the window, the staff refused point blank to take mine, so I paid cash. We parted at about 2200 and took a taxi back to the hotel after one of the most memorable days of the holiday.

Special QSLs have been printed and are available either direct (G3SWH QTHR in any callbook) or via the RSGB bureau. (See Fig. 4).

Thanks

My thanks are due to my wife Jan, to Mr Chen Ping and the staff of the Chinese Radio Sports
Association and to Yao Shun of the Tsing Hua University's club station, without whose help this operation would not have been possible.

Oualifications in China

Qualifications for an amateur licence in China consists of a written examination on Regulations, procedures and technical matters leading to three classes of licence: Class 1 - requiring Morse code at 70 characters per minute (approx. 14 wpm) and allowing full h.f. privileges and 500W.

Class 2 - requiring Morse code at 50 characters per minute (approx 10 wpm) with restricted h.f. privileges and 100W.

Class 3 (h.f.) - requiring Morse code at 40 characters per minute (approx 8 wpm) with

limited h.f. privileges and 10W.

Class 3 (v.h.f.) - requiring no Morse code, having no h.f. privileges and a 3W power

limit.
There is also a Class 4 licence for SWLs only.

Callsign prefixes designate the class of licence held, e.g. BA is Class 1, BD is Class 2 and BG is Class 3. The letters 'BY' designates a club station and 'BZ' is for the personal identification of club station operators. There is no written power limit for club stations, but this is normally less than 1.5-2kW.

The country is split up into ten geographical call areas on the same principle as the USA. e.g. '1' is the Beijing municipality - an area the size of Belgium; '4' is Shanghai and the east coast; '7' is in the south and '0' is Tibet and the west.

12.5kHz CONVERSIONS

Save money and keep your existing rig. Castle can convert most makes and models. Call Castle to discuss your requirements.

SERVICE

Rig problems? You'll want to know that when things go wrong, they're put right - back to the way the manufacturer specifies, and back to the way the rig worked when new. Castle Electronics has been servicing rigs for years; is trusted by some of the largest names in the industry to put their equipment into good shape, and can be trusted by you to make your station operational in the best and most efficient way. Make Castle your first stop for service!

KENWOOD YAESU ICOM

Main dealer

Castle Electronics Unit 20, Halfpenny Green Airport Bobbington, Nr Stourbridge

West Midlands DY7 5DY Tel: (01384) 221036

Fax: (01384) 221037 Geoff G4AQU - John G6VJC



showroom

mail order part exchange

CYC CHELMER VALVE COMPANY

If you need Valves/Tubes or other electronic components etc. ... then try us!

We have vast stocks, widespread sources and 35 years specialist experience in meeting our customers requirements.

Dept PW, 130 New London Road, Chelmsford, Essex CM2 0RG. England Tel: 44-01245 355296/265865 Fax: 44-01245 490064

J. BIRKETT

SUPPLIERS OF ELECTRONIC COMPONENTS

FETS 2N 3819 @ 35p. MPF102 @ 45p, J304 @ 25p, J230 @ 20p, DUAL GATE

BF981 © 35p.

RADAR TRANSCEIVER TYPE 7B 5841: 99-954-2617 © £25 (PAP £10).

COLLINS EX-AIRCRAFT HF SSB TRANSCEIVER TYPE 618T with two 4CX250 valves & £66 (PAP £10).

TELESCOPIC A ERMALS closed 19mm, open 71mm, 4 sections knuckle base 4

Valves © E00 (PSP E10).

EEESCOPIC CARRIALS closed 19mm, open 71mm, 4 sections knuckle base © £2.

EX.AIRCRAFT MECHANICAL CLOCKS SMITHS © £85, NERO-LEMANIA © £100.

EX.AIRCRAFT INTERCOM AMPLIFIERS Type 1961 © £5 (P&P £3), type UA6060 © £5 (P&P £3), MRD © £10 (P&P £3).

EX.AIRCRAFT OME AVO 75 © £30 (P&P £3).

AMERICAN EX.-AIRCRAFT TRANSCEIVER TYPE ARN-11 RT870 Solid State ground 1.3GHz, no Info © £40 (P&P £10).

EX-MOD R. F. ELECTONIC MULTI-METER complete with R.F. probes test leads instructions, requires three-battenes with serviceable table but soid as is @ £18 (P.S.P. £1).

2.** AMPMETERS 50-0-50 amp, 60-0-60 amp, 80th £5.95 each.
EX-SEA VIXEN BARAMETER ALTIMETER @ £75 (P.S.P. £5).

EX-AIRCRAFT COLLINS 180L AUTOMATIC ATU with 1000oF vacuum variable capacitor, motorised industance. No INTO @ ESD (PRP E10).

VHF RECEIVER MODULE with 5 valves ex-1995 @ E3 (P&P E2).

ELECTROLYTIC CAPACITORS 32+32pf 450v.m. @ E3, 50+50pf 275v.m. @ E1, 32+32pF 275v.m. @ E1, 10pF 450v.m. @ E1.

ACCESS, SWITCH, BARCLAYCARD & AMERICAN EXPRESS cards accepted.

P&P £2 under £10. Over Free, unless otherwise stated C.M. HOWES KITS. Available by post and for callers.

NTENNA RANGE rom OONRAKER **HB9CV 2 Element**

Beam 3.5 dbd £15.99 70cms [Boom 12"] 2 metre (Boom 20")

£17.95 £27 05 4 metre (Boom 23°) £34.95 6 metre [Boom 33"] 10 metre [Boom 52"]......£6000

Halo Loops

2 metre (size 12" approx) £12.95 4 metre (size 20" approx) £18.95 6 metre (size 30" approx) £24%

1/2 Wave Vertical Fibre Glass (GRP) **Base Antenna** thout ground planes)

£15° 70 cms (Length 26").. 2 metre (Length 52").......£20% 4 metre (Length 92")£34" 6 metre (Length 126")......£44%

G5RV Wire Antenna (10-20/80 metre)

Economy Full [Length 102"] £16.00 Economy Half (Length 52") £14.00 Standard Full (Length 102") £18∞ Standard Half [Length 52"] £1600

Magnetic Mounts All come complete with Felt or

Rubber Base please specify 3/8 Mag Mount 3.5".....£7.85 SO239 Mag Mount 3.5 £9 " £9.95 3/8 Mag Mount 5" ... SO239 Mag Mount 5"..£11 95 3/8 Mag Mount 7"£12.05 SO239 Mag Mount 7" .. £1455

3/8 Tri-Mag 3x5"...... Mounting Brackets, Poles, U Bolts and Clamps etc.

6" Stand Off Bracket 26.00 12" T & K Brocket £10% with U Bolts 18" T & K Brocket complete with U Bolts! 24" T & K Brocket complete with U Bolts)...

1 V4"x 5' Heavy Duty Ali

Swagged Poles (set of 4)... £19*5 All Prices Plus £6.00 P&P. per order.

ZL SPECIAL HALO

Vertical Fibre Glass (GRP) Base Antennas

Tri-Bander SM 1000 (2 mts 5.2dB) (6 mts 2.6dB) (70cms 7dB) (Length 74") 25915 Tri-Bander BM1000 (2 mts 6.2dB) (6 mts 3.0dBd) (70cms 8.4dBd) (Length 100") Tri-Bander SQBM1000 ... (2 mts 6.2dB) (6 mts 3.0dBd)

[70cms 8.4dBd] [Length 100"] Dual-Bander SM200. (2 mts 3.5dB) (70cms 6.2dB)

(Length 62") Dual-Bander BM200. £39 05 (2 mts 4.5dB) (70cms 7.5dB) (Length 62")

Dual-Bander SQBM200* £49.85 (2 mts 4.5dB) (70cms 7.5dB) (Length 62")

Dual-Bander BM100... (2 mts 3dBd) (70cms 6dBd) (Length 39")

Dug-Bander SQBM100 £39M [2 mts 3dBd] (70cms 6dBd) (Length 39") *SQBM1000/200/100 are Stainless Steel, Chromed and

Warranty on these Antennas

1.5 25 metres....£5.15 1.5 50 metres....£9.85

Poly Coated. Full 2 year

Yagi Beams

2 metre 4 Element (Boom 36") [Gain 7dBd]£19" 2 metre 5 Element (Boom 63") (Gain 10dBd)£31.45 2 metre 8 Element [Boom 125"] (Gain 12dBd)...£4135

2 metre 11 Element (Boom 186") (Gain 13dBd)... £65" 4 metre 3 Element [Boom 45°] [Gain 8dBd]. 4 metre 5 Element

(Boom 128") (Gain 10dBd)... £54% ó metre 3 Element (Boom 72") (Gain 7.5dBd)£49"

6 metre 5 Element |Boom 142" | [Gain 9.5dBd] .. £69 "5 70 cms 13 Element (Boom 76") (Gain 12.5dBd) .. £50"5

Crossed Yagi Beams

2 metre 5 Element (Boom 64") (Gain 7.5dBd) £64.85 2 metre 8 Element (Boom 126") (Gain 11.5dBd)..£79" 70 cms 13 Element (Boom 83") (Gain 1.5dBd). ... £49.45

ZL Special Yagi Beams

2 metre 5 Element (Boom 54") (Gain 9.5dBd).....£31.46 2 metre 7 Element [Boom 60"] (Gain 12dBd)..£39" 2 metre 12 Element (Boom 126") (Gain 14dBd)..£65"

70 cms 7 Element (Boom 28") (Gain 11.5dBd)....£24*

70 cms 12 Element (Boom 48") (Gain 14dBd)...£39" MOONRAKER (UK) LTD. UNIT 12, CRANFIELD ROAD UNITS, CRANFIELD ROAD, WOBURN SANDS, BUCKS MK17 8UR. TEL: (01908) 281705. FAX: (01908) 281706.

Mobile HF Whips (with 3/8 base

25 The Strait

Lincoln LN2 1JF Tel: 01522 520767

Partners J.H.Birkett

J.LBirkett

AMPRO 160 metre (Length 7' approx) £49 95

AMPRO 80 metre (Length 7' approx) £18.3

AMPRO 40 metre (length 7' approx) £15#

AMPRO 30 metre (length 7' approx) £15*

AMPRO 20 metre (Length 7' approx) £15.85

AMPRO 17 metre (length 7' approx) £15.95 AMPRO 15 metre

[Length 7' approx] £15.85 AMPRO 12 metre (Length 7' approx)

£15 85 AMPRO 10 metre (Length 7' approx) £15.95

AMPRO 6 metre (Length 4.6' approx) £15 %

All Prices Plus £6.00 P&P. per order.





IN

elcome to Electronicsin-Action (E-i-A), a section of Practical Wireless devoted to the very wide subject of electronics. And you the reader dictate the direction and topics that are covered in this section In this month's topics I shall be dealing with modifications to a solder iron control stand that featured in an earlier issue of PW, looking further into the working of those glass 'bottles' (valves) that people still find interesting (myself included) and looking at a few books for Christmas

ELECTRONICS IN

I've discovered the winner of a previous Tex's Conundrum. As in the last issue of E-i-A I didn't have space to include Tex's Conundrum, in this issue you will find a fiendish one to keep you busy over the Christmas holiday.



Safer Soldering

In the July 1998 issue of PW there was an article titled 'Safer Soldering' by Walter Farrar G3ESP in which Walter described a 'home-brew' soldering iron stand to give you somewhere safe to put the soldering iron down when not in use. Along that vein, I've had letters from both Chas Reynolds GW3JPT and Michael Turnbull G7PWL both outlining exactly the same improvement on Walter's idea.

Both Chas and Michael suggest putting another switch, with a 1N4007 diode in parallel, in line with the live connection



to the iron, as shown in Fig. 1. The switch, which is a 'push-to break' type is mounted on an arm that supports the soldering Iron when it's not in use.



The action of this new combination is to put the diode in circuit when the soldering iron isn't being used, thereby reducing the power of the iron. Reducing the power of the soldering iron (by removing one half-cycle of the mains power) has the effect of reducing the damaging effect of overheating that these simple iron types are prone to.

When the overheating is reduced the tip lasts longer and doesn't stick in the barrel of the soldering iron heating element. I've lost count of the number of simple soldering irons I've had to discard with this failing. In use, you just need to wait a few more seconds to allow the bit to come up to temperature before using the soldering iron.

Well done both of you for that simple, but elegant idea. And I have to add that I would have had trouble deciding which one of you should get this month's prize *PW* Book-Voucher, other than Chas went just a little bit further in his modification. Have a look at the picture of **Fig. 2**, where you will see a photograph of the solder iron sent in by him.

Chas has turned his into a complete soldering station, with not only his version of the soldering iron control box, but the soldering iron rests on an (power switching) arm with a safety shroud made from a short length of copper pipe. Also on the unit is a solder reel holder, a damp sponge holder and a small thn of tip cleaning flux. (The ultimate in home-brew solder stands I would say).

Fig. 2: Chas GW3JPT has produced a complete soldering station as shown here.

Back To The Valves

Now it's time to return to the comparison between semiconductors and valves. Back in the August 1998 issue of E-i-A, there was a question asked 'if semiconductors could be used to replace some or all of the valves in a CR100 receiver'? Part of the answer was provided by an article in *QEX* and in *Short Wave Magazi*ne in the past and I started to outline the way valves work in the October issue of E-i-A. Now to go further!

As described on pages 59 and 60 (October 1998 PW, valve work on the attraction, towards the positive anode, of a cloud of electrons from a heated-cathode element connected to the negative side of the power supply. And, like semiconductors, there are many types of valve available (though there's no equivalent of the pnp-style of operating as there is in semiconductors). Valves are simply classed as the number of elements involved (cathode, grids and anode total).

Simple Diode

The simplest is the Diode which has only a cathode and an anode, and like a semiconductor diode current flows in one direction only. The only controlling influence on the current flow, is that the anode should be more positive than the cathode for current to flow. I've not shown the diode in the symbols of Fig. 3, but imagine the triode on the left hand side without the grid Inside. Adding a controlling grid (g1) gives a degree of control over the amount of current flowing (see p59 Oct '98 PW. Adding this new grid turns our diode into a Triode (three elements), now both anode-cathode voltage and grid-cathode voltage can vary the current flowing through the valve.

Adding a further grid (g2) the triode produces the Tetrode (four elements). This grid was added in an attempt to reduce the effect that the anode-cathode voltage had on the current flowing in the valve. It worked, after a fashion, but created a curious negative resistance curve in the valve characteristics, which could make the designer's job very difficult.

After a little head-scratching by the

scientists, another grid (g3) was added Into the valve to remove the negative resistance effect present in the tetrode, turning the valve into a Pentode. The pentode has a high and stable gain, works over a wide frequency range and is, in 'straight' valve terms the simplest 'ultimate amplifying' valve.

There are two symbols shown for the pentode, one with g3 internally connected and, on the far right, the pentode with the connection to g3 brought outside the valve. The Internal connection is common in many pentodes as it is usual to connect g3 to the cathode in many circuits anyhow.




Fig. 3: Circuit symbols for various valves (see text).

There are other valves with as many as six grids in between the cathode and anode, but these fulfil special purposes such as signal mixers and display devices. However, I do not propose to go into those devices just yet.

Equivalent Circuits

Let's now look (in general terms) how the valve and semiconductor circuits are equivalent. In Fig. 4 you can see the circuits of simple amplifiers. On the left is a junction f.e.t. and on the right is a triode valve circuit. As you can see they are remarkably similar, they differ only in the valve has a supply voltage of around 250 volts as opposed to the f.e.t.'s much lower supply of 12V.

The amplifiers shown in Fig. 4 have the common feature that the input signal ton the gate of the f.e.t. and g1 of the valve) directly control the current through the device. Shown in Fig. 5 are the broadly equivalent amplifiers with a dual-gate f.e.t. on the left, and a pentode based amplifer on the right. In spite of the voltage differences, don't they look similar?

Curve And Points

Now let's have a look at using the curves to work out gains and operating points, and for this exercise I'm going to

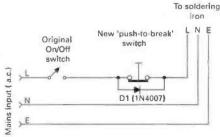


Fig. 1: This modification will reduce power to the soldering iron when not in use (see text).

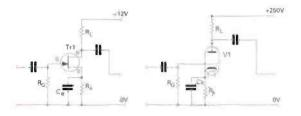


Fig. 4: Valve and f.e.t. amplifiers can look remarkably similar.

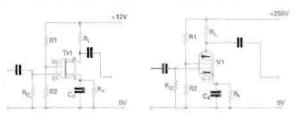


Fig. 5: Comparing a dual gate f.e.t and a pentode valve as amplifiers.

look at the valve amplifier of Fig. 4, using typical valve voltage/current (v/a) curves. I shall start by assuming a supply voltage of 250V. On the anode v/a curves shown in Fig. 6, I've marked the maximum voltage and the maximum current. These two points I've joined by the line marked out in green.

I also assumed that, at the quiescent (or no signal) voltage points the anode voltage will be around 125V. This equates to a standing current of around 2.5mA through the valve. Now immediately I know what value the anode load resistor R_L should have, because 125V must be generated across it when 2.5mA flows through it:

$$\begin{split} V &= 1 \times R \quad \text{ or } \quad R = \frac{V}{1} \\ & \triangle R_L = \left(\frac{125 V}{2.5 \text{mA}}\right) \Omega \ = \left(\frac{125}{0.0025}\right) \Omega \ = 50 \text{k}\Omega \end{split}$$

Now turning to the grid voltage/current curve shown in Fig. 7. Draw a horizontal line from the current scale to meet the curve (shown in green), then at

that point drop a vertical line to the voltage axis. On the curve used here this equates to about -1.5V on the grid. Now again from these two values I can work out what value the resistor R_k must be:

$$V = I \times R$$
 or $R = \frac{V}{I}$

$$\therefore R_{L} = \left(\frac{1.5V}{2.5mA}\right)\Omega = \left(\frac{1.5}{0.0025}\right)\Omega = 600\Omega$$

These two quick calculations have given us the operating points and let's now look graphically at what the gain might be. In Fig. 7, I've shown the quiescent operating point of the grid-cathode voltage (I shall assume that the effect of the bypass capacitor C_k is enough to keep this 'constant' to a.c.), and I'll show a IV peak-to-peak (p-p) signal swing on the grid.

Tracing the corresponding points on the current axis of Fig. 7, shows a range of 2-3mA in absolute terms, which you then transfer to the anode v/a graphs. Plotting the 2-3mA points on the anode v/a graph, show corresponding values of

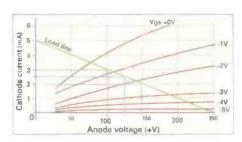


Fig. 6: Plots of the valve current when anodecathode voltage is varied (gridcathode voltage kept constant).

150 and 100V respectively. So, from graphical methods the gain of this amplifier stage is around 50V out for a 1V signal (this we can write just as 50, or as 50V/V).

The actual gain of our valved amplifier isn't quite 50, because we haven't taken the ra figure of the valve into consideration. The ra (or dynamic anode resistance) of the valve appears effectively in parallel with the load resistor R_L, as shown in Fig. 8. Now if we take this into account the effective load resistor R_{eff} is much lower.

I have estimated that the ra of a valve with the curves shown here would be about $100 \mathrm{k}\Omega$ (explained on page 59 Oct '98 PW) and so the gain will be lower because Reff Is lower than RL (Reff will be around 33k Ω , lowering the gain to around 33). As triodes have lower values of ra than pentodes (or tetrodes), that's why they also have lower overall gain figures and more distortion.

For this technique to be anywhere near accurate you must have some idea of the parameters of the valves you are dealing with and these may be found in manufacturer's data sheets. As these are difficult to find we have to make do with the minimal information that is available in the form of valve data books, such as the series Radio Valve Guides.

There are five books in the Radio Valve Guides series along with a comprehensive equivalents book in the Handbook Of Radio TV Industrial &

Transmitting Tube And Valve Equivalents books. In these small books may be found a large amount of valve data very cheaply. I can thoroughly recommend them to you for inclusion in your library.

Book Service



I've been looking at some of the books that came into the PW Book Service recently and many of them would make ideal Christmas presents (for yourself or someone else). From Joel Kleinman N1BKE and Zack Lau KH6CP/1 comes the new QRP POWER book in a softbacked (almost) A4 size. Produced along the lines of the ARRL handbook, the six sections of this book deal with QRP itself, construction practices, transmitters receivers, accessories and components. The simple circuits are there (including valved sets) as well as some more complex modern designs. Very good reading.

■ ELECTRONICS-IN-ACTION REVIEW! ■ ELECTRONICS-IN-ACTION REVIEW! ■ ELECTRONICS-IN-ACTION REVIEW!

Two From Tooley

s it's nearly Christmas, and many of you may be contemplating buying yourself a new computer (perhaps someone has promised you one) you may be looking round to see what can be done with it. After all the needless worry of 'should it be

Main Menu Sections Section 1997 Sections Section 1997 Sections Committee Section 1997 Sections Section 1997 Sections Section 1997 Sections Company Section 1997 Sections Company Section 1997 Sections Circuits & Company Section 1997 Sections Circuits A Company Section 1997 Sections Circuits A Company Section 1997 Sections Circuits A Company Section 1997 Sections Section 1997 Sections Section 1997 Section 19

Windows-95 or Windows-98?' you may like to look into what else can be run on your new machine.

One of what I consider to be the best of the capabilities of a computer, is the ability to run software (programs) that can be



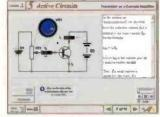
used as a teaching aid or as a reference library. I've had the opportunity recently to play with some CDROMs from Matrix Multimedia that can be both reference and teaching aid.

Two of the CDROMs are by Mike Tooley who is well known as an author of electronic reference books and electronic projects. I took time to look at Digital Electronics, and Parts Gallery &



Electronic Circuits & Components, both of which really need a reasonably well specified IBM PC (or clone) with a CDROM player (obviously) and a sound card. They both run on the bottom end specification PCs available today.

The programs install easily and quickly leaving you with a 'point-and-click' interface that is pleasant and simple to navigate around with. In Parts Gallery & Electronic

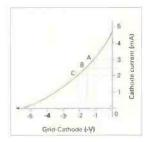








ACTION



+250V

Radio

Valve

Guide

Guide

عالوداند الا

POWER

UPPL

ROJECTS

Fig. 7: The variation of All resistors R1 - R12 are 390Ω R10 cathode current when the grid-cathode voltage R1-1 R2 varies (anodecathode voltage R3 is kept constant). R4 R6 R5

Fig. 8: Considering the dynamic anode resistance (ra) of the valve, lowers the overall stage gain (see text).

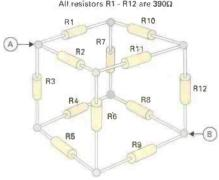


Fig. 9: The resistor cube question from Frank G4MLL (see text).

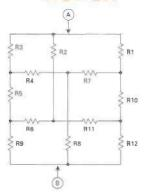


Fig. 10: Redrawing the diagram of Fig. 9 may make the problem more recognisable (see text).

From the Babani stable comes two books, one by R. A. Penfold, the other by Owen Bishop on the practical side of the hobby. Owen Bishop's Getting

Started in Practical Electronics is almost 190 pages of advice, good ideas and general building techniques and projects. The first third of the book deals with The Essentials Of Electronic Construction in five chapters. The second 'half' of the book details some 30 projects to build, helping you to put theory into practice. This is an excellent beginner's book

From the prolific Penfold pen (word processor?) comes Electronic Project

Building For Beginners. This book is in many ways complimentary to Owen Bishop's book, as it deals with the practical side of building a project. It details the recognition of components, what tools do you need and how to use them effectively. Although there are

projects within the book they take 'a back-seat' to the methods of building them. This is also an excellent beginner's book.

The Maplin Electronics Catalogue is a common sight in newsagent's shelves, and from Newnes come a book, Power Supply projects, bearing the Maplin name. The book features four sections called Laboratory Power, Chargers, Inverters and Miscellaneous. There are D.S.W. for all needs including a valved amplifier p.s.u. If you were at the Leicester rally recently then you should find the fluorescent tube inverter useful. With the Maplin name to this book there should be no problem with components.

This is as much as I have room for this month so, let me now turn to the subject of Tex's Conundrum.

Missing Winner

I had a FAX from the excited 'missing' winner of Tex's Conundrum No 3. The FAX was followed up by a letter from: Flavio Rossi PU3AMB in Brazil,

apologising for his poor English. My congratulations on winning Flavlo. I've passed your Book token on to Michael to hold, on your behalf, until you decide which book you would like to get from the PW Book Service.

Now for a fiendish conundrum to keep you occupied over the whole of the Christmas holiday. This one is courtesy of Frank Whitehead G4MLL who sent it in. The circuit shown in Fig. 9 is, as Frank drew it, but I've redrawn it, Fig. 10, to make it a bit simpler to understand. The question, as posed by Frank, is: What is the total resistance between points A and B if each of the 12 resistors is 390Ω?


Oh by the way Frank, I think I should tell you that you have to provide the specimen answer for the readers! As it's a bigger question, I think that I will make the closing date for this one by first post January 6 1999. See you in the next issue of E-i-A

ELECTRONICS-IN-ACTION REVIEW!

■ ELECTRONICS-IN-ACTION REVIEW! ■ ELECTRONICS-IN-ACTION REVIEW!

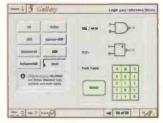
Circuits & Components, there are many photographic quality images of components to be viewed. This allows someone just starting in the hobby to learn to recognise the components.

A nice touch is that most of the text blocks displayed within the program may be 'played' out as speech. So, for members of a group viewing the screen, or for those whose sight isn't of the best,



this could be an ideal solution. The speech is a well spoken digitally stored man's voice rather than a computer generated voice. Obviously a sound system or card must be fitted to enable this facility.

The Parts Gallery & Electronic Circuits & Components CDROM deals, as its name suggests, with all the parts and components that most hobbyist would need to



know about in a clear and logical way. But this CDROM also deals with the fundamentals of electronics in a similar way - that is clearly and logically.

Many sections of the fundamentals have 'measurement experiments' to carry out. In a section dealing with transistors, for instance, there is an interactive 'control' to alter base current in a displayed transistor. Rotating the 'knob' with the mouse shows a varying base current and at the same time the collector current may be seen to be altering.

The Digital Electronics CDROM uses the same manner of displaying information on screen with Digital fundamentals,

Combinational logic, sequential logic, Digital systems and a parts and component galley available on screen. Again there is the ability to 'speak' the text out loud for clarity and to carry out digital experiments and view the results.

There are other CDROMs in the series and I'll be looking at at least one of these in the next E-i-A column. My impression of these two that I've looked at so far, is that they are excellent! Both of these two programs on CDROM are very good, both as teaching aids and as parts of a reference library. They both could be very useful things to do with that new computer. **G1TEX**

* Both available from the PW Book Service.

Due to the fast turn around of popular secondhand items, readers should check on availability of advertised stock. In other words...if you spot something you fancy...don't delay or you could miss it!



YOUR GUIDE TO SECOND-HAND EQUIPMENT

WATERS & STANTON 01702 206835

WATERS AND STANTON PLC SECONDHAND
STOCK LEST AS AT 23rd May 1998.
PLEASE NOTE SECONDHAND ITEMS COME WITH
PULL 3 MONTH PARTS & LABOUR GUARANTEE.
FOR MORE INFORMATION PHONE STEVE DAYTES
ON 01702-206815 OR FAX 01702-206843

HF TRANSCEIVERS
MFJ MFJ-9020 x2 20m CW QRP Transceiver
Ten-Tec Scont 555 Mobile Transceiver with 20m, 40m,80m
£125

SHORTWAYE RECEIVERS
AOR AR-703-0 0-32MHz All Mode Receiver 12V
Datale R-8E 150MHz-30MHz all mode Receiver mains
5625
Grundig YB-206 Pivrable Receiver with FM.
Grundig YB-200 x2 Pivrable Receiver with SSB
GL30
Icom IC-R72 a3 Baie Station Receiver
12V
Love HF-150 x3 30MHz-30MHz All Mode Receiver
12V
Love HF-250 x3 30MHz-30MHz All Mode Receiver
12V
Roberts RC-818 partiable receiver 12V PC
Computable.
Groupstable.
Groupst

SCANNERS HAND HELD
Fairmate 1P-2000 '02-1300MHz AM/FM, WFM
6000Ch."

\$145

Kom IC-R1 0.1 - 1300MHz AM/FM/WFM 100Ch... £199

Loom IC-R1 0.1 - 1300MHz AM/FM/WFM 100Ch... £199

Loom IC-R1 0.1 - 1300MHz AM/FM/WFM 100Ch... £199

Loom IC-R1 0.1 - 1300MHz AM/FM/WFM 100Ch... £199

Realistic Pro-20 '68-960MHz (with gaps) AM/FM 200Ch... \$129

Realistic Pro-20 '68-960MHz (with gaps) AM/FM 200Ch... \$130

Sony Air-7 'FM/MWLWSW with 108-137, \$95

Yuptero WT-125 II 108-132MHz All Mode 1000Ch... £130

Yuptero VT-125 II 108-132MHz All Mode 1000Ch... £135

Yuptero VT-125 II 108-132MHz All Mode 1000Ch... £136

Wignero VT-125 II 108-132MHz All Mode 1000Ch... £136

STATION ACCESSORIES
Alanco EDC-35 Rapio Deak Charger
Admenton AL-811X 600W HF Linear Amplifier
L695
Dawa AF-600K All Node Active Filter.
L655
Dawag AD-270 0.2-100MHz Active Indoor SWL
Antenna
L750 NR-10 Nowe / Interference Reduction Unit
L750 NR-10 NR-10 Nowe / Interference Reduction Unit
L750 NR-10 NR-

MFJ MFJ-782B 12 Turshib DSF Filter
MFJ MFJ-782B 17 Live Section interface 8 pin plug
MFJ MFJ-182B ThC Switchmic interface 8 pin plug
MFJ MFJ-182B ThC Switchmic interface 8 pin plug
MFJ MFJ-182B ThC Switchmic interface 8 pin plug
MFJ 259 antenna analazy
MFJ 259 antenna analazy
MFJ 962D 1.5KW anten
Opto R-10 38MHz-26Hz FM thereptor
MFJ 962D 1.5KW anten
MFJ 962D 1.5K

All Prices in Sterling

SOUTH EAST COMMUNICATIONS

(REP OF IRELAND) 0035**3** 51 871278

H.E. TRANSCEIVERS	
Kenwood TS950S mains, ATU mint	£129
Kenwood TS850 sat auto ATU mint	£79
Kenwood TS450AT auto ATU	£745
Kenwood TS440 ATU filters as new	£599
Icom IC706 mk1 with PSU	£649
Kenwood TS50S boxed as new	£54!
Kenwood TS680S HF+6m	£549
Yaesu FT920AF Demo	£1225
Yaesu FT990DC auto ATU	£999

VHF/UHF TRANSCEIVERS	
Alinco DJ190 handheld mint	£119
Icom ICT7E dualband h/h	£189
Kenwood TM255E 2nt multimode	£499
Kenwood TM455E 70cm multimode	£499
Alinco DR605 2m/70cm mobile	£299
Yaesu FT736R 2m/70cm base	£899
Yaesu FT50R mil spec 2m/70cm	£219

SHORTWAVE RECEIVERS	
AOR 7030 boxed mint	£499
JRC NRD535 as new	£749
Sony ICF SW7600 boxed	£99
AKD HF3	
Lowe HF150 with keypad	£275
Lowe HF225E with PSU	£299
Sony ICF SW55	£169
Trio R600 base receiver	£199
Yaesu FRG100 mint	£349
Yaesu FT7000 mint.	£149

BASE/MOBILE SCANNERS	
AOR 3000A 0-2036mhz	£575
Yupiteru MVT9000 top handheld	£249
AOR 8000 0-1900mhz charger etc	£229
Icom PCR1000 demo	£199
Icom IC7000HF 0-2000mhz	£699
Alinco DX10 drop in charger	£199
Yupiteru MVT7100 0-1650mhz	£179
Realistic Pro 2006 base/mobile mint	£179
Realistic Pro62 inc nicads 66-956mhz	£109

STATION ACCESSORIES	
Opto Electronics scout boxed mint	£239
Diawa PS304 30amp PSU	£89
Mirage B-34-G amp	289
Garmin GP12XL handheld GPS	£149
Garmin GP45XL handheld GPS	£169
Garmin GPS2 handheld GPS	£169
MFJ 949E 300watt ATU, dummy load	£99
MFJ 259 antenna analayzer	.£169
MFJ 962D 1.5KW antenna Tuner	£209
Momentum 1100 multimode decoder	.£249
Datong Tutor D70	£39
Watson multimode decoder	£49

NEVADA

01705 662145

TRANSCEIVERS HP	
DRAKE TR-7 COMP LINE UP - REALLY NICE	6999
TEN TEC CORSAIR II'	£450
ATLAS JSOXL HF 100W TX	5245
ICOM IC725 HF 100W TOL.	
ICOM IC728 HF 100W TX/RX	#525
ICOM IC765 HF 100W TX	£995
KENWOOD TS-820S HF (DOW TX	£295
KENWOOD TS-850 SAT HF 100W TX	£994
KENWOOD TS-930S HF 100W TX	_£694
KENWOOD TS-680S 100W HF + 10W 6M	
TRIO TSI 20S 100W HF TX	. 1275
YAESU FT-107M HE 100W TX	£399
YAESU FT-707,C/W MATCHING PSU, 100W HF	£425
YAESU FT-77 + PSU HF 100W TX	

TRANSCEIVERS VIII/UIIF	
ALINCO DRINO6TH 6M 20W MOBILE	£195
DENPA M-22 2MTR MOBILE TX	£125
ICOM IC-228H 2M 45W MOBILE	
ICOM IC 2350H DUAL BAND MOBILE	C334
KENWOOD TM-201 2MTR MOBILE	EIN'
KENWOOD TM-451E 70CMS MOBILE TX	1265
SHAKESPEAR SE2500S 25W MARINE TX	5249
STANDARD C-78 FOCMS MOB TX+AMP	£199
STANDARD C-5200 DUAL BAND MOBILE	
STANDARD C-8900 2M MOBILE	EINS
YAESU FT-290R 2MTR M/MODE TX	£225
YAESU FT-290 MK II 2MTR M/MODE + AMP	1.191
YAESU FT-726R HF/2M/70CMS BASE TX	£699
YAESU FT-5100 DUAL BAND MOBILE	C294

RECEIVERS	
AKD TARGET HE3 RECEIVER	£125
AOR AR-1500 HANDHELD SCANNER	E145
MOR AR-7030 HASE SCANNING RECEIVER	_6444
AOR AR-8000 HANDHELD SCANNER.	
DRAKE- RIA HERX + VHF.	£1199
DRAKE - RIVE HE RECEIVER	£599
ICOM R-72 HF RX + ACC	£999
JRC 525 QUALITY HE RECEIVER	(599
KENWOOD IC000 HF RECEIVER	.5275
LOWE 225 FM/AM + NICAD PACK	_E199
REALISTIC DX-394 HF RECEIVER	£[40)
REALISTIC PRO 2006 BASE SCANNING RECEIVE	R£175
ROBERTS RC-828 SW RX + CASSETTE	£129
YAESU FRG-9600 SCANNING RECEIVER	
YAESU FRG 7000 HF RECEIVER	_£149

HANDHELDS	
ALINCO ALM-203E 2M H/HELD TX	£149
ALINCO DI-F1 2M H/H + AIRBAND	£149
ALINCO DI-GIE. 2M HANDIE + AIRBAND	E1.39
ALINCO DI-GSEY 2M/NICM HANDIE	£229
ALINCO DI-180 + EDC46 QUICK CHARGER	E129
ICOM IC-4TE FOCMS - EX DEMO	
ICOM IC-TRE * ACCS 6M/2M/70CM HANDIE	£291
KENWOOD 111-215E 2MTR H/HELD TX	
KENWOOD TH 26 2MTR H/HELD TX	595
KENWOOD TH-28E 2MTR H/H TX+70CM RX	£169
KENWOOD TH-45E 70CMS H/HELD TX	£145
KENWOOD TH-19E 2M/70CM HANDIE	E215
STANDARD C-500 2M/RICMS H/HELD TX	
YAESU FT-50R 2M/TOCMS HANDIE	£199
YAESU FT-20KR + BASE UNIT/ACCS	£179
YAESU PT-530 2M/70CMS H/H TX	£199
A RECORDER & A SPECIAL OF PRINCIPLES SPECIAL PRINCIPLES	

YAESU PT-530 2M/70CMS H/H TX	£199
MISCELLANEOUS EQUIPMENT	
VECTRONICS HPT 1500 COASTER ATU	
ICOM PS-55 20 AMP PSU - BOXED	£159
KENWOOD AT200 ANTENNA TUNER	\$173
KENWOOD AT 230 ATU	£185
KENWOOD AT250 ANTENNA TUNER	E228
KENWOOD DPC-230 REQ CONTROLLER	265
KENWOOD TL-120 100W HF AMP	
MFJ 986 3K PEP TUNER	£249
MW MODULES 432/50 70CMS AMP	£195
OPTO SCOUT HANDHELD COUNTER	£199
TIMEWAVE DSP9 + 2.01 SOFTWARE	£99
TOKYO HL TOUR HE AMP HOW S/S	£199
TOKYO HX640 6MTR TO HF TVTR	£175
TOKYO SAGRA 600 2M 600W	
TRIO SP940 EXTENSION L/S W FILTERS	279.95
VECTRONICS, VC300M ATU	570

RADIOWORLD 01922 414796

Servicina 01922 417829

Service	ing 0192 2 417	829
MAKE	MODEL	PRICE
AEA	PK 96 TNC	£140
ALINCO	DR M06 6Metre 25W	£185
AOR	7030 General cov remote	£500
ICOM	IC 207H	£280
ICOM	751A Fully Filtered	£575
ICOM	IC 706 Mkl	£599
ICOM	IC 737	£600
ICOM	IC735 General Coverage	£425
ICOM	IC 2KL + Power Supply	
ICOM	IC AT500	
ICOM	IC R7000 25 - 2000MHz	£600
ICOM	IC 725 Gen	1395
ICOM	IC W32E Dual-hand Handie	£130
ICOM	IC 820 Base Dual Band	
ICOM	T7 Dual Band Handie	£175
ICOM	IC 505 Mulu 6m	£350
JRC	NRD 525 HF Receiver	£475
KENWOOD	DRU3 Voice Sender	083
KENWOOD	PS 430 20A Power Supply	0013
KENWOOD	TM 241E 2Metre 50W	£160
KENWOOD	TS 830 Late Model	£350
KENWOOD	R5000 Receiver	£500
KENWOOD	TS 440 SAT 2X Filters	£695
KENWOOD	TS 570D DSP general cov	£750
KENWOOD	ТН77Е	
KENWOOD	TS 711E 2m Multi Base	
KENWOOD	TS 60S Multi 6m Mobile	£595
KENWOOD	TS 570DSP (New)	£800
KENWOOD	TS 530 "Nice" Boxed	£295
KENWOOD	AT 230	
KENWOOD	AT 230 Boxed	
KENWOOD	SM 220 Scope	£200
KENWOOD	TS 43/8 + FM	£350
KENWOOD	TS 670 7-21-28-50MHz Base	£425
KENWOOD	AT 250 Auto ATU	£195
KENWOOD	TM 441E 70cm FM Mobile	
KENWOOD	TR 9130 2m Multi	
SONY	ICF SL55	E150
YAESU	PC757 Auto Tuner	£175
YAESU	FT 290 Mk Multi-Mode	
YAESU	FT 8500 Dual Band	
YAESU	FT757 Gx II (mint)	£495
YAESU	FT 890) HF Gen "as new"	0003
YAESU	FT 890AT HF Gen	E650
YAESU	FT 840.	
YAESU	FT 290R 2m Multi Mode	
YAESU	FT 290R 2m Multi Mode	
YAESU	FRG 9600 VHF/UHF	£200
YAESU	FRG 7700 HF	
YAESU	FT 790E 70cm Handie	£75
YAESU	FT 209R 2m Handle	£75

e-mail radio.world@virgin.net webhttp://freespace.virgin.net/radio.world



YOUR GUIDE TO SECOND-HAND EQUIPMENT

ARC **EARLESTOWN** 01925 229881

HF TRANSCEIVERS Yaesu FT-757GX Mk I - boxed Yaesu FT-980 + mic/lead/H book Yuesu FT-101ZD MkIII + FC-902/FC-902/FTV-901R inc. 2/6m modules £799 Kenwood TS-530 + SSB & CW filter 2 x Icom IC-765 - v.g.c....from £1300 Kenwood TS-520 + book/mic/lead..... Kenwood TS-930 - boxed £899 Yacsu FL-2100Z HF Linear £495 Kenwood TS-830M.... Kenwood TS-180S + PS-30 - boxed MOBILE/BASE VHF/UHF TRANSCEIVERS Alinco DR-112 + book/mic Yaesu FT-780R - boxed ... Icom IC-229 + bk/mic/lead £225 DOWN TO..... £199 Kenwood TW-4100E + mic/mb/lead/book...... £225 Kenwood TS-711E - boxed Yaesu FT-290RII - boxed Yaesu FT-290R 1 TS-770E + mains lead STEL. Kenwood TM-401A (10 watt output) - boxed...... £175 Icom IC-821H - immaculate condition AKD-6001 - boxed £100 Trio TR-2400 ... £90 Kenwood TW-4000 RECEIVERS/SCANNERS Yaesu FRG-8800 + FRT-7700 Drake R-8E - v.g.c 2 x Icom IC-R71E Regency MX-7000 - boxed...... Yaesu FRG-7700 +ATU & Memory..... 2 x AOR-7030, both in immaculate condition...... STEL. Jeom JC-R7000 £699 DOWN TO £625 Icom IC-R7100 £800 DOWN TO AOR AR-8000 boxed.... £199 Icom IC-R1 - boxed ... HANDHELDS King KX-99 Airband Transceiver..... £250 Icom IC-2SET Jeon IC-X21ET \$775 Standard C-508A Dualband Transceiver £175 Kenwood TH-41£90 Tokyo HL-66V 6m Linear, 8-15 in/60 out £125 Welz SP-200 SWR Meter - boxed 2 MFJ-784 DSP Filters ETEL.

SHORTWAVE SHOP

01202 490099

HF TRANSCEIVERS	
Alinco DX70 c/w EDX-2 Auto ATU (U/G)	1725
Heathkit HW101 HF TXCVR No PSU	E35
Kenwood TS850SAT 100W HF with ATU	£795
THE TELEGON HE & WARC HOW ORD A VEGLED	2295
Trio TS1305 HF & WARC 100W Base HF Trio TS130V HF & WARC 10W QRP + VFO120 Vaesu FT-847 ALL BAND ALL MODE BASE! Yaesu FT707 Basic HF with VFO und PSU	£00£
Vaccus FT707 Rasic HF with VFO and PSU	6395
Yaesu FT77 Basic HF with FM Board	£225
VHE/UIIF	
Icom IC2350H Deluxe 2/70 Hi-Power Mobile	£335
Icom IC281H 2M Wide RX FM 50W Mobile	£275
Icom IC281H 2M Wide RX FM 50W Mobile Kenwood TM751E 2M Multimode Mobile 25W Kenwood TH28E Full Feature 2M H/Held	£345
Trio TR9130 2M Mobile Multimode 25W	£135
Trio TD 2500 2M MODIE MURITIOGE 25 W	E75
Vien FT480D 2M Multimode Base 10W	5775
Trio TR2500 2M FM Handheld Yaesu FT480R 2M Multimode Base 10W Yaesu FT708 70cms H/Held + NC8 Charger	£115
the second secon	
RECEIVERS	
B40 Marine HF Receiver VGC. FDK-TM56B VHF FM Crystralled Receiver	
FDK-TM56B VHF FM Crystralled Receiver	£35
Heathkit SB301 Ht- Receiver	185
Lowe HF150 Compact Gen Cov Rx with Keypad Lowe HF150 Compact Gen Cov Rx with Keypad	£295
Lowe HF150 Compact Gen Cov Rx with Keypad	E4.E
MFJ8100 Regenerative Receiver (New) Realistic DX394 HF Gen Cov RX with features Trio R2000 HF Gen Cov RX with VHF	£179
Trio R2000 HE Gen Cov RX with VHE	1375
Yaesu FRG8800 Gen Cov RX with VHF.	£475
Yaesu FRG7700 Gen Cov RX with Mem Unit	£225
Yaesu FRG7700 Gen Cov RX	£195
Yaesu FRG100 c/w Narrow CW, FM & PSU	£395
Yaesu FRG8800 Gen Cov RX with VHF. Yaesu FRG7700 Gen Cov RX with VHF. Yaesu FRG7700 Gen Cov RX with Mem Unit. Yaesu FRG700 Gen Cov RX. Yaesu FRG100 c/w Narrow CW, FM & PSU. Yaesu FRS0B Valved HF Receiver.	£85
SCANNERS Alinco DJ-X1E Compact 100Ch H/Held	6126
Belcom AMR217B Marine Scanner	E6135
Enirmate HP100F 1000Ch H/Held Scanner	\$115
Lowe FS10 10Ch Marine Seanner	£75
Fairmate HP100E 1000Ch H/Held Scanner Lowe FS10 10Ch Marine Scanner Opto Interceptor 30MHz-2GHz H/held	£135
Realistic Prozesta Man is Vere/Clife Base	2115
Realistic Pro60 200CH VHF/UHF/AIR Scanner	£125
Realistic Pro38 10Ch FM H/Held Scanner	£45
Realistic Pro37 200Ch VHF/UHF/AIR Scanner	E75
Realistic Pro37 200Ch VHF/UHF/AIR Scanner Standard AX700 50-905MHz with Scope Uniden Bearcat 120XLT 100Ch VHF/UHF	£116
Uniden Bearca 120ALT TOOCH VIPTOHP	di:112
NISCELLANEOUS	
Adonis AM508 Ex-Demo Base Mic	£55
AFA PK232MBX M/Mode Data Terminal	£149
Datong VLF Converter Diamond SX-400 VHF/UHF 200W SWR Meter Diawa CNA1001 - Auto ATU	£15
Diamond SX-400 VHF/UHF 200W SWR Meter	£59
Diawa CNA1001 - Auto ATU	£145
Diawa AF606K Active Audio Filter	£75
Hansen FS210 1.8-150MHz SWR Meter	2.75
Mineral D432 On OnW 70cms Amplifies	£100
Microwave Modules 30W 70cms Amplifier. Microwave Modules 144/28 RX Converter	£95
Microwave Modules 144/28 RX Converter	
Mutek SLNA 144s 2M Preamp	£35
Scopex 4S6 6MHz Scope - As New	£65
Mutek SLNA 144s 2M Preamp Scopes 4S6 6MHz Scope - As New SEM Transmatch HF ATU Tokyo Hy-Power HX240 - 2M->HF Transverter	£65
Tokyo Hy-Power HX240 - 2M->HF Transverter	£145
Vaccu FRVXXIII Internal VFIF for FX(i=8011)	6.75
Yaesu YM-49 Speaker Microphone (FT290) Yaesu FMP-1 Message Processor (FT736)	£20
Town Part - I Message Floresson (F1750)	C

Visit our WEBSITE! http://www.shortwave.co.uk For latest updates...

Disclaimer

Advertisements from traders for equipment that is illegal to possess, use or which cannot be licensed in the U.K, will not be accepted. While the publishers will give whatever assistance they can to readers or buyers having complaints, under no circumstance will the magazine accept liability for non-receipt of goods ordered, late delivery or faults in manufacture.

MULTICOMM 2000

01480 406770

01480 400770	
HF TRANSCEIVERS	
ALINCO DX-70(T) (BOXED) AS NEW	£525
COLLINS S-LINE, AS NEW, COLLECTORS EQUIPMENT	£689
ICOM IC-725 AS NEW	£479
ICOM IC-726 HF+6 AS NEW	£599
ICOM IC-729 HF+6 AS NEW, BOXED	£6.35
ICOM IC-735 AS NEW (BOXED)	£499
ICOM IC-735 BOXED AS NEW	£499
ICOM IC-737 BOXED	£599
ICOM IC-737 BOXED AS NEW	E625
ICOM IC-737A (BOXED).	E699
ICOM IC-738 (BOXED)	£499
ICOM IC-740 GREAT CONDITION	€385
ICOM IC-751 GREAT PERFORMER	£469
KENWOOD TS JIOS CREAT VALUE	£385
ICOM IC-751 GREAT PERFORMER KENWOOD TS-430S GREAT VALUE KENWOOD TS-440SAT WITH ALL FILTERS	0223
KENWAND TO MAKE WITH FIT TERS	2560
KENWOOD TS-440SAT WITH FILTERS KENWOOD TS-520S+DG5 DIGI DISPLAY AS NEW	£305
KENWOOD TS-570SD HF+ 6 WITH DSP RARE MODEL.	1026
KENWOOD TS-680S HF + 6 METERS	£ 470
KENWOOD TS-680S HF + 6 METERS	CERE
KENWOOD TS-690SAT HF+6+ATU	
VENHOOD TO SEE AT AC NEW BOYED	CU47
KENWOOD TS-850SAT AS NEW, BOXED	
KENWOOD TS-850SAT BOXED	£/99
KENWOOD TS-940S GREAT CONDITION	2072
KENWOOD TS-940SAT AS NEW GREAT VALUE	
TENTEC CORSAIRMAILIN GREAT CONDITION	£899
TENTEL CORSAIRMALL FILTERS CENT CONDITION	E499
TENTEC PARAGON ALL FILTERS GEN COV RX	1699
YAESU FT-1000D BOXED AS NEW	21,077
YAESU FT-747GX GREAT VALUE HF SET	3.29
YAESU FT-747GX GREAT VALUE HF SET	
YAESU FT-747GX GREAT VALUE HF SET' YAESU FT-767 WITH ALL MODULES 6/2/70	
YAESU F1-767 WITH ALL MODULES 0/2/10	189
YAESU FT-890 FULLY LOADED	2000
YAESU FT-900 (BOXED)	2579
YAESU FT-901DM GREAT VALUE	£269
A PERSONAL AND STREET, A STREET, A STREET, A PROPERTY OF	
VHF/UHF TRANSCEIVERS	
ALINCO DR-510 DUAL BAND MOBILE	E199
ALINCO ALR-22E 2-MTR. 25W FM. ICOM IC-2350H DUAL BAND (EX-DISPLAY)	E169
ICOM IC-2350H DUAL BAND (EX-DISPLAY)	£299
ICOM IC-255E 25W FM	£149
ICOM IC-255E 25W FM	£149
ICOM IC-275H 100W 2-MTR. BASE	£659
ICOM IC-2AT BOXED AS NEW	£99
ICOM IC-3200E DUAL BAND 25-W	99
ICOM ICU-16T 70CMS HANDIE	0113
ICOM ICW-21E AS NEW DUAL BAND. ICOM ICW-21ET DUALBAND HANDHELD.	E169
ICOM ICW-21ET DUALBAND HANDHELD	E189
ICOM ICW-32E DUAL BAND HANDHELD + ACCESS	E169
ICOM ICW-32E DUAL BAND HANDHELD + ACCESS	£169
KENWOOD TH-25E 2 METER HANDIE	C80
KENWOOD TM-221A 50-W MOBILE 2-MTR.	£169
KENWOOD TM-2550A 2 METER 70 WATT MOBILE	99
KENWOOD TM-733 AS NEW	£399
KENWOOD TM-733 AS NEW WITH MEMORY MODULE	£459
KENWOOD TR-751E 2-MTR MULTIMODE	£299

KENWOOD TM-733 AS NEW WITH MEMORY MODULE KENWOOD TR-731 E 2-MTR MULTIMODE. KENWOOD TS-731 E DUAL BAND MULTIMODE BASE—KENWOOD TS-770 DUAL BAND BASE MULTIMODE KENWOOD TS-770 DUAL BAND BASE MULTIMODE KENWOOD TS-770 DUAL BAND BASE MULTIMODE STANDARD C-508 DUAL BAND (BX-DEM) YAESU FT-208 Z METER HANDHELD. YAESU FT-209 ZMETER MULTIMODE YAESU FT-209 ZMETER MULTIMODE YAESU FT-726 627/04-SAT METER BASE MULTIMODE YAESU FT-726 627/04-SAT METER BASE MULTIMODE YAESU FT-736 MITH 2 AND 70 AS NEW YAESU FT-736 WITH 6/ 2 AND 70 AS NEW YAESU FT-736 WITH 6/ 2 AND 70 AS NEW .£79 £189 £335 £575 £825 £929 £899 £789

ACCESSORIES	
CAPCO LOOP ANTENNA 80-30 MHZ AS NEW	£250
DAIWA CNW-419 500W ATU	£149
GARMIN GPS-45 GPS SYSTEM, BOXED	EN9
ICOM AT-100 RARE ATU	£149
ICOM AT-180 AUTO ATU HF+6 TO MATCH THE IC-70	5£269
ICOM AT-500 AUTO ATU	€299
ICOM IC-2KL GREAT CONDITION	£899
KENWOOD AT-250 AUTO ATU	£175
KENWOOD TL-922 LINEAR AS NEW	
R & N 6 METER TRANSVERTER 10 IN	£99
TOKYO HX-240 144 TO HE TRANSVERTER	202
TOKIO HA-240 (44 TO HE) KANS TERTER	

PLEASE MENTION TRADERS' TABLE WHEN ENQUIRING ABOUT ANY ITEMS ON THESE PAGES!

NB-80R 3 in/60 out 2m Linear

SEND YOUR ADVERT TO PRACTICAL WIRELESS, BARGAIN BASEMENT, ARR

photograph of your equipment (a good idea if it's really unusual) to accompany your advert. Please that all photos will onl be published at our discretion and are non-returnable.

When sending in your advert, plea write clearly in BLOCK CAPITALS up to a maximum of 30 words, plus state your contact details. Please use the order form provided.



Advertisements from traders or for equipment that is illegal to possess, use or which cannot be licensed in the UK, will not be accepted.

No responsibility will be taken for errors.

You should state clearly in your advert whether the equipment is professionally built, home-brewed or modified.

The Publishers of *Practical Wireless* also wish to point out that it is the responsibility of the buyer to ascertain the suitability of goods offered for purchase

For Sale

Admiralty pattern W1516B direction finding receiver, dated 1944, as featured in Short Wave Magazine July 1994 issue, £100 o.n.o., buyer must collect. Tel: Mick G1BKI on Northants (01536) 260189 after 6pm, (Corby, Northants NN17 ZLJ)

AKD HF-3 receiver 30kHz-30MHz, boxed. £100 c.n.o. Spectrum Communications 28MHz pre-amplifier, £10 RMS 3-5A p.s.u. EB. Spare rotator control unit for Yamoto YS-130, E10. Tel: (01975) 563833 anytime.

Alinco DJ GST/E v.h.f./u.h.f. twin band, f.m. hand-held transceiver, extend receive with waterproof case and manual, as new, boxed, £170. Tel. Vince (01487) 823879

Alinco DJ-180E 2m (144MHz) hand-held with spare battery pack and power supply adapter, boxed, manual, £100. Dymar Manna radio telephone, type 821M, ten channel, four crystal, £90 with antenna, £115, Tel: J Davies (01524) 414820

Alinco DJFt-T 2m (144MHz) l.m. hand-held with charger, £125. Icom 255A, 2m, 25W with Mac Mount, £45. Collins SM2 desk microphoen £35. Hyped Morse Key £30. BC221, E20. FL-1 audio filter, E10. CDR antenna rotator, E35. Parmeko 620/330 XFMR ORO linear? £15. Tel: Suffelk (01449) 676355

Alinco DR-430 70cm (430MHz) mobile, new, boxed, unused, genuine reason for sale, £150. Tel. Geoff G6LYE on West Midlands (01922) 478525 (evenings) or E-malb geoff.w@virgin.net

Alinco DX70TH only five months old, still under warranty, £525. Microwave modules, 4m (70MHz), transverter, £95, Manson 20A p.s.u., £50. Tel: Steve (01803) 665772.

ADR AR8000 scanner covers, 500kHz-1900MHz, no gaps, a.m., u.s.b./i.s.b., c.w., n.b.f.m.??, and w.t.m., £150. Tel: (01606) 557476

AR88D in sound original working condition, little used, collector's classic h.l. set, includes photocopy manual and some valves, £90 o.n.o. Tel: Barry G7CMP on Axminster (01297) 32381.

Autech research r.f. analyst model RF1., new unmarked condition with accessories and manual, £90 (list £159.95) KWIOT a Lu unmarked with manual, £75. RSGB 1998 Vearbook, £5. All plus P&P, Tel: G2HKU (01795) 873100

Azden PC7500H 6m (50MHz), fully synthesised f.m. transceiver with capability for repeater use, 50W output, 50-54MHz transmit range, boxed, £185 o.n.o. Tel: Kidderminster (01562) 754129.

Belling Lee radio interference suppressor, type L1829, C20. Tel. (01656) 783058

Canadian 19 set MKIII in good condition, not modified, no power unit or variometer, £100 o.n.u. Also 18 set, £50. Tel: John (01639)

Codar ATS transceiver and p.s.u. unit restored, new valves, p.s.u. OK, transceiver needs further adjustment, extra transceive (not working) included, £40 o.n.o. plus P&P. Tel: (01234) 720591.

Commodore 64 1701 COL. MON TAXAN KP810 printer, 1541 disk drive, 1581 disk drive, two joysticks, p.s.u., all leads, £35 or best offer. Tel: (01242) 529758.

Daiwa electronic keyer, DK210, v.g.c., £25 plus P&P Tel: (01305) 268817 Dailong FL3 auto notch filter with Datong

power pack, near mint condition, receipts checked by Datong, reason for sale - bad eyesight, £50 no offers. Tel: 0191-526 7902 evenings.

Eddystone 358 coils, p.s.u., £50 Perdio Mini Six, £10. Philips p.c.r., front speaker, correct p.s.u., fully restored, £50. All plus P&P. Tel: Peter on Surrey (01372) 454381 or (0374) 128170 anytime

Eddystone 1837/2 digital, professional receiver, five filters, £350. Scanner PRO-28, 30 channels, £70. RN transverter, 6m (50MHz), 2m (144MHz) in, 6m out. £110. Tel: (01797) 361438, after 6pm

FT-736/2 2/6m/70cm (144/50/430MHz) base station, brand new with MD-1 microphone, SP-102 speaker, £975. Alinco dual-band hand-held, mint condition with two NiCad packs, s/microphone, £200, Tel: London 0181-785 7314.

Goldstar 'Scope OS9020A with manuals and accessories, new, hardly used, boxed, 20MHz dual beam, £225, Tel: Medway (01634) 379140

Heathkit RA1 receiver, £45, Codar AT5 with a.c.p.u., £450. Both working and good condition. Write to R. Q. Marris, 35 Kingswood House, Farnham Road, Slough SL2 1DA

HRO receiver, rack model, rare, English made with four band spread coils, £40. Still wanted: HRD-5 (octal valve version) and general coverage coils - cash or swap BC342, mains, manual, superb. Tel: Peter on St. Albans (01727) 839908

Icom 229E 2m (144MHz) transceiver, EP-925, 30A power supply, Watson W-30 antenna, boxed with manuals, all mint condition, £300 o.n.o. for the lot. Tel: (01246) 236496.

toom 8500 as new, £995, can post f.o.c. Yaesu FT-847 as new, £1195, can post f.o.c. Tel: Bolton (01204) 700001

Icom IC-207H dual band 50W mobile with base and mobile dual band antenna, all as new, £250, buyer to collect. Tel: GM4DHJ on Glasgow 0141-885 2022

Icom IC-28E, 2m (144MHz) mobile, good condition, £50. Sony 2001D g.c. receiver, v.g.c., boxed, £125. Also, B40 receiver wi photocopy handbook, £100, ICO4SRA u.h.l./ wide band receiver, v.g.c., boxed, £75, Tel: Richard G7MJJ 0181-690 9913 during office hours

Icom IC-706 MkH d.s.p. unmarked, boxed, as new, £700. Autek r.f. analyst, RF1., Irst price £159.95, with accessories and manual, new. £90. Datono FL3. £70. All o.n.o. plus post or collect. Tel: G2HKU on Kent (01795) 873100.

Icom IC-706 MkH lots of warranty remaining boxed, as new, £700 (may take TR751E DX). AT180 tuner for above, £250. Strumech BP60. tuner, £300. Heatherlite 2m (144MHz) Explorer linear, £350. Tel: (01453) 757467 (daytime), (01453) 757276 (evenings) or Email: graham@infra.demon.co.ul

Icom IC-R71E receiver, £500 o.n.o. Tel: L.B. Rogers (0118) 912476.

tcom R-7000, £475. AOR 3000, £370, Jil SX400, £80. CWR 883, £70. MA 1688??, £20. Icom R071E, £450. Also wanted R820 R7A FR1010D7?, mint. Tel: Essex (01279) 815020.

Kenwood 5700 transceiver with d.s.p., internal a.t.u., baxed and manual, less than 12 months old with warranty still to run £800. Tel: Stan G7SFJ (01535) 637977 or (0498) 914655 (mobile)

Kenwood h.f. transceiver TS-68DS with PS-430 PU, carton and manual, in as new

condition, best offer for Sitent Key. Tel: Douglas Byrne G3KPO on Isle of Wight (01983) 567665

Kenwood h.f. transceiver, 100W, TS-820. TS-520SE, £230. 2m (144MHz) handheld T215E, £130, BNOS 10/100 linear amplifier, £110. All g.w.o., v.g.c. Tel: G3FET QTMR on East Sossex (01892) 654156.

Kenwood R-1000 receiver complete with manuals, mint condition, boxed, £200, Tel. Jack Hond 0131-664 1312

Kenwood R2000 fitted with v.h.f. converter 0-30MHz plus 118-147MHz, like new, boxed with manual, purchased from Lowes, only £260 Tel (01608) 662488

Kenwood R2000, all modes plus v.h.f. excellent condition, original box and manual plus a.t.u., only £270 plus post. Tel: Frank G20971 (01608) 662488

Kenwood TH-75E dual band hand-held. NiCads charger, speaker, microphone, antennas, leads, manual, £125. Multi 700E f.m. transceiver, 25W, extras, tone burst, 12.5kHz spacing, fittings, E75. Tel: John G4JRC on Cambridge (01223) 242427

Kenwood TS-450S built-in automatic a.t.u., filters, boxed with manual, mint condition, £675. IC-500 a.t.u., 500W full automatic, v.g.c., £850. Cushcraft A3WS, 12/17, two months old, £185. Tel: Robin (01209) 820118,

Kenwood TS-450SAT, good condition with standard microphone, leads, manuals, £630. Also 2SC2879 Finals, four available, brand new, used test purposes only, £10 each. Tel Steve GOUIH (0589) 120150 (mobile), 9:30am-6:15pm or E-mail: oOurhsteve@compuserve.com

Kenwood TS-50S and AT50 a.t.u. quick release mobile mount, mint, boxed, manual, purchased for circumnavigation but change of plans, surplus to needs, £550 o.n.o. Tet

Southampton (01489) 582639 Kenwood TS-830S h.f. transceiver, 1.8-30MHz WARC filters, built-in p.s.u., matching a.t.u. (AT239), with antenna switching/p.w.r. meter, SP230 speaker with filters, all boxed with manuals, £595. Buyer collects or pays carriage at cost. Daiwa electronic keyer (DK210), sold separately, £50. All p.m.o. and excellent condition, owner updating. Tel: Roy GloWVN QTHR, Banger (01247) 460716.

Kenwood TS-930S with SP-930, £495 a.n.o. Yaesu FT-101ZD and FY101Z v.f.o., £260 o.n.o. Yaesu FL-2100ZD linear amplifier, £350 o.n.o. Yaesu FRG-8800 receiver, £185 o.n.o. Daiwa CNA2002 tuner, £150 o.n.o. Any reasonable offers considered. Tel: Newark (01636)

Kenwood TS-930SAT with fitted internal a.a.t.u., c.w filter, microphone and manual, excellent condition, buyer collects, £550 o n o Tel: Ayr (01292) 287093

KW-2000A transceiver, p.s.u., manual, £140. Racal RA137LF converter, manual, £85. Collector's Hallicrafters, h.f. valve, linear amp, £150 B44 valve, v.h.f. transceiver/receiver (two), £36=5 each Roberts portable (1944), £90. RA17, mint, f.w.o., manual, £120, Tel: Yorkshire (01482) 887938

KW2000A s.ś.b., c.w. transceiver, 1.8-28MHz with power supply unit, KW-E-Zee match, a.t.u., microphone, circuits and instruction service manuals, £100 o.n.p. Tel: Neville G1PAB on Stevenage (01438) 229332.

KW202 receiver first class condition,, £100. A510 receiver, £40. WS19, working, £100. TCS-12 receiver/transceiver, £100, Packard

Bell a/f pre-amps, £12 Ericsson 'phones, £15, Wanted: No.11, 21, 22 sets any condition. Tel: Ben (01562) 743253 or E-mail: 106312.1035@compuserve.com

Lowe HF-150 receiver with p.s.u., £120 Kemwood R2000 receiver worth v.h.f., £185. Tel: Portishead (01275) 845409.

Lowe HF-150 with backlight, external keypad, IF-150 computer interface and software, m excellent condition, £200 Tel: Bob (01440) 708493.

Magazines: Copies of The Radio Constructor from 1958 (not January or July). Also early copies of *The Radiophile* and Newnes *Radio and TV Servicing*, offers please. Tel: Aberystwyth (01970) 890563 (not on Sundays).

Marconi Apollo complete with cabinet, mint condition, £225 Eddystone 1990/S v.h.f receiver complete with cabinet, v.g.c., £250. Eddystone £C958/12, with i.s.b., mint condition, £350. Tel. David (01788) 574099

Marconi signal/generator model TF-2002B, m.1/h.f., a.m./f.m., 100kHz-88MHz, plus digital synchroniser model TF-2170B, g.w.o., very heavy, buyer collects or pays carriage, £85 n.v.n.o. Tel: St. Osyth 1012551 820116

Mobile antenna MA5 by Kenwood, 35-28MHz, Valor MM3401 three magnet, MA4 mount, never used, £65. Tel: G3PTN QTHR, Leeds 0113-265 4644

Nova 242 4m (70MHz) transceiver (two of them), ten crystal channels, a.m./l.m., 25W fitted, 70-425MHz, 13.8V, 5-12kHz spacing, E45 each with circuits and information Tel: G8ETD on Camborne (01209) 713126

g.n.o. Tel: Mick G1BKI on Northants (01536) 260189 after 6pm. Corby, Northants NN17 21.1

Offers sought for Practical Wireless manazines from May 1966 to December 1995 no gaps, HRT January 1985/December 1988, Radio/TV Servicing Poole & Molloy Volumes 1-6. ITEC Electronics/compute self-training Course, five volumes, collect near Rugby, Tel: G3WAL on Bournemouth (01202) 434068

Perdio Pocket transistor radio model Mini Six red cream, £10. Eddystone 770 for spares, £20. both plus carriage at cost. Tel: Peter on Surrey (01372) 454381 or (0374) 128170 anytime

Philips Lamps PCR2, fully restored, correct p s u, only wants seeing, with internal speaker, £50 plus carriage at cost. Tel: Peter on Surrey (01372) 454381 or 0374 128170 anvtime

Portable computer 286 mono, canvas holdall, mouse, ideal packet programme, spare disks, books, loaded DDS 3.3, £20. Windows 2.1, unused, boxed, £5. Telequip 'scope, single beam 251E, books, spare valves, £20. Tel: Enc (01253) 726685

Racal RA-1771 professional receiver, 0-30MHz, frequency selected by decade switches, no top cover, operator's manual, £225 Eddystone 730/1A communications receiver with some diagrams and instructions, g.w.o., £115. Tet: Nuneaton (01203) 730669

Radio Bygones Magazine, issues 0-50 inclusive, bound in box files, £25, including P&P. One pair 3.5MHz antenna trans. £10. iding P&P. Tel: John G3DAZ (01256) 465126

Realistic DX394 receiver, I.w./m.w./s.w. t.s.b./u.s.b./c.w., as new, cost £200 will

accent 695 or WHY? Contact Mr R Kennedy Wyatt Street, Kettering, Northants NN16

Realistic PRO-2039 scanner 68-960MHz with gaps, 200 memories, £95 Navico AMR1000S, 2m (144Mhz) f.m. transceiver, 5-25W with 12.5-25kHz shift, £110. Tel: Ron GONDE 0121-602 4273

Roberts R861, perfect condition, new, all wave bands, digital/manual tuning, batteries, mains, £90 M Allen, 103 Remington Road, Parson Cross, Sheffield.

Sandpiper vertical antenna for 160, 80 and 40m (1.8, 3.5 and 7MHz), as new, c.w., assembly manual, E55. Buyer collects. Tet Stuart GOGOF QTHR on Bedford (01234) 767904

Sangean ATS 803A world band receiver, all. mode, u.s.b./l.s.b./a.m./f.m., 150kHz-30MHz and 87-108MHz, amateur, airband, marine and broadcast band plus too many extras to mention, as new, boxed, handbook, £85. Tel: Arthur G3XBE QTHR, Bradford (01274) 728719

Small Lathe Pultra £175 Would sivap or part exchange for h f. transceiver, QRP preferred. 70MHz a.m. taxi radios, g.w.o., £10. per pair. Tel: GONVF on Liverpool 0151-639

Sony CF-950S s.w. 1,2,3, l.m./m.w. cassette recorder, manual, £170 o.n.g. Tel. Reg (01348) 831203

Sony ICF-SW7600 world band receiver, l w/s.w., etc., as new, boxed, £65

Sony SW55 Radio with all accessories, boxed and as new, £175. Panasonic RFB65 radio, £60. Sanyo M9990L stereo radio cassette recorder, £65, Tel: Alan on Nottingham 0115-973 2608

Start-up rig: Trio-520S 100W c.w., s.s.b £225. 1960s Vibro keyer, £50. DX edge??, £5. Heathkit v.f.o. (valve), with h.b., £5. Tel: (01494) 530018

STC module p.s.u. 5V, 10A, 50W, as new; still in original box and packing, £35. Tel: Gerry on Oswestry (01691) 623828

Taking RAE this year? Benbow's RAE Manual plus How To Pass RAE Petri's Basic-Radio Calculations plus Casio FX1155 calculator, plus eight test papers with answers with one latest format, £25 ncluding P&P Tel: (01329) 315789 evenings.

Tear Drop microphone new, cost £45, will sell for £25. Tel: John {01283} 221870.

Ten-Tec century 22 c.w. transceiver, used as standby rig, v.g.c., complete with mains lead, instruction manual & boxed, £160 o.n.o. Tel: GOJZY OTHR (01275) 846343.

Ten-Tec Corsair with matching p.s.u., extra filters, boxes and manual, excellent condition, £400 Tel Essex (01708) 750578. evenings and weekends

Transistor radio sets, small collection from 1950/60s and 1970s, all working and in good condition, also the book. *Radio, Radio* lists all collectable radios with photos. Tel: (01450)

Tranzmatch h.l. a.t.u., £40. AVO 7 MkII leather case, £30. Trio DM-801 dipmeter, boxed, £20. Hansen RMS p.e.p./s.w.r. mater £20. BT multimeter leathor case, £15. Megger 500V leather case, £15. Balun (h.f.) weatherproof, new, £10. Yaesu YH-77 headphones, £5. Amateur Radio Operating manual (Fourth Edition), £5. Tel: John G4UBB 0181-868 7684

Trio HF-930S transceiver 100W, all bands built-in power supply, v.g.c., £425. Also Trio 9130 multi-mode, 2m (144MHz) f.m. transceiver, £220. Emotator antenna rotator, heavy duty, complete, new, £175. Tel: Harold G0EZW on Nottunaham (01773) 781290, pr write to him at 97 Nottingham Road, Selston Nottinoham

Trio TS-530SP excellent condition, little used transmit, boxed, £400 o.n.o. MC50 microphone, boxed, £25 Kenwood TC-5 headphones, £20. Kenwood auto a.Lu. 250, not boxed, £175. Tel: Stan Littlewood GW7MQO on Llandudno (01492) 870768.

Trio TS-930 h.f. transceiver, good condition, boxed, £475 o.v.n.o. Tel: GW3WSU on Barry (01446) 738756

TS-711 2m (144MHz) multi-mode base (240V). SP-430 speaker, MC-60 microphone, £475. Microwave modules, 6m (50MHz) transverter, 2m i.f., £115. AKD 4001 4m (70MHz) f.m., £115. 2/4m, 70cm (430MHz) h.f., antennas must also go. Tel: Bob G1WEX 0121-602 0663, answer machine, so leave

Two 1155 receivers one working, one rebuilt needs p.s.u., £50, Also Lafayette HE30 receiver, a.w.o., £75. Also s.s.b. converter for

OWSMITH COURT, STATION APPROACH, BROADSTONE, DORSET BHI8 8PW

840 or 841, g.w.o., £40 Buyer collects, Tel: (01203) 440637.

Valve amplifiers which include one valve power amplifier, also many valves. Tel: 0113-240 3496 for more details.

Vertical h.f. antenna Sandpiper, five bands: 80, 40, 20, 15 and 10m (3.5, 7, 14, 21 and 28MHz), never used, three months oid, superb condition, cost £107 will sell for £70, no offers, prefer buyer to collect. Tel: Tom MMOBQJ on Ayrshire (01294) 214172, QTHR as MM1BIF (16 callsion).

Wide carriage Dot Matrix printer, Star NX15, g.w.o., £25. Amstrad plug-in external 3" disk drive, unused, £10. Tel: Alan on Caernarvon (01286) 678584.

Yaesu FLDX and FRDX 400 twins, v.g.c., plus extension speaker, E325 o.n.o. Yaesu FRG 100 receiver, v.g.c., nearly new, E275 o.n.o. Realistic PRD-2006 scanner, E125 o.n.o. 400 twins, v.g.c., plus extension speaker, E325 o.n.o. Yaesu FRG 100 receiver, v.g.c., nearly new, E275 o.n.o. Realistic PRD-2006 scanner, E125 o.n.o. Tel: Milke M0AEQ on Milton Keynes (01908) 885986.

Yaesu FRG-7 communications receiver, mint condition, £95. Tel: Alan on North Wales (01286) 678584

Yaesu FRG-7700 communications receiver with FRV-7700 v.h.f. converter plus manual, £195. Tel: Stevenage (01438) 722964

Yaesu FRG-7700 with Joymatch a.t.u. plus earphones, £195. Yupiteru MVT 5000, 25-550 and 800-1300MHz, a.m.f.m., 100 channels plus magnetic mobile antenna, boxed, £95. Tel. (01484) 315396 or (01744) 892773.

Yaesu FRG-8800 receiver with FRV-8800 v.h.f. converter, FRA-7700 active antenna and FF5 lowpass filter, quick sale, £300. Tel: (01344) 459518.

Yaesu FT-101B, FV-101B, v.f.o., £180, Yaesu FT101ZD, FL-21002, FV-101M / v.f.o. SP-901 speaker, £800. Yaesu YYM1 video monitor, £30. All v.g.c. with manuals. Tel; lan (01829) 760072, evenings only.

Yaesu FT-1012 WARC, t.m., fan extension, spoaker, boxed, manuals, all cables, good order, £240. Timewave DSP59 plus filter, excellent, £100. Kent electronic keyer, a.m. side key, £40 pair. Tel. John G3LNK on Stoke on-Trent (01782) 518410, or E-mail:

Yaesu FT-211 2m (144MMz) mobile, 5-45W, boxed, manual, good condition, £145. Tel: Adrian G7HSA (01584) 872618

Yaesu FT-290R MkH 25W amplifier, NiCads, microphone, mobile mount, etc., all as new, worth E700, will sell (must sell) for E400 a.n., bargain Tel: David (0468) 154998 or (01722) 328342.

Yaesu FT-690 MkJ multi-mode, 5m (50MHz) transceiver, £250. Tel: (01606) 557476

Vaesu FT-690 Mkil, 50MHz, multi-mode, boxed, manual, CTCSS, v.g.c., repealer ready, E375, cash, cheque or credit card. Tel: Andy (01206) 396946, dayrime or (01255) 880856, evenings

Vaesu FT-736R transceiver, 144/430MHz with SP-767 speaker with filters, all boxed, mim condition, price to sell, £850 o.n.o. Tel: Craig G0WWD (01246) 252913 weekdays only.

Yaesu FT-747GX h.l. transceiver, 150kHz-

Your Attention Please!

As the volume of adverts in 'Bargain Basement' increases we are receiving many more badly written, poorly prepared and confusingly worded entries that cause problems for everyone. Because it is a free service we are unable to verify whether or not each advert's details are correct and although all adverts are read by Jo, Tex GITEX and myself, we rely on your entry being prepared correctly so the best service can be offered. So, to help us to help you please type or write clearly (in block capitals please) the full information using the standard style adopted in 'Bargain Basement' adverts (which is easily done by reading a published advert). Please use full wording or standard abbreviations – RX or rec. for receivers, etc., or terms (please use frequencies rather than bands ie: 1.8 to 30MHz, 144MHz and 430MHz rather than 160m to 10m, 2m and 70cm, etc.) and equipment references as used by the manufacturer (Keuwood TS-870, not TS-870 for example) to avoid confusion. From this issue of 'Bargain Basement' two ?? marks in bold within an advert will indicate that the Editorial staff were unable to determine the original wording/meaning and it has been published in good faith and with the best

fitted, E270 MFJ-9420X, 20m (144MHz) s.s.b. radio, full band plus audio filter fitted, £150 Tel: Jim MM0AYD (01577) 864928

Yaesu FT-747GX transceiver, 150kHz-30MHz continuous coverage, 100W, all bands, c.w. filter fitted, no f.m., v.g.c., £330. Tel: Russ on South London 0181-308 1704.

Yaesu FT-747GX with f.m. board fitted, v.g.c., E275 o.n.o. Tel: Paul on Isle of Wight (01983)

Yaesu FT-757GX radio with manual and microphone, still boxed, excellent working order, £430 o.n.o. Tel: Clive on Stoke (01782) 839714.

Yaesu FT-757GX11 with FP-707 speaker, p.s.u, and manual, g.w.o., £450. Tet. Edward GOWDT (01782) 717837.

Yaesu FT-7676X h.f., 6m/70cm (50/430MHz), modules fitted, excellent condition, £700 o.x.n.o. 8N058 mitnear ampflier, 10W input 100W output, £80. Prefet buyer to collect or P&P extra. Tet Allan on Edinburgh 0131-310 3147

Yaesu FT-790 70cm (430MMz) multi-mode transceiver with Microwave Modules, 30W linear amplifier, radio immaculate – amplifier needs attention, £100 no offers. Tel: Geoff on West Midlands (01922) 478525 (evenings) or E-mail geoff w@wrigin new@wrigin networker).

Yaesu FT-900AT s.s.b. c.w, filters, mint condition, boxed with manual, power lead and microphone, £675 o.n.o. Tel: 0181-941 0535

Yaesu FT-0X401 high power transceiver [300W of r.f.], excellent condition, spare valves including new PAs, driver and modulator, bench microphone and speaker, in regular use but I need more space for future projects, £175 o.f.o. Tel: Ken G4WAS on Walsall area (01922) 475057, 6-7pm is the best time.

Wanted

35 or 40ft tilt over standard mast and winch made by Tennamast. Write to Dave, 5 Alton Close, Bushbury, Wolverhampton WV10 8ES. 124 Spy set wanted by private collector, also all other SOE/OSS suitcase type radio sets required. Send full details with price required to Bill MacDonald, 40 Latchett Road, London E18 1DJ.

144MHz hand-held, must be cheap, i.e. old, ICZE or similar, looks not important. Tel: Ken 0181-781-5489

All early wireless gear, crystal sets, valves, horn speakers, top prices paid for items made by Marconi, Burndept, Pye, BTM, Gecophone, Ericsson, serious collector, will pay well and collect any area. Jim Taylor G4ERU, 5 Luther Road, Winton, Bournemouth BM9 1LM TeVFAX: (01202)

imentions. Editor

B2 receiver knobs, brass front panel, its transceiver case and L4/5/6, HRO loud speaker, MCR1 headphones, coils two, three and four. Tat: Andrew Humphriss (01926) 423170

Book wanted: Computerised Radio Monitoring by Todd Daley, Tel: Graham (01903) 595764,

Cushcraft antenna AV3 14-28 vertical or equivalent antenna or Hustler 4BTV, 10-40m (7-28MHz), Tel: John (01783) 221870.

EHT transformer or any advice or help to enable me to repair my Tektronixs 'scope 585A. Tel; Tom 0181-533 6701.

Front panel for TS-430S in v.g.c., to replace old one getting tired, your price paid plus postage. Tel: Andy 0115-930 8096.

Government surplus R210 ex-army receives, 2-16MHz, complete with converter for 12V, with manual Tel: Donald (01349) 883952 after 6pm, 54 Bayne Drive, Dingwall, Rosshire, Scotland IV15 9UB.

Healthkit SB100 p.s.u. wanted by disabled SWL, will collect in Midland area, also circuit diagram or manual. The p.s.u. is HP23A or the mobile p.s.u. version, help1 Tel Jim 0116-232 2030.

Icom IC-706 MkI must be perfect. Tel: Camberley, Surrey (01276) 25191.

Icon ICR-70 receiver Service Handbook urgently regulred. Tel: David (0973) 382068; anytime.

Information wanted on the correct 'scope type CDU150, CT 531/3, 6625-99-223-1190, Tel: Douglas Byrne G3KPO on Isle of Wight (01983) 567665

Instruction manual wanted for Yaesu FRG-7, will some kind person please photocopy a copy of these or FAX operating instructions, will pay for this plus all costs. TeUFAX: (01753) RR6046.

Kenwood HC10 world clocks Tel: Nigel-M1CPZ (01202) 820554

Lafayette HE-30, HE-80 (Trio 9R59D) as reviewed in SWM July 1998 or similar htt. receiver, also Sony 2001, 7600 or Realistic DX-394 or similar, Fairmate MP-100E or any other scanner, possibly 8-1300Hz, wanted

by 'Italia 2' operator settling in the UK, Tel; 0181-319 3553 extention 22, anytime.

Mains cable attachment, polarised pin, for an Eddystone receiver 840C model, will pay for cable and postage. Tel. 0181-595 0680. Memory unit for Yaesu FRG-7700. Contact

Mr Kennedy at 7 Wyatt Street, Kettering, Northants NN16 ODT. Military radios wanted by collector, Racal

man packs: 38 sets, 18 sets - all British, WWN radios: C42, C13, A14, C11, A11, Clansman radio PRC320, can collect, cash waring. Tet: (07971) 382419.

Module for Yaesu FT-726R, 70cm (430MHz), good price paid for good working unit. Tel: Zane M18F1 (01582) 662183.

Operating / Instruction manual wanted for Yaesu FT-209R/RH 2m (144MHz) hand-held, all expenses paid, etc. Tel: Martin on Leeds 0113-258 5806

Power supply for WW2 transceiver TCS-12, 440V at 1A, 220V at 1A, home-brew, surplus, WHY?, no problem, will pay P&P. Tet: Peter (01287) 634197, 9-5pm - works QTH.

R1155 receiver in fair condition, p.s.u. not essential, would exchange for FRG-7 in good condition. Tell Brighton (01273) 706141. R1155 receiver must be g.w.o., cash or swap

for FRG-7 in g.w.o. Tet: Mike on Sussex (01798) 342338. Racal equipment wanted by collector, e.g. linear amps, a.t.u.s, exciters, p.s.u.s. 19 inch

cabinets, spare parts, etc., anything considered. Tel: (01482) 887938. Racal RA-1792 in mint condition, list price and carriage paid, Tel: Dublin 01-4536452 or write to 17 Thomas Davis Street, Inchicore,

Dublin 8, Ireland.

Radio Constructor magazines, January,
February, March, May of 1969, January,
December of 1970 and 1971 from March

onwards. Tel: John (01634) 233058.

Reel-to Reel tape recorder, five inch reels. Tel: Jack Barnes (01229) 584456

Telefunken mains radio model Cavotte 201, Im/m.w/h.w/s w or model 1691 also Telefunken tuner/amplifier Operette Hi-fi 201, four wave bands, or model 2650MX and Grundig Satellite, s.w. radio model 1400. Tel Londonderry (01265) 43793. Tri-bander for 10, 15 and 20m (14, 21 and 128MHz), three element or two considered, must be cheap. Tel: Roger on Christchurch (01202) 470134

User manual for Star printer LC-100 to purchase or borrow Tel: Ian (01420) 85400

WWII Marconi R1155 in g.w.o. but cheap, for pensioner SWL, would consider exchange ??? 707 Deluxe organ, cash adjustment. Tel; Ron (01245) 321251.

Yaesu FRV-8800 v.h.t. converter for the FRG-8800 receiver. Tel: Ron GW4JQQ (01792) 850187.

Yaesu FT-757GX r.f. unit or scrap '757 for spares r.f. unit, must be working. Tel: Robin (01205) 290650, evenings.

Yaesu FT-790R Mki rubber antenna could swap/part exchange for dual band rubber antenna. Tel: fan (01922) 630668 after 5pm.

Yaesu rotator G650, G600, G450 or G400 in g.w.o., also fcom fC-271. Tet Mike G7NBE on Laicester (01530) 414473

Exchange

Datong auto cf. speech processor, select, DB?? steps model, wired for Icon transcever/herceiver, mint, Exchange for the same, but Yaesu wired version, must be in clean working order, 8 pin model. Tel. (01383) 721523.

Explorer Opti complete with leather case, just months old, will exchange for both AOR 8000 and Scout M0D 40?? with manuals and boxes. TeVFAX (01473) 785203, anytime.

FT-726R 2m-70cm (144-430MHz), all modes, Sat board installed, built-in power supply, fist microphone, manual, also workshop manual, original packing in very nice condition, will exchange for IC-706, IC-77000, multi-media notebook. Tel: (01953) 884305.

FT-736B u.h.f./v.h.f. multi-base station, CTCSS module fitted, pristine condition, all boxed, with manual and microphone. Will exchange for h.f. radio in same condition, or possible other radio equipment. Tel: (0468) 756762.

Icom IC-735, all filters fitted and lambic keyer, all manuals, boxed, plus AH-2 auto a.t.u., controller, exchange for Trio TS-50. auto a.t.u., exchange PK23ZMDX for Icom AT500 auto a.t.u., might sell if price is right. Tel: G4XPP QTHR (01388) 747018 after 5pm.

Icom ICR-70 receiver for best scanner offered, prefer Yaesu but others considered, boxed, handbook, buyer to collect. Teh:West Midlands (01902) 326182.

Icom R-71E receiver for Drake 88A difference (if any) settled in cash, will collect. Tel. Rogers (0118) 912476.

Yaosu FT-901DM, mint condition, microphone, service manual, will exchange for Lowe HF-225 or Yupiteru MVT-7100 or WHY? Tet. Neil on Ludlow, Salop (01584) 711304.

Please use this form to send your advert in or write it neatly on a postcard (see 'Your Attention Please' above).

, on 1000, on bet 'm' and e've' min.	and scannes, passage or robotic agreement.
BARGAIN BASEMENT ORDER Please Insert this advertisement in the next available issue of Pract For Sale Wanted Excha	tical Wireless.
Name	please write
Telephone Number	block (30)
CONTACT DETAILS FOR ADVERT. Please only write in the contact details you wish to be published with your	
ie. do you want your name & address, or just your telephone.number? Your advert, you decide!	(12)

DEMODULATORS FOR JVFAX HAMCOMM SKYSPY RADIORAFT DL4SAW & POCSAG

THE ORIGINAL RECEIVE ONLY with 25 way 'D' type £16.99

POCSAG RECEIVE version (as above, with variable hysteresis) £19.99

TRANSMIT version (Pocsag Rx + Fax/SSTV/HamComm Tx) £24.99

25 to 9 way Adaptor £3.00. Shareware on 3.5" HD disks

JVFAX7 + HamComm 3.1 + Pktmon12 + Pocsag (PD2.04) + Wxgraph £2.50

RADIORAFT Version 2.13 £2.50 DL4SAW SSTV (V1.2) £2.50

REGISTERED VERSIONS OF SOFTWARE INCLUDING SKYSPY for ACARS™ (Win95/98)

NEW DL4SAW/GSHPC SSTV (V2.3) £34.99 HamComm3.1 £19.99 SkySpy V1.1 £24.99 Pocsag (PD2.04) £19.99 RadioRaft V2.13 £19.99 All prices UK/Eire inc VAT + P&P. For non-EU deduct 17.5% VAT All products (except software) carry a full money back guarantee. Minimum credit card order £15.00. Outside British Isles add £2.00

Pervisell Ltd, 8 Temple End, High Wycombe Bucks HP13 5DR Tel: (01494) 443033 Fax: (01494) 448236 e-mail: ham@pervisell.com www.pervisell.com



ham

otting









B.S.I. Regd. stockist ISO 9002 RS33906

We supply

Capacitors Resistors **Thermistors EMC** filters Inductors Suppressors Varistors **Potentiometers** Knobs **Ferrites** Fuses

Spark gaps Batteries

Terminals

Electro /alue addec Siemens franchised distributor

Diodes & rectifiers Transistors Integrated Circuits Semiconductors Lamps & LEDs Power supplies Regulators **Thyristors** Sensors Crystals Panel meters Test gear Valves

Books **Boxes & Cases** Breadboards Connectors Cable Fans Switches Relays Transformers Hardware Headphones Soldering equipt PCB materials Service aids

Electrovalue Ltd.

Tel: 0161-432 4945 Fax: 0161-432 4127

680 Burnage Lane, Burnage, Manchester M19 1NA

Flash tubes

e-mail: sales@electrovalue.demon.co.uk

web site: www.electrovalue.com

G6XBH G1RAS G8UUS

VISIT YOUR LOCAL EMPORIUM Large selection of New/Used Equipment on Show

AGENTS FOR: YAESU • ICOM • KENWOOD • ALINCO Accessories, ReVex/Diamond range of SWR/PWR, Adonis Mics, Mutek products, Barenco equipment, MFJ products. WE SPECIALIZE IN ALL TYPES OF PLUGS, ADP, ETC

* ERA Microreader & BPS4 Filter, SEM Products

* Full range of Scanning Receivers * AERIALS, Tonna, Maspro, plus full range of base/mobile antennas.

BRING YOUR S/H EQUIPMENT IN FOR SALE JUST GIVE US A RING

Radio Amateur Supplies 3 Farndon Green, Wollaton Park, Nottingham NG8 1DU

Off Ring Rd., between A52 [Derby Road] & A609 [likeston Road] Monday: CLOSED. Tuesday-Friday 9.00am to \$.00pm. Saturday 9am to 4pm s com/Eureka/1448 E-MAIL: ras-n


G6XBH G1RAS G8UUS Tel: 0115-928 0267

Lake Electronics

7 Middleton Close, Nuthall, Nottingham NG16 1BX. Tel/Fax: 0115-938 2509 E-mail: 100775.730@compuserve.com

Web site: http://our world.compuserve.com/homepages/radkit SAE WITH ENQUIES PLEASE. CALLERS BY APPOINTMENT ONLY

DTR Series Transceivers



components. Kit price: £97.80. Built to order: £168.00. Postage (UK) £4.

TU4 Antenna Tuner

Conservatively rated at 80 watts and covers the HF spectrum. Incorporates at sensitive SWR meter - only needs 1/2 watt to give full scale deflection - and a 4:1 balun. SO239 connectors plus terminals for end-fed wires or balanced feeder operation. Kit, including case and all hardware: £68.00. Ready built: £88.00. Postage (UK) £4.

Amateur Radio Communications Ltd

38 Bridge Street, Earlestown, Newton-le-Willows, Merseyside WA12 9BA

OPEN Tue-Sat 10am-5pm FREE PARKING

We are the largest stockists of both new and secondhand amateur radio equipment in the north of England fact not fiction! Our company boasts a full time service department authorised by all the major suppliers. When you buy from us you have complete peace of mind!

HF TRANSCEIVERS



ICOM IC-706 MkII DSP

The only HF + 2 + 6m HF transceiver the size

of a dualband mobile. If you are looking for a rig you can't live without, your search has ended, £1995 RRP.

£961 Cash/Cheque/Switch NOW FITTED WITH NEW UT-106 DSP MODULE

NEW HF MODELS ON THE MARKET



KENWOOD TS-570D

New updated version of the TS-570D, but complete with

enhanced features at an unbelievable RRP of £995. Our cash price is £895.

Now in stock! NEW FROM YAESU FT-847 * 100W on HF * 100W on 6m * 50W on 2m * 50W on 70cm This ultra compact satellite



+ all mode transceiver has everything, dare you not buy one? £1695.

ARC price £1486
CASH/DELTA-SWITCH/CONNECT.

ICOM IC-756

The perfect HF-6m all mode transceiver for hams who enjoy



chasing rare DX's. Full £2195 RRP £1995 of functions designed to give you the edge! It is an impressive looking radio, sure to be

PHONE NOW FOR OUR CASH PRICE!

VHF/UHF MOBILES DOWN IN PRICE.



ICOM IC-207H DUALBAND MOBILE

New RRP £369 + 2m & 70cms 50W 30W * Detachable head * Packet 9600 bps ready * 180 memory channels * CTCSS & 1750MHz tone

TEL FOR SPECIAL ARC PRICE!

IC-PCR1000 Although the special offer from Icom has now come

to an end, we do have a limited stock at the reduced price of £249



lover £100 below RRP). Don't miss out on your last chance to buy at this unbelievable price!

VAESU FT-8100R The new FT-8100R from Yaesu combines high power and the industry's

most versatile memory system with the ease of Installation afforded by its remote-head capability. Be a part of the

dual-band revolution with the FT-8100R £469 RRP. £399 Cash/Cheque/Switch

KENWOOD TM-G707

After the excellent review in PW June issue, the new TM-G707 Is promising to be a real winner. This compact mobile dual-bander is easy to use, simple to operate and ompetitive price! £349 RRP. PHONE FOR

USE YOUR CREDIT CARD FOR SAME DAY DISPATCH

VHF/UHF HANDHELDS NEW ON THE MARKET ICOM T-8E TRIPLEBANDER

Another first from lcoml This compact handy enables you to operate on 2m/6m/70cms, plus wideband receive and many more features. The first to use Ni-MH battery pack which means you can charge it when you like. Don't miss out on this super hand-held. RRP £349.

PHONE FOR ARC PRICE



LATEST KENWOOD HANDIE. TH-G71E

It only takes one glance to see that this 6W dualbander from Kenwood is something special. Just take a look at

the following: * 200 memories

* Alphanumeric display * Full CTCSS

* DTMF * Wideband Rx * Illuminated RRP £279 keypad * PC compatible * Windows programming.

TEL FOR ARC PRICE



IC-Q7E 2m & 70cm FM & AM Rx 30MHz-1300MHz, (Nicads & charge not included) £215. £PHONE

£499

ROTATORS NOW IN STOCK

Full CE approval G-400C G-6500

HP AVAILABLE UP TO 3 YEARS REPAYMENT PERIOD

ANNOUNCEMENT!

JUNK SALE FRIDAY 27th & SATURDAY 28th

NOVEMBER

Due to a clearout in our service department, we are able to offer a massive selection of surplus equipment, components, cable, etc., sold as seen - all at giveaway prices! Don't miss out on the bargains, come along and see us on that weekend.



925 229881/Fax: 01925 229882



RadioSeene

REPORTS & INFORMATION BY THE LAST SATURDAY OF EACH MONTH

DAVID BUTLER G4ASR. YEW TREE COTTAGE, LOWER MAESCOED, HEREFORDSHIRE HR2 0HP

TEL: (01873) 860679

E-MAIL: butlerd2@boat.bt.com

PACKET RADIO @ GB7MAD

UK DX CLUSTER @ GB7DXC

THE REPORT THIS MONTH BY DAVID BUTLER G4ASR HAS **VERY MUCH A SCOTTISH** FLAVOUR WITH REPORTS OF DX CONTACTS MADE VIA TROPO AND AURORAL PROPAGATION.

he period between September 21-23 saw some of the best tropo conditions experienced for many years on the v.h.f., u.h.f. and microwave bands. The tropospheric enhancement commenced on September 21 with stations located in central, eastern and northern England working north-eastwards into Denmark, Norway and Sweden and to the east as far as the Czech Republic and Poland. Stations in Northern Ireland and Scotland were also able to work similar distances into Belgium, Germany and Holland.

Over the following days the enhancement intensified. especially for stations situated in northern England and Scotland. Both the 144 and 430MHz bands were particularly good with paths Into Scandinavia, northern Poland and even as far away as Lithuania (LY). By the evening of September 23, the best of the propagation had disappeared from much of England and Wales but had shifted to central and northern Scotland with stations there working deep into Germany, the Czech Republic

and Austria.

The autumnal tropo conditions didn't blanket the whole of the UK though. Stations only a few tens of kilometres apart but at different heights above sea level had varying fortunes. For example, my QTH (233m a.s.l. alongside the Black Mountains in west Herefordshire) was not quite in the right place to work some of the really long haul DX that was to be found on the 144MHz band.

During the evening of September 22 between 1830-1900UTC I was hearing the Lithuanian station LY2WR (KO24) peaking at best 41 on s.s.b. and 519 on c.w. over a path length of 1875 km. Approximately 45km to the north of me, the station of GW4FRX (IO82) located in a QTH considerably lower than mine, was hearing LY2WR peaking at 579.

Nothing was heard of LY2WR at the QTH of Don Kirby GW0PLP (IO72) however, but he did report working SM6KJX (JO67) for a new country on the 144MHz band. Don was particularly pleased with this s.s.b. contact as he is badly screened to the east with a 30m high rock face behind his house. He also heard OZ9ZX (JO65) but couldn't. attract his attention. Don recommends that DX stations occasionally ask the pile-up to stand by and listen for weaker stations, perhaps by prefix or locator square. His locator, 1072, is relatively rare on the v.h.f. bands and it would have benefited both stations if this practice had been adopted.

YOUR REPORTS

Now I'll turn to your reports and it's very pleasing to gef a full post-bag from north of the border. First up is David Dodds GM4WLL who informs me that



The 144, 430MHz and the station of 1.3GHz antennas at the QTH of DK5KK.

Sweden. David immediately put his portable 144MHz system. into the car and headed off to a local high-spot south of Edinburgh.

the enhanced

were detected

when he heard

interference on

a BBC Radio 4

conditions

co-channel

Band II f.m.

transmission

home from

whilst driving

work. A quick

144MHz band

QTH revealed

working many

listen on the

at his home

GM4CXM

stations in

tropo

David's portable kit consists of a Trio TR9130 transceiver, 100W solid-state amplifier, a Morse keyer and digital voice recorder along with an 8element Yagi and a 6m mast. David says that this is nothing special but it is very easy to set up quickly and possesses enough power and sensitivity to work most of what is available when conditions are up. The rig and ancillaries are built into a portable rack to allow for instant set-up without having to mess about with patch leads and power cables.

Coming on the air at 1630UTC the first QSO made by GM4WLL/P was a 15 minute rag-chew with the Danish station OZ6ABA (JO57). After David had finished the contact he indicated that he would be listening 10kHz up in frequency. On moving to that frequency he heard a tremendous pile-up and then realised that half of Europe was calling him. For the next three hours David worked strings of stations located in DL, PA, OK, OZ, SM and SP. Nearly 50 stations were contacted with the best DX being SP2NJE 1413km away.

At the beginning of the opening the signals from Polish stations were extremely strong,

indeed stronger than the multitude of German stations calling. The opening was still going when he had to leave the portable location three hours later. Back at the home OTH (IO85) David could still hear OZ and SM stations peaking S9. On the following evening GM4WLL heard OK1AGE/P (IO70) on the 430MHz band but couldn't raise him. However many Scandinavian stations continued to be worked on the 144MHz band for the following two evenings. David gleefully reports that this was one of those really good events that still brought a smile to his face a week after it was all over!

Colin Smith GMOCLN also decided to head for the hills during the evening of September 22, accompanied by his friend GM7TKA. Colin's portable set-up consists of a Trio TR9130 transceiver, 80W and a 14-element MET Yagi attached to the car roof-rack. He reports that he made dozens and dozens of contacts with stations situated in DL, OZ, SM and SP. The longest distance QSOs made on the 144MHz band were with SP3UCU (JO92 at 1418km), SP3SFN (IO82 at 1363km) and SP2FAX (JO83) at 1352km

During the same period GM7TKA also aired his call sign making very similar contacts. Both stations heard SP2OFW (JO93) which would have been their furthest distance contact (1437km) but the Polish station was very busy trying to work into the Isle of Man (GD). On the following evening, September 23, Colin operated from his home QTH (IO85) with an Icom IC-275E, 25W and a 14-element Yagi. Contacts on the 144MHz band included DD0VF/P (JO60), OK1AGE/P (JO70) and OK2UAF (JN89).

Allan Duncan GM4ZUK was yet another Scottish station who decided it would be more productive to operate from a portable location. He used his contest site in locator IO86 which at 450m a.s.l. has an excellent take-off in all directions. Allan uses a Kenwood T\$790E transceiver which conveniently runs 40W on the 144MHz band and 30W on the 430MHz band. It also has the 1.3GHz module fitted which produces 40W output. Operating as GM4ZUK/P he used a 13-element Cushcraft Yagi on 144MHz, a 17-element NBS Yagi on 430MHz and a 23element F9FT Yagi on 1.3GHz.

RadioScene

During his first evening of operation on September 22 he made a total of 103 contacts on the three bands. Conditions were excellent. Highlights on the 1.3GHz band included OKIVMS (JO70), four OZ stations, three SM stations as well as a number of DL and PA stations. On the 430MHz band it was a similar situation, contacts including OK1AGE, OKIVMS, SPIEOI, SP2FAX and many other stations in mainland Europe.

Allan was also active from the same site on the following evening, September 23, with even better results. Strangely, he also made the same number of OSOs as in the previous evening, a total of 103 spread. across the three bands. Conditions were tremendous to eastern Europe with 29 contacts being made into the Czech Republic on the 144MHz, 430MHz and 1.3GHz bands. some over 1600km away. On the 144MHz band the best DX of the evening was OE3LFA (JN88) at 1581km. Another foray was made on September 24 and although only 11 contacts were made it did include two with LY2WR (KO24) on the 144MHz and 430MHz band over a path of 1742km. Truly an excellent

In a packet radio report Ray lames GM4CXM (IO75) mentions that although he missed the start of the opening on September 21, he was very pleased to see good conditions in western Scotland on September 22-23. Ray runs 400W from a 3CX800A7 amplifier into a pair of 16element Yagis and as a consequence he was able to work much DX on the 144MHz band. It was obvious that propagation was best into Germany with 42 QSOs being made with that country but only 11 Into Holland and three with Belgium: Contacts were also made with SP4MPB (KO03) for his best DX at 1609km, OK2UAF (JN89) at 1532km and OK1FID (JO80) at 1506km. Other contacts on s.s.b. included OK1XH/P (IN79), OK1AGE/P and OK1VMS (both in JO70), SPIEOI (JO73), SP1MHY (JO84), SP2FAX (JO83) and SP3SFN (JO82).

Contacts were also made into Scandinavia, ten with Sweden, nine in Denmark and two with Norway.

Nigel Booth M1DKN (who last time I recall wrote in as an s.w.l. - congratulations on the new callsign Nigel) reports that v.h.f. conditions were also good for inter-UK working just prior to the big event. Over the weekend of September 19-20 he noticed that the GB3VHF beacon was pounding in at 599 instead of the normal signal he receives at the \$1 level. Nigel lives in Norwich (JO02) and uses an Icom IC-290E transceiver running 25W into a 5-element Yagi. I-le reports initial OSOs on the 144MHz band with stations in locator squares 1082, 1091, 1092, JO01 and JO02. Nigel wishes it mentioned that he is trying to gain points for the RSGR 144MHz Squares Award and the RSGB Countries and Counties Award. So if you hear him on please give him a call,

BACK SCATTER

Reports have still been received regards the large-scale auroral opening on August 27. As reported last time, back-scatter signals were heard in Scotland around 0800UTC with the main event in the UK taking place between 1300-1800UTC with a much smaller phase between 2015-2130UTC. Beam-heading from central England on the 144MHz band ranged between 40-70 degrees (signifying a good aurora) with contacts being made with stations located in DL, F, HA, HB9, I, LA, LY, OK, OZ, PA, SM, SP, YL, YU and 9A.

David Johnson G4DHF (IO92) has sent an update to hisreport given last month mentioning that, in total, he made some 80 c.w. QSOs on the 144MHz band during the aurora. In addition to contacts previously mentioned he also worked into Switzerland contacting the stations of HB9BQU (JN37), HB9DFG (JN37) and HB9QQ and into Italy with ITTQ (IN35), I2FHW (IN45). Stations in southern France including F8CS (JN27), F8OP (JN26) and F/G8MBI (IN04) were also contacted. These contacts are relatively

rare during an aurora as many of these stations are located towards the southern limit of what is normally expected for this type of propagation.

In simplistic terms the maximum distances that can be worked are approximately 1000km to the south and north and 2000km to the east and west. These distances are actually contained within an imaginary oval boundary situated around your specific OTH. Sometimes you may hear references to the boundary fence which indicates the theoretical maximum distance achievable from your location. All this goes some way to explain why you are more likely to make contacts into Hungary, Poland and the ex-Russian republics and hardly ever into the south coast of France and northern Spain.

As proof of this, the vast majority of contacts made by G4DHF were located in eastern Europe. Around 20 QSOs were made with stations in Croatia, Czech Republic, Hungary, Poland and Yugoslavia. A little further afield were contacts made with the Lithuanian stations of LY2SA (KO13), LY2WR (KO24) and LY3ED (KO14) and YL3AG (KO26) in Latvia.

David Dodds GM4WLL was testing out a newly acquired Yaesu FT-290R MkII transceiver (for use in the car) when he heard a German station on the s.s.b, calling frequency. His signal was "tone-A' and a quick listen around the 144MHz band showed several other strong auroral signals. Grabbing his "portable emergency opening kit" David immediately drove to an elevated location near his home-OTH on the Pentland Hills (IO85). Fortunately the band was still well open to DL, F, ON and PA by the time he had assembled the station. From 1530UTC he then worked a number of countries using c.w. before switching to s.s.b. This resulted in a mini pile-up which sounded like a wall of white noise. By 1800UTC the event was fading out but by that time GM4WLL/P had made 31 QSOs with stations in six countries.

AMAZING AURORA

Carsten DG1ELE (JO31) reports that the aurora on August 27 was the biggest he had ever experienced at his QTH. He uses a Trlo TS-700G transceiver with Mutek replacement frontend, a 300W amplifier and a 12-element Yagi. Operating exclusively on s.s.b. he made contacts with stations in G, GD, GM, GW, DL, LA, OZ and SM. His UK contacts included G4DIE (IO81), G8IYG (IO82), G1SMI, G4ZVA, G8HDS, G8XVI, M1AIX, (all in IO83), G4NKV (IO93), MD1BYG (IO74), GM4WLL/P (IO85), GM7OIN (IO75) and GW8ELR (IO71).

Another German station known to have been active during the aurora was DJ4UF (JO30) who made c.w. contacts with G0EVT (IO93), G0MJW (IO91), G3PJW (IO83), G4DHF (IO92), G4HGI (IO83), G4SWX (JO02), GM1XOI (IO85), GM4CXM (IO75) and GM4WLL/P.

Chris HB9DFG (JN37) mentioned that despite using a group of four 7-element Yagis he doesn't hear many auroras in his part of Switzerland. However on August 27, between 1330-1600UTC, he made c.w. contacts with eight Dutch, 17 German and the stations of G3IMV (IO91), G3PHO (the editor of the RSGB's Microwave Newsletter), G4DHF, G4SWX and GM1XOI.

Even more pleased was Mario I1JTQ who reports that this was only the fourth aurora he has heard at his QTH (JN35) since 1979. Mario uses a Kenwood TS-850 h.f. transceiver, an SSB Electronics LT2S transverter driving an amplifier running a Two-4CX250B amplifier and two 18-element Yagis. Between 1530-1645UTC he contacted G3IMV, G4DHF, G4SWX and a number of DL stations.

Finally a report from Vidas LY2SA (KO14). He uses an Icom IC-821H transceiver, a 300W amplifier and a 16-element KLM Yagi at 15m above ground. A total of 84 contacts were made with stations in 17 countries with his best DX being GM0NAI (IO75) at 1742 km. He thought that the aurora was really fantastic and he looks forward to the next big event.

Interestingly, the aurora on August 27 coincided with an event when the Earth's upper atmosphere was bathed briefly by an invisible burst of gamma and X-ray radiation. According to researchers at Stanford University the pulse, the most powerful to strike Earth from beyond the solar system, had a significant effect on Earth's upper atmosphere. This was the first time that a change in the

Earth's environment has been traced to energy from a distant star.

Umran Inan, professor of electrical engineering at Stanford and head of the research group that observed the atmospheric disturbance, reports that it was as if night was briefly turned into day in the lonosphere. (The ionosphere is the portion of the atmosphere between 60 to 80km in altitude that plays an important role in radio communications and of course in auroral back-scatter propagation).

According to space agency scientists, the radiation reaching Earth had an intensity slightly less than that of a dental X-ray. Both gamma rays and X-rays cause ionisation directly by stripping electrons from atoms and leaving them electrically charged. Nevertheless the burst had a remarkable impact on the ionosphere. Umran Inan said that it was amazing that such a burst could produce ionisation levels similar to those produced by all the radiation coming from the sun.

The wave of radiation emanated from a newly discovered type of star called a magnetar. A magnetar is a special kind of neutron star, which is the collapsed core that is left behind when a massive star explodes. It is extremely dense, weighing more than the sun but squeezed into a ball less than 19km in diameter. A magnetar differs from an ordinary neutron star by possessing a magnetic field-far greater than any other object known. Its field would be so intense that a steady X-ray glow would emanate from its surface and periodic starquakes would produce bursts of gamma rays and occasional cataclysmic flares like the one observed on August 27.

Although coincidental, it is not suggested that the magnetar event caused the ionisation that produced the auroral opening on August 27. However there was a severe geomagnetic storm that occurred shortly after the gamma ray burst and investigations are being made to see if it may have been triggered by the event.

Further auroral openings in the UK also occurred on August 29, September 24, 25, 26 and October 1. The best of these was that on September 25 when the geomagnetic activity increased to 'major-storm' levels. This storm was due to a coronal hole in the Sun's

northern hemisphere and was a repeat of the geomagnetic storm that took place on August 27. The event on September 25 did show some initial promise with reports of DX activity on the 144MHz band as early as 1025UTC between stations in Finland (OH) and DL, PA, SM and UA3.

Another opening between 1230-1330UTC saw contacts being made from DL to OK, SP and SM and was a warning for UK operators to closely monitor the v.h.f. bands. The event was relatively weak at my QTH (IO81) and was mainly restricted to contacts with stations in Scotland. Between 1420-1600UTC I heard the stations of GM0CLN, GM4OGI, MM0BQI (all in IO85) and GM4ZUK/P (1086). At 1445UTC I made a solitary c.w. contact with SM5BSZ (IO89) some 1477km away.

Collin Smith GMOCLN noticed that the event waxed and waned somewhat with signals coming and going. Between 1427-1548UTC he made c.w. contacts with the stations of DJ2FQ (JO31), DJ2QV (JO31), DL5ME (JO52), DJ9YE (JO43), GM4ZUK/P, ON4AMX (JO20), ON4CDF (JO21) and PA3BIY (JO22).

DEADLINES

That's it again for another month. Please forward any news, views, comments and especially photographs to the address and by the date given at the top of the column.

Alternatively a simple telephone call is all it takes, even if it is only to inform me that the bands are open!

THANKS FOR YOUR LETTERS AND GOOD LUCK WITH THE DX. SEE YOU AGAIN NEXT MONTH.

73 David GAASR.

Fig. 1: A listener's report - such as the card from Les Poyner G-14237 to Leighton Smart GW0LBI- can-prove very. helpful...especially when nobody repfles to a CQ call! The example shown was sent after Les heard GW0LBI in QSO on 1.8MHz and provides much useful reception information and comment.

HF FAR & WIDE

LEIGHTON SMART GWOLBI 33 NANT GWYN TRELEWIS MID GLAMORGAN CF46 6DB WALES TEL: (01443) 411459

think it's safe to say that propagation conditions on the high frequency bands are most definitely 'on the up' compared to this time last year. The reports from our regular HF Far & Wide reporters show quite clearly that at this time in the approach to the next sunspot peak, conditions are well and truly going in the right direction at last.

So perhaps now is the time for those of you who have given Amaleur Radio a rest for a while to dust off the key and microphone and get back into the swing of things. And for those of you studying your 'ticket' the present conditions should be a real incentive to join us on the bands eh?

However, having said that, the situation here at GW0LBI is looking slightly bleaker, as a recent storm brought down the main station antenna once again. So I've been reduced to listening mode this past couple of weeks, using my long wire antenna for receiving only.

Despite the fact that it's been wrapped and tangled around a few neighbours garden sheds, trees and fences by the wind, the antenna still works reasonably for reception, although I must admit that it doesn't radiate all that well when I put a few watts into it! Back to the catapult and fishing line trick again I guess, although there's always my 'ropey' 18MHz dipole to fall back on if all else fails! The Joys of Amateur Radio I say!

YOUR REPORTS

On to your reports now. Space is limited this month and as all of our reporters have been concentrating on the higher bands, I'll start with 14MHz this time around.

First comes Don McLean G3NOF in Yeovil, who reckons that "the 14MHz band did not seem to close at all this month"! His log includes s.s.b. contacts with AP2GH (Pakistan), OH0AA (Aaland Island), 3W6DXI (Vietnam) QSL via DL4DBR, as well as 7Z1IS (Saudi Arabia).

Also on 14MHz Dave Collins GW0WVF In Penpedyrheol, Mid Glamorgan used his s.s.b. to good effect, hooking up with TI2CDA (Costa Rica) at 2300, VU2EGX (India); at 1700, 3W6EZD (Vietnam) at 1918, VK7CK (Tasmania) at 0800, and 7M4BEN (Japan) at 2028UTC.

The log from Sean Gilbert G4UCJ of Milton Keynes shows that his c.w. has been winging its way to all parts of the globe, judging by his low power 14MHz contacts with TG9AQ (Guatemala) at 2341, VK3AJJ (Australia) at 0835, FM5FJ (Martinique Island) at 2123, CO25X (Cuba) at 2106, and finally KF4SEV/HP1 (Panama) at 2222UTC.

Also from Milton Keynes comes active 'mobileer' and portable station buff Charlie Blake MOAII who has been DXing out of Dorset from a portable set-up. Charlie's lists show s.s.b. contacts with CU2EI/98 (Azores Islands special event) at 0058, SVTTP/P (Poros Island) at 1302, 4J80ADR special event celebrating the 80th anniversary of the Azerbaijan Democratic Republic, and 5X1T (Uganda) at 0506. The last contact was "a bit of a pile-up" says Charlie,

A warm HF Far & Wide welcome now to new reporter Brian James GW0WGW of



RadioScene

Aberbargoed in Gwent, who has been busy on 14MHz s.s.b, this month. Among Brian's contacts are included 8Q7JD (Maldive Islands) at 1825, VU2PAI (India) at 2000, FP/N9PD (St. Pierre & Miquelon Islands) at 1700, JA6ZPR (Japan) at 1727, as well as YI1HK (Iraq) at 0500, and CO8DC (Cuba) at 2038UTC.

THE 18MHZ & 21MHZ BANDS

Also located in Gwent is Bev West GW0OSQ, a well known local low power enthusiast. Operating solely on the 18MHz band using s.s.b., Bev racked up contacts with 9K7POW (Kuwait City), JJ3LLT (Japan) DU1KT (Philippines) at 1500, plus CA2GU (Chile), KP4ZQ (Puerto Rico) at 0600UTC. HL2DNN (South Korea) and finally BD4RE (China). Not bad for a few watts and a homebrewed cubical-quad antenna Bev! I am literally green with envv!

Dave GWOWVF had a peep at the 21MHz band and hooked up with ZD8T (Ascension Island) at 1920 with HLOY (South Korea) the following morning at 1145UTC.

Carl Mason GW0VSW of Skewen in West Glamorgan used 70W of c.w. to work UA0FDX (Asiatic Russia) at 0813, HL1CG (South Korea) at 0828, and SV8/SM0TXM (Parlos Island) at 1018UTC.

Don G3NOF lists 21MHz s.s.b. contacts with A41LZ (Oman), BD4DW (China) QSL via PO Box 040-088, Shanghai, People's Republic of China), HS0/G3NOM (Thailand), and 9M2TW (Western Malaysia).

A single 21MHz contact comes from our all-c.w. man Ted Trowell G2HKU on the Isle of Sheppey in Kent who lists a QRP 5W contact with special event station ZG2FX (Gibraltar) at 2000UTC (QSL via G3RFX).

THE 24 & 28MHZ BANDS

On the other hand Ted G2HKU has certainly been active on the 24 and 28MHz bands of late. He lists 24MHz contacts with 4Z5LF (Israel), HF0POL (South Shetland Islands), EA8CN (Canary Islands), ZP5KO

(Paraguay), K6HWT (west coast USA), 9M2TO (Western Malaysia) and PY2OW (Brazil) all at around 1500, while the 28MHz band provided Ted with two contacts in the shape of TL5A (Central African Republic) at 1600, and OY3QN (Faroe Islands) at 1900UTC.

Carl GWOVSW had a go at the 24MHz band this month too and hooked up with 9K2RR (Kuwait) at 1312. Also logged were HF0POL (South Shetland Islands) at 1330 QSL via SP3BGD, TL5A (Central African' Republic) at 0916 QSL via PA3DMH, and EA8TB (Canary Islands) at 1000UTC.

The c.w. mode was the way for Sean Gilbert on the 28MHz band this time around, gaining his contacts with KP4TF (Puerto Rico) at 1116, K1RM (USA) at 1400, PW5LB (Brazil) at 1509, HF0POL (South Shetland Islands) at 1523, and OH0/SM5TXT (Aaland Island) at 2247UTC.

Finally for this month, Don G3NOF lists 24MHz s.s.b. contacts with AP2WAP (Pakistan) QSL via IN3VZE, DU1KT (Philippines), ZF2WP/ZF9 (Cayman Islands), 6W1QV (Senegal) and 9Y4GR (Trinidad & Tobago), while 28MHz provided him with TU2XZ (Ivory Coast), CX6ABZ (Uruguay), CE3/NE4Z (Chile), and FSSPL (St. Martin Island).

SIGNING OFF

Well, judging by your reports it must surely be official! The long awaited upturn in sunspot activity and the corresponding improved propagation conditions have surely arrived—so make the best use of your new 'Lo-Bands Data Card -and listen out for the various beacons. They're a good guide to propagation conditions.

I'm sure that amateurs who are new and relatively new to the hobby will be enjoying themselves immensely over the coming months and years, particularly on the higher frequency bands. It's all happening -conditions are on the 'up'!

THANKS FOR ALL YOUR REPORTS, COMMENTS AND INFORMATION WHICH HELP

ME TO MAKE YOUR COLUMN WHAT IT IS. AS USUAL, REPORTS AND INFORMATION (AND PHOTOGRAPHS - PLEASE!) BY THE 15TH OF EACH MONTH. CHEERIO FOR NOW, AND GOOD DX!

Leighton GWOLBI

DATA SCAPI

ROGER I. COOKE G3LDI

TEL: (01508) 570278

E-MAIL: rjcooke@FreeNet.co.uk

PACKET: G3LDI @ GB7LDI.#35.GBR.EU

THIS MONTH SEES THE
BEGINNING OF OUR NEW
COLUMN WRITTEN BY ROGER
COOKE G3LDI, WHO HAS
TAKEN OVER FROM MIKE
RICHARDS G4WNC. ROGER
G3LDI WILL BE TAKING YOU
THROUGH THE INTERNET
FROM BEGINNING TO END. AS
HE IS A ALSO A BEGINNER, THE
COLUMN SHOULD HELP THOSE
OF YOU WHO ARE A LITTLE
'INTERNET SHY'.

lell, it's great to be back! I shall hopefully be inundated with E-mails, packet messages and telephone calls with all sorts of information and pictures to fill this column! The format is new to me, possibly new to you (at least some of it

might be) and the learning curves can be steep.

I am new to the Internet scene myself, so shall be taking a look at how to get started, what to do, the cost and so on. In this way, it might help some of you to take that step to "surf the WEB", or merely to send and receive E-mails.

I shall also be covering the amateur side of data which, in my opinion, is the most important out of the lot. So, please keep me updated on what YOU are doing. Your columnist needs YOU! My output is directly proportional to YOUR input!!

UPDATE

I have been busy updating the BBS here. I decided to upgrade from FBB 5.15c to 7.00g and this presented me with a few problems. However, I have now cured most of them, but one still remains and it looks as though it will have to stay that way.

My users who have Winpack as their terminal program reported that they were unable to upload mail and download mail, in compressed format. In the same session. This problem cannot be overcome and the only solution is for all Winpack users to click on their Mail/Mail Options box and tick the "Use Split Sessions" box. Users should also ask their sysop to set the F flag in their user file and they should also set the expert status to prevent a multiple line log-

In practice, FBB 7.00g looks completely different to

previous versions and takes a while to get used to. Another small problem is that the NEWDOC server locks up occasionally. I have opened two separate windows to provide me with permanent monitoring. Fig. 1 shows the new version up and running.



CLE UNITED STORE STORE OF CONTROL SCORE STORE ST

METARY FATTHER GOLD WHERE, GET

E-MAIL

I have resisted Joining the Internet until recently, mainly because I did not have a "real" need for it and because I was

Fig. 1: FBB 7.00g. so busy answering mail on the packet network. I did not want to add to the already quite heavy mail-load each day! However, a free system appeared and I was tempted!

My Internet Service
Provider (ISP) is FreeNet. This
allows me to use the E-mail
service and also access to
Internet, completely free - with
the exception, of course, of the
telephone bill! I can also have
5Mb of Web pages, so that is
another challenge. As soon as I
get some spare time, I shall
design my own Web page.

The modem I am using is an external type, a US Robotics Sportster Flash. There is a whole range of modems and It really boils down to how much you are willing to spend. Once connected to the telephone line, a range of possibilities present themselves. I also use the software that came with this particular modem, called SUPERVOICE. This allows me to set up a voice-mail system as, well as a landline type BBS for large file transfer. It also allows the user to set up various individual directories and BBS, with DATA, FAX, and VOICE capabilities.

For E-mails and accessing the server, or ISP, I use Pegasus Mail, which allows me to compose my mail off-line, queue it and send it all in one session. Once connected to FreeNet, and having had my password verified, I invoke Pegasus Mail and click on the appropriate Icon, which then uploads and downloads all in one session. Normally this takes no longer than two minutes, depending on the size and amount of mail of course.

The Pegasus Window is shown in Fig. 2. There are various options within the program, such as distribution lists, address books, signature files, and these can evolve with experience of using the program.

I use Netscape for Internet access, shown in Fig. 3 and, providing you are very aware of the amount of time that can slip by, using the Net can be very interesting. Prior knowledge of just what you are after can help keep the costs down, as can arranging to use Internet at the right time. Weekends are best, just 1p per minute on BT, followed by evenings at 1.5p per minute and lastly – to be avoided – daytime at 4p per minute.

Competition is becoming, fierce with Internet Providers.



Fig. 2: The Pegasus Window.

WELCOME! to the Web Site of the Supporters Radio Amateur Invalid Research Radio Amateur Invalid Research Radio Amateur Radio Amateur Radio Radio

Dixons Store Group, the high street retailer, has launched a free Internet access called Freeserve, in conjunction with the backbone provider Energis. One of the pioneers in free Internet access, X-Stream, already claims over 95,000 members after only seven months of operation.

There are no catches to these free services, but the technical support lines can be expensive. For example, Dixons charge £1 per minute on the help-line! Freeserve have really up-staged BT-Click+, the newly-launched non-subscription service from BT. Here again, hidden charges come into play. The BT service charges an extra 1p a minute for every minute on-line, plus 50p per minute for their help-line.

Other retailers are trying to jump on the bandwagon. Tesco have just introduced their Internet service, but charge £8.50 per month for the pleasure. Gateway is considering offering a similar service although the proposed charge, if any, is not known. Obviously this is a very lucrative market to enter, building a potential marketing database that could be sold off at a later date. Retailers see it as a very worthwhile advertising medium, and I feel that better offers will be in the pipeline as competition hots up.

Let's assume you sign up with Freeserve, the Dixons service. They make profit from the telephone charges. On a 4p per minute standard rate call. BT takes 0.641p. The rest is divided between BT and the Freeserve consortium. The support line will also yield a large profit. Pity we do not have a similar telephone charging system to the USA where all local calls are free! Then it really would be a free service. One telephone company is offering a whole weekend

connected to the Internet for 1p. (If you know who that is, please let me know!). So, you 'pays your money and you takes your choice'

MATRIX SWITCH

I've heard that RSD
Communications Ltd are
looking at producing a very
nice Intelligent Audio/Video
Matrix switching box (remote
control operated as well as
partially automatic), with some
goodies such as ZCD to get rid
of audio switch clicks, own
volume control and adjustable
video level control, onscreen
display, etc. Other audio effects
(sim surround, spacial, 3D etc)
could also be added.

The unit would look after all the gear that some people have these days, Nicam Stereo TV, VCR, satellite receiver etc. If you are interested in such a device then give John A. Ross a ring on (01786) 450572.

COMPUTER INTERFACE

The computer interface problem has been with us since the use of the old BBC B machine and possibly earlier. In those days it really was bad, the CPU clock

speed was low and it produced 'birdies' all over the place. Harmonics were rife and, of course, the BBC B was produced in a plastic box-just about the worst thing that could have been used! However.

Amateur Radio operators were not considered when this machine was produced.

Obviously with digital

signals, harmonic content will be high and the interference will vary/change in frequency according to the various data rates as software is executed. But, at least the modern PC is now usually built into a metal cased box. If your PC is a proprietary brand name, it should meet certain specifications regarding interference. However, most amateurs build their own machines these days and certain precautions should be taken.

Fig. 4: The

Evertech logo.

S MERIOR BURNER BUR

The usual thing to do in an amateur installation is to physically separate the radio gear from the computer gear as much as you can. It's also preferable to have two earth systems, one for the radio and one for the computers. Make sure all the interconnection cables are screened and a liberal sprinkling of ferrite rings on all peripheral equipment should be used.

The radio gear should be fed with coaxial if possible and the antenna should be as high as possible. (This would apply anyway!) I use two earth systems, both are six foot copper pipes, one for the radio gear and the other for the PC

equipment. So far, I have not needed anything else at all.

At my QTH, h.f. is practically clean, just the odd birdie, although I do get more on v.h.f. However, none seem to cause problems with the

Satgate, or BBS system and are, in general, not strong enough to worry about. Providing these normal precautions are taken,



Fig. 5: Your 'new' author, Roger Cooke G3LDI at work!

RadioScene

interference problems should be negligible with modern computers.

NEW LIFE FOR OLD

Upgrading the central processing unit (CPU) can be a less traumatic way of obtaining a fast machine than splashing out on a new motherboard etc. Evergreen Technologies have an MXPro upgrade 200MHz CPU for £89, excluding VAT. Upgrading a four or five year old machine can give it new life for a few more years.

Installation is reasonably straightforward, (if you can afford the down-time!). I must admit that I am always very nervous about upgrading my BBS or Satgate machines. Because they are running 24 hours a day, Mr. Murphy usually pays a visit!

To upgrade, put the install disk into the floppy drive, start the machine and this then runs the install program, which in turn determines if a BIOS upgrade is required. The BIOS information is saved to a file so that you can return to the original chip if you want to. The computer's performance is then measured. This gives a measure of integer arithmetic performance that's proportional to the clock speed, measured in Drystones.

Assuming that the PC can be upgraded, all that remains then, is to replace the chip and adjust the clock-speed of the bus that the motherboard uses. Switch on and check the performance, You should find that the performance has increased considerably, depending on the CPU replaced of course!

If you are interested in finding the list of UK distributors, try www.evertech.com/ (See Fig. 4).

DIGITAL CAMERAS

Digital camera devices seem to be catching on now with the latest from Nikon - the Coolpix 900. It has an impressive 1.3 million pixels, allowing it to take images at 1,280 x 960 resolution. However, some of the earlier ones are quite presentable and Peter Hunter GOGSZ called here one day and took a few pictures in and around G3LDI. I don't know what model he has, but the picture in Fig. 5 is pretty clean and shows your author sitting at the Library machine, typing this article!

THAT'S ALL FOR THIS MONTH. ANY INFORMATION TO ROGER COOKE. SEE DETAILS AT THE TOP OF THE COLUMN.

There was an error on one of the Web Site addresses in last month's 'Radio Scape'. The address for the Weather Underground should have been:

http://www.wunderground.

AUSSIE ORACLE

LETTERS AND REQUESTS FOR TOPICS YOU'D LIKE COVERED TO ME PLEASE.

CHRIS EDMONDSON VK3CE, BOX 1 YARRA ROAD, WONGA PARK, VICTORIA 3115, AUSTRALIA

E-MAIL: vk3ce@tbsa.com.au

THIS MONTH, CHRIS EDMONDSON VK3CE EXPLAINS THE REASONING BEHIND THE DECISION OF THE AUSTRALIAN AUTHORITY TO USE SOME OF THE 430MHZ AMATEUR BAND TO HOUSE ALL OLYMPIC GAMES RADIO TRAFFIC IN THE SYDNEY OLYMPICS IN THE YEAR 2000.

'Day from Downunder! Gee whiz, I really do feel sorry for you lot! We've had a dreadfully bitter winter here way South in Melbourne. It actually got down to 1.8°C one night. Brrr! And now you race headlong toward another chilly winter. For your sake, I hope you get the sunny 24°C we had one astonishing mid-Winter's day!

Oh well, we're only 24 hours away and there's lots of room for one or two more. We always leave the porch lights on, you know and keep a cold tinny or stubby in the 'fridge.

Last time around, I told you about some of the truly generous band allocations we are lucky to have in Australia. This time I have some rather surprising news in regard to one of them, but I suspect the effects of it will be with us for quite some time to come.

THE SYDNEY OLYMPICS, 2000

As you know, the Olympic Games are to come to Australia's most populous city, Sydney, in the year 2000. Organising an event of this size and stature must be a logistical nightmare and its demands on resources of all kinds will be very high. One resource which obviously plays a most Important - vital - part is communications and providing enough spectrum to house something as big as an Olympic Games effort poses a unique problem: where to put it?

Where spectrum for commercial services is concerned, Australia sees some very limited activity in the low v.h.f. areas and lots of activity around 148-174, 400-420 and 450-510MHz. Basically, that's it. Now, from a commercial point of view. Sydney is easily the r.f. 'sewer' of Australia. Where r.f. is concerned, it's a topographical disaster area. No nearby mountains, but major undulations from one side to the other. So, where Melbourne may need three hilltop sites to cover the entire city and metropolitan area. Sydney needs more like 20 sites of the same or higher power.

Where all this is leading to is that the Olympics posed a unique problem: a need for several hundred available channels, but no suitable spectrum to place them. The answer, I'm afraid to say, is that part of the 430MHz amateur band will be used to house all Olympic Games radio traffic. Effective March 31 1999 to December 31 2000, amateurs within 250km of Sydney will have no access to the bottom of 430MHz, from 420 to 433MHz.

While the statement looks pretty draconian, you should understand that our 430MHz band is actually 30MHz wide, so the portion from 433 to 450MHz will be unaffected.

In Australia, we use a 5MHz duplex repeater split, with all outputs between 438 and 440MHz, meaning the repeater input frequencies are above the forthcoming 'no fly zone'.

What's more, the satellite service isn't affected, no simplex channels are taken up... in fact, the effect is pretty minimal.

What we do have there, is a lot of repeater links and one of the two 430MHz fast-scan ATV repeater input channels (one is 444.250MHz; the one on 426.250MHz will be 'off limits').

After giving the matter a good deal of thought (in my Editorial Comments column for the November issue) I have given the cautious nod to the proposed use of the band (not that I have any say in it at all, of course!) because of a few things. Firstly, the spectrum people guarantee the band's return to us on January 1st. 2001 - which effectively quashes our very real concerns for the band's immediate future. Second, I reckon a bit of cooperation with the 'Powers That Be' is a good thing and reflects well on us as a group. Third, if we don't smile and act graciously, they'll simply take if from us anyway, but with no suggestion of future cooperation.

The Olympic radio system sounds quite intriguing. What a shame we won't be able to listen to any of the traffic, though - it's all digital!

I ran the full message from the Australian Communications Authority (ACC) verbatim in the November issue of my magazine Radio and Communications. However, for PW readers my colleagues in the Broadstone office in Dorset have abstracted the main features of interest for you. (Sorry we didn't have room for it in full Chris. Editor).

So here it comes: "A message to Amateur Radio Operators from the Australian Communications Authority regarding the 2000 Olympic and Paralympic Games and the operation of the Olympic Radio Network (ORN)".

The principle focus of the meetings between the ACC, has been to develop radio frequency arrangements that will enable a high quality ORN with minimum negative impact. An important focus has been to ensure that any inconvenience caused to Amateurs due to the operation of the ORN within the range 421-432MHz is minimised, Both the Department of Defence and the ACA have confirmed that the ORN will cease operation on 31st December 2000.

The ORN will be a distinct trunked radio network especially created to support the staging of the Games. Telstra, has been contracted to implement the ORN and is now planning the installation and support of the network on behalf of the Sydney Organising Committee for the Olympic Games (SOCOG).

The SOCOG committee has selected a trunked land mobile system using Motorola's 'Astro' as the basis of the network. Astro is a four level f.m. QPSK digital trunked land mobile technology closely related to Motorola's SmartZone trunking system. SmartZone is a proven technology already providing the basis of the NSW Government Radio Network (GRN).

In order to adequately service the administrative, command, control and other functions central to the staging of the Games, the ORN will require a capacity of at least 200 channels.

Provisional planning and modelling is still being performed to determine exact channel limits, however the following arrangements are likely to be close to the final operating arrangements for the ORN. It will be in operation for the period 31st March 1999 to 31st December 2000 to accommodate the period of the Games and the extensive SOCOG lead up test event schedule, location of the ORN is expected to be confined to the Sydney basin, the spectrum to be used is bounded within the following frequency limits derived from 6.25kHz from the lower and upper channels planned:

Base receive 421.00625-421.98125MHz, paired with base transmit 428.0687-429.04375MHz, with a transmit/receive split of 7.0625MHz

Base receive 424:00625MHz to 426.81875MHz, paired with base transmit 429.08125MHz to 431.89375MHz, with a transmit/receive split of 5.075MHz.

Three blocks of frequencies will be used within the ORN. On any particular radio site, only channels from within the same block will be in use. This arrangement ensures that intermodulation products up to the seventh order are avoided in all blocks. However in one of the blocks, up to 15th order latermodulation products will be avoided. Channel width wilf

be 12.5kHz.

The Motorola Astro equipment to be used for the ORN is fully programmable over the range 403-433MHz and the hand-held and base transceivers can all transmit and receive on any channel in that

range. The transmit/receive sense of the ORN has also been chosen to further minimise the potential for interference. Motorola's Astro equipment is available in three frequency ranges, namely: 403-433MHz; 439-470MHz and 450-489MHz.

Of these three ranges, the range 403-433MHz is considered most suitable for operation of the ORN because the equipment can

be retuned for GRN use after the Games are over. Within this range the segments below 420MHz are already substantially occupied in Sydney by the GRN and other services. Therefore the only viable spectrum that will support the 200 channels or more required for the ORN is the upper range from 420-433MHz.

WIRELESS INSTITUTE OF AUSTRIA

The ACA release mentioned that the Wireless Institute of Australia's (WIA) President, Peter Naish VK2VPN, had been Involved in the discussions. So, I rang Peter at his home in Sydney and asked him to write a piece by way of introduction to the ACA story. Here's what he wrote:

The Olympic Radio
Network and the WIA: The
Olympic Games to be held in
Sydney in 2000 will be a most
spectacular event and the eyes
of the world will be focused on
it. The Sydney Organising
Committee for the Olympic

Games (SOCOG) and its many associated bodies have an awesome

task in preparing for the Games. The special requirements for this major event cover every aspect of human resources and modern technology.

With such a complex of people and facilities to manage; the SOCOG and other Olympic committees need a communications network which

is totally reliable with 100% availability throughout the area covered by the many Games events. Such a network is being established and one of the key components is the ORN.

In conjunction with Telstra - an Australian Tele-communications organisation - SOCOG have selected the Motorola 'Astro' trunked land mobile system for the ORN. This equipment

operates over a range of frequencies which includes the (Australian) Amateur Radio 70cm band. (In Australia) The 420 to 450MHz band is allocated to Radio Amateurs on a secondary basis with the agreement of the Department of Defence who have primary use of this part of the radio spectrum.

When the WIA heard of the plan to use frequencies in the 70cm band for the ORN, we contacted the Australian Communications Authority. ACA, to express our concern at the possible loss of this popular band. Reacting to the WIA's concern, the ACA arranged a series of meetings attended by the various parties to determine an arrangement whereby the needs of the ORN could be fully met with a minimum of disruption to the traditional use of the 70cm by Radio Amateurs. I am pleased to say that this objective will be achieved although there will be some restrictions placed on the Radio Amateur's use of the lower portion of our band during the period of the Games and the

> year proceeding them

As Radfo Amateurs we should feel proud that we can contribute

to the success of the Olympic Games in 2000. The temporary

loss of some of our privileges is a small price to pay for being seen to be part of the team. We have been recognised by SOCOG as a totally responsible body of citizens which enhances our reputation in Australian Society. The WIA in taking this initiative has once again shown the benefit of a national body capable of representing the needs of all Radio Amateurs at the highest levels.

Peter Naish, VK2BPN Federal President, Wireless Institute of Australia.

THE GOOD NEWS

The good news is that none of the arrangement will impact on European amateurs in any way of course - unless they're coming to VK to visit the games and plan to use low 430MHz irequencies! But I thought I'd tell you all about it this time to show how co-operation with government authorities can sometimes help us to resolve unanswered questions.

The 430MHz band in Australia has been under a very real cloud for years. Here we are, sitting smack dab on a 30MHz slab of the most desirable commercial spectrum there is, with just 13 000 or so active amateurs nationally to occupy it! Were we worried, with thousands of spectrumhungry commercial users fining up to pounce on the band? You bet we were!!

I need hardly remind you of what happened last year to the hapless amateurs in Guatemala, who lost any access whatever to the entire 430MHz band, quite literally overnight. They didn't even get a chance to say goodbye to the spectrum...!

Our amateur resources should be guarded and jealously protected from greedy commercial interests... but there are times when a little careful co-operation can reap handsome dividends!

I look forward to meeting up with you again next quarter. Until then, I wish you and yours the very best for a happy and safe Christmas and look forward to chatting again in 1999.

Please feel free to write or Email me, but please understand that I put Radio and Communications together on my own and sometimes simply don't have the chance to respond to mail as quickly as I might like to.

73 Chris VK3CE



MioScere

REPORTS & INFORMATION TO:

GRAHAM HANKINS G8EMX 11 COTTESBROOK ROAD ACOCKS GREEN BIRMINGHAM **B27 6LE**

graham@ghank.demon.co.uk

PACKET: G8EMX @ GB7SOL

THIS MONTH GRAHAM GREMX BRINGS YOU ALL THE UP-TO-DATE ATV NEWS ALONG WITH AN UPDATE OF THE 'INTERNATIONAL' ATV **CONTEST WHICH TOOK PLACE** ON 12 & 13 SEPTEMBER 1998 HIGH UP ON THE MENDIP HILLS.

ith the loss of the, now-closed, Granby Halls as a venue, the Leicester Amateur Radio Show in September was held at a fresh site - Castle Donington International Exhibition Centre. Among the regular exhibitors was the Leicester Repeater Group (LRG) so, before a major power failure plunged the place into near-darkness, I managed to pick up the LRG's latest newsletter, LENS and an update on the group's 1.3GHz Amateur TV repeater GB3GV

ATV repeater GB3GV is very much the work of keeper, David Payne G8OBP. Repeater transmit, receive and basic logic functions adopt fairly standard circuitry, but this repeater also transmits a cycling display of currently 16 colour pictures while in beacon mode. These have been scanned in from photos onto the hard disc and then loaded onto a 7Mb RAM disc for transmission.

The Leicester Repeater Group would like to see a lot. more ATV activity through GB3GV. Keeper Dave has many ideas for future additions. For example, a site camera, a v.c.r. facility, maybe a 10GHz input channel too. But all this takes

tîme and money, so an increase in repeater use by local ATV operators would make such an expansion easier to justify.

'INTERNATIONAL' ATV CONTEST

Boosting on-air activity is one of the objectives of an ATV contest and the most recent, the 'International', took place over the weekend September 12/13. Like all Amateur Radio contests, the objectives were to encourage activity on the ATV bands and see how antennas, transmitters and receivers performed.

After a two-year break, the Severnside ATV Group had




Fig.1: The huge array of antennas ready for contest action at ATV station G7ATV/P.

station G7ATV/P and provide a competing entry for the International contest. The Group had permission to occupy farm land high on the Mendip Hills, so during the few days before the contest, equipment was being checked and taken up to the site.

The Severnside Group was to operate on all ATV bands up to 10GHz, so an 'antenna farm' of 2m, 70cm, 24cm, 13cm beams and a 3cm dish became held aloft with a 'Versatower mobile mast. Two caravans and a petrol generator provided ground support for the transmitters, receivers, and reasonable 'creature comforts'

for contest operators Viv and Ivor Green (G1IXE and G1IXF), Ross Wilkinson GOWIR and Ian Bennett G6TVI.

By mid-day Saturday, antennas were being fitted and mast-head transmitters and preamps clamped into place. G7ATV/P would be using quadloop 21 element beams for 70cm, fed with maximum legal power giving 35kW of effective radiated power (e.r.p) with some sideband filtering; quadloop 48 element loop antennas for 24cm, fed by a 75W PA giving 8kW e.r.p; 25-element yagis on 13cm, fed with 800mW giving up to 60W e.r.p; and a single 60cm dish for 3cm, fed with TW giving almost 2kW e.r.p. To any passer-by, the operation had all the appearance of a major professional broadcaster or communications giant carrying out tests for a new transmission site!

> IN THE BEGINNING

The International **ATV Contest** began at 1900 hours UTC. After only a few minutes a local station called in and the Severnside ATV Group Contest station G7ATV/P was in

144MHz 'talk-back' microphone while Ivor, lan and Ross looked after the multitude of switching.

Lots of switching is involved. A contest vision transmission consists of a numerical group of four nonconsecutive digits which the receiving station has to resolve, then add together and reply with the sum (there is a tendency here to see 10 as 'ten' Instead of '1'). A different set of four digits is necessary for each band used. If the sum is correct, a valid exchange is logged. Scoring also involves signal strength (picture quality P1 to P5) and distance.

So, operators at contest station G7ATV/P had to establish initial contact on 144MHz, note callsign and location, time of establishing contact, establish first band (or only band) for a vision exchange and then note all this in the contest log sheet for the band, select correct four digits for the band to be used, rotate antennas and select appropriate transceive and receive, select transmit or receive function according to whatever had meanwhile been agreed as a first direction via the 144MHz link, then attempt an exchange in vision, send or accept a exchange report, make a note of that report and contest serial number on the log sheet. Then do everything the other way round!

As the ATV contest progressed into the evening, the 'elevation' adjustment on the 3cm dish proved its worth whenever G7ATV/P was attempting an exchange on 10GHz. Some stations that were unresolveable, even when the rotated direction was spot-on. became P5 (top quality) after just a couple of degrees of elevation or depression adjustment. Even though most of the equipment was 'homebrew', the only failure was a commercial 144MHz linear amplifier.

THE END IS NIGH

On Sunday, as the time approached the end of the contest, I counted that G7ATV/P had achieved eleven contacts on 10GHz, five on 2.3GHz, 18 on 1.3GHz and eight on 70cm. The contest was called the 'International' and, in previous years, G7ATV/P had 'worked' continental ATV stations in the early hours of the Sunday morning. But, none were apparent to the team this time.

The International ATV contest closed at 1300 UTC. The Group considered that their substantial efforts had been worthwhile because, apart from the G7ATV/P score, the station had provided pictures to parts of Wales and to home-based stations that never normally received an ATV signal. The team is now eagerly waiting to see the contest results.

WELL, THAT'S ALL FROM ME THIS TIME - AND FOR THIS YEAR! KEEP SENDING YOUR ATV NEWS AND REPORTS TO ME PLEASE, DETAILS AT THE TOP OF THE COLUMN. A HAPPY CHRISTMAS AND NEW YEAR TO EVERYONE, 73S AND, OF COURSE, P5!

Graham G8EMX

BROADCAST

REPORTS AND INFORMATION TO ME PLEASE.

PETER SHORE
C/O PW EDITORIAL OFFICES,
ARROWSMITH COURT,
STATION APPROACH,
BROADSTONE
DORSET
BH18 8PW

E-MAIL: petershore@pwpublishing.ltd.uk

THIS MONTH, PETER SHORE BRINGS YOU MORE NEWS ON THE BROADCAST BAND, THIS TIME INCLUDING SOME INTERESTING INFORMATION ON THE PEOPLE BEHIND WHAT YOU HEAR.

Il change please! The BBC went through one of its periodic personnel upheavals in September, this time involving the international radio arm, the World Service. Sam Younger, the Managing Director, was replaced at a couple of hours notice by Mark Byford, the Director of Regional Broadcasting and, according to press reports, a 'Birt apparatchik'. Younger, who had been head of World Service for the past three years, was reported as leaving 'to pursue other interests', a standard wordsmith-ed phrase that most people have interpreted as 'I was pushed'!

Whether the new incumbent will set about changing a whole lot at Bush

House remains to be seen. As this edition of PW goes to press, there is still no news on the fate of the German Service which has been threatened with closure despite its 2.5 million regular listeners in Europe. Detailed press coverage in the UK and Germany at the time of the German Service's 60th anniversary on 27th September has started some people thinking about a crusade to save this last remaining western European language service from the BBC.

As the world slides further towards economic recession, It is worth keeping an ear to the international services of countries which are particularly caught up such as Russia and Japan. It is an interesting exercise to compare coverage of the financial situation on these services with the domestic media in the UK - maybe there's even a secondary school project or a university thesis in there if you're of that age!

TROUBLED TIMES

As I write this article it looks as though the situation in the Former Yugoslavia is about to erupt, with the threat of Nato air strikes against the Serbian military. There seems to have been appalling atrocities committed, and it's not easy to work out exactly what's going on in that troubled part of the world. However, you can still hear Radio Yugoslavia from Belgrade, daily in English at 0430-0500 on 9.58 and 11.87MHz, 1830-1900 on 6.10 and 9.72MHz and at 2100-2130 on 6.10 and 6.185MHz.



Keep an ear on the BBC World Service frequency of 1296kHz. The transmitter is located at Orfordness on the East Coast and the antenna istightly focused on Eastern Europe, particularly Poland, the Czech Republic and so on. However, there are rumours that Merlin Communications, the company formed by the management buy-out of World Service transmission, is about to hire the transmitter out to foreign stations. A Belgian station, VT4, has been noted on 1296kHz with test transmissions, and these can only possibly have originated from the Orfordness sender.

It is unclear whether British law permits a foreign station to beam its programmes from the UK to an overseas target on the medium wave band (clearly it is possible on short wave - look at the relays for NHK Radio Japan, the Voice of America and so on from former BBC World Service sites), so an interesting situation could develop.

There is now quite a lot of down time on the 1296kHz transmitter following the cutbacks in direct transmission of most BBC World Service language services to central and eastern Europe, so anything could happen!

Radio Iraq International is on the air with English to Europe at around 2100 on variable 11.785MHz for an hour. There is a repeat of the broadcast at 0300 for the Americas on the same frequency which seems to carry all Iraq's international radio services including French at 2030 and German at 2000.

Another station with variable frequency usage is the Voice of Azerbaijan. The station has English at 1700 on variable 9.165MHz, followed by Russian on the same channel.

Radio Taipei International – formerly known as the Voice of Free China – is on the air with English (with some relays

continuing via WYFR in Florida, USA) at: 0200-0300 on 5.95, 9.68, 11.74, 11.825 and 15.345MHz; 0700-0800 on 5.95MHz; 1100-1200 on 7.445MHz; 1200-1300 on 9.61 and 7.13MHz; 2200-2300 on 17.75 and 15.6MHz.

HAPPY ANNIVERSARIES!

It's been a year of anniversaries for international broadcasters. Radio Norway International celebrated its 50th birthday by closing down its Englishlanguage service - all 30 minutes a week of it - at the beginning of October Radio Sweden had its 60th birthday party at an event in Stockholm on 26th October, and Radio New Zealand International reached its 50 year mark in September.

It's good to see that most of the elder statesmen of international radio are still in reasonable health, but I do wonder how many of them will be on the air in another 50 years. By then, the ionosphere on which short wave transmission relies may well be completely taken over by a US military project called HAARP. This aims to convert the Ionosphere into a 'virtual' military weapon by charging it with electromagnetic impulses which will allow signals to be bounced off the ionosphere at extra low frequencies to reach submarines deep in the oceans of the world. At the same time, there are over-the-horizon radar applications (remember the 'woodpecker' radar transmission pulses that affected the h.f. bands in the 1970s and 1980s?) to allow low flying missiles to be tracked.

Recent articles in the specialist US ecological press-reveal that HAARP went operational in the autumn, and the huge facility In Alaska is now developing applications to help the USA's Department of Defense. If you hear some strange noises, you'll know what they might be.

THAT'S ALL FOR THIS MONTH.
KEEP ME UP TO DATE WITH
WHAT YOU HEAR. GOOD
LISTENING.

73! Peter.

Voice of Russia in English to Europe:

TIME (UTC)	FREQUENCY (MHz)
1700-1800	9.765, 9.740
1800-1900	9.820, 9.775, 9.765, 9.740, 7.350, 7.290, 1494mw, 1143mw
1900-2000	9.865, 9.820, 9.775, 9.765, 9.740
2000-2100	7.440, 7.350, 7.290, 1494mw 11.980, 11.930, 9.820, 9.775,
	9.765, 9.710, 7.350, 1494mw,
	1323mw

NHK Radio Japan in English to Europe:

TIME (UTC)	FREQUENCY (MHz)
0000-0100	6.180, 6.155
0500-0600	7.230
0600-0700	5.975, 7.230
1700-1800	7.110
2100-2200	9.725

PRACTICAL WIRELESS INDEX VOLUME 74 JANUARY TO DECEMBER 1998

intennas In Action		Rally Origins by John Worthington GW3CO	64 Augu
		Readership Survey	41 Sept
ntenna Workshop · A Support For A Quarter-wave Vertical Antenna. D Pascoe GOBPS	72 Oct	So Thank You Mr Marconi, Grandad, Clive & The Vicar by Peter Norman GOPKS	34 Sept
rtenna Workshop - Discone Antennas Ray Fautley G3ASG	52 March	Taking A Peep - At The DX Cluster by John Heys G3800	48 Feb
tenna Workshop - Fresh look At The W3EDP Nine Band Antenna. John Heys G3BDQ	34 May	The 16th Annual Practical Wireless QRP Contest Rules by Neill Taylor G4HLX	38 June
ntenna Workshop - Gap Titan DX Multi-Band Vertical Antenna David Butler G4ASR	34 July	The Digital Debate	25 April
ntenna Workshop - Going To Ground, John Heys G3BDO ntonna Workshop - How to Design a.t.u.s on the L-Network, G Stancey G3MCK	42 Nov 42 Dec	The Story Of A Novice by Mark Hayries 2E0APH To Be The Best by Patrick Allely GW3KJW	50 Dec 60 April
Itenna Workshop - Is That Coax Any Good? Gerald Stancey G3MCK	52 June	Your Ticket To Success - Round-Up Of RAE Courses	20 Sept
htenna Workshop - Mast For Single-Handed Raising/Lifting, Peter McNally EI9GT	46 Aug	TOB TOROT IS SUCCESS - FINANCE OF ST. VILL SOUTGES	LO Obpi
tenna Workshop - Old Antennas That Still Work Well. Dick Pacoe GOBPS.	58 April	Features (Vintage)	
tenna Workshop - Pi-Matching, Ray Fautley G3ASG	24Sept		
ntenna Workshop - Surplus Satellite Dish for the Amateur Bands, David Butler G4ASR	38 Jan	A Century Of Amateur Radio Equipment by Phil Cadman G4JCP	25 May
The same News / Due do note / Labor		Codename GEE by Brian Kendal	24 July
ntenna News/Products/Intro		Daventry Experiment by Brian Kendal	54 April
In Et him 29 to 29 to 1, 29 Com 49 to		In War & Peace by John Warthington GW3C0I	18 May
Jan, 51-Mar, 33 May, 33 July, 23 Sept, 41 Nov.		Operating Abroad by Bruce Muscolino W6TDY	48 Sept 32 June
ex Topics		Over The Atlantic on 2m by Godfrey Hands PA3EUS Poldhu Cradle of DX by L.D. Davey-Thomas G3AGA	58 Dec
		Television Nostalgia by Larry Coalston G7TDJ	54 Nov
Jan, 57 Mar, 39 May, 40 July, 30 Sept, 45 Nov.		The A41 VHF Manpack Transceiver by Ben Nock G48XD	22 Jan
		The Coherer by Charles Miller	56 Dec
ntenna Features		The Harwell Box by Ben Nock G4BXD	64 Oct
		Walter's Wireless World by Walter Farrar	50 Feb
(Buster Antenna by Roy Ratcliffe GW3KZW	28 Sept	Wireless Comes To Britain by Ron Ponting	34 Mar
ters - Cutting The Edge by Ed Wetherhold W3NQ	36 July	Bariana	
aking Waves by C. Bryan Wells G3MND	360ec	Reviews	
ighty Wide Dipole by Brian Smith G0IER rimer's Here - Anterina Weather-Proofing by Billy Williamson GM8MMA	44 Nov	Alinco DJ-C5E Dual-Band Hand-Held by Dick Pascoe G08PS	38 Sept
VR - The Myths Minimised by Paul Essery	58 July 54 March	Alfinco DX-77 by Rob Mannion G3XFD	20 May
e VFL-FFL Antenna For 73kHz by Richard Q Marris G28ZQ (Project)	37 Feb	Garmin GPS111 by David Butler G4ASR	20 Man
The Ladder - Again by Allan Wightman	40 Jan	Hora C408 430MHz Transceiver by Dick Pascoe G0BPS	30 May
rtical Or Horizontal by Oick Bird G4ZU/F6IOC	36 May	icom IC-746 HF & VHF Transceiver by Richard Newton GORSN	32 Nov
		fcom IC-07E Hand-Held by Richard Newton GORSN	24 Aug
ook Reviews		Icom IC-T8 Tri-band Hand-Held by Richard Newton GORSN	37 April
		Kachina 505 DSP HF transceiver by Roger Cooke G3LDI	34 Feb
sic Radio by Ian Poole	16 April	Kenwood TH-G71E Dual-Band Hand-Held Transceiver by Richard Newton GORSN	52 Jan
2-GTZM by Ross Bradhaw	14 August	Kenwood TM-G707E Dual-Band Mobile Transceiver by Richard Newton GORSN	32 June
ster Than The Wind by Frank Large	12 Sept	Kenwood TS-5700G by Rob Mannion G3XFD	60 Nov 40 Dec
cent Rigs And Receivers by Dave Morgan GW4KYZ	12 August	MFJ Loop Antenna by John Goodalf GOSKR MFJ Versa Tuner II by John Goodalf GOSKR	24 Nov
onstructional		MFJ-1026 Noise Cancelling Signal Enhancer by Jack King G4EMC	56 Sept
		MFJ-2598 Antenna Analyser by Tex Swann G1TEX	40 Oct
Morse Practice Oscillator by David McBright	42 Oct	Pro-Am antennas and the MM-3401 magnetic mount by Rob Mannion G3XFD	30 Oct
Experimental Variometer by Dennis Wood G3EAY	44 Dec	RCP570 software for use with Kenwood TS-570D by Roger Cooke GORSN	45 July
on't Miss Out On Ten FM by Patrick Walton M1BNH	48 April	SGC SG-230 a.a.t.u by Richard Newton GORSN	18 July
Guard With A Photo-Electric Sentry by John Brown G4U8B	42 March	SGC-2020 HF Transceiver by Rob Mannion G3XFD	49 Aug
ifer Soldering by Walter Farrar G3ESP	56 July	Ten-Tec Kits: 1251 and 1202 by Clive Hardy G4SLU	33 Aug
e Draitwich Chronicles - The GW8DUP Edition by Ron Harris GW8DUP	36 Oct	Timewave DSP-599ZX Audio Filter by Rob Mannion G3XFD	28 Jan
e GDP-430 Hand-Held UHF Transceiver by Geoff Pike GloGDP Part2	2 48 May 3 45 June	Yaesu VX-1 Dual-Band Hand-Held by Richard Newton GORSN	31 Man
ee GDP-430 Hand-Held UHF Transceiver by Geoff Pike GIOGDP Part 3 p Band Tourer Revisited by John Hoban G3EGC	29 June	Show Guides Show Guides Show Guide	26
hat A Good Idea • a selection of reader's good Ideas:	29 Feb	Onow Gardos Onow Gardos Onow Gardo	70
	20100	The London Amateur Radio & Computer Show	
rrors & Updates		Origin 9, Sun J. Rob COVER's Time to Good Suning	49Marc
Guard With A P/E Cell & Carrying On The Practical Way	80 April	Bring & Buy - Rob G3XFD's Tips To Good Buying Floor Plan	49 Man
Canada de de la companya de la compa	oo cipiii	PW Special Offers Available At The London Show	48Marc
eatures		Show News	44 Mair
98 Results Of The Practical Wireless ORP Contest by Neill Taylor G4HLX	20 Nov	The Leicester Amateur Radio & Computer Show	
DXpedition To Les Minquiers by Phil Whitchurch G3SWH	64 April		
nateur Radio In China by Phil Whitchurch G3SWH	63 Dec	Floor Plan-	50 Nov
nateur Radio - The First 100 Years by Rob Micklewright G3MYM	20 Jan	How To Find It	53 Nov
Nsign Number Plates by Roger Hall G4TNT	20 Oct	Leicester 1998 - We'll See You There! By Rob Mannion G3XFD	52 Nov
ping With QRM by John Warthington GW3CDI	52 Feb	Show News	47 Nov
ound Level Communications by Roger Lapthorn G3XBM	58 August	Theon	
	27 April	Theory	
	84 Dec		
lex 98		Antonno in Action CIAID The State Administration Co. 15 CHAPTE	C 4 6 4
dex 98 remational Global Wireless Link-Up by Ben Clegg G7RER	48 Nov	Antenna in Action - SWR - The Myths Minimised by Paul Essery GW3KFE	
uide To Digital Radio dex 98 ternational Global Wireless Link-Up by Ben Clegg G7RER undy Island - A Beautiful Place And Radio's Allowed Too! by Colin Blunn G0IFM 96BDX - A Great Radio Holiday by John Podypiskis G0NP//LY1GI	48 Nov 56 August	Antennas in Action - Filters - Cutting The Edge by Ed Wetherhold	54 Man 35July 23 Feb
dex 98 ternational Global Wireless Link-Up by Ben Clegg G7RER	48 Nov		

PRACTICAL WIRELESS INDEX VOLUME 74 JANUARY TO DECEMBER 1998

	Part	Pg/Mth
Sources, 'Sinks' And Electromotive Forces by Geoff Billington G3EAE		45 Sept
Supercharged Recievers by Chris Macleod GM6TYX		52 July
Regulars		
Aussie Oracle		
66 June, 72 Sept. 80 Dec.		

Bargain Basement 76 Jan. 76 July 78 Ju

70 Feb, 83 Mar, 84 April, 76 May, 75 June, 76 July, 76 Aug, 75 Sept, 92 Oct, §8 Nov, 72 Dec.

Bits & Bites/Radio 'Scape by Mike Richards G4WNC 66 Jan, 56 Feb, 73 Mar, 74 April, 71 May, 71 June, 73 July, 72 Aug, 71 Sept, 89 Oct, 66 Nov.

Book Profiles 50 Jan. 42 Feb. 28 Mar, 44 April, 58 May, 54 June, 30 July, 40 Aug., 54 Sept. 62 Oct., 56 Nov., 48 Dec.

75 Jan. 66 Feb, 76 Mar, 79 April, 73 May, 73 June, 74 July, 75 Aug, 74 Sept. 91 Oct, 67 Nov, 83 Dec.

Carrying On The Practical Way by George Dobbs 63RJV 44 Feb, 38 Mar, 66 April, 55 May, 57 June, 48 July, 44 Aug, 52 Sept, 70 Oct, 29 Nov, 30 Dec.

Club Spotlight

12 Jan, 12 Feb, 16 Mar, 20 April, 14 May, 14 June, 14 July

Competitions

Garmin GPS Competition	41 April
Stripboard Magic computer program Competition	64 May
Subscribe & Win	17 April
Yaesu VX-1R worth £269 Competition	53 April

Data Diary/Data 'Scape

74 Jan, 75 March, 78 Dec

Editor's Keylines

by Rob Mahnion G3XFD 7 Jan.
7 Feb, 11 Mar, 11 April, 9 May, 9 June, 9 July, 9 Aug, 9 Sept, 9 Oct, 9 Nov, 9 Dec

Electronics in Action

18 Feb, 33 April, 23 June, 29 Aug, 57 Oct, 67 Dec

Focal Point

by Graham Hankins G8EMX

67 Feb, 78 April, 70 June, 74 Aug, 86,0ct, 82 Dec.

Free Gifts

HF 8and Plan Card	Nev
The Practical Wireless 1998 Year Planner	Jan
VHF Band Plan Card	Dec
Waters & Stanton 16-page Radio Communications Catalogue	Nov

HF Far & Wide

by Leighton Smart GWOLBI

64 Jan, 64 Feb; 71 Mar, 74 April, 70 May, 69 June, 70 July, 71 Aug, 69 Sept, 85 Oct, 64 Nov, 77 Dec

News '98

10 Jan. 10 Feb. 14 Mar. 14 April. 12 May. 12 June. 12 July. 12 Aug. 12 Sept. 14 Oct. 12 Nov. 12 Dec.

PW Book Store

80 Jan, 68 Feb, 88 Mar, 88 April, 80 May, 80 June, 80 July, 80 Aug. 80 Sept. 96 Oct. 72 Nov, 88 Dec.

Radio Diary

58 Jany 51 Feb, 62 Mar, 16 April, 60 May, 19 June, 61 July, 65 Aug, 47 Sept, 26 Oct, 36 Nov, 29 Dec.

Radio - Discover The Basics/Radio Basics

by Rob Mannion G3XFD

16 Jan, 27 Mar. 22 April 16 May 16 June, 16 July, 17 Aug, 17 Sept, 17 Oct, 14 Nov, 22 Dec

Part Pg/Mth

Receiving You/Letters

8 Jan, 8 Feb, 12 Mar; 12 April, 10 May, 10 June, 10 July, 10 Aug, 10 Sept, 10 Oct, 10 Nov, 10 Dec

Scene USA

by Ed Taylor WT3U 70 Jan, 76 April, 71 July, 87 Oct

Special Offers

AG2601 Audio Generator & SG4160 RF Signal Generator	28 August
Hora C408	19 Dec
Kenwood Oscilloscopes	27 June
Kenwood Power Supplies	24 May
MFJ-2598 Antenna Analyser	13 Oct
Motion Picture 1040-24 &PIC Pocket 1040-24	15 Feb
Temperature Controlled Soldering Units from Vann Draper	61 Oct
The Electronics Principles 5.0 software package	27 July

Special Prize Competitions

RIAT Competition	20 June
Ten-Tec 1251 & 1202 Competition	13 Oct

Star Buy/Book Of The Month

An RAE Students Notebook	96 Oct
Marine VHF Operations by Michael Gale	72 Nov
Practical Wireless Binders	88 April
Practical Wireless Binders	88 Dec
Radio Amateur Call Book COROM International & North American Listings	80 Sept
Radio Data Code Manual 35th Edition	80 June
Seeing By Wireless	80 July
The ARRL Handbook For Radio Amateurs	74 Feb
The UK scanning Directory Sixth Edition	80 May
The UK ScanningDirectory Sixth Edition	82 Jan
Understanding Basic Electronics	80August
World Radio TV Handbook 51st Edition	88March:

Valve & Vintage

by Ben Nock G48XD 54 Feb. 62 May, 62 Aug, 17 Nov.

Valve & Vintage

by Charles Miller 61 Jan. 70 April, 62 July, 75 Oct

Valve & Vintage

by Phil Cadman G4JCP 66:Mar, 62 June, 62 Sept, 52 Dec.

VHF Report

by David Butler G4ASR

68 Jan, 62 Feb, 69 Mar, 72 April, 68 May, 67 June, 68 July, 69 Aug, 67 Sept, 83 Oct, 62 Nov, 75 Dec.

What Is A?

by Ian Poole G3YWX	
Gunn Diode	18 June
IMPATT Diode	20 Aug
LED	42 April
Pin Diode	16 Feb
Tunnel Diode	25 Oct
Bipolar Transistor	20 Dec

Don't forget we have still available PW back issues for 1996 as well as 1990, 1991, 1992, 1993, 1994, 1995 1996 and 1997. But hurry as stocks are limited. To order back issues either use the Order Form on page 90 of this issue or telephone the Credit Card Hotline on (01202) 659930. Back issues for 1990 to 1995 are available for just £1 including P&P, all others are £2.30 including P&P.

Classified Ads

To advertise on this page see booking form.

Whilst prices of goods shown in advertisements are correct at the time of going to press, readers are advised to check both prices and availability of goods with the advertiser before ordering from non-current issues of the magazine.

Valves

VALVES GALORE Most valves available from stock. Otherwise obtained quickly. Please send SAE stating requirements or telephone. VALVE & ELECTRONIC SUPPLIES Chevet Books, 157 Dickson Road, Blackpool FV1 2FII

Tel: (01253) 751858 or Fax: (01253) 302979.

VALVES WANTED for cash: KT88, PX4, PX25, DA100, EL34, EL37, CV4004, ECC83, Valves must be Mullard/GEC, West European to achieve this price. Ask for free wanted list. Prompt and courteous service. Visitors please phone for an appointment (we are a very busy Export Warehouse), Billington Export Ltd. Billingshurst, West Sussex RH14 9EZ, Tel: (01403) 783519.

E-mail: BillingtonExportLtd@btinternet.com

VALVES:- OVER 50000 STOCKED Ham, Vintage, Military, Audio, SAE for FREE list to: Wilson Valves, (Jim Fish G4MH), 28 Banks Ave., Golcar, Huddersfield, West Yorks HD7 4LZ.

Tel: 01484 654650. Fax: 01484 655699. E-mail: wilsonvalves@surflink.co.uk Visa etc. Fast & personal service.

CASH FOR VALVES. ECC32 £10. ECC33/35 £6. ECC83/EF86 £3.50. KT66 £35. KT88 £55. EL34 £20. EL37 £18. PX4 £70. PX25 £130. GZ34 £8. GZ32 £8. DA100 £150. 4212£ £150. PT15 £10. Ask for free wanted list.

Colomor (Electronics) Ltd, Unit 5, Huffwood Trading Estate, Bookers Road, Billinghurst, W. Sussex RH14 9RZ. Tel: 01403 786559.

Fax: 01403 786560.

E-mall; giacomelli@colomor.demon.co.uk

TOP PRICES PAID

for all your valves, tubes, semi-conductors and ICs.

Langrex Supplies Ltd.

1 Mayo Road, Croydon
Surrey CR0 2QP.

TEL: 0181-684 1166. FAX: 0181-684 3056.

Computer Software & Hardware

PC SSTV-DATA Tx/Rx pack £35.95. Other PC/AMIGA SSTV/Packet Interfaces. SAE leaflets, Super Demo-Utils dfsk £1. Peter Lockwood G8SLB, 36 Davington Road, Dagenham RM8 2LR. TeVFax: 0181-595 0823.

For Sale

QUARTZ CRYSTALS 4kH-300MHz FM £1,50, Ceramic, SAW filters, TTL oscillators FM £2.50, New 16 page list. Q Electronic Design. Tel: 0181-391 0545.

Fax: 0181-391 5258.

TECHNICAL MANUALS, AR88, CR100, R210, HR0. £5 each. Circuits £1.50. Hundreds available. SAE list. Bentley, 27 De Vere Gardens, liford, Essex IG1 3EB. Tel: 0181-554 6631.

THE UK's LARGEST SOURCE for Vintage Service data, circuits and manuals from 1900 to the 1970s. Free brochure from Tudor Gwilliam-Rees, Savoy Hill Publications, 50 Meddon St, Bldeford, The Little White Town, North Devon, EX39 2EQ. Tel: 01237 424280. E-mail: tudor,gwilliam-rees@virgin.net Visa & Mastercard accepted.

JAPANESE TRANSMITTING TUBES and microwave semi-conductors for broadcasting, communication and industrial use. T. Yoshihara, Osaka, Japan. Fax: 816-338-3381.

WE BUY & SELL HAM GEAR New and used amateur equipment bought and sold, PX welcome. Ring Dave G3RCQ the gentleman dealer on: showroom (01708) 374043 or office 0956 854947.

Open 7 days 9am-10pm, 9 Troopers Drive, Harold Hill, Romford, Essex RM3 9DE.

THE RF-KIT CATALOGUE, send 2x 2nd class stamps or browse www.rf-kits.demon.co.uk Hands Electronics, Tegryn, Llanfyrnach, Pembs SA35 OBL. Tel 01239 698427.

NEW 'E-TYPE' 10-160 METRE TRAP DIPOLE. Will fit 28ft garden. Also full sized aerials, baluns, parts, info. S.A.E. Aerial Guide £2. G2DYM, Uplowman, Devon EX16 7PH.

Tel: 01398 361215 anytime.

WWII COMBINED OPERATIONS Q-code books, QAA-QZZ, 48 A4 pages, stiff cover £12 each inc P&P. Tel: 01398 361215 anytime.

SOLAR PANELS and wind powered battery chargers. Ideal for mobile or static use at remote locations. Tel: (01455) 213084.

E-mail: NDDDS@aol.com for a free catalogue.

2 X HRO £150 each ono. 1 x Braun T1000 CD £150 ono. 2 x Halicrafters £150 each ono. 1 x Barlow Wadley £350 ono. Various test equipment. All in good working order. Tel: 0141 8124214.

KENWOOD TS-440S Yaesu FT-290R, With assortment of ex-operator's equipment. £800 one for the lot. Tel: 01902 846330.

Wanted

WANTED FOR CASH Valve or solid state communication receivers Pre-1980, Preferably working and in good condition. Non working sets considered also domestic valve radios. Items of Government surplus wireless equipment and obsolete test equipment. Pre-1965 wireless and audio components and accessories, Pre-1975 wireless and TV books and magazines. Also, most valves wanted for cash. Must be unused and boxed. CBS, 157 Dickson Road, Blackpool, FY1 2EU. Tel: (01253) 751858 or Fax: (01253) 302979.

Miscellaneous

VALVE ENTHUSIASTS: Capacitors and other parts at attractive prices! Ring for free list, Geoff Davies (Radlo), Tel: (01788) 574774.

HEATHKIT UK DISTRIBUTOR Heathkit spare, service and educational products. Cedar Electronics, 12 Isbourne Way, Broadway Road, Winchcombe, Cheltenham, Glos GL54 5NS, Tel: (01242) 602402.

EARTHS EERIE NATURAL SOUNDS Listen with special scientific receiver. Self addressed envelope to: PO Box 694, Saint Helier, JE4-9PZ, Jersey, Channel Islands.

SHORT WAVE BROADCASTERS you can monitor reception in the target area: Government agencies you can control MF/HF receivers or transceivers worldwide from your tone phone using Radphone 200DX from www.pca.cc

Tel: +61 2 941 68799, Fax: +61 2 941 68761.

SEND A FIVER for a selection of Polyvaricons, ferrite aerials, FM aerials, 10mm coils. 30 items. D Edmunds, 2 Cedar Lodge Drive, Wolverton, Milton Keynes MK12 5ES. E-mail: glitchuntr@aol.com

Holidays

NORTH WALES HOLIDAYS – Caravan - bunkhouse - camping. Elevated rural site, two miles from beach, use of shack and antennas, open all year. Tynrhos, Mynytho, Pwilheli

Tel: 01758 740712.

Packet address: GW4VAG@GB7BAY#55.GBR.EU

DISCLAIMER

Some of the products offered for sale in advertisements in this magazine may have been obtained from abroad or from unauthorised sources. Practical Wireless advises readers contemplating mail order to enquire whether the products are suitable for use in the UK and have full after-sales back-up available. The publishers of Practical Wireless wish to point out that It is the responsibility of readers to ascertain the legality or otherwise of items offered for sale by advertisers in this magazine.

ADDED FARM FAR AL ACCIPIED ARA	Please photocopy this form if you prefer
ORDER FORM FOR CLASSIFIED ADS PLEASE WRITE IN The prepaid rate for classified advertisements is 42 pence per word (minimum 12 words), box number 70p extra. Semi centimetre (minimum 3cm). Please add 17.5% VAT to the total. All cheques, postal orders, PW Publishing Ltd. Advertisements, together with remittance, should be sent to the Classified Advertisement Dept. Station Approach, Broadstone, Dorset BH18 8PW. Tel: (01202) 659920, Fax: (01202) 659950	I BLOCK CAPITALS -display setting £13.90 per single column etc., to be made payable to practical Wireless, Arrowsmith Court,
Please insert this advertisement in the issue of Practical Wireless (if you do not spavallable issue of PW) for insertion/s. I enclose Cheque/P.O. for £ (42p per word, 12	ecify an issue we will insert it in the next minimum, please add 17.5% VAT to total).
Name:	
Address:	
transportation and the second state of the second s	
Telephone No.:	
Box Number @ 70p: Tick if appropriate	
Category heading:	

16 The Ridgeway, Fetcham, Leatherhead Surrey KT22 9AZ

Tel: 01372 372587 Fax: 01372 361421 Callers by appointment only.

Try us for:

Resistors - Capacitors - Switches - Semiconductors -Cable connectors etc.

Plus all those hard to find parts for the constructor.

Send or phone today for your catalogue

★ See us at the rallies ★

COMPONENTS AND AMATEUR RADIO EQUIPMENT PURCHASED

Robin G3NFV

Geoff G4ECF



Come and see us at a

Radio Fair

2 Chase Cottages

Tel: (01206) 213322

Fax: (01376) 561373

New Road

Aldham

CO6 3QT

Essex

OsziFox Probe

Suppliers of quality electronic thingies at very friendly prices.

CCD Cameras

B W board camera..... B/W cased camera from£50

4 channel switcher\$50

ALL MONEY, CHEQUES, POSTAL ORDERS, VISA & ACCESS ACCEPTED

TECHNICAL INFORMATION SERVICES


Midlinbank Farm, Ryelands, Strathaven ML10 6RD Tel: 01698 883334/884585 Fax: 01698 884825

PHONE NOW FOR YOUR FREE OUOTE We have the World's Largest Collection of

SERVICE MANUALS

Why not join Europe's fastest growing "Information Library Service"

Buy ANY Service Manual for £10.00 and return any manual no longer needed for a £5.00 credit. CALLWRITE NOW FOR FURTHER DETAILS. Initial joining fee of £65: Thereafter £20 yearly



Hurry up and purchase **Practical Wireless** Magazine

every month!

LAR COMMUNICATION CENTRE

Bradford Road, East Ardsley, Nr Wakefield WF3 2DN Tel: 0113-252 4586 Fax: 0113-253 6621

Approved dealers for Kenwood, AOR, Icom, Yaesu and many others. We sell amateur radio equipment, scanners, shortwave receivers, antennas and over 800 accessories. Books, PW and SWM, Our after sales service is second to none.

We are open Mon to Sat 9.30am to 5.30pm



Field Head Leconfield Road Leconfield, Beverley East Yorkshire HU17 7LU

Phone/Fax (01964) 550921

peter@linearampuk.u-net.com E-mail: Web site: http://www.linearampuk.u-net.com

See us at Picketts Lock 28-29th November Blue Hall, Block V

Finance available on all models

Quotations given on repayments from 9 months to 2 years (min. deposit 20%). Credit subject to status.

Alsa Interest-free credit on short

RANGER 811H 10-160m including WARE

800W CW O/P. £895.00

EXPLORER 1200 3-500ZG valves 10-160m including WARC Over IkW O/P CW

£1595.00

DISCOVERY 2m or 6m models Single 3CX800A7 valve 1500W coaxial relay

IkW O/P with 25W drive.

Deposit: £575

Example Deposit: £675 £1395.00

Repayments: 6.x £120/mth

term agreements

Example Deposit: £445 Repayments: 6 x £75/mth

Repayments: 6-x £170/mth



ERI4

TRADING AS

RIGS OF



CREDIT CARDS *

G3RCQ & SON

Send SAE for full list. WANTED for cash any equipment old or new.

www.g3rcg.co.uk

9 Troopers Drive, Romford, Essex. Tel: (01708) 374043 OFFICE: 0956 854947 • PAGER: 01523 133511 • E-mail: g3rcq@easynet.co.uk

Our showroom is your local rally. WE SUPPLY NEW RIGS AS WELLI

The books listed have been selected as being of special interest to our readers. They are supplied direct to your door. Many titles are overseas in origin.

ook Store

FREE POST & PACKING ON BOOKS MARKED *



Get yourself organised with this month's binder offer.

We're offering you the chance to buy the perfect solution to that heap of PW magazines that just keeps on growing on the floor. And the solution quite simply comes in the shape of the PW Binder.

The binders are produced in heavy duty card, coloured in a smart navy blue with the PW logo printed in gold lettering on both the front and the spine. Each binder comes complete with a set of year labels and binding bars and will comfortably hold a year's worth of magazines.

If you order your PW binder this month you'll save money on the postage as we are offering them for just £5 each plus £1 P&P (UK & overseas) or £5 each plus £2 P&P for more than one binder.

So, get those magazines organised! - Place your order today!

Offer open until 31st December 1998.

order please either use the form on page 90 or call the Credit Card Hotline on (01202) 659930 and quote PW12.

Scanning **LISTENING GUIDES** AN INTRODUCTION TO SCANNERS AND SCANNING BP311, I, D. Poole. SCAN 98 (PWP) SCANNER BUSTERS 2. D.C. Poole SCANNERS 2 INTERNATIONAL Peter Rouse GUIDKD. 48 pages £3.95 AIR BAND RADIO HANDBOOK 61% Edition, David J. Smith. 100 nages £6.00 AIR BAND FAULD HANDED ON OUR Edition. Deavis 5- Smith. AIRCRAFT RADIO FREQUENCIES & GUDE BOOK 2nd Edition 95 pages AIR TRAFFIC CONTROL 7th Edition. Graham Duke. 112 pages €5.99 . 261 pages £10.95 112 pages £8.99 SCANNERS 3 PUTTING SCANNERS INTO PRACTICE 4th Revision. Peter Rouse. . . 271 pages £10.95 SCANNING SECRETS, Mark Francis. CALLSIGN 98. 156 pages £8.95 UK SCANNING DIRECTORY 6th Edition CIVIL AIRLINER RECOGNITION, 5th Edition, Peter R. March. 128 pages £8 99 540 pages £18.50 AMATEUR RADIO UNDERSTANDING ACARS **Amateur Television** 3rd Edition, Aircraft Communications Addressing and Reporting System, Ed Flynn, 180 pages (29.95) AN INTRODUCTION TO AMATEUR TELEVISION. Mike Wooding G6IQM & Trevor Brown G8CJS. SLOW SCAN TELEVISION EXPLAINED. Mike Wooding G8IQM THE AMATEUR TV COMPENDIUM, Mike Wooding GRIQM 104 pages £3.50 Antennas & Transmission Lines 25 SIMPLE INDOOR AND WINDOW AERIAL S BP136. E.M. Noll... 25 SIMPLE SHORT WAVE BROADCAST BAND AERIALS BP132. E.M. Noll... GUIDE TO WORLDWIDE WEATHERFAX SERVICES. 18th Edition, 50 pages £1,75 .54 pages £1.75 160 pages £15.00 ANTENNA EXPERIMENTENS GUIDE INSUBI. PETER COURSISS. ANTENNA IMPEDANCE MATCHING (ARBLI, Wiltred N. Caron, ANTENNA FOR VHF AND UHF BP301. I.D. Poole. 195 pages £15.50 104 pages £4.95 ANTENNAS PUR VIPE AND OFF BEST TO FORE DXTV FOR BEGINNERS, Simon Harner. 394 pages £15.50 PR 95 ANTENNA TOOLKIT (Inc. CD-ROM), Joseph J. Carr. . 214 pages £25.00 £3,95 GUIDE TO WORLDWIDE TV TEST CARDS. 60 pages THIS IS BBC TV FIRST 30YRS OF TV GRAPHICS. Keith Harner & Garry Smith. 38 pages ARRL ANTENNA BOOK 18th Edition E4 95 ARRL ANTENNA COMPENDIUM Volume One . 175 pages £10.50 £4.95 ARRI, ANTENNA COMPENDIAM VOIGNE TWO. ARRI, ANTENNA COMPENDIAM Volume Two. ARRI, ANTENNA COMPENDIAM Volume Three, Edited by Jerry Hall KITD. ARRI, ANTENNA COMPENDIAM Volume Four. 208 pages £10.50 . 236 pages £11.50 Frequency Guides ARRL ANTENNA COMPENDIUM Volume Five. 1998 SUPER FREQUENCY LIST CD-ROM, Joerg Klingenfuss. BEAM ANTENNA HANDBOOK, W.I. Orr W6SAI & S.D. Cowan W2LX. BUILDING & USING BALUNS Jerry Sevick. 125 pages £18.95 CUBICAL OUAD ANTENNAS 3rd £dition, William Orr W6SAI and Stuart Cowan W2LX... 110 pages £8.95 3.95 PASSPORT TO WORLD BAND RADIO 1899. 528 pages £15,50 SHORTWAYE INTERNATIONAL FREQUENCY GUIDE 176 pages £12.95 VHF-UHF SCANNING FREQUENCY GUIDE Bill Laver 192 pages £12.95 HF ANTENNA COLLECTION (RSGB). Edited by Erwin David G4LQ1. 233 pages £10.99 322 pages £14.65 MORE OUT OF THIN AIR IPWPI. 112 pages £6.95 BUYING A USED SHORT WAVE RECEIVER 3rd Edition (Booklet), F. Osterman 23 pages 62.95 PRACTICAL ANTENNAS FOR NOVICES, John Heys (3800). PRACTICAL ANTENNA HANDBOOK 3rd Edition, (inc. software) Joseph J. Carr. 52 pages £6.30 POP WENT THE PIRATES Keith Skues. . 100 pages £8.95 POP WENT THE FIRATES AGIN SAUBS. A14 pages £26.95 *SHORT WAVE COMMUNICATIONS Pater Rouse GUIDKD. 187 pages £4.50 SHORT WAVE RADIO LISTENING FOR BEGINNERS 174 pages £1.3.95 RADIO AMATEUR ANTENNA HANDBOOK, W.I. Orr W6SAI & S.D. Cowan W2LX.......... 188 pages E8.50 RECEIVING ANTENNA HANDBOOK, Joe Carr. . 189 pages £17.50 SIMPLE, LOW COST WIRE ANTENNAS FOR RADIO AMATEURS SHORTWAVE RECEIVERS PAST & PRESENT (NEW 3rd Edition) W.I. Orr W6SAI & S.D. Cowan W2LX. VERTICAL ANTENNAS, W.I. Orr W6SAI & S.D. Cowan W2LX. W1FB'S ANTENNA NOTEBOOK (ARRL). Doug DeMaw W1FB. .150 pages £25.95 188 pages £8.95 THE COMPLETE SHORT WAVE LISTENER'S HANDBOOK New 5th Edition Andrew Yarter 192 pages £8.95 123 pages £8.00: Beginners (inc RAE) AN INTRODUCTION TO AMATEUR RADIO - New Edition Ian Pople G3YWX . 150 pages £4.99 BASIC RADIO & ELECTRONIC CALCULATIONS. Ray Petry GODAT DIARY OF A MARITIME RADIO OFFICER, Ross Bradshaws ELECTRONICS AFLOAT. Tim Bartlett. 92 pages £11.95 GMDSS EDITIONS MARINE SSB OPERATION, Michael Gale. 96 pages £11.95 GMDSS EDITIONS MARINE VHF OPERATION, Michael Gale. 48 pages £7.96 GMDSS FOR SMALL CRAFT, Alan Clemmeters. 94 pages £11.95 160 pages £13.95 AN RAE STUDENTS NOTEBOOK, Bob Griffiths G7NHB HOW TO PASS THE RADIO AMATEURS' EXAMINATION (RSGB) Clive Smith G4FZH and George Benbow G3HB. THE NOVICE RADIO AMATEURS EXAMINATION HANDBOOK (BP375) THE RADIO AMATEURS' QUESTION & ANSWER REFERENCE MANUAL Satellite Fifth Edition, Ray Petri GOOAT. 208 pages £13.95 AN INTRODUCTION TO SATELLITE COMMUNICATIONS BP326,F. A. Wilson, 2. 1991 1 - 4 - 230 pages 65.95 RADIO AMATEURS EXAMINATION/END OF COURSE TEST PAPERS. Ray Pétri GOOAT. 104 pages £13.95 RAE MANUAL (RSGB). New Revised Edition, G.L.Benbow G3HB. 127 pages £12.75 RAE REVISION NOTES (RSGB). G.L.Benbow G3HB. THE NOVICE LICENCE STUDENT'S NOTEBOOK, John Case GW4HWR. 92 pages £5.25 124 pages £5.00 NEWNES GUIDE TO SATELLITE TV Derek Stephenson. SATELLITE HANDBOOK (ARRL) New Edition Martin Davidott K2UBC. SHORTWAYE RADIO LISTENING FOR BEGINNERS, ANN Louise McCormick KASKGI. TRAINING FOR THE NOVICE LICENCE. A MANUAL FOR THE INSTRUCTOR (RSGB) 176 pages £13.95

John Case GW4HWR

WIFB'S HELP FOR NEW HAMS (ARRLI. Doug DaMaw WIFB.

155 pages £8.95

Callbarta		
Callbooks		
JOINT INT/N AMERICAN CALLBOOK CO ROM		£40.00
RSGB CALLSEEKER CD ROM 1999. RSGB YEARBOOK 1998 EDITION, Edited by Brett Rider G4FLQ		£14.50
RSGB YEARBOOK 1999 EDITION.		£14.50
Computing		
AN INTRODUCTION TO THE WORLDWIDE WEB FOR PC AND MAC USERS, (8P390) DIC 8/O. Bishop	148 pages	€6.99
ELECTRONIC PROJECTS FOR YOUR PC BP320, R.A. Penfold		
GETTING THE MOST FROM YOUR PC HARD DISK BP280		£3.95
HOW TO EXPAND, MODERNISE AND REPAIR PCs AND COMPATIBLES BP271		
R, A, Penfold. INTERFACING PCs AND COMPATIBLES BP272. R. A. Penfold.		£ 5.99
MS OFFICE ONE STEP AT A TIME (BP402)	. 77 pages	E5.95
MS WORKS FOR WINDOWS 95 EXPLAINED BP405. NEWNES COMPUTER ENGINEER'S POCKET BOOK Third Edition.	, 175 pages	€5.95
Michael Tooley	. 256 pages	£12.95
PERSONAL COMPUTERS IN THE HAM SHACK (ARRL).		
THE INTERNET AND WORLD WIDE WEB EXPLAINED. J. Shelley		
WINDOWS '98 EXPLAINED (BP456), N. Kantaria & P. Oliver,	160 pages	€6.99
WINDOWS 198 - HAND DISK & FILE MANAGEMENT, (BP455) J. Gatendy.	, 160 pages	€6.99
EMC		
INTERFERENCE HANDROOK William R. Nelson WASFQG		
THE RADIO AMATEUR'S GUIDE TO EMC (ASGB). Robin Prop-Jones G3JWI.	. 117 pages	F9195
Historical	***	44.5
1934 OFFICIAL SHORT WAVE RADIO MANUAL. Edited by Hugo Gernsback.		
COMMUNICATIONS RECEIVERS - THE VACUUM TUBE ERA. R.S. Moore	141 pages,	£17 95
CRYSTAL SET BUILDING & MORE (Inc Newsletters Vol 6 & 7 of Xial Set Society)		
DOUBLE TESLA OUDIN COIL	24 pages	€3.95
EXPERIMENTAL TELEVISION (1932)		
HEATHKIT - A GUIDE TO AMATEUR RADIO PROJECTS: C. Penson HENLEYS 222 RADIO CIRCUIT DIAGRAMS (1924)		
HOW TO BUILD YOUR RADIO RECEIVER (A4) (Popular Hadio Handbook No. 1)	. 100 pages	£6.95
RADIO TESLA - THE SECRET'S OF TESLA'S RADIO AND WIRELESS POWER SECRETS OF HOMEBUILT REGENERATIVE RECEIVERS (Rockey)		
* SEEING BY WIRELESS - THE STORY OF BAIRD TELEVISION, Ray Herbert	. 27 pages	
TESLA COIL		£3.95
TESLA THE LOST INVENTIONS. THE XTAL SET SOCIETY NEWSLETTER, Volume 1 & 2 Combined, Phil Anderson WOXI		
THE CRYSTAL SET HANDBOOK & VOL. 3 XTAL NEWSLETTER, Phil Anderson WOXI		
THE XTAL SET SOCIETY NEWSLETTER, Volume 4, Phil Anderson WOXI THE CRYSTAL SET HANDBOOK & VOL. 5 XTAL NEWSLETTER, Phil Anderson WOXI		
THE TESLA HIGH FREQUENCY COIL (1910)	120 pages	€6.95
CRYSTAL RADIO HISTORY, FUNDAMENTALS AND DESIGN, P.A. Kinzie		
VISION BY RADIO (1925) (Jeniun)	140 pages	£7.85
WIRELESS FOR THE WARRIOR VOL. 1 (Wireless Sets 1 881. WIRELESS FOR THE WARRIOR VOL. 2 (Hardback - Standard Sets of World War III)		
	. 430 pages	£30.00
Maps & Log Books	***	An He
AMATEUR RADIO LOGBOOK (RSGB)		
NORTH ATLANTIC ROUTE CHART	. 740 x 520mi	m £8.50
OTH LOCATOR MAP OF EUROPE. New Edition		
RECEIVING STATION LOG BOOK (RSGB),	. 980 x 6 80 กา	
	. 980 x 6 80 m . 60 pages	m£7.00
RECEIVING STATION LOG BOOK (RSGB), 1	. 980 x 6 80 m . 60 pages	m £7.00 £3.75
RECEIVING STATION LOG BOOK (RSGB), RSGB PREFIX GUIDE.	. 980 x 6 80 m . 60 pages . 32 pages	E3.75 E5.75,
RECEIVING STATION LOG BOOK (RSGB), RSGB PREFIX GUIDE. Morse SECRETS OF LEARNING MORSE CODE Mark Francis Microwaves	. 980 x 680m; . 60 pages . 32 pages . 84 pages	£7.00 £3.75 £5.75,
RECEIVING STATION LOG BOOK (RSGB), RSGB PREFIX GUIDE. Morse SECRETS OF LEARNING MORSE CODE Mark Francis. Microwaves AN INTRODUCTION TO MICROWAVES (BP312), F.A. Wilson.	. 980 x 680mm . 60 pages . 32 pages . 84 pages	£3.75 £5.75, £6.95
RECEIVING STATION LOG BOOK (RSGB), RSGB PREFIX GUIDE. MOrse SECRETS OF LEARNING MORSE CODE Mark Francis Microwaves AN INTRODUCTION TO MICROWAVES IBP312I, F.A. Wilson ARRL UHF/MICROWAVE EXPERIMENTER'S MANUAL. Various Authors,	. 980 x 680m; . 60 pages . 32 pages . 84 pages . 134 pages . 446 pages	£3.75 £5.75, £6.95 £3.95 £15.50
RECEIVING STATION LOG BOOK (RSGB), RSGB PREFIX GUIDE. Worse SECRETS OF LEARNING MORSE CODE Mark Francis Microwaves AN INTRODUCTION TO MICROWAVES IBP312), F.A. Wilson ARRL UHFMICROWAVE EXPERIMENTER'S MANUAL Various Authors, ARRL UHFMICROWAVES PROJECT MANUAL (ARRL). MICROWAVE HANDBOOK - COMPONENTS & OPERATING VOL 1 (RSGB),	. 980 x 680m; . 60 pages . 32 pages . 84 pages . 134 pages . 466 pages . 400 pages . 110 pages	E3.75 E5.75, E6.95 E3.95 E15.50 E15.50 E10.50
RECEIVING STATION LOG BOOK (RSGB), RSGB PREFIX GUIDE. MOrse SECRETS OF LEARNING MORSE CODE Mark Francis. Microwaves AN INTRODUCTION TO MICROWAVES (BP312), F.A. Wilson ARRL UHF-MICROWAVE EXPERIMENTER'S MANUAL Various Authors, ARRL UHF MICROWAVES PROJECT MANUAL (ARRL). MICROWAVE HANDBOOK - COMPONENTS & OPERATING VOL 1 (RSGB), MICROWAVE HANDBOOK - CONSTRUCTION & TESTING VOL 2 (RSGB).	980 x 680m; 50 pages 32 pages 84 pages 134 pages 46 pages 400 pages 110 pages	£3.75 £5.75, £6.95 £3.95 £15.50 £15.50 £15.50 £15.75
RECEIVING STATION LOG BOOK (RSGB), RSGB PREFIX GUIDE. MOrse SECRETS OF LEARNING MORSE CODE Mark Francis Microwaves AN INTRODUCTION TO MICROWAVES (BP312), F.A. Wilson ARRL UHF-MICROWAVE EXPERIMENTER'S MANUAL Various Authors, ARRL UHFIMICROWAVES PROJECT MANUAL (ARRL). MICROWAVE HANDBOOK - COMPONENTS & OPERATING VOL 1 (RSGB),	. 980 x 680mi . 60 pages . 32 pages . 84 pages . 134 pages . 446 pages . 400 pages . 120 pages . 120 pages	£3.75 £5.75, £6.95 £3.95 £15.50 £15.50 £15.50 £15.75
RECEIVING STATION LOG BOOK (RSGB), RSGB PREFIX GUIDE. MOrse SECRETS OF LEARNING MORSE CODE Mark Francis. Microwaves AN INTRODUCTION TO MICROWAVES (BP312), F.A. Wilson ARRL UHF-MICROWAVE EXPERIMENTER'S MANUAL Various Authors, ARRL UHF MICROWAVES PROJECT MANUAL (ARRL). MICROWAVE HANDBOOK - COMPONENTS & OPERATING VOL 1 (RSGB), MICROWAVE HANDBOOK - CONSTRUCTION & TESTING VOL 2 (RSGB) MICROWAVE HANDBOOK - BANDS & EQUIPMENT VOL 3 (RSGB).	. 980 x 680mi . 60 pages . 32 pages . 84 pages . 134 pages . 446 pages . 400 pages . 120 pages . 120 pages	£6,95 £3.75 £5.75, £6,95 £3.95 £15.50 £15.50 £15.75 £15.75
RECEIVING STATION LOG BOOK (RSGB), RSGB PREFIX GUIDE. Morse SECRETS OF LEARNING MORSE CODE Mark Francis Microwaves AN INTRODUCTION TO MICROWAVES IBP312I, F.A. Wilson ARRL UHF-MICROWAVE EXPERIMENTER'S MANUAL Various Authors, ARRL UHF MICROWAVE PROJECT MANUAL (ARRL). MICROWAVE HANDBOOK - COMPONENTS & OPERATING VOL 1 (RSGB), MICROWAVE HANDBOOK - CONSTRUCTION & TESTING VOL 2 (RSGB) MICROWAVE HANDBOOK - BANDS & EQUIPMENT VOL 3 (RSGB). OR BUY ALL 3 FOR Operating & Handbooks	980 x 680m; 60 pages 32 pages 32 pages 446 pages 446 pages 440 pages 110 pages 120 pages 140 pages 140 pages	£6,95 £3.75, £6,95 £3.95 £15.50 £15.50 £15.50 £15.75 £15.75 £34.00
RECEIVING STATION LOG BOOK (RSGB), RSGB PREFIX GUIDE. MOrse SECRETS OF LEARNING MORSE CODE Mark Francis. Microwaves AN INTRODUCTION TO MICROWAVES (BP312), F.A. Wilson ARRL UHF-MICROWAVE EXPERIMENTER'S MANUAL Various Authors, ARRL UHF MICROWAVES PROJECT MANUAL (ARRL). MICROWAVE HANDBOOK - COMPONENTS & OPERATING VOL 1 (RSGB), MICROWAVE HANDBOOK - CONSTRUCTION & TESTING VOL 2 (RSGB) MICROWAVE HANDBOOK - BANDS & EQUIPMENT VOL 3 (RSGB).	980 x 680m; 60 pages 32 pages 32 pages 440 pages 440 pages 440 pages 120 pages 140 pages 520 pag	£6.95 £3.75, £6.95 £3.95 £15.50 £15.50 £15.75 £15.75 £15.75 £34.00
RECEIVING STATION LOG BOOK (RSGB). RSGB PREFIX GUIDE. MIORSE SECRETS OF LEARNING MORSE CODE Mark Francis MICROWAVES AN INTRODUCTION TO MICROWAVES IBP312I, F.A. WIIsan. ARRL UHFIMICROWAVE EXPERIMENTER'S MANUAL Various Authors. ARRL UHFIMICROWAVE PROJECT MANUAL (ARRL). MICROWAVE HANDBOOK - CONSTRUCTION & TESTING VOL 1 (RSGB). MICROWAVE HANDBOOK - CONSTRUCTION & TESTING VOL 2 (RSGB). MICROWAVE HANDBOOK - BANDS & EQUIPMENT VOL 3 (RSGB). OR BUY ALL 3 FOR Operating & Handbooks ALL ABOUT HAM RADIO, Harry Heims AMATEUR RADIO OPERATING MANUAL (RSGB). Ray Eckersley G4FTJ, ARRL HANDBOOK 1999 76th Edition.	980 x 680m; 60 pages 32 pages 32 pages 84 pages 446 pages 400 pages 110 pages 120 pages 140 pages 380 pages	E7.00 E3.75 E5.75, E6.96 E3.95 E15.50 E15.50 E15.50 E15.75 E15.75 E34.00 E16.50 E12.23 E24.00
RECEIVING STATION LOG BOOK (RSGB), RSGB PREFIX GUIDE. MOrse SECRETS OF LEARNING MORSE CODE Mark Francis Microwaves AN INTRODUCTION TO MICROWAVES IBP312I, F. A. Wilson ARRL UHFIMICROWAVE EXPERIMENTER'S MANUAL Various Authors, ARRL UHFIMICROWAVES PROJECT MANUAL (ARRL). MICROWAVE HANDBOOK - COMPONENTS & OPERATING VOL 1 (RSGB), MICROWAVE HANDBOOK - CONSTRUCTION & TESTING VOL 2 (RSGB), MICROWAVE HANDBOOK - BANDS & EQUIPMENT VOL 3 (RSGB) OR BUY ALL 3 FOR Operating & Handbooks ALL ABOUT HAM RADIO, Harry Heims AMATEUR RADIO OPERATING MANUAL (RSGB), Ray Eckersley G4FTJ,	980 x 680m; 60 pages 32 pages 32 pages 44 pages 446 pages 400 pages 110 pages 140 pages 249 pages 249 pages 380 pages 380 pages	E7.00 E3.75 E5.75, E6.95 E3.95 E15.50 E15.50 E15.75 E15.75 E34.00 E16.50 E12.23 E24.00 E30.00
RECEIVING STATION LOG BOOK (RSGB). RSGB PREFIX GUIDE. Morse SECRETS OF LEARNING MORSE CODE Mark Francis Microwaves AN INTRODUCTION TO MICROWAVES IBP312I, F.A. Wilson ARRL UHF-MICROWAVE EXPERIMENTER'S MANUAL Various Authors. ARRL UHF-MICROWAVE EXPERIMENTER'S MANUAL Various Authors. ARRL UHF-MICROWAVE PROJECT MANUAL (ARRL). MICROWAVE HANDBOOK - CONSTRUCTION & TESTING VOL 1 (RSGB). MICROWAVE HANDBOOK - BANDS & EQUIPMENT VOL 3 (RSGB). OR BUY ALL 3 FOR Operating & Handbooks ALL ABOUT HAM RADIO, Harry Helms AMATEUR RADIO OPERATING MANUAL (RSGB). Ray Eckersley G4FTJ, ARRL HANDBOOK 1999 Test Edition. ARRL HANDBOOK 1999 ON CD-ROM ARRL OPERATING MANUAL NEW EDITION. COMPLETE DX'ER BOD Locher	980 x 680m; 60 pages 32 pages 32 pages 84 pages 146 pages 400 pages 110 pages 140 pages 140 pages 140 pages 140 pages 140 pages 249 pages 380 pages 380 pages 242 pages 244 page	E7.00 E3.75 E5.75, E6.95 E15.50 E15.50 E15.75 E15.75 E15.75 E34.00 E12.23 E24.00 E30.00 E18.50 E9.50
RECEIVING STATION LOG BOOK (RSGB), RSGB PREFIX GUIDE. Morse SECRETS OF LEARNING MORSE CODE Mark Francis Microwaves AN INTRODUCTION TO MICROWAVES IBP312I, F.A. Wilson ARRL UHF-MICROWAVE EXPERIMENTER'S MANUAL Various Authors, ARRL UHF-MICROWAVES PROJECT MANUAL (ARRL). MICROWAVE HANDBOOK - COMPONENTS & OPERATING VOL 1 (RSGB), MICROWAVE HANDBOOK - BANDS & EQUIPMENT VOL 3 (RSGB). OR BUY ALL 3 FOR Operating & Handbooks ALL ABOUT HAM RADIO, Harry Heims AMATEUR RADIO OPERATING MANUAL (RSGB), Ray Eckersley G4FTJ, ARRL HANDBOOK 1998 ON CD-ROM ARRL OPERATING MANUAL NEW EDITION. COMPLETE DX'ER. Bob Locher DISCOVERING DX'IN 2 Iznd Edition!John Zondfo.	980 x 680m; 60 pages . 32 pages . 32 pages . 84 pages . 446 pages . 400 pages . 110 pages . 120 pages . 140 pages . 249 pages . 249 pages . 249 pages . 420 pages . 420 pages . 420 pages . 420 pages . 90 pages . 90 pages .	£7.00 £3.75 £5.75, £6,96 £3.95 £15.50 £15.50 £15.50 £15.75 £15.75 £34.00 £18.75 £34.00 £30.00 £18.50 £9.50 £7.50
RECEIVING STATION LOG BOOK (RSGB). RSGB PREFIX GUIDE. Morse SECRETS OF LEARNING MORSE CODE Mark Francis Microwaves AN INTRODUCTION TO MICROWAVES IBP312I, F.A. Wilson ARRL UHF-MICROWAVE EXPERIMENTER'S MANUAL Various Authors. ARRL UHF-MICROWAVE EXPERIMENTER'S MANUAL Various Authors. ARRL UHF-MICROWAVE PROJECT MANUAL (ARRL). MICROWAVE HANDBOOK - CONSTRUCTION & TESTING VOL 1 (RSGB). MICROWAVE HANDBOOK - BANDS & EQUIPMENT VOL 3 (RSGB). OR BUY ALL 3 FOR Operating & Handbooks ALL ABOUT HAM RADIO, Harry Helms AMATEUR RADIO OPERATING MANUAL (RSGB). Ray Eckersley G4FTJ, ARRL HANDBOOK 1999 76th Edition. ARRL OPERATING MANUAL NEW EDITION. COMPLETE DX'ER & BOL Locher DISCOVERING DXING (2nd Edition). John Zondfo HAM RADIO MADE EASY (ARRL). Steve Ford HINTS AND KINKS FOR THE RADIO O AMATEUR.	980 x 680m; 60 pages 32 pages 32 pages 440 pages 440 pages 110 pages 120 pages 140 pages 420 pages 249 pages 249 pages 204 pages 204 pages 204 pages 90 page	C5.75, C6.95 C15.50, C10.50 C15.75, C10.50 C15.50 C15.50 C15.50 C15.50 C15.75, C15.75, C15.75
RECEIVING STATION LOG BOOK (RSGB), RSGB PREFIX GUIDE. Morse SECRETS OF LEARNING MORSE CODE Mark Francis Microwaves AN INTRODUCTION TO MICROWAVES IBP312I, F.A. Wilson ARRL UNFIMICROWAVE EXPERIMENTER'S MANUAL Various Authors, ARRL UNFIMICROWAVES PROJECT MANUAL (ARRL). MICROWAVE HANDBOOK - COMPONENTS & OPERATING VOL 1 (RSGB), MICROWAVE HANDBOOK - BANDS & EQUIPMENT VOL 3 (RSGB). OR BUY ALL 3 FOR Operating & Handbooks ALL ABOUT HAM RADIO, Harry Heims AMATEUR RADIO OPERATING MANUAL (RSGB), Ray Eckersley G8FTJ, ARRL HANDBOOK 1998 ON CD-ROM ARRL OPERATING MANUAL, NEW EDITION. COMPLETE DX'ER Bob Locher DISCOVERING DX'ING IZING Edition! John Zondfo HAM RADIO MADE EASY LARRL, Steve Ford HINTS AND KINKS FOR THE RADIO AMATEUR. Edited by Charlos L. Hulchinson and David Newtirk.	980 x 680m; 60 pages 32 pages 32 pages 446 pages 440 pages 110 pages 110 pages 120 pages 249 pages 249 pages 420 pages 420 pages 420 pages 420 pages 204 pages 204 pages 204 pages 129 pages 204 pages 129 pages 129 pages	C6.96 C3.75 C5.75, C6.96 C3.95 C15.50 C15.50 C15.50 C15.75 C15.75 C23.00 C12.23 C12.23 C15.75
RECEIVING STATION LOG BOOK (RSGB). RSGB PREFIX GUIDE. MIOTSE SECRETS OF LEARNING MORSE CODE Mark Francis MICROWAVES AN INTRODUCTION TO MICROWAVES IBP312I, F.A. WIIsan. ARRL UHFIMICROWAVE EXPERIMENTER'S MANUAL Various Authors. ARRL UHFIMICROWAVE EXPERIMENTER'S MANUAL Various Authors. ARRL UHFIMICROWAVE PROJECT MANUAL (ARRL). MICROWAVE HANDBOOK - CONSTRUCTION & TESTING VOL 1 (RSGB). MICROWAVE HANDBOOK - GONSTRUCTION & TESTING VOL 2 (RSGB). MICROWAVE HANDBOOK - BANDS & EQUIPMENT VOL 3 (RSGB). OR BUY ALL 3 FOR Operating & Handbooks ALL ABOUT HAM RADIO, Harry Helms AMATEUR RADIO OPERATING MANUAL (RSGB). Ray Eckersley G&FTJ, ARRL HANDBOOK 1999 76th Edition. ARRL OPERATING MANUAL (RSGB). Ray Eckersley G&FTJ, ARRL HANDBOOK 1998 ON CD-ROM ARRL OPERATING MANUAL NEW EDITION. COMPLETE DX'ER & 60 L ocher DISCOVERING DXING (2nd Edition). John Zondfo HAM RADIO MADE EASY (ARRL). Steve Ford HINTS AND KINKS FOR THE RADIO AMATEUR. Edited by Charles L Mutchinson and David Newbitk. LOW PROFILE AMATEUR RADIO (LARRL). Jim Kearman KR1S SETTING UP AN AMATEUR RADIO STATION 8P360 LD. Poole.	980 x 680m; 60 pages . 32 pages . 32 pages . 84 pages . 446 pages . 400 pages . 110 pages . 110 pages . 120 pages . 249 pages . 249 pages . 262 pages . 204 pages . 129 pages	C6.95 C3.95 C15.50 C15.50 C15.50 C15.50 C15.50 C15.50 C15.75
RECEIVING STATION LOG BOOK (RSGB), RSGB PREFIX GUIDE. Morse SECRETS OF LEARNING MORSE CODE Mark Francis Microwaves AN INTRODUCTION TO MICROWAVES IBP312I, F.A. Wilson ARR LUHF-MICROWAVE EXPERIMENTER'S MANUAL Various Authors, ARRL UHF MICROWAVE EXPERIMENTER'S MANUAL Various Authors, ARRL UHF MICROWAVE PROJECT MANUAL (ARRL). MICROWAVE HANDBOOK - CONSTRUCTION & TESTING VOL 1 (RSGB), MICROWAVE HANDBOOK - BANDS & EQUIPMENT VOL 3 (RSGB), OR BUY ALL 3 FOR Operating & Handbooks ALL ABOUT HAM RADIO, Harry Heims AMATEUR RADIO OPERATING MANUAL (RSGB), Ray Eckersley G4FTJ, ARRL HANDBOOK 1998 ON CD-ROM ARRL OPERATING MANUAL NEW EDITION, COMPLETE DX'ER, Bob Locher DISCOVERING DXING (2nd Edition). John Zondfo HAM RADIO MADE EASY (ARRL). Steve Ford HINTS AND KINKS FOR THE RADIO AMATEUR. Ediled by Charles L Hulchinson and David Newkirk. LOW PROFILE ALMATEUR RADIO (ARRL), Jim Kearman KR1S SETTING UP AN AMATEUR RADIO STATION 87300 C.D. Pools. TRANSMITTER MUNTING - RADIO DIRECTION FINDING SIMPLIFIED.	980 x 680m; 60 pages 32 pages 32 pages 32 pages 446 pages 440 pages 110 pages 110 pages 140 pages 329 pages 249 pages 380 pages 320 pages 242 pages 90 pages 204 pages 124 pages 311 pages	C3.75 C5.75 C6.95 C15.50 C15.50 C15.50 C15.50 C15.75 C34.00 C18.50 C18.50 C18.50 C19.50 C19.5
RECEIVING STATION LOG BOOK (RSGB). RSGB PREFIX GUIDE. MIOTSE SECRETS OF LEARNING MORSE CODE Mark Francis MICROWAVES AN INTRODUCTION TO MICROWAVES IBP312I, F.A. WIIsan. ARRL UHFIMICROWAVE EXPERIMENTER'S MANUAL Various Authors. ARRL UHFIMICROWAVE EXPERIMENTER'S MANUAL Various Authors. ARRL UHFIMICROWAVE PROJECT MANUAL (ARRL). MICROWAVE HANDBOOK - CONSTRUCTION & TESTING VOL 1 (RSGB). MICROWAVE HANDBOOK - GONSTRUCTION & TESTING VOL 2 (RSGB). MICROWAVE HANDBOOK - BANDS & EQUIPMENT VOL 3 (RSGB). OR BUY ALL 3 FOR Operating & Handbooks ALL ABOUT HAM RADIO, Harry Helms AMATEUR RADIO OPERATING MANUAL (RSGB). Ray Eckersley G&FTJ, ARRL HANDBOOK 1999 76th Edition. ARRL OPERATING MANUAL (RSGB). Ray Eckersley G&FTJ, ARRL HANDBOOK 1998 ON CD-ROM ARRL OPERATING MANUAL NEW EDITION. COMPLETE DX'ER & 60 L ocher DISCOVERING DXING (2nd Edition). John Zondfo HAM RADIO MADE EASY (ARRL). Steve Ford HINTS AND KINKS FOR THE RADIO AMATEUR. Edited by Charles L Mutchinson and David Newbitk. LOW PROFILE AMATEUR RADIO (LARRL). Jim Kearman KR1S SETTING UP AN AMATEUR RADIO STATION 8P360 LD. Poole.	980 x 680m; 60 pages 32 pages 32 pages 32 pages 446 pages 440 pages 110 pages 110 pages 140 pages 329 pages 249 pages 380 pages 320 pages 242 pages 90 pages 204 pages 124 pages 311 pages	C3.75 C5.75 C6.95 C15.50 C15.50 C15.50 C15.50 C15.75 C34.00 C18.50 C18.50 C18.50 C19.50 C19.5
RECEIVING STATION LOG BOOK (RSGB), RSGB PREFIX GUIDE. Morse SECRETS OF LEARNING MORSE CODE Mark Francis Microwaves AN INTRODUCTION TO MICROWAVES IBP312I, F.A. Wilson ARRL UHF-MICROWAVE EXPERIMENTER'S MANUAL Various Authors, ARRL UHF-MICROWAVE EXPERIMENTER'S MANUAL Various Authors, ARRL UHF-MICROWAVE PROJECT MANUAL (ARRL). MICROWAVE HANDBOOK - CONSTRUCTION & TESTING VOL 1 (RSGB), MICROWAVE HANDBOOK - BANDS & EQUIPMENT VOL 3 (RSGB), OR BUY ALL 3 FOR Operating & Handbooks ALL ABOUT HAM RADIO, Harry Helms AMATEUR RADIO OPERATING MANUAL (RSGB), Ray Eckersley GAFTJ, ARRL HANDBOOK 1998 ON CD-ROM ARRL OPERATING MANUAL NEW EDITION, COMPLETE DX'ER, Bob Locher DISCOVERING DXING (2nd Edition), John Zondfo HAM RADIO MADE EASY (ARRL), Steve Ford HINTS AND KINKS FOR THE RADIO AMATEUR. Ediled by Charlos L. Hulchinson and David Newkirk. LOW PROFILE ALIATEUR RADIO (LARL), Jim Kearman KR1S SETTING UP AN AMATEUR RADIO DIRECTION FINDING SIMPLIFIED Joseph D. Moell & Thomas N, Curlee.	980 x 680m; 60 pages 32 pages 32 pages 32 pages 440 pages 440 pages 110 pages 140 pages 140 pages 420 pages 249 pages 380 pages 204 pages 204 pages 204 pages 204 pages 325 pages 31 pages 325 pages 325 pages 325 pages 325 pages 325 pages 325 pages 326 pages 325 pages 325 pages 5	C3.75 C5.75, C6.96 C3.95 C15.50 C15.50 C15.50 C15.75 C15.7
RECEIVING STATION LOG BOOK (RSGB), RSGB PREFIX GUIDE. Morse SECRETS OF LEARNING MORSE CODE Mark Francis Microwaves AN INTRODUCTION TO MICROWAVES IBP312I, F.A. Wilson ARRL UHF-MICROWAVE EXPERIMENTER'S MANUAL Various Authors, ARRL UHF-MICROWAVE PROJECT MANUAL (ARRL). MICROWAVE HANDBOOK - COMPONENTS & OPERATING VOL 1 (RSGB), MICROWAVE HANDBOOK - CONSTRUCTION & TESTING VOL 2 (RSGB), MICROWAVE HANDBOOK - BANDS & EQUIPMENT VOL 3 (RSGB). OR BUY ALL 3 FOR Operating & Handbooks ALL ABOUT HAM RADIO, Harry Heims AMATEUR RADIO OPERATING MANUAL (RSGB), Ray Eckersley G&FTJ, ARRL HANDBOOK 1999 76th Editlon. ARRL HANDBOOK 1999 76th Editlon. ARRL HANDBOOK 1998 ON CD-ROM ARRL OPERATING MANUAL NEW EDITION. COMPLETE DX'ER. Bob Locher DISCOVERING DX'ING 17nd Edition! John Zondlo HAM RADIO MADE EASY LARRL). Steve Ford HINTS AND KINKS FOR THE RADIO AMATEUR. Edited by Charles L. Mutchinson and David Newtirk. LOW PROFILE AMATEUR RADIO (ARRL). Jim Kearman KR1S SETTING UP AN AMATEUR RADIO STATION 8P300 LD. Poole. TRANSMITTER HUNTING - RADIO DIRECTION FINDING SIMPLIFIED Joseph D. Moeil & Thomas N. Curlee. Packet NOS INTRO-TCP/IP OVER PACKET RADIO. Ian Wade G3NRW.	980 x 680m; 60 pages . 32 pages . 32 pages . 84 pages . 446 pages . 446 pages . 400 pages . 110 pages . 110 pages . 140 pages . 290 pages . 249 pages . 380 pages . 204 pages . 205 pages . 356 pages	mc7.00 c3.75 c5.75, c6.96 c3.95 c15.50 c15.50 c15.50 c15.75 c
RECEIVING STATION LOG BOOK (RSGB), RSGB PREFIX GUIDE. Morse SECRETS OF LEARNING MORSE CODE Mark Francis Microwaves AN INTRODUCTION TO MICROWAVES IBP312I, F.A. Wilson ARRL UHF-MICROWAVE EXPERIMENTER'S MANUAL Various Authors, ARRL UHF-MICROWAVE EXPERIMENTER'S MANUAL Various Authors, ARRL UHF-MICROWAVE PROJECT MANUAL (ARRL). MICROWAVE HANDBOOK - CONSTRUCTION & TESTING VOL 1 (RSGB), MICROWAVE HANDBOOK - CONSTRUCTION & TESTING VOL 2 (RSGB), MICROWAVE HANDBOOK - BANDS & EQUIPMENT VOL 3 (RSGB), OR BUY ALL 3 FOR Operating & Handbooks ALL ABOUT HAM RADIO, Harry Helms AMATEUR RADIO OPERATING MANUAL (RSGB), Ray Eckersley G4FTJ, ARRL HANDBOOK 1998 ON CD.ROM ARRL OPERATING MANUAL NEW EDITION, COMPLETE DX'ER, Bob Locher DISCOVERING DXING (2nd Edition), John Zondfo HAM RADIO MADE EASY (ARRL), Steve Ford HINTS AND KINNS FOR THE RADIO AMATEUR, Ediled by Charlos L. Mulchinson and David Newkirk. LOW PROFILE ANIATEUR RADIO (ARRL), Jim Kearman KR1S SETTING UP AN AMATEUR RADIO STATION 8730 CD. Poole. TRANSMITTER HUNTING - RADIO DIRECTION FINDING SIMPLIFIED Joseph D. Moell & Thomas N. Curlee. Packet NOS INTRO- TCP/IP OVER PACKET RADIO, Ian Wade G3NRW. PACKET RADIO PRIMER (RSGB). Dave Comber G8UYZ & Martyn Corft G8NZU. PACKET SPEED & MORE SPEED APPLICATIONS CARRLI.	980 x 680m; 60 pages 32 pages 32 pages 440 pages 440 pages 110 pages 110 pages 120 pages 140 pages 1420 pages 1420 pages 249 pages 204 pages 90 pages 204 pages 124 pages 125 pages 126 pages 126 pages 126 pages 126 pages 148 pa	mc7.00 c3.75 c5.75, c6.96 c3.95 c16.50 c16.50 c16.50 c16.75 c16.75 c16.75 c16.75 c16.75 c17.75 c
RECEIVING STATION LOG BOOK (RSGB), RSGB PREFIX GUIDE. Morse SECRETS OF LEARNING MORSE CODE Mark Francis Microwaves AN INTRODUCTION TO MICROWAVES IBP312I, F.A. Wilson ARRL UHF-MICROWAVE EXPERIMENTER'S MANUAL Various Authors, ARRL UHF-MICROWAVES PROJECT MANUAL (ARRL). MICROWAVE HANDBOOK - COMPONENTS & OPERATING VOL 1 (RSGB), MICROWAVE HANDBOOK - CONSTRUCTION & TESTING VOL 2 (RSGB). MICROWAVE HANDBOOK - BANDS & EQUIPMENT VOL 3 (RSGB). OR BUY ALL 3 FOR Operating & Handbooks ALL ABOUT HAM RADIO, Harry Heims AMATEUR RADIO OPERATING MANUAL (RSGB). Ray Eckersley G&FTJ, ARRL HANDBOOK 1999 Folk feithon. ARRL HANDBOOK 1999 Folk feithon. ARRL HANDBOOK 1999 Folk feithon. COMPLETE DX'ER. Bob Locher DISCOVERING DXING (2nd Edition). John Zondfo. HAM RAOIO MADE EASY (ARRL). Steve Ford HINTS AND KINKS FOR THE RADIO AMATEUR. Edited by Charles L. Hulchinson and David Newkirk. LOW PROFILE ALIATEUR RADIO LARRLI, Jim Kearman KR1S SETTING UP AN AMATEUR RADIO STATION 8 P300. LO. Pools. TRANSMITTER HUNTING - RADIO DIRECTION FINDING SIMPUFIED. Joseph D. Mosil & Thomas N. Curlee. Packet NOS INTRO: TCP/IP OVER PACKET RADIO. Ian Wade G3NRW. PACKET RADIO PRIMER (RSGB). Dave Comber G8UVZ & Martyn Corft G8NZU.	980 x 680m; 60 pages 32 pages 32 pages 440 pages 440 pages 110 pages 110 pages 120 pages 140 pages 1420 pages 1420 pages 249 pages 204 pages 90 pages 204 pages 124 pages 125 pages 126 pages 126 pages 126 pages 126 pages 148 pa	mc7.00 c3.75 c5.75, c6.96 c3.95 c16.50 c16.50 c16.50 c16.75 c16.75 c16.75 c16.75 c16.75 c17.75 c
RECEIVING STATION LOG BOOK (RSGB). RSGB PREFIX GUIDE. Wiorse SECRETS OF LEARNING MORSE CODE Mark Francis Microwaves AN INTRODUCTION TO MICROWAVES IBP312I, F.A. Wilson ARR. LIPFAMICROWAVE EXPERIMENTER'S MANUAL Various Authors. ARRL UHFIMICROWAVE EXPERIMENTER'S MANUAL Various Authors. ARRL UHFIMICROWAVE PROJECT MANUAL (ARRL). MICROWAVE HANDBOOK - CONSTRUCTION & TESTING VOL 1 (RSGB). MICROWAVE HANDBOOK - CONSTRUCTION & TESTING VOL 2 (RSGB). MICROWAVE HANDBOOK - BANDS & EQUIPMENT VOL 3 (RSGB). OR BUY ALL 3 FOR Operating & Handbooks ALL ABOUT HAM RADIO, Harry Helms AMATEUR RADIO OPERATING MANUAL (RSGB). Ray Eckerslay G4FTJ, ARRL HANDBOOK 1998 ON CDROM ARRL OPERATING MANUAL NEW EDITION. COMPLETE DX'ER. BOB Locher DISCOVERING DXING (2nd Edition). John Zondfo HAM RAOLO MADE EASY CARRL. Steve Ford HINTS AND KINNS FOR THE RADIO AMATEUR. Edited by Charlos L. Hutchinson and David Newkirk. LOW PROFILE ANIATEUR RADIO (ARRL). Jim Kearman KR1S SETTING UP AN AMATEUR RADIO STATION 8730 CD. Poole. TRANSMITTER HUNTING - RADIO DIRECTION FINDING SIMPLIFIED Joseph D. Moelf & Thomas N. Curlee. Packet NOS INTRO-TCP/IP OVER PACKET RADIO, Ian Wade G3NRW. PACKET RADIO PRIMER IRSGBI. Dave Comber G8UYZ & Martyn Corft G8NZU. PACKET SPEED & MORE SPEED APPLICATIONS CARRLI	980 x 680m; 60 pages 32 pages 32 pages 440 pages 440 pages 110 pages 110 pages 120 pages 140 pages 1420 pages 1420 pages 249 pages 204 pages 90 pages 204 pages 124 pages 125 pages 126 pages 126 pages 126 pages 126 pages 148 pa	mc7.00 c3.75 c5.75, c6.96 c3.95 c16.50 c16.50 c16.50 c16.75 c16.75 c16.75 c16.75 c16.75 c17.75 c
RECEIVING STATION LOG BOOK (RSGB), RSGB PREFIX GUIDE. Morse SECRETS OF LEARNING MORSE CODE Mark Francis Microwaves AN INTRODUCTION TO MICROWAVES IBP312I, F.A. Wilson ARRL UHFMICROWAVE EXPERIMENTER'S MANUAL Various Authors, ARRL UHFMICROWAVE PROJECT MANUAL (ARRL). MICROWAVE HANDBOOK - CONSTRUCTION & TESTING VOL 1 (RSGB), MICROWAVE HANDBOOK - CONSTRUCTION & TESTING VOL 2 (RSGB), MICROWAVE HANDBOOK - BANDS & EQUIPMENT VOL 3 (RSGB). OR BUY ALL 3 FOR Operating & Handbooks ALL ABOUT HAM RADIO, Harry Heims AMATEUR RADIO OPERATING MANUAL (RSGB), Ray Eckersley G4FTJ, ARRL HANDBOOK 1999 76th Edition. ARRL HANDBOOK 1999 76th Edition. ARRL HANDBOOK 1998 ON CD-ROM ARRL OPERATING MANUAL NEW EDITION. COMPLETE DX'ER BOB Locher DISCOVERING DXING I GIAR Edition!. John Zondlo. HAM RADIO MADE EASY (ARRL). Steve Ford HINTS AND KINKS FOR THE RADIO AMATEUR. Editiob by Charles L Hultchinson and David Newtlift. LOW PROFILE AMATEUR RADIO CHARLI. Jim Kearman KR1S SETTING UP AN AMATEUR RADIO STATION &P300. LD. Poole. TRANSMITTER HUNTING - RADIO DIRECTION FINDING SIMPLIFIED. Joseph D. Moeil & Thomas N. Curlee. Packet NOS INTRO-TCP/IP OVER PACKET RADIO. Ian Wade G3NRW. PACKET SPEED & MORE SPEED APPLICATIONS (ARRL). YOUR PACKET COMPANION. Steve Ford WB8IMY.	980 x 680m; 60 pages 32 pages 32 pages 446 pages 440 pages 110 pages 110 pages 120 pages 249 pages 380 pages 202 pages 90 pages 204 pages 90 pages 204 pages 91 pages 124 pages 125 pages 91 pages 126 pages 126 pages 127 pages 128 pages 128 pages 128 pages 128 pages 148 pages 170 pages	C3.75 C5.75 C6.96 C3.95 C15.50 C15.50 C15.50 C15.50 C15.75 C15.75 C15.75 C15.75 C24.00 C15.75 C24.00 C15.75 C24.00 C25.00
RECEIVING STATION LOG BOOK (RSGB), RSGB PREFIX GUIDE. Morse SECRETS OF LEARNING MORSE CODE Mark Francis Microwaves AN INTRODUCTION TO MICROWAVES IBP312I, F.A. Wilson ARRL UHF-MICROWAVE EXPERIMENTER'S MANUAL Various Authors, ARRL UHF-MICROWAVES PROJECT MANUAL (ARRL). MICROWAVE HANDBOOK - CONSTRUCTION & TESTING VOL 1 (RSGB), MICROWAVE HANDBOOK - BANDS & EQUIPMENT VOL 3 (RSGB). OR BUY ALL 3 FOR Operating & Handbooks ALL ABOUT HAM RADIO, Harry Heims AMATEUR RADIO OPERATING MANUAL (RSGB), Ray Eckersley G4FTJ, ARRL HANDBOOK 1999 76th Edition. ARRL HANDBOOK 1999 76th Edition. ARRL HANDBOOK 1998 ON CD-ROM ARRL OPERATING MANUAL NEW EDITION. COMPLETE DX'ER Bob Locher DISCOVERING DXING I GIAR Edition! John Zondlo HAM RADIO MADE EASY (ARRL). Steve Ford HINTS AND KINKS FOR THE RADIO AMATEUR. Edited by Charles L Hultchinson and David Newtlift. LOW PROFILE AMATEUR RADIO STATION & P300 LC). Poole. TRANSMITTER HUNTING - RADIO DIRECTION FINDING SIMPLIFIED JOSEPH D, Moell & Thomas N, Curlee. Packet NOS INTRO-TCP/IP OVER PACKET RADIO. Ian Wade G3NRW. PACKET RADIO PRIMER (RSGB). Dave Comber G8UYZ & Martyn Corft G8NZU. PACKET SPEED & MORE SPEED APPLICATIONS (ARRL) YOUR PACKET COMPANION. Steve Ford W88IMY. Propagation AN INTRODUCTION TO RADIO WAVE PROPAGATION BP293. J.G. Lee.	980 x 680m; 60 pages 32 pages 32 pages 446 pages 440 pages 110 pages 110 pages 120 pages 249 pages 380 pages 202 pages 90 pages 204 pages 90 pages 204 pages 91 pages 124 pages 125 pages 91 pages 126 pages 126 pages 127 pages 128 pages 128 pages 128 pages 128 pages 148 pages 170 pages	C3.75 C5.75 C6.96 C3.95 C15.50 C15.50 C15.50 C15.50 C15.75 C15.75 C15.75 C15.75 C24.00 C15.75 C24.00 C15.75 C24.00 C25.00
RECEIVING STATION LOG BOOK (RSGB), RSGB PREFIX GUIDE. Morse SECRETS OF LEARNING MORSE CODE Mark Francis Microwaves AN INTRODUCTION TO MICROWAVES IBP312I, F.A. Wilson ARRL UHF-MICROWAVE EXPERIMENTER'S MANUAL Various Authors, ARRL UHF MICROWAVES PROJECT MANUAL (ARRL). MICROWAVE HANDBOOK - COMPONENTS & OPERATING VOL 1 (RSGB), MICROWAVE HANDBOOK - CONSTRUCTION & TESTING VOL 2 (RSGB), MICROWAVE HANDBOOK - BANDS & EQUIPMENT VOL 3 (RSGB). OR BUY ALL 3 FOR Operating & Handbooks ALL ABOUT HAM RADIO, Harry Heims AMATEUR RADIO OPERATING MANUAL (RSGB), Ray Eckersley G4FTJ, ARRI, HANDBOOK 1998 ON CD-ROM ARRI, OPERATING MANUAL NEW EDITION. COMPLETE DX'ER, Bob Locher DISCOVERING DXING (2nd Edition). John Zondfo HAM RADIO MADE EASY (ARRL). Steve Ford HINTS AND KINKS FOR THE RADIO AMATEUR. Edited by Charles L Hutchinson and David Newtirk. LOW PROFILE ANIATEUR RADIO (ARRL), Jim Kearman KR1S SETTING UP AN AMATEUR RADIO STATION 8 P300 LD. Pools. TRANSMITTER HUNTING - RADIO DIRECTION FINDING SIMPLIFIED Joseph D. Moell & Thomas N. Curlee. Packet NOS INTRO-TCP/IP OVER PACKET RADIO, Ian Wade G3NRW. PACKET SPEED & MORE SPEED APPLICATIONS (ARRL). YOUR PACKET SPEED & MORE SPEED APPLICATION SCARRL) YOUR PACKET COMPANION. Steve Ford WB8IMY. Propagation AN INTRODUCTION TO RADIO WAVE PROPAGATION BP293. J.G.; Lee. ORP ORP POWER (ARRL).	980 x 680m; 60 pages 32 pages 32 pages 446 pages 440 pages 110 pages 110 pages 140 pages 420 pages 420 pages 249 pages 249 pages 249 pages 380 pages 325 pages 124 pages 124 pages 110 pages 110 pages 110 pages 1110 pages	C11.50 C3.75 C5.75, C6.95 C15.75,
RECEIVING STATION LOG BOOK (RSGB). RSGB PREFIX GUIDE. Morse SECRETS OF LEARNING MORSE CODE Mark Francis Microwaves AN INTRODUCTION TO MICROWAVES IBP312I, F.A. Wilson ARRL UHF-MICROWAVE EXPERIMENTER'S MANUAL Various Authors. ARRL UHF-MICROWAVE SPOJECT MANUAL (ARRL). MICROWAVE HANDBOOK - CONSTRUCTION & TESTING VOL 1 (RSGB). MICROWAVE HANDBOOK - GONSTRUCTION & TESTING VOL 2 (RSGB). MICROWAVE HANDBOOK - BANDS & EQUIPMENT VOL 3 (RSGB). OR BUY ALL 3 FOR Operating & Handbooks ALL ABOUT HAM RADIO, Harry Helms AMATEUR RADIO OPERATING MANUAL (RSGB). Ray Eckersley G4FTJ, ARRL HANDBOOK 1998 ON CD-ROM ARRL OPERATING MANUAL NEW EDITION. COMPLETE DX'ER. BOB Locher DISCOVENING DXING (2nd Edition). John Zondfo HAM RADIO MADE EASY (ARRL). Steve Ford HINTS AND KINKS FOR THE RADIO AMATEUR. Edited by Charles L. Hutchinson and David Newkitk. LOW PROFILE AMATEUR RADIO DARREL. Jim Kearman KR1S SETTING UP AN AMATEUR RADIO DARREL. Jim Kearman KR1S SETTING UP AN AMATEUR RADIO DARREL L. Jim Kearman KR1S SETTING UP AN AMATEUR RADIO STATION 8P300 LC. Poole. TRANSMITTER HUNTING - RADIO DIRECTION FINDING SIMPLIFIED Joseph D. Moell & Thomas N. Curlee. Packet NOS INTRO-TCP/IP OVER PACKET RADIO. Ian Wade G3NRW. PACKET RADIO PRIMER IRSGBI. Dave Comber G8UVZ & Martyn Corft G8NZU. PACKET. SPEED & MORE SPEED APPLICATIONS CARRLI YOUR PACKET COMPANION. Steve Ford W88IMY. Propagation AN INTRODUCTION TO RADIO WAVE PROPAGATION BP293. J.G. Lee. ORP	980 x 680m; 60 pages 32 pages 32 pages 446 pages 440 pages 110 pages 110 pages 140 pages 420 pages 420 pages 249 pages 249 pages 249 pages 380 pages 325 pages 124 pages 124 pages 110 pages 110 pages 110 pages 1110 pages	C11.50 C3.75 C5.75, C6.95 C15.75,

INTRODUCING QRP Dick Pascae G0BPS		£6,95
W1F8's QRP NOTEBOOK (ARRL), 2nd Edition: Doug DeMaw W1F8.	175 pages	£8.00
Test Equipment GETTING THE MOST FROM YOUR MULTIMETER BP239. R.A. Penfold.		
HANDS-ON GUIDE TO OSCILLOSCOPES. Barry Ross.		
HOW TO USE OSCILLOSCOPES & OTHER TEST EQUIPMENT BP267, R.A. Penfold		
MORE ADVANCED TEST EQUIPMENT CONSTRUCTION BP249. R.A. Penfold.		
MORE ADVANCED USES OF THE MULTIMETER BP265 R.A. Penfold		
AN INTRODUCTION TO THE ELECTROMAGNETIC WAVE BP315. F.A. Wilson, PRACTICAL TRANSMITTERS FOR NOVICES. John Case GW4HWR.		
TEST EQUIPMENT FOR THE RADIO AMATEUR. Clive Smith G4FZM		
VHF		
ALL ABOUT VHF AMATEUR RADIO, W. L Of WESAL	163 napes	CB 85
VHIFUHF MANDBOOK (RSGB) Dick Biddulph GBPDS		
ELECTRONICS		
BEGINNERS GUIDE TO MODERN ELECTRONIC COMPONENTS BP285		
CIRCUIT SOURCE BOOK 1 BP321 R.A. Penfold		
ELECTRONIC PROJECT BUILDING FOR BEGINNERS. R Panfold. (BP392)	110 pages	£4.95
FAULT FINDING ELECTRONIC PROJECTS BP391		
GETTING STARTED IN PRACTICAL ELECTRONICS BP345, Owen Bishopan	198 pages	€4.95.
HOW TO TEST ALMOST EVERYTHING ELECTRONIC		
NEWNES AUDIO AND HI-FI ENGINEER'S POCKET BOOK 3rd Edition, Vivian Capel	, .	
POWER SUPPLY PROJECTS BP76. R.A. Pentold		
PREAMPLIFIER & FILTER CIRCUITS 8P309 R.A. Penfold.		
PRACTICAL ELECTRONIC FILTERS BP299 Owen Bishop.		
PRACTICAL ELECTRONICS MANDBOOK fan Sinclair. PRACTICAL OSCILLATOR CIRCUITS BP393, A. Flind		
RADIO ENGINEERS FACTFINDER FOR WINDOWS (Floppy Disk) John Davies		
SCROGGIES FOUNDATIONS OF WIRELESS & ELECTRONICS. 11th Edition		
TEST EQUIPMENT CONSTRUCTION BP248, R.A. Ponfold.		
*THE ART OF SOLDERING BP324 R Brmwsfer		
UNDERSTANDING BASIC ELECTRONICS IARRLI,	314 pages	£15.50
UNDERSTANDING DIGITAL TECHNOLOGY. F. Wilson. (8P376)		
VALVE & TRANSISTOR AUDIO AMPLIFIERS. John Lindsay Mood		
W1FB's DESIGN NOTEBOOK (ARRL), Doug DeMAW W1FB.		
	iss hudes	20.00
Data		
ARRL ELECTRONICS DATA BOOK, Doug DeMaw WIFB.	.260 pages	£8.95
ARRL ELECTRONICS DATA 800K, Doug DeMaw WIFB. ELECTRONIC HOBBYIST DATA BOOK 8P396, R.A. Penfold.	242 pages	£5.95
ARRL ELECTRONICS DATA BOOK, Doug DeMaw WIFB.	242 pages	£5.95
ARRL ELECTRONICS DATA 80OK, Doug DeMaw WIFB. ELECTRONIC HOBBYIST DATA BOOK 8P396 R.A. Penfold. LF SOURCE BOOK (RSGB) 2nd Edition, Peter Dodd. PRACTICAL ELECTRONICS CALCULATIONS AND FORMULAE BP53 F.A. Wilson	242 pages 130 pages 249 pages	£5.95 £7.50
ARRL ELECTRONICS DATA BOOK. Doug DeMaw WIFB. ELECTRONIC HOBBYIST DATA BOOK BP396. R.A. Penfold. LF SOURCE BOOK (RSGB) 2nd Edition, Peter Dodd. PRACTICAL ELECTRONICS CALCULATIONS AND FORMULAE BP53 F.A. Wilson PRACTICAL ELECTRONIC DESIGN DATA BP316. Oven Bishop.	242 pages 130 pages 249 pages 327 pages	£5.95 £7.50 £3.95 £5,99
ARRL ELECTRONICS DATA 80OK, Doug DeMaw WIFB. ELECTRONIC HOBBYIST DATA 80OK 8P396 R.A. Penfold. LF SOURCE BOOK (RSGE) 2nd Edition, Peter Dodd. PRACTICAL ELECTRONICS CALCULATIONS AND FORMULAE 8P53 F.A. Wilson PRACTICAL ELECTRONIC DESIGN DATA 8P316, Owen Bishap PRACTICAL RF HANDBOOK (2nd Edition). Ian Hickman	242 pages 130 pages 249 pages 327 pages 302 pages	£5.95 £7.50 £3.95 £5.99 £18.95
ARRL ELECTRONICS DATA 80OK, Doug DeMaw WIFB. ELECTRONIC HOBBYIST DATA 80OK 8P396 R.A. Penfold. LF SOURCE BOOK (RSGB) 2nd Edition, Peter Dodd. PRACTICAL ELECTRONICS CALCULATIONS AND FORMULAE 8P53 F.A. Wilson PRACTICAL ELECTRONIC DESIGN DATA 8P316, Owen Bishop. PRACTICAL BLECTRONIC DESIGN DATA 8P316, Owen Bishop. SECRETS OF RF CIRCUIT DESIGN. Joseph Carr. SECRETS OF RF CIRCUIT DESIGN. Joseph Carr.	242 pages 130 pages 249 pages 327 pages 302 pages	£5.95 £7.50 £3.95 £5.99 £18.95
ARRL ELECTRONICS DATA 80OK. Doug DeMaw WIFB. ELECTRONIC HOBBYIST DATA 80OK 8P396 R.A. Penfold. LF SOURCE BOOK (RSGB) 2nd Edition, Peter Dodd. PRACTICAL ELECTRONICS CALCULATIONS AND FORMULAE 8P53 F.A. Wilson PRACTICAL ELECTRONIC DESIGN DATA 8P316. Oven Bishap PRACTICAL RF HANDBOOK (2nd Edition). Ian Hickman SECRETS OF RF CIRCUIT DESIGN. Joseph Carr. SOLID STATE DESIGN FOR THE RADIO AMATEUR (ARRU)	242 pages 130 pages 249 pages 327 pages 302 pages 405 pages	£5.95 £7.50 £3.95 £5.99 £18.95 £23.95
ARRL ELECTRONICS DATA 80OK. Doug DeMaw W1FB. ELECTRONIC HOBEVIST DATA 80OK 8P396 R.A. Penfold. LF SOURCE BOOK (RSGB) 2nd Edition, Peter Dodd. PRACTICAL ELECTRONICS CALCULATIONS AND FORMULAE 8P53 F.A. Wilson PRACTICAL ELECTRONIC DESIGN DATA 8P315. Oven 8ishap PRACTICAL F. HANDBOOK (2nd Edition). Ian Hickman. SECRETS OF RF CIRCUIT DESIGN. Joseph Carr. SOLID STATE DESIGN FOR THE RADIO AMATEUR (ARRL) Les Mayward W72OI & Doug DeMaw W1FB.	242 pages 130 pages 249 pages 327 pages 302 pages 405 pages 256 pages	£5.95 £7.50 £3.95 £5.99 £18.95 £23.95
ARRL ELECTRONICS DATA 80OK, Doug DeMaw WIFB. ELECTRONIC HOBBYIST DATA 80OK 8P396 R.A. Penfold. LF SOURCE BOOK (RSGB) 2nd Edition, Peter Dodd. PRACTICAL ELECTRONICS CALCULATIONS AND FORMULAE 8P53 F.A. Wilson PRACTICAL ELECTRONIC DESIGN DATA 8P316. Over 8ishop. PRACTICAL FR HANDBOOK (2nd Edition). Ian Hickman. SECRETS OF RF CIRCUIT DESIGN. Joseph Catr. SOLID STATE DESIGN FOR THE RADIO AMATEUR (ARRU LES Hayward W7ZOI & Doug DeMaw WIFB. SPREAD SPECTRUM SOURCE BOOK	242 pages 130 pages 249 pages 327 pages 302 pages 405 pages 256 pages 320 pages	£5.95 £7.50 £3.95 £5.99 £18.95 £23.95 £11.50 £15.50
ARRL ELECTRONICS DATA 80OK. Doug DeMaw W1FB. ELECTRONIC HOBEVIST DATA 80OK 8P396 R.A. Penfold. LF SOURCE BOOK (RSGB) 2nd Edition, Peter Dodd. PRACTICAL ELECTRONICS CALCULATIONS AND FORMULAE 8P53 F.A. Wilson PRACTICAL ELECTRONIC DESIGN DATA 8P315. Oven 8ishap PRACTICAL F. HANDBOOK (2nd Edition). Ian Hickman. SECRETS OF RF CIRCUIT DESIGN. Joseph Carr. SOLID STATE DESIGN FOR THE RADIO AMATEUR (ARRL) Les Mayward W72OI & Doug DeMaw W1FB.	242 pages 130 pages 249 pages 327 pages 302 pages 405 pages 256 pages 320 pages 140 pages	£5.95 £7.50 £3.95 £5.99 £18.95 £23.95 £11.50 £15.50 £19.95
ARRL ELECTRONICS DATA 80OK. Doug DeMaw WIFB. ELECTRONIC HOBBYIST DATA 80OK 8P396 R.A. Penfold. LF SOURCE BOOK (RSGB) 2nd Edition, Peter Dodd. PRACTICAL ELECTRONICS CALCULATIONS AND FORMULAE 8P53 F.A. Wilson PRACTICAL ELECTRONIC DESIGN DATA 8P316. Oven 8ishop. PRACTICAL ELECTRONIC DESIGN DATA 8P316. Oven 8ishop. PRACTICAL REPAIR HANDBOOK (2nd Edition). Ian Hickman. SECRETS OF RF CIRCUIT DESIGN. Joseph Carr. SOLID STATE DESIGN FOR THE RADIO AMATEUR (ARRL) Lus Hayward W7201 & Doug DeMaw W1FB. SPREAD SPECTRUM SOURCE BOOK TOWERS INTERNATIONAL MOSPOWER & OTHER FET SELECTOR	242 pages 130 pages 249 pages 327 pages 302 pages 405 pages 256 pages 320 pages 140 pages 476 pages	£5.95 £7.50 £3.95 £5.99 £18.95 £23.95 £11.50 £15.50 £19.95 £24.95
ARRL ELECTRONICS DATA 80OK. Doug DeMaw WIFB. ELECTRONIC HOBBYIST DATA 80OK 8P396 R.A. Penfold. LF SOURCE BOOK (RSGB) 2nd Edition, Peter Dodd. PRACTICAL ELECTRONICS CALCULATIONS AND FORMULAE 8P53 F.A. Wilson PRACTICAL ELECTRONIC DESIGN DATA 8P316. Oven 8ishop. PRACTICAL RF HANDBOOK (2nd Edition). Ian Hickman. SECRETS OF RF CIRCUIT DESIGN. Joseph Catr. SOLID STATE DESIGN FOR THE RADIO AMATEUR (ARRU) Les Hayward W7ZOI & Doug DeMaw WIFB. SPREAD SPECTRUM SOURCE BOOK TOWERS INTERNATIONAL MOSPOWER & OTHER FET SELECTOR TOWERS INTERNATIONAL TRANSISTOR SELECTOR - UPDATE 5 TRANSISTOR DATA TABLES (8P401)	242 pages 130 pages 249 pages 327 pages 302 pages 405 pages 256 pages 320 pages 140 pages 476 pages	£5.95 £7.50 £3.95 £5.99 £18.95 £23.95 £11.50 £15.50 £19.95 £24.95
ARRL ELECTRONICS DATA 800K. Doug DeMaw W1FB. ELECTRONICH HOBBYIST DATA 800K 8P396 R.A. Penfold. LF SOURCE BOOK (RSGE) 2nd Edition, Peter Dodd. PRACTICAL ELECTRONICS CALCULATIONS AND FORMULAE 8P53 F.A. Wilson PRACTICAL ELECTRONIC DESIGN DATA 8P316. Oven Bishop. PRACTICAL ELECTRONIC DESIGN DATA 8P316. Oven Bishop. PRACTICAL RF HANDBOOK (2nd Edition). Ian Hickman. SECRETS OF RF CIRCUIT DESIGN. Joseph Carr. SOLID STATE DESIGN FOR THE RADIO AMATEUR (ARRL) Lus Hayward W7ZOI & Doug DeMaw W1FB. SPREAD SPECTRUM SOURCE BOOK TOWERS INTERNATIONAL MOSPOWER & OTHER FET SELECTOR TOWERS INTERNATIONAL TRANSISTOR SELECTOR - UPDATE 5 TRANSISTOR DATA TABLES (8P401)	242 pages 130 pages 249 pages 327 pages 302 pages 405 pages 320 pages 140 pages 140 pages 178 pages	£5.95 £7.50 £3.95 £5.99 £18.95 £23.95 £11.50 £15.50 £19.95 £24.95 £5.95
ARRL ELECTRONICS DATA 80OK. Doug DeMaw WIFB. ELECTRONIC HOBBYIST DATA 80OK 8P396 R.A. Penfold. LF SOURCE BOOK (RSGB) 2nd Edition, Peter Dodd. PRACTICAL ELECTRONICS CALCULATIONS AND FORMULAE 8P53 F.A. Wilson PRACTICAL ELECTRONIC DESIGN DATA 8P316. Oven 8ishop. PRACTICAL RF HANDBOOK (2nd Edition). Ian Hickman. SECRETS OF RF CIRCUIT DESIGN. Joseph Catr. SOLID STATE DESIGN FOR THE RADIO AMATEUR (ARRU) Les Hayward W7ZOI & Doug DeMaw WIFB. SPREAD SPECTRUM SOURCE BOOK TOWERS INTERNATIONAL MOSPOWER & OTHER FET SELECTOR TOWERS INTERNATIONAL TRANSISTOR SELECTOR - UPDATE 5 TRANSISTOR DATA TABLES (8P401)	242 pages 130 pages 249 pages 327 pages 302 pages 405 pages 256 pages 320 pages 140 pages 178 pages 104 pages	£5.95 £7.50 £3.95 £5.99 £18.95 £23.95 £11.50 £19.96 £24.95 £5.95
ARRL ELECTRONICS DATA 80OK. Doug DeMaw WIFB. ELECTRONICH HOBBYIST DATA 80OK 8P396 R.A. Penfold. LF SOURCE BOOK (RSGB) 2nd Edition, Peter Dodd. PRACTICAL ELECTRONICS CALCULATIONS AND FORMULAE BP53 F.A. Wilson PRACTICAL ELECTRONIC DESIGN DATA BP316. Owen Bishop. PRACTICAL RF HANDBOOK (2nd Edition). Ian Hickman. SECRETS OF RF CIRCUIT DESIGN. Joseph Carr SOLID STATE DESIGN FOR THE RADIO AMATEUR (ARRL) Les Hayward W72OL & Doug DeMaw WIFB. SPREAD SPECTRUM SOURCE BOOK TOWERS INTERNATIONAL MOSPOWER & OTHER FET SELECTOR TOWERS INTERNATIONAL TRANSISTOR SELECTOR - UPDATE 5 TRANSISTOR DATA TABLES (BP401) PROJECTS 35 OPTO DISPLAY TERMINAL BLOCK PROJECTS BP140	242 pages 130 pages 249 pages 327 pages 302 pages 405 pages 256 pages 320 pages 140 pages 476 pages 178 pages	£5.95 £7.50 £3.95 £5.99 £18.95 £23.95 £11.50 £15.50 £19.96 £24.95 £5.95
ARRL ELECTRONICS DATA 80OK. Doug DeMaw W1FB. ELECTRONICH MOBEVIST DATA 80OK 8P396 R.A. Penfold. FS SURCE BOOK (RSGB) 2nd Edition, Peter Dodd. PRACTICAL ELECTRONICS CALCULATIONS AND FORMULAE BP53. F.A. Wilson PRACTICAL ELECTRONIC DESIGN DATA BP316. Owen Bishop. PRACTICAL ELECTRONIC DESIGN DATA BP316. Owen Bishop. PRACTICAL RF HANDBOOK (2nd Edition). Ian Hickman. SECRETS OF RF CIRCUIT DESIGN. Joseph Carr SOLID STATE DESIGN FOR THE RADIO AMATEUR (ARRL) Less Hayward W72OL & Doug DeMaw W1FB. SPREAD SPECTRUM SOURCE BOOK TOWERS INTERNATIONAL MOSPOWER & OTHER FET SELECTOR TOWERS INTERNATIONAL TRANSISTOR SELECTOR - UPDATE 5 TRANSISTOR DATA TABLES (BP401) Projects 35 OPTO DISPLAY TERMINAL BLOCK PROJECTS BP140 BUILD YOUR OWN INTELLIGENT AMATEUR RADIO TRANSCEIVER. Randy L. Henderson. COIL DESIGN & CONSTRUCTION MANUAL BP160. B.B. Babani MOW TO DESIGN & CONSTRUCTION MANUAL BP160. B.B. Babani	242 pages 130 pages 249 pages 327 pages 302 pages 405 pages 256 pages 320 pages 140 pages 476 pages 178 pages 104 pages 350 pages 106 pages 566 pages	£5.95 £7.50 £3.95 £5.99 £18.95 £23.95 £11.50 £15.50 £19.96 £24.95 £5.95
ARRL ELECTRONICS DATA 80OK. Doug DeMaw WIFB. ELECTRONIC HOBBYIST DATA 80OK 8P396 R.A. Penfold. LF SOURCE 80OK (RSGB) 2nd Edition, Peter Dodd. PRACTICAL ELECTRONICS CALCULATIONS AND FORMULAE 8P53 F.A. WIISON PRACTICAL ELECTRONIC DESIGN DATA 8P316. Over 8ishop. PRACTICAL RF HANDBOOK (2nd Edition). Ian Hickman. SECRETS OF RF CIRCUIT DESIGN. Joseph Carr. SOLID STATE DESIGN FOR THE RADIO AMATEUR (ARRL) LISH Mayward WYZOL & Doug DeMaw WIFB. SPREAD SPECTRUM SOURCE BOOK TOWERS INTERNATIONAL MOSPOWER & OTHER FET SELECTOR TOWERS INTERNATIONAL TRANSISTOR SELECTOR - UPDATE 5 TRANSISTOR DATA TABLES (8P401) Projects SOPTO DISPLAY TERMINAL BLOCK PROJECTS 8P140 BUILD YOUR OWN INTELLIGENT AMATEUR RADIO TRANSCEIVER, Randy L. Henderson. COIL DESIGN & CONSTRUCTION MANUAL 8P160 8.8 Babarl HOW TO DESIGN & MAKE YOUR OWN PCBs 8P121. R.A. Penfold. MORE ADVANCED POWER SUPPLY PROJECTS 8P122. R.A. Penfold.	242 pages 130 pages 249 pages 327 pages 302 pages 405 pages 256 pages 320 pages 140 pages 178 pages 178 pages 104 pages 166 pages 566 pages 92 pages	£5.95 £7.50 £3.95 £5.99 £18.95 £23.95 £11.50 £15.50 £19.95 £24.95 £4.99 £4.99 £4.95 £3.95 £24.95 £25.95
ARRL ELECTRONICS DATA 80OK. Doug DeMaw WIFB. ELECTRONIC HOBBYIST DATA 80OK 8P396 R.A. Penfold. LF SOURCE BOOK (RSGB) 2nd Edition, Peter Dodd. PRACTICAL ELECTRONICS CALCULATIONS AND FORMULAE 8P53 F.A. Wilson PRACTICAL ELECTRONIC DESIGN DATA 8P316. Owen Bishop. PRACTICAL BE HANDBOOK 12nd Edition. Ian Hickman. SECRETS OF RF CIRCUIT DESIGN. Joseph Catr. SOLID STATE DESIGN FOR THE RADIO AMATEUR (ARRU Les Hayward W7ZOI & Doug DeMaw WIFB. SPREAD SPECTRUM SOURCE BOOK TOWERS INTERNATIONAL MOSPOWER & OTHER FET SELECTOR TOWERS INTERNATIONAL TRANSISTOR SELECTOR - UPDATE 5 TRANSISTOR DATA TABLES (8P401) Projects SOPTO DISPLAY TERMINAL BLOCK PROJECTS 8P140 BUILD YOUR OWN INTELLIGENT AMATEUR RADIO TRANSCEIVER. Randy L. Henderson. COIL DESIGN & CONSTRUCTION MANUAL 8P160 8.8 Babaril HOW TO DESIGN & MAKE YOUR OWN PC8s 8P121. R.A Penfold MORE ADVANCED POWER SUPPLY PROJECTS 8P122. R.A Penfold PRACTICAL RF HANDBOOK 12nd Edition). (an Hickman)	242 pages 130 pages 249 pages 327 pages 302 pages 405 pages 320 pages 140 pages 178 pages 104 pages 104 pages 104 pages 105 pages 350 pages 106 pages 56 pages 300 pages 300 pages 300 pages	£5.95 £7.50 £3.95 £5.99 £18.95 £23.95 £11.50 £15.50 £19.95 £24.95 £5.95 £4.89 £24.95 £2.50 £2.95 £2.50 £2.95 £2.95
ARRL ELECTRONICS DATA 80OK. Doug DeMaw W1FB. ELECTRONICH MOBEVIST DATA 80OK 8P396 R.A. Penfold. LF SOURCE BOOK (RSGE) 2nd Edition, Peter Dodd. PRACTICAL ELECTRONICS CALCULATIONS AND FORMULAE 8P53 F.A. Wilson PRACTICAL ELECTRONIC DESIGN DATA 8P315. Owen Bishop. PRACTICAL RF HANDBOOK (2nd Edition). Ian Hickman. SECRETS OF RF CIRCUIT DESIGN. Joseph Carr. SOLID STATE DESIGN FOR THE RADIO AMATEUR (ARRL) Lis Mayward W72OI & Doug DeMaw W1FB. SPREAD SPECTRUM SOURCE BOOK TOWERS INTERNATIONAL MOSPOWER & OTHER FET SELECTOR TOWERS INTERNATIONAL TRANSISTOR SELECTOR - UPDATE 5 TRANSISTOR DATA TABLES (8P401) PROJECTS 35 OPTD DISPLAY TERMINAL BLOCK PROJECTS 8P140 BUILD YOUR OWN INTELLIGENT AMATEUR RADIO TRANSCEIVER. Randy L. Henderson. COIL DESIGN & CONSTRUCTION MANUAL 8P166 B.B. Babaml HOW TO DESIGN & MAKE YOUR OWN PCBs 8P121. R.A. Penfold. MORE ADVANCED POWER SUPPLY PROJECTS 8P192. R.A. Penfold. PRACTICAL RF HANDBOOK L70E GEMONI. Ian Hickman. PROJECTS FOR RADIO AMATEURS & SWLs BP304. R.A. Penfold.	242 pages 130 pages 249 pages 327 pages 302 pages 405 pages 256 pages 320 pages 140 pages 476 pages 104 pages 105 pages 106 pages 56 pages 92 pages 300 pages 92 pages 92 pages	£5.95 £7.50 £3.95 £5.99 £18.95 £23.95 £11.50 £15.50 £19.95 £24.95 £5.95 £4.99 £24.95 £3.95 £2.50 £2.95 £19.95 £3.95
ARRL ELECTRONICS DATA 80OK. Doug DeMaw WIFB. ELECTRONICH HOBBYIST DATA 80OK 8P396 R.A. Penfold. LF SOURCE BOOK (RSGB) 2nd Edition. Peter Dodd. PRACTICAL ELECTRONICS CALCULATIONS AND FORMULAE BP53 F.A. Wilson PRACTICAL ELECTRONIC DESIGN DATA BP316. Owen Bishop. PRACTICAL RF HANDBOOK (2nd Edition). Ian Hickman. SECRETS OF RF CIRCUIT DESIGN. Joseph Carr. SOLID STATE DESIGN FOR THE RADIO AMATEUR (ARRL) Les Hayward W72OL & Doug DeMaw WIFB. SPREAD SPECTRUM SOURCE BOOK TOWERS INTERNATIONAL MOSPOWER & OTHER FET SELECTOR TOWERS INTERNATIONAL TRANSISTOR SELECTOR - UPDATE 5 TRANSISTOR DATA TABLES (BP401) Projects 35 OPTO DISPLAY TERMINAL BLOCK PROJECTS BP140 BUILD YOUR OWN INTELLIGENT AMATEUR RADIO TRANSCEIVER, Randy L. Henderson. COIL DESIGN & CONSTRUCTION MANUAL BP160 B.B. Babarl HOW TO DESIGN & CONSTRUCTION MANUAL BP160 B.B. Babarl HOW TO DESIGN & CONSTRUCTION MANUAL BP160 B.B. Babarl HOW TO DESIGN & MAKE YOUR OWN PCB8 BP131. R.A. Penfold MORE ADVANCED POWER SUPPLY PROJECTS 8P192. R.A. Penfold. PRACTICAL RF HANDBOOK 12nd Edition). Ian Hickman PROJECTS FOR RADIO AMATEURS & SWLS BP304, R.A. Penfold. RADIO RECEIVER PROJECTS YOU CAN BUILD.	242 pages 130 pages 249 pages 327 pages 302 pages 405 pages 320 pages 140 pages 140 pages 178 pages 104 pages 350 pages 350 pages 300 pages 300 pages 320 pages 312 pages	£5.95 £7.50 £3.95 £5.99 £18.95 £23.95 £11.50 £19.95 £24.95 £5.95 £4.99 £24.95 £3.95 £2.50 £2.50 £2.95 £19.95 £3.95 £19.95 £19.95
ARRL ELECTRONICS DATA 80OK. Doug DeMaw W1FB. ELECTRONIC HOBBYIST DATA 80OK 8P396 R.A. Penfold. LF SOURCE BOOK (RSGB) 2nd Edition, Peter Dodd. PRACTICAL ELECTRONICS CALCULATIONS AND FORMULAE 8P53. F.A. Wilson PRACTICAL ELECTRONIC DESIGN DATA 8P315. Oven Bishop PRACTICAL RF HANDBOOK (2nd Edition). Ian Hickman SECRETS OF RF CIRCUIT DESIGN. Joseph Carr. SOLID STATE DESIGN FOR THE RADIO AMATEUR (ARRL) Less Hayward W72OI & Doug DeMaw W1FB. SPREAD SPECTRUM SOURCE BOOK TOWERS INTERNATIONAL MOSPOWER & OTHER FET SELECTOR TOWERS INTERNATIONAL TRANSISTOR SELECTOR - UPDATE 5 TRANSISTOR DATA TABLES (8P401) Projects 35 OPTO DISPLAY TERMINAL BLOCK PROJECTS 8P140 BUILD YOUR OWN INTELLIGENT AMATEUR RADIO TRANSCEIVER, Randy L. Henderson. COLL DESIGN & CONSTRUCTION MANUAL 8P160 B. 8 Babarl HOW TO DESIGN & MAKE YOUR OWN PCBs 8P121. R.A. Penfold. MORE ADVANCED POWER SUPPLY PROJECTS 8P192. R.A. Penfold. PRACTICAL RF HANDBOOK IZND Edition). Ian Hickman PROJECTS FOR RADIO AMATEURS & SWL.S 8P304. R.A. Penfold. RADIO RECEIVER PROJECTS YOU CAN BUILD. SIMPLE SHORT WAVE RECEIVER CONSTRUCTION BP276. R.A. Penfold.	242 pages 130 pages 249 pages 327 pages 302 pages 405 pages 320 pages 140 pages 140 pages 178 pages 104 pages 350 pages 350 pages 300 pages 300 pages 320 pages 312 pages	£5.95 £7.50 £3.95 £5.99 £18.95 £23.95 £11.50 £19.95 £24.95 £5.95 £4.99 £24.95 £3.95 £2.50 £2.50 £2.95 £19.95 £3.95 £19.95 £19.95
ARRL ELECTRONICS DATA 800K. Doug DeMaw W1FB. ELECTRONICH HOBBYIST DATA 800K 8P396 R.A. Penfold. FSOURCE BOOK (RSGB) 2nd Edition, Peter Dodd. PRACTICAL ELECTRONICS CALCULATIONS AND FORMULAE BP53. F.A. Wilson PRACTICAL ELECTRONIC DESIGN DATA BP316. Owen Bishop. PRACTICAL RF HANDBOOK (2nd Edition). Ian Hickman. SECRETS OF RF CIRCUIT DESIGN. Joseph Carr SOLID STATE DESIGN FOR THE RADIO AMATEUR (ARRL) Les Hayward W72OL & Doug DeMaw W1FB. SPREAD SPECTRUM SOURCE BOOK TOWERS INTERNATIONAL MOSPOWER & OTHER FET SELECTOR TOWERS INTERNATIONAL TRANSISTOR SELECTOR - UPDATE 5 TRANSISTOR DATA TABLES (BP401) PROJECTS 35 OPTO DISPLAY TERMINAL BLOCK PROJECTS BP140 BUILD YOUR OWN INTELLIGENT AMATEUR RADIO TRANSCEIVER, Randy L. Henderson. COIL DESIGN & CONSTRUCTION MANUAL BP160 B.B. Baban! MOW TO DESIGN & CONSTRUCTION MANUAL BP160 B.B. Baban! MOW TO DESIGN & MAKE YOUR OWN PCBs BP121. R.A. Penfold. MORE ADVANCED POWER SUPPLY PROJECTS BP192. R.A. Penfold. PRACTICAL RF HANDBOOK IZNG Edition). Ian Hickman PROJECTS FOR RADIO AMATEURS & SWL's BP304, R.A. Penfold. RADIO RECEIVER PROJECTS YOU CAN BUILD SIMPLE SHORT WAVE RECEIVER CONSTRUCTION BP275. R.A. Penfold Valvea/Tubes	242 pages 130 pages 249 pages 327 pages 302 pages 405 pages 302 pages 140 pages 140 pages 178 pages 104 pages 105 pages 350 pages 92 pages 300 pages 92 pages 312 pages 88 pages	£5.95 £7.50 £3.95 £3.95 £11.50 £11.50 £15.95 £4.99 £24.95 £2.95 £2.95 £2.95 £3.95
ARRL ELECTRONICS DATA 80OK. Doug DeMaw WIFB. ELECTRONIC HOBBYIST DATA 80OK 8P396 R.A. Penfold. LF SOURCE BOOK (RSGB) 2nd Edition, Peter Dodd. PRACTICAL ELECTRONICS CALCULATIONS AND FORMULAE 8P53 F.A. Wilson PRACTICAL ELECTRONIC DESIGN DATA 8P316. Oven Bishop. PRACTICAL REPAIR HANDBOOK 12nd Edition. Ian Hickman. SECRETS OF RF CIRCUIT DESIGN. Joseph Carr. SOLID STATE DESIGN FOR THE RADIO AMATEUR (ARRL) LISH Mayward WYZOL & Doug DeMaw WIFB. SPREAD SPECTRUM SOURCE BOOK TOWERS INTERNATIONAL MOSPOWER & OTHER FET SELECTOR TOWERS INTERNATIONAL TRANSISTOR SELECTOR - UPDATE 5 TRANSISTOR DATA TABLES (BP401) Projects SOPTO DISPLAY TERMINAL BLOCK PROJECTS 8P140 BUILD YOUR OWN INTELLIGENT AMATEUR RADIO TRANSCEIVER, Randy L. Henderson. COIL DESIGN & CONSTRUCTION MANUAL 8P160 8.8 Babarl HOW TO DESIGN & MAKE YOUR OWN PCBs 8P121. R.A. Penfold. MORE ADVANCED POWER SUPPLY PROJECTS 8P192. R.A. Penfold. PRACTICAL RF HANDBOOK IZNG Edition. Ian Hickman PROJECTS FOR RADIO AMATEURS & SWLs 8P304. R.A. Penfold. SIMPLE SHORT WAVE RECEIVER CONSTRUCTION BP276. R.A. Penfold. Valves/Tubes ELECTRON TUBE LOCATOR. George M. Fathauer	242 pages 130 pages 249 pages 327 pages 302 pages 405 pages 405 pages 140 pages 178 pages 178 pages 104 pages 350 pages 350 pages 300 pages 300 pages 320 pages 350 pages	£5.95 £7.50 £3.95 £3.95 £11.50 £11.50 £15.95 £4.99 £24.95 £2.95 £2.95 £2.95 £3.95
ARRL ELECTRONICS DATA 800K. Doug DeMaw W1FB. ELECTRONICH HOBBYIST DATA 800K 8P396 R.A. Penfold. LF SOURCE BOOK (RSGE) 2nd Edition, Peter Dodd. PRACTICAL ELECTRONICS CALCULATIONS AND FORMULAE 8P53 F.A. Wilson PRACTICAL ELECTRONIC DESIGN DATA 8P316. Oven Bishap PRACTICAL RF HANDBOOK (2nd Edition). Ian Hickman SECRETS OF RF CIRCUIT DESIGN. Joseph Carr. SOLID STATE DESIGN FOR THE RADIO AMATEUR (ARRL) Lis Hayward W72Ol & Doug DeMaw W1FB. SPREAD SPECTRUM SOURCE 800K TOWERS INTERNATIONAL MOSPOWER & OTHER FET SELECTOR TOWERS INTERNATIONAL TRANSISTOR SELECTOR UPDATE 5 TRANSISTOR DATA TABLES (8P401) Projects 35 OPTD DISPLAY TERMINAL BLOCK PROJECTS 8P140 BUILD YOUR OWN INTELLIGENT AMATEUR RADIO TRANSCEIVER, Randy L. Henderson. COIL DESIGN & CONSTRUCTION MANUAL 8P160 8.8 Babaril HOW TO DESIGN & MAKE YOUR OWN PCBs 8P121 R.A. Penfold. MORE ADVANCED POWER SUPPLY PROJECTS 8P192. R.A. Penfold. MORE ADVANCED POWER SUPPLY PROJECTS 8P192. R.A. Penfold. RADIO RECEIVER PROJECTS VOU CAN BUILD. SIMPLE SHORT WAVE RECEIVER CONSTRUCTION BP275. R.A. Penfold. PROJECTS FOR RADIO AMATEURS & SWLS 8P304, R.A. Penfold. SIMPLE SHORT WAVE RECEIVER CONSTRUCTION BP275. R.A. Penfold. Valves/Tubes ELECTRON TUBE LOCATOR. George M. Fathauer ESSENTIAL CHARACTERISTICS (TUBES & TRANSISTORS) (Original publishers General	242 pages 130 pages 249 pages 327 pages 302 pages 405 pages 256 pages 320 pages 140 pages 476 pages 178 pages 104 pages 350 pages 106 pages 360 pages 300 pages 32 pages 32 pages 330 pages 312 pages 88 pages	£5.95 £7.50 £3.95 £5.99 £18.95 £23.95 £11.50 £15.95 £24.95 £24.95 £24.95 £24.95 £3.95 £19.95 £3.95 £3.95 £3.95 £3.95 £3.95 £3.95 £3.95 £3.95 £3.95 £3.95 £3.95 £3.95
ARRL ELECTRONICS DATA 800K. Doug DeMaw W1FB. ELECTRONICH MOBEYIST DATA 800K 8P396 R.A. Penfold. F SOURCE BOOK (RSGB) 2nd Edition, Peter Dodd. PRACTICAL ELECTRONICS CALCULATIONS AND FORMULAE 8P53. F.A. Wilson PRACTICAL ELECTRONIC DESIGN DATA 8P315. Owen Bishop. PRACTICAL RF HANDBOOK (2nd Edition). Ian Hickman. SECRETS OF RF CIRCUIT DESIGN. Joseph Carr. SOLID STATE DESIGN FOR THE RADIO AMATEUR (ARRL) Less Hayward W72OL & Doug DeMaw W1FB. SPREAD SPECTRUM SOURCE BOOK TOWERS INTERNATIONAL MOSPOWER & OTHER FET SELECTOR TOWERS INTERNATIONAL MOSPOWER & OTHER FET SELECTOR TOWERS INTERNATIONAL TRANSISTOR SELECTOR - UPDATE 5 TRANSISTOR DATA TABLES (BP401) Projects 35 OPTO DISPLAY TERMINAL BLOCK PROJECTS 8P140 BUILD YOUR OWN INTELLIGENT AMATEUR RADIO TRANSCEIVER, Randy L. Henderson. COIL DESIGN & CONSTRUCTION MANUAL 8P160 8.8 Babani HOW TO DESIGN & MAKE YOUR OWN PCBs 8P32. R.A. Penfold. MORE ADVANCED POWER SUPPLY PROJECTS 8P192. R.A. Penfold. PRACTICAL RF HANDBOOK IZND Edition). Ian Hickman PROJECTS FOR RADIO AMATEURS & SWL. 8P304. R.A. Penfold. RADIO RECEIVER PROJECTS YOU CAN BUILD. SIMPLE SHORT WAVE RECEIVER CONSTRUCTION BP276. R.A. Penfold Valves/Tubes ELECTRON TUBE LOCATOR. George M. Fathauer ESSENTIAL CHARACTERISTICS (TUBES & TRANSISTORS) (Original publishers Gerieral Re-published by Antique Electronic Supply (Aftzons)	242 pages 130 pages 249 pages 327 pages 302 pages 405 pages 320 pages 140 pages 140 pages 1476 pages 178 pages 104 pages 350 pages 350 pages 320 pages 320 pages 320 pages 320 pages 320 pages 320 pages 320 pages 320 pages 320 pages 312 pages 88 pages	£5.95 £7.50 £3.95 £5.99 £18.95 £23.95 £11.50 £15.95 £24.95 £24.95 £24.95 £24.95 £3.95 £19.95 £3.95 £3.95 £3.95 £3.95 £3.95 £3.95 £3.95 £3.95 £3.95 £3.95 £3.95 £3.95
ARRL ELECTRONICS DATA 800K. Doug DeMaw WIFB. ELECTRONIC HOBBYIST DATA 800K 8P396 R.A. Penfold. LF SOURCE BOOK (RSGB) 2nd Edition, Peter Dodd. PRACTICAL ELECTRONICS CALCULATIONS AND FORMULAE 8P53 F.A. Wilson PRACTICAL ELECTRONIC DESIGN DATA 8P316. Oven Bishop. PRACTICAL REPAIR HANDBOOK 12nd Edition. Ian Hickman. SECRETS OF RF CIRCUIT DESIGN. Joseph Carr. SOLID STATE DESIGN FOR THE RADIO AMATEUR (ARRL) LIES HAWWARD WYZOL & DOUG DEMAW WIFB. SPREAD SPECTRUM SOURCE BOOK TOWERS INTERNATIONAL MOSPOWER & OTHER FET SELECTOR TOWERS INTERNATIONAL MOSPOWER & OTHER FET SELECTOR TOWERS INTERNATIONAL TRANSISTOR SELECTOR - UPDATE 5 TRANSISTOR DATA TABLES (BP401) Projects 35 OPTO DISPLAY TERMINAL BLOCK PROJECTS 8P140 BUILD YOUR OWN INTELLIGENT AMATEUR RADIO TRANSCEIVER, Randy L. Henderson. COIL DESIGN & CONSTRUCTION MANUAL 8P160 8.8 Babarl HOW TO DESIGN & MAKE YOUR OWN PC88 8P121. R.A. Penfold. MORE ADVANCED POWER SUPPLY PROJECTS 8P192. R.A. Penfold. PRACTICAL RF HANDBOOK IZND Edition. Ian Hickman PROJECTS FOR RADIO AMATEUR & SWLs 8P304, R.A. Penfold. RADIO RECEIVER PROJECTS YOU CAN BUILD SIMPLE SHORT WAVE RECEIVER CONSTRUCTION 8P276. R.A. Penfold. Valves/Tubes ELECTRON TUBE LOCATOR. George M. Fathauer ESSENTIAL CHARACTERISTICS (TUBES & TRANSISTORS) (Original publishers General Republished by Antique Electronic Supply (Arizona) HANDBOOK OF RADIO. TV, IMDUSTRIAL & TRANSINTING TUBE & VALVE EQUIVALENTS.	242 pages 130 pages 249 pages 327 pages 302 pages 405 pages 405 pages 140 pages 178 pages 104 pages 104 pages 350 pages 300 pages 300 pages 300 pages 320 pages 350 pages 360 pages	£5.95 £7.50 £3.95 £5.99 £18.95 £23.95 £11.50 £15.95 £24.99 £24.95 £3.95 £2.95 £2.95 £2.95 £3.95
ARRL ELECTRONICS DATA 800K. Doug DeMaw W1FB. ELECTRONICH MOBEYIST DATA 800K 8P396 R.A. Penfold. F SOURCE BOOK (RSGB) 2nd Edition, Peter Dodd. PRACTICAL ELECTRONICS CALCULATIONS AND FORMULAE 8P53. F.A. Wilson PRACTICAL ELECTRONIC DESIGN DATA 8P315. Owen Bishop. PRACTICAL RF HANDBOOK (2nd Edition). Ian Hickman. SECRETS OF RF CIRCUIT DESIGN. Joseph Carr. SOLID STATE DESIGN FOR THE RADIO AMATEUR (ARRL) Less Hayward W72OL & Doug DeMaw W1FB. SPREAD SPECTRUM SOURCE BOOK TOWERS INTERNATIONAL MOSPOWER & OTHER FET SELECTOR TOWERS INTERNATIONAL MOSPOWER & OTHER FET SELECTOR TOWERS INTERNATIONAL TRANSISTOR SELECTOR - UPDATE 5 TRANSISTOR DATA TABLES (BP401) Projects 35 OPTO DISPLAY TERMINAL BLOCK PROJECTS 8P140 BUILD YOUR OWN INTELLIGENT AMATEUR RADIO TRANSCEIVER, Randy L. Henderson. COIL DESIGN & CONSTRUCTION MANUAL 8P160 8.8 Babani HOW TO DESIGN & MAKE YOUR OWN PCBs 8P32. R.A. Penfold. MORE ADVANCED POWER SUPPLY PROJECTS 8P192. R.A. Penfold. PRACTICAL RF HANDBOOK IZND Edition). Ian Hickman PROJECTS FOR RADIO AMATEURS & SWL. 8P304. R.A. Penfold. RADIO RECEIVER PROJECTS YOU CAN BUILD. SIMPLE SHORT WAVE RECEIVER CONSTRUCTION BP276. R.A. Penfold Valves/Tubes ELECTRON TUBE LOCATOR. George M. Fathauer ESSENTIAL CHARACTERISTICS (TUBES & TRANSISTORS) (Original publishers Gerieral Re-published by Antique Electronic Supply (Aftzons)	242 pages 130 pages 249 pages 327 pages 302 pages 405 pages 256 pages 320 pages 140 pages 476 pages 178 pages 104 pages 350 pages 350 pages 300 pages 300 pages 32 pages 312 pages 388 pages 366 pages 378 pages 388 pages 388 pages 399 pages 390 pages 476 pages 590 pages 591 pages 592 pages 593 pages 594 pages 595 pages 596 pages 596 pages 596 pages 596 pages 597 pages 598 pages 598 pages 598 pages 598 pages 598 pages 599 pag	£5.95 £7.50 £3.95 £5.99 £18.95 £73.95 £11.50 £15.90 £79.95 £24.95 £5.95 £3.95
ARRL ELECTRONICS DATA 800K. Doug DeMaw W1FB. ELECTRONICH HOBBYIST DATA 800K 8P396 R.A. Penfold. LF SOURCE BOOK (RSGE) 2nd Edition, Peter Dodd. PRACTICAL ELECTRONICS CALCULATIONS AND FORMULAE 8P53 F.A. Wilson PRACTICAL ELECTRONIC DESIGN DATA 8P316. Oven Bishap. PRACTICAL ELECTRONIC DESIGN DATA 8P316. Oven Bishap. PRACTICAL ELECTRONIC DESIGN DATA 8P316. Oven Bishap. PRACTICAL RF HANDBOOK (2nd Edition). Ian Hickman. SECRETS OF RF CIRCUIT DESIGN. Joseph Carr SOLID STATE DESIGN FOR THE RADIO AMATEUR (ARRL) Lus Mayward W72Ol & Doug DeMaw W1FB. SPREAD SPECTRUM SOURCE 800K TOWERS INTERNATIONAL MOSPOWER & OTHER FET SELECTOR TOWERS INTERNATIONAL TRANSISTOR SELECTOR - UPDATE 5 TRANSISTOR DATA TABLES (8P401) Projects 35 OPTD DISPLAY TERMINAL BLOCK PROJECTS 8P140 BUILD YOUR OWN INTELLIGENT AMATEUR RADIO TRANSCEIVER, Randy L. Henderson. COIL DESIGN & CONSTRUCTION MANUAL 8P160 8.8 Babaril HOW TO DESIGN & MAKE YOUR OWN PC88 8P121. R.A. Penfold. MORE ADVANCED POWER SUPPLY PROJECTS P192. R.A. Penfold. MORE ADVANCED POWER SUPPLY PROJECTS P192. R.A. Penfold. RADIO RECEIVER PROJECTS YOU CAN BUILD. SIMPLE SHORT WAVE RECEIVER CONSTRUCTION BP27\$. R.A. Penfold. Valves/Tubes ELECTRON TUBE LOCATOR. George M. Fathauer ESSENTIAL CMARACTERISTICS (TUBES & TRANSISTORS) (Original publishers General Re-published by Anlique Electronic Supply (Aftron8). HANDBOOK OF RADIO. TV, INDUSTRIAL & TRANSMITTING TUBE & VALVE EQUIVALENTS. RADIO VALVE GUIDE BOOK VOL 1	242 pages 130 pages 249 pages 327 pages 302 pages 405 pages 302 pages 140 pages 140 pages 1476 pages 178 pages 104 pages 350 pages 350 pages 320 pages 320 pages 320 pages 3476 pages 350 pages 350 pages 360 pages 370	£5.95 £7.50 £3.95 £5.99 £18.95 £11.50 £11.50 £15.50 £24.95 £24.95 £2.95 £3.95 £19.95 £3.95 £19.95 £3.95 £19.95 £3.95 £19.95 £3.95 £19.95 £3.95 £19.95 £3.95
ARRL ELECTRONICS DATA 800K. Doug DeMaw W1FB. ELECTRONICH HOBBYIST DATA 800K 8P396 R.A. Penfold. LF SOURCE BOOK (RSGE) 2nd Edition, Peter Dodd. PRACTICAL ELECTRONICS CALCULATIONS AND FORMULAE 8P53 F.A. Wilson PRACTICAL ELECTRONIC DESIGN DATA 8P316. Oven Bishap. PRACTICAL ELECTRONIC DESIGN DATA 8P316. Oven Bishap. PRACTICAL RF HANDBOOK (2nd Edition). Ian Hickman. SECRETS OF RF CIRCUIT DESIGN. Joseph Carr SOLID STATE DESIGN FOR THE RADIO AMATEUR (ARRL) Lus Hayward W72Ol & Doug DeMaw W1FB. SPREAD SPECTRUM SOURCE 800K TOWERS INTERNATIONAL MOSPOWER & OTHER FET SELECTOR TOWERS INTERNATIONAL TRANSISTOR SELECTOR - UPDATE 5 TRANSISTOR DATA TABLES (8P401) Projects 35 OPTD DISPLAY TERMINAL BLOCK PROJECTS 8P140 BUILD YOUR OWN INTELLIGENT AMATEUR RADIO TRANSCEIVER, Randy L. Henderson. COIL DESIGN & CONSTRUCTION MANUAL 8P160 8.8 Babaril HOW TO DESIGN & MAKE YOUR OWN PC88 8P121. R.A. Penfold. MORE ADVANCED POWER SUPPLY PROJECTS 8P192. R.A. Penfold. MORE ADVANCED POWER SUPPLY PROJECTS 8P192. R.A. Penfold. RADIO RECEIVER PROJECTS YOU CAN BUILD. SIMPLE SHORT WAVE RECEIVER CONSTRUCTION BP27\$. R.A. Penfold. Valves/Tubes ELECTRON TUBE LOCATOR. George M. Fathauer ESSENTIAL CHARACTERISTICS (TUBES & TRANSISTORS) (Original publishers General Re-published by Anlique Electronic Supply (Arizona). HANDBOOK OF RADIO, TV, INDUSTRIAL & TRANSMITTING TUBE & VALVE EQUIVALENTS. RADIO VALVE GUIDE BOOK VOL 1 RADIO VALVE GUIDE BOOK VOL 2 RADIO VALVE GUIDE BOOK VOL 2 RADIO VALVE GUIDE BOOK VOL 3 RADIO VALVE GUIDE BOOK VOL 1	242 pages 130 pages 249 pages 327 pages 302 pages 405 pages 405 pages 140 pages 178 pages 178 pages 104 pages 350 pages 350 pages 300 pages 300 pages 320 pages 350 pages 350 pages 360 pages 476 pages 477 pages 477 pages 477 pages 477 pages 477 pages 477 pages 477 pages 477 pages 478 pages 478 pages 478 pages 478 pages	£5.95 £7.50 £3.95 £5.99 £11.50 £11.50 £15.50 £19.95 £24.95 £3.95 £2.95 £19.95 £19.95 £19.95 £19.95 £19.95 £2.95 £2.95 £2.95 £2.95 £2.95 £2.95 £2.95 £2.95
ARRL ELECTRONICS DATA 800K. Doug DeMaw W1FB. ELECTRONIC HOBBYIST DATA 800K 8P396 R.A. Penfold. F SOURCE BOOK (RSGB) 2nd Edition, Peter Dodd. PRACTICAL ELECTRONICS CALCULATIONS AND FORMULAE 8P53. F.A. Wilson PRACTICAL ELECTRONIC DESIGN DATA 8P315. Owen Bishop PRACTICAL ELECTRONIC DESIGN DATA 8P315. Owen Bishop PRACTICAL RF HANDBOOK (2nd Edition). Ian Hickman SECRETS OF RF CIRCUIT DESIGN. Joseph Carr. SOLID STATE DESIGN FOR THE RADIO AMATEUR (ARRL) Less Hayward W72OI & Doug DeMaw W1FB. SPREAD SPECTRUM SOURCE BOOK TOWERS INTERNATIONAL MOSPOWER & OTHER FET SELECTOR TOWERS INTERNATIONAL TRANSISTOR SELECTOR - UPDATE 5 TRANSISTOR DATA TABLES (8P401) Projects 35 OPTD DISPLAY TERMINAL BLOCK PROJECTS 8P140 BUILD YOUR OWN INTELLIGENT AMATEUR RADIO TRANSCEIVER. Randy L. Henderson. COLL DESIGN & CONSTRUCTION MANUAL 8P160 B. 8 Baban! HOW TO DESIGN & CONSTRUCTION MANUAL 8P160 B. 8 Baban! HOW TO DESIGN & CONSTRUCTION MANUAL BP160 B. 8 Baban! HOW TO DESIGN & MAKE YOUR OWN PCBs BP32. R.A. Penfold. MORE ADVANCED POWER SUPPLY PROJECTS 8P192. R.A. Penfold. PRACTICAL RF HANDBOOK I2nd Edition). Ian Hickman RDJECTS FOR RADIO AMATEURS & SWL.S BP304. R.A. Penfold. RADIO RECEIVER PROJECTS YOU CAN BUILD. SIMPLE SHORT WAVE RECEIVER CONSTRUCTION BP276. R.A. Penfold. Valves/Tubes ELECTRON TUBE LOCATOR. George M. Fathauer ESSENTIAL CHARACTERISTICS (TUBES & TRANSISTORS) (Original publishers General Re-published by Antique Electronic Supply (Arlzone) HANDBOOK OF RADIO, TV, IMDUSTRIAL & TRANSMITTING TUBE & VALVE EQUIVALENTS. RADIO VALVE GUIDE BOOK VOL 1 RADIO VALVE GUIDE BOOK VOL 2 RADIO VALVE GUIDE BOOK VOL 3 RADIO VALVE GUIDE BOOK VOL 5	242 pages 130 pages 249 pages 327 pages 302 pages 405 pages 302 pages 140 pages 140 pages 1476 pages 178 pages 104 pages 106 pages 350 pages 92 pages 300 pages 92 pages 312 pages 88 pages 350 pages 476 pages 476 pages 476 pages 476 pages 476 pages 475 pages 475 pages 475 pages 475 pages 476 pages 476 pages 476 pages 476 pages 477 pages 478 pages 48 pages 48 pages 48 pages 48 pages	£5.95 £7.50 £3.95 £5.99 £18.95 £23.95 £11.50 £1.50 £24.99 £24.95 £3.95 £2.95 £3.95 £
ARRL ELECTRONICS DATA 800K, Doug DeMaw WIFB. ELECTRONIC HOBBYIST DATA 800K 8P396 R.A. Penfold. F SOURCE BOOK (RSGB) 2nd Edition, Peter Dodd. PRACTICAL ELECTRONICS CALCULATIONS AND FORMULAE BP53. F.A. Wilson PRACTICAL ELECTRONIC DESIGN DATA BP316. Owen Bishop. PRACTICAL REPAIR HANDBOOK (2nd Edition). Ian Hickman. SECRETS OF RF CIRCUIT DESIGN. Joseph Carr SOLID STATE DESIGN FOR THE RADIO AMATEUR (ARRL) Less Hayward W72OL & Doug DeMaw WIFE SPREAD SPECTRUM SOURCE BOOK TOWERS INTERNATIONAL MOSPOWER & OTHER FET SELECTOR TOWERS INTERNATIONAL TRANSISTOR SELECTOR - UPDATE 5 TRANSISTOR DATA TABLES (BP401) PROJECTS 35 OPTO DISPLAY TERMINAL BLOCK PROJECTS BP140 BUILD YOUR OWN INTELLIGENT AMATEUR RADIO TRANSCEIVER, Randy L. Henderson. COIL DESIGN & CONSTRUCTION MANUAL BP160 B.B. Babanl MOW TO DESIGN & CONSTRUCTION MANUAL BP160 B.B. Babanl MOW TO DESIGN & MAKE YOUR OWN PCBs BP121. R.A. Penfold. MORE ADVANCED POWER SUPPLY PROJECTS 8P192. R.A. Penfold. RADIO RECEIVER PROJECTS YOU CAN BUILD SIMPLE SHORT WAVE RECEIVER CONSTRUCTION BP276. R.A. Penfold. RADIO RECEIVER PROJECTS YOU CAN BUILD SIMPLE SHORT WAVE RECEIVER CONSTRUCTION BP276. R.A. Penfold HANDBOOK OF RADIO. TV, INDUSTRIAL & TRANSISTORS) (Original publishers General Re-published by Antique Electronic Supply (Arizona) HANDBOOK OF RADIO. TV, INDUSTRIAL & TRANSMITTING TUBE & VALVE EOUIVALENTS. RADIO VALVE GUIDE BOOK VOL 1 RADIO VALVE GUIDE BOOK VOL 2 RADIO VALVE GUIDE BOOK VOL 2 RADIO VALVE GUIDE BOOK VOL 2 RADIO VALVE GUIDE BOOK VOL 3 RCADIO VALVE GUIDE BOOK VOL 4 RADIO VALVE GUIDE BOOK VOL 5 RCA RECEIVING TUBE MANUAL (Original Publishers Radio Corporation Of America. Re	242 pages 130 pages 249 pages 249 pages 327 pages 327 pages 302 pages 405 pages 320 pages 140 pages 140 pages 140 pages 146 pages 150 pages	£5.95 £7.50 £3.95 £5.99 £11.50 £11.50 £15.95 £24.95 £5.95 £4.99 £2.95 £3
ARRL ELECTRONICS DATA 800K, Doug DeMaw W1FB. ELECTRONICH HOBBYIST DATA 800K 8P396 R.A. Penfold. LF SOURCE BOOK (RSGE) 2nd Edition, Peter Dodd. PRACTICAL ELECTRONICS CALCULATIONS AND FORMULAE 8P53 F.A. Wilson PRACTICAL ELECTRONIC DESIGN DATA 8P316. Oven Bishop. PRACTICAL ELECTRONIC DESIGN DATA 8P316. Oven Bishop. PRACTICAL ELECTRONIC DESIGN DATA 8P316. Oven Bishop. PRACTICAL RF HANDBOOK (2nd Edition). Ian Hickman. SECRETS OF RF CIRCUIT DESIGN. Joseph Carr. SOLID STATE DESIGN FOR THE RADIO AMATEUR (ARRL) Lus Hayward W7ZOI & Doug DeMaw W1FB. SPREAD SPECTRUM SOURCE 800K TOWERS INTERNATIONAL MOSPOWER & OTHER FET SELECTOR TOWERS INTERNATIONAL TRANSISTOR SELECTOR - UPDATE 5 TRANSISTOR DATA TABLES (8P401) Projects 35 OPTD DISPLAY TERMINAL BLOCK PROJECTS 8P140 BUILD YOUR OWN INTELLIGENT AMATEUR RADIO TRANSCEIVER, Randy L. Henderson. COIL DESIGN & CONSTRUCTION MANUAL 8P160 8.8 Babaril HOW TO DESIGN & MAKE YOUR OWN PC88 8P121. R.A. Penfold. MORE ADVANCED POWER SUPPLY PROJECTS 8P192. R.A. Penfold. MORE ADVANCED POWER SUPPLY PROJECTS 8P192. R.A. Penfold. PRACTICAL RF HANDBOOK I2nd Edition). Ian Hickman PROJECTS FOR RADIO AMATEURS & SWLS 8P304, R.A. Penfold. RADIO RECEIVER PROJECTS YOU CAN BUILD. SIMPLE SHORT WAVE RECEIVER CONSTRUCTION 8P276. R.A. Penfold Valves/Tubes ELECTRON TUBE LOCATOR. George M. Fathauer ESSENTIAL CMARACTERISTICS (TUBES & TRANSISTORS) (Original publishers Gerieral Re-published by Anlique Electronic Supply (Arizona) HANDBOOK OF RADIO. TV, INDUSTRIAL & TRANSMITTING TUBE & VALVE EQUIVALENTS. RADIO VALVE GUIDE BOOK VOL 1 RADIO VALVE GUIDE BOOK VOL 1 RADIO VALVE GUIDE BOOK VOL 5 RCA RECEIVING TUBE MANUAL (Original Publishers Radio Corporation Ol America). Re	242 pages 130 pages 249 pages 249 pages 327 pages 327 pages 302 pages 405 pages 320 pages 140 pages 140 pages 140 pages 146 pages 150 pages	£5.95 £7.50 £3.95 £5.99 £11.50 £11.50 £15.95 £24.95 £5.95 £4.99 £2.95 £3
ARRL ELECTRONICS DATA 800K. Doug DeMaw W1FB. ELECTRONIC HOBBYIST DATA 800K 8P396 R.A. Penfold. F SOURCE BOOK (RSGE) 2nd Edition, Peter Dodd. PRACTICAL ELECTRONICS CALCULATIONS AND FORMULAE 8P53 F.A. Wilson PRACTICAL ELECTRONIC DESIGN DATA 8P315. Oven Bishap. PRACTICAL REPAIR HANDBOOK (2nd Edition). Ian Hickman. SECRETS OF RF CIRCUIT DESIGN. Joseph Carr. SOLID STATE DESIGN FOR THE RADIO AMATEUR (ARRL) Lis Mayward W72OI & Doug DeMaw W1FB. SPREAD SPECTRUM SOURCE BOOK TOWERS INTERNATIONAL MOSPOWER & OTHER FET SELECTOR TOWERS INTERNATIONAL TRANSISTOR SELECTOR - UPDATE 5 TRANSISTOR DATA TABLES (8P401) Projects 35 OPTD DISPLAY TERMINAL BLOCK PROJECTS 8P140 BUILD YOUR OWN INTELLIGENT AMATEUR RADIO TRANSCEIVER. Randy L. Henderson. COLL DESIGN & CONSTRUCTION MANUAL 8P166 B.B. Babaril HOW TO DESIGN & MAKE YOUR OWN PCBs 8P121. R.A. Penfold. MORE ADVANCED POWER SUPPLY PROJECTS 8P192. R.A. Penfold. MORE ADVANCED POWER SUPPLY PROJECTS 8P192. R.A. Penfold. RADIO RECEIVER PROJECTS YOU CAN BUILD. SIMPLE SHORT WAVE RECEIVER CONSTRUCTION BP276. R.A. Penfold. **RADIO ALX PROJECTS YOU CAN BUILD.** SIMPLE SHORT WAVE RECEIVER CONSTRUCTION BP276. R.A. Penfold. **Walves/Tubes** ELECTRON TUBE LOCATOR. George M. Fathauer ESSENTIAL CHARACTERISTICS (TUBES & TRANSISTORS) (Original publishers General Re-published by Antique Electronic Supply (Arizona) HANDBOOK OF RADIO, TV, IMDUSTRIAL & TRANSMITTING. TUBE & VALVE EDUIVALENTS. RADIO VALVE GUIDE BOOK VOL 2 RADIO VALVE GUIDE BOOK VOL 2 RADIO VALVE GUIDE BOOK VOL 3 RADIO VALVE GUIDE BOOK VOL 5 RCA RECEIVING TUBE MANUAL (Original Publishers Radio Corporation Of America). Re Antique Electronic Supply (Arizona) RCA TRANSMITTING TUBES	242 pages 130 pages 249 pages 249 pages 327 pages 327 pages 302 pages 405 pages 320 pages 140 pages 140 pages 140 pages 146 pages 150 pages	£5.95 £7.50 £3.95 £5.99 £11.50 £11.50 £15.95 £24.95 £5.95 £4.99 £2.95 £3
ARRL ELECTRONICS DATA 800K, Doug DeMaw W1FB. ELECTRONICH HOBBYIST DATA 800K 8P396 R.A. Penfold. LF SOURCE BOOK (RSGE) 2nd Edition, Peter Dodd. PRACTICAL ELECTRONICS CALCULATIONS AND FORMULAE 8P53 F.A. Wilson PRACTICAL ELECTRONIC DESIGN DATA 8P316. Oven Bishap. PRACTICAL ELECTRONIC DESIGN DATA 8P316. Oven Bishap. PRACTICAL RF HANDBOOK (2nd Edition). Ian Hickman. SECRETS OF RF CIRCUIT DESIGN. Joseph Carr. SOLID STATE DESIGN FOR THE RADIO AMATEUR (ARRL) Les Mayward W72Ol & Doug DeMaw W1FB. SPREAD SPECTRUM SOURCE 800K TOWERS INTERNATIONAL MOSPOWER & OTHER FET SELECTOR TOWERS INTERNATIONAL TRANSISTOR SELECTOR - UPDATE 5 TRANSISTOR DATA TABLES (8P401) Projects 35 OPTD DISPLAY TERMINAL BLOCK PROJECTS 8P140 BUILD YOUR OWN INTELLIGENT AMATEUR RADIO TRANSCEIVER, Randy L. Henderson. COIL DESIGN & CONSTRUCTION MANUAL 8P160 8.8 Babaril HOW TO DESIGN & MAKE YOUR OWN PC88 8P121 R.A. Penfold. MORE ADVANCED POWER SUPPLY PROJECTS 8P182. R.A. Penfold. MORE ADVANCED POWER SUPPLY PROJECTS 8P192. R.A. Penfold. MORE ADVANCED POWER SUPPLY PROJECTS 8P192. R.A. Penfold. MORE ADVANCED POWER SUPPLY PROJECTS 8P192. R.A. Penfold. SIMPLE SHORT WAVE RECEIVER CONSTRUCTION BP27\$. R.A. Penfold. SIMPLE SHORT WAVE RECEIVER CONSTRUCTION BP27\$. R.A. Penfold. Valves/Tubes ELECTRON TUBE LOCATOR. George M. Fathauer ESSENTIAL CHARACTERISTICS (TUBES & TRANSISTORS) (Original publishers General Re-published by Antique Electronic Supply (Arizona). RADIO VALVE GUIDE BOOK VOL 1 RADIO VALVE GUIDE BOOK VOL 1 RADIO VALVE GUIDE BOOK VOL 5 RCA RECEIVING TUBE MANUAL (Original Publishers Radio Corporation Of America). Re Antique Electronic Supply (Arizona). RCA TRANSMITTING TUBES (Original Publisher Radio Corporation of America) Re-published by Antique Electronic Supply (Arizona).	242 pages 130 pages 249 pages 249 pages 327 pages 302 pages 405 pages 405 pages 320 pages 140 pages 140 pages 178 pages 104 pages 350 pages 350 pages 300 pages 300 pages 300 pages 300 pages 54 pages 475 pages 66 pages 66 pages 66 pages 66 pages 312 pages 60 pages 54 pages 44 pages 44 pages 44 pages 44 pages 44 pages 45 pages 46 pages 48 pages 48 pages 48 pages 48 pages 49 pages 48 pages 48 pages 48 pages 48 pages 49 pages 48 pages 49 pages 48 pages	£5.95 £7.50 £3.95 £5.99 £11.50 £11.50 £15.95 £24.95 £2.95 £3.95 £2.95 £11.95 £10.50 £2.95 £2.
ARRL ELECTRONICS DATA 800K. Doug DeMaw W1FB. ELECTRONIC HOBBYIST DATA 800K 8P396 R.A. Penfold. F SOURCE BOOK (RSGB) 2nd Edition, Peter Dodd. PRACTICAL ELECTRONICS CALCULATIONS AND FORMULAE 8P53. F.A. Wilson PRACTICAL ELECTRONIC DESIGN DATA 8P316. Owen Bishop. PRACTICAL AR HANDBOOK (2nd Edition). Ian Hickman. SECRETS OF RF CIRCUIT DESIGN. Joseph Carr SOLID STATE DESIGN FOR THE RADIO AMATEUR (ARRL) Less Hayward W72OL & Doug DeMaw W1FB. SPREAD SPECTRUM SOURCE BOOK TOWERS INTERNATIONAL MOSPOWER & OTHER FET SELECTOR TOWERS INTERNATIONAL TRANSISTOR SELECTOR - UPDATE 5 TRANSISTOR DATA TABLES (BP401) Projects 35 OPTO DISPLAY TERMINAL BLOCK PROJECTS 8P140 BUILD YOUR OWN INTELLIGENT AMATEUR RADIO TRANSCEIVER, Randy L. Henderson. COIL DESIGN & CONSTRUCTION MANUAL 8P166 B.8 Babani MOW TO DESIGN & MAKE YOUR OWN PCBs 8P171. R.A. Penfold. MORE ADVANCED POWER SUPPLY PROJECTS 8P192. R.A. Penfold. PRACTICAL RF HANDBOOK 12nd Edition). Ian Hickman PROJECTS FOR RADIO AMATEURS & SWILS 8P304. R.A. Penfold. RADIO RECEIVER PROJECTS YOU CAN BUILD. SIMPLE SHORT WAVE RECEIVER CONSTRUCTION 8P275. R.A. Penfold Valves/Tubes ELECTRON TUBE LOCATOR. George M. Fathauer ESSENTIAL CHARACTERISTICS (TUBES & TRANSISTORS) (Original publishers General Re-published by Antique Electronic Supply (Arizona) HANDBOOK OF RADIO. TV. IMDUSTRIAL & TRANSMITTING TUBE & VALVE COUIVALENTS. RADIO VALVE GUIDE BOOK VOL 1 RADIO VALVE GUIDE BOOK VOL 2 RADIO VALVE GUIDE BOOK VOL 2 RADIO VALVE GUIDE BOOK VOL 2 RADIO VALVE GUIDE BOOK VOL 3 RADIO VALVE GUIDE BOOK VOL 4 RADIO VALVE GUIDE BOOK VOL 5 RCA RECEIVING TUBE MANUAL (Original Publishers Radio Corporation Of America). Re Antique Electronic Supply (Arizona) RCCA TRANSMITTING TUBES (Original Publisher Radio Corporation of America). Re	242 pages 130 pages 249 pages 249 pages 327 pages 302 pages 405 pages 405 pages 320 pages 140 pages 140 pages 178 pages 104 pages 350 pages 350 pages 300 pages 300 pages 300 pages 300 pages 54 pages 475 pages 66 pages 66 pages 66 pages 66 pages 312 pages 60 pages 54 pages 44 pages 44 pages 44 pages 44 pages 44 pages 45 pages 46 pages 48 pages 48 pages 48 pages 48 pages 49 pages 48 pages 48 pages 48 pages 48 pages 49 pages 48 pages 49 pages 48 pages	£5.95 £7.50 £3.95 £5.99 £11.50 £11.50 £15.95 £24.95 £2.95 £3.95 £2.95 £11.95 £10.50 £2.95 £2.



E-MAIL: bookstore@pwpublishing.ltd.uk

FAX: (01202) 659950

OR USE THE ORDER FORM ON PAGE 98









Order Form

Photocopies of this page are acceptable

Check out our Web Page at: http://www.pwpublishing.ltd.uk













SUBSCRIPTION RATES Practical Wireless – 1 year. 1 £25 (UK) 1 £30 (Europe 1st class) 1 £32 (Rest of World Airsaver)	BINDERS/BOOKS Binders Please send me Practical Wireless binder(s) £6.50 each. £1 P&P UK, £2 P&P overseas Books Please send me the following books
■ £37 (Rest of World Airmail)	£
Special joint subscription with Short Wave	£
Magazine - 1 year.	£
■ £50 (UK)	£
☐ £59 (Europe Airmail)	£
☐ £63 (Rest of World Airsaver)	Postal charges:
£74 (Rest of World Airmail)	£1 for one, £2 for two or more (UK)
PLEASE START MY SUBSCRIPTION WITH THEISSUE.	£2 per book or £10 for five books or more items (overseas surface)
Monitoring Times - 1 year (12 issues).	£2 per binder (overseas surface)
■ £38 (UK)	NEW FASTER NEXT DAY SERVICE (UK
£43 (Europe Airmail)	MAINLAND ONLY) £4.50 per parcel (orders must be placed by 12 noon)
☐ £49 (Rest of World Airmail)	24.30 per parcer (orders must be placed by 12 moon)
Satellite Times – 1 year (12 issues).	GRAND TOTAL £
■ £38 (UK)	FOR ALL MAIL ORDER
£43 (Europe Airmail)	PURCHASES IN
£49 (Rest of World Airmail)	PRACTICAL WIRELESS

PAYMENT DETAILS

CREDIT CARD ORDERS TAKEN ON (01202) 659930

between the hours of 9.00am - 5.00pm. Outside these hours your order will be recorded on an answering machine.

FAX ORDERS TAKEN ON (01202) 659950

or please fill in the details ticking the relevant boxes, a photocopy will be acceptable to save you cutting your beloved copy!

To: PW Publishing Ltd., FREEPOST, Arrowsmith Court, Station Approach, Broadstone Dorset BH18 8PW

	oddotono/ Be	1501 21113 31 11
Name		Card number Valid from to
Postcode		Telephone number
Telephone number I enclose cheque/PO Payable to PW Publishing Ltd.)	£	Orders are normally despatched by return of post but please allow 28 days for delivery. Prices correct at time of going to press.
Tayable to TW Labilishing Etc.,	Magadide adaptivis • • • endesidas maji • il • ens	Please note: ALL PAYMENTS MUST BE MADE IN STERLING, CASH NOT ACCEPTED WITH MAIL ORDER.
Charge to my Access/Visa card the sum of	€	CREDIT CARD ORDERS TAKEN ON (01202) 659930



FAX ORDERS TAKEN ON (01202) 659950

WEATHER SATELLITE SPECIAL

by Lawrence Harris

- Welcome To The Weather Satellite Special
- The RIG Residential Conference
- The Move To Digital Data
- Info In Orbit The Column
- RIGsat RX2 WXSAT Receiver Review
- Timestep PROscan
 WXSAT Receiver
 Review
- Readers' Pictures

NEW BROADCAST SECTION

◆ Bandscan America ◆◆ LM&S ◆

Shor

Month in Practical Wireless, the magazi

PLUS Peter Bond reviews the Commtel COM214.

Read the final part of Toroids, Binoculars, Rods & Beads by Joe Carr.

and all your regular favourites too!

On sale NOW

£2.75

Miss it, Miss out! Coming Mext
Month in

DRACTICAL

PRACTICAL WIRELESS

THE UK'S BEST SELLING
INDEPENDENT AMATEUR RADIO
MAGAZINE

Next Month in Practical Wireless, the magazine that brings you Amateur Radio & So Much More

RADIO BASICS

Join with Rob G3XFD as he takes you through the second part of the 'Tinny Dipper' f.e.t. dip meter project. It comes with everything you need for final assembly from circuit board design to the shopping list!

Colin Redwood G6MXL takes a look at the Ten-Tec 6m Kit

Rob Mannion G3XFD reviews some solar panels for portable operation - and yes, they will still work in winter!

ANTENNAS IN ACTION

Tex Swann G1TEX gives you more goodies on antennas and other antenna related hints, tips, news and mini reviews.

FEATURES

We've got interesting vintage features for you next month— Ben Nock G4BXD writes about the Waterproof Wonder -Wireless Set No. 46' and Laura Scott tells us about a 'Vintage Style TRF Receiver' experience.

Plus all your regular favourites including

Bargain Basement
Carrying on the Practical Way
Keylines
News
Radio Scene
Valve & Vintage

and much, much more!

* Contents subject to change



CAN YOU AFFORD TO MISS IT? JANUARY 1999 ISSUE ON SALE 10th DECEMBER 1998
PLACE YOUR ORDER TODAY!

YOUR LOCAL DEAL

W. SUSSEX

Adur

Beimont Buildings. The Street, Bramber, W. Sussex BN44 3WE. Tel: [01903] 879526

Repairs and alignment to all amateur and commercial radio equipment.

SURREY

Chris Rees **G3TUX**

The QRP Component Company

PO Box 88 Haslemere Surrey GU27 2RF

Tel: (01428) 661501 Fat: (01428) 661794

KITS, KEYS & QRP

MAIL ORDER - 9AM TO 6PM INOT SUNDAYS! SAE FOR LISTS AND LITERATURE

MID GLAMORGAN SANDPIPER COMMUNICATIONS

Unit 5, Enterprise House, Cwmbach Industrial Estate, Aberdare, Mid Glamorgan CF44 0AE

Tel: (01685) 870425 Fax:(01685) 876104

A full range of transmitting & receiving antennas available for the amateur commercial market.

LONDON

MARTIN LYNCH & Son

For all your amateur radio needs

140-142 Northfield Avenue Ealing London W13 9SB

0181-566 1120

0181-566 1207

BIRMINGHAM

FREE CB RADIO CATALOGUE

PHONE 0121-457 7788

SRP RADIO CENTRE

SCOTLAND

JAYCEE ELECTRONICS LTD

20 Woodside Way, Glenrothes. Fife KY7 5DF Tel: (01592) 756962 (Day or Night)

Fax Nn. (01592) 610451 New opening hours: Tuesday-Friday 9am to 5pm Saturday 9am to 4pm, Closed Sunday & Monday KENWOOD, YAESU & ICOM APPROVED DEALERS A good stock of new and secondhand equipment always in stock

KENT KANGA ORP KITS

We stock a complete range of QRP kits for beginners or the more start from just £3.95.

Send an SAE for our free catalogue of check out our www pages; http://www.kanga.demon.co.ok

Kanga Products Senview House, Crete Road East Folkestone, Kent CT18 7EG Tel/Fax 01303 891106 **EASTERN ENGLAND** WATERS & STANTON PLC

Spa House, 22 Main Road, Hockley Essex SS5 4QS

Tel: (01702) 206835/204965

Fax: (01702) 205843 Web, http://www.waters-und-stanton.co.uk

E-mail: sales@wsplc.denson.co.uk Open 9am to 5,30pm Monday to Saturday inchisive MAIN AGENTS - ALL BRANDS PHONE/FAX FOR FREE PRICE LIST

DORSET

BOOKS BOOKS

PW PUBLISHING **BOOK SERVICE**

Tel: 01202 659930 Fax: 01202 659950 DORSET

THE SHORTWAVE SHOP

Novice/C.B./Amateur/SWL Equipment. Full range secondhand equipment always available

18 Fairmile Road, Christchurch, Dorset BH23 2L.I Tel/Fax: 01202 490099

AVON/SOMERSET

QSL COMMUNICATIONS

We stock all makes of equipment for the Amateur and Listener.

Part Exchange Welcome

Unit 6, Worle Industrial Centre, Coker Road Worle, Weston-Super-Mare BS22 OBX

Tel/Fax: (01934) 512757

SOUTHAMPTON

SMC Ltd

Main Dealer fort Yaesu. Kenwood, Icom AOR & Cushcraft

SM House, School Close, Chandlers Ford Industrial Estate, Eastleigh, Hampshire SO5 3BY

Tel: (01703) 255111 Fax: (01703) 263507)

To reach almost 40,000 readers every month, ring Chris on

(01202) 659920

and advertise YOUR company LONDON

HAYDON COMMUNICATIONS

NEW. SECONDHAND, EX-DEMO 132 High St., Edgware, Middx HA8 7EL Tel: 0181-951 5781/2

Fax: 0181-951 5782

Open Mon-En 9,30-5 3tt Sur 9,30-2 00

NORTHWEST

Everything for the radio amateur under one roof!

38 Bridge Street, Earlestown, Newtonle-Willows, Merseyside WA12 9BA

Tel: 01925 229881 Fax: 01925 229882 SCOTLAND

TENNAMAST

SCOTLAND LTD

Masts from 25ft - 40ft Adapt-A-Mast

(01505) 503824

Index to Advertisers


AKD	Howes C M	Radio Sport
ARC Ltd74	Icom (UK) LtdIBC	Radioworld38/39
Adur Communications45	Lake Electronics74	RAS Nottingham74
Birkett J66	Langrex Supplies Ltd51	RSGB39
Castle Electronics66	Leeds Amateur Radio87	SMC Ltd6/
Chelmer Valve Co	Linear Amp UK87	SRP Trading2
Chevet Supplies51	Martin Lynch & Son46/47	Syon Trading8
Colomor (Electronics) Ltd51	Moonraker (UK) Ltd66	Technical Information Services8
Eastcomm21	Multicomm 200024/25, 54/55	Unicom4:
Electrovalue74	Nevada Communications4/5	Verulam ARC4
Essex Amateur Radio Services60	No Nuts87	Waters and Stanton LtdIFC/1/2
G3RCQ Electronics87	Pervisell Ltd74	Yaesu UKOBC
Haydon Communications 33/34/35	Radio Astronomy Supplies51	

the new IC-2100H... you won't believe how little it now costs to get

The IC-2100H is ICOM's latest FM VHF mobile transceiver, providing even better performance with no sacrifice to build-quality and at an amazing price. The NEW IC-2100H has FM narrow capabilities, an operating mode you should be taking advantage of. If you're in need of a truly moving experience, treat yourself to the ICOM IC-2100H.

- Powerful 55wattsRF output
- Improved interference rejection characteristics
- Tone squelch with pocketbeep and tone scan functions as standard
- Optional wireless microphone
- Durable, dependable construction
- Simplified operation no function switch!
- Improved intermodulation rejection ratio
- Illuminated dial

- Compact size: 140x40x180 (mm)
- Squelch attenuator approx 10dB
- Wired cloning from your PC
- Remote-control capability for most functions
- 100 regular memory channels
- 50 CTCSS frequencies available





Icom (UK) Ltd. Sea Street Herne Bay Kent CT6 8LD. Telephone: 01227 741741. Fax: 01227 741742. internet: http://www.icomuk.co.uk e-mail: icomsales@icomuk.co.uk

EARTH STATION FT-847

HF/50/144/430 MHz All Mode Transceiver

"Compact, toogreat for our next "rover" operation."

"HF,VHF/UHF, and satellite, all-in-one!"



"Looks like Yaesu odid it again!"

The FT-847 changes base station operation forever. Now, three radios in one--HF, VHF/UHF, satellite; technology in its finest application, from the world leader in amateur communication.

With its unequaled combination of feasignal ever!

With its unequaled combination of features, like DSP filters—notch, NR and BPF, built-in 6-meter, voice monitor, separate subband dial, Shuttle Jog dial, Smart Search, and digital meter, the FT-847 is the only radio of its kind! Exclusively for satellite work, 19 memories exceed any other radio. For performance, power-up with 100W for HF/6-meter, and 50W for 2-meter and 430 MHz. Additional "must-haves" include cross-band full duplex, normal/reverse tracking, CTCSS and DCS encode/decode, and direct keypad frequency entry. Plus, the FT-847 is

Take the next step in all-band performance and take home the FT-847 today!

1200/9600 bps packet-ready.

Only one transceiver gives you all mode operations on HF/50/144/430 MHz with full Satellite capability.



ATAS-100
Active Tuning Antenna System

Designed for the FT-847. Works on 7/14/21/28/50/144/430 MHz Amateur Bands for mobile operation.

YAESU

Choice of the World's top DX'ers