

Ultra Compact Handhelds FT-10/40R

Tracks range of 2 identically

programmed HTs.

TOP NOTCH™ Multi-function knob controls programming and volume

PTT THUMB SWITCH

Ergonomically designed, conveniently located, insures maximum comfort.

ALPHANUMERIC DISPLAY

Allows 4-character labelling of important frequencies.

SUPER LOUD AUDIO

State of art miniaturization givest greatest RX volume and clarity.

RUBBER GASKETS

Protects against corrosion from dust, rain or spray.

12 V DC JACK

Use optional E-DC-5B power adapter in your car for 5 W PWR O/P.

"This HT is the first amateur radio with built-in Digital Coded Squelch (DCS) for RX and TX."

"For a radio this small and rugged, the audio is genuinely LOUD!"



"I used ADMS-1 to program my FT-10 when we went camping, and the new ARTS system to keep track of my kids on the trails!'

"Yaesu did it again!"

DCS Enc/Dec,

99 Channels

Military spec commercial grade HTs loaded with new features and a choice of keypad, too.



30 Channels

Specifications

 Frequency Coverage FT-10R

RX: 140-174 MHz 2m

TX: 144-146 MHz

FT-40R

70cm: RX: 420-470 MHz TX: 430-440 MHz

- · Choice of 4 keypad options (6, 16 or Deluxe and DVRS16 Keypads)
- Auto Range Transpond System™ (ARTS™)
- MIL-STD 810
- · High Audio Output
- 12 V DC Direct Input
- Alphanumeric Display
- RX/TX Battery Savers
- Digital Coded Squelch (DCS)
- Digital Voice Recording System (DVRS) w/FTT-10/A16S
- . True FM for better voice clarity
- · High Speed Scanning System
- 2.5 and 5 W available
- Full line of accessories

FTT-10/A16S

16-Key, CTCSS Enc/Dec, DCS Enc/Dec, Digital Voice Recorder 99 Channels

The FT-10/40R is a totally new HT concept! Built to rugged, tough military spec, commercial radio standards inside and out, it's small, powerful, feature-packed and ready to roll out in four versions!!

14530

3 DTHE

Four different keypads – count 'em, FOUR! First true user-choice customized HT on the market, offers a 6, and three 16 keypad selections plus 25 and 5 W battery choices, too! Easy for Yaesu, the electronics are in the keypad. Easy for you, they're already installed. Just pick the one that suits your HT "style"!

New technology high-efficiency speaker design provides super-loud audio. No small surprise – after all it is Yaesu!

First ever, amateur HT rated MIL-STD 810! What else could you hope for? This, maybe. Dual Watch - see two frequencies displayed simultaneously in the display. No other single band HT has this feature. Another Yaesu exclusive, the Auto Range Transpond System™ (ARTS™) alerts you visually and audibly when a companion HT is out of simplex range. Most radio functions, are controlled of the Top Notch™, the neatly placed knob on the HT. This minimizes complex key sequences. Only Yaesu has this. Digital Coded Squelch (DCS) – for convenient semi-private operation. Digital Voice Recording System (DVRS) — records voice messages for playback, and received messages. And, of course Omni-Glow™ display, because you won't be able to put this one down!

The FT-10/40R is a military-tough, commercial-quality force in a small package. Exactly what you've come to expect from Yaesu! Better get one now, before the dealer sells out!



FT-51R **Dual Band** with Windows Spectrum Scope™ Alphanumeric, Scrolling Menu, Battery Voltage Display. 2 or 5 W.

World's smallest

dual band HT!



30 Channels

FT-11/41R Slim, trim and powerful! Alphanumeric, Compact Battery Design, Up/Down Thumb Control **RX/TX Battery** Savers

Performance without compromise.sm

© 1995 Yaesu USA, 17210 Edwards Road, Cerritos, CA 90703, (310) 404-2700. Specifications subject to change without notice Specifications guaranteed only within amateur bands. Some accessories and/or options are standard in certain areas. Check with your local Yaesu dealer for specific

2 or 5 W Available. YAESU UK LTD. Unit 2, Maple Grave Business Centre, Lawrence Rd., Hounslow, Middlesex, TW4 6DR, U.K.

Wireless

March 1996 (ON SALE FEBRUARY B) VOL. 72 NO 3 ISSUE 1068 NEXT ISSUE (APRIL) ON SALE MARCH 14

EDITORIAL & ADVERTISEMENT OFFICES

Practical Wireless
Arrowsmith Court
Station Approach
Broadstone
Dorset BH18 8PW
(01202) 659910
(Out-of-hours service by answering mach
FAX (01202) 659950

PWs Internet address is:

@pwpub.demon.co.uk You can send
mail to anyone at PW, just insert their
name at the beginning of the address,
e.g. rob@pwpub.demon.co.uk

Editor

Rob Mannion G3XFD
Technical Projects Sub-Editor
NG ("Tex") Swann G1TEX
Production/News
Donna Vincent G7TZB
Editorial Assistant
Zoë Shortland
Art Editor Steve Hunt
Page Layouts Jon Halbot & Marcus Hall

Advertisement Manager Roger Hall G4TNT PO Box 948 London SW6 2DS T 0171-731 6222 Mobile (0585) 851385 FAX 0171-384 1031

Advert Sales and Production (Broadstone Office) Lynn Smith (Sales). Ailsa Turbett (171]C (Production) (101202) 659920 - 9.30am - 5-30pm FAX (01202) 659950

CREDIT CARD ORDERS 2 (01202) 659930

(Out-of-hours service by answering machine) FAX (01202) 659950

Front Cover Photograph: Mike Richards LRPS

pilics allotins are stated by Practical I Services to ensure that the invince and data given to our resides are in white. We cannot be there we can are it and we cannot abscrat legal responsibility for its Practical or those or given are it and we cannot abscrat legal responsibility for its Practical or those of these courses are in a service and a service and the service and the

EDITOR'S KEYLINES

Rob Mannion pays tribute to Don Watson

9 SPOT THE DIFFERENCE

Spot all 12 differences this month and you could win a prize.

10 RECEIVING YOU

The PW Postbag.

12 NOVICE NATTER

Elaine Richards G4LFM dips into a selection of newsletters and introduces you to AMSAT-UK

16 CLUB SPOTLIGHT

Zoë Shortland rounds-up the latest from the Radio Club scene.

18 REVIEW - THE GARMIN GPS 45 PERSONAL NAVIGATOR

Peter Barville G3XJS has an unusual and different review for PW readers this month.

23 POWER FROM THE SUN

Ben Nock G4BXD shows you how to charge batteries using the sun's power.

24 ERRORS & UPDATES

Amendments to the 'PW Helta Antenna' and 'Harding's Home-Brew'.

27 THE SHORT TWENTY

Frank Lee G3YCC describes an inductively loaded dipole sultable for DXing on the 14MHz band.

28 RADIO DIARY

Radio rally dates.

31 LUCKY LUTTEROT

Jan Lutterot GOLUT reflects on the unsung herolsm displayed by Second World War merchant seaman.

32 WOODEN WONDER FOR TWO

Maurice Schofleid G4WUP 'grows' his own half-over-half collinear antenna.

35 THE ESSENTIAL GUIDE TO THE LONDON SHOW

Just look at what we've packed into our guide to Picketts Lock 1996!

- 37 PICKETTS LOCK THE BEGINNING
- 38 EDITOR'S CORNER
- 39 NEWS 1996
- 41 FLOOR PLAN
- 42 OUESTIONNAIRE
- **46 NEWS 1**996
- 48 VINTAGE FAIR
- 49 DAYTON HAMVENTION HOLIDAY '96

51 ONE CHIP - ONE RECEIVER

Steve Ortmayer G4RAW describes a simple receiver that's ideal for the beginner.

54 THE PW CHANGER

Kevin Walker G4AES makes an h.f. converter using plug-in colls from plastic cash till roll cores!

58 ANTENNA WORKSHOP

How do you make your attic into a pair of Delta Yagi antennas? - Ray Fautley G3ASG shows you.

61 WOULD YOU BE ELIGIBLE?

Just what is John GW3COI fostering skill and enthusiasm for? Read on and find out.



62 VALVE & VINTAGE

Phil Cadman G4JCP describes the first part of a valved amplifier project.

64 EQUIPMENT SPECIFICATIONS

lan Poole G3YWX unravels the mysteries behind speech processing.

66 BITS & BYTES

Mike Richards G4WNC rounds-up the latest computing in radio news.

68 VHF REPORT

David Butler C4ASR says now's the time of year to watch for auroral propagation on the v.h.f. bands.

70 HF FAR & WIDE

Leighton Smart GW0LBI delves into your log books to divulge the latest happenings on the h.f. bands.

73 BROADCAST ROUND-UP

Peter Shore reports on the International broadcasting scene.

74 PACKET PANORAMA

Roger Coke G3LDI takes his bi-monthly look at Packet advances.


75 BARGAIN BASEMENT

Readers' advertisements.

79 BOOK SERVICE

Take a browse through our comprehensive selection of books.

83 Look what's coming in Practical Wireless and Short



SOUTH MIDLANDS COMMUNICATIONS

LONDON SHOW SPECIALS

FT-1000	Yaesu's HF flagshiponly £2999	save £1000
FT-990	ATU & PSU built inonly £1899	save £500
FT-900	Remote mountable HFonly £1099	save £300
FT-736R	The 'King' for the satellites only £1499	save £500
TS-790E	VHF/UHF tribanderonly £1659	save £300
TS-50S	Kenwoods HF mobileonly £899	save £160
TS-690S	HF 100W + 6 metresonly £1399	save £250
FT-2500M	50W 2m mobileonly £299	save £100
FT-416G	2m Handi 5 wattonly £239	save £90
FT-10R/A06	New Yaesu 2m Handionly £219	save £50
RL-402	Rexon 70cm Handionly £149	save £50
RL-102	Rexon 2m Handionly £139	save £50
C-188	Standard 2m Handionly £149	save £130

IN THE RED HALL STAND M





ALL OFFERS SUBJECT TO AVAILABILITY.



TECOM 938V

2m, 2 watt, single channel & c/w. nicad & charger crystals fitted S22



GEE-890 2m HANDI

- * 1 watt output at 7.2v
- * 2 channel S20 & S22
- * External mic/speaker socket
- * Cell case with DC socket
- * Hi/low power switch
- * Helical & telescopic antennas



TNCs and Data Modems



DSP232 – Multimode data terminal plus DSP unit. £499 inc.

INTRO PRICE £479 inc Carr C



PK12 – A new VHF TNC that offers superb performance and simplicity of operation.

ONLY £129.00 INC Carr B

PK12/100K – 100k Mail Drop Memory Upgrade £49.95 Carr A



PK232/MBx – An old favourite that still offers state of the art performance. £319.00 INC Carr C

PK900 – Deluxe multimode data terminal ONLY £479.00 INC Carr C

PK96 – 9600 Baud packet TNC with 14K of mail drop memory. £219.00 INC Carr B

PAK WIN – Windows based packet software programme ONLY £79.00 INC Carr A





PS304IIA	PSU 1-15V 24/30A£129.	.00	D	
RS40XII	PSU 1-15V 32/40A£169	.00	D	
CN101L	1.8-150MHZ 15/150/1500W£59.5	0	В	
CN103LN	150-525MHZ 20/200W 'N'£68.0	10	В	
CS201	2 Way Switch S0239 1KW£17.5	50	В	
CS201GII	2 Way Switch 'N' 1KW PEP£23.5	50	В	
LA2080H	2M L/AMP 1.5-5W IN 30-80W			
	OUT £136	.00	В	



DLA80H	2M/70CM Dual Band Amp 0.5-25W IN	
	80-60W Out Pre Amps£345.00	C
DX10N	2m/70cm Duplexer UHF/N£22.50	В
CP10Y6	Cigar plug lead for FT530,etc £6.50	A

Practical Wireless, March 1996

ANTENNA ROTATORS



only £49.95 inc AR-200AB matching offset bearing

only £14.95 inc

G-400	Medium duty rotator£179.00	D
G-450XL	New medium duty model£269.00	D
G-650XL	New H/D version of G-450XL£369.00	D





G-800SDX	450° deluxe model£429.00	D
G-1000SDX	H/D version of G-800SDX£499.00	D
G-27000SDX	H/D rotator 450°£959.00	D
G-500A	Elevation rotator£289.00	D
G-5400B	AZ/EL rotator	D
G-5600B	AZ/EL rotator H/D£629.00	D
RC5-1	Medium duty create£329.00	D
RC5-3	Medium duty + preset£439.00	D
RC5A-3	H/D v/speed + preset£659.00	D
RC5B-3	V H/D v/speed + preset£989.00	D
GC038b	Lowes clamp G-400, 800, 1000£25.00	В
GC038G	Lowes clamp G-600£25.00	В
MC%	Lowes clamp create£49.95	C
GS-050	Rotary bearing up to 1% mast£29.00	В
GS-065	Rotary bearing 2' mast£45.00	В
CK46	Create rotary bearing 2" mast£57.00	В
CD-45	Telex meter controller£315	D
HAM IV	Medium duty meter controller£449	D
HAM V	HAM IV with digital controller£749	D
T2X	H/D with meter controller£525	D
T2XD	T2X with digital controller£795	D

TELEX HY-GAIN

TELEV MY GAIN ME ANTENNIA

FEELY III-C	Wing Lift Wight Planate		
12AVQS	10-15-20m vertical, 4.1m	£109	C
14AVQ/WBS	10-15-20-40m vertical, 5.5m	£159	C
DXB8	10-80m vertical	£315	C
DX77	10-40m vertical	£369	C



COMET ANTENNA ACCESSORIES

RS20	Mini Gutter Clip	£19.50
RS21	Mini Hatchback mount	£19.50
CK-3MB	Mini Cable Assembly	£26.50
WS-1M	Window Mount & Cable	£39.00

COMET STATION ACCESSORIES

COME	STATION ACCESSOR	IIE2
CBL-30	HF 1:1 Balun 1kW PEP	£23.50
CBL-200	HF 1:1 Balun 2kW PEP	£29.50
CSW-20N	Switch 2 WAY 'N'	£39.00
CF-30MR	HF Low Pass Filter 1kW PEP	£43.95
CF-50MR	6M Low Pass Filter 1kW PEP	£43.95
CF-30H	HF Low Pass Filter 2kW PEP	€69.00
CF-30S	HF Low Pass Filter 150W PEP	£25.00
CF-50S	6M Low Pass Filter 150W PEP	£25.00
CF-8PF2	2M Band Pass Filter 150W PEP	£49.95
CD-160H	PWR 1.6-60MHZ 20/200/2000W	£99.00
CD-270D	PWR 140-525MHZ 15/60/2kW	£89.00
CMX-2	PWR 1.8-200MHZ 20/50/200W	£119.00
CA-21HR	7MHZ Mobile Whip	£49.95
CA-14HR	14MHZ Mobile Whip	£49.95
CA-21HR	21MHZ Mobile Whip	£46.00
CH72S	2M/70CM Whip BNC	£18.50
CH600MX	2/70/23CM Whip BNC	£29.50
HR-50	6M MOBILE Whip	£49.95
CA2X4KG	2M/70CM Mobile Whip	£49.00
Z4	2m/70CM M. whip w/locking coll	ar £35.00
B-10	2M/70CM Mobile Whip	£21.50
B-22M	2m/70CM Mobile Whip	£44.95
CHL21J	2M/70CM Mobile Whip	£19.00
CA-258	2m/6m Mobile Whip	£29.00
CA-350dB	6M/10M Base Colinear	£149.00
ABC23	3 x % Base Colinear	£55.00
GP9N	2M/70CM Base Colinear	£135.00
GP15	6M/2M/70CM Base Colinear	£115.00
GP95	2M/70CM/23CM Base Colinear	£119.00

COMET DUPLEXERS

CF-305	HF/VHF Duplexer	£25.00
CF-306A	HF/VHF/UHF Duplexer	£37.00
CFX-514	6M/2M/70CM Triplexer	£54.95
CFX-431	2M/70CM/23CM Triplexer	£49.00
CF-520	2M/6M Duplexer	£29.00

LINEAR AMPLIFIERS

TOKYO HY	/-POWER		Carr
HL 100B/10	21-28MHz 100w out	£210	C
HL 100B/20	14MHz 100w out	£210	C
HL 100B/80	7MHz 100w out	£210	C
HL 66V	50MHz 10w in 60w out	£169	C
HL 166V	50MHz 3/10 in 160w out	£299	C
HL 37VSX	2m 5w in 35w out	£119	В
HL 62VSX	2m 5-25w in 50w out	£235	C
HL 180V	2m 5-25w in 170w out	£389	C
HL 36U	70cm 5-10w in 30w out	£155	В
HL 63U	70cm 10-25w in 50w out	£259	C
HL 130U	70cm 3-25w in 120w out	£485	C
HL 2K	HF 2Kw PEP, 2x3-500Z	£1750) E
HL1K/6	6m 10w in 500w out	£995	D



Cushcraft Antennas are one of the best range currently available. They offer superb performance, innovative design, excellent build quality and outstanding value for money.

HF Antennas

R5	10/12/15/17/20 vertical	£295.00
R7	10 thru to 40m vertical	£389.00
AV-3	14-21-28MHz vertical 4.3m long	£89.00
AV-5	3-5-7-14-21-28MHz vertical 7.4m long	£159.00
AP8A	8 Band Vertical	£199.00
APR18A	Radial Kit	£49.00
40-2CD	2-ele 40m Yagi	£469.00
A3S	14-21-28MHz Yagi	£349.00
A3WS	12/17m 3-ele Yagi	£275.00
A103	30m Extension A3WS	£115.00
204CD	4 ele 20m Yagi	£469.00
154CD	4 ele 15m Yagi	£279.00
D4	Dipole 10/15/20/40m	£249.00
D3W	Dipole 12/17/30m	£189.00
A4S	3-4 ele Yagi 10/15/20m	£439.00
VHF Ant	ennas	
AR-270	2/70 Dual Band Vertical 1.13m long	£65.00

VHF Ant	ennas	
AR-270	2/70 Dual Band Vertical 1.13m long	£65.00
AR-270b	2/70 Dual Band Vertical 2.3m long	£89.00
AR2	2m Vertical 1.2m long	£35.00
AR6	6m Vertical 3.1m long	£59,00
A148-10S	2m 10-ele Yaqi 13.2 dBd	£65.00
A144-20T	2m 10-ele Cross Yaqi 12.2 dBd	£99.00
13B2	13-ele 2m Yagi	£99.95
17B2	17-ele 2m Yaqi	£189.00
A50-3S	3-ele 6m Yaqi	£75.95
A50-5S	5-ele 6m Yagi	£149.00
A50-6S	6-ele 6m Yagi	£229.95
424B	24-ele 70cms Yaqi	£115.00
22XB	2m 22-ele Yagi c/w polarization switching	£229.00
738XB	70cms 38-ele Yaqi c/w	
	polarization switching	£199.00

NEW COMERCIAL MOBILES

at rock bottom prices, OK for 70cm Packet conversion

SMC 545LIN/B



Single channel Only £79

SMC 1045L2/B



2 channel Only £89 MICS AVAILABLE £10 EXTRA

OTHER PMR BARGAINS

307L1 lowband handie	£49
FTC-4625 (12.5) UHF 25w 7ch	
FTC-4625 (25) RPT UHF 25w 7ch	£99
FTC-740A lowband 40w 12ch	
FTC-1625 VHF 25w 7ch	£89

All sets intended for convertion for packet radio use mic's extra.

All discounts are based on recommended retail prices. CARRIAGE: BASE ANTENNAS £9.50 MOBILE ANTENNAS £5.00 STATION ACCESSORIES £5.00

Showroom/Mail Order 9.30-5pm, 9-1pm Sat Tel: (01703) 251549 Service Dept 9-5 Mon-Fri Tel: (01703) 254247 Email: smc@tcp.co.uk

SMC Ltd HQ Southampton: S M House, School Close Chandlers Ford Ind Estate, Eastleigh, Hants SO5 3BY. Tel: (01703) 255111 Fax: (01703) 263507

ARE Communications: 6 Royal Parade Hanger Lane, Ealing, London W5A 1ET. Tel. 0181-997 4476 9.30am - 5.30pm Monday-Friday 9.30am - 1.00pm Saturday

Reg Ward & Co: 1 Western Parade, West Street, Axminster, Devon EX13 5NY. Tel. (01297) 34918 9.00am - 5.15pm Tues-Sat

SMC (Northern): Nowell Lane Ind. Estate, Nowell Lane Leeds. Tel. (0113) 235 0606 9.30am - 5.00pm Monday-Friday 9.00am - 1.00pm Saturday

WINTER 1995/6 CATALOGUE



The new winter '95/96 edition has 280 pages packed with over 4000 products.

- New editions to our computer section further extending our range of PC components and accessories at unbeatable prices
- Free competition with a chance of winning a Hameg 30MHz oscilloscope
- 100's of new products including; Books, Component Packs, Connectors, Switches, Test Equipment and Tools.
- New range of oscilloscopes from Hameg and extended range of mobile phone batteries and accessories
- Latest PIC Microcontroller IC's and programmer
- New 70cms mobile transceiver for the novice radio amateur enthusiast
- 280 pages, 26 sections and over 4000 products from some of the worlds finest suppliers
- Available at most newsagents or direct from Cirkit
- Out 26th October 1995
- Send for your copy today!



Telephone: 01992 448899 · Fax: 01992 471314



SG-230 Smartuner

Antenna Coupler

SSB, AM, CW&DATA

You can't buy a smarter tuner than this. An automatic antenna coupler so intelligent it precisely tunes any length antenna -8 to 80 ft-in the HF band.

The Smartuner^a automatically evaluates and switches 64 input and 32 output capacitance combinations, plus 256 inductance combinations in a "pi" network. The amazing result is over a half-million different ways to ensure a perfect match for your transceiver. And the most intelligent feature of all is that the Smartuner remembers the chosen frequency and tuning values, and will automatically reselect those values –in less than 10 ms, each time you transmit on that frequency.



MICROPROCESSOR CONTROLLED • NON-VOLATILE MEMORY WATERPROOF • B.I.T.E. INDICATOR • 1.8 TO 30 MHZ RANGE 10 TO 150 WATTS INPUT POWER • 10mS RETUNING TIME 8 to 80 ft. ANTENNA (all types)





SGC INC. SGC BUILDING P.O. BOX 3526 BELLEVUE, WA 98009 TEL. (206) 746-6310 FAX: (206) 746-6384 For all its class-leading features, there's something missing.

Interference.



Kenwood's TS-870S gives you something called an Intelligent Digital Enhanced Communications System.

Or to put it another way, you can talk to someone halfway round the world and it'll feel like they're in the room with you.

If you've never tried a digital HF transceiver before, you won't believe just how well the TS-870S can find a signal that's almost buried in noise. And because it's made by Kenwood, reliability can be taken for granted, too.

Features? High frequency DSP for post-IF signal processing, high-speed PC control, automatic antenna tuner, a built-in K1 LogiKey for a full range of CW operations features, 100 memory channels...and that's just a taste. Your nearest dealer has the full specification.

Best of all, the TS-870S gives you all this at a price that's amazing value. So you can talk to the world without getting any interference. Even from your bank manager.

KENWOOD

Lowe Electron



Introducing the Lowe Electronics VHF Starter Kit

The ADI AR146. The UK's lowest price 2m Mobile . . . just

Last month our HF Starter Kit was really popular – but not with Class B licencees! "What about us?" several of you asked. Just as we were getting our thoughts together, news of the ADI AR146 finally becoming available came through and we thought this

would make a great basis for our VHF starter kit.

- DTMF Microphone included
- ♦ 41 Memories
- ◆ Band Scan, Memory Scan, Programme Scan
- ♦ 50W power output selectable 10W and 5W too
- Dual watch operation

And now for all the bits you'll need to go with it. the first thing is an antenna and for local nets and repeaters a vertical is your best bet. The Chelcom Aerials 2m vertical has been one of our best sellers for the last two years. Solid construction, 6.5dB gain are its main features. An excellent power supply is Manson's EP815 – 15 Amps at 13.8V is just what you need to power

mobile rigs at home. Although the antenna is pre-tuned, it's still a good idea to have an SWR/PWR meter and the Watson W420 is a great choice. Our starter kit also includes 10m of UR43 and the connectors you need plus our logbook is all you need to get you on the air, nattering on the local net or repeater or perhaps operating packet. Purchased individually the Starter Kit accessories would cost you just over £200. If you buy the ADI AR146 (or any of our other VHF mobile transceivers) you can get this lot for just £140



Kenwood TM-733E

Their finest dual band mobile to date. Packed full of features, like wideband receive, cross band repeat, duplex operation and of course 9600 band operation for fast packet radio.

Normally £729 but just £629 from Lowe Electronics.

ADI AT-200 ADI AT-400 The dynamic duo! Two great handhelds offering great value for money. One for 2m and one for 70cm – choose one or both! AT-200 – just £164.95 AT-400 – just £189.95





Yaesu

FT-51R normally £529 but just £429 from Lowe Electronics.

Lowe in the West & Wales 79 Gloucester Road Patchway Bristol Tel 0117-931 5263

Lowe in the South West 117 Beaumont Road St Judes Plymouth Tel 01752 257224 Lowe in the South Midlands 4 Weavers Walk Northbrook Street Newbury, Berkshire Tel 01635 522122

Lowe in the South High Street Handcross West Sussex Tel 01444 400786 Lowe in East Anglia 152 High Street Chesterton Cambridge Tel 01223 311230

...and on the World Wide Web URL http://www.lowe.co.uk/ Lowe in Yorkshire
12 Station Road
Crossgates
Leeds
Tel 0113-232 8400

Lowe in the North East
Durham Communication Centre
Drum Industrial Estate
Chester le Street
Co Durham
Tel 0191-410 5555

World-wide email info@lowe.co.uk orders@lowe.co.uk

11CS The Ham Radio Superstore!

KENWOOD TS-870S THE CHOICE OF THE PROFESSIONAL AMATEUR



Can there be such a thing as a professional amateur? We think so. We've sold a number now to respected people in the business of amateur radio — manufacturers, suppliers, respected authors to name but a few. We've also sold the TS-870S to a bunch of ordinary amateurs — but are they ordinary? We don't think so. By and large these are people with several years experience at the sharp edge of DX-ing. They are contest winners, trophy hunters, DXCC chasers and some that just like a good natter with close friends in far away places. They are people who know a good

thing when they see it. They know what they want from their set-up and are probably already using some of the best equipment available but to keep ahead, they need every advantage that modern technology can provide. The TS-870S certainly delivers in that respect. Can you afford to buy anything less than the best? If you want to get ahead in this game you've got to do what the very best of them do.

There are two other very good reasons the professionals come to Lowe for top-flight equipment.

The first is that they know we NEVER compromise on service and back-up. No one else in this business has four fully-trained, highly experienced engineers who have specialised in Kenwood for nearly all their working lives plus a dedicated spares department to keep the work flowing smoothly. If you don't believe that, come in and see it for yourself. This radio isn't cheap. It is also quite complicated inside. If you are going to spend this much money, it probably represents a considerable investment, you've had to work hard to EARN this radio. You need to know it is going to be looked after – not just shipped out to a third-party service company who don't know you. Secondly, there is value. Our regular customers ALWAYS get the best deals, very often better deals than are offered in

anyone's advertising. You just need to call in to take advantage.

REE

5 YEAR WARRANTY

A proper warranty from Lowe Electronics – do not confuse with insurance schemes! REE

INTEREST FREE FINANCE

Just £599.00 deposit and 12 payments of £150,000 Total price £2399.00 REEL

BASE STATION MICROPHONE

Kenwood's MC-85 worth £139.95 at no extra charge!



See the new WiNRADiO at Picketts Lock!

That's right, the all-new WiNRADiO will be on show for the very first time in the UK on the Lowe stand at Picketts Lock. WiNRADiO is a wideband radio that fits into your PC. Amazing Windows software give

you full control over the hardware. Covering 500kHz to 1300MHz with a world-wide database of over 300,000 frequencies, WiNRADiO looks like it will set new standards for versatilty in scanning for PC owners, especially as it looks like being cheaper than a lot of handheld scanners. We expect to sell WiNRADiO Multimedia for just £399



LOWE ELECTRONICS

CHESTERFIELD ROAD, MATLOCK, DERBYSHIRE DE4 5LE TEL: 01629 580800 FAX: 01629 580020

UK's Premier Service Centre

Castle Electronics was formed in 1990 by Geoff Wainhouse and John Taylor, when they realised that there was a need for an independent service facility for the Amateur Radio enthusiast. Both are qualified Engineers in Radio Communications and Microprocessor Technology. They are proud to have had Castle Electronics appointed as the authorised service agents and dealers of Kenwood, ICOM and Yaesu equipment. Castle Electronics is the primary sub-contractor for Kenwood service requirements.

The complete SERVICE

SHOWROOM MAIL ORDER SERVICING

Buying, selling a rig or one that's in need of repair. Castle Electronics has the experience, technical know-how and friendly approach that can help you. As authorised dealers for Kenwood, Yaesu and ICOM we know the rigs inside out. We are the primary sub-contractor for Kenwood's UK service requirements so we know from the manufacturer the latest service details.

Our showroom has large stocks, worth a visit and mail order is welcome.

Equipment sent to us for repair proceeds through an extensive process, including:

- Computer entry of equipment details and history
- Receiver sensitivty tests Power output test ALC and AGC levels
- Spectrum test Compliance to manufacture specification Fault analaysis Rectification AC/DC (Mains) saftey checks "Soak" test for a minimum of 8 hours Service details "print out"
- 3 Month warranty on service undertaken

We can arrange collection and delivery to any part of the UK.

Buying or Selling?

Consider having your equipment tested for performance by Castle Electonics. We can arrange to supply you with certification of its capabilities and performance to your buyer or to you before buying. Contact us today for details.

Contact us today for details.		2.2
	Capitle Ciertro	nirs
	Acysmynychorocholyd o'r ndpolitary milli o'r flood Association Remon	4 (C. C. C
	And the state of t	ng, op sammagdild, division
	and the second	Service Cook
	Mag Angles or one of the second	Sancorery
	ten Lander Ed	
FAULTS CLEARANCE DETAILS -		
TX POWER O/P		The Carlo
ix i onen on		The services sites responses.
		ng Jin Halland
RX PERFORMANCE		1 min
		Coloning
	Tellineth	Laboratoria -
	The second second	
	THE PERSONAL PROPERTY AND	controlled in Land as artiferenteering

VISIT OUR SHOWROOM TODAY



KENWOOD

TS-870S HF Transceiver with DSP





TS-50S HF TS-60S 6 meter



TM-733E

YAESU







New Dual Band HT with Windows

NEW IC-775DSP



(IC-736 Includes 6 meters)

ICOM NEW IC-706



THIS MONTHS SPECIALS
FT-900AT

FT-900AT

MOBILE with removeable front panel & built-in antenna tuner £1099 includes ATU

Package with matching PSU £1250

GEOFF G4AQU - JOHN G6VJC - BOB G0NFO



Castle Electronics

Unit 3, Baird House, Dudley Innovation Centre Pensnett Trading Estate Kingswinsford, West Midlands DY6 8XZ Telephone 01384 298616, Fax 01384 270224

PHONE 01384 298616 OR VISIT US TODAY =



If I had to name a 'Mr Practical' it would have to be **Don Watson GW3RJY**.

'Practical' should have been his middle name! This amazing personality would think nothing of stripping down an old Austin Seven car, totally rebuilding it and making it as good as new! Usually over a couple of weekends.

Don died on Sunday 7
January at the ripe old age of 83. But, 'old age' was not a term Don Watson would accept. "No Sir" (to quote his favourite phrase!) 'You're only as old as you feel"! And to judge by his actions, and his never-ending enthusiasm for life and anything he did, he was very much a young man at heart.

Usually, any words such as I'm writing at the moment, are solemnly referred to as 'Obituaries'. But, in the case of Don GW3RJY, 'obituary' is definitely not the correct term. And, like his funeral service in Kerry, near Newtown in the delightful old Welsh county of Montgomeryshire I'm aiming this piece to be a 'celebration of a wonderful long life'.

I knew Don Watson for over 40 years. I first came across him as a civilian radio instructor when I joined the Royal Navy. His job was to

EDIMER'S

Rob Mannion's viewpoint on the World of Amateur Radio

teach (often very bored) young Royal Navy Fleet Air Arm recruits the radio basics. Well, his lecture style and enthusiasm were infectious. We all 'caught the bug' and enjoyed his teaching, wondering (as it was the dawn of the semiconductor age) just how he could pack a 100W transmitter into one of his fanous "Eight by Eight" (inches!) metal cubes?

In those days Don had a delightful home on the edge of Hampshire downland. The hillside the house perched on was so steep we were going to build a funicular railway at one time!

Eventually Don and his late wife Phyliss, retired to mid-Wales. There he was as busy as ever, and despite living alone for II years after his wife's death, he thought nothing of flying to Arizona

to see his daughter Sue and family, and combining that holiday with helping out on the G-QRP 'booth' at the Dayton Ham Vention, touring the show with me and making new friends.

The beautiful little
Anglican church in Kerry
was full of his old friends at
the funeral. They joined his
daughters Sue and Joanne
and their families on
Saturday 13 January. Paul
Essery GW3KFE, RSGB
Council Member and friend,
read an appreciation of Don's
life (Eulogy is not the correct
term here either!) and the
lesson was read by Phil
Cardwell GW3FXI.

For once, the rain held off as the congregation wended its way to the nearby cemetery. But it wasn't too solemn...as I realised if Don had been amongst us that day he would have motorised th bier or at least have had it radio controlled. My seemingly irreverent remarl amused everyone because they knew that's just what I would have done!

A tiny bag of Arizona desert sand was interred wir GW3RJY. It was brought over by his daughter Sue from near her home, and it seemed a fitting tribute to a man who generated international friendship throughout his life.

We'll miss Don on the annual trip to the Dayton HamVention and I'll miss h friendship. However, as longs 'home-brewing' is practised by radio enthusiasts, the GW3RJY spirit will live on in other radio amateurs. It has to, otherwise our hobby would die.



Don Watson GW3RJY 1912 - 1996

Rob Mannion G3X7D



It seemed to be a good idea to organise an 'Editor's Corner' for the Picketts Lock Show in March. The idea was so that Practical Wireless readers could meet Editor Rob Mannion G3XFD at one end of the PW & SWM Stand (Stand T in the Red Hall) and Editor of Shorn Wave Magazine Dick Ganderton G8VFH at the other end. However, we had forgotten they were both railway enthusiasts! Dick has built another miniature steam locomotive and Rob has borrowed an appropriate uniform to run BR (Bob's Railway, while readers wait for their books to arrive on platform 1! So, come and join the fun on March 9 and 10, we'll look forward to seeing you.

There are 12 differences to mark on the right-hand version of the cartoon this month, good luck.

Entries to reach us by Friday 22 March 1996:

PRACTICAL WIRELESS	SHORT WAVE MAGAZINE
	Story Story
	CN3Con 26

Name	~Callsign
Address	dania (Ariangan) yang pangan panahali katawa
	Postcode

Send your entry (photocopies acceptable with corner flash) to: Spot The Difference Competition, March 1996, PW Publishing Ltd., Arrowsmith Court, Station Approach, Broadstone, Dorset BH18 8PW. Editor's decision on the winner is final and no correspondence will be entered into.

FIRST PRIZE: A year's subscription to *Practical Wireless* or a £20 book voucher. SECOND PRIZE: A six month subscription to *Practical Wireless* or a £10 book voucher.

☐ SUBSCRIPTION

VOUCHER

TO SON

RECEIVING

PW's Postbag. If your letter is published you'll win a prize.

Manufacturer's Viewpoint

Dear Sir I read with some amusement 'Manufacturer's Viewpoint' in the January 1996 PW. David Wilkins G5HY's long letter about how he manages to 'separate' while admitting to control over both simply fails to ring true in a big way. Does he really think that we are all going to go round saying 'well, we've had it from the horse's mouth now, so it MUST be genuine', I rather think what we received was from

the horse's other end.
About PW's review policy and taking Bill
Kitchen's question of 'Still
Amateur Radio?' (also PW
Jan 96) into consideration isn't it time that PW came out of the closet and renamed itself 'Wireless Review?'. This would justify the modern design of the magazine, it's content and it's purpose so much more effectively to its readership.

P. Walton Manchester

Editor's comment: The PW Editorial team strive to create a 'balance' of articles which appeal to readers. Our reader surveys consistently indicate that equipment reviews are very popular features. Because of this we try to publish varied, accurate and unbiased reports. The reviews include kits and readybuilt equipment obtained from manufacturers ranging from 'one man' companies to large international concerns. They aim to reflect all price levels and interests. All reviews are written by authors who are chosen

and commissioned specifically by an Editor who guards his professional journalistic independence and high ethical standards (and those of PW!) very closely. G3XFD.

The 1930s

Dear Sir

Thank you for the 1000th issue and the Diamond Jubilee issue of Practical Wireless, I have found the articles and pictures relating to the 1930s very interesting. I made up the 'Lissen' s.w. kit and remember well tuning into W2XAD Schenectady, New York, it was quite something then. Also, the picture of the 30 line disc television receiver reminded me of the shop window in Guildford in which it was being demonstrated.

F. J. Waller Cornwall

Editor's comment: Mr Waller wrote to us after discovering PW on sale in a local newsagent. It appears that he had last experienced radio construction (and PW!) before the Second World War. I sent him copies of our special celebration issues as I'm very pleased that both the magazine and pre-Second World War readers are much in evidence! And in fact, the team would be very interested to hear from readers who have memories of PW from before 1939.

Letter To America

Dear Sir,

Ref: Ed Taylor WT3AU's 'Scene USA', PW January 1996. Thanks Ed for your article (particularly with reference to 'The Morse Test'). I have felt for some time that the requirement for a 'One Time' proficiency in Morse does nothing to assist anyone to access the h.f. bands.

I am the first to recognise the value of c.w. as possibly the only method of communications under certain conditions and also the great pleasure that it gives to its adherents. To this end I would like to suggest that a portion of all h.f. bands must be kept for

the sole use of c.w. practicioners. If the non-c.w. operators wish to practice Morse then they have access to specific frequencies in the v.h.f. and u.h.f. bands.

As a s.w.l. I have listened to s.s.b. contacts on the h.f. bands well as v.h.f. and u.h.f. And I have to say that in my experience you will hear more courtesy and correct operating procedures on the latter bands! The passing of a Morse Test does not seem to carry with it the wisdom or manners that some people seem to think it merits.

My suggestion would be that the current Morse Test remains in place for those who wish to have access to the c.w. frequencies on the h.f. bands. I also think that access to the non-c.w. part of the h.f. bands be made available to 'Class B' operators after a period of not less than two years operations on the v.h.f. and u.h.f. bands.

Hopefully this would give time for newcomers to the hobby to learn the niceties of behaviour on bands, which in general, are confined to working contacts within the UK.

When such experience has been obtained, an operator should be able to operate in a considerate manner and to give a good account of themselves when making international contacts on the h.f. bands.

I realise that many c.w. operators will not be happy with my suggestion, but how many 'would-be' h.f. operators practice c.w. after they have successfully passed the Morse Test? I suggest that it is not a very large proportion. Perhaps you and/or other radio amateurs have ideas on the subject. I would be interested to hear them! Keith White G7HQR

Attracted Into Radio

Dear Sir

I would like to suggest that if more young people are to be attracted into the hobby of amateur radio, it might be a good idea if you reprinted some of the construction articles from previous years, 1960-1990 perhaps. I have in mind some of the circuits, such as the Direct Conversion

Morse Test

Dear Sir

There is a lot of controversy about Morse at the moment in the radio amateur community. I have just passed my Morse test and would like to say that whilst studying some of it was less than helpful.

I have a full time job and there were times when I had to force myself not to sit in a chair in front of the TV, but to turn the computer on and spend an hour or so doing Morse. It was I suppose a great advantage that I am not married or it could have ended in divorce on the grounds on unreasonable behaviour!

In the area that I live there are no Morse classes and although a friend of mine had offered to send me some Morse for a few weeks before the test, illness stopped this. So I had nothing but my computer and the very excellent Morse program from D. Brandon G4UDX. This program

not only gives random Morse, but also has QSO style Morse tests and a facility to connect a key and practice sending. I cannot overstate my gratitude to Mr Brandon.

May I say that the feeling of elation I got on opening the letter containing the RSGB's pass slip has more than made up for the struggle of learning Morse. Despite being as nervous as a kitten on the big day, the examiners did all in their power to put me at ease.

So for me, h.f. will not just be another band, but will be something I have earned a right to use and will respect all the more for having done so. I hope that this letter is of some help to others learning or thinking of learning Morse at a time when so many voices are saying why bother, it will be worth it in the end, not only for access to h.f., but also for the feeling of self-respect.

G. Fowler G7MHT soon to be G0??? Derby

Superhet of Jan 1978 for instance. This is a super little set and gives a very good account of itself.

There were circuits for Resonance Indicators, Continuity Testers, Aerial Tuners, Low Cost Power Units, etc. All could be made from a handful of components in a paper bag, consisting of very little.

I agree with Bill Kitchen G4GHB (January 1996 PW) that it is not a good beginning for youngsters to start out on 100W-400W, all singing and dancing rigs costing thousands of pounds. Anyone can go to a shop with plastic and buy the most exotic creation, but very little satisfaction will be achieved having done so. That's not what amateur radio is about.

Progress towards that goal perhaps, but it is not the place to start. Eric Smith ex RAF W/Op 1943-1947 Woking Surrey

Middle Class **Attitudes**

Dear Sir

Did it ever occur to the people clamouring to keep the Morse Test, that the hobby might just attract more incomers by ditching its traditional 'Middle Class' attitudes?

Going by the numbers of 'old timers' writing on the subject you'd think that abolishing the Morse Test was the first step to abolishing the Monarchy and declaring a Republic! It's high time the Morse Test was replaced by something more relevant and practical. Let's face it, the Morse Test now belongs to the same era as 'Means Tests' and outside toilets! G. R. Wilkie

GM0RMT

Stirling

Scotland

The RAE, OSL Cards & G4BXD

Dear Sir

This is a 'double-barrelled' letter to PW in reply to 'Editor's Keylines' on the RAE and other club matters.

Through our club we have a commercial agreement with the Bilston Community College For Adult Further Education. (Our Club Secretary is the RAE lecturer). There is a condition though, to take advantage off the agreement you must be a Student Club Member and put in an agreed number of hours at club meetings. But the bonus is that students get their RAE tuition free and only pay for their exam.

The areas we cover are Willenhall, Wednesfield. Walsall, Wolverhampton, Essington and many other places. Next, I must mention our club card and logo. We are lucky because the club QSL card which we use for special event stations is sponsored by the Lock Union!

Finally, I must mention Ben Nock G4BXD. I have seen Ben in action and was very impressed indeed by his talk on 'Valve & Vintage' at our club. Ben makes light of his disability and he has my admiration. J. H. Clifton GOUIU Willenhall & District **Amateur Radio Society**

Editor's reply: An interesting letter Mr Clifton. The arrangement

Same Vintage

Dear Sir

Ref. Bill Kitchen G4GHB's 'Star letter' published in the January 1996 edition of PW. As an amateur of the same vintage as Bill and still using only my 21 year-old Heathkit SB102/200, I agree with his sentiments concerning the barrier posed to the entry of dedicated youngsters to the h.f. bands by the high cost of commercially built transceivers. The problem being compounded by the loss of ability these days to construct home-brew equipment.

It was of particular interest to read the copy of the Director of Mobile Services Radiocommunications Agency's letter in the same column where it is clear from his choice of words that the distinction presently existing between Class A and B Licences is about to be removed. In such, (I think) now inevitable circumstances it seems, with

Crystal Attraction

Dear Sir

Bill Kitchen G4GHB (January PW) has hit the nail on the head, how can we expect anyone to become interested in amateur radio at all, when all they see at special event stations is equipment costing hundreds, if not thousands of

As a former Scout Leader, amongst the several bits of equipment I used to take along to Scout JOTA stations was a home-made crystal set. This was built using 'breadboard' construction to look deliberately 'Heath Robinson'.

On most occasions I offered a prize to anyone who could tell me how it worked. Every conceivable explanation was given, solar power and wind power being the favourite!

Of all the bits of equipment used, or on display, my old crystal set was often the centre of attraction.

Personally I find it sad that today many amateurs can no longer build even simple equipment such as power supplies, aerials thot antennae which are found on insects), simple a.t.u.s. etc. I take more pride in showing visitors home-made equipment than any of my commercial gear.

Judging by your practical projects articles, you are attempting to highlight the practicalities of the hobby. You might consider it worth repeating articles from several years ago, such as the 'Marchwood' power supply for example and re-starting the 'Mods' column for newcomers to PW and amateur radio who have not had the opportunity to read these items.

Be assured, once you start making your own equipment, the bug bites and it adds an extra dimension to the hobby.

Colin Topping GM6HGW Fife

*************************** your club has made with

the College of Further Education seems to be one which could be copied in other locations. The 'sponsored' QSL card is a good idea too. (Well, a certain electricity generating concern 'sponsors' the weather forecast on ITV don't they? So why not OSL cards?). And I feel sure Ben G4BXD will be pleased to hear you enjoyed his talk on

The Star Letter will receive a voucher worth £10 to spend on items from our Book or other services offered by Practical Wireless. All other letters will receive a £5 worder. will receive a £5 voucher

'V&V'.

Specifications Explained

Dear Sir

I have followed Ian Poole G3YWX's series 'Specifications...The Mysteries Explained' with great interest. Ian's writing skill and the 'short, sharp and concise' style of his monthly column has been a great help to me (and no doubt to others).

IIS MONTH'S STAR

As a student hoping to take Electrical/Electronic Engineering as a subject when I go on to University from Sixth Form College, I feel that lan's series would make an interesting book. Perhaps PW might consider my idea? Steve Andrews

Newark Nottinghamshire

Cumbria

Editor's comment: Ian's excellent series comes to an end soon. Perhaps readers would let us know what they think of your suggestion Steve. And we wish you the best of luck with your studies.

due respect to Bill, that the high cost of h.f. rigs may become the only bulwark against severe deterioration of the presently good standard of operation and courtesy found on the h.f. bands.

I would never agree to privilege based upon ability to pay but strongly support the suggestion already put forward that Licence Grading based upon willingness to prove an increasing level of technical knowledge would protect the already crowded h.f. bands from ruination by overcrowding while at the same time reintroduce the (largely) lost ability for home-brew, thereby partially surmounting the problem of the high cost of commercially built radio equipment and the elitism which goes with it.

The Morse Code test is dead. Long live home-brew and licence grading by proven technical knowledge. Robert Percival G4DBA

Send your letters to the PW Offices, marking it clearly for 'Receiving You'

NOWLECT

For Radio Beginners Of All Ages

This month Elaine Richards G4LFM dips into a selection of newsletters and leaflets to bring you her usual interesting and informative read.

As I'm writing this column during the Festive break there aren't many letters around.

And as I've got lots of different newsletters and leaflets that have been sat on my desk for a month or two, so I thought I'd pull some information from these for a change.

Metroplex

Metroplex is the second largest amateur radio repeater club in the USA and their reference guide has been passed on by Phil G3YPQ. What an organised group!

Part of the Metroplex reference guide is their Operating Practice for their repeaters. It made very interesting reading and many of the 42 points travel well across the Atlantic.

Many of the 'rules' are really just good manners like not barging into conversations uninvited, using unnecessary jargon and not hogging the repeater. But there was one point that made me stop and think: 'Thieves Are Listening'

If you are taking your family on holiday for a week, do not tell the world. You many return to find a house that was broken into by thieves.

The thieves knew they had plenty of time and that you live in a white house with green trim on the corner. They knew exactly how to get to your house because you gave out directions over the receater last week.

Thieves listen on radios and scanners. Wait till you get back home before you start boasting about your yacation.

What do you say if someone on a repeater innocently asks "Where is Harry W2QAQ?". Please, please do not say he has taken his family to Hawaii for two weeks!

What good advice! If you are new on the air, sit and think about some of the things that get said over

STELAR

Just last month I mentioned the STELAR (Science & Technology through Eductional Links With Amateur Radio) group, since then I've heard from David Haigh who took the course early last year. He found it very hard work, but says it was a most enjoyable experience.

David recently set-up a radio station at his local primary school and hopes that some of the interested children will take up radio as a hobby. While on the course, Mr Haigh took a few photos showing what went on.



A representation of the radio room on the STELAR course which David Haigh attended.

The STELAR course students look on as Richard Horton G3XWH takes to the airwaves.

If you're interested in joining in with the activities of STELAR then why not contact Richard Horton G3XWH at Harrogate Ladies College, Clarence Drive, Harrogate, North Yorkshire HG1 2QG. E-mail: g3xwh@amsat.org



Ideal Starter Kit


I've mentioned Walford Electronics in 'Novice Natter' before, and they've got a new kit out now. It's a regenerative t.r.f. receiver, called the Pitney.

The Pitney is able to receive all the normal modes (a.m., c.w. or s.s.b.) and has a basic frequency coverage of 1 to 5MHz. It's able to run

off a 9V battery or a 12V supply and uses 'Walkman'-type headphones.

Walford Electronics' Pitney is supplied complete with all hardware and detailed instructions. A single unit costs £27 plus £1 P&P, but discounts are available for clubs ordering 10 or more.

For more information contact Walford Electronics, Upton Bridge Farm, Long Sutton, Langport, Somerset TA10 9NJ. Tel: (01458) 241224.



repeaters (or on 144MHz, etc.). Are you or others being careless about what you say?

Please be careful about what you are saying, not only for your sake, but for others too. The bit about saying someone else has gone off on holiday could catch any of us out.

Morse Net

Morse is in the amateur news a lot at the moment with the business of the no-code license. Details have reached me (a bit late I'm afraid) about Alex 2E0AJS from Cheddar who is trying to get a Novice and Newcomers QSR Net going on Thursdays at 7pm local time and Sundays at 9am local time on 3.575MHz.

Alex is just 13 years old and should be encouraged in his venture. It could be worth having a go and joining in, Alex has worked Brazil with just 2W on c.w., so it can be a useful mode no matter what you have read recently.

Thanks to Nigel G0WIW who sent the information to the *PW* office in the first place.



Scottish News

I was reading the Winter 95 edition of *FM News*, the publication of the Central Scotland FM Group and found a good anecdote.

Alasdair GM3AXX writes a column in FM News

and mentioned the following story: 'Bob GM6FT, at aged 87, caused consternation in a recent YU contest. It happened thus - instead of giving a signal report plus serial number e.g. 59001 for the first contact, in this contest you give a signal

report plus the year you were licensed

'In among the 5990s and 5986s. Bobs report of 5925 caused many pregnant silences. He has since received letters and cards with congratulations and requests for a QSL card!'

Good for you Bob.

Just for the record, I found plenty of other things of interest in the FM newsletter, those of you who belong to that repeater group and therefore receive the newsletter are fortunate indeed.

The article 'Getting in the Picture' by Simon Lewis GM4PLM about amateur television and 'Observations from a 'failed DXer' by Wallace Shackleton GM0GNT were both informative and entertaining. Great reading!

First Steps

AMSAT-IJK

INTERNATIONAL

SATELLITE

P3-D

I 'started out' on the subject of AMSAT-UK this month after reading that the RSGB had presented a cheque for £25,000 to Ron Broadbent MBE G3AAJ for the AMSAT Phase 3D satellite project.

So. I thought that perhaps it was time to chat about the group. Mind you, I had to do some searching for the answers too.

Fortunately. AMSAT (the parent organisation) have sites on Internet (it does have its uses), so does AMSAT-UK. Anyway, this is what I learned.

The AMSAT organisation is a worldwide group of amateur radio operators
who share an active interest in
building, launching and then
communicating with each other
through non-commercial amateur
radio satellites. But you don't need
to be budding satellite designers to
join. Anyone who is prepared to

support the group financially to further the satellite causes is welcome.

The first satellite, OSCAR I was launched at the end of 1961, followed six months later by OSCAR 2. These satellites were built in people's garages and basements. They contained relatively simple beacon transmitters that used non-rechargeable batteries that meant they were only useful for a few weeks.

The early AMSAT satellites were principally launched on missions carrying weather satellites into orbit. Since that time they have shared launch vehicles with a whole host of other commercial, scientific and navigational satellites from a number of countries.

The organisation AMSAT-UK was set up in the early 1970s with just an occasional newsletter. but as time went on it got larger and demanded more time from the volunteers involved. Then in 1978, Ron Broadbent G3AAJ became the Honorary Secretary and started to organise the group on a more formal basis.

Ron built up the organisation in his spare time whilst he was working with Trinity House attending to the UKs lighthouses and lightships.

Then when he retired in 1985 he worked full-time for AMSAT, although how you can call the effort Ron puts into the organisation full-time I'm not sure - it ought be called a life's work! Ron's hard work was rewarded at the beginning of 1995 when we was awarded an MBE.

So, having sung the praises of the AMSAT-UK group, what do they do. Well, they support the amateurs in the country who use or want to use the network of amateur radio satellites.

They also raise some of the funds necessary to build and launch these complex pieces of electronics. But using satellites doesn't necessarily need masses of expensive equipment.

Let's look at using OSCAR-21. You need a 430MHz s.s.b./c.w. transmitter and a 144MHz s.s.b./c.w. receiver, so a 144 and 430MHz transceiver would work just fine. Another example is satellite RS10/11 which needs a 144MHz rig and an h.f. rig.

A very unflattering description of an amateur satellite is that it's a 'flying repeater'. By that I mean you talk to it on one frequency and listen on another frequency.

The specialist bit of satellite operation centres around your antenna systems. Not only do the antennas need to have high gain, but it's preferable to have elevation as well as the usual horizontal (azimuth)

Ron G3AAJ's hard work was rewarded at the beginning of 1995 when we was awarded an MBE.

control. The high gain is necessary both to project your signal to the satellite and also to make the most of the low power return signal.

Rather than recommend specific antennas here, I would recommend you read-up on the specialist literature to pick the system that will best suit your location and budget. As to antenna control, there are now many rotation and elevation systems available both new and on the second-hand market.

Of course having the kit is only part of the problem as you need to know where to find the satellite. This is one area where computing and amateur radio match together extremely well.

There are a wide selection of low cost and free programs available that will calculate the azimuth and elevation settings for all the current satellite systems. The only time that things get a bit complicated is when you want to work the fast moving Low Earth Orbiting (LEO) satellites.

Tracking LEO satellites requires computerised control of the positioning system. However, the later Phase 3 satellites move much more slowly and can be worked with manual antenna positioning.

If you are even remotely considering working through a satellite, send an s.a.e. (and 2×1 st class stamps) to AMSAT-UK asking for their information package and application forms. Or you could send £2.50 for a recent copy of their OSCAR News, the AMSAT-UK magazine to AMSAT-UK, 94 Herongate Road, London E12 5EQ.

I hope you've found this month's 'Novice Natter' Interesting and don't forget I'm always pleased to receive your news and 'natterings'. Send queries, questions and suggestions to the address at the top of the column. Cheerio for now.

Send your letters to Elaine Richards G4LFM, PO Box 1863, Ringwood, Hants BH24 3XD.

OMMUNICA

HF TRANSCEIVERS



YAESU FT-1000 MP DC

State of art HF

transceiver. Give us a bell for the best partex deals in the UK. RRP £2599

OUR PRICE £2249.95 FT-1000 MP AC £2849our price £2499.95



IIICOM IC-775 We offer the best part-ex

deals. Don't hesitate,

give us a call today and upgrade to this superb new transceiver, RRP £3699.

OUR PRICE **£3169.95**



KENWOOD **STS-870S**

The very latest HF transceiver from Kenwood. RRP £2399.

Picketts Lock Special £1999.95



ICOM IC-706

HF transceiver with 6+2m, RRP £1195.

OUR PRICE £1099



Plus FREE P-2512 power supply

ACCESSORIES



P-2512

25-30A power supply with variable volts (3-15). Dual meters (VS + amps) and over

voltage protected.

BBP £89.95

VECTRONICS VC-300DLP



UK's best selling ATU with dummy load + VSWR meter.

RRP £129.95

VECTRONICS VC-300M



300W mobile antenna tuner. Dual meter, power

RRP **£89.95**

VHF/UHF HANDHELDS

KFNWOOD TH-79E

UK's best selling dual band handheld. RRP £479.

OUR PRICE £399.95



YAESU FT-51R

Dual band handheld. RRP £529.

OUR PRICE **£429.95**



ALINCO DJ-G5

Dual band handheld. Picketts Lock Special. RRP £479.

OUR PRICE £379.95

UHF MOBILES



FT-290R11 2m all mode transceiver.

OUR PRICE £449.95

FT-690RII 6m all mode transceiver. **OUR PRICE £499.95** RRP £649.



ALINCO DR-610

AMAZING VALUE Dual band transceiver.

RRP £729. OUR PRICE £599.95 3 pieces only



FT-2500M

Rugged 2m mobile with 50w output and extended Rx from

140-174MHz. RRP £399. DUR PRICE **£309.95**

DIGITAL AUDIO FILTERS

DSP-599 (new) RRP £349 OUR PRICE £329.95 DSP-9 PLUS RRP £239 OUR PRICE £225 TIMEWAVE DSP-59 PLUS RRP £299 OUR PRICE £275 MFJ 748B RRP £249.95 OUR PRICE £229.95

SWR METRES

SWR METERS



RS-402

125-525 MHz (200W) FWD/REV/AVE/PEP PWR + Full SWR Indicator and Meter Illumination.

RRP £69.95 P&P£4

Nissei RS-102



1.8-150MHz (200W) FWD/REV/AVE/PEP PWR + Full SWR Indicator and Meter Illumination

RRP £69.95 P&P £4



TSA-6601

144-44MHz (60W) pocket PWR/SWR meter £34.95 (P&P £1.00)

TSA-6602 VHF/UHF ant matcher £34.95 (P&P £1.00)

MICROPHONES & EAR PIECES

MICROPHONES

MS-107 'K' Minature hand microphone. Fits Kenwood, Yaesu, Icom and Alinco

RRP £ 14.99 P&P£1



Nissei CT-221

Invisible Microphone. Microphone is hidden in earphone, just put CT-221 on your ear. It is easy for sending out or receiving signals.

(Please specify brand of radio when ordering)

£24.95 P&PFI



Nissei EP-300T

Over the ear earpiece with lapel mic & PTT. Fits Kenwood, Alinco, Yaesu or Icom (Please specify brand of

radio when ordering)

£19.95 P&P£1 This Ear/Mic comes with an "over the ear" earpiece as EP-300



Nissei EP-300

Deluxe over the ear earpiece. Fits all handheld radios.

CANONS

£9.99 P&P£1

NB: ALL PRICES INCLUDE VAT

★ Outside office hours 0589 318777 ★ Mail Order: Same Day Despatch ★

SALES PHONE - 0181-951

132 High Street, Edgware, Middlesex HA8 7EL Close to Edgware underground station (Northern Line). Close to M1, M25, A406.



Fax: 0181-951 5782 MON-FRI 10-6PM SAT 10-5PM



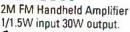
DELIVERY (UK MAINLAND) 24HR £10

WHITCHURCH LIGHTS M1 JNC 4(2 Mins A41) -4 A5 (A406) HIGH ST STATION WERE 132 A5100 (A1M)-M25 FROM THE NORTH
MISHEADING TO LONDON-TAKE
JNC4 ON M1, RIGHT AT 1ST ROUNDABOUT,
LEFT AT 2ND ROUNDABOUT-HALF MILE UP
LEFT HAND SIDE # CINEMA

HOW DO WE DO IT? CONSTANTLY CRITICISED BY OUR COMPETITORS FOR OUR LOW PRICING - YET WE ARE GROWING FROM STRENGTH TO STRENGTH. WE CONSTANTLY STRIVE TO KEEP OUR PRICES LOW, WE KEEP OUR OVERHEADS TO A MINIMUM AND NEGOTIATE THE BEST DEALS FROM MANUFACTURERS. THANKS TO OUR MASSIVE BUYING POWER YOU GET THE KEENEST UK PRICE WITH QUALITY ASSURED SERVICE.

ACCESSORIES

NB-30W





RRP £44.95

HANDHELD MOUNTS PAP 62



MA-339

Mobile Holder. Fits all H/Held radios. Sticks onto dashboard of car.

RRP £9.95

QS-200 Air-vent h/held holder	£9.99
QS-300 Desk top h/held holder	£19.99

COAX SWITCHES (P&P £2.00)

CX-401	4 way (SO-239)	£39.95
CX-401 'N'	4 way (N TYPE)	
CX-201	2 way (\$0-239)	£16.95
CX-201 'N'	2 way (N-tino)	£21 0E



SCANNERS

YUPITERU MVT-7100

The ultimate h/held scanner covers everything from 500kHz-1650MHz, All mode. RRP £419.

Picketts Lock Special

£299.95





Wideband Desktop Scanner with rotary tuning and tone encoder £349

Limited Stock

S/HAND & FX DEMO

AESU FT-990AC

Immaculate condition.



£1499.95

TS-850S	As new	£1199.95
IC-761	As new	
IC-737	Immaculate	£1099.95
TS-680S	VGC	£849.95
TS-140S	VGC	£749.95
TS-530S	VGC	
JST-135	VGC	£1399.95
DX-70	Ex-demo	£849.95
DJ-580	As new dual	£339.95
DJ-560	As new	£299.95
IC-W21	VGC	
FT-73R	70cm handy	£199.95
IC-W2E	VGC	£299.95
IC-32E	VGC	£289.95
IC-2E	2m handy	£119.95
TM-215E	VGC	£199.95
IC-2SRE	2m + wideband Rx	£299.95
IC-200H	2m mobile	
FT-4700RH	Dual band	
	(Ex-demo	
FRG-7	Comms receiver	
FRG-100	SW receiver	
HF-225	SW receiver	
HF-150	Comms receiver	£349.95
IC-R71E	Comms receiver	£699.95
MVT-7100	As new	
MVT-7000	VGC	£229.95
IC-R1	Miniature h/held	
AR-1500EX	As new	£249.95
AR-1000	Wideband scanner	
AIR-7	As new	
WIN-108	Airband Rx	
FL-3	Audio filter	£129.95

OPTOELECTRONICS

NEW OPTO SCOUT 3.1-Mk2



NO INTEREST, YOUR JOKING! Latest Mini Frequecy Finder From Optoelectronics. It will capture and memorise up to 400 frequencies that can be recalled directly into

the AR8000. Supplied with ANT, Nicads and Charger.

RRP £399 Scout interest free! £49 deposit 10 months @ £35 = £399





NEW OPTO CUB

The Cub is ideal for communication, surveillance and recreational monitoring applications. From 10MHz-2.8GHz

The Cub has maximised sensitivity for detecting RF in the near field and displaying the frequency detected. The cub features a digital filter that reduces false counts and random noise, digital auto capture that acts like an intelligent hold button allowing any frequency captured to remain displayed as long as needed.

RRP **F130** (includes nicad charger antenna)

NEW DB-32



A Minature Wideband Antenna. Receives 30 - 1200 MHz. Transmits 2m/70cm, BNC fitting only 1.5" long its supperb for its size

SERENE ANTENNAS - THE WORLD'S No

Probably the most highly recognised manufacturer of VHF-UHF Base Antennas around the "globe". We have been selling this range for the past three years and have found they not only offer excellent value for money but are also built to last. Serene also make for other companies such as "Watson" - buy direct from us and save up to 20%!

SERENE BASE ANTENNAS

		(P&P £8.50)	OUR
TSB-3315	GF	144/70, 8.5/11d8 (5.4m)	PRICE @129 95
TSB-3301	GF	144/70,6.5/9dB (3m)	£64 95
TSB-3302	GF	144/70, 4.5/7.2dB (1.7m)	£49.95
TSB-3303	GF	144/70, 3/6dB (1.1m)	£34.95
T\$B-3002	AL	144MHz, 6.5dB (2.8m)	£34.95
TSB-3001	AL	144MHz, 3.4dB (1.4m)	£79 9 5
V-2000	GF (6m/2m/70cm, 2.1/6.2/8.4dB (2.5m)	£119.95
GP15N Con	net	6m/2m/70cm 3-6.2-8.6 1BI (2.4)	£124.95
		P&P 52 00 on	

ACCESSORIES the following

TSA-6001N Duplexer (+Coax) 2/70. TSA-6003 Duplexer (Sockets) 2/70 £19.95

HIGH QUALITY NISSEI MOBILE ANTENNAS P&P £4,50

DB-7900	144/70 cms, (5/7.6dB) 1.5m	£49.90
DB-770M	144/70 cms, (3/5.5dB) 1m	£22 %
DB-1304	144/70 cms, (2.15/3.8dB) .41cms	£19.95
DB-EL2E	144MHz, ¼ths, 4.5dB (1.8m)	£29.95
DB-285	144MHz, %ths, 3.4dB (1.3m)	£13.95

MT-1301 H/Duty Mag Mnt + Coax......Top Quality 224.55 MT-3302 H/Duty Hatch/Trunk MntTop Quality #24.55

HANDHELD ANTENNAS

P&P£1

NE-300 High gain 2m + 70cm telescopic antenna. 8 inches long wideband receive

T-2602 2m/70cm/23cm (2/3/5.5dB). ACCESSORIES P&P £2.50 on the following Flexible antenna with wideband receive (14° long BNC).

For even greater savings see you at Picketts Lock, Blue Hall Stand Z

Green Spotlight

Compiled by Zoë Shortland

Dacorum Amateur Radio Transmitting Society

The Dacorum Amateur Radio Transmitting
Society is your local radio club and welcomes members new and old, male and female, whether licensed, interested in short wave listening or computing and electronics. The club meets two times each month at the Girl Guide Headquarters, Queensway, Hemel Hempstead, next to the British Legion.

The first meeting in the month is an informal evening and is held on the first Tuesday of the month. This is a social evening where members talk radio and computers, sort out equipment problems, etc.

The second meeting of the month is an informal evening held on the third Tuesday of the month where a lecture or a talk on radio and computing is presented to the members. From time to time, non radio related talks are also given. Liquid refreshments are available at all club meetings.

The present membership is about 50, with ages ranging from 20 to over 80. The Dacorum ARTS also have licensed members, short wave listeners and members working towards the various types of licence that are now available.

The Society provides full training for the Novice 'A' and 'B' licences, help with the 'B' licence and training for the 12w.p.m. Morse code test for the 'A' licence. The present club membership has a variety of interests and skills.

Canadian Update

Remember reading in last month's Club Spotlight about the Canadian Amateurs? Well, Club Spotlight has recently received a FAX from Jim Hatch G3OOL regarding the proposed Net, and Jim says that a frequency for 3.5MHz has been found.

The Net will meet on 3.632.4 every Thursday afternoon at 1500Z. Further frequencies and meeting times will be forthcoming in the future.

These range from computing through construction to Morse code operation.

Amateur radio is a fascinating hobby, encompassing computing, long-distance communication, short wave listening, construction and operation of equipment.

The Dacorum ARTS provides an amateur radio display at the local carnival and is responsible for the marshalling of the parade using amateur equipment. The Society also helps with local scout and guide events like Jamboree On The Air (JOTA) and Thinking Day.

The annual membership fees are:
Basic - £8.50, UB40 &
Retired - £7.00 and Family - £12.50. This membership fee includes a copy of the Society's club magazine, DARTS, which is produced four times a year.

Why not pop along to one of the meetings, you'll surely be made most welcome. If you would like to know more and cannot get along to a meeting, contact either the Club Chairman, John G0FSP on (01442) 66789 or the Club Secretary, Nick G7KFQ on (01582) 620507.

All Change At Stockport

At the Stockport Radio Society's AGM held on December 13, the following changes occurred. The new Hon. Sec is (once again) Jim France G3KAF, whose address is 34 Ladythorn Road, Bramhall SK7 2ER and the new Chairman is Bernard Naylor G3SHF, and his address is 47 Chester Road, Poynton SK12 1HA.

Southampton Amateur Radio Club

The Southampton Amateur Radio Club meet every Monday evening either at Cantell School, Violet Road, Southampton or at the QTH of Malcom GIUWL. Full details can be obtained from Harold McIntyre, 42 Dunvegan Drive, Lordswood, Southampton SO16 8DD or telephone on (01703) 737715. New members are always welcome.

The club hopes to run a special event station on Saturday June 29 1996 to celebrate 135 years of Lockerley Primary School. The callsign GB2LPS has been applied for (further details nearer the time).

All Time High For Trowbridge

The year 1995 has seen club membership of the Trowbridge & District Amateur Radio Club rise to an all time high of 44. The club has also been involved with several special event stations including GR5OS and GB125BRS. The club also provided the talk-in station GB4LR for the 38th Longleat Mobile Rally.

Club membership has been bolstered by

candidates from last year's RAE course held at the club venue and more recently by the weekly c.w. tuition class.

Throughout the year, the club has enjoyed several interesting and informative talks and social nights have been well supported.

The diary for 1996 is well in hand and topics covered will include QRP, home-brew equipment and quad antennas. It is also hoped that an RAE class will run from next September.

The current c.w. class is due to run until early February. Visitors are very welcome to attend on main meeting nights, however, there is a small charge.

The Trowbridge Club is a small and friendly group providing a focal point for the hobby, in and around the West Wiltshire area. Meetings are held at the Southwick Village Hall, Southwick, Nr. Trowbridge, Wiltshire. All meetings, unless otherwise stated, start at 8pm.

The Club also meets on the 3rd Wednesday of each month for an



Some of the members of the Southampton ARC taken at Cantell School just before the Christmas break.

"keep the Hews and those Club magazines comina!"

Club Reminders

The Wimbledon & District Amateur Radio Society meet on the second and last Friday of each month at 7.30pm at St. Andrews Church Hall, Herbert Road, Wimbledon SW19. The first meeting of the month is a general natter night, combined with Morse practice and tuition and some h.f. 'phone operation using the club callsign G3WIM

On February 9 there is an evening of Morse practice and h.f. operating using the club callsign and on the 23rd there is an surplus equipment sale. On March 8, again this is an evening of Morse practice and h.f. operating using the club callsign

For further information contact the club secretary Charles G7OYN on 0181-679 1387 or E-mail chasr@cix.compulink.co.uk

Meetings are held at 7.30pm for the Newquay & District Amateur Radio Society at Treviglas School, Newquay, Cornwall, Membership is about 15 and the age group ranges from 12 to some retired gentlemen! and include Novices as well as Class A and B members.

There is no pre-arranged programme, but there are various evenings which include talks, demos, equipment building activities, quite a bit of nattering (an important part of any radio club!) and always coffee and biscuits! The members are also keen on contest work and participate in several contests throughout the

The club callsign is G4ADV and the club say they welcome any stations who hears their call. Anyone with an interest in amateur radio can visit or join the club. More information and details can be obtained from Maggie Reed G0KEM, Secretary, on (01726) 882752 or via Packet BBS GB7NEO.

The Guildford & District Radio Society meet on the 2nd and 4th Friday evening each month at 7.30 for 8pm in the Guildford Model Engineers Society Clubhouse. Stoke Park, Guildford, Surrey. Throughout the year, the Society try to arrange a series of interesting speakers on club nights as well as natter and

construction evenings and junk and equipment sales.

The Society is active in contests such as h.f. and v.h.f. Field Days, organises d.f. hunts and has the occasional club BBQ. Visitors and new members are always welcome at the club nights and further details can be obtained from the Honorary Secretary Michael Marshall G0RXX on (01932) 344351.

The St. Austell Amateur Radio Club meet on the 1st and 3rd Monday of the month at the 'Skywave' premises, 47 Trevarthian Road, St. Austell, Tel: (01726) 70220 or during term time at 'Poltair School', Trevarthian Road, St. Austell, For more information, contact the club's Secretary, Reg G4TRV on (01726)

72951

The (Wigan) Douglas Valley Amateur Radio Society have now found a permanent venue. The Society now meet on the first and third Thursday of the month at the Wigan Sea Cadet HQ Training Ship Sceptre, Brookhouse Terrace. off Warrington Lane, Wigan.

Contact D. Snape G4GWG on (01942) 211397 for more details.

The Sutton & Cheam Radio Society meet on the 3rd Thursday of the month at 7.30 for 8pm at the Sutton United Football Club, The Borough Sports Ground. Gander Green Lane, Sutton. Surrey. Natter nights are the 1st Thursday of each

month at 8.30pm (approx) in the bar.

On February 15 there is a constructional contest and on the 18th, it is the RSGB National VHF Convention at Sandown Park. Esher. On March 2 there is an annual dinner.

Find out more by contacting the Secretary John Puttock G0BWV on 0181-644 9945.

Formal meetings are held on the 1st and 3rd Fridays of each month for the Mid Sussex Amateur Radio Society, at Marle Place Further Education Centre, Leylands Road, Burgess Hill, which opens at 7.30 for a 7.45pm start. The Clubroom is open on all other Friday evenings for informal gatherings and

Contact Paul Everett G7SRV (Secretary) on (01444) 458372 for more details about the Society.

On March 14, the Kings Lynn Amateur Radio Club have a talk on the Nuclear Industry by a member of the Speakers Panel Service, British Nuclear Fuels, Seallfield, starting at 8pm. All are welcome. Refreshments will be available.

The location for this talk is at the Scout HQ, Chequers Lane, North Runcton. Nr. Kings Lynn, Norfolk, For talk-in call on RB4, GB3KL, For more information, contact Ian Cooper G0BMS, Honorary Secretary, on (01553) 765614 or @ GB7OPC Packet BBS.

Visit From Waters & Stanton

Waters & Stanton will be visiting the Hoddesdon Radio Club on Thursday 29 February for the third time and all visitors will he most welcome. This is always an enjoyable evening when new products and rigs are on display.

All local clubs will be notified as usual. Further details on the club including a map and magazine can be obtained from Don G3JNJ on 0181-245 3678.

informal natter/social night (except in October when it will be on the 1st Wednesday). Visitors are always welcome (fee of 50p). Access is satisfactory for disabled visitors, from the adjoining car park.

For further details. contact the Club Secretary Ian Carter G0GRI on (01225) 864698 (evenings and weekends).

Hernia Cup **Competition 1996**

Having won the aptly named Hernia Cup at Farnborough last year, the **Echelford Amateur** Radio Society are now arranging and hosting the competition in 1996. To those who don't know, or who have forgotten, the competition takes place annually between radio clubs in the local area and consists of a Question and Answer session between teams of up to five people. A club may field more than five, but the team will consist of the five who make the most marks.

At this early stage, the society need some idea of the number of clubs who

would like to take part this year. The proposed date is Thursday 28 March 1996 at 1930 for a 2000 start, at the location on The Community Hall, St. Martins Court, Kingston Crescent, Ashford. Middlesex. This is about a mile or so east of Staines town centre, just off the Kingston Road.

A map will be enclosed with the final details of the evening arrangements nearer the time. Tea and coffee will also be served during the evening. At this time, however, an expression of interest is all that is required.

The invitation is being sent to the following radio clubs: Bracknell, Farnborough, Guildford. Racal and Reading, If it arrives at the QTH of someone no longer an official, the society are asking for members to pass it on to the current secretary.

To find out more. contact Pete Townshend G6PMT, Hon. Sec. on (01344) 843472 or write to: 48 Cabrera Avenue, Virginia Water, Surrey GU25 4HA.

The Garmin GPS 45 Personal Navigator

By Peter Barville G3XJS

Peter Barville G3XJS

tries out an
interesting satellitebased navigation
system. And now Peter
is equipped with
SatNav there should
be no doubt what WAB
'square' he's in!

An unusual and different review for me this time! So, before describing the operation of the GPS 45 Personal Navigator, it will probably be useful to offer an explanation of the satellite Global Positioning System (GPS).

As a result of difficulties experienced in the Vietnam conflict, the US military decided to develop an accurate navigational system for use by its forces. Early experiments involved a localised LORAN system, but these were not very successful.

The USA then turned to a system employing four satellites in high orbit above the earth. Although offering advantages over earth based radio systems, the satellite system still tended to be inaccurate, as positional fixes could only be obtained every two hours.

Hav-Star System

The Nav-Star system was the next to be developed, and was operational (in a limited way) from 1986. But the small number of orbiting satellites meant that there was only three to four hours coverage per day.

Plans to increase the number of satellites were severely delayed by the Challenger Space Shuttle disaster of 1988, as the shuttle was the main launch vehicle for the satellites.

However, the present GPS system became partially operational when hostilities in the Gulf commenced in 1990. By this time a useable constellation of 21 satellites were in position, and the US Defence Department offered the system to civilian use a little later. It is this same system which we are able to use today.

There are now 24 GPS satellites. They orbit the earth twice a day, 11,000 miles above the earth, transmitting information about their precise position and elevation.

A GPS receiver (such as the GPS 45) acquires the signals from each available satellite. Next, it measures the interval between transmission and receipt of the signal, and then determines the distance between it and the satellite.

Once the receiver has calculated the data for (at least) three satellites, its location on the earth's surface can be determined. Almanac data is general information on the location (and health) of each satellite in the constellation, and can be received from any of the satellites.

A GPS receiver with a current almanac in its memory knows where in the sky to look for satellites, given its last known position, and the time of day.

Almanac Information

When the GPS 45 is switched on for the first time, it will have no almanac information in its memory. So, it will need to discover which satellites are available, and their positions.

Signals from the satellites do not travel well through obstructions (buildings, trees, etc.). So, in order to let the GPS 45 carry out this operation, the manufacturers recommend finding a large open area with a clear view of the sky from horizon to horizon.

The manual suggests the initial acquisition period will be between seven and a half and 15 minutes, although the review model took around 20 minutes. Once this operation is completed, however, the GPS 45 (when it is next switched on) will already have a 'last known position' in its memory, and the satellite

GARTISIN

acquisition time drops to around two minutes.

The GPS 45 is not dissimilar in size, and weight, to the average mobile phone or amateur handheld rig. The attractive black and white case is well constructed, and should be able to withstand the rigours of outdoor life.

A carrying case is provided (with belt attachment strap) for additional protection, although it's not possible to operate the receiver whilst in the case. The unit fits easily into the hand, and the liquid crystal display (which takes up nearly half of the front panel) is easy to read. A backlight is provided for night time conditions.

"There are now 24 GPS satellites.
They orbit the earth twice a day, 11,000 miles above the earth".

Seven Buttons

With only seven buttons on the receiver, the front panel has a very uncluttered appearance. But don't be misled - the GPS 45 is an extremely versatile piece of equipment.

There are four main display 'pages' which can be scrolled through using the Page button. And a very large number of additional facilities can be accessed via the on-screen menu system.

When the GPS 45 is switched on, the Status page will appear. This provides a visual reference of satellite acquisition (and their position in the sky) along with signal strength bars for each.

Once sufficient signals have been acquired, the Status page will be replaced by the Position page. This shows not only your precise position (to within 15m!), but also your heading and speed (assuming you are moving), altitude and the exact time.

I didn't have any trips to unknown territory planned. So, I decided to take the GPS 45 for a walk around the village where I

The Position page provided immediate indication of my heading and speed, while the Moving Map page drew a graphic display of the route I was taking. Usefully, this dynamic map display is automatically updated in real time as you travel. In addition, particular locations can be marked (and named) as you reach them.

Each of the locations is called a Waypoint, and I chose to mark my start point, the village pond and the local pub. A potentially very valuable feature is the GPS 45's ability to provide graphic steering guidance to any of the stored Waypoints. At least I could now find my way back to the pub, or (perhaps more to the point) home again after a visit there!

Moving Map

It's possible to zoom and pan around the Moving Map display. With 12 different map scales to choose from, the whole route can be viewed, or just a small part of

It was quite remarkable to see my route around the village being displayed on the receiver's screen. However, because the unit is continually plotting its position, I found it prone to short term inaccuracies, due to temporary

loss of signal from one or more of the satellites.

The problem was caused by proximity to buildings, trees, or even the screening effect of my own body. More reliable results were obtained by holding the GPS 45 away from my body, but this wasn't comfortable for long periods.

Because of the screening problems, I felt the need for a facility to be able to 'freeze' (or pause) the system. This would enable the user to study the

the receiver began losing the satellite signals.

However, it's possible to remove the small antenna from its BNC socket on the receiver and install it outside the car, fed via a length of coaxial cable. In fact, a remote antenna mount (with a small suction pad) is available at an additional cost of £41.

I've no doubt that the external antenna will provide much better results for in-car use, and (except in built-up areas) provide superb navigational information.



Manufacturers Specifications

Physical

Case Size Weight

Temperature Range

Waterproof, dry nitrogen-filled. 150.5 x 50.1 x 10.23mm 284g with batteries -15 to 70°C

Performance

Receiver Acquisition time

Update Rate Position Accuracy

Velocity Accuracy **Dynamics**

Input Battery Life

Differential-ready MultiTrac8 Approx 20 seconds (warm) Approx 2 minutes (cold) Approx 7.5 minutes (AutoLocate) 1/second, continuous 15 metres RMS (*) 5-10 metres

with DGPS corrections (**) 0.1 knot RMS steady state Performs to specification to 3G

Power supply

4 AA batteries or 5-40V d.c. 10 hours (normal mode) Up to 20 hours (battery saver mode

* Subject to accuracy degradation to 100m 2DRMS under the US DOD-imposed Selective Availability Program.

** With optional GARMIN GBR 21 Beacon Receiver Input.

displayed information without running the risk of screening the receiver from its satellites, and thereby producing 'false' positional data.

In The Car

My next experiment was to take the receiver with me in the car. And in order to give it the best possible view of the sky, I put it above the dashboard, just inside the windscreen.

I expected the screening effect of the car body to prevent the GPS 45 from working too well. but to my surprise it seemed able to plot our position as I drove along. Once again, I felt that a 'system pause' would have been very useful because, as soon as I removed it from inside the windscreen to look at its display,

Latitude And Longitude

The default setting for the positional information is latitude and longitude (degrees and minutes). You can also select degrees, minutes and seconds; degrees only; UTM co-ordinates; or British, Irish or Swiss Grid

When the British Grid format is selected, the GPS 45 will show which 'Worked All Britain' (WAB) square you are in. This is ideal for mobile and portable WAB operators.

Many is the time I have been asked when mobile (even on the h.f. bands) which WAB square I was in at the time, and have had to admit that I didn't know. The GPS 45 will solve this problem

"It was auite remarkable to see my route around the village being displayed on the receiver's screen".

Continued on page 22

HAS MARTI

on our new and used Keep a 'Golden Eye'

ICOM IC-736. SAVE £300! Now that the six

metre "season" is with us, why not treat yourself to a new 100w HF Transceiver, 100w 6M transceiver, PSU & auto ATU? RRP: £1969. ML Price: £1679.



DEPOSIT FROM ONLY £279!

ICOM IC-706. SAVE £150! If your not lucky enough to win my donated one to the RSGB, then the next best

RRP: £1199. ML PRICE: £1049. DEPOSIT FROM ONLY £99!

ICOM IC-775DSP. SAVE £600! The only

new 200 watt design from the top three Jap manufacturers in the last twelve months. Add DSP and you'll

hear them as well as they hear you!

RRP: £3699. ML PRICE: £3099. RRP: £3699. ML PRIC DEPOSIT FROM ONLY £399!

ICOM IC-2350H. SAVE £120! One of the best selling dual band mobiles during 1995. Fifty watts on 2M and thirty five on 70cm, you can't afford to miss this bargain! RRP: £649. ML Price: £529. DEPOSIT FROM ONLY £59!

KENWOOD AT-850. SAVE £30! An internal auto tuner for the TS-850. If you purchased your rig without the ATU because of the price, then our bargain offer is a

RRP: £149.95. ML Price: £119. THATS LESS THAN TRADE!

YAESU FT-900AT, SAVE £500! A full size HF base station performer in a small compact package! 100 watts with most of the facilities of its "big brothers".

RRP: £1649. ML Price: £1149. DEPOSIT FROM ONLY £199!

YAESU FT-290RMK2. SAVE £100! The only 2.5 watt 2M multimode transportable available. Special offer for those who want it with or without the matching 25 Watt linear

RRP: £599. ML Price: £499. Matching FL2025 25W linear RRP: £159. ML Price: £129. WHILST STOCKS LAST. LIMITED SUPPLY.

YAESU FT-736R. SAVE £500! At nearly £2000 list, sales have slowed down. Not at the Lynchy stable however. We've still got old priced stock at loadsa money off list! RRP: £1999, ML Price: £1499, Add a SIX metre card for only £259! (Whilst stocks last).

THE YAESU FT-840 "STATION

SAVE £200! Getting back into the hobby, or wanting to clear out your old gear and trade up for new? How about this little package.

Yaesu FT-840 (RRP £959) 1/2 size G5RV (RRP £22) VCI 300M ATU (RRP £119) Coax, plugs (RRP £15)

OVER £1200 WORTH, ALL Watson W-20 PSU (RRP £89) FOR ONLY £999, DEPOSITS FROM ONLY £109

YAESU FT-23R. SAVE £59! Engineered like no other 2m handle available today, the FT-23R will form the basis of a sturdy "commercial grade" transceiver for many years of

operation. RRP: £259. ML Price: £199.95 incl. Nicads & Charger.

YAESU FT-51R. SAVE £100! Complete with nicads and charger, offered with CTCSS included, this dualband handie

RRP: £529. ML price: £429. DEPOSIT FROM ONLY £49.

YAESU FT-1000. SAVE £1100! Down to the last few at a massive slice off the RRP. 200 watts and the only transceiver available with two fully independent receivers. (when fitted with the

RRP: £3999. ML price: £2899. BRAND NEW & BOXED.

YAESU FT-1000MP. SAVE £420! The latest offering from the Yaesu camp. "EDSP", built in PSU & the advantage of Collins filters.

RRP: £2899, ML Price: £2479. DEPOSIT FROM ONLY £479!

YAESU FT-990AC. SAVE £668! Place an order for this 100 watt HF Base Station complete with Auto ATU, internal PSU and Digital filtering and Yaesu will throw in two optional filters, FREE of Charge! But hurry - offer ends mid March!

RRP: £2567. ML Price: £1899. DEPOSIT FROM £399 WITH FREE



AEA DSP-232 *NEW*

The latest all mode DSP driven TNC from AEA. 9600 & 1200 Packet. Ali standard HF & VHF modes, two switchable radio ports, plus more



SPECIAL INTRO PRICE: £479.95

AEA PK-96 9600 baud packet controller. £219.95 AEA PK-12 The best selling low cost starter TNC, £129.95
AEA PK-32 M8X Bench mark in all mode Data TNC's. £319.95
AEA PK-900 Commercial grade all mode TNC. £479.95

Alinco DJ-G5. SAVE £100!

Dual band handie, nice big display & a favourite of Graeme, G4XOF. "The best fun I've had with my trousers on for a long time!"

RRP: £489 ML Price: £389. DEPOSIT FROM

ALINCO DR-610. SAVE £70! 50 watts on 2 & 35 on 70, a massive 120 memories, AM/FM wideband receive and its reduced in price!

RRP: £649. ML price: £579. DEPOSIT FROM ONLY F79!



ALINCO DJ-191 SAVE £20!

Massive display and a delight to use, the new DJ-191 is out selling the rest! RRP: £249.95 ML price: £229.95

Monthly payments from only £18.50

DON'T FORGET

Use my FAXBAK service for full details of any radio on this page



FAXBAK

SpotLight on Staff Chris Taylor GOWTZ (ex-G1FMH)

This months feature is on Chris Taylor, Sales Manager. Chris has been with me almost four years and is responsible for costing all the trade-in's, looking after the rest of the sales team and anything else I can sling at him. When he joined, he had long thick flowing hair down to his anything else I can sling at him. When he joined, he had long thick flowing hair down to his payed but such is the pressure to ensure customers always not the host deal on account. and anything else I can sling at nim. When he joined, he had long thick flowing hair down to his navel, but such is the pressure to ensure customers always get the best deal on new and used equipment, the top of his head at least, has suffered. Probably where he keeps smacking his forehead when saying "you want to pay HOW MUCH?!"

FOR SPECIAL OFFERS ON KENWOOD EQUIPMENT SEE OUR OTHER AD IN THIS ISSUE

WATSON W-20AM



A fully metered 20-25 amp PSU for £89.95.

Full range of WATSON antennas stocked at Northfields!

Mobile Models W-285 2m, 5/8th, 3,4dB, 200W. £15.95

W-770HB 2m/70cm, 3/5.5dB, 200W. £24.95



Hatch/Trunk Mount Wзнм. £14.95

W-3CK 5M Cable kit. £18.95

Base Station 2m/70cm Fibre Glass 2" Masts

Fittings. These fibre glass aerials are pretuned for optimum UK coverage. Just attatch to any convenient support and feed with 500hm cable terminated in PL-259. Great DX performers.



W-30 2m/70cm, 3/5dB, 1.15m. £39.95 W-50 2m/70cm, 4.5/7 2dB, 1.8m. £39.95 W-300 2m/70cm, 6.5/9dB, 3.1m. £39.95

ADI AR-146

First viewed at the Lynchy Open Day, the AR-146 is a real low cost FM mobile for 2 metres. Styled



rather surprisingly on another main manufacturer's transceiver, this new offering from Taiwan is a 50 Watt130-170MHz unit offered at a ridiculously low price. But who's complaining? RRP £269. Deposit £49, 12 payments of only £18.33,

interest free ZERO APR.

ADI AT-200

Simple to use 2M handie at a very affordable price. Keypad entry, 130-170MHz coverage all for only £164.95. Isupplied with empty cell case, nicads and charger are available for £29.95 extral



ADI AT-400 Identical to that of the 2m version

the AT-400 covers 420 465MHz and operates on 70cm.

Priced at £189.95 supplied with empty celi case.



THE AMATEUR RADIO EXCHANGE CENTRE







Martin Lynch is a licensed credit broker. Full written details are available on request. Finance is subject to status. E&OE. £10 p&p on all major Hems.

TEL: 0181 - 566 1120 FAX: 0181 - 566 1207 AFTER HOURS: 0973 339 339 FAXBAK: 0181 - 566 0 007

B.B.S.: 0181 - 566 0000

IAD MARC

products. Call FAXBAK on 0181 - 566 0 007







to pp. As new, £649.

atics fitted \$999

100 watts. Only £495.

Only £2295



YAESU FT-767GX 100W HF/10W VHF

Transceiver. The only HF base to accept 2/6/70 modules. Four to chaose £899.



YAESU FT-2500M SAVE £80! The toughest Mil Spec 50 watt 2M FM Transceiver available 5 today RRP: £399 ML Price: £319. Monthly payments from only £25



KENWOOD TS-850S 100W HF. The best selling HF rig of the Nineties? Could be! NINE to choose, £1195 or "SAT" £1295.



ICOM IC-765 100W HF Base with Int. PSU + ATU. As brand new, 1 owner

The starter rig for anyone. Three to choose



ICOM IC-707. One owner machine as its box. 100 watt HF transceiver. Only £599.





SWR/Pwr Meter Excellent cond' £159.

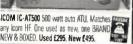




















INTERACTIVE "FAXBAK"

Introduced in December 1995, this

SERVICE....

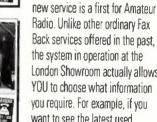


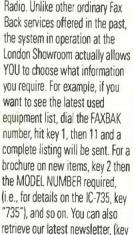


leads £269









5 then "5" again), new Equipment



indistinguishable from new £2300

a=includes an Auto ATU Only £1395.









prices key 3 and so on. Its a first once again, from MARTIN LYNCH! Try it today. Dial 0181-566 0 007.











From £549.

In addition to the small selection shown here, we have at least 400 other used items available from stock. All offered with a minimum of 30 day parts & labour, (most 3 months), and a chance of FIFTEEN months at minimal cost.

140-142 NORTHFIELD AVENUE **EALING, LONDON W13 9SB**

MON-SAT 9.30 - 6.00 Late night Thursday b

0181 - 566 11

MORSE TESTS ON DEMAND

Due to the enormous success during the OPEN DAY of Morse Tests being taken without the requirement of "pre-booking". for a trial period, the facility for sitting the test will be available for three months at the London Showroom. Starting in February 1996 through to April, the tests will take place on the first and second Saturday of each month, between 10:00 and 14:00 hrs. For those wishing to take the 12WPM Morse test, please ensure that you arrive with two passport photographs and the £18 administration fee

FOR FURTHER DETAILS, CALL STEVE JELLY ON 0181-566 1120

Garmin GPS 45 Personal Navigator

Continued from page 19

for you. but do NOT try to watch its display whilst driving. If you have a passenger with you, I suggest they do the navigating!

The receiver is (normally) powered by 4 AA alkaline batteries, and the Status page gives a very good (bar graph) indication of their state. Although NiCads may be used, the bar graph calibration is only correct for alkaline batteries. The optional Power/Data Cable allows connection to an external supply of between 5 and 40V.

Extremely Sophisticated

The facilities offered by this extremely sophisticated receiver are too numerous to describe here. Many of them are perhaps of more relevance to marine applications than to amateur radio.

However, it's worth mentioning a few of the facilities, because I'm quite sure the GPS 45 will find its way onto many an amateur's list of essential equipment.

For example, Waypoints (up to 250 can be stored and used) may be entered by taking an instant electronic fix. They can be manually set by entering their coordinates, or even by entering the range and bearing from an existing Waypoint. The GOTO function guides you to any of them, and gives a 'roadway' graphic display as you go.

In fact, the roadway display is quite fun to use, and not unlike playing a computer game. A slow 180° turn results in the roadway rotating within the receiver's display (almost makes you feel sea-sick!), but there is no confusion as to which way to travel as there is always an arrow clearly indicating the correct

Additionally, you're also given the distance from destination and the correct heading, plus your

current heading and speed. As you approach the destination, a 'finish line' appears in the

are given an audible and visual alert as you approach even closer. You can plot a route from one place to another using a set of predefined Waypoints, and see your actual position in relation to each of them as you travel. A computer interface is available, which (with the optional PC kit) allows you to save details of routes, Waypoints etc to and from a PC

roadway, and you

The GPS 45 will let you optimise its display to your requirements, and is a very user-

friendly piece of equipment. There's no doubt that its navigational versatility is quite astounding, and the technology has clearly derived enormous benefit from the receiver's military origins.

In order to ensure optimum performance, it's necessary to give the receiver an uncluttered view of the sky. This may mean using the detachable antenna mounted (for example) on the roof of a car, or boat.

The GPS 45 may not function well within a built-up area. But then I don't suppose you would need a satellite Global Positioning System to find your way around

Precise Location

I imagine the ability to be able to determine your position with pinpoint accuracy, or follow a course to a pre-determined and precise location will be regarded as an invaluable asset by those setting up DXpeditions to the more remote spots. Indeed, perhaps such navigational aids should be

After seeing a copy of G3XJS's review, Richard McLachlan of Lowe Electronics sent us the following comments:

Thanks for letting me add a couple of comments to the very comprehensive review by Peter Barville G3XJS.

We have been selling the GPS 45 for around five months now, and we have found that one of the most popular Amateur Radio applications that customers have asked about is using their GPS together with a packet TNC for automatic position reporting over a v.h.f. radio link. The GPS 45 provides position data in NMEA format from its serial port that can be connected to any GPS compatible TNC, such as the latest version of the

Kantronics KPC3

If this is hooked up to a portable transceiver, it will beacon its location every 30 seconds back to a control point, where position can be displayed on a PC using the Automatic Position Reporting Software (APRS), which is freely available on the Internet. The end effect is very like the aircraft plotting tables seen in wartime films, with a number of annotated targets moving in real time on a map display. This feature has obvious applications for RAYNET use, where, for example, ambulance and rescue vechicle positions can be displayed automatically.

You can also upload and download lists ofwaypoints and track information etc, via the data port on the GPS 45 to an external computer. This is done using the optional Garmin PC interface cable and software control package.

Richard McLachlan G3OQR

an essential piece of safety equipment.

Keen WAB operators, needing to know quickly and easily which square they are in, will certainly find the GPS 45 helpful. And the altitude indication will be useful to v.h.f. and u.h.f. operators considering portable locations.

The price of this advanced technology has fallen dramatically in recent years. So, if you need to know where you are, or where you're going - the GPS 45 price of under £300 must represent good value for money.

All I need to do now is to find my way to the PW office to return the GPS 45. It's a pity, but I can't claim I lost my way and couldn't return this fascinating piece of equipment!

My thanks go to Lowe Electronics Ltd, Chesterfield Road, Matlock, Derbyshire DE4 5LE. Tel: (01629) 580800, FAX: (01629) 580020 for the loan of the review GPS 45. It's available from them at £289 plus £10 P&P next day delivery.



Close up view of an example of the data displayed on the

Power From The Sun

By Ben Nock G4BXD

Ben Nock G4BXD is banking on another sunny summer over in Kidderminster this year! Ever on the look out for a bargain, he's developed a sunpowered battery charging unit using a budget-priced solar panel.

Heading Photograph: The solar panel and associated regulator unit connected to an Icom 144MHz hand-held transceiver.

Fig. 1: Diagram showing solar panel connections and associated constant current regulator. The alternative circuit using a 50Ω potentiomer arrangement is shown inset above the main circuit (see text).

Given the falling price of solar panels these days a thought crossed my mind that one might be worthwhile as a simple charger. After all, at the moment the sunlight seems to be the only free thing left!

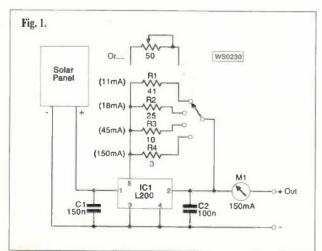
With free power in mind I'm going to describe a simple solar-powered charger. The project, shown in the heading photograph, is suitable for charging hand-held transceiver batteries, flashguns, just about anything that needs 12V or less at several hundred milliamps.

The solar panel I bought measures approximately 305 by 305mm, and cost about £12. The panel is not very thick but rigid enough to be free standing.

The current regulator used in conjunction with the panel is fitted in a small box. I used a meter as an indicator to set the current but a switched resistor or a suitable scale around the potentiometer would have done

My solar panel provided over 20V d.c. (no load) in full, bright sunlight. On load, with full sunlight the panel would supply 12V at 250mA, more than enough for most NiCad batteries.

As a four panel unit, only 610 x 610mm square, would supply 1A, I had a brainwave. How about fitting the entire roof with them? It was only the intervention of 'she' who must be obeyed that stopped the idea!





Constant Current

A simple constant current regulator is used in the project because I've assumed that most of the devices to be charged will contain NiCad cells. The regulator built using the L200 regulator i.c., available for under £2 from most suppliers.

A constant voltage circuit could also be used but seemed less useful. The circuit diagram is shown in Fig. 1, and the L200 pin-out configuration in Fig. 2.

Construction is straightforward enough and can be housed in either a metal or plastic box. If you decide to use a meter, then the regulating components can be hung off the meter terminals. The regulator i.c. itself can be bolted to the box if it's a metal type metal, otherwise a small heatsink can be fitted.

I used 4mm sockets for the panel connections and 4mm terminal posts for the regulated output. The choice of plugs and sockets is very much up to the constructor.

In my prototype I used one of those flying leads with a 4-way multi-type plug on the end which I found useful in fitting hand-helds, flashguns and the like. I could even run a small transistor portable off the charger (only during the day of course!).

If a meter is fitted then the current determining resistor can be a variable. In this case the potentiometer would simply be adjusted to give the required current reading on the meter.

Current Settings

If a switch is used, a four-way single-pole switch would allow the selection of four different current settings. For example they could include: 11, 18, 45 and 150mA, to suit AAA, PP3, AA and C/D cells respectively.

The four fixed resistors I've shown in the circuit diagram are the calculated values. In practice you'll have to use the nearest standard value or make up a closer value from several resistors.

The value of the required resistor is found by dividing 0.45 by the required current in amps. This calculation gives the resistance value in ohms.

In Use

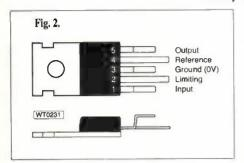
In use, I placed the solar panel in the sloping window of my attic workshop. As luck would have it the window faced just west of south, so it received sunlight for most of the day.

I did have some thoughts about using small motors to step the panel around so as to follow the sun. This idea is still being worked on and might form the basis of a future article.

During normal daylight alone, the charger would happily sit there all day and charge one or two AA NiCad cells in series. This is handy for maintaining a battery backup for equipment.

In bright sunlight I used the

charger on my big press flashgun. Its 6V battery will quite happily take 150 to 200mA while charging. And even in the winter the local watery Worcestershire sunlight proved the unit will charge a couple of AA cells in series.



Handy On Holiday

I would imagine that the panel and charger would be handy if you're going away on holiday to sunny climes. Leave the panel on the balcony and radio batteries,

flashguns, hand-helds, etc., could all be charged during the sun-filled day while you're on the beach.

You could come back to fully charged batteries. They would be ready for that night's party pictures or evening QSO!

I suggest that you obtain a small stout

carrying case, something that would not get bent easily (a briefcase perhaps). This could be used to transport the panel, the regulator simply sitting in the case.

I hope you find the unit useful, I have had mine charging away for quite a while now and am fully convinced it has paid for itself already. It's not often you can get something for nothing!





Fig. 2: Pin-out configuration of IC1.

Errors & Updates

PW Helta An Experimental Loop Antenna, pages 39 - 41 PW February 1996

Further to the PW Helta Loop Antenna in the February issue of PW, Richard Marris G2BZQ asked us to emphasise that the wire used to wind coils L1 to L5 should be at least a 6A type. Any wire thinner than this will probably result in a dismal failure.

On the prototype Richard used a 26/0.2mm 6A rated pvc covered wire with an overall diameter of 2.05mm. This is available from most large suppliers. He also mentioned that he used only two metres of RG58 cable to connect to his transceiver.

One value, left off both the diagram and the shopping list, is that for capacitor C2. This item should be a 1000pF (1nF) silver mica type.

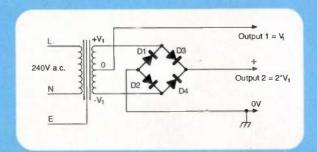
My apologies for these errors. Editor

Harding's Home-Brew, pages 36 - 38 PW December 1995

In the circuit diagram of the 'two rail' power supply shown in Fig. 1 on page 36 of the December issue of PW an unfortunate error crept in. The two diodes D2 and D4 were both shown with the wrong orientation.

Refer to the corrected new circuit diagram shown here. The cathodes of D3 and D4 should point towards Output 2. The other two diodes, D1 and D2, should have their anodes pointing towards the 0V rail.

My apologies for these errors. Editor



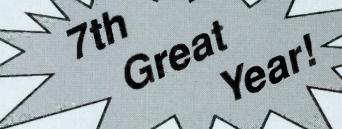
IT'S PICKETTS LOCK TIME AGAIN!



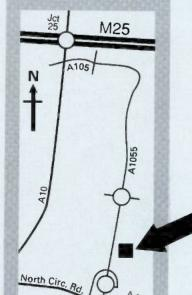
LONDON

AMATEUR RADIO & COMPUTER, SHOW

And this
year there's
an added
attraction!







Saturday March 9th & Sunday March 10th

(10.00am - 5.00pm each day)

Venue:
Lee Valley Leisure Centre,
Picketts Lock Lane,
Edmonton, London, N9,

Trade Show
Lectures
Morse Tess
If all Restaurants
FREE PAR Ton 20cm
Disabled Facilities

Combined admission to both events: Adults £2.50. Concessions £1.50

For further details please contact RadioSport Ltd at 126 Mount Pleasant Lane, Bricket Wood, Herts, AL2 3XD. Tel 01923-893929. Fax 01923-678770. Presented in association with RSGB and Southgate A.R.C.

TWO-WAY RADIO ● AMATEUR RADIO ● AUDIO VISUAL ● SALES & SERVICE Tel: (01908) 610625 FAX: (01908) 216373 58 High Street, Newport Pagnell, Bucks MK16 8AQ.

AIR FOR UND



The AKD 70cms, FM transceiver has arrived! Switched channels full band coverage. Ideal for base station, mobile, packet and Raynet activities. Simple to operate and great value!

£193.74

Inc VAT (add £5 p&p)

- ★ 20 switched channels from 70.250 to
- 7.500MHz (21/kHz spacing)
- ★ Spec as above

£193.74

Inc VAT (add £5 p&p)



2M

435.00MHz

★ 100 channels

± 25kHz steps

★ Power output 3 watts

* PTT repeater tone burst

(ideal for novice)

Inc VAT (add £5 p&p)

★ RANGE 432.500MHz to ★ Rx sensitivty better than-0.25µV

- * Audio output 2 watts
- ★ Size 185x200x60mm
- ★ 13.8V power supply required

are GUARANTEED 2 YEARS! All models are supplied with a circuit diagram and are available through all leading dealers.

- ★ Full coverage 144-146MHz
- ★ PTT Repeater tone burst
- ★ Listen on input facility

£193.74



★ 25/5 watts

★ 2 watts audio £193.74

Inc VAT (add £5 p&p)



SG-230 Smartuner®

Antenna Coupler

SSB, AM, CW & DATA £3 You can't buy a smarter tuner than this. An automatic antenna coupler so intelligent it precisely tunes any length

antenna - 8 to 80ft - in the HF band. The Smartuner automatically evaluates and switches 64 input and 32 output capacitance combinations, plus 256 inductance combinations in a "pi" network. The amazing result is over a half-million different ways to ensure a perfect match for your transceiver. And the most intelligent feature of all is that the Smartuner' remembers the chosen frequency and tuning values, and will automatically reselect those values - in less than 10ms, each time you transmit on that frequency.

The SG-230 Smartuner*.



SPECIAL OFFER

SG-230 Smartuner offered at the very special price of

£300.00

When purchased at the same time as ATS-870s or an equivalently priced HF transceiver.

YAESU FT-840 HF transceiver, general coverage receive. This radio in in mint condition and as NEW

Trio TR-751E 2m multimode 25W, c/w box, manual, mie and mounting bracket.

Kenwood TS-440SAT 100W HF transceiver, general coverage receive. PA rated at 100% duty cycle. This unit is fitted with an automatic ATU and is in excellent condition. We are offering this radio complete with its matching PS-55 power

Icom IC-751 100W HF transceiver, general coverage receive fitted with internal power supply. C/w mic, mains lead and manual ..

Kenwood TS-440SAT 100W HF transceiver, general coverage receive. PA rated at 100% duty cycle. This unit is fitted with an automatic ATU and is in very good condition. Radio is offered complete with DC lead, mic and manual.

Yaesu FT-290R1 2.5W 2m multimode. This unit if fitted with at MUTEK front end .£279 and is complete with case, nicads and charger...

Kenwood TH-75E 2m/70cms. Dualband handheld, c/w nicad, charger, aerial, case and speaker mic Icom 1C-2SRE 2m handheld and BROADBAND SCANNING RECEIVER all in the one radio. This is the first IC-2SRE we have had secondhand and it is complete

with box, packaging, nicad, charger, aerial and manual. The radio is in excellent condition

All the above seconhand equipment comes with a 3 month warranty. CARRIAGE ON ALL THE ABOVE ITEMS IS £10 WHICH IS FOR A NEXT DAY DELIVERY. EXCLUDING SATURDAY/SUNDAY

THE NEW KENWOOD TS870S

is now in stock

- · Fully DSP at IF stage
- Built in RS232 control
- · Auto ATU as standard
- · Built in K1 LogiKeyer
- Successor to the famous TS850

Deposit: £1301 18 Payments of: £61 APR: 0%



New and unique all-mode mobile transceiver with ultra wide band receiver plus 2m and 6m all mode! 100 watts on HF + 6m and 10W on 2m

£1195.00

SPECIAL **OFFER**

FREE with every IC-706 sold:-Pace satellite

system or equivalent

AUTHORISED AGENTS FOR KENWOOD, ICOM, YAESU & ALINCO. FULL SERVICE FACILITIES AVAILABLE

SPEND UP TO £1,200 INSTANTLY WITH A PHOTO ACOUSTICS LTD. CREDIT CHARGE CARD PART EXCHANGE WELCOME, ASK FOR KERRY G6IZF OR ANDY G4YOW RETAIL SHOWROOM OPEN MONDAY - FRIDAY 9.30 - 5.30, Saturday 9.30 - 4.30

Goods normally despatched within 24 hours. Please allow 7 banking days for cheque clearance. Prices correct at time of going to press - E&OE



The Short Iwenty

By Frank Lee G3YCC

Frank Lee G3YCC
describes an
inductively loaded,
shortened dipole
system he uses for
successful DX
operations on 14MHz.

The antenna I'm describing is an inductively loaded dipole for the 14MHz band. It may be found to be useful for amateurs with limited space and for taking on holiday!

The first time I came upon the idea for this antenna was in an article in *Amateur Radio Techniques*, by Pat Hawker G3VA, published by the RSGB. (It's in Edition 5).

To build the antenna I used readily available aluminium tubing. It only needed a handful of extra hardware

The original article used coils of 63.5mm diameter. This makes construction difficult, so I modified the idea by using a much smaller diameter pvc tube (or dowelling), which also joins the two halves of each element. The dimensions for the 'Short Twenty' dipole are in Fig. 1 and construction methods are illustrated in the photographs.

Aluminium Tube

I bought six pieces of aluminium tube to build my prototype. Four were 1067mm long sections of 25mm outside diameter and two 610mm lengths of 22mm outside diameter. (These were the only two available from my local supplier that are a sliding fit).

Two 305mm long off-cuts of 22mm pvc pipe were available, which is a reasonable fit in the larger tube. This is strengthened by inserting pieces of hard wood dowels and they're used to join the

Photograph showing loading coil detail (see text).

two halves of the larger tubing as illustrated. (They also act as a former for the two small loading coils).

To ensure a good fit, the pvc tubing is wrapped with a couple of layers of adhesive tape. The free ends of the larger tubes have three saw cuts in them and a hose clip is used to secure the sliding inner tube when tuning the antenna.

Centre Piece

The centre piece of the dipole in my prototype was made from a defunct nylon chopping board, which was approximately 255mm square and 6mm or so thick. (Any strong insulated material could be employed here, possibly marine quality plywood treated with polyurethane yacht varnish).

The dipole elements are secure to the centre plate by suitable car exhaust clamps. Another piece of 22mm pvc tubing strengthened as above with dowel (approximately 152mm long) is inserted into the elements at the centre to help with rigidity.

Again, to ensure a good fit, a couple of layers of adhesive tape is applied. I used self-tapping screws to secure the aluminium tubing to the pvc joining sections at the centre and at the location of the loading coils.

Loading Coils

The loading coils were wound using 18 turns of plastic coated single strand wire. I secured the ends under the self-tapping screws with suitable washers.

I then used pvc tape to cover the coils to prevent the turns moving. (When the antenna is finished, the coils and their associated fastening

screws I suggest you cover them with heat-shrink tubing).

Coaxial Cable

The coaxial cable connection is achieved by using crimp-on connectors, which are available from the local motorist's accessory shop. They're fixed under suitable washers and screws at the centre of the dipole as can be seen from the photographs.

I treated the end of the coaxial cable with a coat of 'Waxoyl' to prevent the entry of water. The various screws and fasteners were similarly treated.

The method I've used has proved to be an effective way to waterproof antennas and coaxial cable joints. The ends of the thinner tubing can be sealed with an insert of dowelling, dipped in polyurethane varnish.

Finally, the dipole is fastened to the mast support using suitable sized U-bolts to suit the mast diameter. The two U-bolts pass through the nylon centre as illustrated in the diagram.

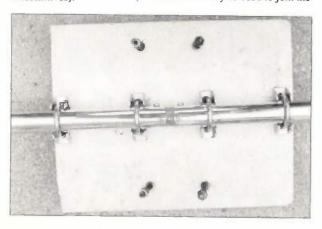
Tuning The Antenna

Tuning the antenna is simple. However, it should be done with the dipole in the clear, **preferably** in its final position.

In my case, the tuning-up was done with the help of an MFJ Antenna Analyser. But it can be done satisfactorily using rig on low power and s.w.r. bridge, adjusting the end tubes a little at a time for minimum reflected power.

If the dipole is initially tuned near the ground, it will need to be readjusted when raised to its final position. This will be to compensate for effect of the ground.

The G3YCC prototype antenna used a Nylon kitchen chopping board as dipole centre piece (see text for alternatives).



With my prototype antenna, initial tuning was done at a height of approximately 2m and resonance was easily obtained. At this point though, I decided to wait until the next day before finally attaching the dipole to the crank-up mast (it was getting dark!).

Rig Connected

However, my MFJ-9420 QRP rig was connected up to the antenna in the shack and signals were being received quite well. But surely it would be no use trying to transmit using the dipole at 2m above ground, or would it?

A strong CQ came thundering through from S59DBC in Slovenia, so why not try? The station came straight back to my QRP call with a

59 report! So, if it works at 2m above ground....it should be useful at 10m, at the top of a mast!

The next day, with the 'Short Twenty' at the top of the mast, I worked several stations at good strength with the QRP rig. The only one of note was VL1F, a special event station on Cape Breton Island (IOTA NA10) who I managed to work with the 10W through a pileup with a RST of 599. A good test for my antenna

l also worked many European stations with good results. And after the successful results my initial impressions are that this loaded dipole will be a useful antenna, especially where space is at a premium.

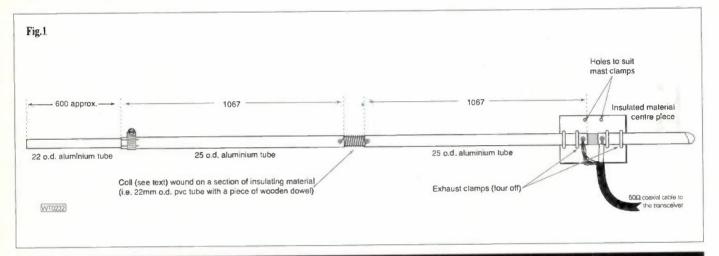
PW

Shopping List

You need some 22mm outside diameter (OD) 18 gauge seamwelded aluminium tube (two lengths, 610mm long. You also require some 25mm OD 18 gauge seam welded aluminium tube: four lengths 1067mm long. 22mm pvc plumber's tubing Insulating material for dipole centre, approximately 255mm square and 6mm thick (see text). Two hose clamps and four exhaust clamps. Self tapping screws, suitable washers, pvc tape, plastic covered wire, Ubolts, etc.



Fig.1: Diagram showing (one side only) constructional information for G3YCC's inductively shortened dipole antenna for 14MHz (see text). The antenna is fed using 50Ω coaxial cable.



1996

February 11: The Northern Cross Rally is to be held at a new and better venue, the Thornes Park Athletics Stadium. Wakefield, just out of town on the Horbury Road, Easy access from M1 junc, 39 & 40 - well signposted and with a talk-in on 144 and 430MHz. Doors open at 11am (10.30am for disabled visitors and Bring & Buy). Details from Dave G0FLX on 0113-238 3622.

February 17: Computer Fair's (Northern) computer/rally fair and games fair is to be held at the G. H. Carnall Leisure Centre, Lostock Road, Davyhulme, Manchester, immediately at J4 off the M63 motorway, Doors open 10am to 3pm. The show is open to traders of both computer and radio backgrounds alike. There is easy access for disabled visitors and a massive free car park, cafe and bar. Admission is £1.50 for adults, first 400 + free £2.25 mag or CD. 0161-627 2502

February 24: The Rainham Radio Rally is to be held at the Rainham School for Girls, Derwent Way, Rainham, Gillingham, Kent. Talk-in on S22 by GB4RRR, Doors open at 10am to 3.30pm. Disabled and wheelchair users from 9.30am. Admission is only £1.50, under 14s, free. There will be the usual mix of trade stands. Bring & Buy, many special interest groups, etc. There's plenty of off road parking, a licensed bar, food and refreshments available with an area to sit and eat and watch the world go by. Further details from Martin G7JBO on (01634) 365980

February 25: The Barry Amateur Radio Society are holding their annual Radio and Computer Rally at the Barry Leisure Centre, Barry, Doors open at 10.30am (10am for disabled visitors). More information can be obtained from Brian Brown GW0PUP on (01222) 832253.

March 2: The 3rd West Wales Amateur Radio and Computer Rally is being held at a new venue - the Penparcau School, Aberystwyth, near new Safeways complex. Doors open at 11am and there is ample free car



parking. Easy access all on one level. Snack bar. Admission is £1. There will be trade stalls, special interest groups, Bring & Buy, Repeater Groups, DX Cluster Group. Computers, Demonstrations, h.f. & v.h.f. stations on the air, Packet radio and lots more the radio amateur and computer hobbyist. Talk-in on \$22. Best in the West. Details or trade enquiries from Katy GW0SFO, QTHR on (01545) 580675.

*March 9/10: The London Amateur Radio & Computer Show is to be held at the Lee Valley Leisure Centre. Picketts Lock Lane, Edmonton, London N9. Doors open 10am to 5pm each day. There will be trade shows, lectures, a Bring & Buy, on-demand Morse tests (two photos needed), talk-in on 144 and 430MHz disabled facilities, priority admission for disabled visitors, bars, restaurants and ample free parking. Steve White G3ZVW on 0181-882 5125

March 10: Wythall Radio Club will be holding their annual radio rally at Wythall Park, Silver Street, Wythall (near Birmingham on the A435, two miles from junction 3 on the M42). Doors open 10.30am to 4pm. There will be all the usual traders in three halls and a marquee. Bar and refreshment facilities will be available. In addition there will be a Bring & Buy stall run by the club. Talk-in on \$22. Admission only £1. Chris G0EYO on 0121-430 7267.

March 17: The largest single day amateur radio rally in the UK - the Norbreck Radio, Electronics and Computing Exhibition by the Northern Amateur Radio Societies Association at the Norbreck Castle Hotel Exhibition Centre. Queens Promenade, North Shore, Blackpool. Doors open at Ham (10.45am for disabled visitors). Over 100 trade stands, Bring & Buy stand, RSGB stand and book stall, club stands, amateur computer stands, construction competition, free car parking, free shuttle bus from car park, wheelchair access to all stands, radio talk-in on \$22. Admission is £2, OAPs £1 and under 14s free. More information obtained from Peter Denton G6CGF on 0151-630 5790.

March 24: Bournemouth Radio Society's 9th Annual Sale will be held at Kinson Community Centre, Pelhams Park. Millhams Road, Kinson, Bournemouth. Doors open at 10.30am until 4.30pm. Talk-in from GIBRS on 2m S22. Amateur radio, computer traders, clubs and specialised groups. Excellent refreshments. Admission £1. Details from Malcolm GOUCX, QTHR on (01252) 845900.

March 24: Pontefract & District Amateur Radio Society Annual Radio Rally & Components Fair. Details from Colin Wilkinson GONQE on (01977) 677006.

March 31: Thames Valley Electronics Rally is to be held at Kempton Park Racecourse, Staines Road East, Sunbury On Thames, Middlesex. Doors open 10.30am to 4.30pm. There will be refreshments and a bar available. Admission is £1.50 for adults, OAPs £1 and children up to 14 years old free. The entire event is on one level. There will be retailers, accessory suppliers, antenna suppliers, a Bring & Buy stall, etc. More information can be obtained from HD Promotions on (0494) 450504.

If you're travelling a long distance to a rally, it could be worth 'phoning the contact number to check all is well,

before setting off.

The Editorial staff of PW cannot be held responsible for information on Rallies, as this is supplied by the organisers and is published in good faith as a service to readers.

If you have any queries about a particular event, please contact the organisers direct, * Practical Wireless & SWM in attendance





AYDON COMMUNICATIO

HERE ARE JUST A FEW OF OUR MOUTHWATERING OFFERS!!



IC-Z1E

Where do you start? This amazing handheld dual bander (2m/70cm) has the very first detatchable front "display panel" which instantly converts to a remote (frequency display) mic. Its comprehensive features inc. - alphanumeric paging, high capacity Nicad/Charger supplied as standard. Tx:- 144 - 146/430 -440MHz. Optional Rx:- 108 - 176/400 -500/850 - 950. RRP £549.95

£429 95

NEW SHOP... OPENING SOON

Yes - we're expanding out into the West Midlands. Our new showroom is stocked full of goodies and staffed by licensed amateurs. The shop is due to open towards the end of February 1996.

We have a limited number of these ultra compact 2m handhelds. Designed for many years of rugged use thanks to its die-cast frame.

Tx:- 144 - 146MHz.

Rx:- 140 - 166MHz

Includes Nicads/Charger.

RRP 289.95.

£199 99





FT-2200

The mobile that fits almost anywhere! Smaller, sleeker and the first with 3 power levels stored in each memory. Supplied with mobile mount/mic/DC lead. Ready to go. Pwr - 50/25/5 watts. Mem's - 50. Tx:- 144 -146MHz/ AM "Aircraft" Rx (110 - 139MHz), RRP £419

TM-733

Is Kenwood's sleek new FM dual bander (144/430MHz) tailor-made for mobile communications? In addition to threeway dual Rx facility (VHF + VHF, UHF + UHF or VHF + UHF), 72 memory channels, 50W @ VHF/35W @ UHF and "9600" capability. Not yet convinced? You would be if you owned one. Supplied with mobile mount/mic/DC lead complete. (Includes antenna/magnetic mount). Optional RX:- 108-174/400-500/850-950MHz. RRP £729.95.

Includes free:- Dual band magnetic mount antenna (worth £50).





FT-736R

Multimode - VHF/UHF full duplex base. Designed to meet the needs of the most demanding VHF/UHF & satellite operators. Supplied fitted: - 2m/70cms (25 watts - both). Optional: - 6m/23cms. PWR: - 240V/12V as standard. 100 memory channels. RRP £1999.



Compact HF Transceiver. A wealth of features and high-tech performance in the field or mobile. This HF won't break your budget. With it's new intense LCD display, die-cast heat sink & internal thermally switched fan. Rx:-100kHz - 30MHz. Tx:- 100W. Memories:- 100. Twin band stacking VFO's + CW reverse feature. RRP £949.

All this and more for £779.95 + free 25 amp power supply (worth £90).





FT-990DC

A self contained base station with an optional built in AC PSU. (FT-990AC). The FT-990 performs incredibly well on a crowded band and has the amazing dual digital S.C.A.F. (switched capacitance filters). Thanks to its "commercial" plug-in board type construction it will supply many years of trouble free enjoyment. We have a few secondhand as new

★ Built-in auto ATU. ★ Full & semi break-in CN operation. ★ Front panel Rx antenna selection + many, many more.

RRP - AC vers £2399 - secondhand from £1,499. DC vers £2099.00 - secondhand from £1399.

NB: ALL PRICES INCLUDE VAT

- ★ Outside office hours 0589 318777 ★
- ★ Mail Order: Same Day Despatch ★

32 High Street, Edgware Middlesex HA8 7EL Fax: 0181-951 5782

IClose to Edgware underground station (Northern Line). Close to M1, M25, A406.★ OPEN:- MON-FRI 10-6PM SAT 10-5PM ★

Europe's Largest Amateur Radio Showroom

Cavendish House, Happisburgh, Norfolk, NR12 0RU

OPEN: MON-FRI 9.00-5.30, SAT 9.00-4.00 (Closed 6-9 March) FAX 01682-650925

VISA ACCESS SWITCH AMEX DELTA FINANCE

Tel:01692-6500

"Mosiey USA...a better antenna!"

Look at the trap assemblies for instance..... Mosley's advanced designs mean only 1 trap assembly for 2 bands. A 3 element Mosley beam for 10/15/20m only has 6 trap assemblies. Other makes have 12 l So a Mosley beam is stronger, with less wind loading. **BEAMS** Junior Series 1.2kW 10/15/20M 1 element. TA-31, IR-N

TA-32-JR-N		299.00
TA-33-JR-N	10/15/20M 3 element	349.00
TA-33-JR-N-WARC	10/12/15/17/20 4 element	479.00
BEAMS M Series	2.5kW	
TA-31-M#	10/15/20M 1 element	229.00
TA-32-M#		399.00
TA-33-M#	10/15/20M 3 element	509.00
TA-33-M-WARC#	10/12/15/17/20M 4 element	659.00
TA-34-XL#	10/15/20 M 4 element	
TA-34-YI -WARC	10/12/15/17/20M 5 element	

TA-34-XL-WARC 10/12/15/17/20M 5 element TA-53-M-WARC # 10/12/15/17/20M 4 element For the new 30 page catalogue send 4 x 19p stamps, Please mark your envelope 'MOSLEY




REVIEWS

For more information or the RF1 send 4 x 19p stamps. Please mark your envelope 'RF1

The pocket-sized RF Analyst has revolutionised antenna checking. Connected to any antenna it instantly reads out Impedance/SWP/Inductance/Capacitancefrom 1.2 to 35MHz. £159.95 (Protective Case £14.95)

YOU TAKE PRIDE IN YOUR MORSE CODE SO YOU DESERVE A VIBROPLEX KEY



DELTA Coax Switches

A New Standard in Lightning Surge Protection



Delta 2 (2 Way, UHF connectors, 500MHz, 2kW) £69 95 Delta 2N (2 Way, N connectors, 1300MHz, 2kW) ... Delta 4 (4 Way, UHF connectors, 500MHz, 1.5kW) £84.95 Detta 4N (4 Way, N connectors, 1300MHz, 1,5kW).£109.95 Cartridge (replacement cartridge for all switches)... £10.95

BALUNS		£
SPB-1	1:1 Voltage Type,3-35MHz,1kW	29.95
SPB-1C	1:1 Current Type, 1.5-55MHz, 3kW	32.95
SPB-4	4:1 Voltage Type, 3-35MHz, 1kW	32.95
	needed for dipole,1 for sloper)	
ST-10	28MHz,600W	29.95
ST-12	24MHz,600W	29.95
ST-15	21MHz,600W	29.95
ST-17	18MHz,600W REVIEWS !-	29.95
ST-20	14MHz,600W PW 8/95	29.95
ST-30	10MHz,600W	31.95
ST-40	7MHz,600W	31.95
ST-80	3.5MHz,600W	31.95
TRAP DI	POLES	
SD-32	20/15/(10) m,2 Trap,27ft	83.95
SD-42	40/20/(15/10)m,2 Trap,55ft	89.95
SD-52	80/40/(20/15/10)m,2 Trap, 105ft	103.95
SD-162	160/80m,2 Trap,208ft	125.95
SD-34	20/15/10m.4 Trap.24ft	142.95
SD-44	40/20/15/(10)m.4 Trap.47ft	147.95
SD-54	80/40/20/(15/10)m.4 Trap,97ft	161.95
SD-56	80/40/20/15/(10)m.8 Trap.82ft	219.95
SD-68	180/80/40/20/15/(10)m,8 Trap,154ft	297.95
SD-810	160/80/40/20/15/10m, 10 Trap, 148ft	349.95
For infor	mation on the full range of Sigma aerials	send 4 x 19p
stamps.	Please mark your envelope 'SIGMA'.	
-	CONTRACTO MICHOLD C	LOCKE

PERSONALISED WORLD CLOCKS



A 9" dia. clock finished with YOUR CALLSIGN printed on the face. A valuable aid to HF operators.

£39,95 INC

Northants. NN11 3PT **7** 01327 260178

PW 7/95 WORLD-WIDE

REVIEWS J.CO 12/94

(STATE CALLSIGN & AREA OF WORLD YOU OPERATE FROM

Top Value RECEIVING ATU

Covers 500kHz to 30MHz. Increases wanted signals by impedance matching, and at the same time helps reduce

spurious signals and interference. Kit contains case with smart printed front panel plus all other parts and hardware. Reviewed in the Dec. '94 SWM. Great performance and value! CTU8 Kit: £29.90 CTU8 Factory Built: £49.90



NEW! HOWES CTU9 ATU

By popular demand! All the features of the CTU8 (500kHz to 30MHz, T-Match, SO239 sockets etc.) plus additional built-in balun, bypass switching and extra screw terminals

for connecting balanced feeders, single wires, and a separate earth connection. A fully featured ATU that should suit almost every listeners needs. Real value, kit or ready built!

CTU9 Factory Built: £69.90

CTU9 Kit: £39.9 CTU9 Kit: £39.90

Mail Order to: Eydon, Daventry,



NEW! EASY ANTENNA SWITCHING with the new HOWES ASU8 Antenna Selector Unit. Switch between up to three SW receiving antennas, and gain extra control over signal levels with the 0, 5, 10, 15, 20 & 25dB step RF attenuator. Matches CTU8 & CTU9 styling. Smart, convenient, easy to build with case and all parts! ASU8 Kit: £27.90.

Easy to build HOWES Kits. Top value ready-built HOWES ATUs

The famous HOWES Active Antennas

AA2 150kHz to 30MHz ACTIVE ANTENNA

The neat compact answer for those with limited space, holiday use, mobile operation etc. Two selectable gain settings, local or coax powering (12 to 14V). Good strong signal performance, IP3 +38dBm. Easy to build, and much liked by customers! Assembled PCB Module: £13.90 AA2 Kit: £8.90

AA4 ACTIVE ANTENNA FOR SCANNERS

Covers 25 to 1300MHz. Broad-band performance in a neat, compact package. Just 410mm (16") long. Excellent performance in a small spacel
AA4 Kit: £19.90 Assembled PCB Mo

Assembled PCB Modules: £27.90

AB118 AIR-BAND ACTIVE ANTENNA

Optimised for long distance reception on 118 to 137MHz air-band. Tuned antenna with pre-amp & band-pass filter. Hear ground stations you've never heard before AB118 Kit: £18.80 Assembled PCB modules: £25.90

MB156 MARINE BAND ACTIVE ANTENNA

156 to 162MHz marine band active antenna system. "Pulls in" those distant signals! MB156 Kit: £18.50 Assembled PCB modules: £25.60

WIDE-BAND PRE-AMP, 4 - 1300MHz.

Boost those signals with the HOWES SPA4! Low noise IC amp with 10dB switched attenuator, Over 15dB gain, Good dynaimc range, IP3 +15dBm. 50 Ohm. Coax powered for shack or masthead use. Just the job for use with discones etc. in weak signal areas SPA4 Kit: £15.90 Assembled PCBs: £22.90

MULTI-BAND SSB/CW RECEIVER

The DXR20 covers 20, 40 & 80M bands with optional extra band modules for 160M, 30M, 15M or 10M amateurs or 5.45MHz HF air. Many high performance features in this excellent direct conversion design!



DXR20 Kit: £39.90, DCS2 "S meter" Kit: £10.90, HA20R hardware pack: £28.90

Please add £4.00 P&P, or £1.50 P&P for electronics kits without hardware.

HOWES KITS contain good quality printed circuit boards with screen printed parts locations, full, clear instructions and all board mounted components. Sales, constructional and technical advice are available by phone during office hours. Please send an SAE for our free catalogue and specific product data sheets. Delivery is normally within seven days.

73 from Dave G4KQH, Technical Manager.

Lucky Lutterot



By Jan Lutterot GOLUT

Former Marine Radio
Officer Jan Lutterot
GOLUT (ex PAOLUT)
modestly reflects on
the unsung heroism
displayed by merchant
seamen who served on
oil tankers during the
Second World War. We
owe much to this
modest man and his
compatriots, many of
who did not survive.

Jan Lutterot GOLUT and his wife Gabby photographed taking delivery of Jan's SG-2000 prize transceiver in the *PW* office.



I had always thought that I had used up my quota of luck during the Second World War, when, as a deepsea 'sparks', I had several narrow escapes.

I think the nearest I came to death was on the ocean going tanker on which I served as Chief Radio Officer (CRO). It received a direct hit on the bridge and radio room instantly killing everyone, but me.

As luck would have it, I had just come off watch and was having a chat with the second Officer, who had just started his midnight to four o'clock stretch. I was sitting on the bridge railing when we heard a 'plane approach.

Prepare For Action

The second Officer told the guncrew to prepare for action, but one of the gunners replied: "One of ours, Sir"! Those were his last words, as at that moment the bomb hit us and the blast of the explosion blew me backwards from my perch and I landed in the midship's lifeboat, not knowing what had happened, but still alive and well.

However, the young 18 year-old third Radio Officer, who had been on board less than week, and was making his first trip, was not so lucky. I can still picture him, coming on board in his new uniform and carrying a battered old suitcase. His war did not last very long.

Radio Holland

And looking back to December 1939, I must have been very lucky when Radio Holland called me back from leave to sign-on as Second Radio Officer. It was to be on a passenger liner, bound for the Dutch. East Indies.

However, my train was late and when I arrived at the Radio Holland offices



"I must honestly say that first of all I did not fancy living on top of a volcano. But my luck held out and I lived to tell the tale, while very few of my friends from 'The class of 1938' survived".

in Amsterdam, I was told that an old classmate had 'pipped me to the post'. Instead I was sent to a small freighter going to the West Indies.

To be quite honest, I did not feel so lucky then. But I later heard that as soon as he arrived in Batavia, my friend was 'collared' by the military. He was later captured and spent the rest of the war in a Japanese prison camp near Nagasaki.

West Indies

I spent some time in the West Indieson board the freighter until May 1940, when in Curacao, I signed on as Chief Radio Officer on a small passenger liner. It was busily trading hetween the Dutch West Indies, South and Central America and the USA.

The previous CRO had been interned in Curacao as he belonged to the Dutch Nazi party. And we were now officially at war, although on board our ship, you would not have noticed it. We were still painted in the normal peacetime colours and at night we showed every light possible!

The full illumination was done for our US and South American passengers, whose countries were still neutral and expected 'cruising standards'. And so, while all around us 'blacked-out' ships were being torpedoed, we sailed through it all unscathed. The ship survived the war!

After a year of cruising, I left the

ship in Curacao and was sent to a large ocean-going tanker. I spent the rest of the war and indeed the rest of my life at sea on aviation fuel tankers.

I must honestly say that first of all I didn't fancy living on top of a volcano. But my luck held out and I lived to tell the tale, while very few of my friends from 'The class of 1938' survived.

Entered Every Contest

After retiring from the sea in the mid-1950s, I entered every radio related contest imaginable, but always without success. So, when I received a letter from the Editor of PW telling me that I had won first prize in the October to December Special Competition in 1993 to win an SG-2000 transceiver. I just could not believe my eyes. I thought that some friends were playing a trick on me!

But the day came that my wife Gabby and I were invited to the PW Editorial Offices to meet the staff, have lunch and receive my prize. Well, I can honestly say that PW did us proud and it was an unforgettable, interesting day.

As soon as we were back home that evening, I started working my way through the 200 pages of the manual, which proved to be quite a job. But at last, the long awaited time arrived that I was ready to 'have a go' on the air.

Continued on page 33

Wooden Wonder For Two

By Maurice Schofield G4WUP

Maurice Schofield
G4WUP shows you
how to 'grow your
own' half-over-half
wave collinear for use
on 144MHz.

When I thought of designing this antenna, I approached the job with cheapness combined with functionality in mind. So, not only is this a cheap antenna, but the experience in making and getting it to work is very valid.

The antenna support consists of two pieces of dowelling available most d.i.y. stores. It consists of one base section 420mm long section of 22mm diameter. The top section is a piece of dowel 12mm diameter some 820mm long

The wire used for the windings can be enamelled copper wire, or it may be recovered from old household wiring. A length of high current cable stripped will provide suitable wire of at least 1mm diameter. But wherever you get the wire from, it must be approx 4.3m long.

Have a look at the drawing in Fig. 1. The lower helical section is wound up to the phasing coil using about two metres of wire. The phasing coil is wound with six turns close wound. The upper section is wound on the 12mm diameter dowel, and also uses approximately two metres of wire.

Ground Plane

The ground plane shown in drawings Fig. 2 and 3, which I made from odd bits of aluminium plate. Whatever you use it should be at least 2mm thick. The 'earth' plane consists of two rods.

The drawings Fig. 2 and 3, show how to make the earth-plane. Each rod is twisted through 90° so as to allow the extended ground plane to stick out 90° to the antenna.

To match reasonable well into a 50Ω coaxial cable, a small base loading coil and capacitor assembly is needed. The matching coil is made up of six turns on a 8mm drill

Shopping List

One 420mm length of 22mm dowelling.

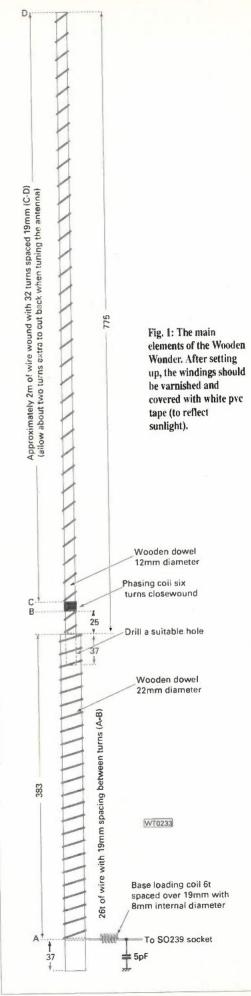
One 820mm length of 12mm dowelling.

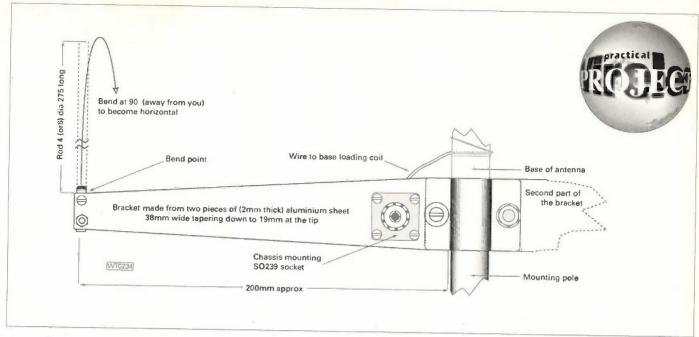
Two 300mm lengths of 4 or 6mm aluminium rod (or tube).

Two pieces of 2mm thick aluminium plate (see Fig.s 2 and 3).

One 5pF (4.7pF) silver mica or high voltage ceramic capacitor.

One SO239 coaxial socket (or other socket to suit)





shank and made 19mm long.

The capacitor is a 5pF ceramic (or silver mica) item, connected from the PL259 socket to ground plane. An ideal method is to attach it to one of the screws clamping the ground plane to the bottom end of the antenna.

This antenna is ideal for packet or local 'natter', etc. and

it's cheap to make. The v.s.w.r. should be better than 1.2:1 when built and adjusted with care and patience. Ideally the finished unit should be varnished and tapped with white tape when completed.

I hope you all enjoy building the Wooden Wonder. See you all on 'two'.

Fig. 2: The vertical view of one half of the 'ground' plane.

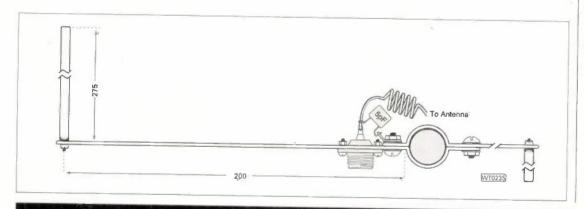


Fig. 3: Looking down on the 'ground' plane.

Lucky Lutterot

Continued from page 31

On The Air

For a start on the air I chose the 18MHz band, because my trusty FT-101 MkI does not cover the WARC allocations. I've always had a soft spot for this band, as 45 years ago, this was the band to 'get in touch with the Dutch' (PCH) wherever you were in the world.

So, I switched on and gave a tentative CQ call. Straightaway a DL7 from Berlin came back and gave me a 56/79 report. "Well, I thought that was not too bad, considering I was using a makeshift vertical antenna, about 2m above ground"!

But then to my surprise, I was called by PT7WX who gave me 599 and as soon as that QSO was finished JR3SRB appeared on the frequency (579 both ways). All this happened within 20 minutes.

Practical Wireless, March 1996

My success left me thinking of the long hours I spent after the war, trying to get through to PCH to get rid of a couple of telegrams. My ship was only equipped with a 'straight 'Telefunken receiver and a 200W short wave transmitter that was built like the proverbial battleship!

Then, when at long last contact was established, more often than not you received 'QRY' followed by a number (QRY = your turn is...). And very often there were two or three passenger liners ahead, carrying ex-prisoners of the Japanese or repatriated troops, each ship having some 25-40 telegrams on hand.

International Vocabulary

During those times, my international vocabulary of swearwords came in real handy! But I guess that many amateurs will know the feeling when they are trying to work some rare DX station during a pile-up!

But I see things have progressed tremendously when I look at the SGC SG-2000. Only the remote control-head stands before me on the desk, while the rest of the transceiver (which is only slightly larger than a shoe box) is hidden from view. All I have to do is key the required QRG and I am ready to transmit.

The set tunes itself to each chosen frequency. The old slogan "The world at your fingertips" comes to mind and I think that for one, the advertising boys were right when they thought of it.

PW

Waters & Stanton



Our Spring 1996 catalogue is out now. 128 pages packed with Ham Radio products and accessories plus interesting articles and technical information. £1.50, or £2.00 by post.

To order by post: Send £2 in stamps, cheque or quote credit card number

GPS-45 -

See hill walkers review in our 1996 catalogue. Also available matching magnetic mobiles Review mount and PC software. 4This Issue

Mag mount for aerial - £39

100W HF + 6M Best Value Today



If you are serious about a compact rig, don't do anything until you have got the spec on ALINCO's great HF marvel. To hear the quality of the audio on the air is to be converted! Best

Buy

Options

DX-70 Budget Station 100 Watts, Narrow SSB & CW filters

DX-70 Home Station
100 Watts, Narrow SSB & CW filters
Base Mic, 230V AC Supply
DX-70 Mobile Station

100 Watts, Narrow SSB & CW filters Remote Head kit, Pro-Am Single Band whip of choice, HF Magnetic Mount £1099

aditions

Manual ATU Coax feed. (if ordered at the £229 same time) 5 Year Extended Warranty

14 195 000 to

Buy from you favourate dealer with

ADI 2m 50W FM

£269.95!



Our scoop purchase - guaranteed lowest price in UK. Includes free DTMF microphone and all hardware. 1750Hz mic tone button - CTCSS option.

DJ-G5 Dual bander

Between £200 to £300 for your old dual bander. Up to £200 for your old single bander. Your old handheld could be worth more than you think. Call for a quote.

Huge Stocks Waters and Stanton stock all the popular models and every one is offered at a discounted cash price.

Discounts

Pay by cash, cheque or credit card to take advantage of our discounts

Free Credit

Alternatively we can offer free interest terms calculated on retail prices with 10% initial deposits.

Extended Warranties Many now come with FREE extended warranties.

Part Exchange Best deals ever! Package Deals

Give us a call and we will give you a great

Includes a host of exciting features. You get CTCSS built-in, 200 memories as standvideband receiver covering 108 and and a wideband received. You'll love its compact size and its electronic voi./squelch controls. Send today for full details of to-

Part Exchange

Now in stock!

INDEX QRP Plus



Kenwood TS-870





Kenwood TS-450



WATSON

Power Supplies

3 Amps to 30 Amps - Fully Protedted



W-3A	3 Amp 12V current Volt protected	£22.95
W-5A	5 Amp 12V current/volt protected	£29.95
W-10A	10 Amp 12V current/volt prote	€49.95
	10 Amp 3 - 15V variable	€59.95
W-10AM		€89.95
W-20AM	20 Amp 3-15V variable	C110 N

WATSON VSWR METERS



1.7 - 200MHz 5/20/200W W-220 118 - 530MHz 5/20/200W

WATSON

The Ones Tuned For the UK Bands!

060 05

£69.95

No other range offers the same value or the performance!

2m 5/8th W-285 £24.95 W-770 2m/70cm £14.95 Hatch mount W-3HM Cable - 5m £18.95 W-3CK





These fibre glass aerials are pre-tuned for optimum UK coverage, Just atta-che to any convenient sup-port and feed with 50 Ohm cable terminated in PL-



W-300 2m/70cm 6.5/9dB 3.1m 2m & /ucms

The Lowest Price Ever!

6 x AA dry cell pack. 5 Watts on ext. 12V Rx 130 - 174MHz 1750Hz tone

DTMF built-in Programme Scanning Illuminated Keypad 70cms AT-400 £189.95

Coming January

£164.95

EMC Tested

rice Match



YAFSU MASTER DEALER Main Dealer

ICOM We'll match or

heet our competitors advertised prices on genuine new UK stock. Just give us a call and quote their current advert and magazire-it'sthat simple! We're proud to be ham radio's number one dealer.

Shop and Mail Order; 22, Main Rd., Hockley, Essex. SS5 4QS Tel: (01702) 206835 Fax: 205843 VISA Branch Shop: 12, North Street, Hornchurch, Essex. RM11 1QX Tel: 01708 444765 ACCESS MAIL ORDER To Hockley - 24 Hour Answerphone and Fax. Open 6 Days 9am - 5.30pm



Mirele

The ESSENTIAL guide to The London Show

Your 'Key' to the Picketts Lock Amateur Radio Show

Picketts Lock -The Beginning

Editor's Corner

News 1996

Floor Plan

Questionnaire

Vintage fair

fly with PW to the Dayton HamVention Holiday

In this 16-page special section you'll find a show floor plan, to help you find your way round the ever expanding event, an interesting 'potted history' of the show itself from one of the organisers and a little corner from G3XFD. So, even if you can't make it to London on March 9 and 10, you should find something of interest

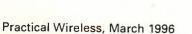
Also included is a comprehensive news section (Donna G7TZB our News Editor has been really busy!), information on the newly-introduced Picketts Lock 'Vintage Fair', and an invitation for you to join us on the annual PW Dayton Ham Vention Holiday to the USA in May.

And you can help us to help you! By filling out the Questionnaire form inside

this section, you can help us plan an even better PW for you in the future.

Finally, regular readers don't have to spoil their precious magazine! Copies of this 16-page section will be available free on the PW & SWM stand at the show. So, you can still have your guide to Picketts Lock, fill out your Questionnaire and keep your copy in good condition!

Enjoy the show!



AEW Bander

Dual Band Handheld FT-51 R

Digital battery voltage readout displays condition of battery in use. Scan skip function allows individual memory channel lockout during scanning mode.

FT-51R

21/4"W x 43/4"H x 11/4"D

(2 Watt version shown.)

Only one Diat/Volume knob required for easier use.

YAESU

5

REV

The First Dual Band HT With

Three dual receive configurations VHF/VHF, UHF/UHF, or VHF./UHF with main band trequency on right or left side. Flexible programming allows transmit on main or sub band.

An 8 character alpha-numeric user help menu scrolls operation instructions in the bottom of the large, backlit display.



MH-29A2B LCD Display Mic with Remote Functions. (Optional)

> The new FT-51R Dual Band HT is state-of-the-art. and easy to use!

So easy, you won't need an operating manual. Its exclusive, scrolling instruction menu located in the large, backlit display "window", guides you through total operation while simultaneously viewing the main display window. You'll like some of the other new,

exclusive features, too. Like Spectrascope™ This unique feature displays real time.

continuous scanning of activity on adjacent frequencies in VFO mode or 8 of your favourite

> "I can see two frequencies and alpha-numeric all at the same time.

"Scrolling instructions tell me what to do next!

memories. A cloning feature duplicates favourite channels to another FT-51R.

A digital battery voltage display, five power output levels, the largest backlit dual band HT keypad made, Smart Mute,™ two VFOs on both VHF and UHF, as well as available 2 Watt and 5 Watt versions, round out the exciting FT-51R. Plus, the optional MH-29A2B Display Microphone allows you to control volume and also access Memory, VFO, Call Channel, Band Selection and scanning functions. All of this in world's smallest dual band HT radio!

See the FT-51R with "windows" at your Yaesu dealer today!

"I use the Spectrascope to find new contacts faster."

'Yaesu did it again!"

Specifications

Spectrascope: displays active adjacent frequencies in real time with relative signal strength.

IMPLEX

- Frequency Coverage VHF RX: 110-180 MHz
- TX: 144-146 MHz UHF RX: 420-470 MHz TX: 430-440 MHz
- Spectrascope[™] Display
- Scrolling User Help Menu
- Alpha-Numeric 8 Character Display
- Up/Down Volume/Squeich Controls & Display
- Selectable Sub-Band TX Mute
- Automatic Tone Search (ATS) Digital Battery Voltage Display
- AM Aircraft Receive
- Scanning Light System (SLS)
- 120 Memory Channels
- (80 w/Alpha-Numeric) Large Backlit Keypad & Display
- Automatic Repeater Shift (ARS)
- Multiple Scanning Modes
- 3 Selectable Scan Stop Modes with Scan Skip
- User selectable lock function w/15 combinations
- Automatic Power Off (APO)
- TX/RX Battery Savers Built-in
- Handy Cloning Feature
- 5 Selectable Power Output Levels
- Message system with CW ID
- Selectable RX Smart Mute[®]
- Cross-Band & One-Way Repeat Functions
- DTMF Paging/Coded Squelch Built-in

Accessories

Consult your local dealer.

Performance without compromise.sw

YAESU UK LTD. Unit 2, Maple Grove Business Centre, Lawrence Rd., Hounslow, Middlesex, TW4 6DR

Specifications subject to change without notice. Specifications guaranteed only within amateur bands Some accessories and/or options are standard in certain areas. Check with your local Yaesu dealer for specific details

PICKETTS LOCK

Picketts Lock-The Beginning

Steve White G3ZVW of RadioSport Ltd., provides a little background history of the popular London Amateur Radio & Computer Show. His story explains how a successful partnership between a club and commerce has provided the South with a very popular event.

Heading photograph: Picketts Lock, site of the London Amateur Radio & Computer Show.

The first Picketts Lock Show in 1990. The PW & SWM stand is on the far right of the photograph. Our story begins in 1980, ten years before the first London Amateur Radio Show. This was the year in which Alexandra Palace was destroyed by fire, which resulted in the RSGB moving their annual exhibition to the NEC in Birmingham, leaving London without an Amateur Radio event.

During the years of the 'Ally Pally Rally' members of the Southgate ARC had manned the talk-in station. So, it wasn't long before thoughts turned to the club running its own event.

Several proposals were made. But they were rejected on the grounds that more money than the club had ever possessed would be needed to hire the hall, let alone advertise an event.

However, the idea was not forgotten about. This was because eventually a meeting was convened between a small group of club members with a view to financing such an event privately.

Members' Money

The log jam was broken when three members of the Southgate ARC offered to put up their own money and protect the club from any potential losses. They were Steve Blayer G4UKR, Ron Lindsay



Practical Wireless, March 1996



G3KTZ and Steve White G3ZVW.

The initial idea was to stage a one day rally and to hold it in only one hall of Lee Valley Leisure Centre in Edmonton, North London, A small group of Amateur Radio retailers from the London area were shown the venue. But after seeing it, they insisted that such an event should not only be staged over two days, but should also take place in two halls. So, it was over the course of just one evening that the proposed event literally quadrupled in size.

Brenda And Bernie

It was at this point that Brenda and Bernie Godfrey of the Amateur Radio Exchange entered the scene. They were invited to become partners in a co-operative, because they knew most of the likely exhibitors.

Paperwork was produced and the new London event was launched in April 1989. The expectations were that it would be quite difficult to fill the space, but by September of the same year, over 90% of the stands were filled. And by the time the first London Amateur Radio Show took place at Picketts Lock in March 1990, all the stands were filled.

The working arrangement was that the five organisers dealt with sales, advertising and ticketing. The radio club members provided the on-the-day manpower to staff the event, Southgate ARC being the sole beneficiaries of the Bring & Buy stand and the raffle. It is an arrangement which continues to this day.

RadioSport Registered

It was almost immediately apparent that a more formal arrangement was required to run the event. So, by 1991, RadioSport was registered as a company.

Other than the company registration formalities, little has changed other than the days of the event (altered from Friday and Saturday to Saturday and Sunday). This, coupled with the fact that news had got round that the London Show was really worth visiting, resulted in a dramatic rise in attendance.

With the increasing adoption of computers in the shack, by 1992 the official title of the show had become the London Amateur Radio & Computer Show. The event also increased in size, to occupy all three halls at the Lee Valley Leisure Centre.

These days, the show attracts many thousands of radio and computer enthusiasts. They come from not only from around Britain, but also extensively from Continental Europe and beyond.

However, RadioSport is not one to rest on its laurels. So, this year the company has introduced a new attraction, the Vintage Sound & Vision Fair, which visitors to the Radio Show will also be able to visit.

P

PICKETTS 1960 LOCK

Editor's Comer

Rob Mannion G3XFD explains why he's looking forward to meeting readers at the London Show. He also explains how you can get a chance to talk to him if you can't get to Picketts Lock in March.

In my job as Editor of *Practical Wireless* I consider the opportunities, provided by shows and rallies, to meet and talk to readers to be of prime importance. That's why I'm looking forward to meeting as many readers as possible at the London Show on March 9 and 10.

This year we're arranging the PW Publishing stand (Stand T in the Red Hall) so that I have my own 'small corner' at one end. But, I don't think it will be anything like Worthington (our cartoonist) has drawn it in his 'Spot The Difference' picture this month as unfortunately Dick is unable to attend the show as he will be away 'playing' with his trains!

However, Short Wave Magazine, the only monthly magazine devoted to the listener will be well represented. Short Wave columnists Graham Tanner ('SSB Utility Listening') and Elaine Richards G4LFM ('Junior Listener') will in attendance and on-hand to answer all your questions.

I must stress that I'm not at the London Show to sell you anything (apart from the fact that I want you to share PW!). I'm there for you. So, don't hesitate to come and talk to me. Your suggestions, ideas, complaints and opinions are very valuable. We need your input to help provide a good readable magazine with as good an editorial 'balance' as possible.

To help us prepare PW in the way you want, you'll find a Questionnaire included in the magazine. Please spare a little time to fill it out. By doing this, it will guide us to provide you with an even better magazine and give you the chance to win a prize!.

Other Events

If you're not fortunate enough to be attending the London Show, there are other events coming up throughout 1996 when I will be delighted to meet you. So, if there's something particular you want to say, suggest (or complain about!) why not look out for me (I'm quite easy to spot!).

This year I'm planning to be at the



Dayton HamVention (USA), the Woburn Rally, the Wimborne Hamfest, the Rochdale QRP Convention and The Leicester Show. Additionally, I've got Club talks planned in Bangor (Northern Ireland), Cornwall, the South Manchester club and North Ferriby in Humberside.

Meeting readers (and non-readers) provides me with many opportunities. Very often readers provide ideas and valuable feed-back. And the best example I can think of in this respect is lan Poole's series 'Specifications...The Mysteries Explained'. This series came about directly because of suggestions and

"Can you publish in December"? to "Could you please make it larger"?

Of course, the PW team want the charts/wall planners to be as useful as possible for readers. So, please let us know what you'd like. We'll do the rest (and our best) at the same time!

To round off my 'Editor's Corner' I'd particular like to hear from you regarding practical projects in the magazine. Do you prefer smaller projects? Or would you like larger ideas to build...but concentrating on items not easily available commercially?

Practical Wireless values its readers. So, this is your chance to help us to help you. I wish you good reading and much enjoyment of our absorbing hobby.

Rob G3XFD

Data Sheets

ideas from talks I gave to clubs.

I'm pleased that we've been able to introduce our 'Data Sheets' to help readers' get even more benefit from the hobby. We've got more ideas planned for further Data Sheets, but have you got any suggestions?

Did you like the first issue of the new information charts contained in the sheet offered free with the January PW? So, as I've already mentioned, your comments and ideas are welcome.

One of the first comments I've had from readers recently, concerned the 'Wall Planner' we published in the January issue of the magazine. The readers who contacted me were asking several things ranging from

News

COM

PICKETTS 1900 LOCK

Compiled by Donna Vincent G7TZB

Icom UK Ltd.

Icom's design teams in Japan have been busy and the result is that two new models are on their way as we go to press. First on the scene is the Icom IC-T7E which the manufacturers stress is NOT a single band handheld...although it may look like one!

In fact Icom state that IC-T7E is smaller than many single-band transceivers although it is a full feature dual-band transceiver, covering 144 and 430MHz. Icom's design approach has incorporated a single p.a. power stage for both bands. The transceiver also employs single circuits for the receiver, i.f. and transmitter drivers, bringing additional miniaturisation benefits.

The IC-T7E provides up to 4W output on v.h.f. and 3W on u.h.f., has 70 memory channels, has tone squelch as standard. There are many innovations for ease-of-use

(including a single volume control). And Icom say all this technology fits comfortably in the palm of your hand!

A new mobile transceiver from Icom, the IC-2710H will also be launched for the London Show. The dual-band f.m. transceiver comes complete with a multifunction remote control microphone as standard, but Icom report they are also to provide an optional infra-red wireless remote control microphone.

The IC-2710H features optional front panel separation (kit required) and also has independent dials for each band. The new mobile transceiver provides up to 50W output on v.h.f. and up

to 35W on u.h.f.

Designed around a doubleconversion receiver package, the IC-2710H also features seven types of ultra high speed scans, 220 channel capacity memory, r.f. attenuator (linked to squelch control) and builtin duplexer. The transceiver is fitted with independent tuning controls, volume control, squelch and functions control for simpler operating.

More details on the IC-2710H priced at £675 and IC-T7E priced at £329 will be 'launched' from Icom UK on Stand S in the Red Hall at Picketts Lock or by calling (01227) 741741.

Yaesu UK Ltd.

Although Yaesu UK won't actually be launching any new products at the London Show this year they will be emphasing their recently launched FT-1000MP. The FT-1000MP all-mode h.f. transciever is still fairly new to the UK market and will therefore form the centre piece of the Yaesu stand.

Also on view will be the new ADMS-1B Windows PC programming software for the FT-10R/40R/11R/41R/51R series of hand-helds as well as the ADMS-2 for the FT-8500. This new ADMS software allows the user to quickly program the transceiver from a PC, all the information such as frequencies, repeater offsets, power output levels etc can be stored in the PC.

And that won't be all! The full Yaesu range will of course be featured and we're sure the Yaesu team will be pleased to demonstrate any of their radios to you. You'll find them on Stand Q in the Red Hall or alternatively call 0181-814 2001.

Sandpiper Communications

The Welsh based antenna technology and design company of Unit 5,

Enterprise House, Cwmbach Industrial Estate, Aberdare, Mid-Glamorgan, Sandpiper Communications will be on Stand M in the Rcd Hall where they will be exhibiting a large new range of h.f. vertical antennas.

The 'V' range includes the MK2 which measure approx 19ft high and covers 1.8 to 28MHz and the Mini V, approx 10ft high. Both antennas can be bought as single banders and then upgraded to all bands as required.

Alternatively you can buy the antennas with any number of bands as required. There is also a 35ft versions suitable for the DX enthusiast. Chris from Sandpiper states that the mini V range is ideal for portable work or for use in caravans as it is telescopic and shortens to approx 1 metre.

Trio-Kenwood UK Ltd.

Trio-Kenwood UK won't actually be launching anything new for the London Show but the emphasis will be put on their latest model, the TS-870s h.f. transceiver. Dave Wilkins G5HY will be on-hand on Stand N in the Red Hall to demonstrate the TS-870s together with the recently issued Windows software designed for use with this already popular h.f. rig.

You will of course be able to see, pick-up literature and discuss the complete Kenwood range from handhelds through mobiles to base station radios. If you can't wait until March 9 & 10 call (01923) 816444 now for information.

continued on page 40

PICKETIS 1900 LOCK

News

The QRP Component Company



Mike Haydon pictured

Hutnall and Olliver

second from left with Phil

D'Allessandri at the 1995

Leicester Amateur Radio

Show (G7TZB, far left on

loan for photographic

purposes!).

Chris Rees G3TUX will be taking a break from the workbench at the QRP Component Company over the weekend of March 9 & 10 to exhibit his full range of Morse keys at the London Amateur Radio & Computer Show.

In addition to a range of keyers, Morse trainers and practice

oscillators you will be able to view the newly introduced Swedish pump key and the rather interestingly named DK1WE Twinky and Minky minature keys. In addition to this there will also be a selection of valve and vintage equipment and components for you to feast your eyes upon.

Visitors to the London Show will be able to find Chris in the Blue Hall on Stand G. For those of you who can't make it to the show, we're sure Chris would be happy to tell you more about his products, should you wish to call him on (01428) 641771 or visit his shop at 7 Kings Road, Haslemere, Surrey (ring first to check opening times).

Haydon's Expanding!



Mike Haydon who has been trading for the past four years from his shop at 132 High Street, Edgware, Middlesex HA8 7EL Tel: 0181-951 5781/2 is expanding his business by opening a new showroom in the West-Midlands towards the latter part of February. Mike has told the Newsdesk' that his new shop will be stocked with all the usual 'goodies' together with plenty of other items of interest.

The West-Midlands branch of Haydon Communications will boast an on-site radio amateur who will be on-hand to demonstrate equipment and offer advice. The exact date of opening and location are yet to be confirmed so, watch this space! Mike's mail order will continue to be run from the Edgware shop so all enquiries of that nature should be directed there.

The PW team would like to wish Mike Haydon and his team all the best and every success in the future and hope that he will continue to uphold the reputation as being one of the UK's largest dealers for scanners, shortwave and amateur radio equipment. Look out for Haydon Communications on Stand Z in the Blue Hall.

Hooker Hangs-Up

One of the best known 'characters' in the Amateur Radio Retailing Industry, Alan Hooker G40EM has decided to 'hang-up his headphones' and retire. Alan, although based at his shop in Doncaster, Yorkshire, was a very familiar and friendly figure seen at many of the major rallies in the UK.

Alan, now 55 years old, has been advised to "sit back and relax a little" from the busy commitment of running a radio business. "Since my heart by-pass operation some 10 years ago, I've been feeling much better, but my doctor says I'll do much better and last longer if I sit back a bit" Alan told PW in his usual straightforward manner!

This friendly and forthright Yorkshireman has many funny stories on hand and delights in telling one against himself which happened in the days when he was selling ex-GPO teleprinters.

"It was in the days when we were just doing railies, and I was offering teleprinters at bargain prices of around £35" Alan told PW. "This chap came up to me and said he wanted a printer for his young son. He asked me how I wanted paying and I told him.....in money"!

Alan said that his somewhat sarcastic reply brought unexpected results! "Five minutes later the chap arrived back at the stand and paid me the £35 in pennies! It was the contents of his son's money box. Oh well, I couldn't complain....I'd said I wanted paying in money"!

There are many stories like this to come from Alan Hooker. And although he closed for business as from Friday 12 January, his many friends in the amateur radio world are sure to see him at rallies in the future. "Although I've rented out the shop, We're staying on in the flat above it" said Alan "I'm not disappearing yet and look forward to seeing old friends again during the rally season".

Everyone on PW wishes Alan, his wife Val and son Jason well for the future. We hope that by 'taking it easy' he'll have more time to dish out the welcome doses of 'Hooker Humour' to cheer us all up on rainy days. And we're wondering if the rumour about Alan buying up all the photographs of himself ("Fetch a better price if they're rare" he said!) is true!

Waters & Stanton Electronics

Hockley based Waters & Stanton

continued on page 46

Practical Wireless, March 1996

Floor Plan

Your Guide to the London Amateur Radio & Computer Show

March 9+10

Blue Hall Exhibitors	
Exhibitor	Stand
AA Computers AJP Communications AKD ARE Communications BD Media Bring & Buy Computer Junk Shop Deecom Discs Direct Electrocomp Field Electrics Haydon Communications Howes Communications IC Electrical Kent RA Ltd. Keytronics LCE Len Cooke Enterprise	O X T Q V A Y F M ZA P Z L T V H
Loutronics	s V

Mailtech	Н
Micro Direct	C
Mirage Designs	P
No Nuis	N
Proops	K
QRP Component Company	G
RAIBC	-
RAYNET North London	M
RSARS	N
RSGB	E
Satellite Surplus	*
Sielin Elaste	
Siskin Electronics	T
Squire V Ltd.	G
Strikalite	M
Sudbury Electronics	0
Telecomm Services (SW) Ltd	l.V
Telford Electronics	M
Tennamast Scotland	U
Thornton P	M
Vector Computing	v
Waters & Stanton	w
Woudstra Ltd.	U
	0

Red Hall Exhibitors Exhibitor Agile Tools AOR (UK) Ltd. Bill Macdonald Ltd. Bonex Ltd. Cheshunt & District ARC Coltec Electronics Compelec Display Electronics Dosher J Ltd. Eastern Communications Garex Electronics D Ham Radio Products W Holderness H J Iconi UK Ltd. SGF

Linear Amp UK Lowe Electronics Martin Lynch & Son

Nevada

Oasis Computer Systems PW Publishing Ltd. Radio Research Rich Electronics Stand Sandpiper Semi-Conductor Archives SEM LOOP X SGS Shacklog SMC SW Shareware. M E Lobby B K N A U Sweet Box

UBM

Green Hall Exhibitors

Q

Syon Trading
Time Step Electronics Trio Kenwoood UK Ltd.

Venus Electronics

Yaesu UK Ltd.

Westlake W. H. Ltd.

Exhibitor	Stand
J & J Classic Juke Boxes Jim Cookson	J112 B34
Len Thompson Old Time Supplies	В33
RAB Surplus	A1
Radio Bygones Radio Fix	K125 F80
Southern Aerial Services Sunrise Press	L128 J114
Supertronics Talking Machine Review	*
raiking machine Review	B35

Special Interest Groups

Grafton A R Society Guide Dogs For The Blind Hoddesdon Radio Club RAOTA Remote Imaging Group RNARS FARTS SSTV & Data Group Worked All Britain	Stand		
Air Training Corps	10-11		
BARTG	15-17 5-6		
British DX Club	27-28		
Grafton A R Society	9		
Hoddesdon Radio Club	18-20		
	24 1-3		
RNARS	31-32 29-30		
Worked All Britain	7		
* Stand number unconfirmed	at time		

of going to press.

Details correct at time of going to press in January.


MAIN ENTRANCE LECTUR ROO	SPECIAL INTERIOR	
IA.	NFO Toilets	
CATERING X W REST AREA	V BAR	
S R Q	Lee Valley Leisure Centre	E C
0 N M	L M J	F D
K J	ARE RARE CARVERY	EEN HALL
RED HALL	HERE	



Questic

(Please tick as appropriate)	10 IS THERE A SPECIFIC REASON WHY YOU HAVE
	NOT TAKEN OUT A SUBSCRIPTION?
1 ARE YOU INTERESTED IN AMATEUR RADIO?	Too expensive
YES 'YES', Continue. NO If 'NO', Do not continue	Look of special offers and incentives
Thank you for your help	Profes browsing and buying off the shelf
	Not consistently interested
2 ARE YOU?	The state of the s
MALE □ FEMALE □	Member of the RSGB
MALE 🗆	Other (Please specify)
3 PLEASE COULD YOU SPECIFY YOUR AGE BAND?	
☐ Under 15 ☐ 15-25 ☐ 26-35 ☐ 36-45	11 HAVE YOU EXPERIENCED ANY PROBLEMS
□ 46-55 □ 56-65 □ Over 65	ORTAINING YOUR COPY OF 'PW'?
	YES ☐ If 'YES' continue NO ☐ Go to 13
4 HAVE YOU EVER BOUGHT HOBBY RELATED	
BOOKS FROM THE FOLLOWING SOURCES?	12 PLEASE INDICATE WHICH OF THE FOLLOWING
PW Publishing Book Service	DESCRIBES YOUR PROBLEM OBTAINING 'PW'
Adverts in "Practical Wireless"	DESCRIPCO
Adverts in "Short Wave Magazine"	Local newsagent/shop doesn't stock
RSGB	Course goder from local new sagent/shop
Radio Dealer	Not available in surrounding area
NO	Other (Please specify)
If yes, state name of dealer	
Other (Please specify)	13 PLEASE STATE YOUR NEAREST TOWN
	15 The loss of the
5 HOW INTERESTED ARE YOU IN THE FOLLOWING?	
Interested Not Interested	
Computing in Radio	NAME:CALLSIGN:
Morse	NAME:CALEDIOI
Alitentias	ADDRESS:
Other	
(Please specify)	Thank you for your time, all details will be treated in the strictest
6 IF YOU WERE READING ABOUT A SPECIFIC	C. L
TOPIC SUCH AS ANTENNAS WOULD YOU PREFER:	confide nc e and privac y .
TOPIC SUCH AS AN IENNAS WOOLD TOO TALL DA	TAMEDIAN
A whole issue devoted to antennas	OCCASIONAL
including the regular features A separate supplement devoted to	OCCIDIOI (1112
antennas attached to the magazine	O1 DO YOU HOLD AN AMATEUR RADIO TRANSMITTING
antennas attached to the magazine	OI DO YOU HOLD AN AMATEUR RADIO TRANSMITTE
7 HOW MANY ISSUES OF PW DO YOU BUY A YEAR?	LICENCE?
	YES(Class A)
	(Novice B) \square (Class B) \square
6-9 Go to 8.	The state of the s
Go straight to GREEN 'Lapsed' section.	O2 IS THERE A SPECIFIC REASON WHY YOU DON'T
Never Buy Go to TURQUOISE 'Never Buy' Section.	BUY "PW" ON A MONTHLY BASIS?
Never buy	(Tick a maximum of 3 boxes)
8 HOW COULD WE IMPROVE PW	Too expensive
Reduced cover price but to detriment of quality	Prefer to buy varied selection
a g fawar nages	Dislike format
Make it easier to locate in shops	Unattractive cover
Special povice section	Technical content too complex
More competitions	Technical content too basic
More special offers and give-away offers	Lost interest in hobby
Change in topics covered	Dislike content of features
More colour	Distinct content of features
Increased technical content	(Please specify)
Remited technical content	Pother buy a rival publication
More practical construction projects	
Other (Please specify)	(Write name)Other (Please specify)
The state of the s	Other (Please specify)
9 DO YOU SUBSCRIBE TO PW VES. D. If 'YES' Go to 13 NO D. If 'NO' continue	
YES If 'YES' Go to 13 NO If 'NO' continue	

onnaire



OBTAINING YOUR CORN	CED ANY PRO	BLEMS		T A DOUD
OBTAINING YOUR COPY YES				LAPSED
123	NO 🗆			
O4 PLEASE INDICATE WH	пси обтир б	OI LOW	TNIC	L1 DO YOU STILL HOLD AN AMATEUR RADIO
DESCRIBES YOUR PROBL	EM OPTAIND	OLLUW	ING	TRANSMITTING LICENCE?
Local newsagent/shop doesn't st	eri Obiainii	GPW		YES Class A If YES, Skip L2, go to L3
Cannot order from local newsage	ent/shon			TES Class B
Not available in surrounding are.	a			IES Novice A If YES, Skip L2, go to L3
Other (Please specify)				YES Novice B
				NO If 'NO', go to Question L2 Other (Please specify)
O5 PLEASE STATE YOUR	NEAREST TOV	VN		other (Fredse specify)
				12 (IF UNLICENCED) ADE VOLLETILL INTERPRETATION
				L2 (IF UNLICENSED) ARE YOU STILL INTERESTED IN READING ABOUT THE HOBBY?
O6 IS THERE ANYTHING	IN THE FOLLO	WING I	TZI	YES NO
WHICH WOULD ENCOUR	AGE YOU TO B	IIV PW	ON A	723 🗀 110
MUNTHLY BASIS? (Tick ar	paximum of 3 ho	yec)		L3 HOW LONG AGO DID YOU STOP BUYING
Reduced cover price but to detrin	nent of quality eg	fewer page	es 🗆	PRACTICAL WIRELESS?
Change in Format	1,, -8	.c. v. pub		6 months -
Change in topics covered			ŏ	o months ☐ 1 year ☐ 2 years ☐ 4 years ← ☐
Cover re-designed				- y - 4 y cais+
Special novice section				LAIS THERE A SPECIFIC REASON WHY YOU STOPPED
Technical content less complex				BUYING PW? (Tick a maximum of 3 boxes)
Technical content more complex				Too expensive
Other (Please specify)				Lack of incentives/special offers
				Unattractive cover
O7 WHAT MOTIVATED YO	HTO DITE DITE	ARCEPTONE NO	011000	Quality of paper
(Tick a maximum of 2 boxes)	OIOBUIPW	WHENY	OU DID?	Disliked layout
Eye-catching cover				Disliked journalistic style
Special offer/incentive/free gift				Technical content too complex
Recommendation				Technical content too basic
Special interest in a particular arti	cle/theme			Loss of interest in hobby
Seasonal interest (Write season in)		-	Prefer a rival publication
Other (Please specify)				Difficult to find in local shops If yes, state area
				Disliked topics covered (Please specify)
OP DI EACE INDICATE VOY				Other (Please specify)
O8 PLEASE INDICATE YOU	R LEVEL OF S	ATISFA(CTION	
WITH THE FOLLOWING FE	CATURES? (Tic	k one box	per line)	
Advertisements	LENT GOOD			L5 HOW WOULD YOU RATE THE LOOK OF THE
Antennas				PRACTICAL WIRELESS FRONT COVERS
Broadcasting				Poor Fair Good Excellent
Book service				
Constructional				L6 HOW COULD WE IMPROVE PRACTICAL WIRELESS
Competitions				(TICK a maximum of 3 boxes).
News Pages				Reduced cover price but to detriment of quality e.g. fewer pages
Reviews				Make it easier to locate in shops
Special Offers				More money off vouchers for products
Regular Features				Special novice section
ANY EXTRA COMMENTS				More competitions
				More special offers and giveaway offers
AO EC METERNA				Change in topics covered More colour
9 IS THERE A SPECIFIC RE	ASON WHY YO	DU HAVE	ENOT	Increased technical contact
TAKEN OUT A SUBSCRIPTION	ON? (Tick one b	ox only)		Deduced technical
oo expensive		,		
ack of special offers and incentive	es		ā	Other (Please specify)
refer browsing and buying off the	shelf			
ot consistently interested				
Other (Please specify)				

continued on page 44

Thank you for your time, all details will be treated in the strictest confidence and privacy.



Questionnaire


L7 IF THOSE CHANGES WERE MADE, DO MIGHT START TO BUY PW AGAIN? NO	O YOU THINK YOU
L8 PLEASE SPECIFY WHY YOU WOUTO BUY PW AGAIN Please specify	ULD NOT START
Thank you for your time, all details wi strictest confidence and pr	ll be treated in the ivacy.
NEVER BU	UY
If you have picked up this questionne have never seen a copy of Practica ensure you have looked through an i before completing this part o	ssue on our stand of the form.
N1 DO YOU HOLD AN AMATEUR RADIO	TRANSMITTING
LICENCE?	
YES (Class A)	YES (Class B) ☐ YES (NoviceB) ☐
YES (Novice A)	NO 🗆
N2 HAVE YOU EVER READ A COPY OF NO ☐ YES ☐	
N3 IS THERE A SPECIFIC REASON WH	Y YOU DO NOT BUY
PW ON A REGULAR BASIS? (Tick a maxin	num of 3 boxes.)
Dislike the appearance of the cover	
Dislike format	
Too expensive	H
Lack of incentives/gifts/offers	
Technical content too simple Technical content too complex	
Prefer another publication	
State name	
Difficult to find in local shops	
Name area	
Lack of interesting features (Please specify)	
Other (Please specify)	
N4 WHICH OF THE FOLLOWING CHA ENCOURAGE YOU TO BUY PRACTICA	NGES WOULD
(Tick a maximum of 3 boxes)	
Cheaper price	
Technical content more complex	Ä
Technical content less complex Modified format	
Appearance of the cover	
Topics covered	
Easier to locate in local shops	
More incentives and special offers	
Other (Please specify)	

N5 HOW WOU	л LD YOU R	ATE THE LOOK	OF THE
COVERS OF I	PRACTICAL Fair	Good	Excellent□
Other (Please spec			
N6 NOW YOU	HAVE SEE	N PRACTICAL	WIRELESS
WOULD YOU	CONSIDE	R BUYING IT IN	THE .
FUTURE?	YES		

Thank you for your time, all details will be treated in the strictest confidence and privacy.

REMEMBER BEFORE SENDING YOUR COMPLETED QUES-TIONAIRE IN MAKE SURE YOU'VE FILLED IN YOUR NAME AND ADDRESS ON PAGE 42.

Win A Rexon RL-102 144MHz f.m. hand-held transceiver worth £199 from The Short Wave Shop!



To enter the free competition all completed questionnaires must be sent to the *Practical Wireless*, Editorial Offices, Freepost, Arrowsmith Court. Station Approach, Broadstone, Dorset BH18 8PW by 11 April 1996. Alternatively you can drop your completed questionnaire into the 'Bin' on the *PW Publishing* stand at the London Show.

The first questionnaire drawn out by the Editor will win the sender the Rexon transceiver. The two runners-up will each win the one year subscriptions, The Editor's decision is final and no correspondence will be entered into.

Unfortunately, the Freepost facility is only available to readers within the United Kingdom, Northern Ireland, Channel Islands and Isle of Man. Despite this, although readers living abroad will have to pay the postage to return their questionnaire they will still have free entry to the competition. And with the closing date of 11 April 1996 we have allowed plenty of time for entries to arrive from around the world. Editor.



The Affordable Duo





Now Cost Even Less!

DX-70 160m - 10m plus 6 metres 100W (10W 6m) SSB CW FM AM

Narrow Filters for SSB & CW Receive: 150kHz - 30MHz Fast & Slow AGC; Noise Blanker 3 Stage Attenuator; IF Shift Full break-in; Linear Switching

100 Memories; CW Carrier Shift Accessories: Mic, DC lead, handbook

DJ-G5E 2m & 70cm Dual Band Handheld 2W on ni-cads - 5W on 12V DC

CTCSS & DTMF included
11 Channel Spectrum Scope
100 Memories; Illuminated Display
Electronic Volume & Squelch
Receive: AM/FM 108 - 173.9MHZ
Receive: FM 400-511.9/800-9MHz
Cross Channel Repeater Mode

Accessories: Ni-cad pack, AC charger, aerial, belt clip, carry strap, handbook.

From All Good Dealers
Or Direct from UK Importers

Waters & Stanton

22, Main Road, Hockley, SS5 4QS Tel: (01702) 206835 Fax: 205843

PICKETTS 1975 LOCK

News



The Waters & Stanton sales team comprising of (1-r) Andy Tietjen G7NZH, Elaine Ingram, Tammy Millard, Mark Francis G0GBY Technical Support Manager, Jeff Stanton G6XYU and Steve Hoy G7JPU.

will, for the seventh year, be attending the London Show at Picketts Lock. The sales team will be manning Stand W in the Blue Hall where they will be displaying a vast array of stock, including the full Alinco range.

Included in the Alinco display will be the recently introduced DJ-

190 priced at £199 and the DJ-191 priced at £249. Other products on show will be the new ADI AR-146 144MHz 50W f.m. mobile transceiver costing £269 (look out for the review in April's PW), as well as the latest versions of the MFJ-784 d.s.p. filter and MFJ-259 antenna anaylser.

Jeff Stanton G6XYU has also told PW of a new miniature brass Morse key, the GMP. It measures just 108 x 73mm, is manufactured under the Watson name, sells for £39.95 and will also be on show.

Jeff G6XYU, Peter G3OJV and the rest of the sales team will be eagerly awating your visit to their stand so, why not drop by on either March 9 or 10th? If you can't wait until then to view the full Waters & Stanton range you'll have to go to 22 Main Road, Hockley, Essex. Tel: (01702) 206835.

C. M. Howes Communications



Three new products will be debuting on the C. M. Howes stand at the 1996 London show in the shape of the CTU9, ASU8 and the RA30. These will all be available in the kit form, with the CTU9 and ASU8 also available

ready built.

The ASU8 is an antenna selector, the CTU9 an antenna tuning unit and the RA30 receiver attenuator. The RA30 consists of a rotary switch and a

small p.c.b. that fits on the rear of the switch and the resistors to make the attenuator network.

In addition to the newly introduced items you will also be able to find the full range of Howes kits, which includes the PW Daventry 7MHz receiver as featured in the October and November 1995 issues of PW.

You'll be able to find Dave Howes on Stand L in the Blue Hall. However, if you want to find out more before the London show you can contact him on (01327) 260178 or at Eydon, Daventry, Northants NN11 3PT.

Lowe Electronics Limited

Lowe Electronics Ltd. of
Chesterfield Road, Matlock,
Derbyshire DE4 5LE. Tel: (01629)
580800 will be showing for the first
time ever in the UK a new receiver
concept at the London Show. This new
concept, WinRadio Multimedia
consists of a receiver card, which
plugs into the option slot of a PC and
Windows base software to give a user
front-end and control panel.

The receiver covers 500kHz to 1.3GHz continuously so that it can be used for h.f., v.h.f. and u.h.f. listening. Built-in functions include scanning and memories together with a database of over 300, 000 frequencies sourced from all over the world. It's also possible for the user to create their own database of local frequencies.

The Windows user interface gives control of all receiver parameters that are normally presented in a normal radio front panel. This means that all the control functions are immediately obvious.

WinRadio Multimedia will be launched with a price tag of around £399 inc. VAT, which will put it in the same range as many hand-held scanners. A professional version featuring d.s.p., spectrum analyser, real time signal oscilloscope and data decoding of WinRadio will also be available soon.

To find out more about this exciting new concept stop off at Lowe Electronics, **Stand F** in the **Red Hall** where the staff will be more than happy to answer your questions.

AKD

The AKD team from Herts will have their range of newly styled transceivers on display on Stand T in the Blue Hall at the London Amateur Radio & Computer Show over the weekend of March 9 & 10.

As well as being restyled, the transceivers have been given a new colour and the front panels have been remodelled to acheive a more aesthetically pleasing shape. However, they still retain their no-nonsense functions. All the internal workings have undergone a change so that they meet the new CE requirements.

The TVI filters which AKD produce have also seen changes in that the once familiar tube shape has been replaced by a purpose made moulding designed to give a 'new lease of life'. All filters can be bought individually or as a kit.

In addition to this when you're talking to AKD why not ask them about their new h.f. transceiver which they are currently developing. If you can't attend the London Show and want to find out more contact AKD on (01438) 351710.

South Midlands Communications

In addition to the usual range of radio products on display on the SMC Stand M in the Red Hall, Graham Taylor and his team will be selling a new World Time Clock, and an Electronic Barometer, a lightweight Rotator and budget priced transceivers.

The World Time Clock is of a see through design and features world and home time for 24 major cities, 100 year calender from 1990 to 2089, selectable temperature display in °C or Practical Wireless, March 1996

News PICKETTS News

°F, daily alarm, and 12 month weather data showing min/max temperature together with the number of rainy days for each city. This see through clock manufactured by Lafayette is very affordable at just £21.50 and would make a attaractive addition to any radio shack.

The Electronic Barometer also from Lafayette, features a barometric pressure trend display, realitive humidity display, external temperature probe, 12 or 24 hour clock and calender and can be table or wallmounted. The temperature range is from -5°C to +50°C (indoor), -50°C to +70°C (outdoor) and has a humidity range of 25%RH to 95%RH (indoor only). For propagation enthusiasts this should be certainly worth a look.

The AR303 lightweight rotator will be available for £49.95 togther with a matching support bearing the AR200AB for £14.95. Two types of budget transceivers will be on dispaly in the shape of the GEE890 2 channel 1 Watt costing just £65 and the Tecom 938V single channel 2 Watt complete with NiCad and charger for £69.

There will also be plenty of special offers and bargains to be found so don't miss out, make sure you scoot round to SMC and if you can't get there give them a call on (01703) 255111

Nevada Communications

The new Trident VIII multi-band h.f. vertical will be on display on the Nevada Communications Stand H in the Red Hall for the first time at Picketts Lock. The Trident VIII has been manufactured here in the UK under the DRAE name and is designed to withstand the British weather as it's made from high quality materials with stainless steel fittings. Nevada tell us that it's also ideal for the amateur who has limited space and wishes to work DX. The selling price for the Trident will be £239.

Another item to look out for is the recently introduced Timewave DSP-Practical Wireless, March 1996

599zx d.s.p. filter. This offers a unique alphanumeric display, quick select push buttons and optical encoders. Continuous filtering is also featured designed to cope with wider bandwidth modes. The retail price of the DSP-599zx is £349.

Mike Devereux G3SED and the Nevada team will be eagerly awating your visit to their stand and in the meantime if you can't wait to find our more about the Nevada Communications range of products why not contact them on (01705) 662145?

Communications

Eastern Communications, who have been a major amateur radio dealer since 1980 will be occupying Stand J in the Red Hall. Tim Thirst of Eastern will be there to discuss any of his product range with you.

The range includes Mosley h.f. beam antennas, Sigma wire antennas, Vibroplex Morse keys, the Autek RFI antenna analyser covering 1.2 - 35MHz and their newest range of accessories the DELTA two and four way coaxial switches.

Many of the products on offer from Eastern Communications are exclusive to them and therefore if you've been looking for any of the items mentioned above you really should speak to Eastern. If you want to know more now give Tim a ring on (01692) 650077.


MicroHenry & Mode Warrior At Martin Lynch

There's an added attraction on the Martin Lynch stand at the Picketts Lock Show this year....in the shape of young 'MicroHenry Lynch'. If you catch him 'on duty' Martin and Jennifer Lynch's young son (who'll be almost five months old and is the only

item on the stand not for sale!) can distract your partner while you look at what's on offer on the 'Martin Lynch & Son' stand!

Also on display at the 'Lynch Mob' stand will be the 'Mode Warrior'. It's the latest DSP data controller from AEA in the USA and from the details supplied to PW it looks most impressive.

The new state-of-the-art multimode controller is designed round a high speed digital signal processor which. the manufacturers claim, provides the "ultimate" in digital signal filtering. Featuring 9600 and 1200bps packet, all standard h.f. and v.h.f. modes, and Mailbox expandable to 240k. There's also full mailDrop facility for packet radio, AMTOR, PACTOR, two switchable radio ports, SIAM, Memory ARQ and many other facilities. Available from Martin Lynch for £499.95. For further details on the AEA DSP-232, contact Martin on Stand R in the Red Hall.



Above: See South Midlands Communications

PW Publishing Ltd.

The staff of *Practical Wireless* and *Short Wave Magazine* will be pleased to see you in the **Red Hall** on **Stand T**, where they will be able to answer your questions and queries and welcome you to the world of amateur radio and short wave listening.

Not only will you be able to buy copies of your favourite magazines and take out subscriptions but you will be able to browse through the comprehensive selection of radio related publications. Don't forget that this will be your last chance to subscribe at the old rates to both *PW* and SWM as all rates will increase with effect from the April issues - so make sure you subscribe before then!

Among the books on sale will be PW Publishing's very own More Out of Thin Air, a collection of antenna theory, design and construction articles. This book is well worth a look, as it has been completly re-written and compliments the original Out of Thin Air making it a must for any antenna enthusiast.

Make sure you don't leave the Red Hall without having stopped by the *Practical Wireless* and *Short Wave Magazine* stand.



Vintage fair

Rob Mannion

G3XFD takes a look

at a new section

which is being

introduced at

Picketts Lock this

year - in the form

of some old ideas.

Read on...all will

be explained!

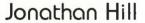
Heading Photograph: Geoff & Barbara Arnold on duty looking after the Radio Bygones stand where you will also find Morsum Magnificat on sale. This year for the first time, the Picketts Lock show will incorporate a section for the vintage equipment enthusiast. It's an ever popular aspect of radio and electrical engineering and one which I find totally absorbing.

I'm always fascinated while looking at vintage equipment. As a mainly 'post War' product myself, I've a particular fascination for radio, electronic and mechanical items produced in the 1940s and 1950s.

A few years back, the Radio
Society of Great Britain (RSGB) held
its last National Show at the
Birmingham NEC that coincided with
the very successful National Vintage
Communications Fair (NVCF), Taking
time off from the RSGB show, Tex
Swann GITEX and I attended the
NVCF, We both thoroughly enjoyed
our visit.

Organised by Jonathan Hill, the NVCF is a treasure trove of everything remotely radio and electrical. I even saw a Polyphon (a gigantic mechanical precursor to the 'Juke Box'!).

We saw many old copies of PW on sale and hundreds of very collectable radios. We thirsted for more!




The name of Jonathan Hill is synonymous with today's vintage radio collecting scene. He is Founder member of the British Vintage Wireless Society (BVWS), Director of a radio and communications museum in Devon and an established author.

Jonathan's book Radio! Radio! has

become the collector's bible. And the author says "I am still in my early 40s, but many people assume that because I know so much about the subject I must be well past retirement age"!

You can meet



Jonathan at Picketts Lock where he'll be on Stands J114/J115 in the Green Hall selling a range of his own books on vintage radio and audio including his latest publication Audio! Audio!

Jonathan will also be publicising the next (very successful) National Vintage Communications Fair which is to be held at the Birmingham NEC on Sunday May 5.

So, if you're interested in early technology such as vintage radio, 405-line TV, gramophones, early telephones, classic audio/hi-fi I suggest you call in and see Jonathan at Picketts Lock. And if you're keen on any old equipment (nowadays this includes transistor sets too!) you'll find something to interest you at Picketts Lock in March and at the NEC in May.

The Radiophile

We're privileged in PW to have Charles Miller, Editor of The Radiophile, writing for us on a regular basis. At the moment in his 'Valve & Vintage slot, Charles is presenting a fascinating history of the radio valve (it's surprising how devious the early pioneers were sometimes!).

The Radiophile magazine, Edited and produced by Charles is a subscription-only publication. It's well known for the strikingly nostalgic front covers. Just looking at them transports you back to the 1920s and 1930s!

Although I can't tell you the number of the stand where you'll find Charles...you can't miss him as he'll be dressed in his straw boater and an Edwardian-style Eton pinstripe blazer. Just look for The Radiophile placard above his stand and you'll be transported back to the days of summer picnics, 78r.p.m. record players and (only available in black)



Austin Seven cars.

Radio Bygones

Geoff Arnold G3GSR is well known as founding Editor of *Radio Bygones*. Geoff's magazine is another subscription-only publication and it's established itself as an authoritative source on military radio history and is popular with collectors.

Recently, Geoff Arnold has published a remarkable new book on British Army Radio Communication equipment (first of two volumes). Entitled Wireless For The Warrior, the book has been written by Louis Meulstee after many years painstaking research.

Louis Meulstee's weighty soft back book is packed with an incredible amount of information. The detail has to be seen to be believed. If you've got the remotest interest in old British Army equipment...this book is for you. At £27.50 the book is not cheap...especially for a soft back book. On the other hand it contains information I've never read before, is extraordinarily well prepared and easy-to-read. (I can visualise many ex-Army radio types burying their noses in this book for days at a time!).

You can meet Geoff Arnold and his wife Barbara on Stand K125 in the Green Hall at the Picketts Lock Show. While you're there I've no doubt you will ask Geoff the obvious question: "When's Volume II of Wireless For The Warrior being published"?

So, there's a treat in store for vintage equipment enthusiasts at Picketts Lock this year. I don't know

how many traders there'll be, but if this aspect of the show grows in the same way as the parent event...it should prove very interesting.



PW

Charles Miller in characteristic costume on duty on The Radiophile



Hurry.....The Dayton HamVention Flight & Calling At New York & Dayton is Boarding At Gate PW

Come & Fly With Us On The Practical Wireless HamVention Holiday May 13-21 1996. Don't Miss The Flight ... We're looking Forward To Your Company!

The PW Dayton Ham Vention holidays have established themselves on the amateur radio travel calendar. In 1996 you can join us on a two-centre trip and have the option to extend the holiday and 'Flexi-Fly' wherever you wish in the USA. And like the passengers who travel aboard the Cunard Line's Queen Elizabeth II, you too can enjoy the sights of New York!

Following many years of Ohio's late April variable weather. the organisers have moved the Dayton HamVention date to mid-May when it should be warmer and drier! Unfortunately, the

change brings the return airline flights into the summer season, with the inevitable increase in cost. To get over the increased flight and accommodation costs our professional tour organisers -Gullivers Groups & Incentives Ltd. - have come up with an interesting two-centre package based on New York and Dayton.

London To New York

The 1996 PW HamVention Holiday departs from London (Gatwick) on May 13, when we'll fly direct to New York with Continental Airlines. On arrival. the party will be transferred by bus to the Edison Hotel in Manhattan for a three night stay.

Following the opportunities to explore and enjoy the sights of New York, the party will fly to Dayton on Thursday where we'll be staying in the Englewood Holiday Inn for four nights. The Holiday Inn has a good sized indoor heated swimming pool, a bar and restuarant, and there are a

good selection of reasonably priced 'diners' nearby, together with the excellent 24-hour opening Meijer's department store only a short walk away.

The Ham Vention opens Friday lunchtime ('Flea' market open from 6am) and runs until Sunday afternoon and there's plenty of good shopping in the nearby shopping malls (public transport is frequent and is good value in Dayton). The HamVention bus service departs from the Hotel car park and although a small charge was made in 1995, we understand that the service will be free this year (subject to confirmation).

The party then departs from Dayton on the Monday lunchtime May 20. We then fly on to New York to join our connecting flight, arriving in London (Gatwick) on Tuesday morning May 21.

You can join the 1996 HamVention Holiday for £785* per person. The £785* cost is based on two people sharing a twin-bedded room but single rooms are available for a


supplement.

The price includes: economy class flights London to New York. New York to Dayton and return to UK. Also included are three nights accommodation in New York, four nights in Dayton. return airport/Hotel transfers. entrance fees to Ham Vention, UK and US Airport taxes, US State and City Taxes and VAT.

Extend Your Holiday

You also have the option to extend your stay in the USA after the HamVention by either 'going it alone' or by taking advantage of a special Air Pass available from Gullivers, which allows you to Flexi-Fly anywhere within the USA. Further details on this and other options are available on

* Prices correct at time of going to press and may be subject to change due to currency fluctuations.



Cunard Line's RMS Queen Elizabeth II in New York with Manhattan and the twin towers of the **United Nations** Building in the background.

(Photograph courtesy of Cunard)

在北京市场 HamVention Holiday two-centre holiday. If you've

got the energy and determination you could admire the view from the statue's head or (if you're really keen) make your way up the steep staircase to the observation balcony under her torch!

(Photograph courtest of Cunard)

Queen Elizabeth II passing Liberty Island.

complete with its famous occupant! A gift from the

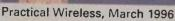
French people to America, the statue is of copper

sheet on a metal frame. It was first erected in

France and sent to the USA as a giant 'Jigsaw Puzzle'. You can join the PW party and take an optional trip to the statue in 1996, during the

To receive your information pack and obtain other details, telephone Donna Vincent G7TZB at the Practical Wireless Editorial offices on (01202) 659910. Alternatively, write to Donna, marking your letter: 'Dayton HamVention 96 providing your name, address (and if possible) a daytime telephone number.

Hurry! Places on the HamVention Holiday are limited Lso send for your information pack today. Don't miss the flight to the holiday of the year with



MARTIN LYNCE

THE AMATEUR RADIO EXCHANGE CENTRE

TS-850Sat

An excellent HF transceiver with an auto ATU fitted. Beautifully built with an investment value envied by

A few left at a very advantageous price of only £1495. (saving almost £500). Also available on interest free finance. Deposit £495 & 12 payments of £83.33. These are brand new and are not "ex-demo" only while stocks last.



S-8703

Our best selfing HF "DIGITAL" Transceiver, the introduction of this model has taken the communications market by storm. As featured on the BBC World Service programme, "WaveGuide" at the Martin Lynch Open Day last November, it was pronounced the most advanced piece of HF Engineering of the decade.

Available on our 50/50 purchase plan. Deposit 50% (£1195), balance of £1200 at £100 per month, with FIVE YEARS Warranty included. Zero APR.



An excellent "compact" HF transceiver. Offering features found only on Base Station models. A full 100 watts, offered with a built in auto ATU.

The recommended retail is £1649. Martin Lynch has several left at £1195. Also available on "free finance". Deposit £196, with twelve payments of only £83.25.



Kenwood have put together a functional dual band mobile transceiver that is "preferred" by Raynet operators in use during emergencies, not only because of its crossband repeater facility, but also for its build quality, reliability and quick release remote head

RRP £729. For the month of "Pickets Lock" London show, only £659 including wideband and auto repeat modifications.



The ideal personal companion, the TH-79E is a superbly engineered dual band handle slim enough to slip into the pocket. Its advanced features allow the user to "alpha tag" against each stored memory. RRP £479. For the month of "Pickets Lock" London show, only £419 including wideband receive.





For further details of these items call the sales desk on 0181-566 1120, or use our new Faxbak service. We will be happy to send you information, arrange a "test drive" in the showroom and offer you part exchange and



0181 - 566 1120 B.B.S.: 0181 - 566 0000

OPENING HOURS MON-SAT 30 - 6.00



FAXBAK: 0181 - 566 0 007 AFTER HOURS: 0973 339 339



ONE Receiver!

By Steve Ortmayer G4RAW

Steve Ortmayer
GG4RAW describes a
circuit using the very
useful, but often
overlooked ZN414
t.r.f. all-on-one chip
receiver. It provides
surprising results and
can provide a lot of
fun for both beginners
and experienced
builders.

Diagram illustrating the 'drawing pin' board layout. A telephone type dynamic earpiece insert can be used instead of high impedance earphones by connecting the insert between the battery +ve and the 'free' end of the resistor R2. Before the days of transistors and i.e.s the radio constructor faced a big step after making a crystal set if they were to advance in the hobby. In fact, it was not really a step at all, but a giant leap!

Valves involved great expense and potentially dangerous high voltages. Fortunately nowadays the next step now after a crystal set is quite small, thanks to the ZN414 i.c.

Developed by the famous Ferranti company, the original ZN414 (there are now several versions) looks like a black plastic TO92 transistor. But appearances can be misleading, because in fact it's a complete 10 transistor t.r.f. radio in one package.

The ZN414 only needs few extra components to make it work. It's also available with an audio amplifier built onto the same 'chip' which is designated the ZN415E.

Drawing Pins

The circuit, shown in Fig. 1, is laid out on a wooden base using drawing pins. And the board lay-out (It's a favourite method of mine...as many readers will remember!) is shown in Fig. 2.

Circuitry for the ZN414 receiver as you can see from Fig. 1, is simple. However, it's sensitive enough to use a ferrite rod antenna.

To prepare the antenna coil, carefully wind 80 turns of 0.32mm (30s.w.g.) enamelled copper wire onto the ferrite rod. Once wound, fix it with plastic tape.

Important: The earth tag (moving vanes) of C2 should go to R1 and C1. The capacitor, C3 should be close to the i.c.

Although the ZN414 is not expensive (approximately £1) there's no point in ruining it. Use a 'croc' clip to act as a heat sink when soldering the i.c. to protect it from heat damage (especially if you're not used to a soldering iron yet).

Because switches are expensive, I didn't bother with one. Instead 1 just slipped a bit of stiff card in the

battery box between the box contact and the battery's positive terminal.

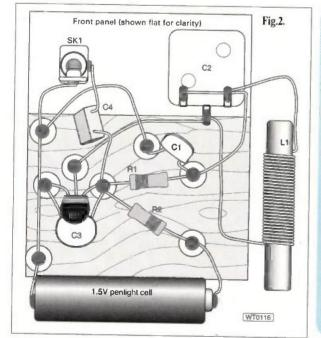
Headphones

When complete, check the wiring and connect high impedance headphones or a crystal earpiece. Next, switch on (pull out the card!) and you should be able to hear stations.

If you have one of the sensitive dynamic telephone earpiece inserts, the ZN414 output will drive one of these to considerable volume with a local station. To use this type of earpiece, connect the earpiece directly in line with the $1k\Omega$ resistor. (C4 is not then required).

This little project makes a quite useful radio. And in fact, if a lot are built the Japanese could become quite worried. They may try to import them into Japan!

PW



Shopping List

Resistors

Carbon film 5% 0.4W (any type will probably work)

 $1K\Omega$ 1 R2

100kΩ | R1

Capacitors

Miniature disc ceramic

10nF 1 C1

100nF 1 C3

Metalised Polyester film

220nF 1 C4

Miniature variable

500pF 1

C2 (use both halves of a double 250+250pF polyvaricon

type)

Semiconductors

ZN414 1 IC1 (Maplin Ref. OL41 U)

Inductors

L1 see text

Miscellaneous

You will also need a socket (SK1) suitable for the earphone you use, a section of wood or 'chipboard' about 60 x 40mm along with six to eight drawing pins, a small piece of aluminium sheet or p.c.b. material to make the front panel and a 1.5V battery.

Clive Hardy G4SLU decided to try out the ZN414 project on some novice constructors. He had some interesting results! Once again Steve has thought of another design using drawing pins. And he's chosen a useful device.

The ZN414 is a wonderful component. The performance of the device, which needs so few external components to make it into a useful radio, is superb.

Additionally, the chip also seems to be very tolerant of abuse. So, because of its qualities, I think that Steve's drawing pin design using the ZN414 is an ideal first project,

I tested out the 'buildability' of the design on four boys who belong to the 'Campaigners'. They are an evangelical uniformed youth organisation, at my local church. And they had great success.

Building the radios was part of the practical requirements for the young Campaigners Radio proficiency badge. It proved to be a very popular activity.

All the radios worked well, and first time! The nicture shows Steve. Lewis, Gary, and Michael showing off their first working radios.

In Poole where I live, several stations in the 800 to 1300kHz range can be heard. In practice it doesn't seem to make much difference to the coverage whether eight or ten millimetre diameter ferrite rod is

The number of turns of wire on the rod isn't that critical either. About 80 turns of 0.45mm (26 s.w.g.) e.c.w. provides good results.

Commonly available ferrite rods for antennas are about 100mm long,



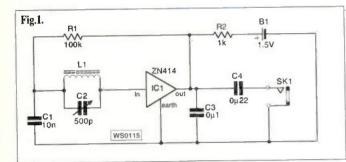
make two 50mm rods, Maximum current drain is around 650µA so you don't need too much battery

The cost is around £6.50 and I think it makes an ideal 'starter' project. Nothing discourages a beginner more if a project won't work and this one certainly works




Young 'Campaigners' Steve, Lewis, Gary and Michael proudly showing their completed (and working) ZN414 receivers.

Heading Photograph: The PW prototype ZN414 radio as built by Clive Hardy G4SLU.



Free earpieces! Do you want to build the ZN414 receiver? If you're aged 15 or under, the Editor has 20 sensitive dynamic earpieces to give away. The first 20 young readers to write in will receive an earphone each. Send to Editor's Earpiece Offer, Practical Wireless, Arrowsmith Court, Station Approach, Broadstone, Dorset BH18 8PW. All we ask is that you send us a photograph and a few words about you and your radio.

Circuit of the ZN414 receiver.





Field Head, Leconfield Road, Leconfield Beverley, East Yorkshire HU17 7LU Telephone 01964 550921 Fax: 01964 550921

Come & See The Linear Amp family at Picketts Lock



The ever-popular Explorer 1200 HF Linear Amplifier which uses a pair of 3-500ZG valves to produce in excess of 1200W

The Explorer's little brother, the Hunter 750 which uses a single 3-500ZG will still give you a comfortable 700W.

Then there are the twins, the 2m and 6m Discovery. This Beefy pair of VHF amplifiers will give you up to 1kW from a 3CX800A7 ceramic valve. Ideal for EME or contesting.



NEW MODEL

The latest edition to the family (but certainly not the baby!!) is THE CHALLENGER HF amplifier.THE CHALLENGER uses a pair of 3CX800A7 ceramic valvess to give you in excess of 1500 watts, 10-160m including WARC bands.

Also available......

MOBILITE hands - free microphones for mobile or handportable from £39.95 Mobiles radios. Ideal for Safe Driving. from £18.50 **Portables** (plus post & packing £1.50)

Base station MOBILITE headsets for contesting, computer logging or just relaxed operating. Whatever reason, this is a great addition to your shack.

Superb audio quality dual headphones with boom microphone. Easy to use control box with socket for an optional foot-switch.

£55.00 Control box and headphones £12.95 Foot-switch (standard) £21.95 (heavy duty)

G5RV type aerials, good quality and ready to hang.

£20.95 Available in three sizes Half size (10-40m) £24.95 Full size (10-80m) £44.95 Double size (10-160m) (post & packing £2.50, £3.50 and £5 respectively)

Phone now for details on any of our models



New products for 1996

AR7030: New high dynamic range short wave receiver 0 - 32MHz



The AR7030 is the result of a combined project between AOR and internationally acclaimed UK designer John Thorpe. The AR7030 represents the very latest and best ever "JT" design concentrating on exceptional strong signal handling and bristling with enhanced features and facilities. The AR7030 is being manufactured by AOR MANUFACTURING LTD based at the new Belper locale in Derbyshire UK. Price includes mains power supply, infrared remote control, all mode reception including synchronous AM and FM.

£799 inc VAT

AR5000: New all mode wide band base receiver 10kHz - 2600MHz



The AR5000 is housed in a newly designed solid metal cabinet and provides a very wide receive frequency coverage from 10kHz to 2600MHz in 1Hz steps, all mode reception, excellent strong signal characteristics and MANY microprocessor facilities aimed toward professional monitoring and the dedicated listener. Price includes mains power supply.

£1749 in VAT

AOR (UK) LTD

4E EAST MILL, BRIDGEFOOT BELPER, DERBYS DE56 2UA.

TEL: 01773 880788

FAX: 01773 880780

E&OE



COMMUNICATIONS CEMIRE



The Shortwave Shop is the Kenwood main dealer for the South Coast. We are also authorised dealers for Yaesu & Icom equipment, and we supply all major brands of new & used communications equipment.

Novice - Amateur - SWL - Airband - CB - Marine

18 FAIRMILE ROAD, CHRISTCHURCH, DORSET BH23 2LJ

PHONE/FAX 01202 490099 • MOBILE 0836-246955

G3XAS G0LOW G6DUN 2EICCB Inc. Southern Scanning & Shortwave and South Coast CB Supplies

2 MILES FROM BOURNEMOUTH INTERNATIONAL AIRPORT. JUNCTION ON A338

FORECOURT PARKING FOR DISABLED

Adapt-A-Mast

- · Lifts to 25ft · Wall mounting
- · Complete with all brackets, cable and winch
- · Accepts 2in stub mast · Adaptable to tilt-over
- · Available bare steel or hot dip galvanised BS729
- · Simple four bolt installation

Call (01505) 503824

TENNAMAST SCOTLAND

81 MAINS ROAD

BEITH, AYRSHIRE KA15 2HT

Telephone Lynn Smith

for all your advertising enquiries

The PW Changer



By Kevin Walker G4AES

Kevin Walker G4AES is a keen homebrewer with a eye to saving money. So much so that he's used plastic cash till roll cores to provide the basis for some neat plug-in coils! It's an ideal starter project for novice s.w.l.s.

Pic. 1: General layout of the various coils used in the PW Changer.

Fig. 1: The circuit diagram of the simple PW Changer.

Newcomers to amateur radio and short wave listening nowadays have a problem that wasn't encountered by 'Old Timers' like myself! How do you start off as an s.w.l. without having to spend a considerable amount of money on an all-band receiver?


Many years ago, when I began, surplus military equipment was commonly used by beginners. This option is no longer available, the sets which were cheap and plentiful, have become highly prized items for collectors.

A direct conversion receiver is now a very popular and cheap starter radio. However, from my own experience, they don't compare favourably with a superhet set. Resolving an a.m. broadcast is difficult, due to annoying heterodyne whistles.

My first receiver was a one valve tuned radio frequency (t.r.f.) with plug-in coil for each band. This set covered from medium wave up to about 21MHz. I was later loaned a 'Minimitter' converter, which I fed into a portable broadcast receiver. For this project I shall be using the same conversion method.

All-Band Converter

A big problem with building an allband converter is the large number of



coils and associated switching that's often necessary. This can be even more of a problem with a complete receiver.

However, if the plug-in coil technique is used, no band switching is required. You are free to choose which area, and how much of the h.f. spectrum you are interested in.

The PW Changer converter I've built covers 1.7 to 30MHz in four ranges. The design uses eight coils in total, two for each range. The four r.f. and four oscillator coil winding details are shown in Table 1. Please note that the r.f. coil for Range 4 is wound differently to the coils for the other ranges.

Overlap Tuning

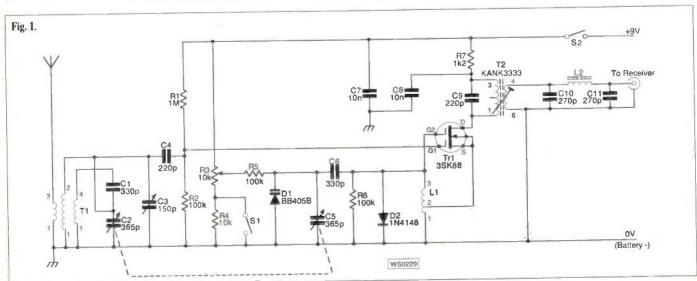
I've incorporated a reasonable

amount of tuning overlap on the various ranges. This is to avoid using the very low capacity end of the tuning where tuning compression takes over. With this compression, a small tweak on the tuning capacitor changes the oscillator frequency rapidly.

The coil manufacturer Denco (sadly no longer in existence) manufactured a range of plug-in coils. The coils were constructed to fit into a B9A valve holder. Occasionally you still see these coils in the 'junk-box' section at rallies.

Sadly most of the Denco coils have been rewound for other uses. So, what is needed is an accessible replacement for the Denco range of coils.

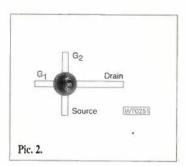
My idea stemmed from a suggestion by regular PW author



Steve Ortmayer G4RAW. Steve must have been an avid viewer of BBC's Blue Peter TV programme, and recycled many loo roll tubes!

I've used a similar idea with the plastic tube centres from cash till rolls. These roll centres also just happen to be manufactured locally to me, and so I naturally used them for the coil formers.

The internal diameter of the till roll tube is just right to accommodate the plastic/pin section from a DIN plug. This is very convenient! The DIN plug section may be fixed in place with a fast setting epoxy glue, to complete the coil former.



Obvious Choice

For the circuit, the obvious choice was to use an field effect transistor (f.e.t.) oscillator and a dual gate metal oxide field effect transistor (m.o.s.f.e.t.) mixer. But bearing in mind this project is meant for the beginner and being an advocate of the 'Keep It Simple...Stupid'! (KISS) principle, I wondered if the m.o.s.f.e.t. could be used as a self-oscillating mixer.

I've not seen this circuit idea I mentioned published, so I found some experimentation was necessary. I also found that the Hartley oscillator (here the coil is tapped a little way up from the 'earthy' end) was the obvious choice for a plug-in coil system.

Initial tests showed me that conventional forward biasing for the m.o.s.f.e.t. was not suitable. I found that a simple potential divider was the answer, and the resulting oscillator has proved to be fairly stable. The total current consumption of the convertor is only about 1.5mA so, it's not worth fitting an l.e.d. or other on/off indicator!

The conversion gain of my unit seems to be good when compared with a conventional receiver. Despite this, a pre-amplifier will improve the sensitivity of the higher frequencies (a possible future project!).

To avoid using padder and/or trimmer capacitors to get the tuned circuit tracking right, I opted to use a variable capacitor as an r.f. trim control. Tracking is where the input (or r.f.) tuning and the oscillator

tuning stay in step (the i.f. apart throughout the whole of the tuning range).

In my circuit I have a separate capacitor, C3, that acts as an r.f. 'peaking' control. This control is in parallel with the C2 section of the standard dual tuning capacitors. A separate control has a side effect, it also doubles as antenna trim and keeps the antenna and input circuitry in resonance.

Good Bandspread

Good bandspread is essential, particularly when resolving s.s.b. signals. To achieve this, I have used a varicap diode (D1) with the tuning voltage from a ten turn potentiometer (R3) to form the bandspread control.

By adding another $10k\Omega$ resistor (R4) in series with the potentiometer, the degree of bandspread can be varied. By shorting this second resistor out by S1 a greater bandspread is available.

The converter has been designed for an i.f. of 1.6MHz so, the receiver is tuned to 1.6MHz. However, if broadcast break-through interference is experienced this may be changed slightly without any real problems.

In normal use (Ranges 1-3) the oscillator is tuned on the high side of the received signal. But on Range 4 the oscillator is tuned on the low side of the r.f. This is in the interest of frequency stability.

The i.f. output at 1.6MHz is taken via an SO239 socket to the transfer loop. There is a low pass filter (C10, C11 and L2) to attenuate the oscillator output. Take the converter output to any medium wave receiver that can be tuned to 1.6MHz. While it is better, it's not necessary to have an input socket on the receiver.

If no input socket is available on the receiver, wind about six turns (the actual amount not critical) around the radio to form a coupling coil. This coil makes the receiver act as a fixed tuned 'i.f.' stage. For best sensitivity the coil should be somewhere near the m.w. coil on the ferrite rod. A small portable receiver is ideal to act as the i.f. part of the system.

Winding Horror

When coil winding is mentioned, many constructors tend to throw up their hands with horror! But in this project most coils are wound on small formers with fine wire. The coils are wound on 16mm formers and use a very easy to handle 0.56mm (24s.w.g.) copper wire.

When it comes to the coil winding, I recommend that before you start, you stick a few short pre-cut pieces of Sellotape about 12mm long to the edge of a table (not the lounge table!).

Then if at any time you want to pause in the winding process, one piece of tape can be stuck over the end of the winding.

When winding the r.f. coils, wind the coupling coil onto the former first. Then bare the ends of the wires and wind them on to the appropriate pins. Do not solder these wires to the pins just yet.

Now to wind the second part of the coil. Bare one end of a new length of copper wire and wind it around the common pin. (Pin 1 for the r.f. transformer T1, and pin 2 for the oscillator coil).

Start the new winding adjacent to the end of, but not over the top of the first winding. Then winding in the same direction continue with the required number of turns (see Table 1 for details).

Keeping the winding tight, scrape off the insulation from the wire and wrap it around the end pin (Pin 3 or 4 for T1 or Pin 3 for L1). Now all the various coil ends may be soldered onto the relevant pins.

The oscillator coil has a tapping point. Instead of two windings carefully scrape the enamel off the wire at the tapping point before winding it around pin 2. If you don't feel confident, it is better to treat the winding as two coils as before.

All coils except the Range 1 r.f. coil are wound with a single layer. For the Range 1 r.f. coil, first wind a layer of 26 turns, then place a length of clear tape over the first winding. Then a further 13 turns (making a total of 39) is wound on over the top of the first part.

Plug-In Coils


To create the the plug-in coils I fixed them into some (cheaply obtained) DIN plugs. The plugs I bought were 7-pin types and I removed the unwanted pins with long nose pliers. Removing the pins makes the coils easier to plug-in and out.

Please note that Range 4 r.f. coil has a different layout. When using Range 4, Pin 4 brings into operation a



Fig. 2: Pinout of the 3SK88 (and other m.o.s.f.e.t.s) as seen from the top (number side).

Pic. 2. The author's prototype. The bandspread control resistor is on the right, and the r.f. peaking control is on the left.



Continued on page 56

PW Changer

Continued from page 55

padding capacitor (C1) to correct the tracking of both tuned circuits.

To finish off the coils, after the converter has been set-up and calibrated, they should be given two or three coats of clear polyurethane varnish

With only one r.f. coil, there can be a problem removing the 3.2MHz image frequency. To minimise this happening I have kept the antenna coupling very low. This low loading helps to keep up the r.f. coil Q, which increases the off-frequency rejection. Where broadcast stations appear in this area, using an a.t.u. is essential.

Setting-Up

To start setting-up the converter, a little help and a signal generator is required. Or better still (if you're not already a member) join your local radio club!

For the following steps put the bandspread control R3 in about the middle of its travel. First, tune the receiver to 1.6MHz. Then inject a modulated 1.6MHz signal (through a blocking capacitor (about 10-100pF) onto the junction of R1 and R2. Adjust the core of T2 for maximum audio on the receiver.


Plug the Range 1 coil into the socket. Inject a 1.7MHz signal into the antenna connection of the transverter. Tune in the signal using the dual capacitor C2/C5 and adjust C3 (r.f. trim) for maximum audio output.

The two dial positions of tune and trim can then be marked on their scales. Now repeat the process for other frequencies in the band and repeat those steps for each of the other coils.

That was the method I originally used for calibration, but it is easier to use a frequency counter to measure

Table 1: The frequency bands covered and coil winding details. Note that Range 4 coil uses a different pin-out to the other three.

Pic. 3: This is how to couple the PW Changer to a radio that doesn't have an antenna socket.



Shopping List

Resistors

 Carbon film 0.25W 5%

 1.2kΩ
 1
 R7

 10kΩ
 1
 R4

 100kΩ
 3
 R2, 5, 6

 1MΩ
 1
 R1

 Ten-turn potentiometer

 10kΩ
 1
 R3

Capacitors

Polystyrene 5%

220pF 2 C4, 9 270pF 2 C10, 11 330pF 2 C1, 6 Disc Ceramic 10nF 2 C7, 8

Air spaced dual variable 365+365pF 1 C2/5 (J Birkett can supply a suitable item)

Semiconductors

3SK88 1 Tr1 BB405B 1 D1

Inductors

T2 is a Toko KANK3333R type prewound coil.

See Table 1 for more details of the r.f. and oscillator coils.

Coil L2 is made up of 15t of 0.45mm (26s.w.g.) enamelled copper wire on ferrite toroid FT37-61.

Miscellaneous

A small section of 0.1 in Veroboard or perfboard veroboard (80 x 30mm) one PP3 battery plus connector, knobs, 2 x s.p.s.t. switches, aluminium box or chassis, two coaxial sockets, enough DIN plugs for the number of coils, till roll tubes, hook up wire.. enamelled copper wire, nuts and bolts, solder tags.

Table 1

(Figures refer to number of turns)

D	Cove	Covering Oscillator			R	F Coil	Osc. Coil (t)		
Range	(MI	1z)	(MI	Hz)	1 - 2	1 - 3	1 - 4	1-3	tap
1	1.7 -	5.0	3.3 -	6.6	39	3		41	8
2	4.7 -	10.0	6.3 -	11.6	15	2		16	4
3	9.2 -	18.0	10.8 -	19.6	5	1		7	2
4	17.0 -	30.0	15.4 -	28.4	4		1	4	2

the oscillator frequency at Pin 2 of L1. You must be careful that the frequency counter doesn't 'pull' the oscillator too much, otherwise when you remove it the calibration is not accurate..

To resolve s.s.b. signals, a b.f.o. is needed at some point in the chain. Ideally you should have one fitted to the receiver itself. But if one is not available you can improvise using another receiver placed close to the first.

Tune this second receiver to

around 1.2MHz until the first receiver's local oscillator is heard, at this point if the two sets are close enough you should be able to hear the b.f.o. effect. Tuning s.s.b. signals is a bit difficult at first. But you'll soon get the hang of it. Happy short wave listening!

PW

Coil Formers

Kevin Walker G4AES can supply the plastic coil formers @ £1 for 10 (including 1st Class postage).

Please send your cheque or crossed postal orders (no cash please) payable to Kevin Walker G4AES at 3 Glen View, Shield Hall Lane, Sowerby Bridge, West Yorkshire HX6 1NL. Tel: 01422-831561.



UNIT 6. WORLE INDUSTRIAL CENTRE, COKER ROAD, WORLE, WESTON-SUPER-MARE BS22 0BX

TEL: (01934) 512757 (0850) 707257

FAX: (01934) 512757

WE ARE UK APPOINTED DEALERS FOR ALL MAJOR BRANDS INCLUDING

YAESU, KENWOOD, ICOM, AOR, ALINCO.

PHONE US NOW WITH YOUR REQUIREMENTS FOR THE BEST DEAL POSSIBLE

AKD TRANSCEIVERS

70CMS = £1892MTRS = £189 4MTRS = £189 6MTRS = £189

SCANNERS AND RECEIVERS REALISTIC PRO 25£199 AOR AR 2700£249 **AOR AR 8000** AOR AR 3030 YUPITERU MVT 7200£389

YAESU FRG 100£539 PART

MICROSET LINEAR + PREAMP RU20 70CMS 0.8-3W IN 15-20W OUT......£117 RU45 70CMS 3-15W IN 45W OUT£159 RV45 2M 3-15W IN 45W OUT.....£89 YAESU FT51 2M/70CM HANDHELD£449 KENWOOD TS450SAT HF TRANSCEIVER£1429 EXCHANGE MICROSET 12 AMP P.S.U....£75 WELCOME MICROSET 1 AMP P.S.U. £55

SPECIAL OFFERS

ABSORPTON WAVEMETERS

WA1 120MHz-450MHz......£29.96 WA2 50MHz-210MHz£29.96 WA3 1.8MHz-92MHz£54.95

ALTAI REGULATED DC POWER SUPPLY OVER VOLTAGE, **OVER LOAD, SHORT CIRCUIT PROTECTED**

5-7 AMP £24.99 + £5.50 P&P 10-14 AMP £39.99 + £6.50 P&P



ACE MH1 **HEADSET** £12.99 INC P&P

OSL CARDS SEND LARGE S.A.E. FOR SAMPLES AND PRICE LIST

EARTH RODS 4FT LONG, ADJUSTABLE BRASS FIXING SOLID COPPER £10.99, COPPER PLATED STEEL £8.99, P&P £2.50

WE ARE 1 MILE FROM JUNCTION 21, M5 AND HAVE OUR OWN LARGE CAR PARK

MAKE 12, 18 OR 24 MONTHS INTEREST FREE

WRITTEN QUOTATIONS AVAILABLE ON REQUEST, SUBJECT TO STATUS. WEEKLY PRICES ARE APPROXIMATE

AOR 3000A 500kHz-2036MHz SSB/CW AM/FM

data RRP £999.00 deposit £99 18 x £50 ONLY £11.54 A WEEK!

AOR 8000

with Opto Scout RRP £898.95 deposit £90.15 24 x £33.70 ONLY £7.74 A WEEK!

HAND-HELD SCANNER 0% APR MADNESS TRIDENT

TR 2400 RRP £369 100kHz-2060MHz AM/FM/SSB Deposit £36.90 12 x £27.67

ONLY £6.39 A WEEK!

TRIDENT

TR 1200 RRP £299 0.5-1300MHz AM/FM/WFM Deposit £29.90 12 x £22.43

ONLY £5.17 A WEEK!

YUPITERU

MVT 7200 RRP £499 0.5-1300MHz All mode Deposit £44 12 x £33.75

ONLY £7.78 A WEEK!

YUPITERU

MVT 7000 RRP £349.95 200kHz-1300MHz Deposit £37.95 12 x £26

ONLY £6 00 A WEEK!

YUPITERU **MVT 7100**

RRP £419.95 All mode IkHz-1650MHz

Deposit £41.95 12 × £31.50 ONLY £7.27 A WEEK!

AOR AR2700

RRP £299 500kHz-1300MHz Deposit £29 12 x £22.50

ONLY £5.19 A WEEK!

AOR AR8000

RRP £449 All mode 500kHz-2036MHz Deposit £44 12 x £33.75 78 A WEEKI

SCANNER ACCESSORIES

OPTOELECTRONICS
OPTO-SCOUT V 3.1
The Scout will capture and memorise up to 400 frequencies that can be recalled directly into the AR-8000.
Supplied with antenna, Nicads & Charger, RRP £399

OPTO 3300 . 1MHz - 3GHz

• 10 digit ICD disp

Supplied c/w ant Nicads & charger.

£159.95

Scanmaster SP55

Boast reception of your Base/Handheld scanner with this state of the art pre-amplifier.

• 25-1500MHz
• Variable gain, £69.95

NEW OPTO-

Pocket sized

Pocket sized
frequency ount
covers OMHZ2.8GHz, it had a
digital filter that
reduces false counts.

RRP £139

SHORTWAVE -

KENWOOD

R5000 500kHz-30MHz RRP £1059.95 Deposit £105 24 x £39.75 ONLYE9.17

LOWE HF250

30kHz-30MHz RRP £799 Deposit £79 18 x £40 ONLY£9.23

LOWE

HF150 30kHz–30MHz RRP £419 Deposit £41

WORLDWIDE - DX RECEIVERS ICOM R72DC

100kHz-30MHz RRP £895 Deposit £89.50 18 x £44.75 ONLY£10.32 A WEEK!

FRG100 500kHz-30MHz RRP £599 Deposit £59.90 18 x £29.95 ONLY£6.91

YAESU

DASTAL COMMUNICATIONS

19 CAMBRIDGE RD, CLACTON-ON-SEA ESSEX CO15 3QJ Monday-Saturday 9am-5pm Wednesday 9am-2pm MEETING YOUR Tel: (01255) 474292 Fax: (01255) 476524 **DEMANDS**

Antenna Workshop

By Ray Fautley G3ASG

It's wire and tape measure at the ready this month as Ray Fautley G3ASG, shows you how to make your attic space into a pair of delta Yagis.

Have you noticed that the attic roof space in most houses is triangular? I looked at the attic space at home and thought: what about using that shape for a triangular, or delta, loop antenna? This type of antenna 'grew' from the antenna I described in the September 1995 issue of *PW*.

Observation showed that the angle at the peak of the roof of my bungalow was rather more than a right angle. Look at the cross sectional drawing of Fig. 1. The angle between the two sloping sides I estimated the angle to be about 120°, after squinting through a protractor at the roof ridge. The actual angle is twice angle B shown in the cross section (so angle B is about 60°).

After groping about in the attic with a long tape measure, the floor of the attic was found to be 9.9m between walls (dimension O - Q). Using a little trigonometry, rather than acrobatically trying to measure the lengths of the roof sloping sides (P - Q and P - O) with the tape, I calculated them to be each 5.72m long.

If you're faced with the same measuring problems, use the little bit of maths shown below. On Fig. 1, the width of the attic floor is shown as (b+b) or 9.9m. The dimensions to be calculated are for the two sloping sides of the roof.

As both sides are obviously the same (well, they should be!), only one side needs to be calculated. The maths uses the Sine rule (not that it really matters!) and the bit to use is:

$$\frac{a}{\sin{(A)}} = \frac{b}{\sin{(B)}} = \frac{c}{\sin{(C)}}$$

The required sloping length is c in Fig. 1.

$$\frac{a}{\sin{(A)}} = \frac{b}{\sin{(B)}} = \frac{c}{\sin{(C)}}$$

so

0.866

$$c = \frac{B \times \sin (C)}{\sin (B)} = \frac{4.95 \times \sin (90^{\circ})}{\sin (60^{\circ})}$$
As $\sin (90^{\circ}) = 1.0$ and $\sin (60^{\circ}) = 0.866$ then
$$c = \frac{4.95 \times 1.0}{2.000} = 5.72m$$

Fig. 1: Dimensions and angles in my roof space. See text for the mathematical methods used.

Fig. 2: Looking down on the system showing the two directions of maximum radiation.

Fig. 3: A three dimensional view of the antenna system without the various bits of woodwork getting in the way.

Using the same Sine rule, the height of the roof space is found to be 2.86m (not that that matters much either!). So, the total length of one triangular loop will be:

Length =
$$b + b + c + c = 2b + 2c$$

= $2 \times (4.95) + 2 \times (5.72)$
= $9.9 + 11.44 = 21.34m$

The calculated length of 21.34m is very close to one wavelength of a signal at 14MHz. The feed point could be at the centre of the 9.9m section (on the floor of the roof space), which is easier to get at than anywhere else!

Not Recommended

Coaxial cable is not recommended as the feeder of choice. I always use 300Ω twin feeder for any form of balanced antenna. I shall assume that you will also use the same feeder in this article.

Any length of twin feeder may be used, provided (and here it comes again!) the 300Ω twin feeder is connected to the balanced output terminals of the antenna tuning unit. This ensures that the whole antenna system is tuned and matched to the 50Ω required by most modern transceivers.

An indication of forward and reverse power is necessary so that

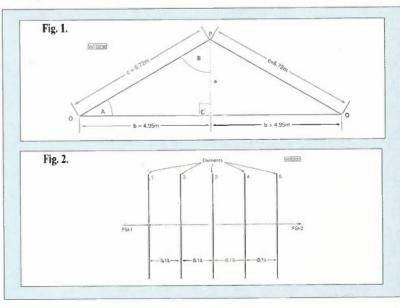
the a.t.u. controls can be adjusted to give zero (or very low) reverse power. These adjustments should be made with low transmitter power, so as to minimise interference to other operators.

But let's return to the antenna itself. Practically any type of copper wire is suitable for the loop, except perhaps cables with pvc insulation. Mainly, I use bare single strand tinned copper wire for my indoor antennas.

Furniture Stapler

To secure the wire to the attic timbers. I use a furniture stapler to staple the wire directly to the woodwork. I've used this system of holding wires in place for a long time in my various attempts to find antennas that operate in the roof space, without apparent problems.

A few measurements to provide about 0.1 wavelength spacing (about 2m on 14MHz) between the elements will fix their positions, shown relative in Fig. 2. The total length of the common 'reflector' element can be increased to about 105% of the 'driven' elements and the two 'director' elements reduced to be about 95% of the overall length.



If, due to difficulties you cannot secure varying sizes of element to the woodwork, then I have a trick to help you out. Cut the total length of the reflector and directors all to be about 0.5m shorter than the calculations indicates

Next, in the middle of the bottom run, stubs (bare wires about one metre long and spaced about 20mm apart) can be soldered to elements 1, 3 and 5 as shown in Fig. 3. These stubs will be adjusted by a shorting link slid along the length of the stub. (Adjustment of these stubs will enable both maximum forward gain and back-to-front ratio to be achieved).

Measurement (of the r.f. fields) during adjustment can be done in

A) by using a Field Strength Indicator (f.s.i.) near the antenna site as detailed in the seperate panel or

B) by using a couple of local amateurs to check your signal strength. That is if you can find fellow amateurs in just the right directions!, (ie. in the directions of the f.s.i. positions FSI-1 and FSI-2 in Fig. 2).

above steps using their signal

It's possible that better results can be obtained by using the antenna described above, not as delta loops, but as inverted-V elements. This may be possible only at frequencies higher than 14MHz where the element lengths (only c + c) will be nearer a half wavelength at the 24 and 28MHz hands

To create an inverted-V beam. just omit the horizontal part of the antenna (the wires on the floor of the attic). Then split the wires at the apex of the roof space to connect the feeder. Again, this makes two 3-element fixed beams antennas.

Stubs are then fitted into the centres of elements 1, 3 and 5 as before. Feeders are connected to the top of elements 2 and 4. The set-up procedure is as for the loops.

With indoor antennas the achievements can't be expected to equal what can be done 'out in the open' but when it's a question of indoors or nothing at all - the answer's obvious! Best of luck, see you next time.

PW

Second Method

Let's now go on to the second method I mentioned. That was using the two amateurs (if you're lucky enough to find them in the right places!). Just repeat the

reports each time instead of f.s.i. readings

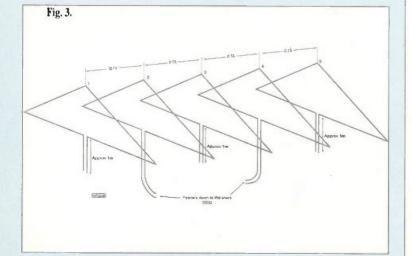
Steps Carried Out

- Let's now look at the steps to be carried out when using a field strength
- 1) Connect the shack end of the feeder from element 2 to the balanced antenna terminals of the a t.u.
- 2) Set the f.s.i. several wavelengths (50 to 60m) away from the house in the required direction of maximum radiation, ie. in the direction FSI-1.
- 3) Connect all the shorting links about half way down the stubs. (I use a short length of tinned copper wire, about 25mm, with a clip on each end until their final positions are established).
- 4) Apply low power at the operating frequency (about 14.15MHz for the antenna dimensions given) to element 2.
- 5) Tune and match using the a.t.u. until the reflected power is zero (or very nearly zero).
- 6) Note the f.s.i. indication.
- 7) Switch off the transmitter.
- 8) Change the position of the shorting wire on the stub on element 1 by about 20mm to lengthen (or shorten) the element.
- 9) Apply low power at the operating frequency again.
- 10) Tune and match using the a.t.u. controls for zero reflected power.
- 11) Note the f.s.i.reading again.
- 12) Switch off the transmitter.
- 13) Continue to change the position of the shorting wire in the same direction as step 8 (remembering to switch the transmitter off each time) until the maximum indication on the f.s.i. is obtained. If the stub length is required to be greater than the 1m suggested, just length it! If, however, it needs to be shorter, then cut some 150mm off each of the open ends of the element and move each of the two bottom corners of the element 150mm inwards. Reconnect the stub and restart from step

Rather a lot of detail perhaps! But it can be very frustrating if the reader, particularly a beginner, isn't told what to do if things don't work out first time!

- 14) Switch off the transmitter.
- 15) Reposition the f.s.i. several wavelengths away in the opposite direction, ie. in FSI-2 in Fig. 3.
- 16) Switch on the transmitter.
- 17) Tune and match using the a.t.u. controls for zero reflected power.
- 18) Note the f.s.i. reading.
- 19) Switch off the transmitter.
- 20) Change the position of the shorting wire on the stub on element 3 by about 20mm, either to lengthen or shorten it.
- 21) Switch on transmitter
- 22) Tune and match with the a.t.u. controls again if necessary.
- 23) Note the f.s.i. reading.
- 24) Switch off the transmitter.
- 25) Continue to change the position of the shorting wire on the stub on element 3 until the minimum f.s.i. reading is obtained.
- 26) Switch off the transmitter.
- 27) Disconnect the element 2 feeder from the a.t.u. and replace it by the 300Ω feeder from element 4.
- 28) Without moving the f.s.i., adjust the position of the stub on element 5 for maximum indication on the f.s.i. (remember to switch off the transmitter each time before you touch the stub!).

After carrying out the above steps, a re-check of the whole procedure, to ensure the best performance may be worthwhile. When you're satisfied, replace the crocodile clip shorting leads by about 80mm of tinned copper wire (approximately the length of the clips plus the wire) and solder them in exactly the same positions on all three stubs.



More Antenna Workshop next month



Don't miss the LARGEST single day show in the U.K.

RBREC



Radio, Electronics and Computing Exhibition

by the Northern Amateur Radio Societies Association at the

NORBRECK CASTLE HOTEL EXHIBITION CENTRE QUEENS PROMENADE, NORTH SHORE, BLACKPOOL

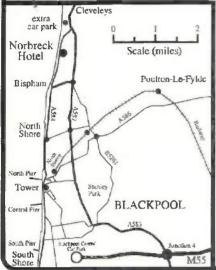
on Sunday, March 17th, 1996

Doors open at 11 a.m.

* Club stands

* Amateur Computer stands

* Construction competition



- * Over 100 trade stands
- * Bring & Buy stand
- * RSGB stand and book stall
- * Organised by over 50 clubs
- * Free car parking
- * Facilities for the disabled (wheelchair access to all stands)
- Overnight accommodation at reduced rates (contact hotel direct)

RADIO TALK-IN ON S22

Admission £2 (OAP's £1, under 14's free) by exhibition plan Exhibition Manager: Peter Denton, G6CGF, 0151-630-5790



Listen to Your World!

Subscribe to Monitoring Times and Satellite Times Magazines

Do you own a radio, a shortwave receiver, a scanning receiver, or a ham radio? Then Monitoring Times is your magazine! Each monthly issue of MT offers 20 pages of worldwide, English language, shortwave broadcast schedules; departments on aero, military, government, public safety communications; broadcast band, satellite television, longwave coverage; reviews of new products and radio-related software; technical articles and projects for the hobbyist; feature articles, and much, much more.

If it's on the radio, it's in Monitoring Times!

Satellite Times is the world's exploring all aspects of satellite communications as well as private satellite systems. The satellite industry's most respected experts contribute to every bi-monthly issue of Satellite Times, addressing both amateurs and experts alike.

If it's in orbit, Satellite Times covers it!

first and only full-spectrum satellite monitoring magazine, communications, including commercial, military, broadcasting, scientific, governmental and personal

MAIL THIS SUBSCRIPTION FORM TO: PW PUBLISHING LTD., FREEPOST, ARROWSMITH CT. STATION APPROACH, BROADSTONE, DORSET BHI88 PW. SUBSCRIPTION RATES INCLUDE SPEEDY AIR MAIL SERVICE! ☐ I YEAR MONITORING TIMES - £38 (12 ISSUES) I YEAR SATELLITE TIMES - £32 (6 ISSUES) NAME ADDRESS Postcone I ENCLOSE CHEQUE/PO (PAYABLE TO PW PUBLISHING LTD.) £ OR CHARGE TO MY ACCESS/VISA CARD THE AMOUNT OF £ CARD# VALID FROM_ SIGNATURE CREDIT CARD ORDERS TAKEN ON (01202) 659930 FAX ORDERS TAKEN ON (01202) 659950

PLEASE VISIT OUR NEW SITE ON THE WORLD WIDE WEB:

Would You Be Eligible?



Written by John Worthington GW3COI

John Worthington

GW3COI gets down to
the nitty gritty talk of
fostering enthusiasm
and skill, but for
what? Read on and
find out....

It struck me again recently the remarkable number of c.w. clubs there are, to name a few, the First Class Operators, FISTS, RNARS, RAFAR, Tops and the BTKB. Yet, as far as I know, there is no recognised club for 'phone users. And, of course, the latter far outnumber the users of c.w., so I would have expected a club for them would have germinated many years ago.

One of the main 'planks' of all the c.w. clubs is to foster enthusiasm and skill for their chosen mode. And there is little doubt that the practice of repeating the initials of the club when calling 'CQ' or 'DX' can often lead to a QSO, which would leave nonmembers little hope of DX success.

So, isn't it strange that no one has come forward to propose the formation of a club for 'phone? I have no wish to put myself forward as a founder member, because I think it is probably vitally important that senior members should have a superior speaking voice for obvious reasons.

Being a chap who worked in Birmingham for many years and who was born within a short distance of the Black Country, I still have more than a trace of that area's dialect in my everyday speech, which would not be conducive to the recruitment policy. Don't for a moment think I am ashamed of my origins, as I often amuse many foreign tourists with my recitals. However, I know from experience that used on 'phone, my accents often inspire requests from other parts of the UK for repeats of what I have just said!

President's Voice

I visualise the president of a 'phone club should be someone with a voice akin to Sir John Gielgud. There are such amateurs about and the encouragement and development of the perfect speaking voice is something the club would foster.

A government grant might be

in line in due course as soon as the 'powers that be' realise the tourist attraction angle. The Americans love the John Snagge voice (to name an old favourite), but are often baffled when they hear me! There could be a quarterly magazine for members carrying microphone adverts and other relevant products like throat spray and elocution tapes.

Short articles on operating seating deportment, dental problems and diet would be written by members or commissioned from experts. Of course, there would be an annual convention, possibly held in the 1930s airship hangar at Cardington. The lofty roof there would be very challenging to the entrants of the annual loudest voice contest (first prize, the enormous Alderman Bellow Silver Trophy, which depicts a pair of gleaming tonsils. free swinging).

Tempting Offer

As a tempting offer to all interested, I would think a full page advert in *Practical Wireless* would be the thing plus a specially low first year's sub of £3. This very low figure would bring the member a quarterly broadsheet, a smart lapel badge and forage cap with sides that let down (ideal for field day operations 'al fresco').

A name for the club would have to be modern, incisive and to the point. I have been multing over one or two and think I have perhaps the ideal. What about 'World Institute of Mainly 'Phone Club' or 'Phone Radio's Are Tops'! or

'World Association of Likely Lads In Every Sense'. Of course, on the badges we would use only the initials of the above!

Small booklets would be published from time to time on techniques of 'phone operation. Voice projection and production are very

important, although sadly neglected subjects in the hobby press.

> Of course, any members wishing to contact others in the club would add the latter's initials

in his CQ and it is fair to say that it would become so popular that some sort of sharing arrangement would have to be negotiated with the WAB Club, as far as frequencies go.

Annual Contests

There would naturally be annual contests in which members would exchange perhaps beautiful quality sound bites limited to five words per contact or something of the sort. The Trophy, a replica of which would be awarded yearly, would be a solid gold D104 mounted on a Greco Roman solid marble plinth about four feet high to discourage theft or vandalism.

This Trophy would be presented to the winner at the club's convention by a celebrity of some sort, GW3COI has already let it be known that he is not available, so the field is open to offers. Enquiries should be addressed to me, wrapped in one of the new tenners QTHR.

PW

Walve & Mantage

By Phil Cadman G4JCP

It's Phil Cadman G4ICP's turn to look after the PW vintage 'wireless shop'. This time Phil describes the first part of an interesting valved amplifier project. So, get that soldering iron out and ready! isaster! A blown cylinder head gasket prevented me from attending the National Vintage Communications Fair Christmas Special that was held at Birmingham's NEC in December (Life's Like That....!). But my spies tell me I missed a good show but I'd still like to know what other people thought.

Now, on to cheerier things. I see, from reading your letters, that some of you are keen to start a constructional project. Well, Ladies and Gentlemen, it's time to stand by your soldering irons.

High Voltages

Before diving into valve projects using normal high h.t. voltages (250V or more) I thought it might be safer for all you neophytes if I began with something less potentially dangerous. A simple receiver using miniature battery valves seemed an ideal starter.

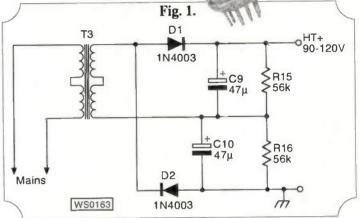
On reflection however, I thought of several disadvantages regarding the use of battery valves. For instance, they are quite delicate and their filaments are all too easy to burn-out accidentally. Battery valves don't ease power supply requirements either. Whilst a battery can supply the 1.4V needed for the filaments a mains supply is the only sensible way to provide the h.t. rail.

A far more robust alternative to battery valves are those made for television receivers. These valves were designed to operate with a relatively low h.t. - around 170V - and so are not too unhappy with a 100V h.t.

Working with a low h.t. is considerably safer than working with an h.t. of 250V. That's not to say you shouldn't take care. Treat the design as if it did have a 250V h.t. At least if you do accidentally come into contact with the h.t. rail then this won't end up being your last valve project. Remember, 100V can still 'bite'!

Long Wave Radio

Let's face it, no-one builds valve equipment in order to out-do commercial gear. We build valve stuff for fun. If we can make something useful in the process then that's a bonus.



You have, I've no doubt, noticed that there are many transistor radios that lack long-wave coverage. So, I thought, why not build a valve radio specifically for long waves?

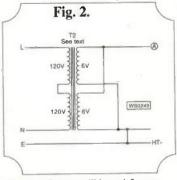
I've kept the design simple. It utilises components that are easily obtainable and the design is particularly suitable for anyone new to valve radio construction. Because of space limitations I've broken the design into three parts - the p.s.u., the a.f. amplifier and the r.f./detector section. This month's column covers the p.s.u. and a.f. sections.

The diagram, Fig. 1, shows the h.t. power supply. The transformer (T3) can be any type providing it has a total secondary voltage of between 30 and 40V and a rating of 6VA or more. (Note: 6VA equates to a minimum secondary current of 75mA.)

Looking at Fig. 1, you'll see that the transformer is shown with both a split primary and a split secondary. Despite this, transformers with single primary and/or secondary windings are just as suitable. If your transformer has an electrostatic shield then connect it to mains earth.

The components shown in Fig. 1, are not critical. Diodes D1 and D2, should ideally be type 1N4003 rectifiers but any diode with similar or better characteristics will do. Capacitors C9 and C10, need to be rated at 63V working if your transformer has a 30V secondary or 100V if it has a 40V secondary. Larger values of capacitance can be used but don't go above 220µ F.

As for R15 and 16, these are simply 'bleed' resistors which discharge C9 and C10 when the power supply has no load. Again, their value is not critical and anything from half to double the



quoted resistance will be satisfactory.

By now, clever types will have recognised Fig. 1, as a voltage doubler circuit. Using this type of circuit allows us to use transformers intended for transistor power supplies to generate the necessary h.t. Even better, there are companies who advertise in PW and other electronics magazines who sometimes have these transformers for sale at knock-down prices!

Heater Supply

The diagram in Fig. 2, shows the heater supply for the radio. Again, the same comment about substituting single winding transformers applies here too.

The total secondary current should be 1.5A or more (10VA). However, there is no reason why you can't use two lower-rated transformers. Indeed, for the prototype I used two transformers, each providing 6V at 1A. One feeds the audio section, the other the r.f./detector section.

There is only one important point to bear in mind (and this doesn't just apply to this design). You should keep

the heater voltage as measured at the valve pins as close as practicable to 6.3V. This is because small transformers, particularly if they are lightly loaded, may give a much higher voltage than they're supposed to.

If the heater voltage measures higher than 6.5V you should add some series resistance (at point A in Fig. 2) until you get 6.3V. (Very low value resistors are a bit thin on the ground so I make them up by winding lengths of 0.56mm (24s.w.g.) tinned copper wire into coils.). Should you find the heater voltage is less than 6.V get another transformer!

Audio Amplifier

The audio amplifier is shown in Fig. 3. Although it has been designed for an h.t. of 100V it will work satisfactorily over the range 85 to 120V. But beware, the ECC88 has a maximum anode voltage of just 130V so on no account exceed this figure.

The input stage uses one half of an ECC82 directly coupled to a 'concertina' phase splitter. Antiphase outputs are fed from the anode and cathode, via C3 and C4, to the grids of the push-pull output stage.

None of the capacitors in the design are critical, look upon the values given as the minimum you should use. But under no circumstances use capacitors with a lower voltage rating.

In contrast, most of the resistors are critical and only the stated values should be used for R4-7, R10 and R11. Resistors R5, 10 and 11 set the bias points for the individual valves. You'll find that even a slight variation in the value of these resistors has a marked effect on the amplifier's performance.

Because the first half of V1 is operated at a very low anode voltage, resistor R5 may require some adjustment. Try a 680Ω resistor to begin with and check that

the voltage across R7 measures between 25 and 35V. If it's outside this range then try a slightly higher or lower value resistor for R5.

Output Transformer

Transformer T1, is a small push-pull output transformer and will probably be impossible to obtain. But, it's well known, amongst the make-do-and-mend fratemity, that a small mains transformer will double for an output transformer in a low-fidelity design such as this. The question is how to choose a suitable type!

First, the load VA rating of the transformer should be at least five times the output power of the amplifier. This little amplifier only has an output of around 250mW so even a 3VA transformer will do fine.

Next, the required ratio has to be calculated. The ratio, taken over the whole of the primary to the secondary should be equal to the square root of the required anode-to-anode load divided by the loudspeaker's impedance.

In this design the ECC88 should *see* an anode-to-anode load of around $17k\Omega$, so for a loudspeaker impedance of 8Ω the ratio required is

$$\sqrt{\frac{17000}{8}} = \sqrt{2125} = 46.1$$

For all practical purposes the ratio is 46:1 ratio. The corresponding ratios for 3 and 16Ω loudspeakers are 75:1 and 32:1 respectively. Finally, the ratios have to be put in terms of primary and secondary voltages.

We don't have much choice over the primary voltage, that's set to 240V by the mains supply. It's just the secondary voltage we have to work out

A transformer with a 240V primary and a 6V secondary has a ratio of 40:1 (240 \div 6 = 40) That's close enough for an 8 Ω loudspeaker. A 3V secondary will

match a 3Ω loudspeaker (coincidence, that's all) and either a 6V or a 9V secondary will match a 16Ω loudspeaker.

Because this design uses a pushpull output stage a transformer with two 120V primary windings is necessary. (Make sure you wire the two primaries as if for 240V mains operation - h.t. to the centre tap.) Split secondaries can be connected either in series or in parallel to obtain the required voltage.

Separate Sections

Although you can build the whole radio on one chassis, I suggest you (at least) separate the combined p.s.u./a.f. sections from the r.f. section. That way you can use the a.f. section as both a general purpose amplifier and as an audio stage/p.s.u. for other radio projects. (By the way, capacitor C8 is only necessary if the a.f. and p.s.u. sections are built on separate chassis)

Layout is not critical with one exception. Both valves have appreciable gain at v.h.f. (the ECC88 in particular).

So, to prevent any unwanted v.h.f. oscillations the 'grid stoppers' R2, R12 and R13 should be wired as close as possible to their respective valve holder pins. That's to say the wire lead between the body of the resistor and the valve pin needs to be as short as is reasonably possible (the wire from the other side of the resistor body can be as long as you like).

Both valves are readily obtainable. Unfortunately, the ECC88 is beloved by the hi-fi fraternity and branded examples are outrageously expensive.

If the list price makes you wince ask if there is a cheaper, un-branded alternative. Both valves were used in TV sets, so I suggest you ask around for second-hand examples before buying new.

Shopping List

Resistors	•	
Carbon (or metal)	film 5% 0.25W
330Ω	2	R10, 11
680Ω	-1	R5
10kΩ	4	R2, 8, 12, 13
47kΩ	2	R6, 7
56kΩ	2	R15, 16
100kΩ	1	R4
ΙΜΩ	3	R3, 9, 14
Rotary lin	ear	
1ΜΩ		RI

Capacitors Metallised Polyester film (250V working minimum) InF | C7 22nF | 3 | C2, 3, 4

22nF 3 C2, 3, 4

Electrolytic (16V working)

47µ F 2 C5, 6

Electrolytic (63V working minimum)

47µ F 3 C1, 9, 10

Electrolytic (150V working minimum)

22µ F | C8

| Semiconductors | 1N4003 | 2 | D1, 2 | Valves | ECC82 | 1 | V1 | V1

ECC88 1 Transformers

One heater 6.3 Va.c. transformer (10VA load) for T2, One 3VA miniature for T1 (see text for ratio), one 6VA mains transformer, for T3, with a total secondary output voltage of about 30-40V (see text).

V2

Miscellancous

You will also need either aluminium sheet (or p.c.b. material) to make up a chassis (or a suitable two piece aluminium box), interconnecting wire, screened coaxial lead, and for the p.s.u. a length of good quality three core cable.

Using a 'proper' output transformer the amplifier gave an output power of just under 300mW. This is all you can expect from tiny triodes operating at such a low h.t..

Power output will fall to around 200mW with a 90V h.t. and a mains transformer substituted for the output transformer. The sensitivity of the amplifier should not change appreciably however; 100mV of audio input ought to produce an output power of 125mW.

Amplifier Performance

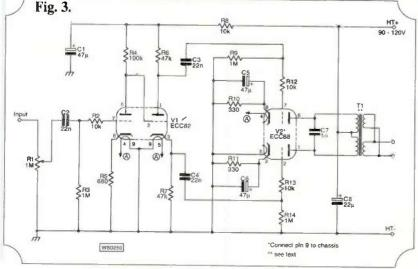
Let's take a look at the amplifier performance. My prototype had an 18V-0-18V transformer for T3, which gave an h.t. of 110V.

The output stage draws about 8mA for each half of V2. (You can work out the anode current of each stage by measuring the voltage drop across the corresponding cathode resistor).

It's closing time already and there's been no room for my component spot. So, until it's my turn 'in the shop' again I'll say cheerio and good luck with the project.

Closing Time

Please keep your letters and E-mails coming. You can send your letters to me either via the PW offices, via E-mail to phil@oldpark.demon.co.uk or direct to me at 21 Scotts Green Close, Scotts Green, Dudley, West Midlands DY1 2DX. PW



EQUIPMENT SPECIFICATIONS

Ian Poole G3YWX takes a look at the mysteries behind speech processing.

or many years speech processors have been a standard item in most single sideband (s.s.b.) transmitters and transceivers. They perform the vital function of increasing the effective power, giving effective gains of about an 'S' point or more. This means that a good processor can give as much gain, and probably a more effective output than a linear amplifier, and at a fraction of the cost.

It's a well known fact that human speech contains very high peaks. When compared to the peaks the average intensity levels are comparatively small as shown in Fig. 1.

To prevent the amplifiers being overloaded and causing interference the transient peaks must be within the capability of the transmitter. This means that the transmitter will only be able to operate at its maximum output for a short time and the average power level will be comparatively small.

By using a speech processor the transient peaks are removed enabling the average level of the transmission to be increased. This makes the signal sound much stronger and able to be copied at much lower levels.

Clipping

Most communications processors use a process called 'clipping'. Using this any peaks in the signal which are above a certain level are removed as shown in Fig. 2. With the peaks removed it can be seen that the ratio of the peak to average power level is much improved.

Often, a clipping level is quoted. This is simply the ratio of the peak level of the waveform if no clipping was present to the peak level with clipping.

It might be imagined that clipping would distort the signal beyond recognition. Fortunately this is not the case because the ear (mainly) recognises the frequency content of the signal and not the amplitude envelope which would be seen on an oscilloscope.

However, clipping does introduce some distortion which

can reduce the intelligibility of the signal. The process is non-linear and introduces harmonics and intermodulation distortion.

The harmonics and distortion have to be removed wherever possible so that they do not detract from the intelligibility of the signal. Many of these signals fall outside the normal communication audio bandwidth, Fig. 3a, of 300 to 3kHz, and can be removed by filtering.

Any harmonics of low frequency signals will fall within the wanted bandwidth and cannot be removed. This is why normal audio frequency clipping has to be limited to 12 to 15dB, and can only give an effective gain of around 5dB. Any higher levels of clipping make the signal sound more distorted and reduce the intelligibility.

To overcome the problem a process called r.f. clipping can be used. Here an s.s.b. signal is generated and clipped. Any harmonics which are generated fall at multiples of the radio frequency signal as shown in Fig. 3b. These are well away from the wanted signal and are easily removed by a simple filter.

Often r.f. clipping is contained within an s.s.b. transmitter and can be included as part of the signal generation with the addition of very little extra circuitry. For a stand alone unit the s.s.b. signal is generated and the clipped audio is regenerated before it's applied to the microphone input of a transmitter.

Processors for r.f. are able to operate at much higher levels of clipping, some processors being capable of providing 30dB or more. Whilst the signal sounds different once it has been processed there is no great loss of intelligibility. With the highest levels of clipping up to 8dB of effective gain can be obtained, making r.f. processors the preferable option when compared to their a.f. cousins.

Range Limited

Apart from clipping the audio to ensure the best use of the transmitted power, the audio frequency range can also be limited. This has to be undertaken

for two reasons.

The first reason is that hi-fi type transmissions with a wide audio bandwidth occupy too much space on the amateur bands, and with today's crowded conditions this is clearly not acceptable.

Secondly, any frequencies which don't contribute to the intelligibility are wasting valuable power. Most amateur transmitters use an audio bandwidth of about 300Hz to 2.7kHz.

Even within the 300Hz to 2 7kHz bandwidth it's sometimes useful to reduce the level of the lower frequencies as they contribute more to the naturalness of the sound and add little to the intelligibility. Reducing these lower frequencies before clipping also helps a.f. processors. This is because the harmonics these low frequencies would have produced fall inside the wanted frequency band and reduce the intelligibility.

Finally it's worth noting a couple of points about clipping. Care must be taken when using an a.f. clipper not to use to high a level of clipping as this may reduce the intelligibility of the signal.

Care must also be taken not to let any r.f. signals enter the clipper. The level of clipping is equal to the additional amount of audio gain, and this means that even small amounts of pickup can give rise to distortion or howl round effects.

That's all for this month, next time I'll be looking at transmitter output impedances, but in the mean time you can write to me c/o of the Editorial Offices with your queries.

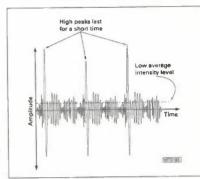


Fig. 1: A typical speech waveform.

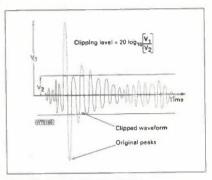


Fig. 2: Action of clipping a signal.

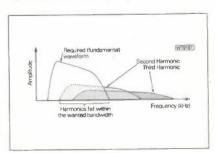


Fig. 3a: Clipping at a.f. showing the position of harmonics.

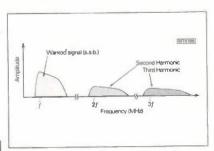


Fig. 3b: Clipping at r.f. showing the position of harmonics.

END

RST LANGREX SUPPLIES LTD RST PHONE FAX DISTRIBUTORS OF ELECTRONIC VALVES 0181 684 0181 684 TUBES AND SEMICONDUCTORS AND I.C.S. 1166 3056 1 MAYO ROAD · CROYDON · SURREY CRO 2QP 24 HOUR EXPRESS MAIL ORDER SERVICE ON STOCK ITEMS

	£ p	€L91	3,00	PY500A	4.00	68A7	5.DE	6SJ7	3.0
AZ31	5.00	EL95	2.00	PY800	1.50	6BE6	1.50	6SK7	3.0
CL33	10,00	EL360	18.50	PY801	1.50	68H6	2.50	6SL7GT	4.5
0Y86/7	1.50	EL509	12,00	QQV02-6	12.00	6BJ6	2.25	6SN7GT	4.5
Bacc Mult	8.50	EM34	15.00	QQV03-10	5.00	6BN6	2.00	6SS7	3.0
180F	3.50	EM81	4.00	QQVQ3-10 Mul		6BQ7A	3.50	6UBA	1:5
810F	22.60	EM84	4.00	QQV03-20A	15,00	68R7	6.00	6V6GT	4.2
ABC80	2.00	EM87	4.00	QQV06-40A ML		6BR8A	4.00	6X4	3.0
891	1.50	EN91 Mult	7.50	QV03-12	8.00	6BS7	6.00	6X5GT	2.5
8F80	1.50	EY51	2.50	U19	10.00	6BW6	4.50	12AT7	3,0
BF89	1.50	EY86	1.75	UABC80	1.50	6B\ V 7	1,50	12AU7	3.0
BL31	15.00	EY88	1.75	UBF89	1.50	6BZ6	2.50	12AX7	
CC33	7.50	EZ80	3.50	UCH42	4.00	604	2.00		3.5
CC35	7.50	EZ81	3.50	UCH81	2.50	606		12AX7A GE.	7.0
CC81	3.00	GY501	3.00	UCL82	2.00	6CB6A	5.00	12BA6	2.5
CC82	3.00	GZ32 Mull	8.50	UCL83			3.00	12BE6	2.5
CC83	3.50	GZ33	5.00	UF89	3.00	6CD6GA	5.00	12BH7A GE	7.5
CC85	3.50	GZ34 Mull			4.00	6CL6	3.75	128Y7A GE	7.0
CC88 Mult			15.00	UL41	12.00	6CG7	7.50	12E1	15.0
CC91	6.00	GZ37	5.00	UL84	3.50	6CH6	5.00	12HG7 12GN7	6.5
	2,00	KT61	10.00	UY41	4.00	6CHV4	8.00	30FL1/2	1.5
CF80	1.50	KT66 China	10.00	UY85	2.25	6D6	5.00	30P19	2.56
CH35	3.50	KT88 China	12.00	VR105/30	2.50	6DQ5 GE	17.50	3008(PR)	110.00
CH42	3.50	N78	9.00	VR150/30	2.50	6DQ68	12.50	5728	70.0
CH81	3.00	DA2	2.70	Z759	25.00	6EA3	3.50	805	50.0
CL80	1.50	062	2.70	Z803U	25.00	6EH5	1.85	807	5.75
CL82	3.50	OC3	2.50	2021	3.50	6F6	3.50	811A	18.50
CL83	3.50	003	2.50	3828	29.00	6FO7	7.50	812A	65 D
CL86 Mull	3.50	PCF80	2.00	4CX250B STC	55.00	6GK6	4.00	813	27.50
CLL800	25.00	PCF82	1.50	5R4GY	6.00	5H6	3.00	833A	85.00
F37A	3.50	PCF86	2.50	5U4G	5.75	SHS6	4.95	866A	25.00
F39	2.75	PCF801	2.50	5V4G	4.00	6.15	3.00	B72A	20.00
F40	5.00	PCF802	2.50	5Y3GT	2.50	6.16	3.00	931A	25.00
F41	3.50	PCL82	2.00	573	4.00	6.17	4.00	2050A GE	12.50
F42	4.50	PCL83	3.00	5Z4GT	2.50	6JB6A GE	19.00	5751	6.00
F80	1.50	PCL84	2.00	6AH6	4.00	6JS6C	20.00	5763	
F85	1.50	PCL85	2.50	6AK5	1.50	6JE6C			10.00
F86	18.00	PCL86	2.50	6AL5	1.00	6JS6C GE	20,00	5814A 5842	5.00
F91	2.00	PCL805	2.50	6AM6	2.00	6K6GT			12.00
F92	2.00	PD500	6.00	6ANS		6K7	3.00	6080	7.50
F183	2.00	PL36	2.50	6ANBA	5.00		4.00	61468 GE	15.00
F184	2.00	PL81			4.50	5K8	4.00	6550A G€	20.D0
L32			1.75	6AQ5	3.25	6L6G	10.00	6883B GE	16.00
133	2.50	PL82	1.50	6AR5	25.00	6L6GCSYL	12.50	7025 GE	7.00
	10.00	PL83	2,50	6AS6	3.00	6L6GC Siemens	7.50	7027A GE	20.00
L34 Siemens	8.00	PL84	2,00	6AS7G	9.50	6L6GC GE	12.50	7199	12.00
L36	4.00	PL504	2.50	6AT6	2.00	6L7	3.50	7360	25.00
LL80	25.00	PL508	5.50	6AU5GT	5.00	6LQ6/6JE6C	20.00	7581A	15.00
L41	3.50	PL509	8.00	6AU6	2.50	607	4.00	7586	15.00
L81	3.00	PL519	6.00	6AW8A	4.00	6RHHB/6KNB	12,00	7587	23.00
L84	2.25	PLB02	4.00	687	4.00	6SA7	3.00	7868	15.00
L84 Muli	6.00	PY81	1.50	688	4.00	6SC7	3.00	Prices parrect who	
L86	2.75	PY88	2.00	6BAG	1.50	6SG7	2.50	to areas	a Raing

VISA

OPEN TO CALLERS MON-FRI 9AM - 4PM. CLOSED SATURDAY

OVER 6000 TYPES ANY TYPES NOT LISTED, OVER 6000 TYPES AVAILABLE FROM STOCK OBSOLETE ITEMS A SPECIALITY, TERMS C W O/VISA/ACCESS



P&P 1-3 VALVES £2.00, 4-6 VALVES £3.00 ADD 17.5% VAT TO TOTAL INC P+P

The CW Centre!



NEW! Shirt pocket sized uprocessor based Morse Tutor - take them anywhere! Multiple operating modes for the beginner through to

- 1. Random code generator, select letter groups, numbers or mixed.
- 2. Interactive. You tell the tutor when to send another character or
- Crib Sheet. Check your accuracy against the supplied crib sheet.
- 4. QSO. A never ending supply of different simulated 2 way contacts
- 5. QSO Crib Sheet, similar to mode 3.
- 6. Random Word generator. Eurphone output & requiring PP3 battery. Speed selectable from 3 to 23 wpm (in 2 wpm steps) in all modes, except interactive.

All prices include VAT. Carriage 1.75 extra charged extra on all items Join our mailing list for latest news!





The QRP Component Company 7 Kings Road, 88 Haslemere, Surrey GU27 2RF Tel: 01428 641771 Fax: 01428 661794

"How on earth do I get the cat system working with my radio?"



For years the subject of CAT interfacing for most popular Transceivers and Receivers has been somewhat of a nightmare for most except for those "in the know". At Siskin we've tried to come up with a solution that will make CAT interfacing painless and fun, it's aptly named the Siskin Multi-CAT. One simple, robust, stylish, compact unit that will work with most Kenwood, Icom and Yaesu Transceivers and Receivers.

Features include:

- Durable Die-cast compact case (stove enamelled "sheen black" professional finish)
- Supports from Yease and Kenwood Transceners/Receivers which are "CAT-Ready"

 Supplied with one easy to use PC software program suite that takes cares of all three radio brands
- May be used with most other popular PC CAT programs such as LogEQF, Turbolog etc...
 - Supplied COMPLETE with ready-made computer and transceiver cables and manual
 - British Made (designed and manufactured BY Siskin Electronics on site)
 - Wide range of accessory cables available from Siskin

■ Backed up by Siskin's unbeatable Customer support service including Evening Help-Line

Minimum requirements are an IBM PC or compatible with EGA or VGA Graphics plus one floppy drive and one free serial (COM) port end of course a radio with a CAT socket! Available now



Siskin Electronics Ltd.

Unit 1A, Hampton Lane, Blackfield, Nr. Southampton SO45 1NE



Tel: 01703 243400 Fax: 01703 243500 E-mail siskin@zipmail.co.uk

READ **BARCODES** FOR £19.00

HEWLETT PACKARD HP71B

As easy to use as a calculator but as powerful as a **NEW LOWER**

BARCODE READER

- Automatically recognises and decodes all major bar-code standards

PRICE

- A powerful set of basic functions, statements, and operators over 230 in all many larger computers don't have a set of basic instructions this complete
- Advanced statistics functions enabling computations on up to 15 independent variables.
- Recursive subprograms and user defined functions.
- An advanced internal file system for storing programs and data the HP71 has continuous memory - when you turn the computer off it retains programs and data.
- A keyboard that can be easily customised for your specific application.
- · HP-1L Interface pre-installed to create a system that can print, plot, store, retrieve and display information. Control or read instruments or speak to other computers, 5000 bytes/sec. Built in ROM includes 46 separate commands. Interface to HP-1L, HP-1B, RS232C, GPIO or series 80. Includes connection cables.

These are second user systems ex NHS are fully tested and working but have no programming. (THAT IS UP TO YOU)

Complete kit of HP71B, Bar-code reader, Memory Module and power supply

£19.00 + VAT

We accept Access and Barclaycard

(Currently selling in USA for > \$500) (Prices exclude VAT please add at 17.5%) (Delivery 7 days £5.00 for UK)

INTERCONNECTIONS LTD

Unit 51, InShops, Wellington Centre, Aldershot, Hants GU11 5DB

Tel: (01252) 341900 Fax: (01293) 822786

MIKE RICHARDS G4WNC

BITS&BYTES - COMPUTING IN RADIO

Mike Richards G4WNC brings you the latest 'Computing in Radio' news in his monthly round-up.

teve Townsley from the Thompson Partnership has just sent me their latest CD-ROM, The Best of British. The CD contains a host of good quality shareware programs for DOS, Windows and even some OS/2 packages.

The two most notable points about The Best of British. CD are its price, £5 plus VAT and the high quality presentation. I've seen many so called jumbo CD-ROM's most of which are just about unusable as they contain masses of compressed files with little information.

As a result you have to install the software just to find out what it does. Inevitably, you soon gets extremely frustrated with this process and the CD becomes a useful indoor Frisbee for use while working through DX pile-ups!

However, the Thompson CD is very different. For a start it has its own built-in browser so you can scan through the various programs on offer.

Once you find an item of interest you simply double click and you are presented with a series of folders that provide program description, system requirements and a screen shot. If the program can be run from the CD, a button is added to the display panel so you can do just that. Should you decide the program is for you, a click on a second button will automatically install the selected programs.

The Best of British is certainly the best shareware CD that I've seen and well worth a look at just £5. For more information contact the Thompson Partnership at Lion Buildings, Market Place, Uttoxeter ST14 8HZ. If you prefer to access via the WWW their home sites are: http://www.ttp.co.uk or http://www.smartcode.com

Another Buzz

There's yet another buzz-word for those of you interested in Internet access. Demon, much criticised for their network overload problems and lack of local access, have taken a major step forward with their new comms network.

Whilst their previous network tie-up with Energis introduced the concept of Virtual Points of Presence (vPoPS), they have now

enhanced this with links to Mercury to provide local call access throughout the UK. As part of this upgrade they have abandoned the term vPoP in favour of ROMPS - Regionally Organised Modem Pool!

This new set-up gives customers direct access to superfast v.34 28,800bps modems. For more details on the access points contact Demon at

http://www.demon.co.uk/dispatches or 'phone Demon on 0181-371 1000.

Papular Prediction

Geoclock 7.0 is the latest version of the popular grey line prediction program, which has recently arrived for review. The program is available in two versions, one for DOS, and one for Windows operation.

The main purpose of the Geoclock program is to give the operator a graphical view of the daylight/darkness areas of the Earth. In its most basic mode it shows a picture of the Earth with differing levels of illumination for day and night times.

From a radio point of view, the most important area is the period of dusk/dawn. Within Geoclock this area is very clearly shown and can be used to discover those areas of the Earth that lie in the grey line at the same time as your own location. At this time you will generally find enhanced propagation between points on this line. Hence the term grey line DXing.

As well as showing the current situation you can alter Geoclock's internal clock to give useful projections of forthcoming DX openings. Geoclock can also be customised for your own location and features a gazetteer database to simplify the set-up.

As well as the standard Global map there are a number of other maps included for a more specialised view. For UK operators the European map is likely to be used the most.

You can also use Geoclock to calculate the bearing and distance (miles & km) between any two points on the globe. Geoclock is available from a number of sources including the Public Domain & Shareware Library, Winscombe House, Beacon Road, Crowborough, Sussex. The program is also available from most

of the popular on-line sites both BBS and Internet.

Amiga ScanMate

Michael Strecke of MSoft in Cologne has contacted me with details of his latest FAX and SSTV package for Amiga computers. Although not cheap at around Deutsche Mark (DM) 448, ScanMate includes a lot of advanced features and has been specifically designed to be easy to use.

Included in the array of new features is the integration of the Vlab video digitiser which enables real time digitization of video images right through to transmission. So, instead of working with prepared images you could use a video camera to capture events as they happen.

For those of you that are always looking for improved image quality ScanMate includes a high definition SSTV

mode that supports 320 by 512 pixels. I think FAX users will appreciate the new slant correction mode that lets you correct a slant after the picture has been received.

At the heart of the new ScanMate is a d.s.p. interface that has its own processor to handle all the front-end signal conditioning. If you're heavily into multi-band operation this interface can be supplied with software switchable inputs for up to three transceivers.

Prices at the time of going to press were; DM448 for ScanMate interface with connections for 1 transceiver, DM598 for the 3 transceiver version and DM698 for 3 transceivers plus an a.m. option for weather satellites.

For more details of UK prices

Special Offers

Here's the full list of reader's offers with all the latest software. Please leave up to two weeks for delivery.

IBM PC Software (1.44Mb disks):

Disk A (Order Code DKA) - JVFAX 7.0, HAMCOMM 3.0 and WXFAX 3.2. Disk B (Order Code DKB) - DSP Starter plus Texas device selector. Disk C (Order Code DKC) - NuMorse 1.3. Disk D (Order Code DKD) - UltraPak 4.0. Disk E (Drder Code DKE) - Mscan 1.3 and 2.0.

Printed Literature:

Beginners Utility Frequency List (Order Code BL).
Complex Signals Utility Frequency List (Order Code AL).

Decode Utility Frequency List (Order Code DL).
FactPack 1 Solving Computer Interference
Problems (Order Code FP1). FactPack 2 Decoding
Accessories (Order Code FP2).

FactPack 3 Starting Utility Decoding (Order Code FP3).

FactPack 4 JVFAX and HAMCOMM Primer (Order Code FP4).

FactPack 5 On the Air with JVFAX and HAMCOMM (Order Code FP5).

FactPack 6 Internet Starter (Order Code FP6).

For the printed literature just send a self addressed sticky label plus 50p per item (£1.50 for four, £2.50 for 7 and £3.00 for 9). For software send £1.00 per disk (£1.75 for 2, £2.50 for 3 or £3.00 for 4 or £3.50 for all 5) and a self addressed sticky label (don't forget provide the disk!). Please make cheques payable to M. Richards.

and features contact Msoft via Michael Strecke, Brabanter STR. 5, D-50674 Cologne, Germany. Tel: +49 221 9520194 or FAX: +49 221 9520752.

That's all for another month so, until next time cheerio and keep those letters and queries coming to me Mike Richards G4WNC, 'Bits & Bytes', PO Box 1863, Ringwood, Hants BH24 3ZD. CompuServe 100411,3444; Internet mike.richards@bbcnc.org.uk

WATTMETERS Marconi TF1152 10/25 watts 50 ohm N conn DC to 500 Mc/s £28. WAVEMETERS Absorbtion type with DC o/p for 50/100 Ua meter with cal charts two freq 1.9/5 Gz & 7/14 Gz £24 ea. RELAYS coax 24v DC 50 ohm N conn 1Gz 100 watt £19. AERIAL UHF base station Monopole 440/80 Mc/s 50 ohm new £19. TEST SET ARMY part of Clansman series with connecting leads, meter ind new £28. ELEC T.S. old type portable unit A.C. volts to 300, amps to 30 also watts freq 20/2400 c/s in case size 13x8x10" £45.POWER UNITS 240v 1/P provides DC stab O/P nom 250v at 100 Ma & 6.3v x3 for int mounting £29. OSC ASS module ass from A/C test set as coarse freq Cal 100/160 Mc/s with level meter reqs HT/LT low imp RF o/p £18.50 also Osc ass mains 30c/s to 550Kc var o/p cal dial £32. TEST SET CT554 Crystal activity test set will test most standard crystals inc wire ended meter ind with o/p for freq counter mains operated £45. CAP REFORMING UNIT Services No1 for 240v used for checking and reforming elec caps in range 6 to 100uf plus & voltages 6 to 500v ind by meter & lamp with leads

ABOVE PRICES ARE INCLUSIVE, GOODS EX EQUIP UNLESS STATED NEW

A. H. SUPPLIES Unit 12, Bankside Wks, Darnall Road, Sheffield S9 5HA Tel: 0114-244 4278

25 The Strat

AR300XL Aerial Rotor, Control Unit and Optional Alignment Bearing

Rotor unit type AR300XL and control CATALOGUE consol. Continuous indication of beam heading Clamps to 2in Send £1 for our latest (52mm) max. mast and takes 11/sin glossy 34 page catalogue, (38mm) max. stub. mast. Offser type mounting. Vertical load carry-back by return of post. ing 45kg. Special ofter £49.95 p £4.95 p&p.

AR1201 Alignment (support) bearing. Allows greater/higher head loads. Fitted above rotor. £18.95.

Plus full range of Revco Discones, atr/marine antennas, rolators.

* Multi-slandard TVs & VCRs * Satellite Equipment * Signal
Strength Meters * TV DXing Equipment * Masthead Amplifiers

* Filters * Accessories

terial



AERIAL TECHNIQUES

11 Kent Road, Parkstone
Poole, Dorset BH12 2EH.
Tel: 01202 738232
Tel: 01202 738232

11 Kent Road. Fax: 01202 716951

J. BIRKETT

SUPPLIERS OF ELECTRONIC COMPONENTS

SUPPLIERS OF ELECTRONIC COMPONENTS
BRAND NEW SURPLUS METERS 6cm round 500µA, 6cm square S/level meter
ImA, 8cm round meters 500µA, 100mA, 25 volt, 50 volt, 8cm Square 250mA,
500mA, 7.5 volt AC all at £3.50 each, 8cm round 250 amp with shurti @ £7.50.
SMALL AIRCRAFT UHF TRANSCEIVER TYPE M6 with 18 valves, 2 channel 24 volt,
TRANSCEIVER TYPE M6 with 18 valves, 2 channel 24 volt,
FERRITE RODS TXX6 @ £1.50, 6 x/s with coise @ £1.50.
CRYSTALS type 10xAJ 500kHz, 600kHz, 1MHz all at £1.50 each.
SPECIAL HIGH VOLTAGE CAPACITORS 0 COINT 7.5kV @ £1.00.
EX-60UPMENT AMPHENOL CO-AX RELAY VHF-UHF 24 volt @ £5.
UHF POWER AMPLIFIER MODULE with R.F. Power Block Mfssubishi M67701, Pin Tx-Rx Switch etc. @ £10 (P&P £2.50).

122.50).
AIRCRAFT INSTRUMENT FREQUENCY METER 300 to 500cy @ £1.50, Ferranti Diode 400 PIV 30 amp @ £1.50.
AIRCRAFT TRANSMITTER TYPE MARCONI M640BMA with valves OQV06-40A, 6AK5, EF91, 5686, 24 volt Co-Ax INITIARY I HAMSWITTER TYPE MARCONI M6400MA with valves QQV06-40A. 6AK5, EP31, 5686, 24 volt Co-Ax relay 20 channel, 20 crystals © £13.50 (P&P £5.50).

TOROIDAL TRANSFORMER 240 volt input 180-18 volt 4.2 amp out © £10 (P&P £3.50).

ALTIMETERS EX VICTOR etc., Electrical operation only, for disply purpose © £15 (P&P £3).

CONTROL UNIT FOR AIRCRAFT TRANSCEIVER PTR170 © £10, GREEN SATIN INDICATOR UNIT EX-AIRCRAFT © £15 (P&P £7.50).

EX-AIRCRAFT 10 CHANNEL VHF TRANSCEIVER type 1985 series with 21 valves, 10 crystals, 24 volt Dynamotol

etc. with some info. @ £30 (P&P £8.50). 1000pf 500v.w. TUBULAR CERAMICS @ 10 for 60p.

ACCESS, SWITCH and BARCLAYCARD accepted, P&P £1 under £10. Over Free, unless otherwise stated. C.M. HOWES KITS. Available by post and for callers.

An enhanced version of the popular DTR3. Covering 3.5-3.6MHz and rated at a full 5 watts output, the rig features the new Jackson tuing control, a very stable VFO and a 7 pole filter at the PA output. The DTR3-5 is available fully built and air-tested for £162 (including carriage) or in kit form at £101.80.

80W ATU/SWR METER 3

Available as kit or ready built.

Build your own gear at a fraction of the cost Low power transceiver, ATUs, SWR/PWR meters. Rxs. Step-by-step instructions, high quality components, boards, hardware. Personal satisfaction guaranteed!



Send SAE for brochure or call Alan G4DVW on 0115 938 2509

CS 7 Middleton Close, Nuthall Nottingham NG16 1BX.



G6XBH G1RAS G8UUS

VISIT YOUR LOCAL EMPORIUM

Large selection of New/Used Equipment on Show

AGENTS FOR: YAESU • ICOM • KENWOOD • ALINCO essories, ReVex/Diamond range of SWR/PWR, Adonis Mics, Mutek products, Barenco equipment, MFJ products.

WE SPECIALIZE IN ALL TYPES OF PLUGS, ADP, ETC

★ ERA Microreader & BPS4 Filter, SEM Products ★ * Full range of Scanning Receivers *

AERIALS, Tonna, Maspro, plus full range of base/mobile antennas. BRING YOUR S/H EQUIPMENT IN FOR SALE

JUST GIVE US A RING

Radio Amateur Supplies

3 Farndon Green, Wollaton Park, Nottingham NG8 1DU Off Ring Rd., between A52 (Derby Road) & A609 (likeston Road) Monday: CLOSED. Tuesday-Friday 9.00am to 5.00pm. Saturday 9am to 4pm

G6XBH G1RAS G8UUS Tel: 0115-928 0267

THE VINTAGE WIRELESS LISTING

Published regularly, containing 100s of out of print, old and collectible wireless and TV books and magazines, and now incorporating 'The Vintage Hardware List' that contains for sale - vintage domestic radios, communications receivers, audio equipment, valves, vintage components, etc. Send six 1st class stamps for current catalogue or £3.75 for the next four catalogues.

NEW BOOKS

Eddystone Communications Receiver Data 1950-1970. A facsimile reprint of the circuit diagrams, general descriptions and some service notes for sets from 1950-1970. 50 pages. £9.50 incl. p+p. Radar, P. S. Hall (et al.) An absorbing and informative study by authors from The Royal Military College of Science. Covers the origin and development and operation of military radar from Chain Home to Patriot, etc. Numerous photos and illustrations of equipment and its principles of operation, 170pp. Published by Brasseys Weapon Technology series at £25. Our price £12.50 p+p

HRO Communications Receiver Data. A facsimile reprint of curcuits and data for models HRO-5, HROJR, HRO-5T, HRO-5R, HRO.M, HRO.MX, HRO.M-RR, HRO-TM, HR-SR. 35 pages. Large format £9.25 incl. p+p.



Chevet Supplies Limited

Dept PW, 157 Dickson Road, Blackpool FY1 2EU Phone: 01253 751858 Fax: 01253 302979



THAMES VALLEY

Nottingham

ELECTRON

The Grandstand Hall Sunbury on Thames, Middx. 400 yards from Junction 1 off M3 & Sunbury on Thames BR station



SUNDAY 31st MARCH, 1996

(also Sunday 3rd November) 10.30am - 4.30pm

DISABLED ACCESS, WIDE AILSES FOR VISITOR COMFORT, REFRESHMENTS & PARKING. BRING & BUY STANDS (BRING ITEMS FOR SALE FROM 10AM)

> Adults £1.50. • OAP's £1.00. Accompanied children up to (0-14 yrs) FREE.

HD Promotions. Tel: 01494 450504

SPECTRUM COMMUNICATIONS

UNIT 6B, POUNDBURY WEST ESTATE, DORCHESTER, DORSET DT1 2PG

TEL 01305 262250 Open 9-1, 2-5 Tue-Fri, 9-1 Sat, closed Sun & Mon

PRODUCT	Boxed Kit	Boxed Built
RECEIVE PREAMPS, gain control 0-20dB. Low noise		
Types RP2S, RP4S, RP6S, RP10S.	\$28.50	\$39.00
TRANSVERTERS, 25w out, Low noise. 15dB RX gain,		
2M 3W drive, types (TRC2-10iL built only),	\$145.75	\$203.50
10M 5W drive, TRC2-10iL, TRC4-10iL, TRC6-10iL	\$145.75	203.50
10M 25mW drive, TRC2-10L, TRC-10L, TRC6-10L	\$138.00	\$187.00
10M .5mW drive, TRC2-10bL, TRC4-10bL, TRC6-10bL	\$145.75	\$203,50
WEATHER SATELLITE RX, 137-138MHz 4 channel with	scan and	
good signal meter, output LS & to computer	\$127.40	\$184 75

SEND SAE FOR CATALOGUE OF CB & AMATEUR KITS & BUILT UNITS

DAVID BUTLER G4ASR

VHF REPORT

This month David Butler G4ASR reminds you that now's the time that auroral propagation is most likely to occur on the v.h.f. bands.

ou may possibly have noticed that the length of day and night at the moment are almost of equal duration. When they are exactly equal we have reached the time of the year called the spring or vernal equinox.

The spring equinox occurs in March, with the autumnal equinox being encountered in September. This transitional period interests me greatly as it's also the time of year when certain types of radio propagation events are more likely to take place.

I'll cover some of the modes unique to the 50MHz band in two months time but this time I'm concentrating on one of my favourite propagation modes, that of aurora.

Why do I rate aurora among one of my favourites? Foremost I guess it's because I can use it to work DX in areas that other modes rarely reach and secondly because I can wind up my iambic keyer and really let zip! So, maybe it's a bit anti-social for those slow-speed c.w. operators amongst you but I sure do make a lot of DX QSOs when the band is open.

Aurora Glow

The Aurora is a phenomenon usually observed as a glow coming from the upper atmosphere in the northern sky. In the northern hemisphere it's referred to as the 'Northern Lights' or aurora borealis. In the southern hemisphere the effects are known as the 'Southern Lights' or aurora australis.

Up until a few years ago the popular theory was that solar flares caused large magnetic storms that affected high frequency radio propagation and produced aurora on the Earth. However, a paper written in 1992 by J. T. Gosling makes it very clear that solar flares are not a cause of anything very much at all.

Many flares indeed are simply a product of something called a Coronal Mass Ejection or c.m.e. (sorry yet another acronym to remember!). As this mass ejection rises off the sun it draws out

magnetically opposed field loops which subsequently reconnect and produce a flare.

However, the flare is a secondary effect which when compared to the coronal mass ejection and the tremendous shock wave it propagates into the solar wind, is of little consequence.

Equally important, the output of the flare covers only a narrow cone angle, whereas the output of a c.m.e. can cover up to half of interplanetary space. This solar material is made up of charged particles (ionised hydrogen, electrons, protons) and is carried towards us via the solar wind before becoming trapped in the earth's magneto-tail.

An increase in this particle flux, by a c.m.e. or to a lesser extent by a coronal hole, stretches the magnetotail until it snaps and reconnects. When this happens some of the trapped particles are propelled towards the earth by the contracting magnetic field lines leading ultimately to an auroral event.

Number Of Emissions

Charged solar particles are only one of a number of emissions that emanate from the sun. When solar activity takes place two other types of emission occur. These are electromagnetic radiation and cosmic-ray particles.

Electromagnetic radiation travels at the speed of light and reaches the earth in 8.3 minutes in the form of ultra-violet radiation, X-rays, visible light and radio waves. These emissions may increase the ionisation of the D, E and F-layers, causing short-wave fadeouts (Dellingers) and Sudden lonospheric Disturbances (s.i.d.).

Cosmic-ray particles reach the earth some 15-120 minutes later and contribute to delayed terrestrial effects. Finally, the charged solar particles arrive at the earth having taken 20-40 hours to arrive via the solar wind, those from c.m.e. events arriving a little quicker than those from coronal hole events.

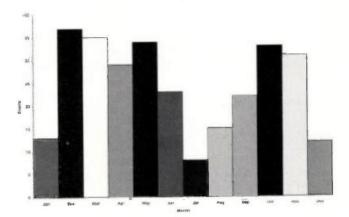


Fig. 1: Radio auroras observed at the QTH of David Butler G4ASR (IO81MX) during the five-year period 1991-1995 (see text).

Doughnut Shaped

Auroral activity is centred in a doughnut-shaped region surrounding the magnetic poles. These zones are termed the auroral ovals and are normally located around 65-70° of geomagnetic latitude.

For European stations the southern most part of the oval arc will usually be located over Greenland, Iceland and northern Scandinavia. With increasing geomagnetic activity the auroral ovals expand, moving south towards the equator.

During major magnetic storms the auroral ovals may even migrate to 45-50° of latitude. They can then encompass the UK and large parts of Europe.

Typically the aurora is at an altitude of approximately 80 to 150km in that part of the ionosphere called the E-layer. At these altitudes the aurora can be seen for hundreds of kilometres.

Stations located in Scotland and Scandinavia can often 'see' the polar auroral oval above their horizon maybe three nights out of four. Thus stations at these latitudes experience considerably more openings than those in central UK for example.

\Solar Events

As I've mentioned earlier, there are two types of solar events that relate to auroral activity. These are the coronal mass ejection and the coronal hole.

Large c.m.e. events are more

prevalent during the years of sun spot maximum, whereas coronal holes reach a maximum in the last few years of the sun spot cycle. This period is between the ending of the spots of the previous cycle and the beginning of a new cycle.

(If you've been reading this column regularly you'll know that we are very near solar minimum, predicted to be between June-December 1996).

During sun spot minimum auroras are predominantly of the recurrent form. For example of the 55 events noted at my QTH during 1995, 44 appear to have a connection with a previous 27-day solar rotation.

Spring And Autumn

Aurora can occur at any time of the year. But it tends to peak around the spring and autumn equinox in February-March and October-November. The reason why it peaks at these times is based on the varying position of the auroral oval during the year.

In the northern winter the magnetic pole is on average tilted further from the direction of the sun and therefore the oval moves to lower latitudes. The chart, shown in Fig. 1, shows these peaks quite clearly. It's based on auroras observed at my QTH during the five year period from 1991 to 1995.

Auroral backscatter communications have two well defined daily peaks of activity. The first and largest peak occurs in the late afternoon usually between 1400-1900UTC. (It may be useful to note

that frequently I have worked my best DX during the period 1500-1700UTC).

The second peak occurs near local midnight although this peak is very much dependent on geomagnetic activity and generally only occurs during major magnetic storms. Of course it can happen at other times, for instance I've noted openings at 0600UTC and at midday. What I have never observed is an opening between 0800-1200UTC.

At The Oval

To make contacts via the aurora you need to beam at the auroral oval itself. So, regardless of your station location, you should beam north when auroral activity is suspected.

When signals are heard swing the beam either side of north to maximise the signals. (Hands up all you that have set your rotator stop at 0°!). Set it to due south, recalibrating the compass dial if necessary.

Depending on the extent of the opening increment the antenna towards the east. Different beamheadings will give propagation into different areas of Europe.

As a generalisation stations in central England should beam 010-030° to contact stations in GM, 030-060° to contact LA, OH, OZ, SM and 050-080° to contact eastern Europe and the ex-Russian republics.

In general the longest distance stations peak the furthest away from due north. The geometry of auroral radio reflections dictates that contacts can only be made up to certain specific distances from your location.

The region within which auroral contacts are possible is called the 'boundary fence'. It's approximately oval in shape, about 2000km to the magnetic east and west of your QTH and about 1000km to the magnetic north and south.

For example, from my QTH in western England (1081) many contacts have been made with stations between 1800-2000km away in the ex-Russian republics and eastern Europe. But none have been achieved with stations in southern France or Spain.

Best Bands

In theory auroral propagation works best on the and 70MHz bands. However, I find that DX activity is often much better on the 144MHz band. This is probably because of the increased international availability

and the ease with which much higher transmit effective isotropic radiated power (e.i.r.p.) can be generated.

Contacts on the 430MHz band are fairly scarce. And they're usually limited to the larger auroral events.

To my knowledge no one has claimed a two-way contact on the 1.3GHz band. (Although professional radar observations indicate reflections are possible even at 3CH-1

However, I did mention some seven years ago that the station of G4FUF (J001) made a one-way contact with HG2RD (JN87) over a path length of 1300km. This took place during the huge auroral event on 13/14 March 1989 when G4FUF received a 55A report from the Hungarian station.

Unfortunately the station of HG2RD was only running 2W output and therefore a record breaking two-way contact was not established. It's worth noting that approximately 12kHz of Doppler shift was present on the received signal. Future attempts at a world record on this band will probably require the use of two v.f.o.s if a successful contact is to be made.

Badly Distorted

Signals propagated via the auroral plasma will always be badly distorted. This is caused by a random wideband Doppler shift imparted to the signal by the wave-like motion of the aurora.

The shift produces a characteristic 'hissing' sound making voice signals very difficult to copy. Morse on the other hand is far easier to copy (providing you know c.w.!), the signals sounding exactly like keyed white noise.

Because auroral working is essentially a weak-signal mode the use of s.s.b. or c.w. is preferred. These transmission modes can be copied right down to the noise floor unlike f.m. that requires a signal strong enough to exceed the demodulator threshold. (That's not to say that f.m. won't work, it just needs a very strong auroral event and probably an increase in the audio deviation for it to be successful).

My preference is always to use c.w. because that's where all the 'real' DX is. It's also a much quicker and efficient way of making contacts. Try it some time...it even works at Novice speeds!

Power Helps

High power is not obligatory for aurora operation but it certainly

helps. Because of the non-optimum geometry of the path signals are generally quite weak. Therefore stations running low power will require a lot more perseverance especially if the event is quite weak.

A 10dB increase in power from 10 to 100W will make your signal more readable when it's close to the noise floor. Increases in power above this level will be equally worthwhile bringing with it more consistent results.

Any good Yagi-type antenna can be used for auroral work. Multiple antenna groups, such as a 4 x 17element array, can be a disadvantage during general operation.

Some e.m.e. operators have reported that it's harder to make many 0SOs with a narrow beamwidth system. A single Yagi will have a much wider beamwidth enabling reception of more stations over a greater geographical spread.

On the other hand a large array will provide stronger signals in specific directions. This is exactly the same common volume mismatch that is experienced with troposcatter and meteor scatter.

Basically it means that the wider the beamwidth the more likelihood there is of finding an optimum reflecting point. The ultimate of course is to have two antenna systems, one for general DXing and the other for making distance records!

Not All Good

Large auroral events are not all good news to everyone though! The emissions have completely knocked out long distance h.f. radio communications and caused disruptions to earth satellite communication systems.

The low earth orbiting Oscar satellites RS1 and RS8 were possibly the first examples of satellites 'killed off' by cumulative radiation damage. And proton events have permanently damaged the sensitive processor systems in some geostationary satellites even though they use supposedly 'space hardened components'.

Geomagnetic effects have caused lack of compass accuracy and loss of directional abilities in homing pigeons! Induction of heavy currents in pipelines, railway tracks, telecommunication cables and electrical power transmission lines have also caused severe problems.

However, it's the detection and logging of these effects that can

enable you to predict when an auroral event is likely.

Measuring Instruments

There are a number of measuring instruments you can build yourself to detect disturbances in the earth's magnetic field. One of the simplest magnetometers is a bar magnet suspended in a jar of damping oil.

Changes in the magnetic field are detected by the use of Hall-effect devices. A more professional device, although complicated to build, is the fluxgate magnetometer.

Another method is to measure the current in the earth by burying two rods a minimum of 50m apart in a north-south direction. The overhead ionospheric current develops a voltage in the ground which can be amplified and fed to an indicating meter.

Or you could build a radio telescope and detect increases in solar noise. This is simply accomplished by pointing your v.h.f. array towards the sun and making daily measurements.

You could even spend all your time listening on the h.f. bands waiting for a short-wave fadeout. Then there's monitoring of Band I television signals and 27-day auroral calendars.

Additionally, there are the WWV propagation announcements, propagation warnings on h.f. and v.h.f. beacon stations, the DX Cluster, the Internet and even the telephone network. So, now it's over to you and hopefully I'll hear you on the air in the next event!

Deadline Time

It's deadline time again. And as usual please send any news (to reach me by the end of the month) to: Yew Tree Cottage, Lower Maescoed, Herefordshire HR2 OHP.

You can also contact me via packet radio @ GB7MAD, the DX Cluster @ GB7DXC or E-Mail via

davebu@mdlhr1.igw.bt.co.uk Alternatively you can telephone me on (01873) 860679.



LEIGHTON SMART GWOLBI

HF FAR & WIDE

Leighton Smart GWOLBI reports on your h.f. log books for the past month and takes a look at the RSGB's DX Newsheet.

'Il start this month with a look at the RSGB's DX Newsheet, which is widely seen as a 'must' for all serious DX operators and listeners. Amongst some of the information included is news that Ted LZ1WR is hoping to be active from Libya in March from 5A1A, and intends to improve the l.f. antennas while he is there. Maybe we'll hear Ted on 1.8MHz soon.

There's also news that Allen KN6AH will be operating from the Mariana Islands (KH0) about mid-March. He will be active for or five days from Tinian Island on both s.s.b. and c.w. on the bands between 7 and 28MHz.

Allen will accept skeds via FAX on: (916) 898-4407. Alternatively you can use Internet to E-mail him as: asherwood@oavax.csuchico.edu

Malcolm VK6LC plans to operate from Sandy Island in the Lacepede Island group in May this year. The four islands in the group, Middle, West, Sandy and East, are located in the Indian Ocean and are all part of a nature reserve. Malcolm already has the relevant permission, and intends to finalise his plans soon.

Saudi Arabia

I've received some information from Mike Manafo K3UOC, who operates 72500 in Saudi Arabia. He's provided some interesting details on the background of the station.

One thing that did surprise me is that amateur radio is technically illegal in Saudi Arabia. In fact, 72500 is licensed to a member of the Saudi Arabian Royal family, and apart from a handful of other stations (such as HZ1AB) there is no publicly available amateur service in the country!

Mike's station is located in Riyadh, and consists of an IC-765 transceiver. This is backed up by an Alpha 91B linear amplifier capable of running 1kW output.

Antennas include an R7 vertical, a high power version G5RV, and inverted 'V' antennas for 3.5 and 1.8 MHz.

Mike has been operating the station since the 11th of October 1994, and so far has made a staggering 39,332 contacts, 97% of which have been on c.w. (One of

which was our own John Heys G3BDQ. John worked him on Friday Jan 5. **Editor**).

Mike says that the hardest part of setting up a station in Saudi Arabia is the near impossible task of setting up a good earth. However, he sorted that problem out by using the Royal Palace's cold water system, and says that it works adequately!

In his letter, Mike tells me will be active from 7Z500 until July this year, operating generally around 0800-1000UTC on a daily basis, mostly using c.w. At around 0900 he checks the 24MHz band for any openings on that band, otherwise operating on any band which is open.

Band Conditions

Our reporters indicate (in December) that band conditions have been improving of late. The 21MHz band carried an increasing amount of reasonable DX traffic.

It still seems that 14MHz is the main band for most DX operators. But perhaps as conditions continue to improve at the higher end of the h.f. spectrum, we may see a gradual drift to the 21, 24, and 28MHz allocations.

Of course, with the dark evenings of winter, the l.f. bands tend to be at their yearly peak. As a result they in turn attract a great deal of DX activity.

Although a difficult band to work, 1.8MHz (Top Band) has always been a favourite of mine, especially during those long winter evenings in front of the fire, microphone in one hand, glass of wine in the other!

Your Reports

On to your reports now and this month I'm starting with 'early bird' Ted Trowell G2HKU on the Isle of Sheppey in Kent. Ted uses a Ten-Tec Omni V transceiver at 70W output and a selection of G5RV, HF6 (Vertical) and MFJ loop antennas. He reports 1.8MHz c.w. contacts with 9A1A (Croatia), TF3EJ (Iceland), OY9JD Faroe Islands), ZB2X (Gibraltar) and TK2C (Corsica), all at around 0600.

Next comes John Heys G3BDQ



Richard Evans GOVCW (in 'snazzy' shorts!) confesses that he's a "QRP nutter" in his first report to 'HF Far & Wide'. The photograph was taken at the Woburn Rally in 1995 and shows Nick G4OOQ (left), GOVCW himself, John G7DDU (he is also 2E0AJY), and John G3FWH outside the Bedford 144MHz Net hospitality tent.

near Hastings, who's been having a whale of a time on 1.8MHz. He uses a Kenwood TS-870 transceiver with a 3/8 wave sloper antenna plus a shielded loop receive antenna in the loft.

John lists some very nice 1.8MHz c.w. DX including KI2M (USA) at 2238, VK3DXI (Australia) at 1847, TA4ZM (Turkey) at 1908, VE3JB (Canada) at 2151, UA9CMD (Asiatic Russia) at 1905, plus a string of north American contacts in the morning at around 0700UTC.

(Propagation on 1.8MHz is usually at its best during the months January to March inclusive. So this is really the best time of the year to crack a few new countries on this band).

The 3.5MHz Band

Now it's over to **Steve Locke GW0SGL** in Mountain Ash in South Wales, who has been trying 3.5MHz DX operating for the first time. Steve says that '80' has been producing some excellent DX with good signal strengths in the 'DX window' (around 3.790MHz) at the top of the band.

Steve seems to be quite taken by the 3.5MHz band after operating mostly on the higher frequencies. He has heard all parts of the world recently, and has managed to contact AP2N (Pakistan) at 2356, (QSL via AP2MMN), 9K2MU (Kuwait) at 0013, V01WLQ (Newfoundland) at 0023, and W9QQ (USA) at 2340UTC, all on s.s.b. Steve uses a Kenwood TS-940 transceiver at 100W output, and a trapped dipole up at 15m for this band.

At around 0700, Ted G2HKU again used c.w. to work EA9PB (Spanish Morocco). He also raised RA2FJ/MM in the North Sea bound for Wales, and W1MK (Massachusetts, USA) during a brief period on 3.5MHz.

The 7MHz Band

The 7MHz band is the one you either 'love or hate'! And it certainly seems to provide consistent long distance contacts regardless of time of year.

As a consequence 7MHz has its dedicated afficionados. On the other hand, it's a band which is affected by high levels of QRM due to it being such a narrow (100kHz) allocation, and that's enough to put paid to some amateurs' enthusiasm!

I think it's about time the 7MHz band was extended here in Europe. And I don't mean up into the '41m' 'megawatt' broadcast allocation, but down into the 6.9MHz range - after all, it seems to be one of our most reliable - and well supported - DX bands!

Over now to 7MHz enthusiast Charlie Blake RS-96034 in Milton Keynes, Buckinghamshire. He reports that English-speaking QSOs have become virtually non-existent of late, and as a consequence, he has been spending some of his precious spare time on 14 and 18MHz.

Charlie's report for 7MHz band includes s.s.b. reception of CP60A (Bolivia) at 0646, HC20A (Equador) at 0653, VK2SIL (Australia) at 0704, TG9NT (Guatemala City) in contact with DJ4XA at 0639. He also logged

ZL3NZ (New Zealand) working EA5AHK at 0705, HR2JPQ (Honduras) working F50KK at 0722.

Other 7MHz signals were FG5BG (Guadeloupe) in contact with EA5AMK at 0709, Tony G0EKD working F6IWD in France at 0731, YS1XS (El Salvador) working F8YV at 07.36, and 6W1QL (Senegal) working LZ1KOZ at 0615. Charlie uses a NRD 525 receiver and a sloping wire receive antenna.

John G3BDQ has been busy on 7MHz too. He lists c.w. contacts with VU2PTT/C (India), FP8EJ (St Pierre & Miquelon Islands), VK2KM (Australia), YB6JV (Indonesia), AP2MY (Pakistan), JT1BH (Mongolia), UA0AGI (Asiatic Russia), and XZ1A (Burma), all between 1900 and 2100UTC.

The 14MHz Band

I've received a detailed log (as per usual) from **Don Mclean G3NOF** in Yeovil, who says that 14MHz has only been open during daylight hours recently. At around 0800 the long path to Australia and New Zealand has been open, also to Asia and South America.

Don lists his s.s.b. contacts with BV6DF (Taiwan) at 1011, C02WF (Cuba) at 1710, DU1SSR (Philippines) at 1024, JA4KFA (Japan) at 0916, TT8BP (Chad) at 09.55, (QSL via IK5JAN), and S92PI (Sao Tome & Principe Islands) at 09.35. Don also logged VK4SJ (Australia) at 0932UTC, and ZP5WYV (Paraguay) at 0930, the operator was, incidentally, just 11 years of age!

Moving west now to Carl Mason GW0VSW in Skewen South Wales, who has been giving the c.w. key a right bashing according to his log! Carl has notched up c.w. contacts with CG2QK (Canada) at 1340, ZL3BSH (New Zealand) at 0830, PY7JQ (Brazil) at 1744, VU2BK (India) at 1232, and a 'gotaway' in the shape of 7M3KS? in Tokyo at 0816UTC. All were achieved using 100W output and a G5RV dipole antenna.

Steve GWOSGL meanwhile says that conditions to Australia have been excellent on the short path at around 1030. But he has found the long path difficult of late. (The band has started to change at around 3.45pm, when African stations have started to come through).

Steve also lists s.s.b. contacts, using 100W output into a TH7 beam antenna, with 9M6Tl (Malaysia), VK1MJ (Australia), A41LP (Oman), Brunei club station V85BG, QSL via Box 373, MPC-3703, Brunei, ET9AA (Ethiopia), (QSL via Box 60258, Addis Ababa, Ethiopia), A92GE (Bahrain),

and 1A0KM (Sovereign Military Order of Malta) QSL via IK0FCV.

Keen 14MHz listener Gordon Foote G7NCR of Bristol, using a Howes DCRx 20m receiver and a loft mounted receive antenna, reports s.s.b. reception of HV3SJ (Vatican State) working K8IKW and KB1DGV in the USA at 1435.

Also logged were IY40TA
(operated by Martin G3ZAY at the
IOTA Conference) working G0IAV,
G4UOX, and GW2DDX, as well as
JX3EX on Jan Mayen Island in the
Arctic Circle, and BZ4BZ in China.
Gordon also reports hearing Robin
G3TKF/M in Bath city centre working
UA1CAW at 1811, and C5BHD in
Gambia in contact with WA3BG
(USA) at 1800, and Hilary Clayton
Smith G4JKS working W20NV while
she had a BBC film crew present!

Ted G2HKU, again using c.w., hooked up with ZL1ALA (New Zealand) at 0800 and WA7DHB (Idaho, USA). He also logged FY5YE (French Guyana), and TU/N7BG (Ivory Coast) at around 1600, and D68SE (Comoros Islands), WJ60 (California) and VE7FJE (British Columbia) at 1700UTC.

The 18 & 24 MHz Bands

I'll start the 18 and 24MHz reports with the contribution from new reporter **Richard Evans GOVCW** in Rushden, Northants. Richard apart from sporting a snazzy pair of shorts, **Fig. 1**, informs me that he is a "QRP nutter" (nice to meet a fellow 'nutter' Richard!).

Our new reporter sent in a short log detailing low power contacts on 18MHz with VE1KB (Canada), and the CQ7M DXpedition (location?) both with 3W of c.w. Richards also worked FS5PL (French Saint Martin), VU2TRI (India), CN2EWE (Morocco) and HK4DF (Colombia) all with 8W p.e.p. on sideband and a 55m doublet antenna. His single listed contact for 24MHz is ZP5PT (Paraguay) again with 8W s.s.b.

Back over to Don G3NOF now who reports 18MHz s.s.b. contacts with HK0TCN (San Andreas Islands) at 1151, HZ1AB (Saudi Arabia) at 1032, VK2CLB (Australia) at 1014, ZL4DJ (New Zealand) at 0930, and FP5KE (St. Pierre & Miquelon) at 15.54, QSL via FP5CJ, while his 24MHz contact was with 7Q7A (Malawi) at 1215UTC, who (says Don), will automatically send a QSL card, but does not require yours.

Lastly for 18MHz, comes s.w.l. Charlie Blake RS96034. He reports s.s.b. reception of 7X2WAK (Algeria) working I6EZB in Italy at 1456, TA1BM (Turkey) working KD5ZM at 1453, PT7BZ (Brazil) working TA1BW in Turkey at 1529, (QSL via bureau), and CN3EME (Morocco) working PA3ADA at 1259UTC, (QSL via F6BGC).

The 21MHz Band

To 'wrap things up' this month I'll take a brief look at 21MHz. This is where it seems a lot has been happening. Starting with John G3BDQ who has been using both s.s.b. and c.w. on this band and who reports contacts with YC1XUR (Indonesia). YS1ZV (El Salvador), 707A (Malawi), 5T5SN (Mauritania). TD91GI (Guatemala), and CO7JC (Cuba) on s.s.b., while c.w. accounted for contacts with VP2M F.I (Montserrat), D68S (Comoros Islands), HS7AS (Thailand). 9X4WW (Rwanda). V31UA, (Belize) and ZD8Z (Ascencion Island).

Finally, the report from Ted G2HKU includes 21MHz c.w. QSOs with 9Q5MRC (Zaire), TI4SU/HI (Dominican Republic), 7Z500 (as mentioned earlier), EA9EU (Spanish Morocco), 3DA0NX (Swaziland), PY0FF (Fernando de Noronha Island), TY5A (Benin), SU2MT (Egypt), VP5FOC (Turks & Caicos Islands), all at around 1000, and HK0/DL4MEH (Malpello Island) at 1500UTC.

Sign Off

Time to sign off, and again, my grateful thanks to all our reporters who spend what is surely a great deal of time putting together reports for 'HF Far & Wide'. I am unable to 'fit it all in' due to space limitations, but

PW Listening & Operating Watch List (All times in UTC)

Charlie Blake RS-96034 listens: 0500-0700 on 7.061MHz s.s.b. with an NRD 525 receiver & Sloping Wire antenna.

Steve Locke GW0SGL operates: 1100-1500 most days around 14.180MHz s.s.b. using a Kenwood TS-940 & TH7 beam antenna, normally beaming to Oceania.

Don Mclean G3NOF operates: 1030 Saturdays on 3.685MHz on the ISWL net or 1030 Sundays on the Yeovil ARC Net 3.665MHz s.s.b. using a Kenwood TS-950 & trapped dipole antenna.

Leighton Smart GW0LBI operates: Every Sunday at around 1100 on 28.500MHz s.s.b. using a Ham International Concorde 2 transceiver and a wire dipole antenna.

Rob Mannion G3XFD listens and operates: (weekdays & weekends) 1800 - 1830 3.7MHz 100W s.s.b., & 3.530MHz QRP c.w. using a KW2000B/Trio TS-120V and trapped dipole/long wire antennas. Also at 2300 on either 3.530, 7.025MHz (c.w.) or 3.7MHz s.s.b. Occasionally on 7.025MHz c.w. between 0100-0200.

Gordon Foote G7NCR listens: 1730-1930 & 2030-2200 (weekdays) and 1430-1630 (weekends) on 14.250MHz s.s.b. using a Howes DcRx receiver and loft mounted wire antenna.

T. Ibbitson GOVTI operates: each evening between 1900-2000 on or around 7.020MHz c.w., or 14.035MHz c.w. using a Ten-Tec Scout at 50W.

the variety of information you send makes the column readable and the success it is. Keep up the good work!

As usual, reports and information by the 15th of each month to: Leighton Smart GW0LBI, 33 Nant Gwyn, Trelewis, Mid-Glamorgan Wales CF46 6DB. Tel: (01443) 411459.

END

Radio Society of Great Britain

Join the RSGB today and receive ...

RADCOM The UK's leading magazine for Radio Amateurs, constructors, listeners and any that enjoy the hobby

BOOKS Superb books on many subjects which as a member you will receive at discounted prices

ADVICE, HELP, QSL Bureau Planning help needed, worried about insurance, want to receive and send QSL cards? Just a few of the areas where the RSGB assists.

Join today and start enjoying the benefits immediately



SPECIAL BONUS OFFER

Sign up for direct debit and we will send you a FREE Amateur Radio and Short Wave Listener Diary!



I wish to join the RSGB. Please send me an application form and details on the direct debit offer.

Name _____

Address _____

Post Code

Daytime telephone _____

Please send to Marcia Brimson, RSGB, Lambda House, Cranborne Road, Potters Bar, Herts EN6 3JE.

PHONE 01707 659015 FAX 01707 645105

0

UND-U

Peter Shore reports on the latest developments from the international broadcasting world.

nternational broadcasting is likely to suffer a loss at the end of March, it was announced in mid-December that the Canadian Foreign Affairs Ministry was to withdraw its funding of Radio Canada International (RCI) at the end of the financial year.

Currently, the Foreign Ministry shares the cost of running RCI with the nation's public service broadcaster, the Canadian Broadcasting Corporation (CBC). The timing of the announcement was inauspicious, just a fortnight before Christmas, giving RCI's staff an unwelcome Yuletide gift. And it seems to many practitioners and supporters of international radio a short sighted move.

Radio Cananda International's total operating budget is just over Can\$16 million (about £9 million) and reaches a known audience of 12 million people through its services in seven languages. The CBC faces a budget reduction of several hundred million dollars, and decided it could not justify spending the Canadian public's money on maintaining an overseas service.

Celebrated Anniversary

Just 12 months ago, RCI celebrated its 50th anniversary. The station started on February 25 1945, with the aim of broadcasting to Canadian military forces overseas, and, in the words of Mackenzie King, the then Prime Minister of Canada, 'to bring the country into closer contact with other countries

At the time of writing it was unclear whether any short wave broadcasting would continue from RCI. Readers may know that CBC domestic programmes in English and French are carried by RCI, and at the time of writing, no decision had been reached as to whether short wave relays would continue. Nor had a decision been taken over the transmitter exchanges RCI operates with the BBC World Service, ORF Radio Austria, NHK Radio Japan and China Radio International

The BBC World Service is facing its own budgetary problems, with a reduction during 1996-97 in the money government provides for 'capital' spending (in other words new transmitters, studios, computers, building maintenance) and a likely cut

in 'revenue' spending in 1997-98 (staff costs, travel budgets, power, etc.). That means in theory it may not be able to afford to spend money to hire the Sackville transmitters it currently uses under the exchange agreement. The result could be far worse reception in North and Central America for World Service programmes



It seems there is no easy solution.

A Radio Canada International QSL card from 1988.

so my advice is listen while you still can. If there is any change in the grim outlook for the Montreal station, I'll let you know.

Schedule News

Now for schedule news. Radio Canada International is on the air to Europe in English at: 0500-0530 Mon-Fri on 6.05, 7.295 for Canadian forces in the former Yugoslavia; 1330-1400 daily on 15.315, 15.325, 17.82, 17.895 and 21.455; 1645-1700 Mon-Fri on 9.555, 11.935, 15.325, 17.82; 2000-2100 daily on 5.995, 7.235, 11.985, 13.65, 13.67, 15.15, 15.325, 17.82 and 2100-2130 daily on 5.995, 7.235, 11.69, 13.65, 13.67, 15.15, 15.325, 17.82MHz.

Channel Africa is on the air to sub-Saharan Africa in English at: 0258-0455 on 9.585 and 5.955; 0458-0555 on 11.90 and 7.185; 1458-1755 on 9.53 and 7.155 and 1558-1655 on 15.24MHz. Readers with Astra satellite equipment can also hear Channel Africa in studio quality via the World Radio Network relay at 1030UTC, and if you are lucky enough to be on holiday in South Africa, you can hear Channel Africa's programmes on the national English language f.m. network, SAFM, between 104 and

107MHz f.m.

Further north in the continent is Radio Omdurman in Sudan. The station operates on a variable 31 metre band frequency (try 9.00 or 9.025MHz) between 1700 and 1900, with French for an hour, followed by English for another 60 minutes

Radio Pakistan has extensive English language broadcasts beamed to Europe and Africa. Tune in at: 0800-0850 and 1100-1115 on 17.895, 15.47; 1600-1630 on 15.555, 13.59, 11.745, 11.57, 9.785 and 9.485 and 1700-1750 on 11.57 and 5.825MHz

The Voice of Indonesia in Jakarta is on the air to Europe on 9.525MHz between 1730 and 2100UTC, including English for an hour at 2000. Other languages include Spanish, German and French.

Radio Highlights

Highlights of programmes in the English service of Radio Netherlands during late January and February include Greenland on January 31 and February 7.

Greenland is considered by many to be the last frontier on the planet. populated mainly by Inuit hunters and fishermen (it's officially part of Europe

Maintenance being carried out at RCI's Sackville shortwave transmitting station.

under the protection of Denmark). Michele Emsting examines the political, economic and social evolution of the country during the past 20 years as it has attempted to determine the realism of self-rule, and looks at how reviving the traditional Inuit culture can help young people in Greenland face an uncertain future.

On February 14 you can hear Crossing the River by Feeling the Stones. In this program Ardi Bouwers examines the crisis in China's social security system as the country undergoes a radical transformation from socialism to capitalism.

On February 28, Helen Barrington looks at Hemp. She traces the history of this extraordinarily versatile fibre, from early uses like rope and textiles to modern high fashion clothing and believe it or not - protein-rich hempburgers. Tune in to find out more!

The English service is on the air to Europe daily at:1130-1325 on 7.19 and 6.045; 2130-2325 on 1386kHz m.w. (via Kaliningrad)

The Netherlands station is also heard on the World Radio Network daily at 1030, 1730 and 0030. You can contact Radio Netherlands by mail at PO Box 222, 1200 JG Hilversum, The Netherlands. Tel: +31 35 6724 222 or by FAX: +31 35 6724 239 or by E-mail at letters@rnw.nl

Listening to Radio Netherlands' Media Network recently I heard a report that the BBC World Service relay station in Hong Kong, used to send programmes into mainland China, will be taken to bits before the end of British awnership of the colony. The new Thailand relay station, at the moment being built, will take over the duty of beaming programmes from Bush House to China. The Thailand station should be operational towards the end of this year.

And that is all for this month. Let me know if you hear anything interesting on the broadcast bands, and I'll pass on the information to other readers. Good listening.

PACKET PANORAMA

Roger Cooke G3LDI has news of friends, news broadcasts, test successes and technical advancements at GB7LDI this month

have many 'phone and packet radio friends in the Pacific Northwest. One of the latest converts to the digital mode is Dave Snape VE7IM. Dave's 'conversion' is the result of a little 'bullying' and a visit to Jack Balfour VE7FMY.

Jack runs a very busy BBS about half a mile up the road from Dave, and we spend an interesting few hours with Jack. He has radios and computers in just about every room of his house, such is his enthusiasm!

Some enthusiasm must have rubbed off onto Dave who is shown together with Jack in Fig 1. The station shown is Jack's. I wish I could keep my station as tidy as this and I can confirm that it was not tidied just for the picture!

The computer systems and radios Jack has in use for packet operation are extensive. Try sending a message to Dave or Jack, I'm sure they would love to make more UK friends on the packet network.

Teledata News

The British Amateur Radio Teledata Group (BARTG) news is still being broadcast in RTTY mode, using the callsign GB2ATG. The schedule of GB2ATG is that transmissions are made during the first full week commencing monday each month as shown in Table 1.

The news is also posted to the UK packet network and to Packet Clusters. Items to look for, are messages to BARTG @ GBR. It's also available from the files area at GB7BBS and GB7MXM (in the C:\BARTG sub-directory).

For those on Internet but without RTTY, the news is also available on the Internet BARTG Web site: http://cs.nott.ac.uk/~ibx/BARTG/lt's also posted to a number of Internet news areas including:-info-hams@ucsd.eduuk,radio.amateur

The GB2ATG news Editor, Bob

Canning GOARF, likes items of interest for publication to reach him before the 25th of each month.

Contact him via packet as: GOARF @ GB7MAD.#24.GBR.EU, or QTHR, or E-mail as:

bcanning@kc3ltd.dircon.co.uk

EMC Test Success

Also from BARTG, is the proud announcement that their 'New Improved Multiterm' multi-mode data terminal unit has just passed the rigorous EMC testing in compliance with the EEC standard EN50082-1:1993

Tests were carried out by the York Electronics Centre at the University of York. They tested the unit for radiated immunity, immunity to electrostatic discharge and immunity to electrical fast transient bursts.

The tests involved frequencies up to 1000MHz with a field strength of up to 3V/m. Static discharges of up to 8KV, were applied to the unit under test in both 'air space' and 'full contact'.

The BARTG tell me it's believed to be the first instance of an amateur radio club having obtained compliance to the EMC tests. The EMC standard EN 50082-1/1993 applies to within the residential environment. Further details can be obtained by contacting: Ken Godwin GOPCA, 11 St Lukes Way, Allhallows, Kent, ME3 9PR. Tel: (01634) 271548.



Day	Time (local)	Freq. (MHz)	Mode
Monday	2000	3.584	RTTY AFSK
Tuesday	2000	3.584	PACTOOR FEC
Wednesday	2000	3.584	RTTY AFSK
Thursday	2000	3.584	AMTOR FEC
Friday	2000	3.584	RTTY FSK
Saturday	2000	3.584	AMTOR FSK
Sunday	1000	3.595	RTTY FSK



Dave Snape VE7IM (left) during his conversion to packet radio at the shack of Jack Balfour VE7FMY, Jack (right) always keeps his shack this tidy!

Baycom Project

The Baycom project, a simple and cheap computer based TNC, was published in a BARTG Journal. Sometimes however it's difficult to obtain information or documentation for Baycom in English.

A supplement, designed to get the newcomer up and running with the simple Baycom 2 or 3 chip board, has been written by Jim G4RGA. Jim is willing to supply it on disk if required as long as the usual mailer and postages are included.

The supplement is also in the CLIVE database and can be downloaded from there. Jim is GB7GUN.#45.GBR.EU or on E-mail as: jayemd@cix.compulink.co.uk

Easyterm For Windows

A copy of 'Easyterm for Windows' was recently sent to me from Mustafa Topukcu, 1B1AD. Written by John Henley W1EOR, Easyterm for Windows supports most of the

Times and

modes for

news

the GB2ATG

broadcasts.

major TNCs.

Unregistered users can have 100 free trials by using the serial number 999. After that, registration is necessary. The program has an impressive set of features and is well worth it. If anybody would like a copy of the program, then send me a formatted disk + disk mailer and return postage.

Satgate at GB7LDI

At long last, and after a series of catastrophes, the satellite gate (Satgate) is up and running at GB7LDI. Mail for MDLE, OC, AF now goes via UO-22.

My usual h.f. forwarding will still be maintained and also the server between GB7LDI and GB7LAN (in Lancaster). After running for a month or so (fingers crossed) all systems appear to be go!

Support for Satgate should be by either joining AMSAT, or making a donation towards the cost of building and launching the amateur satellites. Files are available giving further information at the Satgate.

There is also a tag-on message automatically added to mail imported from the satellite.

Members of AMSAT do not receive this message.

That's all for this time, 73 de Roger, G3LDI @ GB7LDI.#35.GBR.EU. Tel: (01503) 570278.

END

BARGAIN

Compiled by Zoë Shortland

For Sale

AR1000 hand-held scanner receiver, 8-600MHz (no gaps), 1000 memories with instruction manual, case, rechargeable batteries, in as new condition, £165. Eddystone 770R (scarce set), 19-165MHz, excellent condition, £135. Tel: Yorks (01482) 869682.

Bereavement forces electrical shop stock sale: Resistors, capacitors, c.r.t.s, transistors, tuners, hundreds of i.c.s, valves, valve characteristic meter, TV pattern generators, 1000s of manuals for TVs and radio's, etc. (Location Grimsby). Andrew, Tel: (01472) 603378 or Stetan 0181-947 2176.

Collins Trev. KWM2a inc. spare tubes and Mic MM1, £800. Collins wattmeter 302C-3, 2kW. £70. Daiwa active filter, AF-606K, £80. Kenpro rotator FR-400, £80. Walter, London. Tel: 0181-994 9982.

Cossor CDU150 solid state oscilloscope, dual channel, d.c. to 35MHz at 5mV/cm, 8 x 10cm display, delayed timebase with gated mode, photocopy of handbook. Tel: Southampton (01703) 454586.

Eddystone communications receiver type 40A, 130kHz to 30MHz, a.c./d.c. operation, a.m./s.s.b. level measuring with CISPR detector. £125. Scorpion 2m (144MHz) transverter, 28MHz I/P, 50W o/p, works with FT-101 series, spare QQVO-64-A and 7-element ZL Special, £80. Tim Hague G8GGP, Milton Keynes. Tel: (01908) 563600.

Electrical, test and laboratory equipment, OLP, some collectable. From estate of J. D. Cooper (medical research council, retired). Send s.a.e. for list to J. Hone, 43 Gwydir St., Cambridge.

FT-101ZD h.f. transceiver, £295. Lowe HF-125 receiver, £300. Icom 02E 2m (144MHz) transceiver, £120. Diamond SX200 s.w.r./power meter, £50. ZX Spectrum/Morse/RTTY software, £45. All good condition with extras. Tel: Stockport 0161-494 1817.

FT-790RI, £275 o.n.o. FT-101Z, £250. Drake R8E, £700. Datong AD370 outdoor active antenna, £40. Trio TS120V 100W h.f. mobile, £275 o.n.o. Zenith Trans-Oceanic portable valve m.w./s.w. 1953? vintage?, £150 o.n.o. Steve G7VFY, London. Tel: (0956) 544202.

Icom 551D (50MHz), exchange for Icom R7000 or sale for, £550. J. Nunes. Tel: 351-1-7577786 or FAX: 351-17577981.

Kenwood TR851E 70cm (430MHz) transceiver, all-mode, 25W or 5W, as new, with box and manual, £450. Tel: Exeter (01392) 74607.

Kenwood TS-830 with matching AT230 and MC50 desk mic., all as new, exchange 430 or mobile h.f. or, £600 o.n.o. Tel: Lowestoft (01502) 730523.

Netset PRO2032 base

scanner, frequency coverage 68-960 with gaps, four months old, still under guarantee, boxed, £115 o.n.o. Realistic DX200 short wave receiver, 0-30MHz, £90 o.n.o. Tel: Carlisle (01228) 595816.

Oscilloscope Gould Advance 05255 twin trace 15MHz, good working order, £65. Tel: Essex (01702) 522929.

Philips PF8s, two off, v.h.f. Pye PF70s, two off, v.h.f. Pye base TX/RX inc crystals for 2m (144MHz). 2m (144MHz) Pye RX all easy conversion to amateur, sell or swap Delta 1 or Reftec. A. Morphy G7UAD. Tel: Derbys 0115-930 8096.

Practical Wireless, copies missing shown, 1991 February, 1992 October, November, December, 1994 January, March, April, October, 1995 August. RadCom 1991, 1992 May, 1993, 1994, 1995, £10 o.n.o. plus postage. Vic, Comwall (01579) 348127.

Shack clearance: Yaesu FT-101 transceiver, nice condition, £225. KW Atlanta TX/RX with 80W output, pair 807 in p.a., £195. Marconi Electra RX internal power unit, S-meter, £195. 18 Set sender, £75. Tel: Cornwall (01872) 862291.

Signal generator, Murphy M-3, 100kHz to 60MHz. CW+400Hz MCW+400Hz a.f., size 330 x 250 x 210, weight 8kg, good working order/condition, mains operated, picture available, £25, delivery extra. HRO coils wanted, any range, any condition. E. F. C. Owen, 28 Chartfield Road, Reigate, Surrey RH2 7JZ.

Sony ICF-7600 receiver, excellent condition, box, manual, £90. Ham International Concorde II multi-mode 10m rig (prof. conversion plus authority), £75. Microset PC30 variable p.s.u., £75. Tel: Basildon (01268) 413598 after 6pm.

Tanberg R-R crossfield heavy duty series 3300X recorder with 12 tapes, £300 to clear. Motorola f.m. generator, type T1034C, 25-960MHz, £250. 110V auto avail. Bill Orpington on (01689) 839386 or write to: 16 Gillmans Road, Kent BR5 4LA.

TS-690S h.f./6m (50MHz) transceiver, auto a.t.u., s.s.b. and c. w. filters fitted. SP23, £1200. TR751E 2m (144MHz) all-mode 25W transceiver, v.g.c., £450. Sony PRO80 150kHz - 223MHz portable, all-mode receiver, £95. Terry G4OXD, Hitchin. Tel: (01462) 435248 after 6pm.

Wavemeter class D No. 1 MkII with manual, £15. Triplett 1632 signal generator WW2 100kHz to 120MHz, £30. Telequipment oscilloscope D54 DC-10MHz double beam, manual, £35. KW E-Zee match, £35. Argosy p.s.u., new, £30. E. Trowell, Kent. Tel: (01795) 873100.

Yaesu FRG-7700 receiver with memory, absolutely mint, boxed. £275. FRT-7700, £40. Pair, £300. FT-227RB, £160 o.n.o. GoldStar 286-40Mb base unit, £125. Compaq mono PC (suit Packet). £95. 10m f.m. rigs, hi-fi and junk. Tel: 0161-477 5303 about the above items or send s.a.e. for full lists to GOOZK, QTHR.

Yacsu FT-7 (1.8/3.5/7/1/4/28.5-29MHz) with hand mike, mobile bracket, handbook, very clean, delivered reasonable distance, £200. Walter G3ESP, QTHR. Tel: Pontefract (01977) 611229.

Yaesu FT-708R 70cm (430MHz) hand-held with speaker, mic., case and charger, £120. Ian, Walsall. Tel: (01922) 30668 after 5pm please.

Yaesu FT-ONE general coverage all modes solid state transceiver, memory board.

extra filters. Yaesu MH-1 mic., with up/down buttons, owners and service manuals, excellent condition, £735. K. Michaelson G3RDG, London. Tel: 0181-455 8831 anytime.

Wanted

AVO coil winder, anything considered. Also original head sets/mikes for No. 88 sets, complete set-up considered. Tel: Middlesex 0181-844 2173.

Eddystone receivers urgently required to complete collection, models 890 and 930 please. Also needed EC10, EB35, others considered. A few doubles for sale, please enquire. Peter Lepino, Surrey. Tel: (0374) 128170 anytime.

Hallicrafters S-36-A, preferably in full working order, complete, unmodified and in good condition, describe and state price, delivered to E. F. C. Owen, 28 Chartfield Road, Reigate, Surrey RH2 71Z.

Help! Have tried usual channels, does anyone have a Praktica PCL3 camera body? 1 can use it. G3EGC, QTHR. Tel: Bolton (01204) 301502.

KW107 antenna tuning unit, KW1000 linear, Racal, a.t.u., Racal l.f. adapter, cabinet for RA17, Racal valve transmitter, wattmeter, sensitive valve voltmeter with probes and spare UX valves for my HRO. Tel: Yorkshire (01482) 869682.

McElroy bug key, complete or not, could swap or pay reasonable price. Please help, I need key to use! John G4LGX, North Yorks. Tel: (01423) 567390 after 6pm.

Military communication gear, receivers, transmitters, etc., British, German, USA, will buy outright or have sets for exchange. Have complete, v.g.c., No. 17 Set for exchange. Spy sets wanted. Ben, Worcestershire. Tel: (01562) 743253.

Pick-up cartridge X3M (new or good used) with stylus ST8 (78/LP) or ST10 (LP/LP) for BSR mono record player. Walter Farrar, Pontefract. Tel: (01977) 611229.

Yaesu FM-24A speaker/mircophone to suit a Yaesu FT-208R hand-held with or without plug on the end, will pay post and packaging, etc. Good condition please. David Arnold GOBID, Bristol. Tel: (01934) 832719.

Yaesu SP901P speaker with lead, box and handbook, excellent external condition, no chipped or scratched paintwork, desperately required to complete Yaesu station, box not necessary if condition.
Dick Fixter GODIC, 18 Linley Drive, Boston, Lincs PE21 7EJ.

If you are selling equipment via 'Bargain Basement' it is in your interest to ensure cheques have been 'cleared' by the bank before parting with your equipment. If in doubt about cheque clearance times and bank fees for 'express' cheque clearance, or for returning un-paid ('bounced') cheques, you are advised to consult your hank

your bank.

When advertising equipment for sale, you should clearly state in your advert whether equipment is professionally built or 'home brewed' or modified. You are also advised to insure equipment against damage during transit (details available from the Post Office or carrier of your choice)

choice).
The Publishers of Practical Wireless also wish to point out that it is the responsibility of the buyer to ascertain the suitability of goods offered for purchase.

Write your advertisement clearly in BLOCK CAPITALS - up to a maximum of 30 words plus 12 words for your address - and send it together with your payment of £3.00 (cheques payable to PW Publishing Ltd.), or subscriber despatch label and corner flash to: Zoë Shortland, PW Bargain Basement, Arrowsmith Court, Station Approach, Broadstone, Oorset BH18 BPW.

Subscribers must include the despatch label bearing their address and subscription number to qualify for their free advert.

Adverts published on a firstcome, first-served basis, all queries to Zoë Shortland on (01202) 659910.

Advertisements from traders, or for equipment that is illegal to possess, use or which cannot be licensed in the UK, will not be accepted. No responsibility will be taken for errors.

Practical Wireless, March 1996

Classified Ads

To advertise on this page see booking form below.

Computer Software & Hardware

JVfax/SSTV, HamComm, PktMon. 9FD/25FD Tx/Rx Interface, programs, manuals, pictures. £28.50. SASE leaflets. G8SLB (QTHR). Tel: 0181 595-0823.

Miscellaneous

VALVE ENTHUSIASTS: Capacitors and other parts At attractive pricesI Ring for free list. Geoff Davies (Radio), Tel: (01788) 574774.

REMEMBER RADIO LUXEMBOURG, London, Caroline etc. Radio tapes from £2.20. Camradio, 70 Willow Way, Ampthill, Beds MK45 2SP.

Wanted

WANTED FOR CASH Valve or solid state communication receivers Pre-1980. Preferably working and in good condition. Non working sets considered also domestic valve radios. Items of Government surplus wireless equipment and obsolete test equipment. Pre-1965 wireless and audio components and accessories. Pre-1975 wireless and TV books and magazines. Also, most valves wanted for cash. Must be unused and boxed. CBS, 157 Dickson Road, Blackpool, FY1 2EU. Tel: (01253) 751858 or Fax: (01253) 302979.

DISCLAIMER

Some of the products offered for sale in advertisements in this magazine may have been obtained from abroad or from unauthorised sources. *Practical Wireless* advises readers contemplating mail order to enquire whether the products are suitable for use in the UK and have full after-sales back-up available.

The publishers of *Practical Wireless* wish to point out that it is the responsibility of readers to ascertain the legality or otherwise of items offered for sale by advertisers in this magazine.

For Sale

VINTAGE SERVICE DATA, circuits & manuals – for: HiFi, Military, Radio, Television & car radio up to the 1060's. Free brochure. Tudor Gwilliam-Rees, 50 Meddon Street, Bideford, North Devon EX39 2EQ.

TRANSCEIVER PRC 316 HF, AM, CW, 4 watts output last few. £105 including p&p. Various faulty P.R.C. 316 radios £40 each including p&p. Send SAE for latest list. C.P. Electrical, 56A Worcester Street, Wolverhampton WV2 4LL. Tel: (01902) 203115.

TECHNICAL MANUALS, AR88, CR100, R210, HR0. £5 each. Circuits £1.50. Hundreds available. SAE list. Bentley, 27 De Vere Gardens, Ilford, Essex IG1 3EB. Tel: 0181-554 6631.

JAPANESE GAAS-FET, RF power module, microwave TR's and devices for communication and industrial use. T.YOSHIHARA OSAKA 564, JAPAN, Cable: TYOSHIHARA SUITA. FAX: 816-338 3381.

GOING QRT, Engineer now disposing of equipment collection, all in A1 condition. Marconi TF317 suppressed Zero Voltmeter £35, AVO Model 7 £15, Heathkit RA1 RCVR £20, Airmec 314A Electronics Meter £25, BC221 Frequency Meter £20, Marconi TF 1020 Power Meter £50, AVO Minor with shunts £15, KW E-ZEE Match £70, Datstrom Audio Wattmeter £5, Advance SC3 Timer/Counter £10, Trio TR7200G 2m FM Transceiver plus PS5 PWR SUPP PLUS 30G EXT VFO £200, Power pack 300V 150MA £5, Marconi Sensitive Voltmeter TF2600 1mV to 300V £35, Marconi Millivoltmeter TF899 150 mV to 2V with RF probe £20, One dozen assorted moving coil instruments £5. G3PMD, QTHR or ring me on 01483 573688 (Guildford)

R.A.E. PAY AS YOU LEARN CORRESPONDENCE. £3 per lesson includes tuition. Ken Green, c. Eng., M.I.E.E. Chylean, Tintagel, Cornwall. Tel: 01840 212262.

HUGE SUPPLY OF RADIO SURPLUS COMMUNICATIONS EQUIPMENT base stations from £30, mobile AM & FM transceivers from £10, heavy duty power supplies. VHF & UHF aerials, all very cheap. Send SAE for list. SMC, PO Box17, Brierley Hill, West Midlands DY5 3WJ.

1936 VORTEXION AMPLIFIER 10 watt output P x 4's. New valves WB speaker, Garrard turntable. Tel: 01507 604472 (Louth)

SELLING BUYING P/EX G3RCQ. Cash waiting, large used equipment stocks changing daily.
Tel: 01708 374043 (Romford).

Shareware

issues of the magazine.

Whilst prices of goods shown in

advertisements are correct at the time of going to press, readers are advised to check both prices and availability of goods with the advertiser before ordering from non-current

SCIENTIFIC SHAREWARE

Discover the true wealth of PD and shareware for the PC. Since 1982 PDSL have supplied the best and latest programs covering all interests.

Business, Leisure, Engineering, CAD, DTP, Maths, Stats, Chemistry, Education, Electronics, Ham Radio, Esoteric, Medical, Raytracing, Programming & languages, Tools, Utilities, WP, Editors, Comms, Special applications, Esoteric, Novelty, Astronomy & hundreds more.

All software can be provided on floppy disc or CD RDM. Whatever your interested in we probably have. Send today for our PC Shareware reference guide. It runs to more than 250,000 words and is probably the most comprehensive catalogue currently available.

Send £2.50 (voucher provided refundable on first order) or Phone/FAX using Access/Visa/MC to:

PDSL, Winscombe House, Beacon Road, Crowborough, East Sussex TN6 1UL. Tel: (01892) 663298 FAX: (01892) 667473

RAE Video

RAE " THE VIDEO" The definitive learning aid for the exam! A full three hour VHS video based on the highly successful training course developed by Chris Budd G0LOJ.

This unbeatable package comes complete with a detailed course study booklet, packed with key learning points, facts and diagrams for instant reference and easy revision. Only £22.50 plus £2 post & packing or available to callers.

Send cheque or postal order to:

TRICORN MARKETING LTD 31 Berkeley Square, Bristol BS8 1HP, Tel: 0117-921 5390.

ORDER FORM FOR CLASSIFIED ADS PLEASE WRITE IN BLOCK CAPITALS

The prepaid rate for classified advertisements is 42 pence per word (minimum 12 words), box number 70p extra. Semi-display setting £13.90 per single column centimetre (minimum 2.5cm). Please add 17.5% VAT to the total. All cheques, postal orders, etc., to be made payable to the PW Publishing. Treasury notes should always be sent by registered post. Advertisements, together with remittance should be sent to the Classified Advertisement Dept., Practical Wireless, Arrowsmith Court, Station Approach, Broadstone, Dorset BH18 8PW. Tel: (01202) 659920, Fax: (01202) 659950

Advertisement Dept., Fractical Wheless, Amovision Court, Stati	of Approach, Divadstotte, Doiset Divid of 14. fel. (01202) 000320, fax. (01202) 000330
Please insert this advertisement in the	issue of Practical Wireless (if you do not specify an issue we
will insert it in the next available issue of PW) for	insertion/s. I enclose Cheque/P.O. for £
12 minimum, please add 17.5% VAT to total).	
Name:	
Address:	
nativities (Considerational Consideration Co	
Telephone No.:	
Box Number @ 70p: Tick if appropriate	
Category heading:	

Valves

VALVES GALORE Most valves available from stock. Otherwise obtained quickly. Please send SAE stating requirements or telephone. VALVE & ELECTRONIC SUPPLIES Chevet Books, 157 Dickson Road, Blackpool FY1 2EU. Tel: (01253) 751858 or Fax: (01253) 302979.

VALVES WANTED for cash; KT88, £48; PX4,PX25 £50. DA100 £90; EL34, £10: EL37, £9: CV4004, £5; ECC83 £3. Valves must be Mullard/GEC, West European to achieve the price. Ask for our free wanted list. Prompt and courteous service. Visitors by appointment only (we are a very busy Export Warehouse).

Billington Export Ltd. Billingshurst, West Sussex RH149EZ. Tel: (01403) 784961. Fax: (01403) 783519.

TOP PRICES PAID

for all your valves, tubes. semi-conductors and ICs.

Langrex Supplies Ltd., 1 Mayo Road, Croydon, Surrey CR0 2QP.

TEL: 0181-684 1166, FAX: 0181-684 3056.

Receivers

B.F.O. KITS Resolves single side-band on almost any radio, £16.49. H. CORRIGAN, 7 York Street, Avr KAS SAR.

Educational

COURSE FOR CITY AND GUILDS Radio Amateurs Examination. Pass this important examination and obtain your licence, with an RRC Home Study Course. For details of this and other courses (GCSE, career and professional examinations, etc) write or phone - THE RAPID RESULTS COLLEGE, DEPT JX116, Tuition London SW19 4DS. Tel: 0181-947 7272 House (9am-5pm) or use our 24hr Recordacall service 0181-946 1102 quoting JX300.

HEATHKIT EDUCATIONAL PRODUCTS UK DISTRIBUTOR/SPARES AND SERVICE CENTRE. Cedar Electronics. 12 Isbourne Way, Broadway Road, Winchcombe, Cheltenham. Glos. GL54 5NS. Tel: (01242) 602402.

R.A.E. Pay as you learn correspondence. £3 per lesson includes tuition. Ken Green, C Eng, M.I.E.E., Chylean, Tintagel, Cornwall. Tel: (01840) 212262.

ELECTRONICS VALVES & SEMICONDUCTORS

Phone for a most courteous quotation

081-743 0899 Fax: 081-749 3934

We are one of the largest stockists of valves etc, in the U.K.

COLOMOR (ELECTRONICS) LTD.

170 GOLDHAWK ROAD LONDON W12 8HJ

NORTH

Lower Manworthy **Dobles Lane** Holsworthy EX22 6JT

MAIL ORDER 01409 254941

Cables Connectors. Computer parts. New and secondhand equipment S.A.E. for list or phone for quote.

Aluminium Sections in stock. The Shop for the constructor





SERVICES

Queries:

Practical Wireless, PW Publishing Ltd., Arrowsmith Court. Station Approach, Broadstone, Dorset BH18 8PW.

We will always try to help readers having difficulties with Practical Wireless projects, but please note the following simple rules: 1: We cannot deal with technical queries over the telephone. 2: We cannot give advice on modifications either to our designs, to commercial radio, TV or electronic equipment. 3: All letters asking for advice must be accompanied by a stamped self-addressed envelope (or envelope plus IRCs for overseas

readers).

4: Make sure you describe the problem adequately, with as much detail as you can possibly supply. 5: Only one problem per letter please.

Back Numbers

Limited stocks of many issues of PW for past years are available at £2.30 each including post and packing. If the issue you want is not available, we can photocopy a specific article at a cost of £1.50 per article or part of article.

Over the years, PW has reviewed many items of radio related equipment. A list of all the available reviews and their cost can be obtained from the Editorial Offices at

Arrowsmith Court, Station Approach, Broadstone, Dorset BH18 8PW for a large stamped self-addressed envelope.

Binders

PW can provide a choice of binders for readers' use. Plain blue binders are available, each holding 12 issues of any similar A4 format magazine. Alternatively, blue binders embossed with the PW logo in silver can be supplied. The price for either type of binder is £5.50 each (£1 P&P for one, £2 for two or more). Send all orders to PW Publishing Ltd., FREEPOST, Arrowsmith Court, Station Approach, Broadstone, Dorset BH18 8PW.

Constructional **Projects**

Components for PW projects are usually readily available from component suppliers. For unusual or specialised components, a source or sources will be quoted.

Mail Order

All items from PW are available Mail Order, either by post or using the 24hr Mail Order Hotline (01202) 659930. Payment should be by cheque, postal order, money order or credit card (Mastercard and Visa only). All payments must be in sterling and overseas orders must be drawn on a London Clearing Bank.

ORDER FORM

FOR AL'S MAIL ORDER PURCHASES IN PRACTICAL WIRELESS

MUBSICAPTION RATES ARE HEAVENTIL THE APRIL ISSUE

vnew your subscription now and save EEEs

SUBSCRIPTIONS PRACTICAL WIRELESS - 1 YEAR	
☐ £22.00 (UK) ☐ £25.00 (Europe) ☐ \$45* (USA) ☐ £27.00	(Rest of World)
SPECIAL JOINT SUBSCRIPTION WITH SHOI MAGAZINE (1 YEAR)	
□ £42.00 (UK) □ £47.00 (Europe) □ \$80° (USA) □ £51.00 * \$ cheques only please.	
Please start my subscription with the	ISSUE.
BINDERS Please send me PW Binder(s)	
@ £5.50 each	£
Postal Charges: £1 for one, £2 for two or more (UK). £2 per binder (overseas surface).	
BOOKS	
☐ Please send me the following book/s,	
	£
*	£
······································	£
	£
	£
	£
Postal Charges: £1 for one, £2 for two or more (UK). £2 per Book (overseas surface).	
NEW FASTER NEXT DAY SERVICE (UK:M	AINLAND ONLY)
£4 per parcel (orders must be placed by 12	noon).
GRAND TOTAL	£

Now fill in your name and address

We have re-designed our Order Form to accommodate the new Cardcharge service for Subscribers. This enables Subscribers to save a lot of hassle by using their credit card to pay for their subscription on an automatic annual renewal basis. To take advantage of this service complete the special Cardcharge form at the foot of this page and we will take care of the rest.

by F O a	etween the hours of 9.00am - 5.00pm Outside these hours our order will be recorded on an answering machine. AX ORDERS TAKEN ON (01202) 659950 In please fill in the details ticking the relevant boxes, a photocopy will be cceptable to save you cutting your beloved copy! TO: PW Publishing Ltd., FREEPOST, Arrowsmith Court, Station Approach, Broadstone, Dorset BH18 8PW.
Г	PAYMENT DETAILS
ı	Name
ı	Address
ı	
ı	Telephone No
ı	I enclose cheque/PO (Payable to PW Publishing Ltd.) ₤ \$
ı	Or Charge to my Access/Visa Card the amount of \$
ı	Card No.
ı	Valid fromto
ı	SignatureTel:
ı	Orders are normally despatched by return of post but please allow 28 days for delivery. Prices correct at time of going to press. Please note: all payments must be made in Sterling.
	CREDIT CARD ORDERS TAKEN ON (01202) 659930 FAX ORDERS TAKEN ON (01202) 659950

Use this part of the Order form only if you want to use Cardcharge to pay for your subscription. If you want to take out a subscription, or order other items and want to pay by conventional methods, please use the main part of the Order Form.

CARDCHARGE A	UTHORITY	(for subscriptions	only)
--------------	----------	--------------------	-------

l authorise you, until further notice in writing, to charge my unspecified amounts in respect of	card
as and when they become due Visa/MasterCard account number Expiry date	
Name (as on credit card)	Merchant reference: 6940936
Postcode	Signature Date
This authority may be cancelled by writing to F	W Publishing Ltd. at any time.







TO ORDER: PLEASE USE THE ORDER FORM ON PAGE 78 OR TELEPHONE THE CREDIT CARD HOTLINE ON (01202) 659930 (24 HOURS)

LISTENING GUIDES

Airband

AIR BAND RADIO HANDBOOK 5th Edition

Dayld J. Smith

Air band radio listening enables you to listen-in on the conversations between aircraft and those on the ground who control them, and is an increasingly popular and lascinating hobby. A new chapter on military air band has been added. The aufhor, an air traffic controller, explains more about this listening hobby.

190 pages. \$8,99

AIR & METEO CODE MANUAL 14th Edition

Joeg Klingenius:

Joeg Klingenius:

Obtailed descriptions of the World Meteorological Organisation Global Telecommunication System operating FAX and RTTY meleo stations, and its message format with decoding examples. Also detailed description of the Aeronaudical Fleet Telecommunication Network amongst others.

358 pages. \$20.00

AIRWAVES 95

The Complete HF/MHF/MHF Aviation Frequency Directory
Much of the more obscure (especially military) information is made accessible in
this volume. Not only are facilities/activities listed, giving their frequencies, but also
there are reverse lists - when the frequency is known, the allocated user can be
found.

Airways sectors are listed so much more clearly than in the Supplements. The main transponder code groups are included. In fact, the book covers all the way from hif. up to u.h.f. 100 pages £7.95

AIRWAVES EUROPE

This spirally bound book is published in a similar format to Airwaves 95 and contains over 5000 avaidant frequencies. There are v.h.f./u.h.f. civil and military airband frequencies given for 38 countries and their dependencies in east and west Europe. A must for airband enthusiasts both in the UK and Europe. 124 pages. 59.50.

CALLSIGN 96

The Civil & Military Aviation Callsign Directory
Intended for the aircraft and radio enthusiast to use as a stand alone reference, or as
a partner to Ainwaves 95. Over 5300 military and 3000 civil callsigns are covered in

108 pages, £8.50

FLIGHT ROUTINGS 1995

Compiled by T.I. & S.J. Williams
This guide was produced with the sole aim of assisting airband listeners to quickly
find details of a flight, once they have identified an aircraft's callsign, Identifies
the flights of airlines, schedule, charter, pargo and mail, to and from the UK and Eire and overflights between Europe and America. 140 panes, \$6.50

HIGH IN THE SKY

HIGH IN THE SKY

Davis Barker & McKenzie

This new edition comprises ten sections. The first seven sections are an introduction of radios, antenna and radio communications, information about airways, sections covering whit and full seconducted communications, and a brief look at ACARS. The majority of the book is taken-up by section eight, which lists and by registration). The 9th section is devoted to Seltatils used by executive jets, those are separate, since these Seltatils are not always fixed. Mostly re-written this volume contains the all-important frequency listings for the aeronautical networks, airlines, the military and the commercial networks. 166 pages, £6.95

THE AIRBAND JARGON BOOK

Ron Swindsume
Designed to give the newcomer some guidance on what to expect from Airband and now to extract the most from listening to ft.

This guide is essential reading for those not involved in the aviation industry. It gives a valuable insight to many aspects of aviation. Explained are the principles of Arband recognion, aircraft instrumentation, radio services, weather navigation, etc. and air traffic control, to list but a lew. Read this book and you could well be hondered.

72 pages £6 95

UNDERSTANOING ACARS 2nd Edition

Aircraft Communications Addressing and Reporting System Ed Flynn

Here is the Information you need to understand and decode the Aircraft Communications Addressing and Reporting System, officerwise known as ACARS. Deals with the equipment needed as well as message format and type. 80 pages, £9.95

WORLDWIDE AERONAUTICAL COMMUNICATIONS FREQUENCY DIRECTORY 2nd Edition

Robert E. Evans

This book covers aeronautical radio communications, voice and digital, within the rms cook covers aprincultical radio communications, voice and digital, within the range of hit, and whitful hit inequency bends. Commercial, military and paramilitary operations are included. Divided into logical sections, it provides useful infomation and frequencies on almost anything and everything alroand.

260 pages. £19.95

WDRLDWIDE AERONAUTICAL HF RADID HANDBOOK

Martyn R. Cooke
This book lists high frequencies used by aircraft and aeronautical ground stations. It's divided into sections,

Military, Clvil, etc. and is designed for use by those who have previous little knowledge of h.f. communications as well as those who are already Thooled. knowledge of h.f. 124 pages £6.95

Broadcast

A GUIDE TO THE WORLD'S BADIO STATIONS RP355

Peter Shore
As in 'Broadcast Round-up', his column In PW, Peter Shore has fald this book out in world areas, providing the listener with a reference work designed to guide around the ever-more complex radio bands. There are sections covering English language transmissions, programmes for Divers and s.w.l.s. Along with sections on European medium wave and UK Lm. stations. 266 pages, £5.95

POP WENT THE PIRATES

A very comprensensive history of Pirate Radio, Thanks to Pop Went The Pirates the whole era of people seeking to provide a popular affernative radio service, under quite considerable opposition, wrill be remembered. I don't suppose we will ever see or hear the like of it again. £15,95

RADIO LISTENERS GUIDE 1996

Clive Woodyear This is the eighth edition of this radio listener's guide, Simpleinto some eigent econom or may radio instead guide, simple-to-use maps and charts show the frequencies for radio stations in the UK. Organised so that the various station types are listed separately, the maps are useful for the travelling listener. Articles included in the guide discuss v.h.f. aerials, RIOS, the Radio Authority and developments from Blaupunkt. 81 pages. £3 95



Datamodes

GUIDE TO FAX RADIO STATIONS

GUILLE 10.1.

Sin Edition

Joerg Klingenfuss

The new edition of this super reference book covers the world's facsimile stations,

The new edition of this super reference book covers the world's facsimile stations,

The new edition of this super reference book covers the world's facsimile stations,

The new edition of this super reference book covers the world's facsimile stations,

The new edition of this super reference book covers the world's facsimile stations,

The new edition of this super reference book covers the world's facsimile stations,

The new edition of this super reference book covers the world's facsimile stations,

The new edition of this super reference book covers the world's facsimile stations,

The new edition of this super reference book covers the world's facsimile stations,

The new edition of this super reference book covers the world's facsimile stations,

The new edition of this super reference book covers the world's facsimile stations,

The new edition of this super reference book covers the world's facsimile stations,

The new edition of this super reference book covers the world's facsimile stations,

The new edition of this super reference book covers the world's facsimile stations,

The new edition of this super reference book covers the world's facsimile stations,

The new edition of this super reference book covers the world's facsimile stations,

The new edition of this super reference book covers the world's facsimile stations,

The new edition of this super reference book covers the world's facsimile stations,

The new edition of this super reference book covers the world's facsimile stations,

The new edition of this super reference book covers the world's facsimile stations,

The new edition of this super reference book covers the world's facsimile stations,

The new edition of this super reference book covers the world's facsimile stations,

The new edition of this super reference book covers the world's facsimile stations,

The new edition of this super reference book

GUIDE TO LITH ITY STATIONS

Joerg Klingentuss

Joerg kindentiss. There are 11800 changes since the 10th edition, 534 pages, £35,000.

POCKET GUIDE TO RTTY AND FAX STATIONS

A handy reference book listing RTTY and FAX stations, together with modes and other essential Information. The listing is in ascending frequency order, from 1.6 to

26.8MHz. 57 pages. £3.95

RADIOTELETYPE CODE MANUAL 13th Edition

Joerg Klingenfuss
This book gives detailed descriptions of the characteristics of telegraph
transmission on stord waves, with all commercial modulation types including voice
frequency telegraphy and comprehensive information on all RTTY systems and c.w.
alphabets.
96 pages. £14.00


Frequency Guides

1996 Super Frequency List

Josep Kingenhuss
This new CD-ROM has been designed for use with IBM PCs or clones running
Windows 3.1. The CD-ROM toomes complete with its own viewing software and
includes 14000 frequencials that have been extracted from the Klingenhuss Guide to
Utility Stations. This frequency itsling is supplemented by 1000 abbreviations and
1200 formerly active frequencies. As this list was last updated in January 95 it's
well up-to-date. £25.00

PASSPORT TO WORLD BAND RADIO 1996

This book gives you the information to explore and enjoy the world of broadcast band listening. It includes features on different international radio stations, receiver reviews and advice as well as the hours and language of broadcast stations by



The books listed have been selected as being of special interest to our readers. They are supplied direct to your door. Many titles are overseas in origin.

frequency. The "blue pages" provide a channel-to-channel guide to world band schedules, 528 pages, £14.50.

SHORT WAVE INTERNATIONAL FREQUENCY HANDBOOK

This book contains a comprehensive frequency listing covering 400kHz - 30MHz and is packed with everything from the basics of short wave listening to explaining FAX and RTTY. In this updated version there are many new broadcast and utility 188 pages. £12.95

UK SCANNING DIRECTORY 4th Edition

This spiral bound book lists over 20000 UK spot frequencies from 25MHz to 1,56Hz. Articles on scanning in the UK. 335 pages. £17.50

WORLD RADIO TV HANDBOOK 1996 (50th Anniversary Issue)

Country-by-country fishing all w, m.w. & s.w. broadcast and TV stations. Receiver test reports, English language broadcasts. The s.w.l.'s 'bible'. 608 pages. £17.95

EAVESOROPPING ON THE BRITISH MILITARY

Michael Carnon For the very first litme a book has been published showing how to monitor British Military communications. All you needls a short wave receiver, lots of time and patience, and this secret world will open up to you, providing many hours of enjoyment. Also included is the largest British military callsign list ever to be published. 166 pages. £17.50

THE COMPLETE SHORT WAVE LISTENER'S HANDBOOK 4th Edition

Aut Cutton
Hank Bennett, Harry Helms & David Hardy
This book is a comprehensive guide to the basics of short wave listening.
Everything you need to get started as an s.w.l. is explained in a clear and easily
understood manner. Receivers, antennas, frequencies, propagation, O-codes, etc.
are all covered. 321 pages. £17.95

SHORT WAVE COMMUNICATIONS

Peter Rouse GUTOKD

Covers a very wide area and so provides an ideal introduction to the hobby of radio comms. International frequency (Istings for aviation, marine, military, space launches, search and rescue, etc. Chapters on basic radio propagation, how to work your radio and what the controls do, antennas and band plans. 187 pages, \$4.50

SHORTWAVE MARITIME COMMUNICATIONS

B. E. Richardson
Laid out with both the beginner and well-seasoned marftime Lab cut with born the beginner and well-seasoned maintime radio enthusest in mind this book provies the most accurate and detailed information in an easy-to-use format. In addition to the two substantial frequency lists provided there is information on all the various communication modes used by ships today.

195 pages. £16.50.



Satellite

AN INTRODUCTION TO AMATEUR COMMUNICATIONS SATELLITES

BP290. A. Pickard This book describes several currently available systems, their connection to an appropriate computer and how they can be operated with suitable software. The results of decoding signals containing such information as telemetry data and weather pictures are demonstrated. 102 pages. £3 95

AN INTRODUCTION TO SATELLITE COMMUNICATIONS BP326

A. Wilson

A simple, (with the minimum of mathematics) beginner's book covering satellite communications in a practical way, II provides a handy basic reference source on this complex subject and is aimed at up-dating someone who is familiar with radio communications, 230 pages, £5.95

ARRL SATELLITE ANTHOLOGY

The best from the Amateur Satellite News column and articles out of 31 issues of QST have been gathered together in this book. The latest information on QSCARs 9 through 13 as well as the RS satellites is included. Operation on Phase 3 satellites (QSCAR 10 and 13) is covered in detail. 97 pages. £5.95

NEWNES GUIOE TO SATELLITE TV

Derek Stephenson
This book, the 3rd edition, is a hard bound volume, printed on high quality paper.
The author is a satellite repair and installation engineer and the book covers all information needed by the installation engineer, the hobbyist and the service engineer to understand the theoretical and practical aspects of satellite reception with dish installation and how to trouble-shoot when picture quality is not up to anticipated reception. Mathematics has been kept to a minimum. 371 pages, £18.95

SATELLITE EXPERIMENTER'S HANDBOOK 2nd Edition

Martin Davidoll K2UBC
The book is divided into four main sections - History, Getling Started, Technical Topics and Appendices. It provides information on spacecraft built by, and for, radio analeurs. In addition, it discusses weather, TV-broadcast and other salellites of interest to amateurs. 313 pages. £14.50

SATELLITE TELEVISION

A layman's guide
Peter Pearson
Plclures from space, that's what satellite television is all about. Orbiting satellites,
35000km high, receive TV signals from stations on the earth and re-transmit them
back again, This book explains all you need to know to set up your own satellite TV
terminal at home, dish and accessories, cable and fumer.

73 pages £1 00

SATELLITE TELEVISION INSTALLATION GUIDE

A practical guide to satellite felevision. Detailed guide-lines on installing and aligning dishes based on practical experience. $76\,\mathrm{pages}$, £15.00

WEATHER SATELLITE HANDBOOK

5th Edition
Dr Ralph E Taggart WBBDQT
This book explains all about weather satellites, how they work and how you can
receive and decode their signals to provide the fascinating pictures of the world's
weather. Plently of circuit diagrams and satellite predicting programs.

WRTH SATELLITE BROADCASTING GUIDE

White Ship and Kuperus This brand new publication, written by one of the experts from the respected World Radio TV Handbook, will be a great help to everyone interested in the world of satellite radio and television. Featuring over 300 pictures and graphics. All the information you need to know about installing your own satellite system. 366 pages. £15.95

Scanning

AN INTRODUCTION TO SCANNERS AND SCANNING BP311

I.D. Poole This book is ideal for anyone wanting to know what scanning is, and how it works. There are also chapters on radio in general, covering antennas, radio waves and how they travel, types of transmissions, broadcasting and amateur radio. All In all a superb starter book. 152 pages, £4.95

SCANNER BUSTERS

D.C. Poole

This guide to the methodology of beating the electronic ban on Scanning, deals with the subject of scarmbling and encryption systems. The author explains in simple terms how print, works, the new digital cellular radio telephone systems, spread spectrum, irrequency hopping and emergency services communication. How to get more from your scanner and its of frequencies to listen to are also covered. It is a great reference for both new scanner owners and veterans alike.

64 pages. £4.95

SCANNERS 2 INTERNATIONAL

Peter Rouse GUIDKD
The companion book to the best selling Scanners provides even more information on the use of v.h.l. and u.h.f. communications bands it gives details on how to construct accessories to improve the performance of scanning equipment. The book is international in its scope and contains frequency allocations for all three ITU regions, including country-by-country variations 261 pages £9.95

SCANNERS 3 PUTTING SCANNERS INTO PRACTICE. New Edition 4th Revision

Peler Rouse

This is the fourth revised and completely undated edition of Scargers, the complete rins is the fourm revises and complicities updated edition of occanives, the complied with full if raid listeners' guide and contains everything you need to know to put your scanner to better use. There is vasily more information than ever before on frequency listing, in particular actual frequencies used by coastal stations, alrifelds and emergency services. Also for the first time hil. (short wave) bands, as many scanners now cover these frequencies.

271 pages, £9.95

SCANNING SECRETS

water Flattus.

The mysteries of monitoring explained. Advice on buying and operating your scanner. Where to listen and how to gather obscure frequencies. The myths and folklore exposed. All the information need to unlock the potential of your scanner.

AMATEUR RADIO

Antennas & Transmission Lines

25 SIMPLE AMATEUR BAND AERIALS BP125

63 pages £1,95

25 SIMPLE INDOOR AND WINDOW AERIALS BP136

50 pages £1.75

25 SIMPLE SHORT WAVE BROADCAST BAND AERIALS BP132

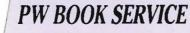
63 pages. £1 95

25 SIMPLE TROPICAL AND MW BAND AERIALS BP145.

54 pages £1.75

AERIAL PROJECTS BP105

Practical designs including active, loop and ferrite antennas plus accessory units 96 pages, \$2.50





Internet orders: bookstore@awaub.demon.co.uk

ALL ABOUT VERTCAL ANTENNAS

W.I. Orr WeSAI & S. D. Cowan W2LX.
W.I. Orr WeSAI & S. D. Cowan W2LX.
Covers the theory, design and construction operation of vertical antennas. How to use your tower as a vertical antenna and compact vertical designs for restricted locations. All about leading coils and a.t.u.s..
192 pages. 18.50

ANTENNA EXPERIMENTER'S GUIDE

Peter Dodd GaLDD

Although written for radio amateurs, this book will be of interest to anyone who enjoys experimenting with antennas. You only need awry basic knowledge of radio & electronics to get the most from this book. Chapters include details on measuring resonance, impedance, field strength and performance, mats and materials and experimental antennas. 200 pages £8.90

ANTENNA IMPEDANCE MATCHING (ARRL)

Willred N. Caron
Proper Impedance matching of an antenna to a transmission line is of concern to antenna engineers and to every radio amaleur. A properly matched antenna as the lermination for a line minimizes feed-line losses. Power can be fed to such a line without the need for a matching network at the line input. There is no mystique Involved in designing even the most complex multi-element networks for broadband coverage 195 pages £14.50

ANTENNAS AND TECHNIQUES FOR LOW-BAND DXING (ARRL)

John Devoldere ON4UN

This unusual book will be of particular interest to 1.8, 3.5 and 7MHz operators as it's packed with information on antennas and operating tips for 'Top Band to Forty' fans. There are chapters on low band propagation, operating behinques, equipment and for the computer minded there's a chapter on newly-available low band

393 pages £14.50

ANTENNAS FOR VHF AND UHF BP301

I. D. Pools
Antennas are a very important part of any receiver or transmitter and in this book
the author gives a general background to antenna operation as well as describing
antennas that are suitable for v.h.t. and u.h.f. operation. Chapters include Basic
Concepts, Feeders, The Dipole, Aerial Measurements and Practical Aspects. There
is something of use for everyone with an interest in antennas in this book.
104 pages. £4.95

ARRL ANTENNA BOOK 17th Edition

This volume now in its 17th edition contains essential information regarding propagation and constructional details of just about every type of anienna known to man. Included is a 3.5° diskelte contain in PC programs for Yagi analysis, propagation lorecasting, itansmission line analysis and others. A definite must 732 pages. £19 95

ARRL ANTENNA COMPENDIUM Volume One

Fascinating and hitherto unpublished material, Among the topics discussed are quads and loops, log periodic arrays, beam and multi-band antennas, verticals and reduced size antennas. 175 pages: £9.50

ARRL ANTENNA COMPENDIUM Volume Two

Because anlennas are a topic of great interest among radio amateurs, ARRL HQ continues to receive many more papers on the subject than can possibly be published in COST finose papers are collected in this volume.

20 pages 93-50

ARRL ANTENNA COMPENDIUM Volume Three

Edited by Jerry Hall K11D.

As the title suggests, this book is the third in the continuing series on practical antennas, theory and accessories produced by the ARRL. The book reflects the tremendous interest and activity in antenna work, and provides a further selection of antennas and related projects you can build.

236 pages 19.50

ARRL ANTENNA COMPENDIUM Volume Four

The fourth volume in the ever popular series contains 38 previously unpublished articles, covering a wide range of antenna related topics - all the way from the maths intensive, heavyweight discussions to lun antennas for specific purposes, such as a balloon supported Field Day loop. For the first time in the series there is a disk included with the book, which contains source data used to model many of the antennas. In short, there's something for with offer every address architecture.

virtually every aptenna enthusias! 204 pages, £14.50

BEAM ANTENNA HANDBOOK

W. I. Dir WSSAI 8.S.D. Cowan W2LX.
Design, construction, adjustment and installation of h.l. beam antennas. The information this book contains has been compiled from the data obtained in experiments conducted by the authors, and from information provided by scientists and engineers working on commercial and military antenna ranges.

268 pages. \$8.50

BUILD YOUR OWN SHORTWAVE ANTENNAS 2nd Edition

Andrew Yoder
This practical handbook puts at your fingertips the information you need to build your own short wave antennas. Clear diagrams and photographs show how to construct a variety of inexpensive antennas and masts 208 pages £14.95

CUBICAL OUAD ANTENNAS 3rd Edition

William Drr W6SAI and Stuart Cowan W2LX.

Sub-titled "How To Build And Adjust Quads" this book has been rewritten and brought up to date again. The theory of how quad antennas work in easy digestable form. See how to make quad antennas for bands between 10 and 50MHz.

EXPERIMENTAL ANTENNA TOPICS BP278

H. C. Wright Experimenting with antennas is a great way to learn. With this author's approach it's

atso informative and enjoyable 70 pages, £3.50

G-ORP CLUB ANTENNA HANDBOOK

Grunn LLUB ANTENNA HANDBUUK
Compiled and edited by P. Linsley G3PDL & T. Nicholson KA9WRVGWOLNO.
This book is a collection of antenna and related circuits taken from Sprat, the GQRP Club's journal. Although most of the circuits are aimed at the fow-power
traternity, many of the intersenting projects are also useful for general usely
lineaded as a lext book, but offers practical and proven circuits. 155 pages. £6.90

HF ANTENNA COLLECTION (RSGB)

Edited by Envini David 64.01
This book contains a collection of useful, and Interesting h.f. antenna articles, first published in the RSGBs *Radio Communication* magazine, between 1968 and 1989, along with other useful information on ancillary topics such as feeders, tuners, batuns, testing and mechanics for the amenna builder, 233 pages. £10.99

HF ANTENNAS FOR ALL LOCATIONS (RSGB)

Les Morron G6XN

This book provides a reference source for all h.l. antenna work, whether it be for lixed, mobile or using test equipment. In effect it is a manual on antenna work, with useful tips, projects and ideas, 322 pages, £13.99

MORE OUT OF THIN AIR (PWP)

More OUT Of Thin Air has been revised, rewritten and updated from the original Dut of Thin Air his new edition is a compendium of antenna theory, design and construction and contains plenty for the antenna enthusiast to erjoy, Articles included are, Stim Jim Ventcal Antenna for 144MHz, A five-element Beam Antenna for 70MHz, Antenna lobas for the Novice and CSBEX 16-element Beam Antenna to name a few 112 pages, 16.95



INTRODUCTION TO ANTENNA THEORY BP198

H C. Wright This book deals with the basic concepts relevant to receiving and transmitting antennas, with emphasis on the mechanics and minimal use of mathematics. Lots of diagrams help with the understanding of the subjects dealt with. Chapters include information on efficiency, Impedance, parasitic elements and a variety of different aniennas. 86 pages, £2.95

PRACTICAL ANTENNAS FOR NOVICES

John Heys G3BDQ in this guide, written especially for newly qualified holders of the UK novice licence, John Heys describes in detail how to build simple but efficient antennas for each of the Novice bands up to 43MHz, as well as useful ancillary equipment onersure that they are working correctly a Complete chapter is devated to the safety and common-sense aspects of installing and using a transmitting antenna. looking for easy-to-build antenna systems that really work. 52 pages, £5.99 This book will be invaluable not only to Novices, but also to any beginning amaleur

PRACTICAL ANTENNA HANDBOOK 2nd Edition

Joseph J. Carr

As the name suggests, this book offers a practical guide at everything to do with antennas, from h.f. to microweves, it also has sections on propagation, transmission lines, antenna fundamentals and a helphi introduction to radio broadcasting and communication. The book nearly balances a practical approach with the minimum of mathematics, good diagrams and a lively text.

437 pages, £23.95

PRACTICAL WIRE ANTENNAS RSGB

John Heys G3800
Many radio enthusiasts have to be content with wire antennas. John Heys' practical approach to wire antennas provides plenty of ideas and projects to help get the best out of a simple system. A helpful book, and good reference source. 100 pages, £8.50

RADIO AMATEUR ANTENNA HANDBOOK

W. I. Dr. W5SAL & S. D. Cowan W2LX Yagi, Quad, Quagi and LPY beam antennas as well as vertical, horizontal and sloper antennas are covered in this useful book. How to judge the best location, DX antenna height, ground loss and radials. 188 pages. £8.50

RECEIVING ANTENNA HANDBOOK

Joe Lat?

Your receiver is only as good as your antenna. This book is a complete guide to high performance receiving antennas. It is a comprehensive examination of antennas interced specifically for receiving purposes. An essential addition to your technical library, the listeners' antenna bible.

189 Pages. £17.50

SIMPLE, LOW-COST WIRE ANTENNAS FOR RADIO AMATEURS

W. L. Drr W6SAL& S. D. Cowan W2LX

Yet for woods a Science Service of the Community of the C

W1FB'S ANTENNA NOTEBOOK (ARRL)

Doug DeMaw W1FB

Doug Devidaw MTHS
This boke provides lots of designs, In simple and easy to read terms, for simple wire and futning antennas. All drawings are large and clear making construction much easter. There is no high-level maithmagics in this book, just simple equations only when necessary to calculate the length of an antenna element or its matching

123 pages, £6.95

YAGI ANTENNA DESIGN

Dr James L. Lawson WZPV
This book is a polished and expanded version of a series of articles first published In Ham Radio following on from a series of lectures by the author, who was well-known as the expert on Yagi design. Chapters include simple Yagi antennas, loop antennas, effect of ground, stacking and practical antenna design. 210 pages £10.95

Beginners (inc RAE)

AMATEUR RADIO FOR BEGINNERS (RSGB)

An ideal book for the absolute beginner to the amateur radio hobby. Well Illustrated and an interesting read, 65 Pages £3.50

AN INTRODUCTION TO AMATEUR RADIO BP257

This book gives the newcomer a comprehensive and easy to understand quide teur radio. Topics include operating procedures, jargon, propa

AN INTROOUCTION TO THE ELECTROMAGNETIC WAVE BP315

r.A. virison This little book deals effectively with a difficult abstract subject - the Invisible electromagnetic wave. Airned at the beginner, the book with its basic approach to electromagnetics, antennas, waves, propagallion and constraints is a good starting point, complete very simple but clear diagrams and the minimum of mathematics. 122 pages, 24.95.

THE BEGINNER'S HANDBOOK OF AMATEUR RADIO 3rd Edition

Clay Laster WSZPV
This book is a good practical introduction to amateur radio, A variety of constructional projects are included to give the beginner experience in designing and building an amateur radio station. Even includes valves.

386 pages \$17.55

ELECTRONICS SIMPLIFIEO - CRYSTAL SET CONSTRUCTION BP92

E.A. Witson
Especially written for those who wish to take part in basic radio building. All the sets in the book are old designs updated with modern components, it is designed for all ages upwards from the day when one can read intelligently and handle simple tools. 72 pages. £1.75

ETI BOOK OF ELECTRONICS

Dave Bradshow
Published in association with Electronics Today International magazine, this book is both a theoretical and practical introduction to electronics. In clearly repolars the theory and principals of electronics and each chapter includes a project for the beginer to make. The projects a loudspeaker divider, continuity tester, brown-out alarm, freezing alarm, mini-amplifler and burglar alarm. 208 pages 150.

HOW TO PASS THE RADID AMATEURS' EXAMINATION (RSGB)

live Smith G4FZH and George Benbow G3HB

The background to multiple choice exams and how to study for them with sample RAE paper for practice plus maths revision and how to study for the exam. The majority of this book is given to sample examination papers so that candidates can familiarise themselves with the examination and assess their ability.

THE RADIO AMATEURS' QUESTION & ANSWER REFERENCE MANUAL Fifth Edition

Ray Petri GOOAT

hay rein JOUAH.

This book has proved itself over four editions and now appears with many updates and innovations in its long awaited fifth edition, Ideal for the class or independent RAE student, it has over 12:00 examples of the multiple choice examination questions, an excellent data reference section and an important and useful guide on using electronic calculators. £13.95

RAE MANUAL (RSGB)

G.L. Benbow G3HB
The latest edition of the standard aid to studying for the Radio Amateurs' Examination. Updated to cover the latest revisions to the syllabus. Takes the candidate step-by-step through the course. 127 pages. £7.99

RAE REVISION NOTES (RSGB)

G.1. Benhow G3HB

GL Demotive Satist If you're Studying for the Radio Amateur's Examination, this book could be useful. It's a summary of the salient points of the Radio Amateurs' Examination Manual, the standard fextbook for the exam. It's AS size, and therefore can be carried with you wherever you go. Easy-to-read, it's divided into 13 chapters with topics tilled recolores power studying measurements, containing proparing "Example Amateurities". receivers, power supplies, measurements, operating procedures, licence conditions and a summary of the formulae all dealt with, 92 pages, \$4.99

REVISION QUESTIONS FOR THE NOVICE RAE (RSGB)

Esde Tyler GOAEC In effect Esde Tyler's book could be considered as being a training manual for the NRAE. Answers are supplied and the book provides a useful reference source. 60 pages, £5.00

THE NOVICE LICENCE STUDENT'S NOTEBOOK

John Case GW4HWR
This Is the recommended course book for anyone taking the Novice Licence.
Covering all aspects of amaleur radio and electronics it would be useful to anyone
starting out in amateur radio. Every left hand page is for your own notes of
explanation. 124 pages. £5.99

SHORTWAVE RADIO LISTENING FOR BEGINNERS

Ania Louise McCommick KABKGI
This book provides all the hands-on information you need to get off to a quick start in short wave listening. An excellent introductory guide, it describes in easy-to-understand non-technical terms how short wave radio works, available equipment and where to find it, what stations can be heard and how to become a licensed radio

176 pages £9.95

TRAINING FOR THE NOVICE LICENCE A MANUAL FOR THE INSTRUCTOR (RSGB)

John Case GW4HWR Aimed at the Novice licence instructor this manual provides the syllabus and an excellent framework textbook to help novice, instructor and beginner alike. An expellent basic reference work. 101 pages. £6.50

W1FB'S HELP FOR NEW HAMS (ARRL)

Doug DeMaw W1FB
This book covers everything from getting acquainted with new equipment to constructing antennas, station layout, Interference and operating problems to on-the-air conduct and procedures. 155 pages, £8.95

Callbooks

AMATEUR RADIO CALL BOOK AND INFORMATION OIRECTORY (RSGB)

1996 Edition
This year's Call Book covers callsigns up to GOWJF, G7VOT and
EEDAMO and 2E1ELZ. Following the introduction in the 1995
Call Book of a sumame and lown Index the RSGB have
continued to widen its appeal by introducing a WAB square
festing and IARU locator for most entres. As well as this you can
expect to find all the usual information on Band plans, Contests,
Licensing, Morse, Propagation, RAYNET and much more, 529
pages, £11.23



RADIO AMATEUR CALLBOOK INTERNATIONAL LISTINGS 1995

73rd Edition
The only publication listing ticensed radio amateurs throughout the world. Also includes DXCC Countries fist, standard time chart, become lists and much more.

Over 1400 pages. £20.95

RADIO AMATEUR CALLBOOK NORTH AMERICAN LISTINGS 1995

73rd Edition
Listings of US amateurs (Including Hawaii). Also contains standard time chart, census of amateur licences of the world, world-wide QSI, bureau, etc.
Over 1400 pages £20.95

Computina

AN INTRODUCTION TO COMPUTER COMMUNICATIONS

B.A. Penfold
Details of various types of modern and their applications, plus how to Interconnect
computers, moderns and the telephone system. Also networking systems and RTTY.

ELECTRONIC PROJECTS FOR YOUR PC BP320

R. A. Penfold 102 pages £3 95

HOW TO EXPAND, MODERNISE AND REPAIR PCs AND COMPATIBLES 8P271.

R. A. Penfold

n. A. Perilbut Recentify revised, this book has seven chapters dealing with IBM PC/ATs or clones'. Starting with an overview of PCs and hardware, before describing upgrading disks, video and memory. Three chapters cover regains, building a PC from bits, and recent developments. A good grounding in PCs. 166 pages 5-55.

INTERFACING PCs AND COMPATIBLES BP272

R. A. Penfold, 86 pages, £3,95

NEWNES COMPUTER ENGINEER'S POCKET BOOK Third Edition

Michael Tools which all the superstance of the supe

PCs MADE EASY. Second Edition

James L. Turtey
A friendly, comprehensive introduction to every personal computer - including Macs! This book is packed with valuable tips on every assect of computer - including Mass!
This book is packed with valuable tips on every assect of computer technology available folds and will help you to get comfortable with your computer - fast 438 pages £15.55

EMC

INTERFERENCE HANDBOOK

William R. Nelson WA6F0G How to locate & cure r.l.: for radio amateurs, CBers, TV & stereo owners. Types of Interference ownered are spark discharge, electrostatic, power line many 'cures' are suggested. 250 pages. 19.50

THE RADIO AMATEUR'S GUIDE TO EMC (RSGB)

Robin Page-Jones G3JWI

Indignal registrons usawn in the property of the property of the well-illustrated text and leading for anyone who has an EMC (Interference) problem. With the help of the well-illustrated text and leichniques, much of the mystery from the troublesome world of elactromagnetic compatibility is removed. 117 pages, £7.99

Historical

1934 OFFICIAL SHORT WAVE RADIO MANUAL

Edited by Hugo Gemsback
A lascinating reprint from a bygone age with a directory of all the 1934 s.w.
receivers, servicing information, constructional projects, circuits and ideas on
building vintage radio sets with modern parts 260 pages. £11.60

THE BRIGHT SPARKS OF WIRELESS (RSGB)

G. R. Jessey Gob.

This hardback book is well illustrated with some excellent pholographs. It pays tribute to and takes a good look at the personalities behind the early days of amaleur radio and the equipment they used. A good read, 90 pages, £12.50

WORLD AT THEIR FINGERTIPS (RSGB)

This book comprehensively covers the fascinaling history, techniques, equipment used and personalities behind amateur radio from the very beginnings of the hobby to the late 1960s, John Clarricoats GGCL, 307 pages £6,00

Maps and Log Books

AMATEUR RADIO LOGBOOK (RSGB)

This standard spirally bound amateur radio log book has 100 pages and is marked out with the formal required in the UK. There are columns for date, time (UTC), requency, power (in dBW), station workedicalled, reports, OSL information and remarks, \$3.00

NORTH ATLANTIC ROUTE CHART

his is a five-colour chart designed for the ATC in monitoring transatlantic flights Supplied folded 740 x 520mm, £6.50

QTH LOCATOR MAP OF EUROPE

This comprehensive map of the European callsign area has now been updated and enhanced. This well thought out, coloured map covers from N. Africa to located and from Portugal in the west to Iran in the east. Folds to fit Into the 145 x 240mm cleal envelope. 1080 x 660mm. £5.95

RADIO AMATEURS MAP OF THE WORLD

This a brightly coloured map clearly showing callsign prefixes for the world and is up-to-date with recent European boundary changes. Supplied folded in a clear 980 x 680mm, £5.95

RECEIVING STATION LOG BOOK (RSGB)

Microwaves

ARRL UHF/MICROWAVE EXPERIMENTER'S MANUAL

Various Authors A truly excellent manual for the keen microwave enthusiast and for the budding 'microwaver' With contributions from over 20 specialist authors. Chapters covering techniques, theory, projects, methods and mathematics. 446 pages. £14.50

MICROWAVE HANDBOOK RSGB

nes 1, 2 and 3. Edited By M. W. Dixon G3PFR

Approximately 350 pages (each volume). Vol. 1 costs £9.99, Vol. 2 and 3 cost £14.99 each.

Morse

INTRODUCING MORSE

Collected Articles from PW 1982-1985 48 pages, £1.25

Operating and Handbooks AMATEUR RADIO OPERATING MANUAL (RSGB)

Ray Eckersley G4FTJ
This book is now in its fourth edition and is designed to cover

Inis book is now in its fourth edition and its designed to cover the essential operating techniques required for most aspects of amateur radio. It takes the reader through procedures such as setting-up a station, DXIng, contests, data communications and special event stations to name a few. Both newly licensed and experience operators should find this book invaluable.

AMATEUR RADIO TECHNIQUES RSGB

Part Hawker (3014)
Anyone who enjoys Pat Hawker's Technical Topics' In Radio Communications will enjoy this book. An amateur radio manual itself, this paperback book, the 7th edition, can only be bettered by a new edition. A truly excellent reference source with a practical bias. 368 pages, £9.50

ARRL HANDBOOK FOR RADIO AMATEURS 1996 (ARRL)

Now in its 73rd Edition this 1200 page book is packed with information on everything from What is Amateur Radirg? Inrough Practical Design to Construction Techniques and Operating Practices

For the lirst time the ARRL Handbook Includes a disk of

For the first time the AMML HARDBOOK includes a disk or software which should prove useful and practical to all amateurs. The disk contains a Windows database, TISFIND which is a list of parts suppliers and addresses Also included on the otisk are software applications for Pi Network De filter design and a shortenot dipole design, etc. 1200 pages. £25

Design, SSTV, active

ARRL OPERATING MANUAL

Another very useful ARRL book. Although written for the American amateur, this book will also be of use and interest to the UK amateur. Topics covered range from short wave listening through operating awards to repeaters, operating and salellites. 644 pages. £12.95

ARRL SPREAD SPECTRUM SOURCEBOOK

Many readers thought an article about spread spectrum communications in the April 1993 PW a spoof, but this book shows the reality of the techique. The len chapters contain descriptions of the basic theory, the designs, and the techniques involved, and there are basic transceiver building blocks for your experimentation. 360+ pages £14.50.

COMPLETE DX'ER

but coverse equipment and operating techniques for the DX chaser, from beginner to advanced. Every significant aspect of DXing is covered, from learning how to really listen, how to snaich the rare ones out of the pile-ups and how to secure that elusive DSL card. 204 pages £7.95.

HINTS AND KINKS FOR THE RADIO AMATEUR

Edited by Charles L. Hutchinson and David Newkirk
A collection of practical ideas gleaned from the pages of *QST* magazine, Plenty of
projects to build, hints and tips on interference, c.w. and operating and snippels of
information from amateurs who be tried and tested the idea. 129 pages, £8 95

MARINE SSB OPERATION

How do you stay in touch when you sail off over the horizon and into the blue? What you need is a single sideband radio, a marine s.s.b. This book explains how the system works, how to choose and install your set and how to get the best but of it. There is also a chapter on anateur radio with the emphasis on the increasingly important manitime mobile nets, 96 pages. £11.95

MARINE VHF OPERATION

A whill radiobete phone is essential equipment for any sea-going loat, but what can you do with it? Who can you call, and how do you make contact? Which channel do you use, and why? What is the procedure for calling another bods, calling the samily through the telephone system, or making a distress call? This book will tell you.

RADIO COMMUNICATION HANDBOOK (RSGB)

Dick Biddulon GBPDS DICK Brobulon LibrUS. This long waited new edition has been extensively up-dated and is full of diagrams and photographs. This book is a complete handbook/reference work and project cook all rolled into one. The final Innovation is that the necessary p.c.b. templates for the featured projects are provided at the end of the book making them much easier to work from when making your own p.c.b.s. 750 pages. \$20.00.

SETTING UP AN AMATEUR RADIO STATION BP300

In Poole GYWX provides a helpful guide for anyone setting up an amateur radio station and covers: station design, construction, antenna, equipment, lay-out and the construction and use of basic test equipment, and helpful on the air operating thints. 81 pages. £3.95

Packet

PRACTICAL GUIDE TO PACKET OPERATION IN THE UK

fike Mansfield G6AWD NEW EDITION

Mile Mansfield G6AWD NEW EDITION Introduces the concept of packet radio to the beginner. Problem areas are discussed and suggestions made for solutions to minimise them. Deals with the technical aspects of packet taking the reader through setting up and provides a comprehensive guide to essential reterence material. 220 pages. £10.50

PACKET: SPEED. MORE SPEED AND APPLICATIONS (ARRU)

There is a let to see, learn and do with packet. You don't need to be a 'guru' to join in the fun. This collection of articles and updates from ARRL Computer Networking Conference Proceedings, TAPR's Packet Status Register, QEX, QST and the ARRL Handbook promises an exciting ride for both packeteers and future packeteers. Hang onto your seal and start-up your modern! 144 pages. £12.95

YOUR GATEWAY TO PACKET RADIO

Stan Horzepa WA1LOU

What is packer radio good for and what uses does it have for the 'average' amateur? What are protocols' where, why, where? Lots of the most asked questions are answered in this useful book. It included dealls of networking and space communications using packet 278 pages. £8.95

YOUR PACKET COMPANION

This American book goes to considerable lengths to explain in simple terms how the ractio ameteur can get going on packet, how it works and what the various systems are. There are chapters dearing with assembling a packet station, sending and receiving packet mail and exploring advanced networking systems. Your Packet s a long way to explain some of the mysteries of packet radio.

Propagation

AN INTRODUCTION TO RADIO WAVE PROPAGATION BP293

J.G. Lee
How does the sun and sunspois affect the propagation of the radio waves which are
the basis of our hobby? They affect the ionosphere, but differing frequencies are
treated differently. Find out how to use charts to predict frequencies that will be the
most profitable. What effect will noise have on the signal? Find out with this book.

LOW PROFILE AMATEUR RADIO - OPERATING A HAM STATION FROM ALMOST ANYWHERE (ARRL)

Jim Kearman KR1S

This book delives into to the techniques of being a "hidden Ham". There are chapters on specialised equipment, operating techniques and antennas to name but a few. If you have a fascination for spy type radio equipment or like the idea of having a complete ht., by w.ht. rig built in a suitcase, then this little American book is for you.

SPACE RADIO HANDBOOK (RSGB)

John Branegan GM4IH. 236 pages £12.50

QRP

G-QRP CLUB CIRCUIT HANDBOOK

Edited by Rev. G. Dobbs G3RJV

Euteo by Hex. 6. Uobbs U3H.IV
This paperback book has been compiled from circuits published in the G-QRP Club
fournal Sprat from the years 1974 to 1982. Essentially it's a collection of circuits
and projects covering everything from receivers, transmitters, aniennas and
accessories together with sed QRP test equipment. This book is aimed at the keen
constructor and provides all the information required to build the host of projects
described. 96 pages, £8.50

QRP CLASSICS (ARRL)

Clided by 8bb Schetgen
Operating QRP is fun. The equipment is generally simple and easy to build, but often performs like more sophisticated commercial equipment. Some QRP Field Day stations operate a full 27 hours on a car battery - its the perfect equipment emergency communication when the power fails Extracts from QST and the ARRL Handbook 274 pages £9.95

W1FB's QRP NOTEBOOK (ARRL)

2nd Edition, Doug De Max W1FB
The new improved and updated 2nd edition of this book, covers the Introduction to QRP, construction metinods, receivers and transmitters for QRP. This workshop-notebook style publication, which is packed with new designs for the keen QRP operator, also covers techniques, accessories and has a small technical reference section.

175 pages. £7.95

GETTING THE MOST FROM YOUR MULTIMETER BP239

R. A. Penfold
This book is primarily aimed at beginners, it covers both analogue and digital
multi-meters and their respective limitations. All kinds of testing is explained too.
No previous knowledge is required or assumed, 102 pages, £2.95

HANDS-ON GUIDE TO OSCILLOSCOPES

Barry Ross
Covers all aspects of oscilloscope use. This book is aimed at the novice and assumes a minimum of previous knowledge and should be of use to engineers, scientists and etectronic enthusiasts alike. If you have an oscilloscope this book is a must 228 pages. £17.95

HOW TO USE OSCILLOSCOPES & OTHER TEST EQUIPMENT BP267

R.A. Periold

Hints and ideas on how to use the test equipment you have, to check out, or fault
find on electronic circuits. Many diagrams of typical waveforms and circuits,
including descriptions of what waveform to expect with particular faults, or
distortion in audio ampilitiers. 104 pages. £3.50

MDRE ADVANCED TEST EQUIPMENT CONSTRUCTION BP249

 R. A. Penfold
 A follow on from Test Equipment Construction (BP248) this book looks at digital
methods of measuring resistance, voltage, current, capacitance and frequency. Also
covered is testing semi-conductors, along with test gear for general radio related topics, 102 pages £3.50

MORE ADVANCED USES OF THE MULTIMETER BP265

R. A Penfold
This book is primarily intended as a follow-up to BP23S, Getting the most from your Multi-meter. By using the techniques described in this book you can test and analyse the performance of a range of components with just a multi-meter (plus a very few inexpensive components in some cases). The simple add-ons described nd the capabilities of a multi-meter to make it even more useful

PRACTICAL TRANSMITTERS FOR NOVICES

John Case GW4HWR
This book contains a selection of 'easy to build' transmitter designs which are suitable for the UK Nowice bands (including microwaves). Although the book is primarily aimed at Novices it should also interest any amateur who is building transmitters for the first bine. Chapters include: Methods of construction, Amplifiers and Filters, Tools and how to use them and Suppliers of components and many more. 126 pages. £9.00

TEST EQUIPMENT FOR THE RADIO AMATEUR

Clive Smith G4FZH

Live smill Gerzh.

In is 3rd delfiton, hits book provides many up-dated test equipment project designs for the radio amateur, complete with p.b., template (in the rear of the book). Areas covered includer current and voltage measurements, oscilloscoes, fequency, r.f., antenna and transmission line measurements. 170 pages. £9.00

VHF

ALL ABOUT VHF AMATEUR RADIO

W.I. On W6SAI
Written in non-technical language, this book provides information covering important aspects of v.h.f. radio and tells you where you can find additional data, if you have a scanner, you'll find a lot of interesting signals in the fluge span of

frequencies povered, 100-300MHz & 50, 420, 902 & 1250MHz bands 163 capes, £9.50

AN INTRODUCTION TO VHF/UHF FOR RADIO AMATEURS 8P281

An excellent book to go with the new Novice or full callsign. Nine chapters and appendix deal with all aspects and frequencies from 50 to 1300MHz. Topics incli propagation, descriptions of the bands, antennas, receivers, transmitters and a special chapter or 102 pages. £3.50 er on scanners

ELECTRONICS

50 (FET) FIELO EFFECT TRANSISTOR PROJECTS BP39

FG Rayer

50 circuits for the s.w.l., radio amateur, experimenter or audio enthusiast using texts. Projects include rf. ampliflers and converters, test equipment and receiver aids, tuners, receivers, mixers and tone controls. 104 pages, £2.95

A REFERENCE GUIDE TO BASIC ELECTRONICS TERMS BP286

F.A. Wilson As its filte suggests, this book covers the basic terms involved in electronics and with its short, clear and precise explanations is a helpful guide and useful textbook for the beginner and anyone preparing for an examination, 472 pages, £5.95

A REFERENCE GUIDE TO PRACTICAL ELECTRONICS TERMS 8P287

F. A. Wilson A reference guide lald but in alphabetic order with an index, this book provides a useful source for the experienced and beginner alike, 431 pages, £5.95

AUDIO ELEMENTS OF ELECTRONICS - BOOK 6 8P111

This book studies sound and hearing, and examines the operation of microphones, loudspeakers, amplifiers, oscillators, and both disk and magnetic recording, fliended to give the reader a good understanding of the subject without getting involved in the more complicated theory and mathematics, 308 pages, £3.95.

BEGINNERS GUIDE TO MODERN ELECTRONIC COMPONENTS BP285.

B. A Pentiod This book cowers a wide range of modern components. The basic functions of the components are described, but this is not a book on electronic theory and does not assume the reader has an in-depth knowledge of electronics. It is concerned with practicalities such as colour codes, deciphering code numbers and suitability. 166 pages, 23,95

CIRCUIT SDURCE BOOK 1 - BP321

R.A. Penfold

Written to help you create and experiment with your own electronic designs by combining and using the various standard building block circuits provided. Deals with filters, ampilitiers, voltage comparitors, etc. 182 pages. \$4.95

CIRCUIT SOURCE BOOK 2 - BP322

Complimentary to Circuit Source Book 1, helps you create and experiment with your own electronic designs by combining and using the various standard building Complimentary to Choick Source Book 1, helps you charte and experience with your own electronic designs by combining and using the various standard building block orcuits provided. Covers signal generation, power supplies and digital electronics, etc. 214 pages. £4.95

FILTER HANDBOOK - A Practical Design Guide

A practical book, describing the design process as applied to fillers of all types Includes practical examples and BASIC programs Topics include passive and active filters, worked examples of filter design, switched capacitor and switched resistor filters and includes a comprehensive catalogue of pre-calculated tables. 195 pages. £30.00

NEWNES AUDIO AND HI-FI ENGINEER'S POCKET BOOK Third Edition

Vivina Capill
Vivina (Daple
A consiss collection of practical and relevant data for anyone working on sound
systems. The topics covered include microphones, gramophones, compact discs,
tage recording high quality radio, amplifiers, loudspeakers and public address.
210 pages £12.95

NEWNES ELECTRONICS ENGINEER'S POCKET BOOK

Neith Brindley
This convenient sized volume is packed with information which everyone involved
in electronics will find indispendable. This book is an invaluable compendium of
facts, figures and formulae. Managers, designers, students and service personel
will find it useful at all stages in electronics processes. 306 pages. £12.95

POWER SUPPLY PROJECTS BP78

n. A Person This book gives a number of power supply designs including simple unstabilised types, fixed voltage regulated types and variable voltage stabilised designs 89 pages £2.50

PRACTICAL ELECTRONIC FILTERS BP299

A useful introduction to the complex world of filters and their design where the author avoids the mathematical approach. The theory of filters, their design and a information on dozen or so practical projects are provided, 189 pages, £4.95.

PRACTICAL ELECTRONICS HANDBOOK

"The best value handbook on electronics you can buy" "The best value handbook on electrorics you can buy, so claims the sleeve notes of the 4th edition. They're not far of the mark either. The volume covers a wide range of disciplines. These include passive and active discrete components. I. ics both analogue and digrati including. A/D and D/A. Microprocessor and systems. Much reference data is also included. A book worthy of space in your library, 439 pages. £13,95

TEST EQUIPMENT CONSTRUCTION BP248. R.A. Peniold

Describes. In detail, how to construct some simple and inexpensive, but extremely useful, pieces of test equipment. Stripboard provided for all designs, together with wiring diagrams where appropriate, plus construction and use 104 pages. £2.95

W1FB's DESIGN NOTEBOOK (ARRL)

Doug DeMAW W1FB
This book is aimed at the non-technical amateur who wants to build simple project and obtain a basic understanding of arrateur electronics. Your workshop does not need to be equipped like an engineering lab to be successful as an experimenter. Only let a lack of test equipment keep you from enjoying the thrilts of experimentation. 195 pages. £8.50

ARRL ELECTRONICS DATA BOOK

Doug Devidaw W1FB Back by popular demand, completely revised and expanded, this is a handy reference book for the r.f. designer, technician, amateur and experimenter. Topics include components and materials, inductors and transformers, petworks & filters. digital basics and antennas and transmission lines, 260 pages, £8.95

FLECTRON TUBE LOCATOR

George H. Fathauer
Published by Antique Electronic Supply (Arizona)
A spirally bound (openling flat) style book, this should prove to be of great inferest
to valve collectors, historians and anyone trying to identify particular valves. The
author provides a comprehensive list of American and British Service valves and autriti provides a comprehensive in or includance por portion of which description of civilian equivalents and the valve base clealis are provided, with description of valve type and although there's no comprehensive valve characteristic information, the filament voltages and currents are given in a clear and precise style, ideal for the researcher and collector 350 pages. 219.95.

ESSENTIAL CHARACTERISTICS

(TUBES & TRANSISTORS)

(Tubes 8 Transistures)
(Original Publishers General Electric)
Re-published by Antique Electronic Supply (Arizona)
This stiff covered, novel-sized paperback facscrimile book its printed on good paper
and is packed throughout with information, and connection details (base pin charts)
on receiving valves, special purpose valves, cathode ray tubes, thyratrors, vidicons
and many others (including semiconductors). Highly recommended as a valve
reference book 475 pages. £9.95.

FURTHER PRACTICAL ELECTRONICS CALCULATIONS & FORMULAE BP144

PRACTICAL ELECTRONICS CALCULATIONS AND FORMULAE BP53

practical bias and higher mathematics have been avoided where possible 249 pages. £3.95

PRACTICAL ELECTRONIC DESIGN OATA BP316

In essence this book is a helpful collection of designers 'building block' circufts, information, connection data and back-up information complete with an Index. 327 pages. £4.95

RADIO AMATEUR AND LISTENER'S DATA HANDBOOK

This is a unique collection of useful and intriguing data for both the traditional and radio amateur as well as the high-tech listener. Familiar radio topics are Intober radio artaleur as well as the ingreent institute manufacture and opposite covered - abbreviations and codes, symbols, formulæ and frequencies - while the newer features of the hobby radio world - decoding, airband, maritime, packet, slow scan TV, etc. are also dealt with. 240 pages. O/S

RCA RECEIVING TUBE MANUAL

(Criginal Publishers Radio Corporation OI America)
Re-published by Artique Electronic Supply (Artzona)
This novel-sized still covered papertack book is absolutely fascinating for anyone intensited in valvest in reality its a designer's handbook with potted details, characteristic curves, information and descriptions of typical applications for each valve listed. Its even got a section showing receiver circuits and applications. Excellent reading and reference, 384 pages. \$10.50

RCA TRANSMITTING TUBES

(Original Publisher Radio Corporation of America)
Re-published by Antique Electronic Supply (Arizona)
This is a still covered paperbacked novel-sized book. And if you've got an interest in Iransmitting with valves. This is a useful reference source for valves up to 44W input. The RCA authors have Included some Interesting practical circuits using their valves. Including some for sisb., while and others, Highly recommended reference source.

source 318 pages \$9.95 **Projects**

COIL DESIGN AND CONSTRUCTION MANUAL BP160

B.B. Bahani, 106 naces, £3 95

HOW TO DESIGN AND MAKE YOUR OWN PCBs BP121 The purpose of this book is to familiarise the reader with both simple and more sophisticated methods of producing p.c.b.s. The emphasis of the book is very much on the practical aspects of p.c.b. design and construction, 66 pages, £2.50of this book is to familiarise the reader with both simple and

MORE ADVANCED POWER SUPPLY PROJECTS BP192

ractical and theoretical aspects of the circuits are covered in some detail Topics include switched mode power supplies, precision regulators, dual regulators and computer controlled power supplies, etc. 92 pages. £2.95 dual tracking

PROJECTS FOR RADIO AMATEURS AND SWLS 8P304

This small book covers the construction and use of radio frequency and This small book covers the construction and use of radio frequency projects, and audio frequency projects, and audio frequency projects. Under the first heading ideas include a crystal cafibrator, an antenna tuning unit, a wave trap, a billo, and other useful projects. On the audio side projects include a bandpass filter, a by-pass switch, a cw./RTTY decoder and many other practical ideas and suggestions for the home constructor. 92 pages, £3.95.

SHORT WAVE SUPERHET RECEIVER CONSTRUCTION BP276

A general purpose receiver to build, from antenna to audio, described in understandable English 80 pages £2.95

SIMPLE SHORT WAVE RECEIVER CONSTRUCTION BP275

By A. Periodic Betore discussing projects and techniques, the author provides essential Information on theory, propagation, receiver designs and techniques. Finally, the author provides design for and describes the construction of practical receivers. 88 pages £3.95

ORDER NOW ON (01202) 659930

(24 HOURS)

Update your Ancient Antenna-

with a Practical Project from NEXT MONTH'S Practical Wireless

The Practical Wireless Antenna Special

- O Make One Or Buy One h.f. antenna round-up
- O CobWebb Antenna review by specialist John Heys G3BDQ
- O Build: A multi-band vertical antenna system
- O Feature Kites, Amateur Radio & Fresh air!
- O Build: Potent Quad Antenna for 144MHz
- Reviewed The ADI AR-146 Two Metre Mobile transceiver
- O Scene USA PW's regular 'Letter From America'
- O Valve & Vintage More devious doings from wireless history!

Along with all your favourite regulars:

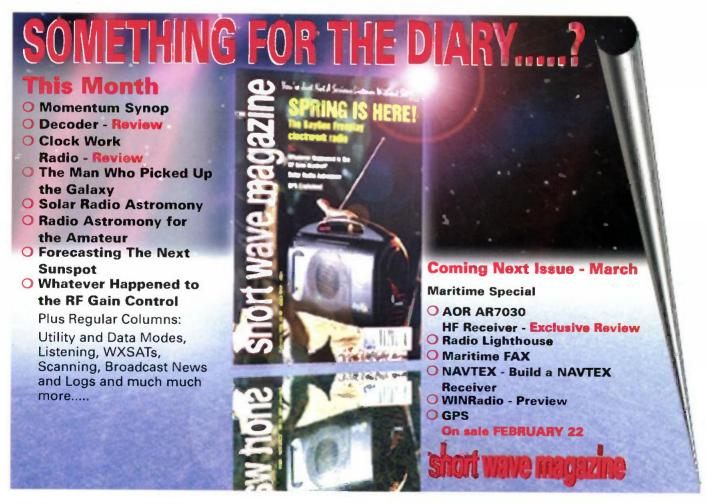
'HF Far & Wide' 'Focal Point' 'VHF

Report' 'Novice Natter'.

So can YOU really afford to miss PW?

Of course not! Order Yours Now!

On Sale 14 March 1996



YOUR LOCAL DEALERS

SURREY Chris Rees **G3TUX**

The QRP Component Company

PO Box 88 Haslemere Surrey GU27 2RF Tel: (01428) 641771 Fax: (01428) 661794 Stockists of: ✓ Howes Kits
✓ Jones Keys
✓ Vargarda Aerials ✓ Bits n'pieces! O Lists

MID GLAMORGAN **SANDPIPER** COMMUNICATIONS

Unit 5, Enterprise House, Cwmbach Industrial Estate, Aberdare, Mid Glamorgan CF44 0AE Tel: (01685) 870425

commercial market.

Fax:(01685) 876104 A full range of transmitting & receiving antennas available for the amateur

YORKSHIRE

VAESU СОМ Kenwood

Alan Hooker

Radio Communications

42, Netherhali Road, Doncaster Tel: (01302) 325690

Open Mon-Sat 10-5 pm Closed Thursdays

LONDON

Locate **Communications Ltd**

23 BOUSFIELD ROAD, NEW CROSS, LONDON SE14 5TP Independent Radio Engineers

We can maintain any of the following systems: amaleur radio equipment, mobile radio systems and IBM PC/Clone

Tel: 0171-732 8319 Fax: 0171-652 5796

KENT

WANTED We BUY and SELL quality used

Amateur Radio's

Send an SAE for our list or telephone for a quote on your unwanted equipment. COLLECTION & DELIVERY SERVICE AVAILABLE.

KP Trading, Seaview House Crete Road East, Folkestone CT18 7EG Tel/Fax 01303 891106

(KP Trading is a six

SCOTLAND

JAYCEE ELECTRONICS LTD

20 Woodside Way, Glenrothes, Fife KY7 5DF Tel: (01592) 756962 (Day or Night) Fax No. (01592) 610451

Open: Tues-Fri 9-5: Sat 9-4 KENWOOD, YAESU & ICOM APPROVED DEALERS A good stock of new and secondhand equipment always in stock

V214 KANGA PRODUCTS

For ORP kits

A variety of kits for RECEIVERS, TRANSMITTERS & TEST GEAR.

Send on A5 SAF for a free copy of our catalogue Seaview House, Crete Road East Folkestone, CT18 7EG

Tel/Fax (01303) 891196

1900 - 1900 Chili

SCOTLAND

TENNAMAST

SCOTLAND

Masts from 25ft - 40ft Adapt-A-Mast

(01505) 503824

NORTHWEST

ARC Ltd.

Everything for the radio amateur under one roof!

36 Bridge Street, Earlestown. Newton-le-Willows, MerseysIde WA12 9BA

Tel: 01925 229881 Fax: 01925 229882

R E TAIL

END LARGE STAMPED ADDRESSED

ENVELOPE FOR INFORMATION

TRADE RADE ENDURIES WELCOME. OONRAKER OONRAKER (UK) LTD, UNIT 12, CRANIIELD ROAD UNITS, CRANFIELD ROAD, WOBURN SANDS, BUCKS MK17 8OR TEL (01908) 281795 FAX (01908) 281706

AVON/SOMERSET

OSL COMMUNICATIONS

We stock all makes of equipment for the Amateur and Listener.

Part Exchange Welcome

Unit 6 Worle Industrial Centre, Coker Road, Worle, Western-Super-Mare BS22 OBX

Tel/Fax: (01934) 512757

SOUTHAMPTON

SMC Ltd

Main Dealer for: Yaesu. Kenwood, Icom AOR & Cushcraft

SM House, School Close, Chandlers Ford Industrial Estate, Eastleigh. Hampshire SO5 3BY Tel: (01703) 2551)1 Fax: (01703) 263507)

DEVON

Reg. Ward & Co. Ltd.

The South-West's largest amateur radio stock ist. Approved dealer for Kenwood, Yaesu and Icom

> 1 Western Parade, West Street, Axminster, Devon, EX13 5NY Tel: (01297) 34918

(Closed 1.00-2.00 and all day Monday)

To advertise here



LYNN on 01202 659920

LONDON

MARTIN LYNCH

G4HK5 For all your amateur radio needs

140-142 Northfield Avenue Ealing London W13 9SB

0181-566 1120

0181-566 1207

Index to Advertisers

Aerial Techniques 67
AH Supplies67
AOR UK53
Castle Electronics 8
Chevet Books 67
Cirkit Distribution 4
Coastal Comms
Colomor Electronics77
Cricklewood Electronics52
Eastern Communications 30
Fairhaven Electronics77
Haydon Comms 14/15,29
Holdings Amateur
Electronics
Howes,CM30

lcom UKcover i	iii
Interconnections6	5
J Birkett6	57
Lake ELectronics6	57
Langrex Supplies	5
Linear Amp UK 5	52
Lowe Electronics	/7
Maplin Electronicscover	iv
Martin Lynch 20/21,5	60
Monitoring Times6	
North Devon Radio	7
PCB Service	
Photo Acoustics	26
QRP Component Co 6	
QSL Comms	

RadioSport	. 25
RAS Notts	
RSGB	
SGC Ltd	
Short Wave Magazine	8 3
Shortwave Shop	53
Siskin Electronics	
SMC Ltd	. 2/3
Spectrum Comms	67
Tennamast	53
Thames Valley Rally	67
Trio Kenwood	5
Waters & Stanton3	4,45
Yaesucover	ii,36

FM TRANSCEIVER



Full/programmable scans and all/band select memory scans for versatile signal searching.

Auto power-saver function with selectable duty rate.

LCD backlighting for easy night operation.



ICOM manufacture a top range of base-stations, mobiles and handheld transceivers and receivers covering all popular Ham frequencies.

With over 14,000 products the new Maplin Catalogue is now bigger than ever



THE EIFFEL TOWER

Built in 1889 by Alexandre Gustave Eiffel, the Eiffel Tower is 984 feet high and gives an unrivalled view of the whole of Paris.







THE NEW MAPLIN CATALOGUE

Built for 1996 by Maplin, the new catalogue is almost 1,200 pages long and gives an unrivalled view of the whole world of electronics.

Now Only £2.95





JUST LOOK AT THESE SUPERB EXAMPLES!











Get your copy now from WHSMITH, John Menzies and Maplin stores nationwide
Or order direct NOW on 01702 554161

Catalogue Mail order Price £3.45 (inc p&p). Prices refer to the 1996 Maplin Catalogue and are inclusive of VAT. All items are subject to availability. E&OE. Maplin Electronics, P.O. Box 3, Rayleigh, Essex, England SS6 8LR.