


THE RADIO MAGAZINE

### **SMD Special Feature**

Explore The Miniature World of The Surface Mount Device With Our Special Feature & Learn The New Techniques



JANUARY 1991 £1.60

ISSN 0141-0857

**Build...** A Valved Equipment Power Supply

**Reviews...**Palomar Tuner-Tuner - Antenna Adjustments Made Easy & Surface Mount Device Audio Amplifier Kit

Feature...Electrostatic Precautions

Introducing 'Satellite Scene' Amateur Radio In Orbit

'Reflections' Propagation & Personalities

'Focal Point' Regular Views From The World Of Amateur TV

Plus...

Competition, Newsdesk '91, 'What A Good Idea' and Lots More!

# FT-1000 FOR DYNAMIC DX

The FT-1000 is a new top of the range all mode h.f. transceiver that is the result of more than 25,000 hours of intensive research by Yaesu's top design engineers. They have adopted a completely new approach to the application of digital and RF technology. The extensive use of surface mounted components has allowed six microprocessors and five Direct Digital Synthesisers to be integrated with a simple to use operator interface to give a highly reliable full featured transceiver that has been optimised for serious h.f. applications. Please write or call SMC or your local authorised Yaesu dealer for the full specifications of this dynamic new transceiver and discover how you can open up the bands.



# YAESU

**UK Sole Distributor** 

South Midlands Communications Ltd S.M. House, School Close, Chandlers Ford Industrial Estate, Eastleigh, Hants SO5 3BY Tel: (0703) 255111

Prices and specifications are subject to change without notice

**JANUARY 1991** (ON SALE DECEMBER 13) **VOL. 67** NO. 1 **ISSUE 1006** 

Editor

**Rob Mannion G3XFD** 

Art Editor

Steve Hunt

**Technical Projects Sub-Editor** 

NG ("Tex") Swann G1TEX

Technical Artist

Rob Mackie Production

Sharon George

**Editorial Assistant** 

Donna Vincent Administration Manager

Kathy Moore

Accounts Manager

Alan Burgess

Accounts Assistant Darren Howe

Clerical Assistant

**Rachel Parkes** 

### Advertisement Manager

**Boger Hall G4TNT** 

PO Box 948

London SW6 2DS □ 071-731 6222

Cellphone 0860 511382

FAX 071-384 1031

### Advert Copy and Make-up (Poole Office)

Marcia Brogan

■ Poole (0202) 676033

FAX Poole (0202) 666244

### **Editorial and Advertisement**

Offices:

**Practical Wireless** 

Enefco House The Quay

Poole

Dorset BH15 1PP

# Poole (0202) 678558

(Out-of-hours service by

answering machine) FAX Poole (0202) 666244

Prestel 202671191

# Contents anuary 1991



22



36

### **Regular Features**

- Advert Index 71
- 35 **Binders**
- **Book Service** 68
- 13 Competition Corner
- 23 Errors & Updates
- 11 Keylines
- Newsdesk '91 14
- Radio Diary 20
- 12 Receiving You
- 13 Services
- Wanna Swap 57
- 17 Wireless-Line

- **Electrostatic Precautions For** 19 The Amateur Maintainer Stan Crabtree G3OXC
- **PW Review** 22 Palomar Tuner-Tuner Mike Richards G4WNC
- Circular & Square Loop Antennas - Part 2 Fred Judd G2BCX
- 29 **High Voltage Regulated PSU** Niel Starkie
- What A Good Idea! Michael Stott GONEE
- **Packet Panorama** Roger Cooke G3LDI
- **PW SPECIAL FEATURE Surface Mount Technology For** The Radio Enthusiast Bill Mooney G3VZU
- 45 **PW Review Surface Mount Device Audio Amplifier Kit** Paul Webster
- Reflections Ron Ham
- Valve Technology & 51 **Characteristics - Part 5** Peter Buchan G3INR
- **CB** Corner Rick Maybury
- Satellite Scene Pat Gowen G3IOR
- Focal Point -58 The World Of ATV Andy Emmerson G8PTH
- 61 Backscatter
- 67 SPECIAL BOOK OFFER Guide To Utility Stations by Joerg Klingenfuss (New Edition)

COPPRIGHT® PW PUBLISHING LTD. 1991. Copyright in all drawings, photographs and articles published in Practical Wireless is fully protected and reproduction or imitation in whole or part is expressly forbidden. All reasonable precautions are taken by Practical Wireless to ensure that the advice and data given to our readers are reliable. We cannot however guarantee it and we cannot accept legal responsibility for it. Prices are those current as we go to press.
PUBLISHED on the second Thursday of each month by PYP Publishing Ltd. Enelco House, 1270 London Road, Norbury, London SVIG16 JUN 1-60.01-671 SEQ. 50-61.679 S

# OICOM

# C-751A HF ALL-BAND TRANSCEIVER



- Amateur Bands
   160m 10m.
- General Coverage Receiver.
- 105db Dynamic Range.
- 100W Output (40w A.M.)
- 32 Memories.
- Electronic Keyer.
- CW Semi/Full Break-in.
- HM36 Microphone.

The ICOM IC-751A was created for the ham operator who demands high performance whether entering contests, chasing DX or just simply enjoying the shortwave bands. It is an all mode solid state transceiver with a host of features designed for the crowded HF bands of today.

Additional features include 9MHz notch filter, adjustable AGC, noise blanker, RIT and XIT. A receiver pre-amp and attentuator provides additional control when required. The FL32 9MHz/500Hz CW filter is fitted as standard with CW sidetone on Rx and TX modes. On SSB the new FL80 2.4Khz high shape factor filter is fitted.

The transmitter is rated for full 100% duty cycle with a high performance compressor for better audio clarity. With 32 memory channels and twin VFO's, scanning of frequency and memories is possible from the transceiver or the HM36 microphone supplied.

The IC-751A is supplied for 12v operation but can be used with either internal or external A.C. power supply. It is fully compatible with ICOM auto units such as the IC-2KL linear amplifier and the AT500/100 antenna tuners.

Options available:- PS35 internal AC power supply, PS15 external AC power supply, EX310 voice synthesizer, SM8 desk microphone and SP3 external loudspeaker.

Datapost: Despatch on same day whenever possible.

Visa & Mastercards: Telephone orders taken by our mail order dept. instant credit & interest free H.P.



# Count on us!

# IC-726 HF/50MHz ALL MODE TRANSCEIVER HOT ACTION ON THE HF AND 50MHz BANDS

Now that the HF and 50MHz bands enter a period of intensity, conditions for long distance communications have never been better.



The new ICOM IC-726 is a compact, easy to use transceiver which covers the amateur bands from 1.8 to 50MHz. It can be used in your home, car and in portable locations on SSB, CW, AM and FM modes.

With minimal switches and controls enjoy uncomplicated operating for beginners or veterans alike. And ICOM have incorporated their superior DDS (Direct Digital Synthesizer) system, a feature that enhances PLL lock up times. The same feature is built into ICOM's state-of-the-art IC-781 advanced H.F. Transceiver.

Other features include a general coverage receiver, dual VFO's, band stacking registers, attenuator, preamp, noise blanker, RIT, memories and much more. R.F. output is 100W on the H.F. band and 10W on 50MHz band from separate antenna sockets.

An optional AH-3 H.F. Automatic Tuner will allow you to operate on the H.F. bands in any location. Just push the tuner switch on the IC-726 and the tuner automatically adjusts for a minimum VSWR. The tuner can match a 12M longwire across the 160-10M bands. Use the weather resistant AH-3

in your car (with AH-2b mount and whip) boat, at home or in the field.

### **Options and Accessories:**

- P.1.0122 -1	- A44000011001
AH-3	H.F. Automatic tuner
AT-150	A.F. Automatic matching
	tuner
PS-55	AC power supply
CR-64	High stability crystal
FL-100	CW narrow filter 500Hz
FL-101	CW narrow filter 250Hz
SM6/SM8	Desk microphones
SP7	External loudspeaker

Icom (UK) Ltd.

Dept PW, Sea Street, Herne Bay, Kent CT6 8LD. Tel: 0227 741741 24 Hour. Fax: 0227 360155



# 5MC South Midlands Co

SCHOOL CLOSE, CHANDLERS FORD IND. EST., EASTLEIGH, HA

**5ME** WOULD LIKE TO WISH ALL OUR CUSTOMERS OLD AND NEW A VERY HAPPY CHRISTMAS AND PROSPEROUS NEW YEAR

CHRISTMAS OPENING HOURS

**HQ SHOWROOM** 

DEC 21/22 — 9.00am-1.00pm. DEC 24 — 9.00am-1.00pm. DEC 25/26 — CLOSED. DEC 27/28 — 9.00am-5.00pm. DEC 29 — 9.00am-1.00pm. DEC 31 — 9.00am-5.00pm. JAN 1 — CLOSED. JAN 2 — Open as usual.

Closed lunchtime during holiday period, 1.00-2.00pm Service Department CLOSED from 1.00pm DEC 21 to 9.00am JAN 2 **BRANCHES** 

AS ADVERTISED ON NOTICES AT BRANCHES

# DX-PEDITION SPECIAL



OPTIONS

FP-22 Internal 240V AC P.S.U. Digital Message Storage Unit DVS-2 XF455m CW Filter 600Hz

£995 inc VAT

Noisy, crowded frequencies are about as productive as motorways in rush hour. Now, you can jump the queues and head for the wide, open spaces with the FT-650 from Yaesu.

The FT-650 packs substanial communications power in a streamlined, compact case. A flip out handle makes it the perfect portable, especially for those remote locations. The three frequency operation lets you win the battle of the bands on 6m, 10m, & 12m. The transceiver covers from 24 to 56MHz continuous on receive with a full 100W output.

An optional power supply and desk mic are available for base station operation.

### the FT-1000 he Best of The Best



Designed with no spared effort or expense for optimum performance and operability, the FT-1000 is the fruit of over 25,000 man-hours of intensive research and development by Yaesu's top design engineers. Instead of merely offering incremental improvements on existing designs or adding bells and whistles to an old model, the FT-1000 project involves a wholly new approach to the application of the latest digital and RF technologies to today's most demanding needs on the hf bands. Extensive surface-mount component technology allowed six microprocessors and five Direct Digital Synthesizers to be harmoniously integrated with a simple operator interface into a highly reliable fullfeatured transceiver optimized for serious hf applications.

### **BRIEF SPECIFICATIONS**

- ★ General Coverage Receiver 100kHz-30MHz
- ★ Ham bands TX 160-10m
- ★ Modes CW, USB, LSB, AM, FM, RTTY and Packet
- ★ VFO steps 10Hz CW, SSB, RTTY, 100Hz, AM, FM, PKT
- Auto antenna impedance range 16.7 to 150 ohms
- Selectable receiver band widths 2.4kHz, 2kHz, 500Hz, 250Hz
- Dual band receiver tuning and monitoring with balance control
- ★ Power output up to 200 watts P.E.P. 50W AM
- Sensitivity preamp on SSB/CW 0.25 micro volts 10dB
- ★ D.D.S. Direct Digital Synthesiser
- ★ Dual Selectable noise blankers with adjustable threshold
- ★ 99 memories

LEEDS SMC (Northern) Nowell Lane Industrial Estate Leeds LS9 6JE Leeds (0532) 350606 9-5.30 Mon-Sat Closed Sat afternoon

CHESTERFIELD SMC (Midlands) 102 High Street New Whittington Chesterfield Chest. (0246) 453340 9.30-5.30 Tues-Sat

BIRMINGHAM SMC (Birmingham) 504 Alum Rock Road 504 Alum Hock Road Alum Rock Birmingham 88 3HX (021-327) 1497/6313 9.00-5.00 Tues-Fri 9.00-4.00 Sat

AXMINSTER Reg Ward & Co Ltd 1 Western Parade West Street Arminster Devon EX13 5NY Axminster (0297) 3491B 9-5.20 Tues-Sat



SOUTHAMPTON SHOWROOM open 9.00-5.00 Monday to Friday, 9.00-1.00 Saturday. Service Dept open Mon-Fri 9.00-5.00.



# mmunications Ltd.=

NTS. SO5 3BY TEL: 0703 255111 FAX: 0703 263507 TLX: 477351



# G-5400B/G-5600B SATELLITE INTERFACE



The IF-100PC & IF-100C64 are two new computer interfaces that work with the Yaesu G-5400B and G-5600B azimuth/elevation rotators. This is possibly the most comprehensive, yet easy to use satellite antenna control interface. Supplied comprehensive software for either PC's or CBM 64/128 computers. The satellite tracking programme is valid for all present and future satellites up to the next century. Rotator control is automatic once the satellite to be tracked is chosen. Satellite data can be updated at anytime, very easily.

IF-100PC Interface, lead & software for IBMPC.....£139.00 IF-100C64 Interface, lead & software for CBM64/128....£145.00

# **TOKYO HY-POWER**



SAGRA-600

HL66V

HL166V HL37V

HL62V

**HL110V** 

**HL180V** 

HL36U

HL60U

**HL130U** 

- ★ 2m Linear Amplifier
- ★ 600W Output 25W Drive (Nominal)
- ★ 2×4CX250B VALVES

NOW ONLY £799.00

### HF LINEARS



HL1KGX 160-10m 2X4CX250B 1KW PEP RF INPUT 2KW PEP RF INPUT 70-120W DRIVE £945.00



HL2K 160-10m 2 × 3-5007 60-120W DRIVE £1425.00

### VHF LINEARS

6m 10W in 50-60W out RX Preamp £129.00 6m 3/10W in 80-160W out RX Preamp £249.00 2m 3W in 32W out RX Preamp £89.00 £135.00 2m 10W in 60W out RX Preamp 2m 2/10W in 100W out RX Preamp £215.00 2m 3-25W in 120W out RX Preamp £295.00 70cm 6/10W in 25/30W out RX Preamp £135.00 70cm 10/25W in 50W out RX Preamp £215.00 70cm 3-25W in 120W out RX Preamp £389.00

HX-240/HX-640 TRANSVERTERS 2m to HF & 6m to HF



AVAILABLE FROM STOCK FOR

> £249 80, 40, 20, 15 & 10m coverage

NOW BACK IN STOCK THE POPULAR HT-106 **6m TRANSCEIVER** £299 inc VAT

\*FREE FINANCE ON SELECTED ITEMS
On many regular priced items SMC offers Free Finance (on invoice balances over £120) 20% down and the balance over a year from this or 50% down and the balance over a year You pay no more than the cash price!
Details of eligible items available on request
"Subject to status."

PRICES & AV

CARRIAGE CHARGES
Carriage is charged on all items. Small items, Plugs, Sockets etc by post £1.75. Antennas, Cables and larger items by LYNX from £5.75. Transceivers etc, next day delivery from £8.35. Overnight delivery can be specified at extra cost for other items. Same day deposted.

YAESU DISTRIBUTOR WARRANTY Importer warranty on Yaesu Musen products. Abh staffed and equipped Service Department. Daily contact with the 'Yaesu, Musen-factory. Tens o thousands of spares and test equipment.

PRICES & AVAILABILITY SUBJECT TO CHANGE WITHOUT PRIOR NOTICE

# T MONTHS

NANCE ON THESE LEADING PRODUCTS:

IC-735



£196 deposit + 8 payments £97 88



TH77E NEW MODEL £78 dep. 8 x £38.88



**TS440S** SUPER HF **TRANSCEIVER** £228 dep. 8 x



**MVT5000 HANDSCANNER** £50 dep. 8 x £24.88



IC-R7000 Surveillance Receiver £198 dep. 8 x £98.88

TM241E NEW MODEL **2M MOBILE** £58 dep. 8 x £28.88



C528 **DUAL BAND HANDY** Incl. Nicad & Charger and Expanded receive software

£87 dep. 8 x £43.00

1991 MOBILE PACKAGE SPECIAL

ICOM IC-725 + MIC

5 Band Aerial & Gutter mount

(for 20-17-15-12-10M) AMU400 400 watt Aerial matcher.

£759 the lot!! (Save £88.85)

(Finance available - 0% finance not applicable)

### **NEW!**

C5608D 2M/70cms

True twin band, simultaneous TX/RX

£649

£130 dep. 8 x £64.88



IC-R100 ICOM Miniature HF receiver/V-UHF scanner

£100 dep. 8 x £49.88

AR3000

Unique general coverage to SHF mini receiver





**NEW C112E** 

£229

World's smallest 2M FM handy!



IC-R72 Super New General coverage receiver £130 dep. 8 x £64.88

**NEW ICOM IC-W2 DUAL BAND HANDY** 

PHONE FOR PRICE Delivery February 91

### BARGAIN OFFER

AMU400 400 Watt Antenna Matching Units by TAL. Ideal for Mobile and Marine Mobile. Handle 400 W

£49.95!!

### IC-R1 ICOM Pocket Receiver/ Scanner

£80 dep. 8 x £39.88

Swedish Keys Back at last! £79

Finance available subject to status. Typical APR 34.28%. Mail Order Finance also available - Please telephone any branch. 0% finance available on selected items from our wide range. List of qualifying items on request or please 'phone

CARRIAGE and INSURANCE ADD £6 UNLESS COLLECTING

### **New "BONITO"**

Reads colour Fax, etc. in 4096 colours.

RADIDCOM/PC for IBM Comp	£189
RADIOCOM/AM for Amiga	£189
RADIOCOM/AT for Atari	£189
SUPERSET for Commodore 64/128	£119
C64/128 Expansion Disk	£18.50
VLF VLF Converter	
DEMODISKS	£7.99

VLF Active Antenna available soon! **FULL DATA FREE ON REQUEST** 

SAE PLEASE

### COMET ANTENNA

'The *effective* aerial' **NOTE REDUCED PRICES** 

### NEW

GPX2010 Highest Gain Dual Band Base antenna in the WORLD!

7.9 Metres long 9,5dB/2M 13.2 dB/70cms ...... CDS150 DISCONE in S/Steel 25/1300 Mhz ONLY CHL72S NEW 2/Band BNC whip for Dual Band Handhelds .... £11.85

CHL72S NEW Z/Balko Droc Winny no Successful Street CHL23J 144/432 Mhz 2.15dB/3.8dB 100W Only .44 metres \$16.95 CHL23J 144/432 Mhz 2.15dB/3.8dB 100W 0.8 metres long ... \$25.30 CHL24J 144/432 Mhz 2.15dB/5dB 100W 0.8 metres long ... \$25.30 CHL250H 144/432 Mhz 3.0dB/5.5dB 200 Watts 0.95 metres long ... £32.80

2x4 Series + Tribend mobiles and base station automass 2x4M 144/432 Mhz 4.5/7,2dB 150 watt 1.53 metres 2x4 SERIES & OUAL BANDERS featuring the unique super linear convertor

2x4MAX 144/432 Mhz 8.5dB/11.9dB 200 Watt 5.4 metres "N" G. Fibre \$99.95 2x4WX 144/432 Mhz 6.5/9.0dB 200W 3.18 metres Glasslib 278.95 2x4SUPER II 144/432 Mhz 6./8.4dB 200W 2.43 metres Glassfibre \$77.35

2x4FX Compact 144/432 Mhz 4.5/7.2dB 200W 1.79 metres DUPLEX & TRIPLEX Zinc alloy discust
CFX5140 50/#44/432 Mhz 800/800/500 Watt PEP 55dB isolation

93R 1D CF413N 432/1296 Mhz 500/200W PEP 55dB isolation "N" CF416 144/432 Mhz 800/500W PEP 60dB isolation ...... £26.8D

SR Series to order only. MDND BANDER MDBILE ANTENNAS CA285 5/8 wave 3.5dB 300Watt 1.32 Metres Base loaded CA287C 7/8 wave 52.dB 200W 1.89 metres double co-phase \$22.50 CA430TM 3 x 5/8 wave 432 Mhz 6.8dB 150W 1.47 metres ... \$29.95

MONDBAND BASE ANTENNAS ABC21 5/8wave Ground Plane 144 Mhz 3.4dB 200W 1.4 metres \$24 5D

\$36.00 \$59.50 \$21.56

HF & 50 MMZ CHA-5 Vertical with Loaded Radials for 80/40/20/15/10 M 200W SSB

CHA:5 Vertical with Loaded Radials for 80/70/20/10/10/10
5.29 Metres. Features triflifer wound toroidal core

SPECIAL OFFER \$199.00
52HB4 4 EI.HB9CV Beam 10.4dB for 50 Mhz 400W SSB 3.2M CBL30 HF 1.7 — 30 Mhz Balun 1:1 1kw

CR7/DISCONE & HANDHELD ANTENNAS CDS180 Discone 28-1300Mhz + TX 6/2/70/23 ... CRZ-07 Mobile Wide-band Active ....

New "Prestige" range of ultra-high quality antennas now in stock.

Send SAE for new catalogue and full price list

For a good deal - a fair deal - the best deal

**HEAD OFFICE:** 

5 The Street, Hatfield Peverel, Chelmsford, Essex CM3 2EJ

Tel: 0245 381626/381673 Fax: 0245 381436

Hours: 9-5 (Closed Thursdays)

GLASGOW: Unit 17 Six Harmony Row 6even

Glasgow Scotland 651 38A Tel: 041 445 3060 Hours: 8.30-5.30 Mon-Fri (closed Saturday)

WIGAN: Greensway Arcade Gerrard Street Ashton-in-Makerfield Wigan, Lancs Tel: 0942 713405

LEICESTER: DAVE FOSTER (Agent) Telephone: 0533 608189 I stest calls 8.30pm please!








YOUR DROER CAN BE TELEPHONED WITH CREDIT CARD DETAILS & DESPATCHED IMMEDIATELY! FREE FINANCE ON MANY MAJOR ITEMS AT RRP. (Ask for details of qualifying items see examples above).

REALISTIC



Covers: 25 - 520 MHz And 760 - 1300 MHz

400-Channel With Hyper Scan

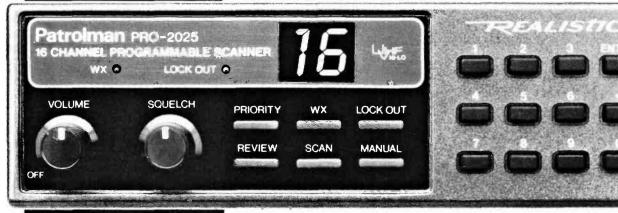
> £349 20.9135 95

Realistic PRO-2006. Features ten 40-channel memory bands, a 10-channel monitor bank for temporary storage, plus search and favourite channel priority functions. Hyper scan doubles the scanning speed - 13 or 26 channels per second. Backlit LCD display with dimmer. AM, FM-narrow and FM-wide modes. Jacks: tape out, 3.5mm headphone, external speaker, external DC power and BNC aerial input. Memory backup requires 9v battery. Measures: 76 x 222 x 209mm. Mains operation (or 12 VDC cord, extra).

### 16-Channel Mobile Scanner

Covers: 66-88, 136-174 MHz And 406-512 MHz

Realistic PRO-2025. This scanner gives you direct access to different frequencies. You can select up to 16 channels to scan and you can change your selection at any time. Features automatic two-second scan delay, memory backup, priority channel and lockout function that lets your scanner skip over specified channels. Squelch and volume controls. Jacks: power, external speaker and aerial. 12 VDC neg. gnd. only. Measures: 45 x 140 x 175mm.





All The Action As It Happens Over 500 Tandy Stores And Dealerships Nationwide. See Yellow Pages For Address Of Store Nearest You.

InterTAN U.K. Ltd., Tandy Centre, Leamore Lane, Walsall, West Midlands. WS2 7PS Tel: 0922 710000



FOR MAIL ORDER PHONE 081-997 4476







Bernie G4AOG

# LONDON'S WELL KNOWN AUTHORISED DEALER FOR YAESU, ICOM AND MOST OTHER MAKES

KING OF THE BIG ONES

**YAESU'S FT-1000** 

WITH **SO MANY FEATURES** THAT WE WOULD NEED A FULL PAGE TO LIST THEM ALL!

NOW AVAILABLE ON A.R.E. SUPER FINANCE TERMS.

48 MONTHLY PAYMENTS OF £107.84

CASH, CHEQUE OR CREDIT CARD £2995

48 MONTHLY PAYMENTS OF £107.84 PER MONTH



## KENWOOD TS-440S



One of the finest HF transceivers ever produced by Kenwood. Whether used as a base station or mobile - its superb specification rates it high amongst its competitors.

FROM **£1039** OR 48 PAYMENTS OF **£37.41** 

Power supplies from £149 Mics from £12.50

Opening Hours Monday-Friday 9.30-5.30 NOW OPEN SATURDAY 9.00-3.00pm LICENCED CREDIT BROKERS

# TOKYO HI-POWER TRANSVERTER

Turn your 2 metre rig into a powerful HF transceiver for 3-10 Watts of VHF in, 40 Watts HF out.

80-40-20-15 & 10 Metre bands.

NEW LOW PRICE OF £199

### LAST BUT NOT LEAST

OUR OFFER ON THE YAESU FT-747 STILL HOLDS --- JUST A FEW LEFT.



£499 now inc. FM
OR 48 PAYMENTS OF £17.96
a.p.r. 34.4%

ARE Communications Limited, 6 Royal Parade, Hanger Lane, Ealing, London W5A 1ET. England Tel: 081-997 4476 Fax: 081-991 2565



### 0702 206835 ters & Stanton or 204965 PRICES! FAST MAIL ORDER

25W 2M

*ALINCO* 

The Serious Alternative!

Join the hundreds of happy ALINCO users with one of these 1991 models.



### DJ-160E

3 Watts 2m FM 140-170MHz
Rx •Key pad Entry •Rotary
tuning •Scanning
•12.5/25kHz steps •21
memories •DTMF •Battery
Saver •12v DC-DC •700mAh
Pack •Rapid charger •Tone
Burst •600kHz shift •Auto
Power Off •142 x 57 x 32mm
•Rubber Duck etc



### **DJ-120E**

25 Watts 2m •140-170MHz Rx •LCD Readout •10 memories •125kHz steps •1750Hz tone •Repeater shift •12 DC-DC •Battery Saver •S-meter •700mAh Pack •AC Charger •Rubber Duck •165 x 60 x 30mm •Full UK Spec.



**DJ-560E** 

TONE SQUELCH

2m & 70cm 2W •130-174 & 400520MHz Rx •Key pad entry • Rotary tuning • 2 x Vol/Squ controls
•5/12.5/25/Lt etc steps • DTMF
•Dual Watch • Scanning • Bell
alarm •40 memories • 12v DC-DC
•Auto dial • AC charger
•700mAh pack •169 x 57 x 32mm
•Rubber Duck •Plus many other
features. •Phone for details.

**DR-112EM** 

2m FM • 25 Watts • 5 Watts Low Power • 14 memories • 6 channel steps • 4 Scan modes • 1750Hz tone • Reverse repeater • Memory skip • Priority • Call channel • fist mic • Mounting kit • Built in speaker

ERA Mk II MICROREADER VERSION III SOFTWARE RTTY-CW



£154 POST FREE

+ FREE DEMO TAPE!

**Price** 

Crash!

### SSB-CW-AM SONY SW7600

A serious protable receiver that will pull in AM broadcast and SSB DX stations from all over the world. Its pocket size makes it ideal for the traveller. Price includes universal AC PSU, Frequency manual and soft case.



£149

AC PSU CASE FREQUENCY MANUAL

DIAMOND

DJ-460E For 70cms also in stock £229



The new DR 590E transceiver should be available by about the time you read this! Compare its features and you will see why ALINCO is growing from strength to strength in the UK. Send for details.

2m & 70cms • 45 Watts • 10 or 5 Watts low power • Dualwatch • Full Duplex • Automatic Repeater Memory • 38 Memories • Auto Band Change • Reverse Repeater • 6 channel steps 5-25k12 • Brightness control • Priority • Bell Function • Detachable front panel option • Built-in speaker • Fist mic and full mounting kit • 150 x 50 x 178mm.

### KENWOOD SPECIALIST DEALER



TS 950 Available from stock!

All Models stocked **Best Deals!** 12v Rigs + PSU Phone! Wide range in stock

TH75	2m/70cms handheld	Normal £398	Special £349
TH25	2m handheld		£189
TH45	70cm handheld		£219
TH26	2m compact handheld		£219
TM431E	70cm mobile		£279
TM231E	2m mobile 50W	£289	£249

Retail and Mail Order: 18-20 Main Road, Hockley, Essex SS5 4QS. Tel: (0702) 206835/204965 Retail Only: 12 North Street, Hornchurch, Essex. Tel: (04024) 44765 VISA & ACCESS MAIL ORDER. 24 Hour Answerphone. Open 6 Days a Week 9am-5.30pm. Rail: Liverpool St./Hockley or District Line/Hornchurch

**ALL MAJOR BRANDS STOCKED** 

LARGEST IN SOUTH EAST

AOR

### PHOTO ACOUSTICS LTD

58 High Street, Newport Pagnell, Bucks. MK16 8AQ.

Telephone: 0908 610625 FAX: 0908 216373

**SUPER** 

MOBILE

AT A

BARGAIN

CARRIAGE

£6.00

2M FM PRICE!!

25. Watts



**Dual Bander Detachable Head** 

Rx. Option: 137-174/410-470MHz

CARRIAGE £6.00

- **Dual Display**
- Full Duplex
- Separate Controls 6 Ch. Steps
- Multiple Scan
- Repeater Memory
- Auto Band Change **Bell Function**
- **Dual Illumination**
- Reverse Repeat
- 1750Hz Tone Priority Functions Mute Function
- Multiple Memory
- Detachable Head
- Up/Down Mic.
- All Hardware ● 150 × 50 × 178mm

£159

£289

4 Scanning Modes
 Size: 140 × 40 × 170mm
 New Display
 1750Hz Torie

**DR-112EM** 

DUAL BAND AMPLIFIER (FM) 144-148MHz & 430-440MHz A world first, this amplifier is the ideal companion for the current range of dual band handheld radios. The amplifier automatically senses the TX output band and provides full duplex operation. The inclusion of a dual band GaAs FET pre-amp provides a noise figure of 1.2dB. Single input and single output with built-in duplexer makes for simple installation. Power input can be 1-6 Watts for an output of 20-30 Watts. Model VUR-30. Price: £229.

### MAST HEAD GaAs FET Pre-amps. 144-148MHz or 430-440MHz. P&P £6.00

At last a really high performance mast head pre-amplifier. No matter how good your equipment, you cannot escape the loss of received signal down the coax line. In a typical station this will be at least 2dB, and in many cases significantly more! Fitting a mast head pre-amp is like using coax cable with zero loss! The Microset amplifiers are fully weatherproof and provide a typical noise figure of 0.9dB. 13.8 Volts at 80mA is required and a voltage failure will result in the pre-amp being by-passed.

PR145 Handles transmitters up to 100 Watts. Price: £75, P&P £6.00 PRH145 Handles transmitters up to 500 Watts. Price: £109, P&P £6.00 PR430 Handles transmitters up to 100 Watts. Price: £85. P&P £6.00

### POWER SUPPLIES

ALINCO

Miser's

Mobile!

144–146MHz
5, 10, 12.5, 15, 20, 25KHz Steps
14 Memories
Rotary Selector
A Security Andrea

PT107 PT110 PT120 PT135	13.5V 13.5V 13.5V 13.5V	7 Amps. 10 Amps. 20 Amps. 30 Amps.	180 × 165 × 100mm 200 × 240 × 130mm 200 × 300 × 130mm	3.25kg 5.6kg 7.6kg	£39 £69 £119 £149
----------------------------------	----------------------------------	---	---	--------------------------	----------------------------



100

4-25

10-50 200

SR100

SR200

ply requirement.



18dB

18dB

12A 46×102×210 0.75

A superb range of rugged amplifiers offering linear amplification and suitable

for FM, CW and SSB. Features include RF sensed switching, Hermetically

sealed relays, Reverse Voltage protection, switch selected GaAs FET pre-amp

VSWR protected, Stripline Technology, continuous operation and 13.8V sup-



TS-440S £1.138

9dB

The TS-440S is probably the most successful HF transceiver ever made by Kenwood, and this is no surprise when you realise that it is virtually a mobile version of the TS-940S. I can't put it better than Geoff Arnold in his review of the TS-440S: "The receiver in particular is a joy to use". He was not wrong, and just ask any TS-440S owner to confirm it. All band, all mode operation, with a receiver covering 100KHz to 30MHz; the TS-440S is unbeatable at any price.

### TH - 77E **DUAL BANDER**

- World's smalles package for 2M/ 70cm dual bander
- 5W & hi-low power output Dual scan-dual
- VFO's Built in DTSS and
- pager function

  Larger dual
  displays

  40 multi-function

### TH-77E £389

Full range of accessories for all models



### TH - 27E / TH - 47E Choice of 144MHz and

- 430MHz models 5W/2.5W.1.5W
- options Multi-function
- scan
- 40 multifunction, split freq memory channels
- ★ DTMF memory ★ Large LCD
- ◆ Built-in timer
- TH-27E £249 TH-47E £269

## The Directors & Staff of PHOTO ACOUSTICS LTD.

would like to wish all their customers a very Happy Xmas and a Prosperous New Year!!

# IC-725 Budget HF



- General Coverage Receiver
- 105dB Dynamic Range
- 100W Output
- DDS System
  - CI-V Computer Control
- Scanning

PRICE £759.00 CARRIAGE £12.00

Figure 1 and AUTHORISED AGENTS FOR KENWOOD, ICOM, YAESU & STANDARD. FULL SERVICE FACILITIES AVAILABLE APPLY FOR DETAILS

SPEND UP TO £1,200 INSTANTLY WITH A PHOTO ACOUSTICS LTD, CREDIT CHARGE CARD — A
PART EXCHANGE WELCOME, ASK FOR KERRY G6IZF OR ANDY G4YOW
RETAIL SHOWROOM OPEN MONDAY-FRIDAY 9.30-5.30, Saturday 9.30-4.30

Goods normally despatched within 24 hours. Please allow 7 banking days for cheque clearance. Prices correct at time of going to press - E&OE





# Keylines

It's become rather obvious that many of our readers have entered the amateur radio hobby via the 'instant' facility provided by CB. This fact has been clearly pointed out to me by the letters that arrive in the PW office every day.

Despite the - often misguided - dislike of the CB facility by established radio amateurs, it's here to stay! I'm no different to many people, in that I find that the pseudo 'American cowboy' accents - adopted by some operators - annoying. Fortunately these characters have mostly (here in the southwest anyway!) wandered back to the cinema where they belong!


However, many of us use CB and it still provides a useful service - and if that's what they want - an introduction to the radio hobby. Now that we have changed the format of 'Backscatter' and Ron Ham's new 'Reflections' column is under way, the time has come to provide the 934MHz and 27MHz CB with their own joint column.

The new 'CB - High & Low' feature, takes over the fertile ground ably prepared by our friend Rick Maybury in 'CB Corner'. The column will look at the 934MHz scene at the 'high' end every month, and then drop down in frequency - so to speak - to see what's on 27MHz.

Our contributor 'Quaynotes' will be expecting your reports, comments,
criticisms and ideas. Keep
them coming - if you're to
get the planned one and a
half pages every month,
you'll have to send them direct to 'Quaynotes', c/o
Practical Wireless at our
usual address. As usual - it's
up to you!

### Where To Now?

I was genuinely surprised when I heard that the RSGB had not won the contract to run the proposed Novice Licence examinations. The Society had set great store by



the proposals. In fact the RSGB were very confident that they'd get the contract and said so! The bad news must have come at a very difficult time especially when the appalling financial state of the society is taken into account.

Obviously the government - via their agents the DTI - considered that either (or both) the tendered costs and City & Guild's experience in the examination field outweighed anything the RSGB could offer. Now that the blow has been struck, I have to be honest and say that I'm in two minds on the subject. In other words - I have doubts in both directions - for and against the RSGB getting the contract.

My worries in one direction are backed up by the doubts of many readers (many of whom are RSGB members) who were concerned that the society would not have been able to cope with the extra workload. This genuine concern is often 'backed up' by complaints that "I wrote to the RSGB and I've never received a reply", etc.

I tend to agree with people who expressed concern about the extra work-load, and that the society might not have coped at headquarters level. However, I don't fully sympathise with those who say that they didn't like the idea of literally having the Novice Licence scheme under the almost total control of the RSGR

Still, there's no point in arguing! The decision is taken, we're stuck with it. But, where do we go now? The terse announcement on GB2RS only said that the C&G had won the contract. Unfortunately, I think the real problems are about to begin. The Novice Licence examination - as explained to me and other interested parties at a meeting at RSGB Headquarters, would be an unusual exam in many ways and will need a special approach from the authorities point of view!

### No Cheating Needed

Unlike any of the C&G's many other exams, the Novice Licence test itself, was (is?) planned to take place with the actual licence document placed in front of the candidate. During the examination (as I understand the process) the examinee would be able to look up the appropriate answer.

The argument behind this approach is that the candidate would be able demon-

strate ability to research and interpret the document and thus be able to understand restrictions, the law, and regulations.

Many of you won't agree with this procedure, but I think that in practice it could work - given the right examining body and staff. I've much respect for the C&G. I also have no doubt that there are many readers who've taken the RAE, and the many other examinations run by the organisation, who feel the same way.

### **Hushed Hall**

Despite the respect I have for the organisation, I wonder how the C&G plans to operate the Novice exam? Will it be held in the way that they've run their other exams over the years? If they do, I can just imagine the scene: A 'hushed' hall, invigilators quietly pacing up and down past row upon row of bowed heads. I can also imagine the intimidating effect on the 12 year-old boy in that corner over there ves, that one - next to the big chap taking the Welding & Metallurgy examination!

Fair enough, I'm joking but it will be interesting to see just how the C&G do intend to run the exams. You can be sure that this particular exam - bearing in mind the extremely wide range of ages of the people who could be taking it each time won't fit into the usual C&G format.

Perhaps, remembering the valuable groundwork laid by the RSGB (and despite the confusion we must pay tribute to this) the C&G may be able to call on expert help? At least you can honestly say that radio amateurs do know their hobby. Our national society may not have the organisational, financial or inertial abilities to run the entire scheme but the RSGB and radio amateurs in general MUST be involved somehow!

### **Orderly House**

I'm hopeless at money management. My wife, and anyone else who knows me, will tell you that I could lose a £5 note in a locked, empty room! But I do know my limitations - and avoid any job that entails money-handling. You've probably noticed that at rallies and shows where, for safety's sake I avoid taking money from readers at the PW stand!

My family and I now work to a strict budget. Gone are the days where I would buy equipment on a 'whim'. All expenditure is planned now - although I drive the car 'on a wing and a prayer'! So, if I can do it - why can't the RSGB do the same? I think it's time that the society - if it's to survive - must employ a professional 'money manager'. If, as the society itself says, every member counts, then every subscription must be accounted for in a correct, useful and wise way.

Who was it that said that 'A camel was a horse designed by a committee?' Perhaps they were right!

A happy, peaceful Christmas and good New Year to you all, 73 de Rob Mannion G3XFD.

# Receiving You...

Send your letters to the Editorial Offices in Poole, the address is on our contents page. Writer of the Star Letter each month will receive a voucher worth £10 (o spend on items from our PCB or Book Services, or on PW back numbers, binders, reprints or computer program cassettes. And there's a £5 voucher for every other letter published.

Letters must be original, and not duplicated to any other magazines. We reserve the right to edit or shorten any letter. Brief letters may be filed via our Prestel Mailbox number 202671191. The views expressed in letters are not necessarily those of *Practical Wireless*.

### \*\*\*\*\*\*\*

### Dear Sir

I have just spent a fascinating couple of hours reading a 1937 copy of the *T & R Bulletin (Radcom)*.

Not a lot has changed - apart from prices. Human
 nature certainly hasn't, even in those days they had more
 than an average quota of 'wallies' on the bands, and even
 the odd expletive!

What did take my interest was an advert for *Short Wave Magazine*. The November 1937 issue carried no less than 40 pages of constructional articles, all for the cover price of sixpence - try beating that!

The good old days? - I wonder. Even then, according to readers letters, the 'home-brew versus the commercial equipment' argument was already in full fling, as was the criticism of the 'absolute method of using Morse'.

One thing I do feel sad about is that I have missedby 53 years - the chance to buy a brand new McElroy bug key for £1.90, and an imported American Communication receiver for just £9.

Ah well, you can't win them all!

N. Kirk G3JDK Rotherham Yorkshire

Editor's Comment: We do still try to 'fly the flag' for
 home construction - but it's up to you, the reader to
 respond with ideas, comments and projects. Keep
 'em coming!

### • • Dear Sir

In two recent 'silent key' sales I attended, the family were surprised and pleased with the cash realised by the sale.

I know that in one case
the widow had let the
'dustman' collect the
gear. Unfortunately,
although a friend rushed
to the house - he was just
too late!

If you're in the same situation, ask an amateur friend to help dispose of unwanted equipment.

Francis Rose G2DRT

Francis Rose G2DRT High Wycombe Buckinghamshire

Editor's Comment:
G2DRT is offering sound
advice. Many recently
bereaved XYLs have
'lost out' in this way.
We would be pleased to
announce 'silent key'
sales in 'Newsdesk '91'
and on the 'WirelessLine' news bulletins,
and don't forget to
involve your local club
whenever possible.

Below is a letter recently received in our offices from a member of the forces based in West Germany, who's writing on behalf of his unit to say

### Strawberries From The Gulf

a very big thank you to

Arrow Radio Ltd in

My unit is preparing to go to the Gulf to assist the United Nations. When I received the orders to go I wrote to two companies and telephoned Arrow Radio Ltd. in Glasgow, asking that they donate a receiver to help with the

boredom and the lack of communication with the outside world.

Instantly, Jim GM0AAJ, offered to assist and sent two communications receivers that very day which are now on their way to the Gulf.

Ireceived one letter from the other companies that said "Sorry, but all the best in your endeavours....". The other British company did not reply.

So, I would like to say a very **BIG** thank you to Arrow Radio from all the men of this unit for the donation and the great assistance you have given us.

Why Strawberries I hear you say, well it is the Army term for a pat on the back or do the readers know better?

Any more donations of good h.f. receivers for the men would be gladly received.

### Dear Sir

Glasgow.

As a regular reader of *Practical Wireless* (and also *Short Wave Magazine*), I was very pleased to see my letter published in the August issue of *PW*.

I wonder how many readers relate their name or hobby in the name of their house or their pets, etc. I note that Ron Ham has named his house 'Faraday'. It would be interesting to find out if there are any others, and in answer to the obvious my house is not called 'Paradise Lost'

Thanks for the two great magazines! Peter Milton, Stocksbridge, Sheffield.

### Dear Sir

The problem of piracy upon the Amateur bands has been with us for a very long time. The misuse of v.h.f. repeaters is well known and well documented. However, similar illegal transmissions on the h.f. bands do not appear to attract the same level of attention from the relevant authorities. I for one, am not aware of any successful prosecutions of offenders.

Whilst you have to accept that direction finding techniques at v.h.f. are relatively straightforward, I suspect that the failure to apprehend the h.f. offenders is more a result of lack of pressure upon

authorities than a lack of the requisite technology.

To determine the measure of the problem, you only have to listen around the DX portion of 3.5MHz, most evenings after 11.30pm, clock time. One or two of these persons can be heard imposing carriers upon the working frequencies, making childish remarks, etc.

Now if this were the sum total of the problem, it could be treated with a measure of good humoured tolerance. However, one of these persons has taken to targeting those operators least able to deal with the situation. I refer to amateurs who have had

the misfortune to experience severe illness or disability.

The appalling personal attacks upon one or two such operators are utterly unacceptable. This, together with false allegations of serious criminal activity directed at specific amateurs, has prompted this letter.

In order to prosecute such offenders, they must be located and identified. If the Radio-communication Agency, for whatever reason, is unable to act, then we must help ourselves. I cannot accept that licensed amateurs and serious short wave listeners would not be

aware of illegal activity in their own locality. Signal strength alone could be a first indication.


There is strong evidence that one of these pirates is operating in the Wednesbury area. He even boasts of having operated illegally for seven years or more and that he does so with the full knowledge of the local amateur community. If there is ever a grain of truth in this claim, then perhaps it is time for us all to drop any interest in radio and take up a different activity, such as mugaina!

Should anyone have knowledge of such illegal operating, please advise the RSGB and the DTI, in order that action can be taken to bring this most offensive form of pirating to an end.

### T. Tuite GW0NSR Penmaenmawr Gwynedd

**Editor's Comment: In** the last few weeks the Radiocommunication Agency announced that they have taken action against illegal 6MHz 'pirate' operators in Scotland. However, as I've heard some of the idiots who try to disrupt 'nets' such as the WAB on 3.5MHz, I know we've got a problem. If we don't 'clean up our act' - amateur radio will degenerate into a radio 'slanging match'.

## **Competition Corner**



Across		Down	
8	Speedy landing place (6)	1	Sudden stop shortens trousers (6)
9	In coal (anag.) (6)	2	Exercise with water (4)
10	Fight round with R! (5)	3	Greet cross-breed (6)
11	Enclosed area indicates volume (4)	4	French coin for Spencer (5)
12	Albert's Xmas introduction in Trafalgar Square (4)	5	Sea above Poland (6)
13	(and 29 across) Tracked drawing (7, 7)	6	Talent, present at Christmas (4)
15	Further argricultural location (6)	7	Regional speech (6)
17	Star warehouses on the move! (6)	13	Circus act co-co-ed off! (7)
19	Monthly emergency day (3)	14	In come the visitors! (7)
21	Depressed insect underneath (5)	16	Sticky situation for Eskimos (5)
22	I rota contains magnitude (anag.) (5)	18	Additional equipment small acting (5)
23	Right tool for top Welsh (3)	19	Paper on location (3)
24	Questionable reply (6)	20	Japanese craving (3)
27	Get away from it all (6)	25	Limited width should go straight (6)
29	See 13 across (7)	26	Fraudulent manipulation of outfit (6)
31	Spoken song round 6 down (4)	27	Planetary lines house foxes (6)
33	Polite archery manoeuvres (4)	28	Energy or forces work (6)
34	Large victim for Jack (5)	30	Protection device may change (5)
35	Moving rig hangs around (6)	32	Couple (4)
36	Warning lights on chancy game (6)	33	Gossips be noisy! (4)
	Subscription D Voucher (Plea	ese tick cho	pice of prize)
	ress		
*****			***************************************

Postcode

Complete the crossword, fill in the form and send your entry to PW Publishing Ltd., January 1991 Crossword Competition, Enefco House, The Quay, Poole, Dorset BH15 1PP. Closing date Friday 18 January 1991. The Winner can choose either a years subscription to PW or a £20 voucher to spend on the Book Service or other PW services. The two runners-up can choose a six month subscription or a £10 voucher. The Editor's decision on the winner is final. no correspondence will be entered into.

### **Services**

### Queries

We will always try to help readers having difficulties with a *Practical Wireless* project, but please note the following simple rules:

1: We cannot give advice on modifications to our designs, nor on commercial radio, TV or electronic equipment.

2: We cannot deal with technical queries over the telephone.

 All letters asking for advice must be accompanied by a stamped, self-addressed envelope (or envelope plus IRCs for overseas readers).

4: Make sure you describe the query adequately.

5: Only one query per letter please.

### **Back Numbers & Binders**

Limited stocks of many issues of PW for the past years are available at £1.65 each including post and packing.

Binders, each holding one volume of *PW*, are available price £4.50 each (£1 P&P for one, £2 for two or more).

Send all orders to the Post Sales Department.

### Subscriptions

Subscriptions are available both for the UK and overseas. Please see current issues for the latest prices.

### **Constructional Projects**

Each constructional project is given a rating to guide readers as to its complexity.

Beginner: A project that can be tackled by a beginner who is able to identify components and handle a soldering iron fairly competently.

Intermediate: A fair degree of experience in building electronic or radio projects is assumed, but only basic test equipment is needed to complete any tests and adjustments.

Advanced: A project likely to appeal to an experienced constructor and often requiring access to workshop facilities and test equipment for construction, testing and alignment. Definitely not recommended for a beginner to tackle on their own.

Components for our projects are usually available from advertisers. For more difficult items a source will be suggested in the article. Kits for many of our recent projects are available from CPL Electronics and FJP KITS, both of who advertise in the magazine. The printed circuit boards are available, mail order, from the Post Sales Department.

### Mail Order

All PW services are available Mail Order, either by post or using the 24hr Mail Order Hotline (0202) 665524. Payment should be by cheque (overseas orders must be drawn on a London Clearing Bank), Access, Mastercard or Visa please.

### Wireless Line

This is an information service for the radio enthusiast, updated each Friday. Calls cost 44p per minute peak time and 33p per minute offpeak. The number to ring is: (0898) 654632.

# Newsdesk 191

### **Cirkit Catalogue**

The latest edition of the Cirkit Electronics Constructors Catalogue is now available. The 184-page catalogue is available from Cirkit and most large newsagents, priced £1.60.

Cirkit Distribution Park Lane
Broxbourne
Herts EN10 7NQ.
Tel: (0992) 444111 Sales or (0992) 441306
Enquiries.

### 100MHz Oscilloscope

STC Instrument Services have introduced a 100MHz real-time oscilloscope to its range of Philips 'Smart Scopes'.

A feature of the PM3070, which shares all the main functions of the established PM3065, is its on-screen measurement cursor with an innovative zoom back-up. The zoom capability is ideal for applications where signal detail requires to be enlarged to increase time resolution and can be carried out with the touch of a button.

Other features include triggering up to 150MHz; multiple display modes; an auto-set facility for instant display of a signal; touch switch control of all major functions; and a large l.c.d. display which provides continuous readouts of instrument status and selected settings.

Signal measurements are accomplished simply by positioning the cursors on the waveform and the results are displayed at the top of the c.r.t. Cursors can be used in both of the available timebase modes and enable risetime, amplitude and absolute/relative time measurements.

For further details, contact:

Tony Leach STC Instrument Services Edinburgh Way Harlow Essex CM20 2DF. Tel: (0279) 641641.



### **Scouts Exchange Greetings**

Lowe Electronics of Matlock, Derbyshire have helped over a quarter of a million scouts exchange greetings and news with other Scout members throughout the world. Every October, the Scouts take part in an annual event known as Jamboree-On-The-Air and last year the Scouting Association set up their own amateur radio demonstration station. Based at Gilwell Park, near London, the station was equipped with modern radio transmitting and receiving equipment, supplied by Lowe Electronics. The station has given thousands of young people the opportunity to learn about radio communication and talk to people throughout the world.

### Transmitter Facilities Available

**BBC World Service** recently welcomed the decision of the Czechoslovak Federal Government to make available transmitter facilities and frequencies for its programmes in Czechoslovakia, the first such arrangement for the BBC in Eastern Europe. The Government offer is being made on an interim basis pending reallocation of broadcasting frequencies due when Czechoslovakia's broadcasting bill becomes law early next

BBC World Service is proposing a 24-hour station broadcasting on f.m. or m.w. in three languages - Czech, Slovak and English. English language teaching programmes would also be included.

### A Must For Exporters

It makes legal and commercial sense to ensure that your exports comply with the technical requirements of your target country, but researching these requirements is never easy. BSI's Technical Help to Exporters department has done all the hard work for you in a new 70-page one volume guide, called Electrical Equipment USA.

The guide has been extensively updated to keep pace with one of the most demanding markets in the world.

A wide range of domestic, commercial and industrial electrical equipment is covered, including that used in hazardous locations.

This latest edition identifies US standards, regulations and approval procedures applicable to electrical equipment throughout the USA; it also gives details of organisations responsible for applying and enforcing US regulations; and lists recognised testing and certification bodies.

Available from BSI Sales as Ref. TH203457, priced £95.00.

BSI Sales Linford Wood Milton Keynes MK14 6LE. Tel: (0908) 220022.

### The 1991 Youth Skills Olympics

The search is on to find the two best young electronic technicians that Britain can enter for the 1991 Youth Skills Olympics in Amsterdam. They will be part of the Electronics Examination Board's national team, comprised of representatives of 35 trades. One technician will compete for the Consumer Electronic craft awards and the other for the Industrial Electronics Award.

The British Team will enter under the auspices of 'UK Skills', a new management body which operates under the umbrella of the City & Guilds.

The Electronics Examinations Board has agreed to assist in finding, selecting and training competitors in the two electronics trades and welcomes help from any source.

The standard of the competition is high and demands first class skills in fault-finding and the use of tools. The level of theoretical knowledge required equates to HNC level. Competitors must not be more than 22 years old during the year of the competition (1991).

They hope to discover

about ten potential competitors in each trade group, who will have support and they hope, sponsorship from their employers. There will be a testing/selection period and the two most promising youngsters in each trade will be selected for further training before they go to Amsterdam as competitor and back-up

For further details, contact:

Peter Bennet
Examinations Officer
Electronics
Examination Board
Tel: 071-8363357 Ext 201.

### Radio Marathon

Two Maltese radio amateurs are organising a radio marathon in aid of the handicapped. The special callsign used for this event is 9H3HTH (Help the Handicapped).

Funds gathered during this 120-hour event depend on the number of QSOs. This station will officially open on 30 December 1990 at 2300 until 3 January 1991 at 2300 (all times GMT). Frequencies to be used are one of the following ranges:

(20m) 14.225-14.275MHz

(15m) 21.225-21.275MHz

(10m) 28.250-28.500MHz on phone, 14.030-14.060MHz c.w.

Operators are lan 9H1BK and Sergio 9H1BU.

### **New Bulgin Component Catalogue**

Just published, the new A. F. Bulgin Component Catalogue offers design engineers, buyers and specifiers a complete guide to the company's extensive range of electrical and electronic components.

Full technical data for all products - from battery holders to waterproof switches - are presented in easy-reference format throughout the extensively illustrated 215-page publication. Full ordering details, complementary product shots and circuit diagrams enable users to select and design in the appropriate components for their equipment and systems.

Available upon request from:

A. F. Bulgin & Co PLC, Bypass Road

Barking, Essex IG11 0AZ. Tel: 081-594 5588.

# Newsdesk

### **Practical Guide**

New ideas, be they the brainchild of innovative individuals or giant corporations, require effective legal protection if they are to be exploited successfully in today's highly competitive-and increasingly international - markets.

Fortunately, help is at hand in the form of an eminently understandable guide to patents and trade marks by leading authority, Laurence Shaw.

The Practical Guide for People With A New Idea (Patent Eye, £9.95), first published in 1982 and now extensively updated, provides step-by-step advice from the initial assessment of how best to protect an idea, to the defence of rights in the event of copying and the licensing of rights for royalty.

Separate sections are devoted to patents, design, trade marks and copyright, and plant breeders rights, with the author explaining how to take advantage of each mechanism.

Available direct from: The Patent Eye George House George Road Birmingham B15 1PG. Tel: 021-456 2269.

### **VHF Communications**

KM Publications will, as from 1 January 1991, be publishing VHF Communications here in the UK. There will be an increase in the annual subscription rate from the present level of £9.75 to £12.00. This includes all UK and overseas surface postage costs. Air Mail is charged extra.



### The World's First

Wordsafe, the world's first desk-top multichannel voice logging recorder incorporating helical scan technology, was recently unveiled by Bacal Recorders Ltd. Wordsafe is the first communications recorder to provide up to 32 channels and more than 24 hours continuous recording on a standard VHS cassette in a compact, easy-to-operate machine

The use of VHS and helical scan makes Wordsafe a powerful machine and the combination of an interactive display panel, simple controls and easily inserted cassettes ensures that, in day-to-

day use, the recorder can be operated accurately and reliably by any member of staff without specialist training or technical knowledge.

Wordsafe is especially suited to general office environments where there is a need to record all the telephone transactions, yet where space is restricted. The high level of security offered, together with the operational simplicity, will also appeal to longerestablished users, such as the emergency services and air traffic, harbour and seaway control installations.

Further details from: Racal Recorders Ltd. Hardley Industrial Estate, Hythe Southamton SO4 6ZH.

### Stereo Sound For Television

NICAM Digital Stereo was introduced to TVS Television and Channel 4 in parts of Kent and also to Tyne Tees Television and Channel 4 in parts of Northumberland and County Durham from the end of October. This is part of an IBA initiative to bring the new digital audio technology to almost 80% of British viewers by the end of this year.

NICAM stands for Near-Instantaneously Companded Audio Multiplex. It adds a special digital signal to a standard television transmission to enable reception of stereo sound with quality similar to Compact Disc. The system can also be used to provide a second language soundtrack. Stereo sound adds another dimension to the television viewing experience, especially for music, drama, sport and light entertainment. Most recent feature films have been produced with astereo soundtrack. The number of stereo programmes and films on ITV and Channel 4 is increasing. Those with digital stereo sound are identified in *TV Times* and on ITV's Oracle and Channel 4's 4-Tel teletext services.

In order to receive NICAM, it is necessary to have a TV set or video cassette recorder (VCR) incorporating a NICAM decoder. In the last year or two, a wide variety of receivers and VCRs have been produced with the option of NICAM sound. Older sets with stereo speakers will probably not be suitably equipped. These were meant for connection to an external stereo source, such as a stereo VCR playing back pre-recorded films. However, it may be possible to 'retro-fit' some of these older 'stereo' sets with a NICAM decoder, or make the necessary connections to a NICAM VCR. Local dealers can advise. Once equipped with the hardware, no special antenna arrangements will normally be needed-if the picture is acceptable the sound should be perfect. NICAM also offers a significant improvement in mono sound.

The introduction of NICAM on a national basis is geared to a major IBA project to replace the original ITV transmitters, installed about 20 years ago. The IBA has already converted the programme distribution networks for ITV and Channel 4 (S4C in Wales) to digital stereo operation. Together with the NICAM transmission system, this provides an all-digital path for the sound channel from the studio right through to the domestic receiver.

NICAM test transmissions, consisting of regular programme sound, have begun from the Dover and Pontop Pike transmitter and dependent relay stations. In the period leading up to official service on October 26, the IBA may have to interrupt the NICAM signal for essential engineering purposes. Existing mono sound will not be affected.

NICAM Digital Stereo was also introduced to Central Television and Channel 4 in parts of Warwickshire, Staffordshire and the West Midlands from the end of November.

### DADARS 1991 National 144/146MHz Contest

The fifth Derby & District ARS Two Metre Contest will be held on Sunday 10th March 1991 between the hours of 1300 and 1700GMT. A copy of the Rules is available upon receipt of an s.a.e. from the club at 119 Green Lane, Derby DE1 1RZ.



PRICE INCLUDES FREE IBM-PC, CBM-64 DATA AND FAX SOFTWARE ON DISK

## PK-232 MBX Multi-Mode Terminal Unit

With over 40,000 units shipped, the PK-232 is the world's leading multi-mode data controller. The PK-232 MBX combines Morse Code, Baudot, ASCII, AMTOR/SITOR, HF and VHF packet, WEFAX transceive and NAVTEX receive in one comprehensive unit.

- Exclusive SIAM™ Signal Identification and Acquisition mode
- •20 front panel status Indicators
- ●TDM Time Division Multiplex
- PakMail™ mailbox with 3rd party traffic
- FAX printing supports most printers
- Two radio ports
- Host Mode program control
- KISS mode for TCP/IP
- •32K Lithium backed RAM

PK-232 MBX: £299.95 inc. VAT (£5.00 post and packing)



ICS Electronics Ltd. Unit V, Rudford Industrial Estate, Ford, Arundel, West Sussex BN18 0BD
Telephone: 0903 731101 Facsimile: 0903 731105

# Newsdesk

### **Britain to Russia**

Co-Channel Electronics, which has bases in Bristol and Newport, was sought out by world-renowned balloonist Don Cameron for his recent attempt at the first-ever hot-air flight from Britain to Russia - a successful attempt given expansive coverage by the national and local media.

The 48-hour flight was carried out in the prevailing spirit of 'Glasnost'. Cameron's copilot was Russian Gennadi Oparin, a former Aeroflot pilot.


The pair spent the time in a cramped 1.8m by 1.2m capsule, suspended below a balloon 30m high and containing 1698m³ of non-flammable helium. Both men had to wear special thermal suits as at heights of up to 5490m, temperatures were well below freezing.

Space being at such a premium, much of the equipment supplied by Co-Channel had to be built into the craft, including the radio safety systems that would start transmitting automatically in case of difficulties.

So, why did Cameron choose Co-Channel? "Perfect communications were vital at all times", he explained. "We had to follow precise weather patterns to keep on course, so we had to rely on up-to-the-second data from our operations centres in England and at Leningrad in the Soviet Union. We knew from past experience in rather more 'mundane' operations of our business, that Co-Channel are reliable and efficient - and can always supply the personal touch - in supplying, servicing and advising on any form of radio and electronic communication systems.

Co-Channel Electronics are an established company in the mobile communications field. Their technical and engineering staff install, maintain and repair all makes of mobile communications.

And as Don Cameron's latest record-breaking flight demonstrates, it's not just the individual customer who wants a cellular phone that Co-Channel can deal with. Indeed, the sky's the limit!



### **Competition Winners**

The lucky winner of the November PW **Dewsbury Electronics** Supa-Tuta Competition is Chris Toulson G1UHE who lives in Sheffield. The runners up - each receives a year's subscription to PW are: Mrs. M. Murray GM0CMO in Edinburgh, David Tunna from Manchester, Alfred Bowie from Fochabers, Cyril Hutchings G3LCA, Somerset. Winners will be notified by post

August PW'How

Many Words'
Competition: The editor will be in contact with entrants to this competition. We were inundated with computer-generated entries which has caused problems in checking answers!

September PW
Crossword
Competition: The winner
of the year's subscription
is Brian Winger from
Whangarei in New
Zealand and the two
runners-up with six

months subscriptions are: R.P. Neave Manningtree Essex, R.F. Hills of Milnthorpe Cumbria.

October PW'Spot
The Difference'
Competition: The winner
of the year's subscription
is E.W.P. Jones
GW3HAW of Barry,
Wales. The runners-up
with six month
subscriptions are
Matthew Moore of
Belfast and Ken
Thompson in Washington
USA.

### Highly Successful

A new version of the highly successful Storehouse instrumentation recorder, which provides a 100% increase in the recording duration of each tape, has been developed by Racal Recorders Ltd, of Hythe, Hampshire.

The new recorder, the Storehouse DD-2 (double density 2MHz), incorporates doubledensity record and replay heads which enable twice as much data to be recorded on each reel of tape.

The DD-2 is the same compact size as the original Queen's Awardwinning Storehouse. The DD-2 retains the rugged portability and fully automatic calibration and equalisation features which have led to its use in military and aerospace-related applications in five continents.

Extended recordings

can be made without loss of data bandwith using the DD-2. It provides operational and cost-saving advantages in reducing tape storage space and usage and reloading times. It will also permit longer duration missions and trials in applications where large volumes of data are collected.

Storehouse has been sold to more than 30 countries throughout the world, where it is used in applications such as front-line gathering of electronic and communications intelligence, and sonar and radar information: vehicle research and development, including train rolling stock and airframes: and missile telemetry and data gathering.

Racal Recorders Ltd. Hardley Ind Estate Hythe Southampton SO4 6ZH.

### Internation LMR Exhibition 1991

The International Land Mobile Radio Exhibition, to be held on 21 & 22 May 1991, is a Conference and Exhibition of the latest developments in two-way communications, which is held once every two years, in Johannesburg, South Africa.

The latest events have been of a national level, but next years exhibition is designed to include the international market and to accommodate speakers, exhibitors and visitors from countries such as the USA, Australia, UK, USSR and Hungary.

The Land Mobile Radio Association is the central body for the radio communication industry of South Africa. They will stage the latest developments in the industry through their two-day conference and exhibition. The conference is fully sponsored by the Association, thereby extending a free invitation to all concerned.

The exhibition boosts a very high standard and is housed in a modern exhibition centre, the World Trade Centre, which is fully air-conditioned and carpeted.

Furthermore, overseas visitors will enjoy its close proximity to luxury hotels and the Jan Smuts International Airport. Special rates on hotel accommodation, car hire and other services will be available.

Enquiries for exhibiting, conference attendance, hotel bookings, etc, can be made to:

Strategic PO Box 3590, Randsburg RSA 2125. Tel: (2711) 886 3450.

### **Advance Information**

In response to many requests, QuartSLab shall be stocking a range of popular crystals for the 70MHz band from mid-January for both the Pye a.m. and f.m. Westminster transceivers. Price £7.00 per pair or £3.50 each.

QuartSLab Marketing Ltd. PO Box 19, Erith, Kent DA8 1LH. Tel: (0322) 330830.

# ewsdes

### **Club News**

Wimbledon & District ARS meet on the 2nd & last Friday of each month, 7.30pm in St. Andrews Church Hall, Herbert Rd, London SW19. In 1991, they have New Years Resolutions on January 11, and R(F) Burns Night (Working GM) on the 25th. All enquiries to their recently appointed secretary Chris Frost G0KEB, 61 Selbourne Avenue, Tolworth, Surrey KT6 7NR. Tel: 081-397 0427.

Plymouth RC meet Tuesdays, 7.30pm in the Frederick Centre, Plymouth. January 8 is a Construction Club Night. CW Classes with Jack G3GZQ and RAE Classes with Peter G6ZKO. Further details from Peter G6ZKQ at 21 Elmbank, Buckfastleigh, Devon

TQ11 0DN, Tel: (0364) 43433.

Kidderminster & District ARS meet every other Tuesday, 8pm at the Queens Head, Wolverly, nr Kidderminster. You don't have to be a radio ham to attend, all welcome. Details from W. D. Dancock, 75 Aveley Common, Stourport-on-Severn, Worcs **DY13 0NG.** 

Derby & District ARS meet Wednesdays, 7.30pm at 119 Green Lane, Derby. January 2 is a Junk Sale and the 9th is The Year In Retrospect. More info from Richard Buckby G3VGW at 20 Eden Bank, Ambergate, Derby DE5 2GG. Tel: (0773) 852475.

Preston ARS meet Thursdays (fortnightly), 8pm at The Lonsdale Sports & Social Club, Fulwood Hall Lane, Fulwood, Preston. More details from Eric Eastwood G1WCQ at 56 The Mede, Freckleton, Preston, Lancashire PR4 1JB.

Sutton & Cheam RS meet 3rd Thursdays, 7.30pm at Downs Lawn Tennis Club, Holland Avenue, Cheam, Surrey. Natter Nights are 1st Mondays in the Downs Bar. December 20 is their Christmas Get-together, January 3 is a Committee Meeting at 35 Great Ellshams, Banstead and the 7th is a Natter Night. Further details from John Puttock G0BWV at 53 Alexandra Avenue, Sutton.

### Thousands of Bargains

The All Formats Computer Fair is the show for every computer. From a ZX81 to a '486 PC. Hardware, from a single chip, joystick or mouse to hard disks, laser printers and monitors. Software, from the largest range of games under one roof in Britain to mountains of business packages. All at remarkable prices.

The low cost of exhibiting attracts around 100 exhibitors with an amazing diversity: public domain, magazine publishers, all major national computer clubs, booksellers, discount media specialists and, of course, 'boxshifters'. You'll also find obscure and difficult items as well as all the bargains.

The Christmas fair is

on December 15. The first show in 1991 is on February 2 at the New Horticultural Hall, Greycoat & Elverton St, Westminster, London. Whatever computer you use and whatever you use it for, you will save money at the All Formats Computer Fair.

Further details from John Riding on (0225) 447453.

### **Sony Amateur Radio Course**

Sony Broadcast Ltd (SBC) is reinforcing its commitment to serve the community at large by launching a project in a most interesting field of communication.

Amateur radio is a satisfying and worthwhile hobby and for many, the route to a rewarding career.

There are many people who would like to become radio amateurs and join the world-wide fellowship but are discouraged by the difficulties in obtaining a licence.

To overcome this problem SBC plans to run a course, starting on 7 January 1991, taking students through the syllabus for the City & Guilds December 1991 examination, and will cover the essential practical aspects of being a radio amateur.

The course - open to all -costs £47 and will take place on Monday evenings. Tuition will be provided by radio amateurs and other specialists on the SBC staff and students will also be able to use the SBC professional training facilities. Further details from the project organiser Steve Harding G4JGS at: Sony Broadcast & Communications Ltd, Jays Close, Viables, Basingstoke, Hampshire, RG22 4SB. Tel. (0256) 55011 ext. 3454.

### For the latest news of special event stations, rallies, what's on the bands ring

Wireless-Line 898 654632

Calls charged at 33p off-peak, 44p all other times.

If you have news for inclusion on Wireless-Line ring (0202) 678558 in the evenings and leave a message on the answering machine.



## LPF-30 Low Pass Filter

- Reduces television interference from HF transmitters
- 30 MHz cut off frequency
- Low insertion loss
- 1500 watts power handling.
- VSWR < 1.3:1</li>
- 9 pole inverse Chebyshev design

### DL-1500 Dummy Load

- Air cooled dry load
- 50 Ohms impedance
- DC-650 MHz
- Short term RF power to 1500 watts
- VSWR < 1.3:1 at 650 MHz</li>

DL-1500: £99.95 Inc. VAT LPF-30: £49.95 inc. VAT (£5.00 post and packing)






ICS Electronics Ltd. Unit V, Rudford Industrial Estate, Ford, Arundel, West Sussex BN18 0BD Telephone: 0903 731101 Facsimile: 0903 731105



KENWOOD


### £1195 £385 £1599 £239 £249 F1747GX COMPLETE WITH FILTERS & FM...... 5549 UK SUPPLIED HF RECEIVER LARGEST LONDON YAESU STOCKIST 2585.00 2E 88 FT736R + X500 DIAMOND ANTENNA FT470R (inc. Nicad & Charger). FT767GX inc. 2 mtr Module..... WHF CONVERTER...... FT23 + Nicad + Charger FT411 Nicad + Charger


# NRD 525 HF RECEIVER Special Price Inc. ARA 30 £950 without




### **YAESU** ΔΪ OFFERS








### **ICOM** ECIAL ERS



### **ARGEST ICOM ESU** LONDON DEAL E





+21dbm

3rd Ord



Now with fully interface. tuneable

**NEW SHORTWAVE ACTIVE ANTENNA EXCITING** 

30 Kc/s to 60MHz up to 100MHz. 64mm diameter ARA 60 Size: 940mm high

Intercept point 3rd order + 44dbm AVAILABLE BY DECEMBER Gain: 11dh

£159.00

Also a wide range of masthead pre-amps available for most V.H.F. and U.H.F. frequencies,

## **Electrostatic Precautions for the Amateur Maintainer**

Perhaps the greatest advantage of present day electronics is the reliability factor. Little or no maintenance is required and with a bit of luck the modern transceiver just goes on and on. This means that the technical boffin of yester-year often feels thwarted. There's little need or reason for him to poke around and adjust this and that, which was often necessary in the valve era. When things do go wrong it's likely that many of us are not really in a position to do anything about it anyway!

### The Background

However, some may be tempted to delve into the innards of modern equipment with the idea of perhaps identifying a fault that can be localised to one p.c.b. To these enterprising people a word of warning is necessary. Inadvertently, they may well be causing severe damage to their equipment - by static discharge which could affect electrostatic sensitive devices (e.s.s.d.s).

### **Unseen Damage**

technology now semiconductors of the m.o.s. family which have dielectric layers in the order of 0.1 micrometre thick. The devices are becoming very vulnerable to damage by electrostatic discharge. The important point to consider is that this damage cannot be seen, heard or felt - and it may not produce an immediate device failure. The effect could well be a weakening of the dielectric layer which is then further weakened over a period of time by the normal operating currents which are within the device's normal ratings. The overall effect is to reduce the working life of a component which can create a malfunction in a piece of equipment that can be very difficult to identify.

### **Zapping Problems**

Static electricity can be generated in many ways and may often amount to thousands of volts. Moving a chair, walking across the room, even handing some item to someone else. The phenomenon is a permanent feature of our environment and cannot be entirely eliminated. Its effect is increased when man-made materials such as plastics and synthetic fibres are involved. These facts must be considered when you turn over your transceiver and start to unscrew the bottom plate with a plastics-handled screwdriver. If you're wearing a nylon shirt and thick rubber-soled shoes, you are a veritable 'crackle' of static electricity just aching to be discharged!

### Safe Handling

So what's to be done? If you're still adamant that you want to delve into the electronics of your very expensive equipment what should you do? Are there any precautions you can take?

The first objective is to attempt to control the static discharge rate. To do this you must establish a safe handling area (s.h.a.) from which to work. This

brings you to the same potential as the s.h.a. before starting work. The s.h.a. should be designated by signs shown in Fig. 1. the correct door sign for the assigned area.

### **Table-Top Precautions**

A typical antistatic kit for kitchen table work would consist of a bench mat made of compressed, carbon-loaded, rubber and cork composite material with one or more stud connectors fitted to a corner of the mat. A wrist strap must be worn which is connected to the bench mat stud connector via a coiled lead having a resistance of  $1M\Omega$ . To be really effective a similar floor mat should also be used and connected to the bench mat by another coiled lead.

### **Isolated Work Area**

You must remain isolated in this s.h.a. whilst working on the equipment. No people or materials producing static should enter the area whilst you are working in these conditions, so in theory you should refuse the offer of coffee, offered in a plastic mug, by your wife!

A small antistatic service kit containing the items mentioned (less the floor mat) can be obtained for around £35. A complete workshop kit will cost over £70.

The principle and problems of e.s.s.d.s are now taken very seriously and the market has produced a range of antistatic associated items such as trays, storage bins and cabinets, chairs and even document holders. A special 13A plug is also now available. The live and neutral pins are used as locating pins only. The back of the plug carries a 10mm stud connector which provides a connection to the ring main earth via a  $IM\Omega$  resistor.

### Ion Sensing


If you feel the above procedures are perhaps a little cumbersome and fussy you could always invest in a sensing air ioniser unit. A typical unit available is mains powered, non-nuclear, ozone free and e.m.i./r.f.i. protected - what more could you ask for? The ioniser neutralises ambient charges in the area. A sensor first detects the polarity of any existing electrostatic charge and then selectively generates

Feature

To 'zap', or not to 'zap' the rig. The answer to this question is provided by Stan Crabtree G3OXC.

A safe handling area sign.





# ATTENTION OBSERVE PRECAUTION FOR HANDLING ELECTROSTATIC SENSITIVE DEVICES

Fig. 2. Metalised component bags carrying this logo are becoming more common. Do you know what it means?

and disperses pulses of oppositely charged ions. The operation is designed to cease once the area has been made neutral. The cost of a typical unit is around £400.

### Standards Rule

As might be expected the British Standards Institute have declared recommended standards and rulings on the handling of equipment containing susceptible items in their publication BS5783 Handling of Electrostatic Sensitive Devices, The document also describes the design of warning signs and labels which will now be found on the bags and packs of many replacement items. It is essential that components contained in these metalised bags remain packaged until required for use. And they must only be removed from the bag within an s.h.a. These antistatic bags may be recognised by their silvery sheen and the printed sign shown in Fig. 2.

### **Reducing Hazards**

Without going to the lengths described above there are certain safeguards you could take which would reduce the hazards mentioned:

- 1) Before attempting to handle a susceptible module and certainly after moving into an area near to them touch both hands to a bare metal, earthed surface. This should discharge any static charge that may have built up.
- 2) Try to handle a p.c.b. by the edges onlykeep fingers clear of any components, tracking or other conductive parts.
- 3) Avoid carpeted areas and the wearing of silk and nylon clothing.
  - 4) Make sure the soldering iron is earthed.
- 5) When removing a module, lay it on a conductive circuit which is connected to earth.

### **Final Warning**

So the next time you feel like 'getting stuck in' to a bit of maintenance, have a thought of the implications. The old days are long past when you removed a chassis from its cabinet and liberally squirted switch cleaner in the general direction of the band change switch, while simultaneously rotating the wafer section firmly(!) backwards and forward. Nowadays, the mere prodding of a p.c.b. with an insulated trimming tool might produce disastrous repercussions in the long term.

### You've Been Warned!

But don't let it stop you altogether, just remember what you have read here!

PW

# Radio Diary Practical Wireless & Short Wave Magazine in attendance.

January 27: The CLARC & ULARS are holding their rally at Lancaster University. Mike Sherlock G4ZYN. Tel: (0257) 452287.

February 3: The South Essex Amateur Radio Society will be holding their 6th mobile rally at Paddocks Long Road, Canvey Island. This will be an all-day event featuring trade stands, Bring & Buy, RSGB Bookstall, Boot Sale and home-made refreshments. Doors open at 10am. There will be extensive free car parking and easy access to The Paddocks. Dave Speechley G4UVJ, Tel: (0268) 697978.

February 23: The Rainham Radio Rally will be held at the Parkwood Community Centre, Parkwood Green, off Deanwood Drive, Gillingham, Kent. The entrance fee is £1 and the doors open at 10am. Mr R. Mullett on (0634) 362154.

\*February 24: The East Coast Amateur Radio and Computer Rally will be held at the Clacton Leisure Centre.

February 24: The Bideford Bay ARC are holding their 4th Taw and Torridge Rally at Bideford, Devon in the BAAC Halls starting at 10.30am. Talk-in will be on S22. John Denford GOGFK. Tel: (0237) 476412

\*March 9/10: The London Amateur Radio Show will be held in the Picketts Lock Centre, Picketts Lock Lane, Edmonton, London N9 0AS.

\*March 17: The Norbreck Radio, Electronics & Computing Exhibition will be held at the Norbreck Castle Hotel Exhibition Centre, Queens Promenade, North Shore, Blackpool. Admission is £1, OAPs 50p and under 14s free. Free raffle ticket and exhibition plan. Peter Denton G6CGF, Tel: 051-630

March 17: The Wythall Radio Club will be holding their 6th annual radio rally at Wythall Park, Silver Street, Wythall, Worcs., which is on the A435 near junction 3 on the M42 south-west of Birmingham. Doors open 11am. There will be three halls plus a marquee, trade stands, flea market, Bring & Buy, a bar and snacks will be available, talk-in on S22 and admission is 50p. Chris Pettitt G0EYO. Tel: 021-430 7267.

March 31: The Centre of England Amateur Radio Rally will be held at the Motorcycle Museum, Bickenhill, near the NEC Birmingham.

April 7: Lough Eme Amateur Radio Club will be holding their 10th annual mobile rally in the Killyhevlin Hotel, Enniskillen. Doors open at 12 noon, talk-in on S21. Special guest Louis Varney G5RV. Alwyn Magee GIOBFD QTHR. Tel: (0365) 323802.

April 7: The 5th Launceston Amateur Radio Rally will be held at Launceston College. There will be a large Bring & Buy, well-known traders, hot snacks and a bar. Also official Morse Tests (pre-booked via the RSGB) will be held at the Rally. Doors open at 10.30am with talk-in on S22. Maggie. Tel: (040921) 219.

April 27/28: The RSGB will be holding their National Amateur Radio Show at the National Exhibition Centre, Birmingham.

May 12: Yeovil ARC have their 7th QRP Convention at the Preston Centre, Monks Dale, Yeovil. Doors open at 9am, admission is £1.50 which includes programme. All the usual traders, plenty of food and refreshments available. There will be four lectures during the day. David Bailey at 7 Thatcham Close, Yeovil BA21 3BS.

May 26: The Maidstone YMCA ARS are holding their biennial rally at the YMCA Sportscentre, Maidstone. As usual the rally will feature trade and special interest groups stands, refreshments and ample free parking. Alan Judge GONCW. Tel: Meidstone 750709.

June 30: The 34th Annual Longleat Rally will be held, as usual, at Longleat House, Warminster, Wilts. Shaun O' Sullivan G8VPG. Tel: (0225) 873098.

July 28: Rugby ATS have their annual Car Boot Sale, venue to be advised nearer the time. The event opens at 10am and talk-in will be provided by GB8CBS on S22. Kevin G8TWH on (0203) 441590.

July 28: The Scarborough ARS will be holding their annual rally at The Spa, Scarborough.

# YAESU O ICOM Authorised Dealer

# MARTIN LYNCH-G4HKS-

**AMSTRAD** 

STANDARD.

Authorised Dealer

### THE AMATEUR RADIO EXCHANGE CENTRE

286 Northfield Avenue, Ealing, London W5 4UB. Tel: 081 566 1120 Fax: 081 566 1207

Within three months I have already provided you with the largest selection of **USED AMATEUR RADIO and COMPUTER** equipment in the country. The bargains you may have missed were the Kenwood TS940S, TS930S, TS680S, TR751E, R2000, TS140S, Yaesu FT767GX, FT290R, FT690R, FL2100B, FT757GX, FT480R, ICOM IC735, IC751A, IC7000HF, ICR71E, IC765, ICR70, **PLUS** many more. Most of the equipment was sold on my special "Sale or Return" system. Unwanted equipment turned into ready cash within days of promoting the item in the showroom - call now for details - and for the latest lists.

In addition to the finest selection of used amateur radio and computer equipment, (ring for unbeatable offers on AMSTRAD FAX & Computers!), I have the latest models from the leading manufacturers on display - all wired for demonstration and **instant mail order from stock.** 

Remember - I am an **AUTHORISED** dealer for all that I sell - backed by the U.K. importers. Yes, this does mean "Peace of Mind" - and A FAIR DEAL. I'm easy to get to with the M4, M1, M40 & M25 within minutes. Northfields underground station is only a few stops from Heathrow.

Fifteen years in the business is a long time. Twenty two years as an enthusiast is even longer. Benefit from my experience and keen prices.

Call: 081-566 1120 NOW.

73 and A MERRY CHRISTMAS!

Martin Lynch is a Licensed Credit Broker

**Martin G4HKS** 

Full details upon request PHONE 081 566 1120

VISA





For fast mail order Tel: 081 566 1120 Please add £10 for 48 hour delivery. Shop opening hours:

Tuesday - Saturday 10 - 6pm. Fax order line open 24 hours.

# "YOU NEVER KNEW THERE WAS SO MUCH IN IT"

- AVAILABLE FROM LARGER NEWSAGENTS OR DIRECT FROM CIRKIT
- £10 WORTH OF DISCOUNT VOUCHERS
- LOW COST MULTIMETERS
- MANY NEW PRODUCTS



184 PAGES
PACKED WITH
COMPONENTS,
KITS, TEST
EQUIPMENT
AND BOOKS...

BATTERIES
BOOKS
CABLE AND WIRE
CAPACITORS
COMPONENT PACKS
COMPUTERS
CONNECTORS
COUNTERS AND
TIMERS
CRYSTALS
FILTERS
HARDWARE

INDUCTORS
KITS AND MODULES
METERS
PCBs & EQUIPMENT
RELAYS
RESISTORS
RIGS AND
RECEIVERS
SEMICONDUCTORS.
SPEAKERS/
SOUNDERS
SWITCHES
TEST EQUIPMENT
TOOLS
TRANSFORMERS

**Cirkit** 

VISA

Cirkit Distribution Ltd Park Lane, Broxbourne, Herts EN10 7NO (0992) 444111

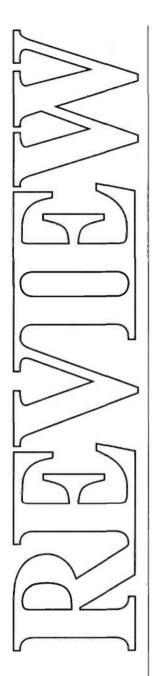
Pla	ea	80	SU	DE	dy:
	59	36	34		,,,,,,,,,,,,,,,,,,,,,,,,,,,,,,,,,,,,,,,

- Winter '90/91 Catalogue @ £1.60
- Winter '90/91 Catalogue and subscription to the

next two Issues @ £5.00

I enclose Cheque/Postal Order for Please debit my Access/Visa card for

NAME:								
ADDRESS:								
			PO	ST	CO	DE		
ACCESS OR VISA	П	L	Ι				Ţ	
EXPIRY DATE:								
SIGNATURE:					DA	TE:		



## **Palomar Tuner-Tuner**

There are many ideas produced to make the setting-up of antenna tuners a simpler task. The Tuner-Tuner from Palomar, adds a new dimension to the technique says Mike Richards G4WNC.



The Tuner-Tuner is a particularly neat device that connects between the transceiver and the a.t.u. The object being to enable the optimum a.t.u. settings to be found without having to transmit a carrier.

The main advantages of this method are a reduced risk of damage to your transceiver p.a. and less QRM on the band. All well worth having! So, lets take a closer look at the Tuner-Tuner.

### **Obvious Simplicity**

The most obvious feature of the Tuner-Tuner is its pure simplicity - just a rotary knob and an l.e.d. on the front panel. Connections to the Tuner-Tuner are also very straightforward. There are just two SO-239 u.h.f. connectors on the rear panel.

The u.h.f. connectors serve to intercept the coaxial lead between the transceiver and the a.t.u. I ought to mention at this point, that the frequency range of the Tuner-Tuner is 1.7MHz through to 30MHz, so covering all the h.f. amateur bands.

As the Tuner-Tuner is an active device, a power source is required. This is simply provided by a PP3 style 9V battery mounted on the rear panel and held in place by a sprung clip.

Although this mounting is slightly unconventional, it does make battery replacement very easy. The current requirement of the review model was 32mA. This, when combined with the normal intermittent operation, should give an extended battery life.

The only instructions supplied with the review Tuner-Tuner is a single publicity sheet. However, the operation of the Tuner-Tuner proved to be so simple, that the single sheet covered everything adequately. Despite this I still felt it would have been useful to have had some background information on the principle of operation and perhaps even a circuit diagram.

### **Simple Operation**

As I've mentioned, operating the unit was simplicity itself. With the Tuner-Tuner connected-up all you have to do is set the transceiver to receive, and then by using the knob on the front panel, turn the unit on. Operation is indicated by a flashing l.e.d. on the front panel.

With the Tuner-Tuner switched on, the received noise level increased to S-9+. The tuning-up procedure is then just a question of adjusting the a.t.u. controls for minimum noise. Once this had

been completed, the Tuner-Tuner may be switched off. The switching operation restores the path between the transceiver and the a.t.u.

### **Looking Inside**

Rather than just giving a 'users eye-view' of the Tuner-Tuner, I thought it would be both interesting and informative to have a closer look at how it works.

The basic principle used is that of the r.f. noise bridge. This is based around the characteristics of the Wheatstone Bridge circuit.

A particular feature of this circuit is that it can be used to identify the value of an unknown component. This is done by comparing ratios of known components in the bridge to the unknown one.

The inverse of this method is used in the Tuner-Tuner. In this device, an indication is given when an external component (the antenna plus a.t.u.) equals a pre-determined value ( $50\Omega$ ).

In order to function, a signal source and a measurement system are required. The signal source is an internal r.f. noise generator that provides r.f. noise over the range 1.7MHz to 30MHz. The measurement system is provided by you and is simply your receiver!

The components of the unit are set-up so that the bridge is balanced when the antenna plus a.t.u. presents a  $50\Omega$  impedance. This is, of course, also the impedance required by your transceiver for maximum power transfer. So you can see that this simple system provides a clear indication of the optimum matching point, without having to 'fire-up' the transmitter.

### **Using The Tuner-Tuner**

The simplicity of the Tuner-Tuner was a great advantage when I came to install it in my system. It was literally 'up and running' within a few minutes.

Noise output received from the unit, with a mismatched antenna on my Icom IC-720A, was S-9 + 40dB. This reduced to S-1 or less when the a.t.u. was adjusted for the best null. On my antenna system, the notch was extremely sharp and it was easily missed if I tried to adjust the a.t.u. too quickly.

I also found that best results were obtained if the S-meter was a fast-response moving coil type. I did try the Tuner-Tuner with a receiver that used a l.c.d.

Practical Wireless, January 1991

S-meter, but the slow response of the display made tuning difficult on some bands.

### **Useful For The Listener**

Although the Tuner-Tuner has been primarily designed with the amateur operator in mind, it could also be useful for the listener. To prove this point, I connected the Tuner-Tuner to a Sony CRF-V21 general coverage receiver.

I used the Sony receiver throughout the specified 1.7MHz to 30MHz. The Tuner-Tuner proved itself to be very useful, although, as mentioned before, due to the l.c.d. S-meter on the CRF-V21, tuning was difficult on some bands.


### Construction

Palomar have gained a reputation for high quality products and the Tuner-Tuner maintains that tradition. The Off/Tune rotary switch uses a ceramic wafer with silver-plated contacts. This is to minimise the losses and facilitate the high, 3kW, power handling. The remaining electronics were contained on a good quality glass-fibre p.c.b.

One thing that is very easy to do with this type of device, is to accidentally power-up the transceiver while still switched to Tune. I know it's easy because I did it! Fortunately the Tuner-Tuner is well protected with a simple fuse in series with the Wheatstone Bridge transformer.

### Summary

Like most of the best ideas, the Palomar Tuner-Tuner is wonderfully simple to use. I found the unit quite invaluable in the shack, enabling very rapid and accurate tune-up.



I can certainly recommend the Tuner-Tuner as a worthwhile addition to any shack.

The Tuner-Tuner currently costs £99.95 and can be obtained from Bredhurst Electronics Ltd. High St., Handcross, West Sussex RH17 6BW.

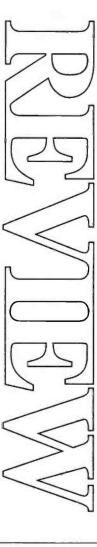
My thanks to Bredhurst's for the loan of the review model. PW

### **Specifications**

Frequency Range
Operating Impedance
Connectors
Power Pass Capacity (6)

Power Pass Capacity (Off) Power Requirement Dimensions Weight 1.7MHz to 30MHz 50Ω SO-239 u.h.f. type 3kW 9V d.c. at 35mA 150 x 120 x 70mm

400g



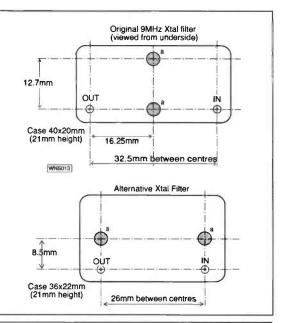
### **Errors And Updates**

### PW Marland s.s.b. transmitter September 1990 pages 26-29

Several readers who have begun building the Marland, featured in the July to September issues of PW have obtained filters from the author. The filters supplied by George Dobbs G3RJV, differ from the type around which the prototype board layouts were designed. These supplied alternative filters are slightly different physically, but are in all other respects identical to the filters, shown in the drawings and photographs used throughout the article.

You should refer to the drawings showing the two types of filters. Here you can see that some alterations to the holes are necessary to enable the alternative filter to be fitted. This entails cutting back the earth-plane to allow the input and output pins of the filter to be fitted to two new 1.5mm Diameter holes. Two larger holes for the mounting screws also need drilling. On the drawing these mounting holes are marked with an 'a', and are 3mm clearance.

Whilst we could not foresee this problem and it was outside our control we apologise for any inconvenience caused to readers.



For the latest news of special event stations, rallies, what's on the bands - ring

Wireless-Line on 0898 654632

Calls charged at 33p off-peak, 44p all other times.

If you have news for inclusion on Wireless-Line ring (0202) 678558 in the evenings and leave a message on the answering machine.

### Theory

## **Circular and Square Loop** Antennas Part 2

This month, after looking at the theoretical aspects, Fred Judd G2BCX discusses the practical considerations of loop antennas.

When a conducting element carries an accelerating current, the radiated field propagates radially away from the element. In close proximity to the element the electric component of the field can only be perpendicular to it. Otherwise the element itself would short-circuit the electric field, or that component of the electric field parallel to the element. Close to the radiator, the electric component of the field can only be radial to the conductor and not perpendicular to the direction of propagation as required by Maxwell. This is the 'near field' which decreases in strength very rapidly with the distance from the radiator or other conducting (reflecting) surface. The near field more or less vanishes after a distance  $R = 2L^2/\lambda$ , in which L is the approximate dimension of the radiator,  $\lambda =$ the wavelength and R the distance, see Fig. 2.1.

However it remains a fact, that regardless of circumstances and the kind of radiator employed for propagating radio waves, the electric and magnetic components of the propagating electromagnetic (e.m.) field can't be separated, or considered separately, one from the other. The ratio of the electric to magnetic field is: volts/metre to amps/ metre, and equals 'ohms'( $\Omega$ ). Substituting numerical values for the permittivity (electric) and permeability (magnetic) of space gives - E(volts/ metre)/H(amps/metre) =  $377\Omega$ . This figure is known as impedance of 'free space'.

### **Receptive Tuned Loops**

Small, in comparison with the 'wavelength' of operation, single turn circular loop antennas are particularly useful for direction finding, as well as normal reception. The 'pick-up' pattern is a figureof-eight with two nulls at right angles to the plane of the loop. They can be tuned, with a capacitor, to operate over a narrow frequency band. Also they may be combined with a small vertical, 'sensing antenna, allowing the pick-up pattern to be changed to only a single null. This single null facilitates easier checking of the signal direction, relative to the receiver (For v.h.f. d.f. loops refer to part 1).

For frequency bands from around 20 to 30MHz, tuned loop antennas may be small enough for

convenient handling and operation. An example is shown in the photograph, Fig. 2.2. This was designed and constructed by myself to cover the frequency range 26 to 30MHz. It was employed for direction finding on the 27MHz CB band and the 28MHz amateur band. Essential dimensions are given in Fig. 2.3. The tuning capacitor is housed in a watertight plastics box at the top of the loop. The cable connection to the loop and gamma line is made within a similar box at the bottom. An attenuator was also included in a similar arrangement to that shown in part 1, Fig. 1.2b.

For frequencies lower than about 7MHz, it is more usual to employ multi-turn tuned loops of much smaller diameter (500mm to 1m). Semiscreened ferrite antennas are also very effective for direction finding at frequencies below about 1.5MHz and down into the l.f. broadcast band.

### **Transmit & Receive Loops**

Self-resonant loops for v.h.f. operation were dealt with in part 1. For the h.f. bands, and particularly those at the lower end, a self-resonant loop would be very large, since the circumference must be directly proportional to wavelength at the operating frequency. For example at 3.5MHz a self-resonant loop half-wave in circumference would have a diameter of approximately 12.7m.

### The 'Magnetic' Loop

A more manageable alternative for amateur use. is a single turn loop with a circumference some fraction of the working wavelength, tuned to resonance with a capacitor. Antennas of this nature (vertically polarised radiation), are known as 'Magnetic Loops', which may give the impression that radiation is in some way due only to the magnetic field. This is not so - all antennas, radiate only by virtue of the fact that both electric and magnetic fields are created when currents (at r.f.) flow in a conducting element. This was explained in detail earlier and need not be repeated here.

The general arrangement for a 'compact' or 'magnetic' h.f. band loop antenna is illustrated in

Fig. 2.1: Radiation fields from a conducting element. (Antenna) See text.

Fig. 2.2: DF loop antenna covering a frequency range 26 to 30MHz.

Fig. 2.3: Dimensional details of the DF loop shown in the photo Fig. 2.2.

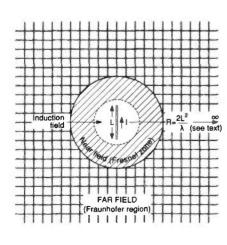
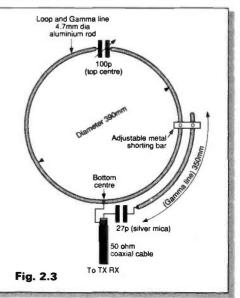


Fig. 2.1



Fig. 2.2



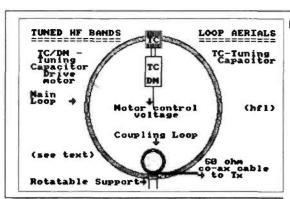


Fig. 2.4. Whilst the circumference for operation on three or four amateur h.f. bands may be physically constant, it does, in reality, vary inversely to the wavelength of the frequency in use. On the other hand the loop must be large enough to maintain an acceptable degree of efficiency, to minimise the 'loss factor' for each frequency band. This is shown more graphically in Fig. 2.5.

### **Important Requirements**

Tuned loop antennas of this nature have a relatively low radiation resistance R<sub>r</sub>, which will become very low as the loop size becomes reduced (effectively) at the lower frequency of operation. For example the R<sub>r</sub> at 3.5MHz may be only a fraction of an ohm, depending on the diameter of the conductor from which the loop is made. This should be made from copper tube to ensure minimal losses. Even at 28MHz a loop of 3.5m circumference, made with a copper conductor 20mm dia, the  $R_r$  will be only a little over  $2\Omega$ . So, depending on the power used, the current flowing in the loop will be high or even very high. A further factor, due to the low inductance and high 'Q' of these loops, very high r.f. voltages will exist across the tuning capacitor. This must be of the best quality, with wide spacing between its vanes and having excellent insulation characteristics.

One other point worth noting, the diameter of the copper tube used to make this type of loop antenna for transmitting must be large (20 to 30mm dia) to keep conductor self-losses as low as possible. Power at r.f. will always be divided between the loop  $R_{\rm r}$  and the conductor (ohmic) resistance. If the latter is high, there will be some appreciable loss of radiated power.

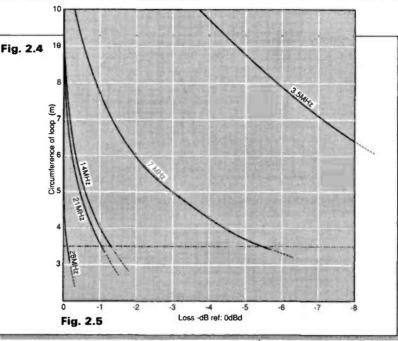
### **Radiation Patterns**

Far field antenna radiation patterns are usually calculated in terms of the ratio of linear dimensions to wavelength. Although the axial magnetic field is taken into account, the mathematics for calculating the far field radiation patterns ('e' and 'm') of small tuned loop antennas are too complex to deal with here.

Further information concerning this aspect can be found in the book *Antennas* by Prof. J. D. Kraus, chapter 6 (Loop Antennas).

The far field radiation patterns, computer produced in Fig. 2.6, illustrate how the magnitude of radiation varies with differring tuned loop circumferences while being operated at a single (7MHz) frequency. Each pattern is relative to the 'free space' radiation from a dipole having a directivity gain, in each lobe, of 0dB. At this frequency an optimum but still convenient loop circumference would be in the region of 5 to 5.5m

Now have a look at the computer produced



radiation patterns in Fig. 2.7. This diagram shows the relative directivity for a single loop 5.34m in circumference, but this time operated on a number of amateur h.f. bands. For 14 and 28MHz the directivity gains are almost equal to that from a dipole. At 7MHz the loss factor is only a little over-3dB. This means that a loop antenna this size will operate with quite acceptable efficiency from 7 to 28MHz. Only at 3.5MHz is the loss factor much less acceptable, at -11.35dB. The simple reason is the loop circumference, at this frequency, has become very small in terms of a wavelength. A pint pot that will deliver several full quarts has yet to be invented!

### **Bandwidth**

The tunable bandwidth of small h.f. loop antennas varies with the circumference of the loop and the frequency of operation. For a loop of given circumference the tunable bandwidth becomes wider as the frequency of the operation increases, and vice versa. At the extremes of bandwidth the v.s.w.r. increases, although usually not enough to cause excessive r.f. power loss. However, on the lower h.f. bands the tuneable bandwidth may not match the width of the full band without producing an unacceptable v.s.w.r. The bandwidths, as well as loss factors, for a tuned loop 5.34m in circumference, over a frequency range 3.5 to 28MHz are given in the Table. 2.1.

It should be mentioned that the losses of a small loop, three to six metres in circumference and operated on the 1.8MHz band, are quite high and make the antennas very inefficient. To obtain an acceptable loss factor of say -1 to -2dB, the loop would have to be made of 50mm diameter copper tubing with a circumference of nearly 32m, approximately 10m in diameter. The bandwidth would be about 3kHz.

### **Matching Methods**

There are a number of ways in which a large, or small, loop antenna can be matched to a  $50\Omega$  coaxial cable transmission line. Two methods were illustrated in part 1. Small circumference tuned h.f. loop antennas can be 'excited' by means of a very small single conductor coupling loop as in Fig. 2.8(a). The use of a shielded or 'Faraday loop' Fig. 2.8(b), which could be constructed from (M)UR63 coaxial cable, is considered the most efficient. The

Fig. 2.4: Format of a small tuned loop antenna for transmitting/ receiving on amateur h.f. bands. Note motor driven tuning capacitor.

Fig. 2.5: Loss factor versus tuned h.f. loop circumference for 28, 21, 14, 7 and 3.5MHz.

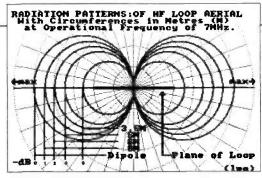


Fig. 2.6: Radiation patterns and relative magnitudes for different tuned loop circumferences and a single operating frequency (7MHz).

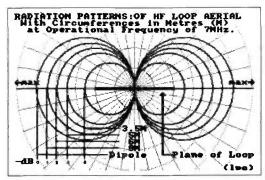


Fig. 2.7: Radiation patterns and relative magnitudes from a tuned loop antenna for amateur h.f. bands 28, 14, 7, and 3.5MHz. Loop circumference 5.34 metres.

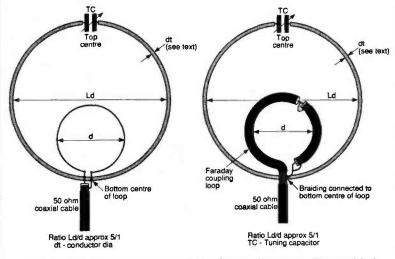


Fig. 2.8: Two methods (a and b) of coupling a small tuned h.f. bands loop antenna 5.34m circumference at frequencies between 3.5 and 28MHz in steps of 3.5MHz. See text for more details.




Fig. 2.9: Vertical radiation and relative magnitudes at frequencies indicated for an h.f. bands tuned loop antenna 5.34m circumference with centre of loop 3m above ground. (See text for details of the  $\lambda/2$  dipole information).

diameter of either coupling loop should be about 15-20% of the main loop diameter.

Freq. MHz	Loss Factor Factor dB	Bandwidth in kHz
3.5	-10.11	2.22
7.0	-2.6	6.31
10.5	-0.79	21.03
14.0	-0.3	59.48
17.5	-0.14	139.90
21.0	-0.08	285.70
24.5	-0.04	525.49
28.0	-0.03	893.08

Table. 2.1: Loss factors and bandwidths for a tuned h.f. loop antenna of 5.34 metres circumference made from 30mm diameter tubing, at frequencies between 3.5 and 28MHz in steps of 3.5MHz

### **Vertical Angle Radiation**

Small h.f. tuned loop antennas have the advantages in that they may be operated near to ground and take up little space. They should however be rotatable because of the bi-directional maximum radiation pattern. The nature of this pattern may be used to advantage. The nulls are quite sharp, while the maxima are wide in angle. By rotation of the loop an interfering signal may be 'dropped' into one of the nulls without reducing the wanted signal too much.

Unlike a horizontal dipole, vertical angle radiation is not greatly modified by proximity to ground. The patterns shown in Fig. 2.9 are typical for the conditions: height to loop-centre 3m. The lower magnitudes at 7, and especially 3.5MHz, are NOT due to the height of the loop above ground, but to the circumference of the loop relative to the wavelength of operation (compare these to the horizontal radiation patterns in Fig. 1.7). NOTE: The vertical radiation for a half-wave dipole,  $\lambda/2$  above ground, has been included to show vertical radiation patterns for 'normal' antennas above ground. But the magnitude of the pattern is NOT related to those of loop antennas.

### Summing Up

Apart from reception generally and direction finding, loop antennas offer many possibilities for all frequencies below high v.h.f. Small 'tuned' loops, also known as 'magnetic' loops, for transmissions in the h.f. bands, occupy very little space. They do not have to be mounted above roof level, and can operate with a reasonable degree of efficiency under most circumstances. Various models are in fact available commercially. Loop antennas are particularly good for transmitting at v.h.f. due to their very small size, and comparative insensitivity to local objects.

Chapter 6 (Loop Antennas) in the book Antennas by Prof. J. D. Kraus has been the main source of reference for this article. I would also like to thank Les Brown Ph.D GOFFD for advice in connection with the production of some of the computer graphics and, for notes concerned with e.m. radiation.

PW

### THE COMPANY THAT BRINGS YOU THE LATEST TECHNOLOGY - FIRST !

SALES HOTLINE 021 552 0073 and HELPLINE 021 552 0051 (Office Hours)

### ANOTHER RAYCOM PACKAGE

The TOKYO HX-240 HF Transverter when coupled to an all-mode 2m rig will give you 50W on 80 to 10m. RAYCOM have put together this unique unit with the new YAESU FT290RII.

### IT WORKS GREAT!



FT-290R II	£429.00
TOKYO HX-240	£249.00
1/2 Size G5RV	£ 14.95
12 Amp PSU Nicads & Wall Charge	r£ 31.30
Total regular price	£784.20

RAYCOM PACKAGE .. £699.00
YOU SAVE £85.20!

Includes ALL D.C. and Co-ax leads

EXCELLENT HF AND VHF STARTER PACK
COME IN AND TRY IT FOR YOURSELF - YOU
WILL NOT BE DISAPPOINTED

FULL RANGE OF YAESU AND ICOM ALSO STOCKED

### HP100E/AR1000

Exclusive to RAYCOM Short wave converter Module

Made in the UK by AKD

Coverage 200kHz to 30MHz

HP100E with converter £299.00 HP100E no converter £249.00 Converter only ...... £ 59.00

NOTE

HP100/AR1000 not purchased from RAYCOM requires modification to work with the converter Cost £15.00

### THE UK SCANNER EXPERTS

WE HAVE SECURED LIMITED QUANTITIES OF THE NEW ICOM SCANNERS
DIRECT FROM JAPAN - HURRY TO RESERVE YOUR ONE NOW!

### The FANTASTIC ICOM IC-R1 and IC-R100

IC-R1 500kHz to 1300MHz. £399.00 IC-R100 500kHz to 1800MHz. £499.00

MANY OTHER TYPES AND MODELS STOCKED - NEW AND USED.
SEND AN SAE FOR OUR LATEST USED LIST

URGENTLY WANTED - USED SCANNERS AND HAM GEAR, WORKING OR NOT.

### ICOM IC-R7000



Listen to weather, fire, coastguard, TV, airband and many, many more. Wide frequency coverage provides you with all the channels you need to become a VHF and UHF listener. Frequency coverage is guaranteed from 25 to 1300MHz, but may extend on individual units to 2GHz! Features include:

- O USB, LSB, FM, FM-N, AM
- O 99 memory channels, keypad entry
- O optional infra-red remote control
- O variable speed scan and delay
- O optional voice synthesizer
- O six tuning steps
- O sensitivity < 0.3µV for 10dB SINAD

Save £108! Raycom price £925

including FREE Royal 1300/AH7000 25 - 1300MHz discone complete with co-ax and plugs.

### CHARGE IT!

Why not take advantage of the RAYCOM Credit Card and spread the payment for that scanner you've always wanted. Example: Yaesu FRG9600 MKV package £70 deposit and £28 per month (APR 36%). Call for a quote and written details! Licensed credit broker.

### YAESU FRG9600



9600 standard 60-905MHz .... £469.00 9600 Mkli 60-950MHz ..... £499.00 9600 Mkli pack 60-950MHz ... £545.00 9600 MkV 0.2-950MHz ... £625.00 9600 MkV pack 0.2-950MHz .. £699.00 Standard to Mkli .. Upgrade £ 40,00 Standard to MkV ... Upgrade £149.00 Mkli to MkV .... Upgrade £129.00 Packs include PSU and ROYAL 1300!

RAYCOM COMMUNICATIONS SYSTEMS LIMITED, INTERNATIONAL HOUSE, 963 WOLVERHAMPTON RD, OLDBURY, WEST MIDLANDS B69 4RJ. TEL 021-544-6767, Fax 021-544-7124, Telex 336483 IDENTI G.

# RAYCOM

COMMUNICATIONS SYSTEMS LIMITED

Telephone

021 - 544 6767



### RAYCOM gives you more BUYING POWER

ALL MAJOR CREDIT CARDS ACCEPTED. BC, ACCESS, DINERS. INSTANT CREDIT UP TO £1000 (SUBJECT TO STATUS) WITH RAYCOM CREDIT CARD (APR 36%). INTER-EST FREE CREDIT ON CERTAIN ITEMS AT MRP. CALL FOR MORE DETAILS.

### ORDERING INFORMATION

WE STOCK ICOM, YAESU, BEARCAT, MFJ, BUTTERNUT, CUSHCRAFT, AEA. NAVICO, STANDARD, TEN-TEC AND WELZ AMONG MANY OTHERS. SEND SAE FOR FULL LIST.

### TEL: 021-552-0073

PHONE BEFORE 4PM FOR NEXT DAY DEUVERY BY COURIER (£15.00) - OR 2PM FOR DEUVERY BY POST (£19.00). PLEASE ALLOW TIME FOR CHEQUES TO CLEAR, MANY OTHER ITEMS IN STOCK. PLEASE CALL FOR MORE INFO AND FOR EXTRA SPECIAL DEALS!

INFOLINE 0836-771500 5-9pm (weekdays)

OPENING HOURS 9-5.30 MON TO SAT, 73 DE RAY GAKZH, PETER GAEWD COLIN and JOHN on the 'phone.

# 'RAD COMM' for the Radio Amateur

'Radio Communication' is internationally recognised as one of the world's leading journals for the radio

amateur and shortwave listener. Published monthly by

the Radio Society

of Great Britain, it is circulated exclu-

sively to members of the Society and carries wide ranging and authoritative articles, technical reviews and data essential to those seeking to keep themselves briefed on the most up to date developments in the hobby. Regular columns cater for HF, VHF/UHF, microwave, satellite, data transmission and ATV enthusiasts. Regular constructional articles are supported by a PCB service.

### **JOIN THE RSGB TODAY**

Membership services include a QSL Bureau, advice on planning permission for aerials plus technical and EMC problems, specialised contests and much, much more!

### FOR YOUR FREE 'RAD COMM' and a membership pack, post the coupon today, or **CALL 0707 59015**

	PLEASE SEND YOUR PACK NAME
	DRESSPW DCIETY OF GREAT BRITAIN RSGB
Lambda	House, Cranborne Road, s Bar, Herts, EN6 3JE.

### PACKET RADIO FROM THE SPECIALISTS!

Siskin Electronics have a policy of supplying the best range of packet radio equipment available for the radio enthusiast. We have examined the products of many manufacturers and are pleased to be able to offer what must be the widest range of equipment available from just one UK supplier. All prices include VAT and were valid when going to press.

NEA .	
K-232/PK-88 Real Time Clock£	29.95
MT3AMTOR/RTTY£17	79.95
PK-232+MAILBOX£2	99.95
K-88 VHF/HF TNC + new MBX£1	29.00

### PACCOMM

Real Time Clock fits BSX etc. tool£ 29.95 STATE MACHINE DCD (3105)...£ 19.95 HANDIPACKET (Le TNC).........£199.00 PSK-1MICROSAT MODEM .......£ 189.00 PC-320 dual port PC card .... .....£189.00 TINY-2 with PMS version 3.0....£129.00 TNC-320 dual port.HF/VHF.....£179.00 9600 baud modern.

### KANTRONICS

"Smart Watch" Real Time Clock....£ 29.95 DATA ENGINE (56,000 baud).....£327.95 KPC2 HF/VHF with Wefax.....£165.00 KPC4 VHF/VHF dual port ......£242.00 KAM all mode with Wefax. Data Engine 9600 modern board....£ 95.00

### LATEST UPDATE RELEASE DATES PacComm V1.1.6D1 (PMS V3.0)

Kantronics Version 3.02

BOLT ON GOODIES	
RLC 100 4 port PC card£289.	.00
ATARI Portfolio pocket PC£199	.99
ATARI 520STFM +"HamPack"£289.	95
ATARI PC3 (60M H.Disk), mono£688	.85
ATAR1 PC3 (60M H.Disk), EGA £799	.95
32K (62256) static ram£ 12.	50
Custom made audio leads from £ 11.	.95
Custom made R\$232 leads from£ 9.	.95
In house custom RS232-TNC lead service	æ!

### TRANSCEIVERS/RECEIVERS

Alinco DJ120E handheld/bat/Chgr£179.00 HF-225 Gen. Coverage Receiver... £425.00 Navico AMR 1000 Transceiver .... £199.00 Navico AMR 1000S Transceiver... £249.00

We supply driver software for most computers FREE of charge with all TNC

### NEW PRODUCTS.

Coming soon, the SISKIN "SATRATT"
"made in the UK" stand -alone satellite tracking systemwith built-in RS-232 and CAT interfaces. Phone for detail.!

If it's in stock (and it usually is !) we will despatch it same day.

NOTE: Prices do not include carriage

### Siskin Electronics Ltd

2 South Street.

Hythe, Southampton,

SO4 6EB.

FAX: 0703-847754



MEX. Tel: 0703-207587,207155

### **MERRY XMAS FROM TENNAMAS**



GM60AL - GM4VHZ - GMONHH 🕊 Our wind up, tiltover Tennamasts are ideal for HF and VHF beams. Designed and professionally built by amateurs for amateurs, they are safe and easy to use, slim, elegant and economically priced from £215. Immediate delivery.

BEAM KITS Homebrew your own GM4UTP 5 Band Quad or VK2ABQ Beam with our low cost

We can supply Head Units separately to suit, 2-3".

Call 05055 3824 (24 hours) for Brochure and Info plus friendly technical advice

TENNAMAST SCOTLAND 81 Mains Road, Beith, Ayrshire KA15 2HT

# haracteristics

for Amateur Radio

44 Hildethorpe Road, Bridlington, East Yorkshire YO15 3BG Tel: (0262) 673635 Fax: (0262) 670568

THE IDEAL CHRISTMAS GIFT





Door Plaques "The Shack"

£3.25 Personalized Mugs £3.75

(UK PRICES ONLY) Allow 3 weeks for delivery of mugs. Prices include P&P. Cash with order.

# **High Voltage Regulated PSU**

This project grew from three basic requirements. The first came from a need to regulate the unusual voltage required for a valved radio under repair. The second arose from a need to supply power to the *PW* Empire four valve QRP transceiver published in the 1000th issue of *PW* and finally, just to experiment with the idea of a high voltage transistor regulated p.s.u.

### **Beginnings**

The original was used to power a valved receiver which had 'blown' both the original transformer and the (gas-filled) stabiliser valve. For those of you who have not met one of these, they are in effect a neon (and/or other rare-gas) filled valve, which acts in the same way as a Zener diode. The Zener diode shown (D5) in the circuit diagram could have admirably fulfilled this function, as the current requirement was small, about 5mA, in total.

### Second Task

The second requirement however, was somewhat more than the Zener diode would have been able to cope with. The PW 'Empire' required a maximum current of about 20-25mA under full loading. This would have required a Zener diode of at least 2W dissipation. So I felt some form of active regulator was a better option. A simple voltage buffer (emitter follower) circuit was tried, and rejected the first time I inadvertently shorted the output leads together. Both the transistor and the Zener diode mutually self-destructed and I felt rather foolish.

Clearly some form of current limit was required for the circuit, but a design in which the full rectified voltage could be applied across the regulating transistor without damaging it.

### Reference Level

The first two requirements, modified by the third, resulted in the circuit shown in the diagram Fig. 1. The Zener diode (D5), has been demoted to merely acting as a reference for the emitter of the difference amplifier TR1. By this means the emitter of TR1 is held at approximately 100V and a portion of the regulated output is fed to the base of this transistor, via limiting resistor R3. Transistor TR2

acts as an emitter follower to the corrected output voltage at the collector of TR1. Both of these transistors have to be able to withstand the whole of the rectified voltage, present across the reservoir capacitor C1. They are both high voltage types. Don't try to use any other types unless the devices you wish to substitute have a  $V_{CE}$  of greater than 3000V

### **Current Limit**

The current limiter transistor TR3 has no similar voltage limitations placed upon it and almost any small signal type could be used in its place. The maximum voltage across this is around 1.5V (just prior to limiting), and the maximum current carried would be about 3.5mA under total short circuit conditions.

As the total supply current flows through R4, the voltage across it will start to rise as the load current increases. At the point at which this voltage rises above 0.6V, TR3 comes into conduction, by-passing the base current of TR2 to the output connection. This continues to a point at which the base current of TR2 becomes fixed, allowing only a limited output current to flow.

Table 1 has list of values for R4 at various limiting current levels. I don't recommend that you have limiting currents in excess of 100mA, as 25-30W may be dissipated by TR2 under short circuit conditions at those levels.

### Construction

It's advisable to build this project on the designed board available from the PW PCB service. The prototype however, was built on perforated matrix board which is just adequate for the purpose. A mistake at these voltages could be expensive (and possibly fatal). The on-board transistor, TR2 is mounted with the metal plate uppermost for heat-sinking purposes. You should take great care that the leads of the transistor don't touch the heatsink. You should also take great care, when the unit is in operation, to avoid touching the heatsink yourself, as it is at 300-350V potential.

Note: If the current limit is set at less than 50mA then only half of the heatsink area is required, but above this level all of the heatsink is needed.

### Construction

Are you worried about using transistors for a high voltage regulated power supply? Niel Starkie dispels the doubts and shows that it's really quite easy.

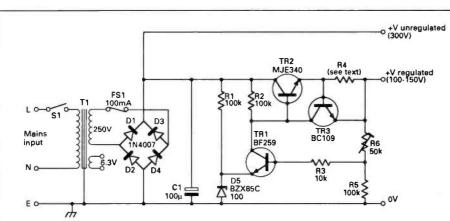


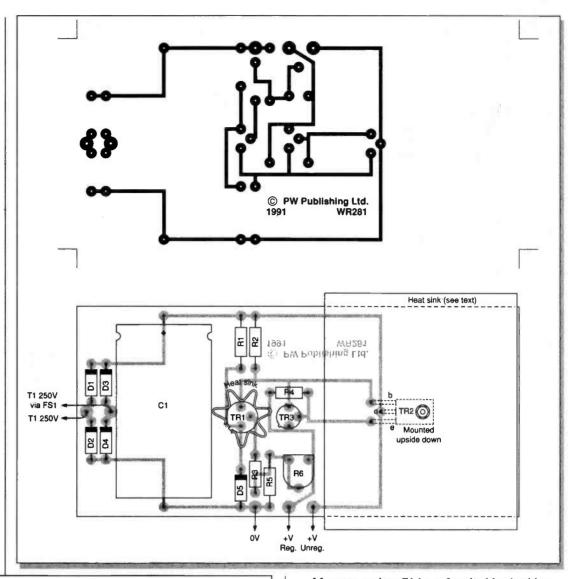
Fig. 1: The circuit diagram of the regulator, note the simplicity, the p.s.u. has only one capacitor.

Table	1		
Current	R4	load	Min.power
Limit	value	resistor	rating
5mA	120Ω	27kΩ	IW
10mA	68Ω	15kΩ	1.5W
15mA	47Ω	9.1kΩ	2W
20mA	33Ω	6.8kΩ	2.5W
25mA	27Ω	5.6kΩ	4W
50mA	12Ω	2.7kΩ	7W
75mA	8.2Ω	1.8kΩ	10W
100mA	6.8Ω	1.2kΩ	15W

Fig. 2: The track pattern and overlay diagram of the regulator p.c.b.

### **WARNING:**

POTENTIALLY LETHAL VOLTAGES EXIST WITHIN THIS UNIT.



How Much? £28+
How Difficult? Intermediate

### **Shopping List**

Resistor 5% 1W

100kΩ 3 R1,2,5

Resistor, 5% 0.5W

 $10k\Omega$ 

1 R3

Variable potentiometer (horizontal mount)

47/50kΩ 1 R6

Capacitor electrolytic

(400V working axial leads) 100μF 1 C1 (Electromail order No. 105-284)

### Semiconductors

Diodes 1N4007

4 D1-4 1 D5

BZX85C100 1 D5 (100V 1.3W Zener diode)

### **Transistors**

BC109 1 TR3 BF259 1 TR1 MJE340 1 TR2

### Miscellaneous

Valve transformer (250/6.3V) Maplin type XP27E, p.c.b. (see PW services page),100mA fuse and holder, heat-sinks: Maplin type FL78K for TR1, type FL14U for TR2 (see text). An assortment of screws, washers and nuts to suit, a suitable earthed and/or insulated box to contain the unit, interconnecting wire of suitable high voltage grade. Capacitor C1 is available (in packs of five only) from RS Components or Electromail. You may be able to obtain one from your local electronics supplier by asking them to 'split' a pack, in return for a small surcharge on the price of a single item.

Maplin Electronics., P.O. Box 3, Rayleigh, Essex SS6 8LR. Electromail, P.O. Box 33, Corby, Northants NN17 9EL. Mount capacitor C1 last after double checking the placing and orientation of all other components. Double-check that capacitor C1 is also correctly placed and orientated. You should bear in mind that it could explode with some violence if wrongly connected.

### Testing

If all is well set the preset resistor R6 to about mid-travel position and switch on. A voltage of about 350V should be present at the unregulated output and about 125V at the regulated output. If not, switch off and investigate. The regulated output should be variable between 100-150V approximately.

Finally you should set the output to 125V. Using a suitable resistor, in both power handling and resistance value, load up the regulated output to just under the limiting value (Table 1 has values and power handling requirements of this resistor). The output should drop by only one volt or less. The p.s.u. is now ready for use in a suitable surrounding box or case.

PW

## DEWSBURY



## **ELECTRONICS**

# PRESENTS THE SUPA RANGE OF PRODUCTS

## **SUPA-TUTA**



TO TEACH YOU MORSE - QUICKLY

£69-95

+ £2.50 P&P

STOP PRESS . . .

Now available — SUPA-TUTA PLUS (includes keyer) £82.50 + £2.50 P&P

## SUPA-KEYA



THE MOST USER FRIENDLY KEYER AROUND

£97-50

+ £2.50 P&P

## SUPA-TUNA



MAKES SELECTING FREQUENCES EASIER

£65-95

+ 62 50 DED

# THE SUPA-CODA

special decoder for morse, RTTY, etc. It also speaks (so you could call it a SUPA-CHATA).

PRICE TO BE ANNOUNCED

SEND S.A.E. FOR DETAILS
OR ORDER NOW
BY PHONE.
ALL PRICES
INCLUDE VAT.

FULL RANGE OF KENWOOD PRODUCTS STOCKED

We are also stockists of DAIWA — POCOM —JRC — TAR — WAVECOM — VIBROPLEX

Dewsbury Electronics, 176 Lower High Street, Stourbridge, West Midlands DY8 1TG
Telephone: Stourbridge (0384) 390063/371228

Fax: (0384) 371228

Instant finance available subject to status. Written details on request.



## C. M. HOWES COMMUNICATIONS

Mail order to: EYDON, DAVENTRY NORTHANTS NN11 6PT

Tel: 0327 60178

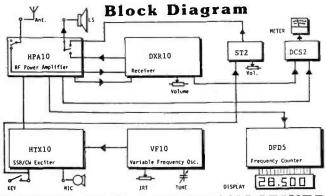
### **BUILD A TRANSCEIVER!**

HOWES KITS offer a very sensible approach to building quite complex equipment. Many would suspect that building a complete SSB/CW transceiver would be too difficult for someone studying for a Novice Licence, but we have designed our kits to make this possible. Because our kits offer a modular constructional system, a raw beginner can start by building a simple receiver kit. or Morse practice oscillator/side-tone, and then add the other modules one by one, working up to the most complex item (the SSB exciter) after they have gained constructional experience on the simpler kits.

Full technical backup, and the availability of ready built modules, also help the Novice overcome any constructional problems they may have.

### METALWORK

To help with the mechanical side of construction, we are introducing a range of transceiver cases with ready punched front panels to make life easier for the constructor. These will provide a really smart look to your project.



**HOWES 10 & 15M TRANSCEIVER** 

### New P.A. Kit

The HPA10 RF Power Amplifier kit is now available. This is designed to work with our HTX10 SSB/CW exciter to give 3 or 10W PEP output. It has all the interfacing needed (ALC, RF metering, TX/RX change-over, RX mute, PTT delay etc) for easy connection to the other modules in the "ten" series to complete a transceiver project. Full RF filtering and low distortion ensure a "clean" single.

HPA10 Kit: £29.90 RECEIVERS & TRANSMITTERS	Assembled PCB Module: £44.90 Kit Assembled PCB	
DXR10 10, 12 & 15M SSB/CW Receiver	£24.90	£36.90
HTX10 10 & 15M SSB/CW Exciter	£49.90	£74.90
VF10 Matching VFO for HTX10	€16.50	£28.80
AT160 80 & 160M AM/DSB/CW TX	£34.90	£53.90
DcRx Single band 80, 40 or 20M RX	£15.60	£21.50
VF160 80 & 160M TX/RX VFO (gives		
dual band with DcRx80)	£19.90	£34.20
CTX80 80M QRP CW TX	£13.80	£19.90
CTX40 40M QRP CW TX	£13.80	£19.90
CVF80 VFO for 80M TX/RX	£10.40	£16.90
CVF40 VFO for 40M TX/RX	£10.40	£16.90
ACCESSORIES		
DCS2 "S meter" for our receivers	28.90	£12.90
DFD5 Digital Frequency Display	£39.90	£59.90
MA4 Filtered Mic Amp for AT160	£5.90	£10.50
CTU30 All HF bands and 6M ATU	£29.90	£35.90
SWB30 SWR/Power indicator/load	£12.50	£17.30
ST2 Side-tone/practice oscillator	€8.80	£13.50
CSL4 Dual CW/SSB sharp filter	9.90	£15.90

Please add £1.20 p&p to your total order value
The above items are only part of our range. We have other transmitters, receivers and accessories — too many to list them all here. Please send a good size SAE for a copy of our free catalogue and a data sheet on any product you are especially interested in.

All HOWES KITS contain a good quality printed circuit board, full clear instructions and all board mounted components. Technical advice and sales are available by phone during office hours. Delivery is normally within 7 days. Customers for our professional design and consultancy services may like to note that we are extending our technical capability up to 2GHz.

73 from Dave G4KQH, Technical Manager

YAESU • REVCO • G. WHIP • DRAE • STAR MASTERKEY • WELZ • DATONG • I.C.S. • NAVICO • ICOM

# MATEUR RADIO COMMUNICATIONS

**AUTHORISED ICOM, YAESU AND STANDARD DEALER** 

IC-735

**★** 100W/12V \* All Mode

DR-590

- **≠** Ideal Mobile
- **★** Full general coverage



Phone For Price

HX-240



The "Ultimate Transverter"

£249

- \* 80m/40m/20m/15m/10m \* Output 30-40W \* Input 2.5/10W

Now X Stock

IC-R1

- **≠** 1-1300MHz
- **★** Built in Battery
- Various Scans

"UNBEATABLE"

Phone For Price

**NOW IN STOCK** The C-5608D



40 Memory Channels Airband Receive

£ PHONE!!

 Duai Watch
 Detachable DR-560 £499 Dual Watch
 DTME
 21 Scans £399



Mail Order Welcome

Same day despatch if items ex stock.



38 Bridge Street, Earlestown, Newton-le-Willows, Merseyside WA12 9BA. Only 1 mile from Junction 23 — M6 Telephone: N-le-W (09252) 29881

Fax No: 09252 29882 OPEN TUES-SAT 10 a.m. - 5 p.m.

Prices correct at time of going to Press.





INSTANT FINANCE AVAILABLE SUBJECT TO STATUS

E & OE.

MICROWAVE MODULES • TONNA • JAYBEAM • SANDPIPER • BNOS • AKO • CAPCO • REVEX • STANDARD



# Use an '80' in your antenna for any h.f. band

The next club portable operation was imminent, and I was searching for some bits of plastics material to cut up and use as insulators for the ends and centre of the antenna. Not a lot to be found. Then I hit on the idea of using the letters from an old number plate that I had. I'm sure that many of you will have old number plates lying around from the trailer, or the car you know the one that , 'I'll work on soon dear..'!

### Dipole Bits

I looked first at the '0' and 'O', I then found a number '8', these were just the thing. I then found and tried the letter 'S' as a quick disconnect fitting. After some load tests, I found that the number '8' was the strongest and the '0' and the 'O' were the best shape for end-insulators.

To increase the strength of the insulators, find two of the same shape and size, cut the locating lugs off the rear and file the rear faces flat. Apply a coat of contact adhesive to both and, when dry to touch, stick them together. Two '8's used this way, will support over 60kgs, more than adequate to support a 3.5MHz or top band dipole. In addition the '8' may be used for the centre insulator for a dipole. The coaxial cable or feeder can be tie-wrapped to the centre web, see Fig. 1. for more details (and to page 33 of PW December '90, 'Booting The Weather Out' Ed). Small depressions made in the loop ends should stop the antenna wire and the supporting ropes slipping in use. These can be made with a file or the side of a hot soldering iron (although a bit messy when using an iron). More details of this can be seen in Fig. 2. where the antenna wire is tied to the insulator

### Number One Feeders

For open feeders the characters '1' or 'I', with 10mm cuts in the ends for the feeder wires, fixed in place with a hot-melt glue gun, make good 60mm

### Innovation Into Investment

We've always been proud of our authors and their work. Now you can join in - and win £25 - by sending circuits and projects to 'What A Good Idea'. It's the ideal solution to the advice often offered by friends who suggest that 'You should publish that!'

Circuits - accompanied by the minimum of text - must be neatly and clearly drawn in ink. Wherever possible the idea must be original, although your suggestion might be a significant improvement based on another idea. In which case you should always quote the original source. All entries will be acknowledged. Send your entry, with your name and address, to: 'What A Good Idea', Practical Wireless, Enefco House, The Quay, Poole, Dorset BH15 1PP.

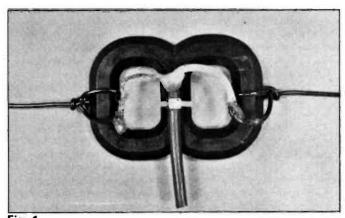
PLEASE NOTE: that we at PW may not have built and tested the circuit, but present it on an 'as-is' basis. We do take the greatest care in preparation of the article, but cannot be held responsible for the suitability of the original suggestion, or for any damage that may occur to property or equipment in implementing this idea.

spacers. Used with 20s.w.g. copper wire, they give a good  $600\Omega$  impedance feeder.

The cost of the bits can be kept to the minimum if you go to your local scrap yard, but try not to look too keen (prices rise with 'keen-ness'). Most yards have a pile of old plates, usually made of aluminium, to be weighed in separately from the rest of the scrap. If you remove the figures, you will probably get a large bagful for less than a pound. You're doing him a favour as the plastic numbers must be removed before weighing-in anyway!

PS. The numbers will come off very easily with a small screwdriver. The steel fixing clips will be most likely be badly corroded with contact with the aluminium plate and our salt roads in winter!

Michael Stott G0NEE, Ovington, Northumberland.



Practical Wireless, January 1991




Fig. 2

# PACKET PANORAMA

Roger Cook G3LDI takes another look at the Lan-link program with the help of Peter Hunter G0GSZ.

A few months ago I briefly reviewed Lan-link, a comms/ terminal program received from Joe Kasser G3ZCZ. I subsequently passed a copy to Peter G0GSZ, a local amateur, pictured in the photograph. Peter was more than delighted with the program, which runs on most IBM compatible computers, and was kind enough to send me his comments. Perhaps these will help others that might be having problems.

### Sophisticated Package

"Some time ago one or two people answered my plea for a packet terminal program that was easy to use, full of features and flexible. What I received, in the form of a program called 'Lan-link' written and supported by Joe Kasser G3ZCZ, was much better than I had hoped for. I actually received versions 1.55 and 1.56, which I used and enjoyed. I was so pleased that I decided to register my copy with G3ZCZ. In return I received the very latest (v1.58) version.

"To call Lan-link a packet terminal program is like calling WordPerfect™ or WordStar™ merely text-editors. Lan-link is a very sophisticated personal digital communications package, which makes full use of your TNC and computer. If you have an all-mode TNC then you will never need new software. Lan-link caters for c.w., RTTY, ASCII and AMTOR as well as packet. It also comes complete with configuration files for just about any TNC you might have.

### Ease Of Use

"If you have a PK232 then you can load up Lan-link and change the callsign to your own. If you have any other TNC then you will have to reconfigure the Lan-link system (sys) file. This is a very simple and painless operation, and full instructions on how to do it are given. Lanlink is fully menu-driven, with windows opening up for just

about everything and anything. If you have a colour monitor by the way, all of the windows, the text, borders, background colours are user-configurable. You can use it with the very minimal amount of key strokes. Which means the less you have to type, the smaller are the chances of forgetting what to do.

### **Auto-Logging**

"Lan-link has built-in logbook files, (separate files for h.f. and v.h.f.), that are dBase™ compatible. Entries are made to the logbook AUTOMATICALLY when a connection is made, either by you or by someone else. If you are out of the shack when someone connects, an entry will have been made in the appropriate logbook (h.f./v.h.f.). There is also a 'capture to disk' facility. When a connect happens the facility opens a file (which it will name as todays date, if this does not already exist i.e. '901029.RUN' if today is the 29th of October 1990. Everything that takes place during the connect period will be put into this file. Not only do you have the logbook entry, but also a record of what has gone on, and you may not have even pressed a key yourself.

### **Clear Windows**

"All of the menu's are selfexplanatory, the windows clear and easy to understand. The whole program is in fact very easy to use and learn, it really is self-teaching. When you set-up the Lan-link 'SYS' file you have a place in which to enter 'scan' words. These are words describing your favourite subjects on the bulletin board. For example, AMSAT, RAYNET, GB2RS, etc. but more about this later. There is another file that Lan-link recognises. This is 'LAN-LINK.DIR', which is a directory (or log) of your most frequently called stations, or ones with the longest path, or

### **Read The Manual**

"I must stress at this point how important it is to read the manual. If you have a printer then print it out, I know it is 137 pages long, and you can get the program working without the manual, but you will never get full benefit from it. Nor will you be able to get yourself out of any problems you may get into. Bearing in mind that you will rarely, if ever, need to look at the TNC handbook, it is well worth having the manual on your desk. It's a full user's guide and is easy to understand. The manual is laid out in menu format, rather than a 'how-todo' style covering each subject in full detail. The manual is on the same disk as all the other files and is called 'LAN-LINK.DOC'.

### In Use

"On loading Lan-link, the first thing visible on screen, are the three main windows. The top (narrowest) window contains such information as 'band' and 'power' (i.e. 2 meters 5 Watts), then the program title with your callsign. Underneath this is text telling you what mode and baud rates are in use, and the connect status. To the far right of this window is a software-driven clock showing the current system time.

"The middle window (largest) is the main 'input' window, this is where all the activity on channel appears, beacons, text from other stations when in QSO. The lowest window is for 'outgoing' text and commands, things that you type in at the keyboard. I call these the main windows, as everything about Lan-link is menus and windows as you will see. The very last line has a list of commonly used F(unction) key short-cuts. This shows for instance F5 ='MHlist' etc.

"This is where the fun begins. If you press F5 a window opens on the right of the screen showing a list of your most recently heard stations. You will see the cursor placed in this window. By using the arrow keys to move the cursor onto any one of the callsigns in the window and pressing enter, Lan-link to treat this as a connect command from the keyboard, and connects with the highlighted station

"The top window will show this chosen station's callsign, and when connected an entry will be automatically made to the logbook, and capture-to-disk begins. This is excellent if you have connected to a BBS to read some bulletins, as all you need do is to give the commands to read them, i.e. 'r3357'. You can then immediately disconnect (get off line) and read the captured information at leisure.

### Other Methods

"There are several different ways of making a connect. Like me you may prefer to stick to just one method or you may choose to use them all. To make a connect I find the 'ALT+C' method easiest. Pressing 'ALT+C' brings a small oblong window into the centre of the screen requesting a callsign. You can then enter the callsign and press return, or automate it if you have set up the 'LAN-LINK.DIR' file, with lines something like: 'Mick gb7rmn via g4onf'

"If this is the case, when the connect window appears (press 'ALT+C'), type 'Mick'. Lanlink will try to make the connection to GB7RMN Via G4ONF, or whatever route you specified. I keep a list of all of my most-used connects in this file. When I wish to connect with someone, I just type in an abreviation. Simple isn't it?

"One other method is to put in a list of scan calls in your Lan-link system (sys) file when you configure it. Then, when you get the 'Enter a Callsign' window you can just press return and another window opens up with these callsigns in it. Like the 'MH' window you just move the cursor to the one you want and press return.

## *PACKET PANORAMA*

**Peter Hunter GOGSZ** 

"If I had to make a choice as to what I like the best about Lan-link it would have to be the ZAP BBS. This I will explain in stages. Should you want to send some messages or put out some bulletins, you can put these all together in one file. This file carries the name of your local bulletin board. In my case this would be 'GB7LDI.BBS'. Start the file with the command that your BBS would look for, i.e. 'sb all@ww'. The next line would contain the subject heading. Then following on would be the message, ended with your salutation. Finally the last line, on its own, would be the normal '/ex' or '/EX' or, :EOF: Then repeat the same format for the next message and for as many messages as you wish. I always start my first message with the command KM and you will see why later.

"This is how this could all look.

1st line: KM

send command: SP G3ZCZ

@ N4QQ

subject: Thanks for 1.58 Hello Joe,

Just to say that I got the disc with v1.58 and it's every bit as good as you said. ....73 de Peter GOGSZ @ GB7LDI

(last line by itself:)

:EOF:

send command: SB ALL@

LOCAL

subject: LAN-LINK 1.58 Hi All. I have just received a shareware copy of Lan-link



v1.58, if anyone would like a copy please let me know. ...73 de...

(very last line:)

send command: SP G3LDI @ GB7LDI

subject: CHAT

Hello Roger, ....73 de Peter [This can now be left blank

as it is the last]

"Now, to send all the messages I press 'ALT+Z' and (that's right, you guessed it) a window opens asking if to connect to GB7LDI. To confirm press return. From here on Lanlink takes over, though you can intervene any time. The logbook entry are made and capture to disk started. The computer issues the command 'RM' to read the mail. If there aren't any don't worry, you'll get the reply 'Not Found' or something like it. The command 'L' will list all the bulletins since you last logged on. Now, this is where your scan words in the configuration file come in. Whilst the bulletins are being listed Lan-link scans the headers for any words that match your word-list. Any matches are

noted. When all these have been listed the command 'LM' is issued, allowing you to see what mail is still there.

"Lan-link then searches your (disk) directory for the \*.BBS file. Should it find one, the file is read one line at a time as if you were typing at the keyboard. Now you can see why I always start with a 'KM' command. This kills any mail. (on the BBS) that was waiting, AFTER down loading it to your disk. When the BBS gets the first '/ex' command it closes the first file and then takes the next one until none are left. If Lanlink found some messages to be read during the listing process then the command to read these, one at a time, is given, i.e. 'r3234', 'r3230',... etc. Finally the the 'B[ye]' command is sent to disconnect, and capture-todisk is turned off. All this by pressing 'ALT+Z' <cr>.

"If your local (HOME) BBS puts out a beacon showing MAIL: for 'Yourcall' whilst you have the system running, Lan-link is alerted and, without your intervention, transfer begins as described above. Ideal if your time in the shack is

limited. When Lan-link has sent the file it will rename it to 'bbs.001' (or 2 or 3 etc) just so it can't be sent again. This is only scratching the surface of what Lan-link can do. I have only been using it for a very short while now but I have no wish to return to an ordinary packet terminal program.

"I do hope that this will help you to decide whether or not to try Lan-Link. As you may have gathered my opinion is that you should try it (No, I am not on commission, I just like it). For those of you already trying Lanlink, one nice point about registering it, is you bannish the shareware screen that greets you each time you run the program.

"My special thanks must go to Joe G3ZCZ for all the hard work he has put into producing this package. I am interested in hearing from anyone using a KAM with Lan-Link, and using other DATA modes. Please contact me for possible "skeds" and exchange info, etc. If you don't have Lan-link then problem solved, let me know. 73 de PETER GOGSZ @ GB7LDI

The above is as I received it (bar a little editorial massage to make it fit. *Ed*) from Peter. Has anyone else any thoughts on any other product to do with packet?

73 and happy packeting from Roger G3LDI, @ GB7LDI, QTHR or Tel: (0508) 70278.

(0202) 665524 (24-hour Answer Service)

#### PW BINDERS Only £4.50 each

(plus £1 p&p for one binder, £2 p&p for two or more, UK or overseas)



Are you tired of sifting through cardboard boxes and carrier bags to find that useful item in *PW*? Our smart binders, covered in blue plastics, are a must for your library, keeping your radio magazines in good condition and easily accessible.

#### Plus!

Tidy up those other mags too. Plain binders to take any A4 size magazines at the same price- no names, no pack drill !!!

#### **HOW TO ORDER**

Send a postal order, cheque or international money order with your order stating number and type required to PW Publishing Limited, FREEPOST, Enefco House, The Quay, Poole, Dorset BH15 1PP.

Payment by Access, Mastercard, Eurocard or Visa also accepted on telephone orders to Poole (0202) 665524. Normally despatched by return of post but please allow 28 days for delivery.

Prices include VAT where appropriate.

## PW Special Feature Surface Mount Technology For The Radio Enthusiast

Nothing remains constant in electronics, whether it's new levels of integration or faster transistors. The art of turning theoretical circuits into real world p.c.b.s is no exception. If we look to the immediate future we can already see many changes under way.

The trusty old p.c.b. with leaded components was the most successful fabrication technique ever developed. This, through-hole technique has been the mainstream method of fabrication for over 30 years. But is rapidly being replaced by Surface Mount Technology (s.m.t.) utilising surface mounted devices (s.m.d.s).

#### **Disappearing Circuitry**

Most of the working circuitry on the modern p.c.b. is disappearing into i.c. packages. Increasingly they are available either as general purpose functional blocks like c.p.u.s and memories, or as custom made Application Specific Integrated Circuits (a.s.i.c.s).

The development of s.m.t. was vital for complex circuits such as portable camcorders, compact disc players, cellphones, electronic 'organisers' and 'smart cards'. Despite these applications, it would be quite wrong to think that s.m.t. is only for complex circuits. Amateur radio has already benefited from this technology in as much that even the easiest projects can make use of s.m.t. to great advantage.

Before I go into detail on just how you can get to grips with s.m.d. construction yourself, it's a good idea to see how the 'big boys' use them. After all, s.m.t. chips were developed for large scale manufacture and it is from industry that we get many of our ideas (Fig.1a).

Nowadays many readers will be familiar with the principles of surface mount construction as in Fig.1a. In this method of construction lead-less components are soldered to the p.c.b. tracks directly. The elimination of holes is a major cost saving to the manufacturer. So, now we know a little bit about the technology, we'll look at the various steps to be used in s.m.t. production by a typical circuit manufacturer.

#### Step By Step

Firstly blank p.c.b.s are made in the normal way, using CAD (computer-aided-design) systems to produce a single or double-sided board design. After etching, a solder mask



The very words 'surface mount technology' strike terror into many constructors' hearts. Bill Mooney G3VZU, says there's nothing to fear and much to be gained from s.m.t. and its associated devices.




Fig. 1a. The miniature world of the s.m.d.


is applied to protect tracks and prevent solder bridging across fine pitch i.c. pins.

The next stage is the application of solder paste to component pads. This is done by a precision dispenser which delivers an exact amount of paste, or by screen printing. A small amount of adhesive may also be dispensed.

The adhesive is used because the surface-mounting capacitors and resistors, which are known in s.m.t. as 'chips', must be held in place as the board is inverted. The dispensers can be complex computer-controlled machines operating at high speeds. Now we come to the actual 'pick and place' part of the operation. The. s.m.d. chips are supplied to the 'pick and place' machine from sticks or tapes.

The complex machine picks up a component from a tape using a vacuum pen. It then transports the component to its predetermined position on the board. Machines such as the one in Fig. 1b, work with amazing speed and precision. They can place in excess of 25 000 chips per hour at full speed.

The chips are now approaching the stage where they're fixed in place by a heat treatment. The p.c.b. is placed on a conveyor and slowly passed through a 'reflow' oven. The oven exposes the circuit to a very carefully worked out temperature profile. This is done to match the requirements of the adhesive - if used - and the solder paste. Any slight misalignment of the chips is corrected as the solder melts, by the



placements per minute.

surface tension of the liquid material.

It's now time for a bath! Excess flux is removed in a washing process. This is usually required because solder paste contains high levels of flux and other organics in order to control the 'flow' properties required for printing or dispensing. However, 'no-wash' creams are now appearing on the market as a result of environmental pressures to reduce pollution.

Solder creams are available in many forms to match differing needs. The other main board production 'ingredient' - the all-important adhesives must also fulfil stringent requirements of strength and curing rate.

Most importantly, the s.m.d.s themselves must have perfect 'solderability'. They must remain stable at the soldering temperatures used for solder 'reflow' techniques.

The illustration, Fig. 2b shows an advanced, manual, 'pick and place' set-up. Whereas Fig. 2c, shows a fully manual 'pick and place' used in smaller scale production.

#### Pick & Place

Don't dismiss the techniques as beyond the hobbyist. A small 'manual' 'pick and place' set up is not out of the question for the seri-

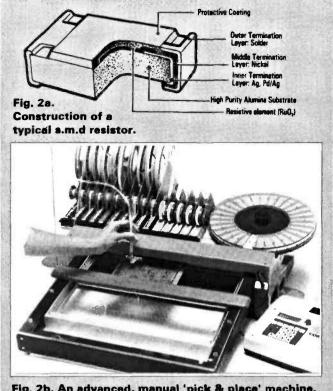



Fig. 2b. An advanced, manual 'pick & place' machine.



Fig. 2c. A fully manual 'pick & place' machine.



ous experimenter, and certainly not beyond the average club which could easily afford a simple and very basic 'pick and place' installation. But you don't need to start here. If you make your own p.c.b.s, changing to s.m.t. will simplify matters. If you don't do any etching there are many s.m.d. kits on offer to meet your needs.

s.m.d. component because there is no requirement for a firmly fixed lead connection. So let's now look at the basic components in order of appearance, starting with the humble resistor and capacitor.

Chip resistors are made from a tiny slab of alumina with resistive coating of ruthenium oxide, with a contact at each end. These contacts are a composite of platinum, palladium and silver. They also have a nickel barrier layer to prevent leaching of the platinum into the solder. This results in a very rugged, reliable device which meets strict 'solderability' specifications. Although cylindrical types are available, the great majority of chip resistors are of the type shown in Fig.2a.

Resistor values are printed with a three digit code where the last digit is the number of zeros. For example: 103 equals 10kΩ. Chip resistors are supplied in a full range of tolerances and values to meet every need. Resistor networks, thermistors and power resistors are also manufactured in s.m.t. packages. Low value power resistors can be wirewound, and thick film, 2W devices are available.

Trimmer resistors for s.m.t. are manufactured in a range of sizes. The very smallest types have a limited 'reset' cycle guarantee. Trimmers can be sealed against wavesoldering, although open element semi-sealed types have a lower pro-

#### **Multi-Layer Devices**

Chip capacitors are multi-layer devices made by metallising thin sheets of ceramic material. They're then 'fired' into a single monolithic chip. A complex metal contact is then applied at each end for connecting directly to the p.c.b. 'footprints'

Multi-layer chip capacitors are made in a choice of dielectric materials. The most stable dielectrics being used for oscillators, filters, etc., where high stability is required. The construction of a typical multi-layer capacitor is shown in Fig. 3.

Chip capacitors are not marked with a value, so don't mix them up! As with resistors, there are more 'beefy' capacitors made in s.m.d. packages to suit most needs. The most common type of capacitors for values over luF are, of course, tantalums. Aluminium s.m.d.s are widely used but tantalums offer better characteristics and are usually a first choice. Special dielectrics such as polyester and mica are also made.

For microwave use, porcelain chip capacitors offer the best characteristics. Latest developments are ceramic chip capacitors with a capacity of up to 47µF. These capacitors have a life expectancy in excess of 80 years, compared to 10 or so years for an electrolytic type.

Chip resistors and capacitors are manufactured to a common set of sizes. By far the most popular size for hand working is the '1206' chip. But in electronic mass production the '0805' size predominates. For miniature devices, '0603' and even smaller chips are now favoured. On the larger side we find '1210', '1812' and '2220' sizes. These sizes stretch the values to a couple of µF, which is good for a ceramic capaci-

The larger sizes are used for capacitors where high working voltages are required. They are also used for resistors with a higher power dissipation. 'But' - I hear you ask - , 'what do all the numbers mean'? Don't worry, it's simple really and you'll soon get the 'hang of it'! Basically the numbers are a four digit code. The first two digits describe the component's nominal length in hundredths of an inch, and the last two refer to its width. The illustration, Fig. 4. gives the relevant sizes in millimetres.

Chip inductors are widely used in s.m.t. circuits. As you might expect the types available vary greatly in terms of quality factor (Q), selfresonant frequency and physical size. Ferrite cores are most popular but other core materials are used.

Exciting developments are taking place in '1206' and '0805' sizes of chip inductors, with ferrite or ceramic cores, and even multi-layer types. Variable inductors used, for example, in radio frequency work can be supplied with screening cans. They can have space for a chip capacitor to form a tuned circuit to provide s.m.t. i.f. transformers. A good example is the Toko 5CD range of s.m.t. inductors.

#### **Integrated Circuits**

The leading players in the s.m.t. arena are the i.c. packages. Versions of the '74' and '4000' digital series are available. Many linear devices are made for s.m.t. and are shown in Fig. 5. which also indicates how to find pin 1. For certain complex functions, such as large capacity memory chips, you'll find a 'wide bodied' version. There are also many other packages and pin configurations made to meet specific needs.

More popular for miniaturised equipment are the gull-wing quad


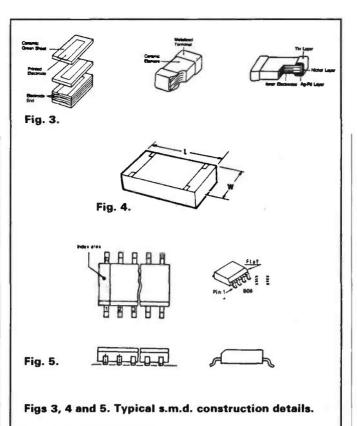


Fig.6. A compact s.m.d. receiver.



packs. Among these you'll find synthesizers, c.p.u.s, memories and so on. This area will hopefully develop in the amateur field as familiarity with s.m.t. and modern techniques increases.

When you attempt your first p.c.b., begin with the track layout. The layout of the components on the board can be practically identical to the schematic. After the initial design, a certain amount of reworking may be needed, particularly when developing new circuits.

Each of these tasks involve techniques special to s.m.t. work and will be considered separately. There are several choices available to s.m.t. constructors. The choices are: surface mount p.c.b. kits, surface mount 'protoboards', and making your own p.c.b.s.

#### **Surface Mount Kits**

Surface mount kits are designed for hand-working. The kits are a way of getting into s.m.t. without the difficulty of producing a p.c.b. The completed kits provide functional modules which can often be linked together to build up more complex projects. This type of kit is the nearest thing to using a homemade p.c.b. and many 'building block' circuits are available. An example of a roller tinned kit is shown in Fig. 6. This is an unusually compact version of a direct-conversion receiver based on the NE602 i.c. It's a good example of what can be achieved.

Chip components are very small and lightweight and must be held in place whilst soldering. The surface tension of molten solder is sufficient to cause a chip resistor or capacitor to stand on end. This is caused by an phenomenon known variously as the 'Manhattan Effect', 'Drawbridging', the 'Stonehenge Effect' but more popularly as 'Tomb-stoning'!

An s.m.d. assembly jig will help by holding the chips in place whilst hand-soldering. More importantly however, it will allow you to apply the solder to the joint at the same time as the iron. A feat which is impossible without the use of the jig to hold the component in place.

Carrying solder to the joint on the iron tip won't work! This is because s.m.d. solder wire contains a low flux level which evaporates in a fraction of a second. Another important rule is to use the minimum possible quantity of solder. An assembly jig is shown in Fig. 7.

Solder-masked surface-mount p.c.b. kits can provide high quality results. It's a simple technique involving a p.c.b. coated with a green coloured solder resist. Only the component footprints are exposed for soldering. The resist between the i.c. legs makes solder 'bridging' practically impossible. The s.m.d.s may be soldered to the masked p.c.b. using a fine tipped soldering iron with the aid of an assembly jig.

Solder-masked p.c.b.s are an ideal opportunity to use solder cream. The procedure is simplicity itself. Using a suitable dispenser you should apply a small amount of a suitable solder cream to each component footprint. Then the s.m.d. chips are positioned on the board with a pair of tweezers or a vacuum pen. The solder cream is viscous, and will hold the chips in position.

Several chips may be placed before soldering. You can use the soldering iron to melt the cream one end at a time but the chips must be held down on the board. Soldering can be done another way by applying heat from a suitable blower.

Using this technique the cream




Fig. 8. An example of a roller-tinned p.c.b. kit.




Fig. 9. An s.m.d. protoboard.




Fig. 7. An assembly jig.

#### Tel: 0376 45058 R. W. GRAPHIC

5P & 5Q Braintree Enterprise Centre Black Notley, Essex CM7 8PN

#### \* \* \* 1991 \* \* \* AMATEUR RADIO DIARIES

A5 Desk Diary

with 36 extra pages containing amateur radio information **Pocket Diary** 

with 16 extra pages containing amateur radio information

ONLY £3.85

ONLY £2.50

plus 75p P&P

plus 45p P&P

Both available with maroon or navy cover

\* \* \* OSL CARDS \* \* \*

Your own design or photograph made into a QSL card. Price list available.

D.I.Y. QSL CARDS Three designs and four colours

only £2.50 plus 70p P&P per 100. Send for samples

Print origination - Specialist diaries Business stationery - Wedding stationery

## **ELECTRONICS DISTRIBUTORS**

**QUANTITIES FROM STOCK** ASK ABOUT OUR LOW LOW QUANTITY PRICES! ALL PRICES INCLUDE VAT

SWITCH MODE POWER SUPPLIES



TWO MODELS AVAILABLE IN QUANTITY -FROM STOCK FROM STOCK

TYPE 1

OPEN CHASSIS TYPE

Output + 5 vr.l+

12

Axial Fans in stock 220/240V A/C. 110/120V A/C, 12 volt nd 24 volt

MOTORS

TYPE 2 ASTEC ENCLOSED METAL BOX Three oin

mains socket switch. Output + 5 volt 3.75 amp, + 12 volt 1.5 amp, - 12 volt 0.4 amp, 115-230 V A/C Input Size 7.0 x 5.3 x 2

**BRAND NEW** 

BRAND £5.95 EX-UNITS £2.95 All types of Relays, Low Voltage, 110/240 V A/C DIL, OCTAL, PLUGIN, PCB Ecc Also 110 and 240 V A/C TEST INSTRUMENTS

£12.95

HENRY'S AUDIO ELECTRONKS
404 Edgware Road, London W2 IED. Tel: 071-723 1008

Open 6 days a week for callers and Telephone orders

Trade/Export supplied

Quantity Enquiries ,Tel: 071-258 1831

UK' largest in-stock range. Also components and Semi-conductors. Security and Audio/PA CALL IN OR SEND FOR CATALOGUES Send A4 SAE (UK Stamp £1.10) Mark Ref. SWP FREE to callers, Trade/industry and Education

TIMERS & RELAYS



#### **COMPUTER REPAIRS**

We repair Amstrad PCW, PCs, Monitors and Printers. All repairs carry a 3 month warranty

·NEW · \*NEW\* SECOND USER DEPT

We now buy and sell Amstrad PCs and PCWs Immediate cash available for systems and non working units We can also sell your system for you on a commission basis All reconditioned units sold with a 3 month warranty Optional 1 year extended warranty available

PHONE US NOW FOR DETAILS

SUREDATA

TELEPHONE: 081-902 5218

DEPT PW, UNIT 5, STANLEY HOUSE, STANLEY AVENUE, WEMBLEY, MIDDX HA0 4JB (opposite Dorothy Avenue)

### TOTAL COMMUNICATIONS 123.00 Post Paid .115.00 Post Paid .115.00 Post Paid .115.00 Post Paid .110.00 Post Paid r on with control gear to the control generates the control Self addressed envelope for Catalogue please.

#### HAVING DIFFICULTY GETTING YOUR COPY OF PRACTICAL WIRELESS?

Be sure of getting your copy of PW each month. Place this regular order form with your newsagent... today

Dear Newsagent,   please reserve / deliver my r	Distributed by Seymour nonthly
NAME	
Signed	





#### REPAIRS AND SERVICING OF AMATEUR PMR. RADIO COMMUNICATION EQUIPMENT

- ★ Experienced Technical Staff.
- ★ All Major Manufacturers. e.g. Yaesu. Kenwood. Icom. etc.
- ★ Suppliers of PMR and Amateur Radio Equipment (to your requirements).
- ★ Guaranteed 7 day turnround. (Subject to availability of Spares).
- **★** Trade Service Enquiries Welcome.
- ★ Very Competitive rates for both Private and Trade.
- ★ Carriage arranged.

#### Castle Electronics

Unit 3, Baird House **Dudley Innovation Centre** Pensnett Trading Centre Kingswinford West Midlands







## RADIO AMATEURS EXAM?

Before you enrol check the benefits of **RRC'S unique Home Tuition Service** 

RRC has helped thousands of examinations with this unique sy guides you, step-by-step, to qualif Only The Rapid Results College	stem of postal tuition, one which y in the shortest possible time.
A qualified personal tutor Study material prepared by specialists Completely self-contained courses Handy pocket-sized booklets Personal study programme Regular marked tests Courses regularly updated 48 hour despatch	☐ Free advice before you enro ☐ Telephone Helpline ☐ Free 'How to Study' Guide ☐ Instalment Plan ☐ Free Postage on course material ☐ Worldwide Airmail Service ☐ Extra tuition free if you don't pass first time
POST COUPON TODAY FOR FREE Please send me my prospectus as quic  Mr/Mrs/Miss/Ms	
Address	Postoode

RST MAIL ORDER CO. LANGREX SUPPLIES LTD, 1 MAYO ROAD, CROYDON, SURREY CRO 2QP. SPECIAL EXPRESS MAIL ORDER SERVICE

	Q 2	EM34	8.50	PY81	1.50	6AS6		6SA7	3.00
AZ31	4.00	EMB1	2.50				4.00	6SC7	2.75
CL33	6.50		2.50	PY82	1.50	6AS7G	8.75	6SG7M	2.50
		EM87		PY83	1.25	6AT6	1.25	6SJ7	3.25
DY86/7	1.50	EN91	7.50	PY88	2.00	6AU5GT	5.00		
DY802	1.50	EY51	2.75	PY500A	4.00	6AU6	2.50	6SK7	3.50
E88CC	6.95	EY86	1.75	PY800	1.50	6AWBA	3.75	6SL7GT	3.00
E180F	4.50	EY88	1.75	PY801	1.50			6SN7GT	3.00
E810F	25.00	EY500A	3.00	QQV02-6	19.50	687	3.25	6SS7	2.75
EABC80	1.25	EZ80	1.90	OQV03-10	5.00	688	3.25	6U8A	2.25
EB91	1.50	EZB1	1.50	QQV03 10 Mul		6BA6	1.50	6V6GT	4.25
EBFBO .	1.50	GY501	3.00			68A7	5.00	6X4	3.00
EBF89	1.50	GZ32	4.00	QQV03-20A	25.00	6BE6	1.50	6X5GT	1.75
EC91	6.50	GZ33	4.75	QQV06-40A	27.50	6BH6	2.50	12AT7	2.25
ECC33	7.50	G234 GE	7.50	- QQV06-40A M		6BJ6	2.25	12AU7	2.25
				QV03-12	10.00	6BN6	2.00		
ECC35	7.50	GZ37	4.75	R18	3.00	6BQ7A	3.50	12AX7	2.25
ECC81	2.25	KT61	7.50	R19	7.50	6887	6.00	12AX7A GE	7.00
ECC82	2.25	KT66	15.00	SP41	6.00	6BR8A	3.50	12BE6	2.50
ECC83 Siemen	2.25	KT66 GEC	30.00	SP61	4.00	6BS7		12BH7A GE	6.50
ECC85	3.50	KT77 Gold Lion	15,00	U19	9.50		6.00	12BY7A GE	7.00
ECC88	1.50	KT88	15.00	U25	2.50	6BW6	6.00	12E1	17.00
ECC91	4.60	N78	10.00	U26		6BW7	1.50	12HG7 12GN7	7.00
ECF80		QA2	1.25		2.50	6BZ6	2.75	30FL1/2	1.38
	1.60	082	4.35	U37	9.00	BC4	1.25	30P4	2.50
ECH35	3.00	OC3	2.50	UABC80	1.25	6C6	3.50		
ECH42	3.50			UBF89	1.50	6CB6A	2.50	30P19	2.50
ECH81	3.00	003	2.50	UCH42	4.00	6CD6GA	5.00	30PL13	1.80
ECL80	1.50	PC86	2.50	UCH81	2.50	6CL6	3.75	30PL14	1.80
ECL82	1.50	PC86	2.50	UCL82	1.75	6CG7 GE	5.25	572B	70.00
ECL83	1.00	PC92	1.75	UCL83	2.75	6CH6	6.95	805	45.00
ECL86	1.75	PC97	1.75	UF89	2.00			807	3.75
EF37A	5.00	PC900	1.75	UL41	10.00	6CW4	8.00	811A	18.50
EF39	2.75	PCF80	2.00	ULB4	1.75	6D6	3.50	B12A	52.50
EF40	6.00	PCF82	1.50	UY41	4.00		12.00	813	27.50
EF41		PCF86	2.50			6DQ68	4.75	866A	35.00
	3.80	PCF801	2.50	UY85	2.25	6EA8	3.00	872A	20.00
EF42	4.50	PCF802	2.50	VP105/30	2.50	6EH5	1.85	831A	
EF50	2.50		1.70	VR150/30	2.50	6F6	3.00		16.50
EF54	6.00	PCF805		Z759	25.00	6GK6	3.50	2050A GE	9.95
EF55	3.50	PCFB08	1.70	Z803U	25.00	6146	3.00	5763	10.00
EF80	1.75	PCH200	3.00	2021	3.25	6HS6	4.95	5814A	4.00
EF86	5.00	PCLB2	2.00	3B28	15.00	8.75	4.50	5842	10.00
EF91	2.95	PCL83	3.00	4CX250B		6J6	2.00	6080	8.00
EF92	3.96	PCL84	2.00		65.00	6J6 6J7	4.75	6146B GE	15.00
EF183	2.00	PCL85	2.50	5B4GY	5.50			6550A GE	15.00
EF184	2.00	PCL86	2.50	5U4G	4.50	6JB6A GE	9.50	6883B GE	15.95
EH90	1.75	PCL805	2.50	5V4G	2.50	6JE6C	8.50	6973	11.00
EL32	2.50	PD500	6.00	5Y3GT			11.25	7025 GE	7.00
EL33	7.50	PFL200	2.50		3.50	6K6GY	2.75	7027A GE	12.50
		Pl.36	2.50	5Z3	4.00	6K7	3.00	7581A GE	11.95
EL34 Mullard	10.00	PLB1	1.75	5Z4GT	2.50	6KB	3.00	7586 GE	
EL34 Siemens	4.50			6/30L2	1.75		11.95		15.00
EL38	2.50	PL82	1.50	6AB7	3.00	61.6G	7.50	7587	23.00
ELL80	25.00	PL83	2.50	6AH6	5.00	6L6GCSYL	9.00	7868	8.50
EL81	5.25	PL84	2.00	6AK5	1.50	6L6GC Siemens		8068 GE	16.50
EL84	2.25	PL504	2.50	6AL5	1.50	6L6GC GE	9.50	8417 GE	11.50
EL86	2.75	PL508	5.50	6AM6	2.95	6L7	2.50		
EL91	4.00	PL509	6.00	6AN5	4.75				
EL96	2.00	PL519	6.00	6AN8A	4.50	6LQ6	8.50		
EL360	16.50	PL802	6.00	6AQ5	3.25	6Q7	3.75	Prices correct	when
		PY33	2.60			6RHH8/6KN8	12.00	going to p	
		. 100	2.00	6AR5	25.00			Angle of	

Tel. 01-684 1166 VISA

Prices excluding VAT add 15%

Open daily to callers Mon-Fn 9am-4pm — Closed Saturday Valves. Tubes and Transistors Over 6000 types available from stock.
Terms C.W.O. and Visa Cards accepted. Orders despatched

Quotations for any types not listed S.A.E.

Poet and packing £1.00 per order + VAT

Telex 946708

#### MAKE YOUR INTERESTS PAY!

The Rapid Results College Dept. JX104, Tuition House, London SW19 4DS, FREE ADVICE: 081 947 7272 (9ar PROSPECTUS: 081 946 1102 (24 hour Recordacall Service quoting Dept. No. above)

Over the past 100 years more than 9 million students throughout the world have found it worth their while! An ICS home-study course can help you get a better job, make more money and have more fun out of life! ICS has over 90 years experience in home-study courses and is the largest correspondence school in the world. You learn at your own pace, when and where you want under the guidance of expert 'personal' tutors. Find out how we can help YOU. Post or phone today for your FREE INFORMATION PACK on the course of your choice. (Tick one box only!)

ICC		, Dapt. EES11 312/314 High Street. Suit 1 2926 (24 hours)	
iame		Address	
GCSE/GCE/SCE over 40 examina	ation subje	ects to choose from	
Electrical Contracting/ Instaliation		Computer Programming	
Electrial Engineering		Car Mechanics	
Basic Electronic Engineering (City & Guilds)		Refrigeration & Air Conditioning	
Electronics		TV, Video & Hi-Fi Servicing	

#### NEW! 40M QRP TX/RX KIT

COMPLETE TO THE LAST NUT!



- ★ 2W CW OUTPUT
- ★ 7.0-7.1MHz
- **★ STABLE VFO**
- \* SIDETONE
- \* RIT
- \* AUDIO FILTER

★ CASE AND ALL HARDWARE INCLUDED ★

DTR7 - KIT £84.50 READY BUILT £135.00 Send SAE for Brochure or call Alan, G4DVW on 0602 382509



#### LAKE ELECTRONICS

7 MIDDLETON CLOSE, NUTHALL, NOTTINGHAM NG16 1BX



at both ends of the chip will be melted at the same time. This is a delightful process with a 'magic' moment, as the chip will suddenly align itself on the pads when the solder flows!

This effect is a great help with i.c.s, and they are practically self-aligning under these circumstances. An example of a neat solder masked p.c.b. before and after placing of components is shown in Fig. 8.

The cream contains high levels of organic material and flux, and should be used sparingly. The residues of the flux and material which remains on the soldered joint, may need 'washing off' with a special solvent cleaner.

The simplest way of putting your own circuits together with s.m.d.s is to use a protoboard. This method will give you a working circuit in record time. Results are not as neat as with a 'dedicated' board. but quite complex circuits can be built up using interconnected protoboards. An example of a protoboard is shown in Fig. 9. A 35s.w.g. silver-plated wire is ideal for inter-board connections. For insulated runs on a protoboard, or indeed for all s.m. applications, 30AWG (American Wire Gauge) Kynar wire is excellent. The silver plating on the wire ensures perfect 'solderability'. This wire is easily stripped and the insulation won't melt back when soldering.

#### **Home-Brew Boards**

A p.c.b. may be produced by using a Dalo resist-pen. But it's well worth doing the job properly as it's much more rewarding. With the right approach it's possible to produce professional quality circuits. Use double sided p.c.b. material whenever possible. This material has much less tendency to warp and the reverse side provides excellent screening.

Producing a practical track layout from a schematic diagram demands a certain amount of practice and skill. Generally speaking - more effort produces better results!

The learning curve is very steep for the beginner and very adequate results can be produced even on a first attempt. There is a danger, on the other hand, of trying to achieve perfection. You should recognise when the design is good enough for the job!




Fig. 10. A full set of typical s.m.d. transfer footprints.




Fig. 11. Re-work tool tips.

With s.m.t., there's a temptation to go for ever-shrinking circuits! This happens, despite the large reduction in area and profile that's provided by s.m.t. Still, there's no need to worry - suppliers recognise the difficult creative nature of track layout and help is at hand.

A practical method of producing the track artwork is to use conventional p.c.b. drafting equipment. The material used in the technique mainly uses adhesive tapes and dry transfers.

The artwork is often produced four-times the required size for ease and accuracy before being reduced photographically. For the beginner, it's best to work 1:1 or life size. This is done by preparing the layout directly onto ultra-violet transparent drafting film. A full A4 sheet of s.m.d. footprints - as shown in Fig. 10 - can be purchased on dry transfer sheets. I recommend the film method. Once a design is on film you can run off as many copies as you like.

There is no best method of getting the 1:1 layout and individuals will devise their own preferred way of going about it. A first approach is to lay out the translucent drafting sheet over the schematic (re-drawn to a suitable size), as a guide to component positions and lay down pairs of footprints as required. The footprints can later be joined up using dry transfer lines, or drawing pens. If you want physically smaller finished circuits, another method is to lay out actual chips on drawing paper.

Mark the positions where footprints are required with a 0.3mm pencil, keeping a rubber to hand for changes. The tracks can also be 'pencilled in'. Finally, place the drafting film over your drawing and complete it, putting footprints on first. Drawing pens, such as the Rotring Isograph are very useful. The 0.25mm tip size is suitable for fine work and the 0.35mm version is useful for filling large areas.

With care, a 0.18mm tip will produce some very fine tracks. The black drawing ink is opaque to ultraviolet light and a scalpel blade can be used to scrape off mistakes. Don't forget to check the completed dry 'master' for pin-holes. This should be done by using back-lighting. You can repair any blemishes by 'spotting-in' where it's needed. A final tip is that you should always

use as large a footprint as you can. This simple innovation will make hand-soldering easier and more positive.

#### Simple Exposure

Once you have the master positive the production of the p.c.b. is simply a matter of exposure to ultraviolet light and etching with hot ferric chloride solution. An ultra-violet light exposure unit is a really good investment, it will allow you to produce repeats and to optimise exposure and development until perfect results are obtained.

Pre-coated photo-positive copper is readily available. Its exposure and development requirements will vary a little depending on how old the stock is. A test run is therefore advisable.

You can produce your own photo-positive copper with spray-on resist and it works well, but it is difficult to get an even coating. Always apply minimal film thickness and make certain it is completely dry before use. You can even have a go at making your own solder masked p.c.b. Let's assume we have an etched p.c.b. A roller tinned board is better if it has been 'air knifed'.

'Air knifing' removes small blobs of solder which develop at the ends of p.c.b. tracks. The imperfection is of no consequence for normal s.m.d. use but it prevents the soldermask from forming a flat laminate. The blobs can be removed individually with solder wick.

However, I think the best way of obtaining a good surface for masking is to use clean, freshly etched copper. Dry film solder mask is probably easier to use than the liquid type. To use the dry film you peel off the release coating to expose the adhesive before sticking it onto the copper. To help it stick, you should press down firmly, using a small rubber roller to ensure there are no air gaps.

Warming the p.c.b. to between 50 and 70°C will help to produce a good laminate. Keep the film in darkness and work in subdued light. To expose the component pads for soldering you need a second transparency with footprints. You can use the original artwork to add footprints from the dry transfer sheet. The mask artwork is then laid over the p.c.b. and exposed to ultra-violet light.

On exposure - which takes between 5 and 10 minutes - the areas exposed to the light will become insoluble when placed in the development solution. The areas where the resist was not exposed, due to the transparency's masking effect, will dissolve away leaving bare copper.

This developer is very simple and consists of a 1% solution of potassium carbonate used warm, with agitation at 35°C. The process takes about 30 minutes. Wash the finished p.c.b., and dry with tissue. It's not finished yet, as the film must now be fully cured.

Curing takes place under an ultra-violet source for about 30 minutes. The final step comes with an hour's treatment in an oven at approximately 150°C and after cleaning the board with a mildly abrasive pad - it's finished!

#### **Choosing Tools**

Let's now consider what tools are needed for s.m.t. work. As you'll see, there are instruments which are special to s.m.t. A little investment in the right tools for the job, will improve your efficiency and enjoyment. You'll need to develop your own techniques. At this early stage in the game you'll also have to consider which tools to buy and an obvious starting point is the soldering iron.

In choosing a soldering iron, the choice of tip, the power and whether it can be fitted with rework tools are important. The overall size of the iron is not too important, and some operators prefer a larger handle for better control. A fine tip of 0.5mm or less is ideal for most purposes. A high heat capacity is also required. This is particularly important when soldering chips to large areas of copper tracking, as they can act as a very efficient heatsink.

The large heat-capacity is needed to supply sufficient heat to the fine tip. A minimum power of 10W is recommended for efficient and rapid soldering. An 18W iron is adequate, and the 45W temperature-controlled devices are particularly suitable. With these irons the temperature can be adjusted for the low melting-point solder recommended for s.m.d. work.

The soldering iron is not only used for placing components but also plays a part in their removal. Special reworking tips are available for this procedure. This is yet another reason why an iron with plenty




Fig. 13. G4ZQK's s.m.d. transceiver.

of spare heat is advisable. Reworking in this way is very effective.

A good range of low cost rework tips suitable for hobbyist use, are shown in Fig. 11. The rework tool heats both ends of the device, or all i.c. pins at the same time. As soon as the solder melts the chip is removed with a vacuum pencil or a pair of tweezers. There are also several makes of s.m.d. solder tweezers on the market which have proved ideal for all levels of rework.

#### Fine Gauge Solder

Most beginners to s.m.d. work will tend to apply excessive solder. A fine gauge low-melting solder wire such as 26 or 28 AWG is preferred. Low melting solder wire is usually 62% Tin, 36% Lead and 2% Silver and has a melting point of 180°C.

The solder-wires contain low levels of flux and the soldering technique is important. The flux evaporates rapidly and the solder wire must be applied to the joint at the same time as the iron tip. A clean p.c.b. and s.m.t. components with good 'solderability' are essential

Flux paste is available separately and is useful for reworking. Always avoid handling s.m.d.s as this reduces their 'solderability'. Excess solder may be removed with a fine solder wick. This is useful when cleaning up component footprints in the course of reworking.

Also available are hot air devices which have been developed for s.m.t. work. Hot air blowers come in many shapes and sizes and are used for soldering and reworking

Two main categories of hot air blower are marketed. The most powerful types of blowers can be fitted with large air guides, and they have sufficient heat output to rework very large i.c.s. Smaller capacity hot air pencils are available. These have nozzle sizes up to 4mm and would be ideal for solder mask p.c.b. kits, using solder cream.

The hot air pencil - shown in Fig. 12 - is an excellent rework tool, in fact once you have tried one you will consider it to be an essential piece of equipment. Pencils are invaluable for rapid development work and prototyping, although they're not cheap.

Vacuum pencils are also extremely useful. These tools compliment the essential pair of tweezers. The vacuum pencils usually have an assortment of interchangeable tips including sucker attachments.

Used for manipulating and placing of s.m.d.s the pencils vary in cost and sophistication. The range varies from foot-operated systems with rotational facilities, to simple tools where the vacuum is controlled by a simple finger hole in the pencil handle.

A filter is normally used in the pencil's vacuum line, because flux residues sucked in during rework, would otherwise damage the pump.

Hand operated solder-syringes must be used with less viscous selected solder creams. Two broad categories of solder-cream can immediately be defined. The first is for screen printing or stencilling while the others are for dispensing from syringes. Most solder creams are essentially an 88% suspension of spherical solder particles. The particles have a diameter of between 45 and 75 microns.

Surface-mount solder cream is a powder in a 'suspension' to provide the required 'flow' characteristics. Types designed for printing have a higher viscosity than dispensing creams. Flux is the final ingredient and this may be straight rosin, mildly activated or fully activated rosin.

Water soluble fluxes are also possible. Flux content is usually

quite low. For hand-soldering, a low melting, non-restrictive silver alloy is preferred. If a fine pitch dispensing type of solder-cream is selected, this will suffice for most amateur work. Solder creams are usually best reflowed at 30 to 40°C above the melting point of the solder.

Solder creams contain lead, in a particularly dangerous, finely dispersed form and should be considered as poisonous. Always wash your hands after using solder or solder creams!

Most solder creams give off copious fumes when heated. For safety and health's sake a small, cheap bench-top fume extractor with an inbuilt filter should be used to draw the fumes away from the operator.

#### **Static Precautions**

You should always use antistatic earthing wrist straps and earthed laminate when using c.m.o.s. i.c.s, f.e.t.s and other sensitive components. Don't forget that your soldering iron should also be treated in the same way!

The importance of good eyesight and visual aids will be obvious, when you pick up your first surface mount component! Another most important reason for using a magnifier, is the inspection of solder joints.

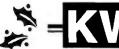
Stereoscopic magnifiers can be obtained at reasonable cost. However, large illuminated magnifiers and hand lenses are also useful. Always work in good light. If you feel you need some form of magnifier then use one. Don't strain your eyes unnecessarily.

In some cases the s.m.t. approach has been used already to produce excellent miniature equipment. A good example, the 'Dinky Two', a two-band transceiver by Jack Glennon G4ZQK, shown in Fig. 13.

Jack's design produces loudspeaker level output, has a two-pole audio filter for c.w., a Morse keyer, break-in operation, input attenuator, and dual r.f. output filters. All this in a palm-sized rig!

Many constructors are now using s.m.t. as a general method of fabrication rather than going for miniaturisation for its own sake. I'm certain that such forward seeing enthusiasts will help rejuvenate this wonderful hobby of ours by developing s.m.t. for small scale amateur radio use.

PW



## COMMUNICATIONS LTD

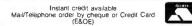
CHATHAM ROAD, SANDLING, MAIDSTONE ME14 3AY. Tel: 0622-692773, 762274 Fax: 0622-764614 Tix: 965834

#### A very Merry Christmas and a Happy New Year to all our customers

	SCANNERS & RECEIVERS	S			WIDE BAND ANTENNA	IS	
Item	Description	Price incl.VAT	P/P	Item	Description	Price Incl. VAT	P/P
API900K AR1000	6 band hand held scanning RX Scanning RX 8-1300MHz Scanner RX 25-1300MHz hand held Scanner RX 25-130MHz hand held Scanner RX 25-13-MHz dase/Mobile Wideband RX Wideband RX 60-950MHz Airband VHF & UHF Handheld Airband 108-136MHz General Coverage HF Receiver	£235.00		AH 7000 YADC 2	Discone 25-1300MHz	£82.50 £79.00	£4.00 £4.00
MVT500	Scanner RX 25 1300MHz hand held	€275.00		DSC 8	Discone 14-1300MHz Discone TX/RX 70-680MHz Discone 300-512MHz	£29.95	£4.00
MVT6000 R100	Scanner RX 25-13-MHz Base/Mobile	£345.00 £499.00		SC3000	Discone 300-512MHz	£63.99	£4.00
R700	Wideband RX	£989.00					
FRG9600(M) R535	Airband VHF & UHF	£249.00			ICOM		
WIN108 R2000	Handheld Airband 108-136MHz	£175.00 £595.00		Item	Description	Price	P/P
R5000	General Coverage HF Receiver	€875.00		IC-751A	HF All Band, General Coverage Rx 12V MF HA Handportable with Nicad/charger. 2M FM Handportable Keypad entry DTMF 2M FM Handportable Keypad entry DTMF 2M FM Mobile 45W 20 Memo 12V 2M FM FM Mobile 45W 20 Memo 12V 2M SBBFM/CW 35W 5 Memo 12V 2M SBBFM/CW 35W 5 Memo 12V 2M Transceiver SSB/FM/CW 100W 12V 70CM FM Handportable inc Nicad/charger 70CM FM Handportable inc Nicad/charger Wideband Receiver Automatic Antenna Tuner 100W Automatic Antenna Tuner 500W	incl. VAT	
HF225 R 1	Hand portable Receiver	£425.00 £399.00		IC-735	HF All Band. General Coverage Rx 12V	£1500.00	=
R 71 FRG 8800	General Coverage HF Receiver	£855.00		IC-726 IC-725	HF All Band, General Coverage Rx + 6m	£989.00	-
7110 0000	General Coverage III Incoever	2043.00		1C-505	6M Transceiver, SSB/CW 12V	£529.00	-
	BUTTERNUTT (U.S.A.)			IC-2SE IC-2SET	2M FM Handportable Keypad entry DTMF	£275.00 £295.00	_
Item	Description	Price	P/P	IC-2GE IC-228E	2M FM Handportable with Nicad/charger	£285.00	-
HF6VX	6 Band Vertical	incl.VAT £179.09	-	IC-228H	2M FM Mobile 45W 20 Memo 12V	£385.00	- 0
HF2V A1824	6 Band Vertical 80/40m Venical 18 & 24MHz Add on Kit	£142.00	£4.00 £2.00	IC-290D IC-275H	2M SSB/FM/CW 25W 5 Memo 12V 2M Transceiver SSB/FM/CW 100W 12V	£559.00 £1.039.00	0
STR 11	HF6V Radial Kit	£33.50	£3.00	IC-4SE	70CM FM Handportable inc Nicad/charger	£310.00	-
MPS 20MRK	Mounting Post HF8 & HF2	£6.00	£2.00 £2.00	IC-4SET IC-4GE	70CM FM Handportable inc Nicad/charger	£299.00	
30MRK	HF2V 30m Add on Kit	£33.50	£2.00	IC-R100 IC-AT150	Wideband Receiver	£499.00	- 5
TBR160S 2MCV	3dB 2m Colinear	£64.46 £53.99	£3.00 £3.00	IC-AT500	Automatic Antenna Tuner 500W	£529.00	-
2MCVS HF5B	18 & 24MHz Add on Kit. HF6V Radial Kit. Mounting Post HF8 & HF2 HF2V 30m Add on Kit. HF2V 30m Add on Kit. HF2V 30m Add on Kit. Som Add on Kit on HF8 & HF2 AdB 2m Colinear. SdB 2m Colinear. SdB 2m Colinear. S Band Mini Beam.	£83.99	£3.00				
III JB		1234.15	-		KENWOOD		
	CUSHCRAFT (U.S.A.)			item	Description	Price	P/P
/tem	Description	Price	P/P		NEW Topons	incl. VAT	rir
124WB		incl.VAT £37.08	£4 00	TS950SD TS940S	NEW Transceiver 9 Band TX General Cover Rx AutoATU HF 9 Band Gen. Cov. TX/Rx HF/6m TX General Cov. Rx. 9 Band TX General Cov. Rx. H/Duty PSU All Band ATU/Power Meter. NEW 2m H/Held NEW 70m H/Held NEW 2m/70cm/H/Held 2m H/H 2m H/H Keyboard. 2m SYM M/M Mobile NEW 2m/70cm FM Mobile NEW 2m/70cm FM Mobile	£3,199.00 £1,995.00	-
153CD	Cushcraft 124WB VHF Beam Anten. Cushcraft 15 3CD 3E1 25m Beam. Cushcraft 15 4CD 4E1 15m Beam. Cushcraft 15 4CD 4E1 15m Beam. Cushcraft 20 3CD 3E1 20m Beam. Cushcraft 20 4CD 4E1 20m Beam. Cushcraft 15E1 2m Yagi Antenna 18 Element 2m Boomer. Cushcraft 4 Ele Beam Antenna Cushcraft 4 Ele Beam Antenna Cushcraft 6m 6 Ele Beam Antenna Cushcraft WHF Vertical Antenna Cushcraft VHF Vertical Antenna Cushcraft AV3 Trapped Vert Ant Cushcraft AV3 Trapped Vert Ant Cushcraft 10. 15 & 20m Dipole Cushcraft 10. 15 & 20m Dipole Cushcraft 10. 12 & Tym Dipole Cushcraft 10. 12 & Tym Dipole Cushcraft Lightning Arrestor Cushcraft 1/2 Wave Vert 10-20m 3 Element Monobander	£140.08	00 83	AT940 TS140	Auto/ATU	£244.88	-
154CD 203CD	Cushcraft 15-4CD 4E1 15m Beam	£148.29 £238.91	£8.00	TS6805	HF/6m TX Gen. Cov. Rx.	£985.00	_
204CD	Cushcraft 20-4CD 4E1 20m Beam	€328.70	-	TS440 PS50	9 Band TX General Cov. Rx	18.81,13	
215WB 4218YL	18 Element 2m Boomer	£121.90	£8.00 £8.00.	AT230	All Band ATU/Power Meter	£208.87	-
A3SS A4S	Cushcraft 4 Ele Tribander SS	£324.02	_	TH25 TH45	NEW 2m H/Held	£238.00 £269.00	- 3
A50-6	Cushcraft 6m 6 Ele Beam Antenna	£182.51	£8.00	TH75	NEW 2m/70cm/H/Held	00.8822	-
AP8 ARX2B	8 Band Vertical Cushcraft VHF Vertical Anienna	£164.76	£8.00 £3.00	TH205 TH215	2m H/H Keyboard	£215.26	
ARX450B	Cushcraft VHF Beam	£42.84	£3.00	TR751 TM701	2m 25W M/M Mobile	£599.00	2.
AV3 AV5	Cushcraft AV3 Trapped Vert Ant.	£75.00 £151.80	00.82	TM721	2m/70cm FM Mobile NEW 2m FM Mobile 50/10/5W NEW 70cm FM Mobile 35/10/5W	€875.00	_
DW3 D3W	Cushcraft 10. 15 & 20m Dipole	£138.67	£4.00 £4.00	TM231E TM431E	NEW 2m FM Mobile 50/10/5W	£289.00	_
LAC1	Cushcraft Lightning Arrestor	26.58	£1.00				
LAC2 LAC4H	Cushcraft Lightning Arrestor	£6.58	£1.00 £1.00		TEN TEC (LI C A )		
R45K	R4 to R5 Conversion Kit	£35.01	£4.00		TEN TEC (U.S.A.)		
R5 TEN3	3 Element Monobander	£259.01 £115.03	£4.00	Item	Description	Price incl. VAT	PIP
	MELGICA			TT 562 TT 585	Omni V HF Transceiver CW/SSB/FM 200 9 bands Paragon General Coverage HF Transceiver 200W Power Supply for Omni, Paragon 6.3MHz 250Hz Filter 6.3MHz 350Hz Filter 6.3MHz 1800Hz Filter	£1,900.18	-
	MFJ (U.S.A.)			TT 961	Power Supply for Omni, Paragon	£215.00	-
Item	Description	Price incl. VAT	P/P	TT 282 TT 285	6.3MHz 250Hz Filter 6.3MHz 500Hz Filter	250.00 00.002	£2.00
MFJ1274	Packet Radio Terminal	£204.25	£3.00	TT 288	6 3MHz 1800Hz Filter	00.002	£2.00
MFJ1278 MFJ1701	Multi Mode Data Controller  6-way Antenna Switch	£228.49 £39.30	£3.00 £2.00	TT 1140 TT 217	Circuit Breaker. 9.0MHz 500Hz Filter 9.0MHz 1800Hz Filter	260.00	£2.00 £2.00
MFJ1704 MFJ202B	4 Position Ant Switch	£66.41	£2.50 £2.00	TT 218 TT 219	9.0MHz 1800Hz Filter	00.082	£2.00
MFJ204B	Antenna Noise Bridge	€84.31	£2.00	TT 256	FM Transceive Module for Omni & Paragon	€60.49	£2.50
MFJ260 MFJ401B	SOOW Dummy Load	£32.57 £59.21	£2.00 £3.00	TT 220 TT 425E	Titan Linear 1.5kW 160-10m	£60.00 £2,171.00	£2.00
MFJ407B	Electronic Keyer	278.73	£3 00	TT 420 TT 9420	Hercules II 500W Solid State 160-10m.	00.983	-
MFJ422B MFJ422BX	Electronic Morse Keyer W/O Bencher	£76.46	£3.00 £3.00	TT 700C	Ten Tec Electret Hand Microphone	06 66	
MFJ484C MFJ722	Grandmaster Memory Keyer	£162.32	£3.00		Total Control Plants Williams	£32.00	£2.00
MFJ723		C78 48		TT 705 TT 238	Ten Tec Electret Desk Microphone Ten Tec ATU 2 0kW 'L' match 160m 10m	£660.00 £32.00 £65.00	£2.00 £2.00
	CW Filter	£76.46 £48.54	£2.50 £2.50	TT 705 TT 238 TT 254	Ten Tec Electret Desk Microphone Ten Tec ATU 2:0kW 'L' match 160m:10m Ten Tec ATU 2:00W 'T' match 160m:10m	£660.00 £32.00 £65.00 £361.69 £153.33	£2.00 £2.00 £3.50
MFJ752C MFJB15	C/W Filter Tunable Filter SWR Meter 2kW	£76.46 £48.54 £104.42 £78.74	£2 50	TT 238	9.0MHz 1800Hz Filter 9.0MHz 250Hz Filter FM Transceive Module for Omni & Paragon 9.0MHz 2 4KHz Filter Tian Linear 1.5kW 160-10m Hercules II 500W 80id State 160-10m Hercules II Power Supply 100A 13.8V Tea Tec Electret Hand Microphone Ten Tec Electret Desk Microphone Ten Tec ATU 2.0kW L match 160m-10m Ten Tec ATU 200W T match 160m-10m	£660.00 £32.00 £65.00 £361.69 £153.33	£2.00
MFJB15 MFJ840	CW Filter Tunable Filter SWA Meter ZkW 2m Wattmeter	£76.46 £48.54 £104.42 £76.74 £21.02	£2 50 £2.50 £3.00 £2.50 £2.00	TT 238		£660.00 £32.00 £65.00 £361.69 £153.33	£2.00
MFJ815 MFJ840 MFJ841 MFJ901B	CW-Filer Tunable Filer SWR Meter 2kW 2m Wattmeter 2m In-line Wattmeter 200 Watt ATU	£76.46 £48.54 £104.42 £78.74 £21.02 £42.14 £70.05	£2 50 £2.50 £3.00 £2.50 £2.00 £2.00 £2.50	TT 238 TT 254	YAESU	£660.00 £32.00 £65.00 £361.69 £153.33	£2.00
MFJ815 MFJ840 MFJ841 MFJ901B MFJ931	Packet Radio Terminal Multi Mode Data Controller 6 way Aritenna Switch 4 Position Ant Switch RF Noise Bridge 300W Dummy Load Econo Keyer Kit Electronic Keyer Kit Electronic Morse Keye Bencher Electronic Morse Keye Wi/O Bencher Crandmaster Memory Keyer CWISSB Filter CW	£76.46 £48.54 £104.42 £76.74 £21.02 £42.14 £70.05 £86.61 £105.40	£2 50 £2.50 £3.00 £2.50 £2.00 £2.00 £2.50 £3.50	TT 238 TT 254	YAESU	Price incl VAT	£2.00
MFJ815 MFJ840 MFJ841 MFJ901B MFJ931 MFJ941D MFJ945C	CW Filter Tunsole Filter SWR Meter 2kW 2m Wattmeter 200 Watt ATU Artificial Ground 300 Watt Basic Tuner Versa Tuner 11 Mobile	£76.46 £48.54 £104.42 £78.74 £21.02 £42.14 £70.05 £86.61 £105.40 £97.37	£2 50 £2.50 £3.00 £2.50 £2.00 £2.00 £2.50 £3.50 £3.50 £3.50	TT 238 TT 254 item FT1000	YAESU  Description  HP Transceiver	Price incl.VAT £2,995,00	£2.00
MFJ815 MFJ840 MFJ841 MFJ901B MFJ931 MFJ941D	CW Filter Tunacke Filter SWR Meter 2kW 2m Wattmeter 200 Watt ATU Artificial Ground 300 Watt Basc Tuner Versa Tuner 11 Mobile De Luxe 300W ATU 1 5kW ATU	£76.46 £48.54 £104.42 £78.74 £21.02 £42.14 £70.05 £86.61 £105.40 £97.37 £168.82 £258.84	£2 50 £2.50 £3.00 £2.50 £2.00 £2.00 £2.50 £3.50 £3.50	item FT1000 FT747	VAESU  Description  HP Transpeiver  HF Transpeiver  HF Transpeiver	Price incl.VAT .£2,995.00 .£1,599.00 £659.00	£2.00 £3.50
MFJ815 MFJ840 MFJ841 MFJ901B MFJ931 MFJ941D MFJ945C MFJ949D	CW Filer Tunacke Filter Tunacke Filter SWR Meter 2kW 2m Wattmeter 200 Watt ATU Artificial Ground 300 Watt Basc Tuner Versa Tuner 11 Mobile De Luxe 300W ATU 1 5kW ATU 1 5kW Roller Inductor Tuner	£76.48 £48.54 £104.42 £78.74 £21.02 £42.14 £70.05 £86.61 £105.40 £97.37 £168.82 £258.84 £279.62	£2 50 £2.50 £3.00 £2.50 £2.00 £2.00 £2.50 £3.50 £3.50 £3.50	TT 238 TT 254 item FT1000 FT767 FT747GX FT757GX	VAESU  Description HP Transceiver HF Transceiver Budget HF Transceiver Mk I I HF Transceiver	Price incl. VAT £2,995.00 £1,599.00 £659.00	£2.90 £3.50
MFJB15 MFJB40 MFJB41 MFJ901B MFJ931 MFJ941D MFJ945C MFJ949D MFJ962B/C	And Base Tuner 30 Watt Base Tuner 90 Live 30 Wattu 1 Mobile 1 Live 30 W ATU 1 SkW ATU 1 JskW Roller Inductor Tuner	£76.46 £48.54 £104.42 £78.74 £21.02 £42.14 £70.05 £86.61 £105.40 £97.37 £168.82 £258.84 £279.62	250 22.50 23.50 22.50 22.00 22.50 22.50 23.50 23.50 23.50	TT 238 TT 254 item FT1000 FT767 FT747GX FT757GX FP700 FC700	VAESU  Description HP Transceiver HF Transceiver Budget HF Transceiver Mk I I HF Transceiver	Price incl. VAT £2,995.00 £1,599.00 £659.00	£2.00 £3.50
MFJ815 MFJ840 MFJ841 MFJ901B MFJ931 MFJ941D MFJ945C MFJ949D MFJ962B/C MFJ986	300 Watt Basic Tuner Versa Tuner 11 Mobile De Luxe 300W ATU 1 5kW ATU 1.5kW Roller Inductor Tuner	£105.40 £97.37 £168.82 £258.84 £279.62	250 2250 23 00 22 00 22 00 22 50 23 50 23 50 23 50	TT 238 TT 254 item FT1000 FT767 FT747GX FP700 FC700 FP757HD FT4700	VAESU  Description HP Transceiver HF Transceiver Budget HF Transceiver Mk I I HF Transceiver	Price incl. VAT £2,995.00 £1,599.00 £659.00	£2.00 £3.50
MFJB15 MFJB40 MFJB41 MFJ901B MFJ931 MFJ941D MFJ945C MFJ949D MFJ962B/C	Annual Chapter Tuner 300 Wart Besse Tuner Was an Besse Tuner Was an Besse Tuner Us St.W ATU 1 Sk.W ARION ATU 1 Sk.W Roller Inductor Tuner  LOADS & SWITCHES  Description	£105.40 £97.37 £168.82 £258.84 £279.62	250 22.50 23.50 22.50 22.00 22.50 22.50 23.50 23.50 23.50	######################################	VAESU  Description HP Transceiver HF Transceiver Budget HF Transceiver Mk I I HF Transceiver	Price incl. VAT £2,995.00 £1,599.00 £659.00	£2.90 £3.50
MFJ815 MFJ840 MFJ841 MFJ9018 MFJ9311 MFJ941D MFJ945C MFJ949D MFJ962BIC MFJ966	Annual Chapter Tuner 300 Wart Besse Tuner Was an Besse Tuner Was an Besse Tuner Us St.W ATU 1 Sk.W ARION ATU 1 Sk.W Roller Inductor Tuner  LOADS & SWITCHES  Description	£105.40 £97.37 £168.82 £258.84 £279.62	22 50 22 50 22 50 22 50 22 50 22 50 22 50 23 50 23 50 23 50 23 50 24 50 25 60 27 50 28 50 29 50 20 50	### 254  ### FT1000 FT767 FT747GX FT757GX FP700 FC700 FC757HD FT4700 FT4700 FT690 FT690 FT690 FT411	VAESU  Description HP Transceiver HF Transceiver Budget HF Transceiver Mk I I HF Transceiver	Price incl. VAT £2,995.00 £1,599.00 £659.00	£2.00 £3.50
MFJ815 MFJ840 MFJ841 MFJ901B MFJ931D MFJ941D MFJ949D MFJ962BIC MFJ966	José Studie Stud	2105.40 £97.37 £168.82 £258.84 £279.62 Price incl.VAT £10.20 £45.00 £84.00	22 50 22 50 22 50 22 50 22 50 22 50 23 50 23 50 23 50 23 50 23 50 23 50 24 50 25 50 25 50 26 50 27 50 28 50	### 254  ### FT1000 FT767 FT747GX FT757GX FP700 FC700 FC757HD FT4700 F1290 F1690 F1411 F1811 F1811	VAESU  Description HP Transceiver HF Transceiver Budget HF Transceiver Mk I I HF Transceiver	Price incl. VAT £2,995.00 £1,599.00 £659.00	£2.00 £3.50
MF,1815 MF,1840 MF,1841 MF,1901B MF,1931D MF,1941D MF,1945D MF,1962B/C MF,196	José Studie Stud	2105.40 £97.37 £168.82 £258.84 £279.62 Price incl.VAT £10.20 £45.00 £84.00	22 50	### 254  ### 754  ###	VAESU  Description HP Transceiver HF Transceiver Budget HF Transceiver Mk I I HF Transceiver	Price incl. VAT £2,995.00 £1,599.00 £659.00	£2.00 £3.50
MFJ815 MFJ840 MFJ841 MFJ901B MFJ931D MFJ941D MFJ949D MFJ962B/C MFJ986   // MFM  T35 T100 T200 DL1 KS 2 S20N	José Studie Stud	2105.40 £97.37 £168.82 £258.84 £279.62 Price incl.VAT £10.20 £45.00 £84.00	22 50	### 254  ### 754  ### 754  ### 7554	VAESU  Description HP Transceiver HF Transceiver Budget HF Transceiver Mk I I HF Transceiver	Price incl. VAT £2,995.00 £1,599.00 £659.00	P/P  E3.00
MFJ815 MFJ840 MFJ841 MFJ901B MFJ931D MFJ941D MFJ945C MFJ949D MFJ962B/C MFJ966   // hem  T35 T100 T200 DL1 KS 2 S20N SA 450N SA 450N	José Studie Stud	2105.40 £97.37 £168.82 £258.84 £279.62 Price incl.VAT £10.20 £45.00 £84.00	22 50	### 254  ### 7554  ### 7554  ### 7554  ### 7554  ### 7554  ### 7554  ### 7555  ### 755	VAESU  Description HP Transceiver HF Transceiver Budget HF Transceiver Mk I I HF Transceiver	Price incl. VAT £2,995.00 £1,599.00 £659.00	62.00 63.50
MF,1815 MF,1840 MF,1841 MF,1901B MF,19311 MF,1941D MF,1945D MF,1949D MF,1962BIC MF,1966  /rem  T35 T100 T200 DL1 KS 2 S20N SA 450M SA	José Studie Stud	2105.40 £97.37 £168.82 £258.84 £279.62 Price incl.VAT £10.20 £45.00 £84.00	22 50	### 254  ### 754  ### 754  ### 7554	VAESU  Description  HP Transpeiver  HF Transpeiver  HF Transpeiver	Price incl. VAT £2,995.00 £1,599.00 £659.00	P/P  E3.00
MFJ815 MFJ840 MFJ841 MFJ901B MFJ931D MFJ941D MFJ945C MFJ949D MFJ962B/C MFJ966   // hem  T35 T100 T200 DL1 KS 2 S20N SA 450N SA 450N	Toyo Coaxial Switch 2 way 2 SkW 1-500MHz N UHF 3 postion Antenna Switch N UHF 3 postion Anten	Price incl. VAT \$ \text{\te\tinte\text{\text{\text{\text{\text{\text{\text{\texit{\texit{\te\texit{\texit{\texi{\texi{\texi{\texi{\texi{\texi\texit{\texit{\texi{\texi{\texi\texi{\texi{\texi{\texi{\texi{\texi{\texi{\texi{	22 50	### 254  ### 7554  ### 7554  ### 7554  ### 7554  ### 7554  ### 7554  ### 7555  ### 755	WAESU  Description  HP Transceiver HF Transceiver Budget HF Transceiver Mt II HF Transceiver 20A P S U Manual ATU Heavy Duty 2m P S U. New 2m/70cm Dual Band FM Mobile. Mt II Super 290 2m Multimode 2.5W. Mt II Sin MiMode 2.5W New 2m H/H Keyboard New 70cm H/H Keyboard New 70cm H/H Keyboard New 70cm H/H Keyboard New 70cm H/H Keyboard New 11 H/H 70cm Mini H/H 70cm Matter Matter Mini H/H 70cm Matter Matter Mini H/H 70cm Matter Matter Matter Mini H/H 70cm Matter Matter Matter Mini H/H 70cm Min	Price incl. VAT £2,995.00 £1,599.00 £659.00	P/P  E3.00
MF,1815 MF,1840 MF,1841 MF,1901B MF,19311 MF,1941D MF,1945D MF,1945D MF,1962BIC MF,1966   Item  T35 T100 T200 DL1 T200 DL1 SA 450M SA 450M SA 450M ORAE UHF DRAE UHF	Toyo Coaxial Switch 2 way 1 0kW 1-500MHz N 10yo Coaxial Switch 2 way 2 5kW 1-500MHz N 14yo Coaxial Switch 2 way 2 5kW 1-500MHz N 10yo Coaxial Switch 2 way 2 5kW 1-500MHz N 10yo Coaxial Switch 2 way 2 5kW 1-500MHz N 10yo Coaxial Switch 2 way 2 5kW 1-500MHz N 10yo Coaxial Switch 2 way 2 5kW 1-500MHz N 10yo Coaxial Switch 2 way 2 5kW 1-500MHz N 10yo Coaxial Switch 2 way 2 5kW 1-500MHz N 10yo Coaxial Switch 2 way 2 5kW 1-500MHz N 10yo Coaxial Switch 2 way 2 5kW 1-500MHz N 10yo Coaxial Switch 2 way 2 5kW 1-500MHz N 10yo Coaxial Switch 2 way 2 5kW 1-500MHz N 10yo Coaxial Switch 2 way 2 5kW 1-500MHz N 10yo Coaxial Switch 5 way 2 5kW 1-500MHz N 10yo Coaxial Switch 5 way 2 5kW 1-500MHz N 10yo Coaxial Switch 8 way 2 5kW 1-500MHz N 10yo Coaxial Switch 8 way 2 5kW 1-500MHz N 10yo Coaxial Switch 8 way 2 5kW 1-500MHz N 10yo Coaxial Switch 8 way 2 5kW 1-500MHz N 10yo Coaxial Switch 8 way 2 5kW 1-500MHz N 10yo Coaxial Switch 8 way 2 5kW 1-500MHz N 10yo Coaxial Switch 8 way 2 5kW 1-500MHz N 10yo Coaxial Switch 8 way 2 5kW 1-500MHz N 10yo Coaxial Switch 8 way 2 5kW 1-500MHz N 10yo Coaxial Switch 8 way 2 5kW 1-500MHz N 10yo Coaxial Switch 8 way 2 5kW 1-500MHz N 10yo Coaxial Switch 8 way 2 5kW 1-500MHz N 10yo Coaxial Switch 8 way 2 5kW 1-500MHz N 10yo Coaxial Switch 8 way 2 5kW 1-500MHz N 10yo Coaxial Switch 8 way 2 5kW 1-500MHz N 10yo Coaxial Switch 8 way 2 5kW 1-500MHz N 10yo Coaxial Switch 8 way 2 5kW 1-500MHz N 10yo Coaxial Switch 8 way 2 5kW 1-500MHz N 10yo Coaxial Switch 8 way 1 0 kW 1-1000MHz N 10yo Coaxial Switch 8 way 1 0 kW 1-1000MHz N 10yo Coaxial Switch 8 way 1 0 kW 1-1000MHz N 10yo Coaxial Switch 8 way 1 0 kW 1-1000MHz N 10yo Coaxial Switch 8 way 1 0 kW 1-1000MHz N 10yo Coaxial Switch 8 way 1 0 kW 1-1000MHz N 10yo Coaxial Switch 8 way 1 0 kW 1-1000MHz N 10yo Coaxial Switch 8 way 1 0 kW 1-1000MHz N 10yo Coaxial Switch 8 way 1 0 kW 1-1000MHz N 10yo Coaxial Switch 8 way 1 0 kW 1-1000MHz N 10yo Coaxial Switch 8 way 1 0 kW 1-1000MHz N 10yo Coaxial Switch 8 way 1 0 kW 1-1000MHz N 10yo Coaxial Switch 8 way 1 0 kW 1-1000MHz N	205.40 £97.37 £168.82 £258.84 £279.62 Price incl. VA T £10.20 £45.00 £75.00 £28.40 £75.00 £28.60 £18.50 £26.00 £26.00 £26.00	22 50	### 254  ### 7554  ### 7554  ### 7554  ### 7554  ### 7554  ### 7554  ### 7555  ### 755	VAESU  Description HP Transceiver HF Transceiver Budget HF Transceiver Mk I I HF Transceiver	Price Incl. VAT. 22,995.00 51,599.00 5859.00 5859.00 5259.00 5259.00 5259.00 5259.00 5259.00 5259.00 5259.00 5259.00 5259.00 5279.00 5279.00 5279.00 5279.00 5279.00 5279.00 5279.00 5279.00 5279.00 5279.00 5279.00	P/P  E3.00
MF,1815 MF,1840 MF,1841 MF,1901B MF,19311 MF,1941D MF,1945D MF,1949D MF,1962BIC MF,1966  /rem  T35 T100 T200 DL1 KS 2 S20N SA 450M SA	Joy 200M 1-500MHz Dummy Load Toyo 100W 1-500MHz Dummy Load Toyo 100W 1-500MHz Dummy Load Toyo 200W 1-500MHz Dummy Load Toyo 200A 1-500MHz Dummy Load Toyo Coaxal Switch 2 way 1 0kW 1-1000MHz 'N' Toyo Coaxal Switch 2 way 1 0kW 1-1000MHz 'N' Toyo Coaxal Switch 2 way 2 5kW 1-500MHz 'N' UHF 3 position Antenna Switch 'N UH	Frice 18.69  Price 19.540  Price 19.540  Price 19.540  Price 19.540  Price 19.540  Price 19.550  Price 19.550  Price 19.550  Price 19.550  Price 19.550  Price 19.550	22 50	### 254  ###	VAESU  Description  HP Transceiver HF Transceiver BudgetHF Transceiver StagetHF Transceiver Day PSU Day Day PSU Manual ATU Heavy Duty Zm PSU New Zmr/70cm Dual Band FM Mobile. Mk II Super 290 Zm Multimode 2.5W Mk II 6m M/Mode 2.5W Mk II 6m M/Mode 2.5W New Zm H/H Keyboard New 70cm H/H Keyboard New 70cm H/H Keyboard New 70cm PWH Band H/H Zm Mint H/H Tocm Mint H/H Nicad Battery Pack (2973) Nicad Battery Pack (2973) 2/70cm 25W Base Station  ROTATORS  Description	Price	P/P  23.00 25.00 25.00 25.00 25.00 25.00
MF,1815 MF,1840 MF,1841 MF,1901B MF,1931D MF,1941D MF,1949D MF,1962BIC MF,1962BIC MF,1968  /term  T35 T100 T200 D21 KS 2 S20N SA 450M DRAE VHF	Joy 200M 1-500MHz Dummy Load Toyo 100W 1-500MHz Dummy Load Toyo 100W 1-500MHz Dummy Load Toyo 200W 1-500MHz Dummy Load Toyo 200A 1-500MHz Dummy Load Toyo Coaxal Switch 2 way 1 0kW 1-1000MHz 'N' Toyo Coaxal Switch 2 way 1 0kW 1-1000MHz 'N' Toyo Coaxal Switch 2 way 2 5kW 1-500MHz 'N' UHF 3 position Antenna Switch 'N UH	Frice 18.69  Price 19.540  Price 19.540  Price 19.540  Price 19.540  Price 19.540  Price 19.550  Price 19.550  Price 19.550  Price 19.550  Price 19.550  Price 19.550	22 50 22 50 23 00 25 00 22 00 22 50 23 50 23 50 23 50 23 50 23 50 24 50 25 00	######################################	VAESU  Description  HP Transceiver HF Transceiver BudgetHF Transceiver StagetHF Transceiver Day PSU Day Day PSU Manual ATU Heavy Duty Zm PSU New Zmr/70cm Dual Band FM Mobile. Mk II Super 290 Zm Multimode 2.5W Mk II 6m M/Mode 2.5W Mk II 6m M/Mode 2.5W New Zm H/H Keyboard New 70cm H/H Keyboard New 70cm H/H Keyboard New 70cm PWH Band H/H Zm Mint H/H Tocm Mint H/H Nicad Battery Pack (2973) Nicad Battery Pack (2973) 2/70cm 25W Base Station  ROTATORS  Description	Price	P/P  23.00  23.00  24.00  24.00
MF,1815 MF,1840 MF,1841 MF,1901B MF,19311 MF,1941D MF,1945D MF,1945D MF,1962BIC MF,1962BIC MF,1962BIC MF,1962BIC MF,1962BIC MF,1964BIC MF,1964B	Joy 200M 1-500MHz Dummy Load Toyo 100W 1-500MHz Dummy Load Toyo 100W 1-500MHz Dummy Load Toyo 200W 1-500MHz Dummy Load Toyo 200A 1-500MHz Dummy Load Toyo Coaxal Switch 2 way 1 0kW 1-1000MHz 'N' Toyo Coaxal Switch 2 way 1 0kW 1-1000MHz 'N' Toyo Coaxal Switch 2 way 2 5kW 1-500MHz 'N' UHF 3 position Antenna Switch 'N UH	Frice 18.69  Price 19.540  Price 19.540  Price 19.540  Price 19.540  Price 19.540  Price 19.550  Price 19.550  Price 19.550  Price 19.550  Price 19.550  Price 19.550	22 50 22 50 23 00 25 00 22 50 22 00 22 50 23 50 23 50 23 50 23 50 24 50 25 00	TT 238 TT 254  IT 254  IT 254  IT 254  IT 254  FT 1000 FT 767 FT 747GX FT 757 GX FT 75	VAESU  Description  HP Transceiver HF Transceiver BudgetHF Transceiver StagetHF Transceiver Day PSU Day Day PSU Manual ATU Heavy Duty Zm PSU New Zmr/70cm Dual Band FM Mobile. Mk II Super 290 Zm Multimode 2.5W Mk II 6m M/Mode 2.5W Mk II 6m M/Mode 2.5W New Zm H/H Keyboard New 70cm H/H Keyboard New 70cm H/H Keyboard New 70cm PWH Band H/H Zm Mint H/H Tocm Mint H/H Nicad Battery Pack (2973) Nicad Battery Pack (2973) 2/70cm 25W Base Station  ROTATORS  Description	Price	62.00 63.50 P/P 53.00 62.00 62.00
MF,1815 MF,1840 MF,1841 MF,1901B MF,1901B MF,1941D MF,1945D MF,1945D MF,1962BIC MF,1962BIC MF,1962BIC MF,1962BIC MF,1962BIC MF,1966   Item  T35 T100 T200 DL1 KS,2 S20N SA,450M SA,450	Joy 200M 1-500MHz Dummy Load Toyo 100W 1-500MHz Dummy Load Toyo 100W 1-500MHz Dummy Load Toyo 200W 1-500MHz Dummy Load Toyo 200A 1-500MHz Dummy Load Toyo Coaxal Switch 2 way 1 0kW 1-1000MHz 'N' Toyo Coaxal Switch 2 way 1 0kW 1-1000MHz 'N' Toyo Coaxal Switch 2 way 2 5kW 1-500MHz 'N' UHF 3 position Antenna Switch 'N UH	Frice 18.69  Price 19.540  Price 19.540  Price 19.540  Price 19.540  Price 19.540  Price 19.550  Price 19.550  Price 19.550  Price 19.550  Price 19.550  Price 19.550	250 250 2100 250 2250 2250 2250 2350 2350 2350 235	### 254  ### 754  ### 754  ### 7554  ### 7554  ### 7554  ### 7554  ### 7554  ### 7554  ### 7554  ### 7554  ### 7554  ### 7554  ### 75564  ### 75564  ### 75564  ### 75564  ### 75564  ### 75564  ### 7	WAESU  Description  HP Transceiver HF Transceiver Budget HF Transceiver Budget HF Transceiver 20A P S U Manual ATU Heavy Duty Z P Multimode 2.5W Mk II Super 290 2m Multimode 2.5W New 2m / Trocm Dual Band FM New 2m / Trocm Dual Band FM Nead Battery Pack (23/73) 2// Tocm 25W Base Station  ROTATORS  Description  Hy Gain for up to 3 sq. ft. wind load Hy Gain for up to 18 5 sq. ft. wind load Hy Gain for up to 15 sq. ft. wind load Hy Gain for up to 15 sq. ft. wind load Hy Gain for up to 15 sq. ft. wind load	Price Incl. VAT 22,995.00 1859-00 1859-00 1219	22.00 23.50 P/P 23.00 22.00 22.00 24.00
MF,1815 MF,1840 MF,1841 MF,1901B MF,19311 MF,1941D MF,1945D MF,1945D MF,1962BIC MF,1962BIC MF,1962BIC MF,1962BIC MF,1962BIC MF,1964BIC MF,1964B	Joy 200M 1-500MHz Dummy Load Toyo 100W 1-500MHz Dummy Load Toyo 100W 1-500MHz Dummy Load Toyo 200W 1-500MHz Dummy Load Toyo 200A 1-500MHz Dummy Load Toyo Coaxal Switch 2 way 1 0kW 1-1000MHz 'N' Toyo Coaxal Switch 2 way 1 0kW 1-1000MHz 'N' Toyo Coaxal Switch 2 way 2 5kW 1-500MHz 'N' UHF 3 position Antenna Switch 'N UH	Frice 18.69  Price 19.540  Price 19.540  Price 19.540  Price 19.540  Price 19.540  Price 19.550  Price 19.550  Price 19.550  Price 19.550  Price 19.550  Price 19.550	250 250 250 250 250 250 250 250 250 250	######################################	WAESU  Description  HP Transceiver HF Transceiver Budget HF Transceiver Budget HF Transceiver 20A P S U Manual ATU Heavy Duty Z P Multimode 2.5W Mk II Super 290 2m Multimode 2.5W New 2m / Trocm Dual Band FM New 2m / Trocm Dual Band FM Nead Battery Pack (23/73) 2// Tocm 25W Base Station  ROTATORS  Description  Hy Gain for up to 3 sq. ft. wind load Hy Gain for up to 18 5 sq. ft. wind load Hy Gain for up to 15 sq. ft. wind load Hy Gain for up to 15 sq. ft. wind load Hy Gain for up to 15 sq. ft. wind load	Price Incl. VAT 22,995.00 1859-00 1859-00 1219	22.00 23.50 P/P 23.00 22.00 22.00 24.50 25.00 25.00
MF,1815 MF,1840 MF,1841 MF,1901B MF,1931D MF,1941D MF,1949D MF,1949D MF,1962BIC MF,1986   /term  T35 T100 T200 D13 X450M SA 450M SA 450M SA 450M DRAE UHF DRAE VHF   /term  W160 W544 W560M W570 K 20 K 100 K 20 K 100 K 20 K 200 K 200	Joy 200M 1-500MHz Dummy Load Toyo 100W 1-500MHz Dummy Load Toyo 100W 1-500MHz Dummy Load Toyo 200W 1-500MHz Dummy Load Toyo 200A 1-500MHz Dummy Load Toyo Coaxal Switch 2 way 1 0kW 1-1000MHz 'N' Toyo Coaxal Switch 2 way 1 0kW 1-1000MHz 'N' Toyo Coaxal Switch 2 way 2 5kW 1-500MHz 'N' UHF 3 position Antenna Switch 'N UH	Frice 18.69  Price 19.540  Price 19.540  Price 19.540  Price 19.540  Price 19.540  Price 19.550  Price 19.550  Price 19.550  Price 19.550  Price 19.550  Price 19.550	22.50 22.50 23.00 22.50 22.00 22.50 23.50	######################################	WAESU  Description  HP Transceiver HF Transceiver Budget HF Transceiver Budget HF Transceiver 20A P S U Manual ATU Heavy Duty Z P Multimode 2.5W Mk II Super 290 2m Multimode 2.5W New 2m / Trocm Dual Band FM New 2m / Trocm Dual Band FM Nead Battery Pack (23/73) 2// Tocm 25W Base Station  ROTATORS  Description  Hy Gain for up to 3 sq. ft. wind load Hy Gain for up to 18 5 sq. ft. wind load Hy Gain for up to 15 sq. ft. wind load Hy Gain for up to 15 sq. ft. wind load Hy Gain for up to 15 sq. ft. wind load	Price Incl. VAT 22,995.00 1859-00 1859-00 1219	22.00 E3.50 P/P E3.00 E2.00 E2.00 E4.00 E4.50 E5.00 E4.00
MF,1815 MF,1840 MF,1841 MF,1901B MF,19311 MF,1941D MF,1945D MF,1945D MF,1962BIC MF,1962BIC MF,1962BIC MF,1962BIC MF,1962BIC MF,1964BIC MF,1964B	Toyo Coaxial Switch 2 way 1 0kW 1-500MHz N 10yo Coaxial Switch 2 way 2 5kW 1-500MHz N 14yo Coaxial Switch 2 way 2 5kW 1-500MHz N 10yo Coaxial Switch 2 way 2 5kW 1-500MHz N 10yo Coaxial Switch 2 way 2 5kW 1-500MHz N 10yo Coaxial Switch 2 way 2 5kW 1-500MHz N 10yo Coaxial Switch 2 way 2 5kW 1-500MHz N 10yo Coaxial Switch 2 way 2 5kW 1-500MHz N 10yo Coaxial Switch 2 way 2 5kW 1-500MHz N 10yo Coaxial Switch 2 way 2 5kW 1-500MHz N 10yo Coaxial Switch 2 way 2 5kW 1-500MHz N 10yo Coaxial Switch 2 way 2 5kW 1-500MHz N 10yo Coaxial Switch 2 way 2 5kW 1-500MHz N 10yo Coaxial Switch 2 way 2 5kW 1-500MHz N 10yo Coaxial Switch 5 way 2 5kW 1-500MHz N 10yo Coaxial Switch 5 way 2 5kW 1-500MHz N 10yo Coaxial Switch 8 way 2 5kW 1-500MHz N 10yo Coaxial Switch 8 way 2 5kW 1-500MHz N 10yo Coaxial Switch 8 way 2 5kW 1-500MHz N 10yo Coaxial Switch 8 way 2 5kW 1-500MHz N 10yo Coaxial Switch 8 way 2 5kW 1-500MHz N 10yo Coaxial Switch 8 way 2 5kW 1-500MHz N 10yo Coaxial Switch 8 way 2 5kW 1-500MHz N 10yo Coaxial Switch 8 way 2 5kW 1-500MHz N 10yo Coaxial Switch 8 way 2 5kW 1-500MHz N 10yo Coaxial Switch 8 way 2 5kW 1-500MHz N 10yo Coaxial Switch 8 way 2 5kW 1-500MHz N 10yo Coaxial Switch 8 way 2 5kW 1-500MHz N 10yo Coaxial Switch 8 way 2 5kW 1-500MHz N 10yo Coaxial Switch 8 way 2 5kW 1-500MHz N 10yo Coaxial Switch 8 way 2 5kW 1-500MHz N 10yo Coaxial Switch 8 way 2 5kW 1-500MHz N 10yo Coaxial Switch 8 way 2 5kW 1-500MHz N 10yo Coaxial Switch 8 way 2 5kW 1-500MHz N 10yo Coaxial Switch 8 way 1 0 kW 1-1000MHz N 10yo Coaxial Switch 8 way 1 0 kW 1-1000MHz N 10yo Coaxial Switch 8 way 1 0 kW 1-1000MHz N 10yo Coaxial Switch 8 way 1 0 kW 1-1000MHz N 10yo Coaxial Switch 8 way 1 0 kW 1-1000MHz N 10yo Coaxial Switch 8 way 1 0 kW 1-1000MHz N 10yo Coaxial Switch 8 way 1 0 kW 1-1000MHz N 10yo Coaxial Switch 8 way 1 0 kW 1-1000MHz N 10yo Coaxial Switch 8 way 1 0 kW 1-1000MHz N 10yo Coaxial Switch 8 way 1 0 kW 1-1000MHz N 10yo Coaxial Switch 8 way 1 0 kW 1-1000MHz N 10yo Coaxial Switch 8 way 1 0 kW 1-1000MHz N 10yo Coaxial Switch 8 way 1 0 kW 1-1000MHz N	Frice 18.69  Price 19.540  Price 19.540  Price 19.540  Price 19.540  Price 19.540  Price 19.550  Price 19.550  Price 19.550  Price 19.550  Price 19.550  Price 19.550	250 250 250 250 250 250 250 250 250 250	######################################	VAESU  Description  HP Transceiver HF Transceiver BudgetHF Transceiver StagetHF Transceiver Day PSU Day Day PSU Manual ATU Heavy Duty Zm PSU New Zmr/70cm Dual Band FM Mobile. Mk II Super 290 Zm Multimode 2.5W Mk II 6m M/Mode 2.5W Mk II 6m M/Mode 2.5W New Zm H/H Keyboard New 70cm H/H Keyboard New 70cm H/H Keyboard New 70cm PWH Band H/H Zm Mint H/H Tocm Mint H/H Nicad Battery Pack (2973) Nicad Battery Pack (2973) 2/70cm 25W Base Station  ROTATORS  Description	Price (Incl. VAT (18.6.) Price (18.6.) Price (Incl. VAT (18.6.) Price (	22.00 23.50 P/P 23.00 22.00 22.00 24.50 25.00 25.00

If you don't see it please ask — we have over 1000 items in stock. We are located just off the Eastern side of the A229 between Junction 3, M2 and Junction 6, M20. Follow the signs to SANDLING.







OPEN TUES -SAT . 9 30-5.30 (CLOSED MONDAYS)

STOCK ITEMS USUALLY DESPATCHED WITHIN 24 HRS.

DELIVERY/INSURANCE PRICES MAINLAND ONLY







C5608 Dual Bander

# STANDARD,

## C528 Dual Band

## Hand Held



well now here is bander - the C528 facilities that you latest dual with the Japanese only version, the European version has all the not be be confused

station, let alone a want in a base and held!

His Standard have produced this wonderful new dual band, 1444/32/MHz, 50 Wart hi tech design, and it takes me two days to sus our where the orloff switch ist have to be more the orloff switch ist have to be honest, I now have the handbook, and it's almost English, too, so I might attempt to take it off the repeater channel!!

No, seclously, it is one of the most sophisticated pieces of equipment I have hose sectorally, it is one of the most sophisticated pieces of equipment I have how entries. I have managed to get some into (not issued by the manufactured) which, from the keypad will give you receive between 800MHz and 1000MHz, plus, again, keypad programming, listen AM for arband haven thad time for thy these our lyst, only got sample who days ago I don't think I have to remind you that we are the sole authorised importer for all Standard products, including their commercial and marine products, so I

## **FEATURES**

 Programmable ofisets
 Coded paging function Direct13,8V in for 5 Watts out 

Handrins with Layer work of Manager and American or Report of the Consideration of the Consideration optional CDT-5008 fitted) leayboard programmable.

CTCSS (when optional CTN-5508 fitted) leayboard programmable.

**FEATURES** 

Norman

Handmic with bright LCD frequency readout.

# Programmable offset # Dual displays \* Pageing alert

Single band operation

Key lock

1MHZ band scan

Separate volume and squelch controls on both bands. Cross band repeater for authorised users (i.e., Raynet) Keyboard expandable frequency ranges

Celiphone receive capebility Possible to receive AM

- function the Multiple memories ★ Dual displays
  ★ Power save
- # Priority channel

# Separate Vol. and Squ. controls for each band

# 144-146 VHF, 430-440 UHF, Various scarring modes Programmable step sizes

800-975 Px only

r Tone squetch (option) r 2m & 70cm r Repeater function

In 5 Wetts output h Hand hald

£379

The proposed introductory price will be Extension mic lead, Lets you remote the set, 2 mtr or 4 mtr length. Twin mic lead, to run hand and boom mic together

**E650** 

#### STANDARD ACCESSORIES £60.00 £69.95 £12.95 245.00 CMB111 ..... CMP113 ..... CMP111 ..... CWC150 CAW150 **CNB151** CWC151 CLC520 **CNB152** CSA150 **CMP115 CBT151** CTN520 CLC521 CHP111

## C500



£335

o o

price 

Nicad Pack and charger \* including CNB III





Normally 24hr despatch but please allow 7 days for delivery VISA

TRADE PLEASE ★ PLEASE 'PHONE 071-450 9755 **TRADE ENQUIRIES WELCOMED** \* STRICTLY

400 EDGWARE ROAD, LONDON W2 071-723 5521 TIx 298765

OPENING TIMES:

10am-4.30pm Sat 9.30am-5.30pm Mon-Fri.

#### Surface Mount Device Audio Amplifier Kit

During my time in the radio hobby I have built many different 'bits and pieces' of electronic wizardry. I began 'home-brewing' years ago with tin shears, hole cutters, valve holders and large sized-soldering irons.

My interest finally led me through discretely wired transistor circuits on to printed circuit and strip board techniques. So I thought, naturally, that this little project would be 'a breeze'!

#### **Audio Biscuits?**

The only sort of biscuit I'd had in my shack before - had accompanied my tea, but now I had the chance of 'enjoying' an audio biscuit. 'What on earth is this guy talking about?' I hear you say - 'What's an audio biscuit?' Well - you're about to find out as I explain how I got involved in the project in the first place!

A friend asked me if it were possible to plug a miniature stereo-cassette player (you know, one of those personal 'ear-bashers') into a pair of speakers. This method would allow him to share the earache with others instead of taking the punishment alone!

I told him that the power output of the average 'personal stereo' is only sufficient to power the headphones provided. "What's wrong with plugging it into the hi-fi?" I asked. "Too big" was the reply and to cut a long story short, I was volunteered to build a pair of small 'active speakers' to do the job for him.

#### **Active Speakers**

Active speakers are small acoustic cabinets containing a good quality speaker and a small battery-powered amplifier. They are usually designed to provide enough gain to power the speakers to a 'comfortable' audio level from the output of a 'personal stereo', while maintaining the portability of the complete unit.

Before I started the job I made sure that my friend didn't want the same output level that many commercial 'Disco' amplifiers provide! In the end I decided that half a watt should be sufficient, and that the Blue Rose Electronics kit fitted the bill nicely.

#### **Building The Biscuit**

The kit reminded me of the first Sinclair miniature radio kits. At first glance I thought it had a fair chance of providing the builder with severe eyestrain. Still, I thought, with my experience and excellent eyesight - there should no problem.

As supplied, the kit comprises a number of selfseal bags, each containing one or more components. There were a total of seven capacitors, two resistors, an integrated circuit and the printed circuit board.

Blue Rose also provided a booklet of instructions, essential tips on construction and other information. The printed circuit is 30mm square, and of course all the components are surface-mounted on this board.

Surface-mounting components are small! Typically, a surface mounted 0.8W resistor is 3.2mm x 1.6mm x 0.6mm and a 100nF 12V capacitor is much the same size. The single-channel

amplifier is based around a TDA1015 i.c. which has a working voltage of between 3.6 and 12V.

The i.c. produces 0.5W into  $8\Omega$  at 7V with less than 0.5% distortion. Its voltage gain is 53dB and input impedance is  $200\Omega$ . All this from a package measuring 4mm x 3mm x 1mm! Quiescent current is 10mA, averaging 60mA at normal volume levels, which makes the amplifier ideal for battery-powered applications.

#### Instructions First

Since this was my first attempt at surface-mount construction, I read the booklet very carefully. I then examined the components before beginning. My first observation was that the capacitors had no markings whatsoever, and therefore I regarded it as essential that they remained in their packets (which are marked) until required for mounting.

#### **Good Intentions**

I set out with the intention of taking my time and producing a neat and hopefully reliable amplifier. The instructions suggest alternatives to buying a purpose made assembly jig.

Such jigs cost £16.50. However, a toothpick and non-conducting tweezers are all the tools needed for construction, other than the obvious soldering iron and solder.

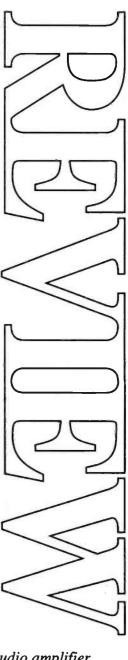
Since an 'expert' like me had no need of expensive jigs, I armed myself with a toothpick. I also fitted the smallest bit I could find to my soldering iron.

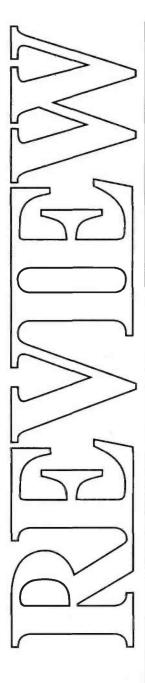
Now the difficult part started! I decided to begin with the resistors as there were less of them to worry about. Removing the first one from its packet, I thanked my lucky stars for good fingernails. Good nails are essential for removing the seal from the packaging!

I adopted a different - successful - tactic with the

The Blue Rose Electronics surface-mount audio amplifier 'Starter Kit' seemed an interesting project. We gave it to experienced constructor Paul Webster to try, and he duly swopped pliers for tweezers and had a go!







board itself. This was simple and was achieved by fastening the printed circuit to a larger piece of card with some of the removable, non-setting Blu-Tack adhesive. With the board held in this way, the job was much easier.

#### **Toothpick Manoeuvres**

Placing the first component on the circuit with my tweezers, I manoeuvred it into place with the toothpick. I wished for another hand to hold it in position as I soldered! Having no assistant 'handy', I transferred a small amount of hot solder to one end of the resistor.

The soldering iron bit, which I had thought would have been fine enough for the job, wasn't. It proved to be enormous when compared with the component to which it was being applied.

However, I had to make do with the tools available. The trick was to make the transfer of solder as quickly as possible, before all the lead and flux had burned off. Once this was achieved, I could concentrate on the other end of the job, using my full complement of 'appendages' to apply iron and solder separately.

This procedure worked well and it was a trivial matter to tidy the first joint with fresh solder. Now I was in business. Only another nine components to go!

#### Soldering Lessons

All went well until I came to fit C2, one end of which attaches to the same piece of circuit as R1. I found that I had been over generous with solder when placing R1 and I couldn't get C2 to lay flat.

This snag meant heating the solder on one end of R1 and placing C2, while the solder was flowing. It wasn't easy, but I managed it even though it didn't sit straight on the circuit. Ah well, there goes my claim to neatness!

#### **Testing Time**

The rest of the components were placed on the board without too many problems. It was time to test. I anxiously attached the remaining wires and connected the amplifier to a variable power supply.

I placed an mA meter in the circuit and connected the speaker. Slowly I brought up the voltage and watched the meter. True to the instructions, the quiescent current levelled off at 12mA at 9V. Just right!

Next, I touched the input lead and was rewarded by a buzz from the speaker. I switched off the power supply and rummaged around for a  $5k\Omega$  preset potentiometer to act as a preset volume control. The main volume control is on the cassette player and the preset is used only to predetermine the maximum output level.

With the potentiometer fitted, I attached the cassette player and switched on the power.

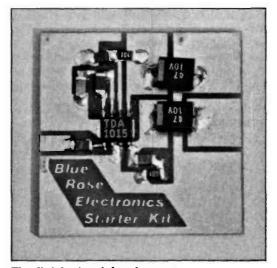
#### Success

It worked! Furthermore, it worked well. The quality of sound was clean and more than adequate for the purpose. I found that by increasing the volume until clipping started, and then decreasing it slightly, the current consumption peaked at about 105mA, averaging 60mA. The i.c. warmed slightly but not excessively.


#### **Finally**

All that remained was to fit the amplifier into the already constructed speaker cabinet with double sided tape. I adjusted the preset potentiometer again, fitted the switch and battery and it was ready to go. I was then ready to start on the other channel amplifier - after I'd located it on the bench!

PW



The finished article, close-up.



The size of my fingers shows you how small the kit is!

#### Conclusions

Well - I managed it! As you will see from the illustrations, the components are very small but this kit can be regarded as a good introduction to s.m.d. work for the amateur. All you need is patience, time, good lighting and if you're not to lose the board and components - a tidy bench! Thanks also to Blue Rose Electronics who supplied the kit which costs £6.95.



#### **BLUE** ROSE **ELECTRONICS**

NEW 1991 CATALOGUE **OUT NOW!** 



#### SURFACE MOUNT SUPPLIES

CONTAINS NEW RANGE OF SM KITS **FULL RANGE OF COMPONENTS** & SM HARDWARE

SEND £1.50 (inc P&P) FOR CATALOGUE & KIT LIST





Mail Order Address: 538 Liverpool Rd, Great Sankey, Warrington, Cheshire, WA5 3LU. Telephone: 0925 72 7848 (Callers by Appointment).



TEKTRONIX D485 OSCILLOSCOPES double beam 100MHz b/w with delay facility, all solid state all in excellent condition £400.00 Carriage £15.00

AVO 8 Mks MULTIMETERS in case with leads, vigood cond. & tested, ONLY £65 p/p £10,00.

AVO 8 MNOR MULTIMETERS as new and tested, in case with leads £15.00 p/p £2.00.

MARCONI T£2015 AM/FM SIGNAL GENERATORS, 10–500MHz, all solid state small size 11" × 12" × 5" good cond with manual £175.00 carriage paid

MARCONI T£2016 AM/FM SIGNAL GENERATORS, 10KHz–120MHz all solid state 11" × 12" × 5" v/good cond with manual £150.00 carriage paid
RACAL RA17, RA117, RECEIVERS AVAILABLE from time to time ring for stock & price all sold in perfect working order with 3 months' warranty.

MURPHY B40D RECEIVERS ring for price & availability.

SEND S.A.E. for lists

WW2 RADIO'S WANTED FOR MY OWN COLLECTION - top prices paid for mint units.

CALL 0788 576473 or eve. 0788 571066 151A BILTON ROAD, RUGBY, WARWICKSHIRE CV22 7AS

#### SYON TRADING 16 THE RIDGEWAY FETCHAM, LEATHERHEAD, SURREY, KT22 9AZ Tel. 0372 372587 Callers by appointment only

We wish all our customers a very happy Christmas and prosperous New Year

**Speaker Mike** £7.95 N Plug (for RG\$8) £1.85 each or 3 for £5.25, 5 for £8.50 £1 BARGAIN PACKS: 10 x BC107 10 x BC108 12 x BC548A 12 x BC558A 15 x 1000pt 500v disc 12 x 4700pt 500v disc 7 x 4500pt 4kv 10 Bulldog clips Bead tantalum caps 12 x 0.33uF 35v 10 x 4.7uF 10v 8 x 15uF 16v 8 x 47uF 10v 8 x 330uF 6.3v Axial electrolytic caps 20 x 100uF 10v 20 x 220uF 25v 20 x 470uF 35v 15 x 4700uF 16v 12 x Moulded chokes mixed values 15 x 0.1uF 50v(CK05) 12 x 0.1uF 50v Disc 5 x grey skined knob 5 x 2N2222A 4 x matched Schottky diodes (ideal ring mixer)

£2 PACKS: 4 x BFY90 6 x 2N3819 7 x TIP31 7 x TIP32 3 x LM309K (5v 1A reg. TO3) 5 x used PTFE SO239 (round) Special offer BF981 60p (6 for £3) & BFR91 65p (5 for £3)

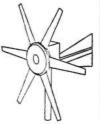
PLUS BARGAIN PACKS AS PREVIOUSLY ADVERTISED

ALSO STOCKED: Malsor Kits - Nevada Products - Spectrum Kits - Resistors - Capacitors - Diodes Switches - Regulators - Cable - Semiconductors - Connectors ACCESS: VISA: CHEQUE p&p 75p

Components & Amateur Radio Equipment Purchased

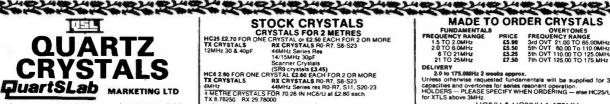
#### RUTLAND WINDCHARGERS

- ★ Free power from the wind
- ★ Independent battery charging systems
- ★ Charging commences at 4mph (2m/s)
- Charges 4Amps at 22mph (10m/s)
- Ideal for remote telecoms, automatic feeders and lighting barns, sheds, etc. For free brochure contact:



Marlec Eng Co Ltd, Unit K, Cavendish Ctyd Sallow Road, Corby, Northants NN17 1DZ Tel: 0536 201588 Fax: 0536 400211





P.O. Box 19 Erith Kent DA88 1LH


QUARTERSLAB WOULD LIKE TO WISH THEIR CUSTOMERS OLD AND NEW A VERY MERRY CHRISTMAS AND A HAPPY NEW YEAR

Tel: (0322) 330830 Fax: (0322) 334904 Telex: 8813271 GECOMS — G (Attention QUARTSLAB)

An SAE with all enquiries please

STOCK CRYSTALS
CRYSTALS FOR 2 METRES
R ONE CRYSTAL OR 62.50 EACH FOR 2 OR MORE
RX CRYSTALS RO-RY, 58-523
OF 44MHz Series Res
14/15MHz 30pF CR HC25 £2.70 FOR ONE TX CRYSTALS 12MHz 30 & 40pF

PRICES INCLUDE であってあってあってあってあってあってまってもしてもしてもしてあって



**VAT & POSTAGE** 

#### **G6XBH**

#### **GIRAS**

#### **G8UUS**

Visit your Local Emporium Large selection of New/Used Equipment on Show

**AGENTS FOR:** 

YAESU • AZDEN •

ICOM • NAVICO • ALINCO **ACCESSORIES:** 


Wetz Range, Microwave Modules, Adonis Mics, Mutek Pre-Amps, Barenco Mast Supports, DRAE Products, BNOS Linears & P.S.U.'s 
\*\* ERA Microreader & BPS4 Filter, SEM Products \*\*

AERIALS, Tonna, New Diamond Range of Mobile Whips, Jaybeam BRING YOUR S/H EQUIPMENT IN FOR SALE JUST GIVE US A RING

#### Radio Amateur Supplies

3 Farndon Green, Wollaton Park, Nottingham NG8 1DU Off Ring Rd., between A52 (Derby Road) & A609 (Ilkeston Road) Monday: CLOSED Tuesday-Saturday: 10.00 a.m. to 5.00 p.m.

Tel: 0602 280267





OSY OLD MAN TO

**JAYBEAM AMATEUR ANTENNAS** 

W Hith

RIGS, ANTENNAS, SWR BRIDGES, POWER SUPPLIES, TEST GEAR, COMPONENTS, MORSE KEYS, COAXIAL CABLES, ROTATORS, MICS, PLUGS AND SOCKETS, SWITCHES Call us on (0533) 553293

OR COME AND LOOK ABOUND AT 26/28 Braunstone Gate, Leicester

NTERPRISE RADIO **PPLICATIONS** LTD.

All products British made & Guaranteed for 2 years

5 Clarendon Court, Winwick Quay, Warrington WA2 8QP Tel: (0925) 573118

#### **MKII MICROREADER £154.95**

A small self-contained unit that decodes Morse & RTTY without using a computer. Displays text from amateurs, Press Agencies, Shipping, etc. Selectable shifts & auto baud & polarity.

#### **BP34 AUDIO FILTER £99.50**

Simply the most powerful active filter you can buy. 34 Orders of filtering removes noise & intertering signals allowing you to hear the weak DX. A must for keen CW OPS, contest groups, etc. Exceptionally at passband is ideal for data & cleaning up FAX signals.
ALL PRICES INCLUDE VAT & POST/PACKING.

Ring or write for more details person callers by appointment.



#### **EVERY ISSUE OF** SHORT WAVE MAGAZINE

IS FOR BROADCAST, AIRBAND, SCANNING AND WEATHER SATELLITE ENTHUSIASTS.

DECEMBER ISSUE ON SALE NOW.

## electronics





BREDHURST ELECTRONICS LTD. High St, Handcross, W. Sx. RH17 6BW (0444) 400786

#### SITUATED AT SOUTHERN END OF M23 — EASY ACCESS TO M25 AND SOUTH LONDON

RECEIVERS	£425
Icom ICR71	€855
	£645
Icom ICR72	
Kenwood R2000	€595
Kenwood VC10 V.H.F. Converts	er £161
Yaesu FRG8800	€649
Yaesu FRV8800 V.H.F. Converte	€100
Kenwood R5000	£875

HF TRANSCEIVERS	
Kenwood TS950s	£3199
Kenwood TS940s	£1995
Kenwood TS440s	£1138
Kenwood TS140s	<b>£86</b> 2
Kenwood TS680s	2985
Yaesu FT767GX	£1599
Yaesu FT757GX2	€969
Yaesu FT747GX	£549
Icom IC765	€2499
Icom IC751A	£1500
Icom IC735	€979
Icom IC725	€759
Icom IC726	€989

2M TRANSCEIVERS	
Kenwood TH27E	£249
Kenwood TH25E	£238
Kenwood TH205E	£199
Kenwood TH215E	€228
Kenwood TR751E	€599
Kenwood TM231	€289
Yaesu FT411 + FNB10	£259
Yaesu FT290R11	€429
Yaesu FT211RH	6063
Yaesu FT212RH	£349
Icom IC2GE	£265
Icom IC228H	£385
Icom IC275E Inc PSU	£1069
Icom IC2SE	£275
Icom IC2SET	£295

70CMS TRANSCEIVERS				
Kenwood TM431E	£318			
Kenwood TH405E	€245			
Kenwood TH415E	£268			
Yaesu FT790RII	£499			
Yaesu FT711RH	£349			
Yaesu FT712RH	£375			
fcom IC4GE	£299			
Icom IC4SE	£310			
Icom IC448E	€429			

DUAL BAND TRANSEIVERS	111
Kenwood TM731E	£665
Yaesu FT470R + FNB10	£383
Yaesu FT736R	£1359
Icom IC32E	£399
Icom IC321OE	€499
Icom IC2400E	€635
Icom IC2500E	£675
Icom IC24E	€385
Standard C528	£379

0,0,10,0,0	20.1
SCANNING RECEIVERS	S
Icom ICR7000	£989
Yaesu FRG9600M	€509
Kenwood RZ1	€465
AOR AR2002	€487
AOR AR3000	£765
Signal R535 Airband	£249
Icom IC R100	€499

ANTENNA TUNER U	NITS
FRT7700	€59
FC757AT	£349
AT230	£208
AT250	£366
ICAT100	£379
MFJ941D	£116
MFJ949C	£165

COAXIAL SWITCHES		P&P
SA450 2way SO239	£19.49	1.50
SA45ON 2way N	£26.99	1.50
Drae 3way SO239	£20.18	1.50
Drae 3way N	£26.11	1.50
C54 4way BNC	£30.39	1.50
MFJ-1701 6way SO239	£38.35	1.50

HAND HELD RECEIVERS		P&P
ICOM1CB1	00.9923	2.00
R537S Airband	269.00	2.00
Win 108 Airband	£175.00	2.00
AOR AR1000	£249.00	2.00
Yupiteru MVT-5000	£299.00	2.00

#### **NEW PRODUCTS MICROCRAFT'S NEW CODE SCANNER** £179.00



AR-1000						
Har	ndheld Scanner					
*	1000 Channels					
*	8 - 600MHz continuous					

805 - 1300MHz continuous AM, FM (narrow & wide) Complete with NiCads and mains charger

£249

GOODS NORMALLY DESPATCHED WITHIN 24HRS - PRICES CORRECT AT TIME OF GOING TO

**MAIL ORDER & RETAIL** 

ANT	ENNA BITS		P&P					
PB1	1:1 Balun 2kW P.E.P	£17.95	€2.00					
LC160	LC160 160 Mtr Wire Antenna Shortener (Pairs)£22.95							
LC80	80 Mtr Wire Antenna Shortener (Pairs	) £21.95	€2.00					
T15	21MHz Traps 1kW (Pairs)	€34.95	€2.00					
T20	14MHz Traps 1kW (Pairs)	£34.95	£2.00					
T40	7MHz Traps 1kW (Pairs)	£30.95	£2.00					
T80	3.5MHz Traps 1kW (Pairs)	£34.95	£2.00					
16SWG Hard Drawn Copper Wire (50 Mtrs) £12.95								
Small	Small Ceramic Egg Insulators (each) £0.65							
Large	Ceramic Egg Insulators (each)	€0.85	£0.40					
300Ω	Slotted Ribbon Cable (per mtr)	€0.40	£0.10					
450Ω	Slotted Ribbon Cable (per mtr)	€0.50	£0.10					

	PALOMAR PRODUCTS	
1	R-X Noise Bridge for antenna checks	
١	up to 100MHz	£59.95
ı	Receiver Preamp - 1.8 to 54MHz.	
ı	Up to 20dB gain	£119.95
ı	Transceiver Preamp - R.F. Switched	
ı	<ul> <li>up to 20dB gain</li> </ul>	£149.95
١	Super Snooper - vertical indoor	
ı	antenna for SWL	£39.95
	Loop antenna - Directional indoor	
ı	antenna 6 loop ranges phone for details	
	Tuner Tuner - ATU adjustment without	
1	transmitting	£99.95
	SWR & Power meter - LED display	
ı	SWR without adjustment	
	20W 200W 2000W PEP	2129.95
ı	2W 20W 200W 2000W PEP expanded	
	display	2189.95
	VLF converter - 10 - 500kHz	
	converter	279.96
	Baluns 350W PEP 1.7 - 30MHz	£23.95 each
	1:1, 1:5, 2:1, 3:1, 4:1, 5:1, 8:1,	
1	7.5:1, 9:1, 12:1, 18:1	
	Baluns - up to 6kW PEP phone for details	

BREDHURST ELECTRONICS LTD HIGH ST, HANDCROSS, W. SUSSEX. RH17 6BW (0444) 400786

Open Mon-Fri 9am-5pm except Wed 9am-12.30pm. Sat 10am-4pm

## Reflections

Ron Ham welcomes you all to his new column 'Reflections', reminiscing on the past and chatting about most aspects of today's radio and propagation news.

As many of you know, I have written a regular piece for *Practical Wireless* for the past 14 years and between you and me, each time the theme was beginning to write itself. The trusty Amstrads and their key banging predecessors were used to the prevailing style. Successive editors have said, "its time to give our readers a change". Well, I'm all for progress and besides, "he who pays the piper calls the tune", so, I am pleased to **Welcome** you to my new column and, as always, I will be delighted to hear from readers.

#### Reflections

This new style means that you and me can chat about most aspects of radio without 'himself' pointing out that 'propagation is your bit so kindly stick to it!' In order to give us the necessary elbow room for a natter column I decided on 'Reflections' for the new title, which means that in future issues I can 'reflect' on the past, talk about your use of computers in radio or converse about the more recent atmos-

pheric disturbances, which I hope many of you will continue to tell me about. Because the 'reflections' of radio-waves, normal or otherwise, are likley to be high on the discussion list, I used the Windows 'Paint' program packed with my Amstrad PC2086DD computer to produce the diagrams in Fig. 1. This shows you five different reflectors that are significant to all scientifically minded people, practical or otherwise.

#### **Antennas**

Although long-wires or half-wave dipoles are about the most popular general purpose antennas in use, the ideal array for frequencies above 14MHz is a multi-element beam, Fig. 1 (1). This antenna is directional because it has a reflector behind the driven element. In the case of the Yagi, used for domestic v.h.f. radio and u.h.f. television, or by amateur radio enthusiasts on their allocated bands from 14 to 1296MHz, the reflector may be a longer single rod, a grid or a stack of rods. However, in the microwave



Fig. 2

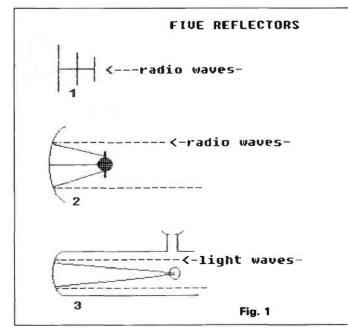
part of the electro-magnetic spectrum a parabola ('dish'), Fig. 1 (2), is used to reflect the incoming radio waves on to a dipole, horn, waveguide or whatever is fitted precisely at the focal point of the 'dish'. This is similar to the astronomical reflecting telescope, Fig. 1 (3) which gathers light from a celestial source with a parabolic mirror and reflects it toward a small flat mirror at its focal point. The starlight is then viewed through an eye piece pointing toward the flat mirror.

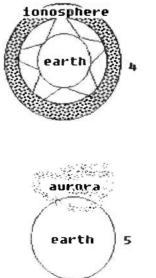
#### **Astronomy**

Many of our readers have a general interest in astronomy and, like me, are members of the British Astronomical Association and know the observational capabilities of a Newtonian reflecting telescope. Those constellations of stars that contain strong radio sources, such as Cassiopeia or Cygnus, can be seen with the naked eye or a good pair of binoculars, but for a detailed study of the night sky then a properly mounted reflector is required. However, if, like me, you are an 'armchair' astronomer and interested in seeing what stars are where during the daylight hours, or visible from other places on earth, then software is available for some of the popular computers. So far, I have tried 'STAR TRACK+', (£19.95), by Discovery Software, 291 Cricklewood Lane, London NW2 2JL, tel: 081-840 5252, designed for the Amstrad PCW 8000 machines. 'The Night Sky' and 'Deep Space' for IBM/PCs from the range of astronomical programs listed by 'The Public Domain Software Library' in Crowborough, tel: (0892) 663298 and of course, I will be interested to hear about others that you know of or have used. Briefly, I found the programs easy to use. This is because their menu requests date, time and geographical co-ordinates before displaying the appropriate stars. This also improves your knowledge of geography and time zones. Both of these subjects are very much allied to radio, in addition to being good teaching aids for astronomy.

#### **Great Swarms**

Meteor scatter programs can assist radio enthusiasts who have a special interest in contacting other stations by meteor trail reflection (that word again, hi). It could be advantageous to let your computer show you the position and surroundings of an expected meteor shower





as seen from the locations of each participant in such a QSO.

During its annual orbit around the sun, the earth encounters great swarms of tiny solid particles called meteors which, on collision with our atmosphere, burn up and leave a fading trail of ionised gasses. These swarms are known as 'showers' and although meteor particles only manifest themselves about 100km above us, the name of each shower is derived from the constellation of stars, many light years away, from which the radiants of the meteors appear to come. For example, next year on November 18 you should look towards the constellation of Leo for the peak of the 'Leonids' shower and listen for some fast

Moore (Selsey) observes the sun. weather permitting, and, via his proiection apparatus makes frequent drawings of the prevailing sunspots, as on September 20, Fig. 2. During September, Ron Livesey (Edinburgh), using a 2.5in refractor telescope and a 4in projection screen located active areas on the sun on days 3, 8, 9, 15, 22, 24, 26 and 29. Ron is the auroral co-ordinator for the British Astronomical Association and received reports of 'glows' from observers in parts of Scotland for the overnight hours of September 13, 14, 16, 18, 19, 21, 22, 24, 25 and 28, 'rays' on the 20th and 'active storm' on the 16th. Doug Smillie (Wishaw) noted weak auroral reflected signals on 144MHz




Fig. 3

Morse coded signals in the c.w. sections of the higher h.f. and v.h.f. amateur bands. Other peaks for your diary in 1991 are the 'Quadrantids' on January 4, 'Lyrids' on April 22, 'Perseids' on August 13, 'Orionids' on October 22 and the 'Geminids' and 'Ursids' on December 14 and 23 respectively. Members of the BAA members can refer to page 89 of their 1991 handbook.

#### **Interesting Effects**

Another important area of radio signal reflection is the ionosphere, Fig. 1 (4) which, broadly speaking, is dependant on radiation from the sun for its general condition and, an aurora, Fig. 1 (5), which often appears around the earth's polar regions following a period of sunspot activity. Disturbance by a solar flare to the calculated bending of terrestrial radio waves by the ionosphere can cause a total radio black-out, rapidly fading signals or an almost mirror image type reflection. On the other hand an aurora, named 'Australis' when seen in the south and 'Borealis' in the north is a natural display of dancing coloured light, but, when it reflects radiowaves it transforms c.w. into a low pitched 'rasp' and s.s.b. transmissions into a 'ghostly' whisper.

In order that we may see a likely cause of a disturbance, Patrick

the Lerwick from beacon (GB3LER) on the 18th. Neil Clarke GOCAS (Ferrybridge) reports that in September the solar flux climbed from 154 units on the 6th to 208 units on the 19th and by the 29th had declined to 149 units. Neil further told me that the 'Ap' magnetic index was "mostly unsettled to active with six days when the field was quiet" and added, "the most active days were the 12th and 15th with an 'Ap' index of 24.

Another consistent solar observer is Cmdr Henry Hatfield (Sevenoaks) who uses spectrohelioscope and a radio-telescope. He reports that during October he located 2 sunspot groups on the 1st, 4 on the 4th, 3 on the 12th and 13th, 4 on the 16th and 2, "one with a very long chain of 7 spots", on the 26th. He also recorded periods of continual solar radio noise at 136MHz, warning of sunspot activity, periodically on the 8th and individual bursts of noise at midday on the 17th, 18th and 20th. At 0851 on October 16, Ern Warwick (Plymouth) heard a weak auroral warning from the German beacon DK0WCY on 10.144MHz. It is interesting to note that Simon Hamer (New Radnor) received 'smeary' television pictures in Band I, via a disturbed 'F2' region of the ionosphere, from Dubai and Iran, on Ch. E2 (48.25MHz) on October 23 and Australia on Ch. A0 (46.25MHz) around 0740 on the 27th.

#### Reflections Over 50 years

During a tropospheric opening on October 22/23, Leo Barr (Sunderland) using his AOR AR-800 scanner on 433MHz, heard a couple of amateurs, through the Newcastle u.h.f. repeater, saying that "both 70cms and 2m were wide-open to western Europe". With this in mind, Leo then checked the domestic v.h.f. Band II (87.5 to 106MHz) with his Matsui MR-4099 and Philips FCD-463 receivers and found "lots of stations from Western Europe, too many to note or identify." Also on the 23rd, Simon Hamer received pictures from Denmark, Norway and Sweden in Band III (175-230MHz) and Denmark and Sweden on several spots in the u.h.f. bands IV (471-608MHz) and V (615-855MHz)

Because it's now so easy, with our 'hi-tec' gear, to talk about hearing, seeing or working DX on the amateur, citizens, or commercial u.h.f. bands, ranging from 450 to 950MHz, I want to refer back 50 years to July 1940, when the second edition of the Amateur Radio Handbook was published by the RSGB. Although its Chapter 17, entitled 'Ultra-High Frequency Equipment', has a picture of a "transmitting acorn" valve good to 600MHz, the text is mainly devoted to 56 and 112MHz operation. This is a fascinating book and well ahead of its

only kept the tuning unit, Fig. 3. If you don't believe such a tuner could exist, take a closer look at the well screened antenna filters (right), r.f. amplifier and mixer box (centre), the local oscillator (left) and the mechanical gear train which runs through the unit and is operated from the tuning knob on the right. More of the gears, the inter-section coupling quadrants and the rear of the dial (top) are visible in Fig. 4. This is now backwards to Fig. 3 with the local oscillator box on the right.

When the screening cover was unbolted from the centre section it revealed a pair of triodes (NR88 - which incidently means 'Navy Receiving' type 88) mounted (top left) above silver-plated brass-vaned variable capacitors and what looks like a CS2A diode mixer (top centre right). Each of the two valves required 6.3V at 0.25A for the filament and up to 250V on its anode.

While you DXers are still astounded, let's come forward to 1962/1963 when there was so little activity on the 432MHz band that a subsidiary of the G.E.C., 'The M-O Valve Company', set up a beacon transmitter. The beacon was located at their Hammersmith, London, works operating on 431.5MHz with the call sign GB3GEC. This was intended to test propagation and give all of us who were building, and testing converters and antennas a consistent signal to 'play' with. Don't laugh too much readers, but I built a trough-line pre-amp, in an oblong copper box, using a PC88




Fig. 4

time. Around that period Hallicrafters built the 'S27' and 'S36' communications receivers for the US Navy which, using acorn valves (954, 955 & 956) in the tuner, had an upper frequency of 140MHz. Before the end of WWII some airborne i.f.f. (identification friend of foe) and Radar sets were working in the 300-500MHz region.

Several years ago I came across an ex-WWII receiver which tuned between 300 and 630MHz. It was so big, heavy and incomplete that I valve. It had gold-plated pins, mounted in a p.t.f.e. holder at one end and a bolt and washer, acting as a variable capacitor to 'peak it up', along the top centre. It worked! I hold a letter from the technical manager of the M.O.V.C. dated 29 April 1963, confirming my report on their beacon's signal.

Don't forget to write to me at 'Faraday', Greyfriars, Storrington, West Sussex RH20 4HE.

#### Reflections-

## Valve Technology & Characteristics Part 5

Having seen that a valve could amplify at audio frequencies, we now turn to radio frequencies. The pentode is also very good at h.f. where tuned anode loads are used. The illustration Fig. 5.1 shows an EF91 pentode amplifier circuit with a tuned anode load. Shown in Fig. 5.2 are the characteristics for the EF91, you will see that the operating point 'Q' on the upper line has been chosen to lie below the dissipation curve, requiring a bias of about -2.0V. Because the resistance of the tuned circuit coil is very low indeed, there will be practically no voltage drop across it at d.c. Therefore the supply voltage and the anode voltage will be the same, i.e. 250V. The constants for the EF91 are gm 7.6 mA/V,  $r_a$   $0.5 \text{M}\Omega$  and  $\mu$  about 3,800.

#### Loading Up

As before we determine the load line just touching the  $P_{a(max)}$  limit line at the operating voltage shown as the upper line in Fig. 5.2. Also from this line it may be seen that to obtain maximum swing without exceeding  $P_{a(max)}$ , we need a resistance (impedance) of around  $25k\Omega$  to swing the anode voltage through say 200V. So where does the  $25k\Omega$  come from? In the circuit diagram Fig. 5.1 you will see that there is a tuned circuit in the anode circuit of the valve, and it is from this and the following circuit that we shall get our  $25k\Omega$  load.

First we must decide at what frequency the valve circuit is to amplify. Let's say that we want to provide some amplification at one of the QRP frequencies, assume 3.560MHz. Well of course there is a very large number of combinations of L and C that resonate at 3.560MHz, but if we choose a combination that will have a loaded Q (quality figure) of not more than, say 25, then the losses will not be too great, (for a power amplifier, a Q of about 10 is high enough).

The term Q, which is purely numerical, may be determined from the measurement (or predicted) bandwidth of the tuned circuit, using the formula:

$$Q \, Figure = \frac{F_{centre}}{F_{3dB(high)} - F_{3dB(low)}}$$

Let's take the values:  $L=50\mu H$  and C=40pF. This capacitance includes the capacities  $C_{ak}$ , and the circuit 'strays' (illustrated in Fig. 4.3 in part four PW page 25 Dec. 90). The unloaded Q of this circuit will be high, so much so, that the resonant resistance  $R_D=L/CR$  is also very high. The value 'R' referred to is the component 'r' in Fig 5.1. This is the a.c. resistance of the coil. I have assumed the r.f. resistance of the coil to be, nominally, about  $10\Omega$ . The additional loading required will have to come from the load this stage is to drive. This load may be coupled into the tuned circuit by transformer or link coupling, or RC coupling of some value.

Probably some of you will be asking the question, 'where does the voltage come from when the load line swings above the supply line of 250V? If the supply is fixed at 250V how can the anode voltage rise above it'? Well the additional voltage is developed across the tuned circuit. The answer is, as the energy is changed from charge, in the capacitor, to magnetic in the coil this causes an e.m.f. in the coil. This extra voltage is created by the combination of the L and C, aided by the Q of the circuit. A design feature for tuned circuit is to arrange that the dynamic resistance (R<sub>D</sub>), at resonance, is about 10% the r<sub>a</sub> of the valve. In our case it is somewhat greater at about 20% of r<sub>a</sub>.

$$R_D = \frac{L}{Cr} = \frac{5.0 \times 10^{-5}}{(4.0 \times 10^{-11}) \times 10} = 125 k\Omega$$

#### Theory

We've reached amplification at radio frequencies, and Peter Buchan G3INR talks about the techniques in part five of Valve Technology.

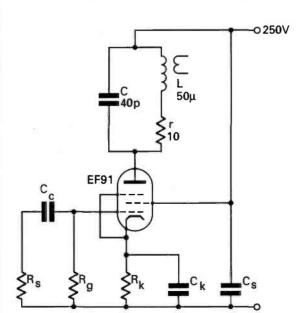


Fig 5.1: Circuit of a tuned amplifier using an EF91 r.f. pentode.

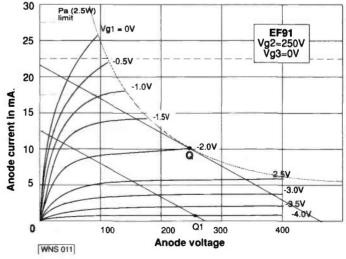


Fig. 5.2: The characteristic of the EF91 biased at -2.0V, this is further explained in the text, but note the lower load-line showing the valve biased at -4V.

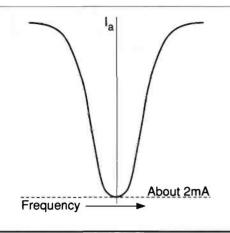


Fig. 5.3: The unloaded anode current as the frequency is swung about the resonance point of the circuit. This shows a distinct fall of  $\mathbf{i}_{\mathbf{i}}$  to about 2mA at resonance,  $\mathbf{R}_{\mathbf{b}}$  is about 125k $\Omega$ .

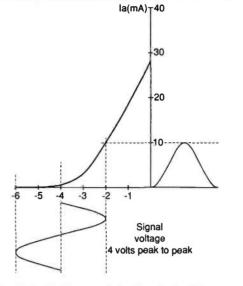


Fig. 5.4: At the new bias level of -4V showing the 'peakiness' of the anode current.

Another point worth noting is that when a signal is applied to the control grid  $g_1$ , of the valve the anode dissipation actually goes down. This is due to the fact the anode voltage and current are out of phase, and consequently the average power is less. If the anode load were to be the unloaded  $R_D$  of the circuit (125k $\Omega$ ), then the load line would pass through the 1mA/250V point of the characteristics curves. (to meet the 2mA position of  $i_a$  at 0V, this equates to a  $v_{g1}$  of -4V)

#### **Lower Dissipation**

This increased bias of -4.0V requires an increase in the cathode resistor to  $3.9k\Omega$ , other components remaining the same. The immediate effect of this increase in bias is to allow the valve to run much cooler when quiescent. Only 0.25W is dissipated, ten times less than before. The disadvantage is that the circuit can no longer perform the duty of a class A amplifier, and in addition considerably more signal voltage will be required at  $g_1$ . This is usually no great problem. The curve shown in Fig. 5.3 is the plot of unloaded  $i_a$  (vertical) against frequency (horizontal). Under the grid bias and drive conditions are shown graphically in Fig. 5.4.

A study shows that if the signal voltage were to be made 4V peak to peak, the anode current ia, on positive peaks, would rise to about 10mA (the original 'Q' point of the circuit). Only half the signal gets through of course, but the 'magic' here is that the tuned circuit, by virtue of its simple harmonic motion, will create a sinusoid out of the positive-going half wave!

#### **More Efficient**

With this level of bias the valve is approaching cut-off, that is to say the anode current is nearing a point where it will stop flowing. To reduce anode current to zero a bias voltage of at least -5V would be needed. Valves used with this level of bias would be operating in what is known as class 'B', and used singly would usually have a tuned circuit anode load. Efficiency improves with class 'B' operation because anode current flows only in the presence of a signal. Only a slight modification to the conditions

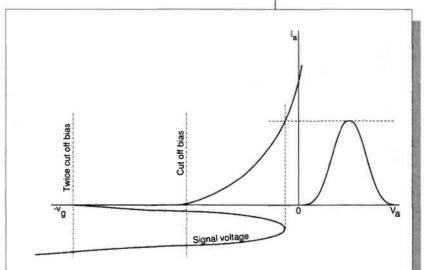


Fig. 5.5: Almost full drive under class 'C' operation showing how the drive voltage has increased.

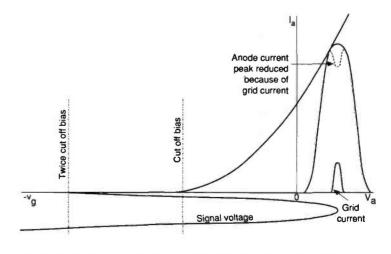


Fig. 5.6; Rather more drive, taking the valve into grid current, and the subsequent slight 'flattening' of the anode current peak.

## LOWE LANDS AT HEATHROW!

We are very pleased to announce that you now have a choice of Lowe branches in and around London. You will probably know our first outlet at Eastcote run by Fred G4RJS, but to help those coming in by car or plane we have opened our newest branch right beside the M4 near Heathrow. The map shows how close we are to the motorway, indeed it shows how close we are to the entire motorway network.

Initially it will be run by Barrie Kissack G3MTD and a permanent manager will be appointed within the next six months (a job opportunity here for someone). The Lowe Heathrow branch will be different from our other branches in one major respect. In addition to Kenwood equipment, we will be stocking most of the other well known brands from the market leaders, plus a strong representation of scanners and specialist receivers aimed at the aeronautical enthusiast. In addition the range on offer will be complemented by a selection of communication products for the marine, PMR and HF SSB commercial markets, plus the very latest in high performance communications receivers.

The opening of this branch marks the start of a new series of Lowe Global Communications Centres being set up around the country. They will all offer an unequalled combination of long experience, knowledgeable advice, complete product coverage and the best service in the business.

If you want radio at its best, Look to Lowe.



TS-950S



TS-140S





TH-26E

## M40 M25 Eastcote Metropolitan Line LONDON Heathrow Airport HEATHROW M3


#### **HOW TO FIND US**

The new Lowe shop at Heathrow is located just 50 feet from the main A4, 200 yards from the M4 access roundabout at junction 5.

Leave the M4 at junction 5 and take the A4 from the roundabout towards Heathrow Airport and London. After about 200 yards you will see a gap in the brick wall on the left hand side. We are directly through the gap — next door to a fish and chip shop if you are feeling hungry! You can either pull up on the grass verge and walk through the gap, or alternatively carry on another 300 yards and turn first left at the lights into Sutton Lane then first left again into Trent Road. This will bring you out right in front of the shop, where you can park for free without a yellow line in sight.


#### LOWE ELECTRONICS LTD

6 CHERWELL CLOSE, LANGLEY, SLOUGH, BERKS SL3 8XB Telephone: 0753 45255 Fax: 0753 45277



#### BUY THE BEST — BUY





#### SOLID BRITISH ENGINEERING

BRITISH WORKMANSHIP AT ITS BEST

STAY TUNED FOREVER' CAPCO A.T.U



AND BALUNS

BUILD YOUR OWN A.T.U. FOR £75.55

CAP-25S £20.60 CAP-25T £25.10

R/COAST £29.85 + £4.50 p&p

BUILD YOUR OWN LOOP - COMPLETE KITS

AMA3 KIT COVERS 10-20m

£308.15+£10.00 p&p AMA5 KIT COVERS 30-80m

£398.85 + £15.00 p&p

or individual parts available

AMA-3 10-20m £339.50+£15.00 p&p AMA-5 30-80m £463.30 + £20.00 p&p

only two aerials needed for continuous coverage from 3.5 to 30MHz

COST OF TWO AERIALS £716.85+£30,00 p&p COST OF TWO KITS ONLY £621.05+£25.00 p&p

THIS OFFER INCLUDES CONTROL BOX, CLAMPS & CABLES **NOW AVAILABLE** 

AMA-6 COVERS 12-40m £377.90+£15.00 p&p AMA-4 COVERS 80-160m £541.70+£30.00 p&p

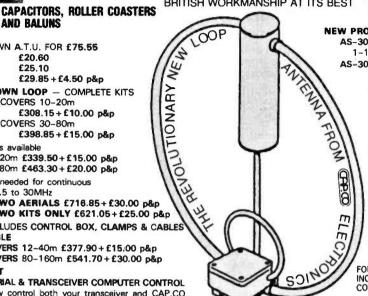
NEW PRODUCT

REMOTE AERIAL & TRANSCEIVER COMPUTER CONTROL

You can now control both your transceiver and CAP.CO Antenna from a keyboard — send for details

CAP.CO ELECTRONICS LTD. are now recognised as the leading authorities on LOOP Antennas

ANY QUERIES - ASK US - WE WOULD LIKE TO HELP



**NEW PRODUCTS** 

AS-305 AERIAL SWITCHING UNIT

1-160MHz, 3000 Watts PEP £72.50 + £5.00 p&p

AS-305R AERIAL SWITCHING UNIT

Remote version of above £82.50+£5.00 p&p

SPC-100 A.T.U.

This small budget priced A.T.U. designed with low power operator and short wave listener in mind L&C Match covering an impedance range of 6:1 Max power 300 Watts PEP £85.80 + £5.00 p&p

**RECEIVING ONLY MAGNETIC LOOP ANTENNA** 

Incorporating Transmitting Loop Technology, these Set-Top units give reception that must be heard to be believed.

RMA-1 COVERS 1.5-7.0MHz (INC. AMPLIFIER) £85.80 + £5.00 p&p

RMA-2 COVERS 7.00-30MHz

£49.40+£5.00 p&p

(See JUNE ISSUE of Short Wave Magazine for review)

FOR MORE INFORMATION ON ANY OF OUR PRODUCTS INCLUDING HIGH POWER A.T.U.'s, LOOP ANTENNAS FOR COMMERCIAL USE SEND SAE TO:

CAP.CO ELECTRONICS LTD

UNIT 28, PENLEY INDUSTRIAL ESTATE
PENLEY, WREXHAM, CLWYD LL13 OLO
TEL: 0948 74717
FAX: 0948 74728

A1085	2.40	/ES		EF39	1.40	FLLBOSE	4 50	IPL81	1.30	UCC84	0.85
A2293		EC52		EF80		EM80		PLB2		UCC85	0.70
12900	12.75	EC91	5.20	EFB3		EM87		PL83		UCH42	4.60
ARB	1 40	EC92		EF85		EY51	0.90	PL84		UCH81	0.75
ARP3	1.45	ECC81	1.25	EF86	1.45	EY81		PL504	1.25	UCL82	1.60
ARP35	1.50	ECC82	0.96	EF89		EY86/87		PL508	2.00	UF41	1.85
TP4	0.90	ECC83	1.50	EF91		EY88		PL509	5.35	UF80	1.60
312H		ECC84	0.80	EF92		E280		PL519	5.85	UFB5	1.45
Y31		ECC85		FF95		EZ81		PL802	6.60	UL84	1.50
AF70	1.75	ECC88		EF90		GM4	11.05	PYBO	0.90	UM80*	2.30
DAF96		ECC189		EF183	0.75		6.30	PY81		UM84	1.30
XET 22	32.80	ECC804	0.86	EF184	0.75	GY501	1.50	PY81/800	0.65	UY82	1.10
F92	0.95	ECF80	1.25	EFB12	0.75	GZ32	2.80	PY82	0.75	UY85	0.85
F96	1.15	ECFB2	1.80	EFL200	1.85	GZ33	4.20	PY89	0.60	VR105/30	2.75
H78	1,15	ECFB02	1.80	EH90	0.85	GZ34	2.80	PY500A	2.10	VR150/30	2.75
DL92	1.70	ECF804	4.50	EL32		GZ37	3.96	QQV03/10	5.95	X86	4.95
Y86/97	0.85	ECH35	2.75	EL34	3.25	KT77**	16.10	QQV03/10*		Z749	0.75
Y802	0.70	ECH42	1.66	EL34*		MX120/01	29.50	QQV03/20A	27.50		17.90
92CC	1.95	ECH81		ELB2	0.70	N78		QQV06/40A		2800U	3.45
180CC		ECH84		EL84	1.35	QB2		QQV06/40A			3.75
1148		ECL80		£L86		PCL82		QV03/12		Z803U	21.15
A76		ECL82		EL90		PCL84			101.60		9.50
834 -		ECL85		EL91		PCL86		SP61	3.20	1A3	1.90
891		ECL86	1.20	EL95		PCL805/85		TT21	47.50	114	0.96
BC33		ECLL800		EL504		PD500/510		TT22	45.00	1R5	1.20
BC90	1.20			EL519		PFL200		UABC80	0.75	154	1.20
BC91		EF22		EL821		PFL200*		UBF80		155	0.85
BF80		EF37A		EL822	11.50		1.80	UBF89	0.95	1T4	0.75

COLOMOR (ELECTRONICS) LTD 170 Goldhawk Rd, London W12 8HJ Tel: 081-743 0899 Fax 081-749 3934. Open Monday to Friday 9 a.m.-5.30 p.m MARCONI SIG GENS. as follows. TF 2016A freq 10Kc to 120Me/s AMIFM small compact unit with provision for use with ext synchroniser tested with book. £165 TF144/H (£7452) freq 10Kc to 70Me/s A.M. in 12 bands older larger bench unit. £95. TF995B/2 1.5/220 Me/s AMIFM £115 also TF995B/2 200Kc to 220Me/s AMIFM £135 TF1050 UHF AM 450 to 1250 Me/s larger bench type £95 all with books. AVO M0D.8 meters with high current range ext kirs £0/DC Amps to 500 etc. £95 Meters only £55 T0DL KITS customised kirs for servicing Creed RTTY equip in fitted hinged lid case size 12×8×4" contains special tools oils etc. £19.50 GEIGER CDUNTER hand held as one range with meter ind 0 to 300Ur very sensitive unit fitted type £0.10H GM tube ress 1.5v D cell & 120 VD Cell at 1 Ma tested with carry case. £28 CIRC B0ABDS set of 4 PCBs recovered from VHF Dat link equip nom freq 70/B0 Mc/s with Rx board crystal controlled IF nmo 30 Mc/s. Tx board with 2N5542, Tx driver board & electronic Ae swit reg 12/24v Oc no info but IPs marked. £14.50 AIRCRAFT £4780 STAB B0MB \$IGNTS Type 7.4 about 57 in fitted transit cases. £75 BATTERIES nom 6.75v Meterry type not rechargeable size 2½×1½" rated 2 A.Hr at 100 Ms cont load new £6.50 for 8 or 16 for £11.50 FREQ CONV RACAL RA.70 sold for parts case 3240 VP PU. with 2400 CO (DP at 40 Ms 2×6.54 Ms. £4, crystal in overn, valves etc in case size 13×12×12\*12" with circ, these units conv 100Kc IP to 14Kc 0/P. £23 R0TARV CORV IP 18v DC at 18 amps for full DP of 230 v50cks 180 watts sine wave approx at size 12×7×5" new cond. £48 POWER UNIT general pumpose MTAT PU. for use no 240v provides var DC DP 0 to 500v at 100 Ms to 350v also 6.50 at 3 amps ct. fried VMa meter, fuses, etc in table case size 13×8×13" tested with circ. £42 PLATE TRANS Pris 200/250v sec 1720v at 550 Ms for F.W. bridge size 8×5↓×8" tested. £55.

Above prices include Carr/Post & VAT.

Above prices include Carr/Post & VAT.

Goods ex equipment unless stated new.

SAE with enquiry or 2×22p stamps for List 46

#### A.H. SUPPLIES

Unit 12, Bankside Works, Darnall Rd, SHEFFIELD S9 5HA. Phone. 444278 (0742)

(CONTRACT		144/435MHz	POWER SPLITTERS	
	£50.71(a)	9 & 19 element Oscar		£48.36(b
			4 way 144MHz	£57.53(b
44MHz		12500Mz	2 way 435MHz	£45.69(c
4 element	£29.39(a)	23 element	4 way 435MHz	£55.76(0
4 element crossed	£37.26(a)	4 × 23ele - stacking frame - power	2 way 1250MHz	
9 element fixed	£33.12(a)	splitter £175.89(a)	4 way 1250MHz	
9 element portable	C35 19(a)	Special	2 way 1296MHz	
9 element crossed	\$52 18(a)	1296MHz	4 way 1296MHz	
3 element	C49 06(a)	23 element	2 way 2300MHz	
7 element	CSS 24(a)	4 × 23 ele - stacking frame - power	4 way 2300MHz	£43.36(
/ trement	280.24(8)	solitter £175.00(a)		
135MHz			ANDREW HELIAX	
9 element	£30.43(a)	55 element	LDF4-50A	£5.10/
9 alement	F36 84(a)	splitter	'N' Connectors	£20.00(
9 element crossed	CAT ANO	Spiriter £200.00(8)	TELESCOPIC MASTS	CTACKIN
1 element 432MHz		22000MJ-	FRAMES - COAXIAL G	
		25 element		ADLL HOI
				+ 00FCC +-
		camage (a) £5.50 (b) £2.20 (c) £1.20. (		
VISA cardholders telep	shone your or	der for immediate dispatch. Callers wek	come, but by telephone	appointment
only planes Cond Er	in line our cost	alogue which contains the full specifical	ahone	

FREEPOST, ABINGDON, OXON, OX14 1BR. Tel: (0235) 523080 (24hrs)

J. BIRKETT 25 The Streit Lincoln, Tol. 520767 (LIII2 1JF) RADIO COMPONENT SUPPLIERS MULLARO LP 1178 TUNER MODULE 88 to 108MHz 10, 7MHz Dut. J.H.Birkett. **Partners** VOLTAGE REGULATORS. 12 Volt 3 Amp M78T12CK @ E1.85, LM 29308 J.L.Birkett 3 Volt 1 Amp @ 50p. Plastic Power **Transisitors.** 25A699, 28C1096, 28C1228A. An o 45p setz R. INGS. Int. Dis. 10mm Est. Dis. 20mm @ 5 for £1.00.
\$TORNO FM SYNTHESKS TRANSCRIVER. Bool Mounting with Laudspeaker and Control Box. 104 to 140MHz @ £8.95 (P.SP. EAL STORMED TRANSCEIVERS. Boot Mounting FM Mid Band 14 Channel with Control Bax @ E9.00 P.BP. E4).

STORMED TO CHANNEL FM TRANSCEIVER. Book Mount 79 to 110MHz. No Controls @ E8.00 P.RP. E3).

RF POWER MOSFET. 2 to 400MHz 15 Wart BLF244 with Data @ E8.95 each, MRF 136 @ E9.95 VM1 L80AFT @ E12.95.

CHYSTAL FILTERS DC1240MHS 10.7MHz BW 7.5KHz @ E2.95. Type OC 1240 CM18 10.7MHz BW 15KHz @ E2.95.

BOOT MOUNTING REDIFFOR FM TRANSCEIVER 4 Channel with Leadepender and Control Bax @ E7.95 (P.RP. E4).

WIRE EMBED DIODES BW 127.1900 FW 1 Amp 9 10 for E1.05.

AIR SPACED CAPACITORS. 15-15pt @ E2.50. 10-10-20pt @ E1.50, 100+200pt @ E2.50. 200+350pt @ E2.50. AIR SPACED CAPACITIONS. 15-15pt @ £2.50. 10-10-20pt @ £1.50. 100+200pt @ £2.50. 200+350pt @ £2.50. 250+250+20-20-20pt @ £2.50. 250+250+20-20-20pt @ £2.50. 250+250+20-20-20-20pt @ £2.50. 250+250+20-20-20pt @ £2.50. 250+20-20-20pt @ £2.50. 250+20-20pt @ £2.50. 250+20-20-20pt @ £2.50. shown graphically in Fig. 5.4 would be needed.

Doubling the bias to around twice the cut-off value takes the valve into class 'C' operation, and it was this level of operation that featured in the c.w./a.m. transmitters of the days before s.s.b.. See Fig. 5.5 for an illustration of this. For maximum power out and efficiency, the valve would normally be driven into grid current, which increases the drive power requirements appreciably. Look at Fig. 5.6 for these details. It also has the side effect of driving the valve further into class 'C' operation due to the rectifying action of the grid current.

The EF91 valve is not suitable for power amplification but it could be used for QRP work and would provide perhaps one or two watts of r.f.

power if operated close to cut-off. At this point you must make sure that the signal does not take the g<sub>1</sub> voltage too close to zero. This precaution should prevent g<sub>1</sub> drawing grid current, for which it is not designed, and so preventing damage to the valve.

This brief look at a valve circuit with a tuned load is really to introduce the idea, there is so much more that could be said about valves and amplifiers, but space does not permit.

Although this is the last article in this series, should you have any particular queries on the areas covered throughout, then please write in and let us know. Perhaps then we could get Peter to cover it in a little more detail. Ed.

## CBO

Technicalities to the fore this month, as Rick Maybury deliberates on the technicalities and nonsensities of CB.

Until now I've tended to dwell on the wider aspects of CB in this country but perhaps it's time to take a somewhat closer look at the nuts, bolts and sticky tape of this highly addictive, not to say contentious pastime.

#### **Fearful First**

I clearly remember opening up my first CB transceiver, purchased surreptitiously on a business trip to Germany in the late seventies. The sight that greeted me was a simple onepiece p.c.b., populated by reassuringly familiar discrete components. I mention this because, delving inside the innards of a new, hot-off-theline CB rig last week, reminded me how little they've changed in all that time. Indeed, one or two makes appear to be still using a p.c.b. design that dates back almost ten years.

#### **Digital What?**

The digital revolution has all but by-passed CB. Features which, on everyday domestic radio equipment, we take for granted, are conspicuous by their absence on CB. Over the years one or two brave manufacturers have dabbled with microprocessor-controlled scanning facilities, push-button controls, l.c.d. channel displays and other 'high-tech' enhancements. However, in spite of these attempts, nine out of ten rigs today still have a mechanically-operated rotary channel selector, moving coil signal strength/r.f. power meter and a two digit l.e.d. display controlled by contacts on the rotary channel switch. This is by no means the most tried and tested portion. The microphone design goes back at least thirty years!

#### **Obvious Reasons**

Why should that be? There are two fairly obvious reasons for this state of affairs. The concept of CB has always been about simplicity and economy. Any half-decent 27/81 or CEPT mobile rig will set you back between £50 to £70, (unless you are able to shop around). At that price it's an affordable, entertaining and occasionally very useful addition to the family home or car. Taking inflation into account the real price of CB has remained more or less static since legalisation back in 1981, and would almost certainly have fallen but for the levelling off of demand following the boom in years after that. Fancy digital displays, search systems and high-performance microphones

would quickly bump up its price. This would turn a utilitarian product into a luxury object and that's not what CB is about.

#### Plain Vanilla

There's a lot to be said for sticking with the tried and tested. The old maxim that says 'If it ain't broke, don't fix it', seems to hold true for CB rig designers. Many designs may go back at least ten years but that's far from being a disadvantage. In fact the advantage is that these old techniques have long since had all the wrinkles ironed out. Even when the worst happens, a sick, dying or even dead rig can be brought back to full health by any CB 'doctor' with a modicum of intelligence, a circuit diagram and fairly basic test and repair facilities. Almost all rigs are built using inexpensive off-the-shelf components. Faults are normally simple to trace and correct and apart from one or two chips (synthesizer and audio amplifier) configurations are familiar and easy to understand.

#### Skin Deep

Considering the tight CEPT specification, no matter how much money a manufacturer might spend developing a transceiver there's little they can do to improve the performance of a 4W, 40-channel f.m. rig operating on the 27MHz band.

Manufacturers know this, so most of the top-end units that have appeared over the years have exotic displays and control systems. Under the skin they are


often little more than eyecatching cosmetic exercises, built around the same old transceiver boards found in rigs costing half as much.

Given that CB is also a fairly classless pursuit and, that CBers never actually meet their fellow-users face to face, there's really not much point lashing out several hundred quid on the latest piece of 'hightech' wizardry, especially if noone's ever going to hear, or see the difference!

#### **Modulation Moans**

This may go some way towards explaining why some users who have an irritating preoccupation with soundeffects. 'Echo' microphones and other equally annoying 'squawk-boxes' occasionally proliferate in some areas. There seems to be an irrational need in certain types of people wishing to make themselves sound different. The simplest and cheapest way to do that is to fiddle with the audio input of their rig with some kind of addon box of tricks. 'Echo' microphones get my vote for the daftest accessory yet devised. (Any other suggestions? Answers please, to the Poole office Ed). It's not as if the user can actually hear the effect for themselves!

The CB channels can be busy and noisy at the best of times, so why someone should deliberately choose to make themselves even more unintelligible escapes me, but that's CB for you. PW



#### SATELLITE SCENE by Pat Gowen G3IOR

Pat Gowen G3IOR looks at the latest news on the main operational satellites and manned missions, followed by the latest information about 'amateur radio in orbit'.

Welcome to 'Satellite Scene'! I hope you'll join me as I take a regular look at the fascinating world of AMSAT activity. So, after the welcome - straight into what's happening.

It's confidently expected that Oscar-10, AO-10, will once again receive enough solar 'input' to support a well-charged battery. This will of course help provide Mode B transponder operation and we hope that it'll be 'up and running' by 17 November 1990. With a little luck it will then continue operating until until 9 February 1991 but please check first for the latest operational news on the AMSAT nets.

We're ready for your advice now! Your suggestions on the most useful operating schedule for UoSAT-2, should be sent to UoSAT at the University of Surrey, Department of Electronic and Electrical Engineering, Guildford, Surrey GU2 5XH. Do this as soon as possible, so that they can be taken into account during an operations review which will be taking place soon.

#### **Transponder Schedule**

On or near to December 26, a new transponder operational schedule will be programmed into OSCAR-13. Until then, the current plan is for the satellite to be in Mode B from Mean Anomaly 000 to 095, Mode JL from MA 095 to MA 125, Mode LS from MA 125 to MA 130, Mode S from MA 130 to MA 135, Mode BS from MA 135 to MA 140, and back into Mode B again between MA 140 to MA 256.

The omni-directional antennas will be in use from MA 220 through perigee to MA 040. The command stations are attempting to orient the spacecraft to an attitude of BLON=180 and BLAT=0. Once magnetorquing stabilisation has been completed, a more precise attitude and schedule will be published.

The latest estimate at the end of October was ALON 178.6 and ALAT 0.5, producing 90.6% solar cell illumination, with ALON 179.7 and ALAT 3.3 expected on 24 December 1990, when the next change is likely.

There's been a lot of DX activity through AO-13, with the Zimbabwe station being extremely busy. They were so busy that they reported well over 100 QSOs in the first day of operation! Many W, JA and European stations are on, but GODLC was particularly delighted to make a QSO with a really rare station in the form of V73AT on the Marshall Islands.

#### **High Power Dove**

The 800km high DO-17 DOVE satellite is now running its AX25 1200 bauds at full power. The satellite provides an excellent signal. It's a rare day when I don't receive a letter asking for details about DOVE from packet fans not familiar with satellites who have come across its powerful 145.825MHz signal. The following telemetry and good news was received by me using just a handheld 2m receiver on 145.825MHz, well above my computer generated QRM:

"DOVE-1>TIME-1 <UI>:PHT: uptime is 082/08:50:02. Time is Wed Oct 24 10:59:19 1990

DOVE-1>TLM <UI>:00:5A 01:59 02:8A 03:32 04:5A 05:59 06:6E 07:4E 08:6E 09:6B 0A:

2 0B:FC 0C:E8 0D:DC 0E:FF 0F:25 10:DD 11:A5 12:03 13;DF 14:A6 15:R2

16:73 17:6F 18:74 19:74 1A:72 1B:04 1C:77 1D:72 1E:D4 1F:67 20:CF

DOVE-1>TLM <UI>:21:CB 22:7A 23:30 24:2A 25:24 26:02 27:10 28:02 29:01 2A:03 2B:88

2C:02 2D:6D 2E:5A 2F:A2 30:D1 31:A2 32:11 33:CE 34:AA 35:A0 36:A937:AA 38:94

DOVE-1>STATUS <UI>: 80 00 00 84 05 18 BB 02 00 B0 00 00 0A 0C 3C 05 0B 00 04 04

D O V E - 1 > B R A M S T <UI>:GNO4AWWA4ONG

#### **New System**

"The new file system will be loaded to PACSAT and BBS operations will commence in the next couple of days. Upon testing file the system there, DOVE will be reloaded. This will occur next week. 73 de BM". (Bob McGwier, information dated Oct.18)

DOVE-1>LSTAT <UI>:I P:0x3000 o:0 l:13081 f:13081, d:0

DOVE-1>WASH <UI>:wash addr:2ec0:0000, edac=0xbd"

#### **Effortless Program**

Stan Jackson G4LWM of Preston has developed a program that takes much of the effort out of the manual decoding, as described in our November 1990 column in 'Backscatter'. PW are offering the results of the voltages, currents and powers discovered at 1100UTC on October 11 in return for a s.a.e.

John Branegan GM4IHJ. following the popularity of his Manual, has now produced an equally excellent book for the DO-17 satellite called the Dove Operating Manual. The 27 pages of information, plus 10 more of appendices covers all aspects in a down-to-earth format. It includes an introduction, the hardware, what DOVE is, how to hear it, and what you can hear and read on it. Dove's computer, digital and voice transmissions are explained, how to find and receive them, and the connections needed to the TNC and computer are also covered.

Eight initial experiments are detailed on the telemetry; the sun, eclipse, battery monitoring, the temperatures, Doppler shift, orbit determination and problems. The appendices give the full decode, orbits and predictions, LAP1 Language Arts Project 1, as well as the software and antennas best suited for DOVE.

#### **Good Book**

The manual provides all the information you need for using DOVE in clear and unambiguous sections. It's also free of the normal 'hi-tec' complicated jargon. This manual is an absolute 'must' for anyone who plans to use the satellite for space environment research, experimentation and particularly as a tool in education.

The manual is only available from GM4IHJ at 8 Whitehills, Saline, Fife, Scotland KY12 9UJ, for £4.50 by post in the UK. Orders from abroad need extra postage, so you should add at least an extra

£1.00. The book production is a non-profit making venture. John says "If any overseas AMSAT group wish to print it, I would revise the graphics for them and let them produce it from my discs".

#### **Webersat Watchers**

The current list of stations known to be taking pictures from the WEBERSAT camera are SM5BVF, K8TL, DG3CAN, ZS5NO. I3RUF. VK3DTO. PA3DVG, KD8SI, HB9AZQ, JA10GZ, G4WFQ, LU8DYF, SV3KH, DL1YDD, DL8NCI, LU7XAC, ON5PV, VS6VU, JA6FTL, NOJVH, DF5DP and OH2SN. If you are active, or know of anyone else who participates, please help to update this listing provided by Tom K8TL, QTHR.

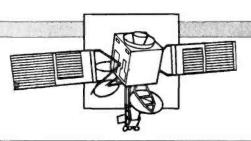
#### RM-1

Leo Labutin UA3CR, back from a Berlin meeting with DB2OS, reported a delay in the RM-1 launch. It was expected to go aloft either on November 21 or 29 with a pre and post launch on the air launch net on s.s.b. and packet radio to give details and take incoming telemetry. Signals were expected from orbit as soon as it was powered-up, on either 145.822 or 145.948MHz, as it defaults to c.w. telemetry on activation. The TLM beyond the UA command horizon is needed by the command team, and may be fed back by the nets or by packet radio.

G4CUO is greatly looking forward to performing some 'cross-satellite' QSOs by uplinking to RM-1 on 70cm and using RS-10 as a 2m to 10m 'i.f.', so he hopes it will be on Mode B frequently.

#### **BADR-1**

Any stations receiving signals from the BADR-1 spacecraft on 145.825MHz and 144.010/028MHz are requested to please send brief details to UoSAT at the University of Surrey QTH supplied. However, the latest Keplerian elements available dictates that by 27 November 1990 the perigee would be reduced to only 129km high. As the critical height for re-entry is generally agreed to be 130km, it is not really expected that BADR-1 will be around for you to hear at this time. This news will undoubtedly delight most 144MHz DX and e.m.e. operators as well as many satellite fans!



#### **SALYUT-7**


Further to my last month's forecast of the re-entry between late December 1990 and early March 1991 of the large SALYUT-7 space station, Nico PAODLO, reports that SALYUT 7 is definitely coming down. There's no fuel on board the old station. As the Soviets have lost control over the station they've seemingly given it up for lost.

There's an extra module, COSMOS-1686 (frequency 19.955MHz) still docked to SALYUT 7. Because of the big mass of the station, we may certainly expect parts (of up to a few hundred kilograms!) to reach the earth's surface.

Nico also reported that, because of the orbit inclination, this debris can only come down between 51.5° north and 51.5° south latitude. Although the numbers vary a lot, Nico now expects the decay and final re-entry sometime in January 1991.

#### **Fall-Out Competition!**

A prize of a handsome selection of Russian space achievement commemoration stamps is offered to that reader who, within a clear week prior to final decay, sends by mail, radio, telephone or packet radio that which calculates or guesses the nearest UTC time and date when SALYUT-7 returns to earth. There's a maximum of three entries each per reader. Send your entries to G3IOR, QTH as given, via the AMSAT Nets, or via packet to G3IOR @ GB7VLS or GB7LDI.



U2MIR QSL Card.

#### **Keplerian Elements**

For every one who asks for continuity and even restoration of monthly sets of Keplerian elements, another points out the numerous alternative sources. When we publish the elements we have to cut some news, in order to make space for them. It is quite true to say that alternative sets are to be found on the packet radio network from at least four sources (W3IWI, G1LYH, FC1EBN and G3RWL), on all of the AMSAT nets, in regular data available from AMSAT-UK, and by telephone BBSs.

Practical Wireless are considering offering the latest sets in return for a stamped self-addressed envelope if the need is demonstrated by readers. Really, the source preference is up to you, the readers and users. If you need us to continue to publish them on a



**Author Pat Gowen G3I0R.** 

regular basis, or if you feel the alternatives offered are sufficient for your needs, so permitting more satellite news, please drop a line QTHR or let me know on packet as G3LDI @ GB7VLS or GB7LDI.

#### **Christmas Gifts**

Christmas is here again! Should you already possess a surfeit of socks, shirts, ties and handkerchiefs, among the recommended good books available which describe how to operate specific satellites are:

(1) FUJI Oscar-12 which also holds true for Oscar-20, published by JAMSAT and available from the RSGB, Lambda House, Cranborne Road, Potters Bar, Herts EN6 3JE.

(2) OSCAR-13 published and available from AMSAT-UK, G3AAJ QTHR, also from the RSGB.

(3) UoSAT-3 Oscar-14 Operating Manual available from GM4IHJ QTHR.

(4) DOVE Operating Manual also available from GM4IHJ.

The above single topic books miss out RS-10/11, UoSAT-2, PACSAT, WEBERSAT and LUSAT, but these and all the other satellites, plus Aurora, Meteor Scatter, EME and Microwave satellites, are all covered in a comprehensive RSGB Space Radio Handbook due to make its appearance in December.

AMSAT-UK have a booklet devoted to starting on amateur satellites and numerous other publications available. A request with s.a.s.e. to G3AAJ will get you a list of those available. You can also write to me at:

17 Heath Crescent, Hellesdon, Norwich, Norfolk, NR6 6DX.

Finally - I'd like to wish a happy Christmas and new year to you all!

### Wanna Swap!

Have AR800E complete with discone antenna, a.c. adapter/charger. Plus Matsui MR-4099 World Band receiver complete with. p.s.u. Would exchange both for an FT-690 Mkll, dual-band hand-held, or 934MHz CB radio. Cash adjustment or haggle. **Tel:** lan G1HQK on 081-517 8277.

Have JVC TV CX-60GB multi-synch system, with 130mm tube, cost about £300, any offers w.h.y? Also wanted any PW magazines pre-1976, also any Eddystone magazines or Popular Communications. I am also looking for information, no matter how little on the NRD-505, costs paid. Replies please to: Mike Evans, 120 Loughton Way, Buckhurst Hill, Essex [G9 6AR.

Have Yaesu FT-747GX transceiver, in good condition, about 12 months old. Would exchange for a good receiver from such makes as Yaesu, Kenwood or Trio of similar age and condition and value **Tel:** Martyn on 051-924 5643.

Have the cabinet/chassis work for the G2DAF MkII s.s.b. transmitter, GEC rack mounted l.f. oscillator (S0Hz-16kHz). A linear L50 amplifier, a TV screen magnifier. Also various parts for T1154, and an Emidicta dictating machine, an Eddystone 400 chassis and cabinet. Would exchange for Eddystone equipment or accessories w.h.y? **Tel:** Andrew Humphriss on (0926) 400876.

Have PC software Ashton-Tate dBaseIII+ and Lotus Freelance. Would exchange for a good short wave receiver capable of receiving s.s.b. **Tel:** Mike on (0625) 527187.

Wanted a memory unit for a Yaesu FRG-7700, I am unable to find one and they are apparently no longer made. Help! **Tel:** John on Leeds 707964.

Have Eddystone speaker type S688/A. Would exchange for National table model speaker (v.g.c.). I am also looking for a HRO receiver for spares. **Tel**: Bill on 041-649 4345.

Have six-band Eddystone v.h.f. receiver with very large dial. Would exchange for a Hallicrafter or other valved h.f. all-band set. **Tel**: F. Walker on Cambridge (0223) 241088.

Have Matsui MR-4099 all-band receiver and JVC stereo tuner-amplifier both in as new. Would exchange for an FRG-7 receiver, Midi gear or w.h.y. **Tel:** Seon Smyth on (0436) 71181

Have Yaesu FT-290R Mkl all-mode with microphone, NiCads, flexible and telescopic antennas. Valued at about £225. Would exchange for a synthesised 430MHz mobile rig with a minimum of 10W output. **Tel:** Kevin on (0782) 314383.

Have AR950 100 channel scanning receiver, less than one year old. Would exchange for an h.f. portable scanner or w.h.y. **Tel**: Alan on (0223) 412236.

Have Icom R-100 receiver 0.5-1800MHz a.m./f.m./s.s.b. Has 100 memories and built-in pre-amplifier. Would exchange for NRD-515/525, Icom R-71 or Lowe HF225. **Tel:** Ian on Derby (0332) 668272.

ave Woodhall ZS6BNT/G3ZGZ from South Africa concludes his fascinating tale of ATV aloft in a balloon carrying amateur radio (BACAR). We left him last time prepared to call off the flight if a better transmitter could not be found.

"Right, it's now Friday, the day before the launch, and everything's been checked out on the bench but the package has not been finally integrated, as the builder of the switch-mode power supply will only deliver the p.s.u. this evening. Just in case this didn't work I had built up a 12V regulator using a low-volt-drop threeterminal device. This would work but may give us a shorter operational life. The package had been put together with only the power supply missing and, had been running on dummy loads for about 24 hours. The camera was mounted at the bottom of the package and was giving good pictures back to the TV set in the house. The telemetry was running well and giving good data back to the computer in the shack. Perhaps the antennas should be connected and the package left running? When this was done the TV picture in the house disappeared and was replaced with herringbone patterns. It turned out that the RTTY downlink transmitter was getting into the video transmitter, not the modulator or camera. This was cured by replacing the transmitter with another unit on a different frequency and the picture in the house returned.

#### **Night Before Launch**

"The camera performed perfectly until late on the Fridaynight before launch. One of the pre-flight tests is to check the package for loose connections by giving it a vibration test. During this test the camera failed and no video was available! The package was stripped down to find out that a connector within the camera had worked loose. Much relief was felt as the connector was put back in place and the camera worked correctly.

The problems encountered before launch have not all been identified yet! I equipped my car with v.h.f. and h.f. transceivers in order to maintain communications with the control station. When the h.f. rig was installed in the car the 'mike' cord was found to be intermittent. - of course it had worked fine for the last three months or more when used in the shack! When this was sorted out, the h.f. antenna was checked to see that the s.w.r. was acceptable, and that the antenna was adjusted correctly. The rig appeared not to be putting out power but, just before the screwdriver and hammer were used on the rig, the s.w.r. meter was checked. Again, this has worked for many years but you guessed it - it had failed between the shack and the car. After a diode had been replaced the s.w.r. was checked and found to be good.

"Surely all the problems have been found? Well not quite all. On the Friday before launch the car was equipped with all the rigs, antennas and other goodies

needed to launch, check and track BACAR. This Friday the rain was 'hissing' down and the car was loaded in the garage. It's difficult to check the Doppler d.f. equipment in the garage. As I live in a culde-sac the best thing to do is to tune to a repeater, then drive round the end of the road in a circle.

"Well, when the garage door is not opened fully it is about 30mm lower than the top of the Doppler antennas. If you drive out of the garage under these

televisions at the Irene launch point were displaying the downlink video. During the first 45 minutes of flight pictures were seen of the cars parked at Irene, the Jan Smuts freeway and the Reitvlei dam. The quality of pictures was superb and everyone was very pleased with the results

"The release automatically triggered at about 0830, whereupon the package started its descent. A number of stations recorded the video which showed the

recovery beacon was equipped with a red nose! This caused several comments, most of which cannot be repeated.

The flight covered a straight line distance of about 110km, reached a height of over 20 000m, encountered temperatures of minus 75°C, and used up many metres of video tape on ground stations. After all the problems and setbacks over the previous few weeks, it was very encouraging to hear the comments of stations who were watching a domestic TV picking up an amateur transmission on Channel 35, from a balloon hovering at more than 16 000m.

"We have been able to get several video tapes recorded by the ground stations and are in the process of getting themedited in a professional video studio. The downlink pictures were picked up by stations as far away as Pietersburg (about 375km). The quality was good enough for stations on the ground to identify that the package was over a power station when it was close to the ground on the descent. This turned out to be about 1300m above the ground and at a radio distance of 110km.

#### Reasons

"I hope this is useful to you as feedback on what we are doing in South Africa as ground work for our own satellite. Perhaps should have mentioned this before, but the Balloon Carrying Amateur Radio (BACAR) project was conceived five years ago in order to gain experience in designing, building and operating equipment and software for use on a satellite. The other two reasons for this project were to bring together the radio clubs throughout South Africa for a common project under the arm of SA AMSAT and to have FUN. All three criteria have been met as SA AMSAT are currently taking part in the Phase 3D flight by building a transponder that will be flown soon. We are also going to be building a South African Microsat in the near future.

## The World of ATV

Andy Emmerson G8PTH welcomes you to the new format ATV column with the second part of a fascinating story......

circumstances you will find one or more antenna rods on the floor! This time it was two that had to be replaced!

#### Things Were Improving!

"After all these problems, it's a wonder that we even bothered going to the launch point at Irene on the Saturday! The weather the previous week had been low cloud, wind and overcast so we expected the same for the Saturday launch date. Well, it was not to be! Saturday the 10th saw perfect conditions for the launch of BACAR. Clear blue skies with very light surface winds are something that we have definitely not come to associate with a BACAR launch. This is the weather we were greeted with on the launch day. Things were improving!

"All the equipment was laid out, connected together and checked. Every step was correct and completed slightly before the time allocated. The filling of the balloons proceeded faster than normal and we decided to launch as soon as we could because the wind speed was very low. Air traffic control was contacted and permission to launch between 0645 and 0700 was obtained.

#### **All Systems Go**

"All systems were go and the package was launched at 0553. The launch was perfect as the package gained height at the rate of about 150m per minute. Much excitement was caused as the portable

rapid descent before the parachute deployed fully. Data was available from the Irene weather bureau regarding height, temperature and humidity, together with navigation information. This allowed the team located at ZS6TJ (our clubhouse) to accurately plot the package progress and also confirm the release of the balloons.

"Recovery teams were dispatched to the expected landing areas well before the balloon had started moving off, after pre-flight predictions had been computed by myself. **Jeff ZS6TS** was able to get a visual on the package as it came into land and video-recorded the landing, which took place about 25m from where he was parked.

"The package finally came to rest near Phoenix Colliery, about 20km south of Witbank, where security staff quickly came to see what was happening. Norman ZR6AJD convinced them that it was harmless but should be left until the other mobiles arrived. The other recovery teams were talked into the landing zone and were able to see that the package had landed very gently without any damage.

#### A Great Success

"The package landed at 0919 after a flight lasting almost two and a half hours, with an ascent of one and a half hours. Every module on the package performed to expectations and overall the mission was a great success. As March 10th was 'Red Nose Day' (a local charity appeal in aid of under-privileged children) the

#### **Intend Flying Again**

"We intend flying again soon and will use exactly the same equipment, but will test out methods of stabilising the platform to stop the picture spinning around. We would also like to try and build some sort of monochrome frame store unit, that would allow the camera to grab a frame and then send the same picture for a short period. I think that something that digitises the picture, with a resolution of say 255 pixels across, by 312 down, by 8 luminance steps, would be 0K for our purposes (more grey scale resolution would be better so long as the current consumption is not too high)."

We look forward to the next exciting instalment! Don't forget to write to me with your ATV news, comments and interests. All pictures will be acknowledged.

See you in the March issue.

73s Andy G8PTH, QTHR, 71 Falcutt Way, Northampton NN2 8PH.

SYSTEMS

RF POWER AMPLIFIERS

NEW!

**WATTS** (144-148 MHz)

TE SYSTEMS new HPA Series of high power amplifiers now available through select national distributors.


All amplifiers are linear (all-mode), automatic T/R switching, and incorporate optional GaAs FET preamp. Amps are usable with a wide input drive level range. Thermal shutdown protection and remote control capability included. All units are designed to ICAS ratings and meet FCC part 97 regulations. Approx. size is 2.8 ×  $10 \times 11.5$ " and weight is 8 lbs.

Consult your local dealer or send directly for further product information.



#### **TE SYSTEMS**

P.O. Box 25845 Los Angeles, CA 90025 (213) 478-0591 FAX: (213) 473-4038



#### SPECIFICATIONS

1000	Freq.	Pc	wer —	— Pre	amp	·DC	Power	RF
Model	MHz	Input	Output	NF-dB	Gain-dB	+Vdc	A	Conn.
0550G	50-54	10	400	.6	15	13.6	60	UHF
0552G	50-54	25	400	.6	15	13.6	55	UHF
1450G	144-148	. 10	400	.6	15	13.6	54	UHF
1452G	144-148	25	400	.6	15	13.6	50	UHF
2252G	220-225	25	220	.7	14	13.6	36	UHF
4450G	420-450	10	175	1.1	12	13.6	34	N
4452G	420-450	25	175	1,1	12	13.6	29	N

Models also available without GaAs FET preamp (delete G suffix on model #). All units cover full amateur band - specify 10 MHz bandwidth for 420-450 MHz amplifier. Continuous duty repeater amps also available.

Amplifier capabilities: 100-200 MHz, 225-400 MHz, 1-2 GHz, Military (28V), Commercial, etc. also available - consult factory.

#### DEALER ENQUIRIES WELCOME

1 Western Parade, West Street, Axminster, Devon, EX13 5NY.

Reg Ward & Co. Ltd.

СОМ

#### Telephone: Axminster (0297) 34918

	ı aesu	
FT1000	HF Transcarver	2995.00 (10.00)
FT787	HF Trensceiver	1599.00 (10.00)
FEX767(2)	2m Module (767)	179.00 (3.00)
FEX767(70)	70cm Module (767)	225.00 (3.00)
FEX767(8)	6m Module (767)	179.00 (3.00)
SP767	Speaker	69.96 (3.00)
FT747GX	Budget HF Transceiver	669.00 (10.00)
FT767GX	Mkii HF Trensceiver	969.00 (10.00)
FP700	20A P.S.U.	219.00 (4.00)
FC700	Manual ATU	149.00 (3.00)
FP767HD	Heavy Duty 2m P.S.U.	258.75 (4.00)
FAS14R	Remote Aerial Switch	80.00 (3.00)
FT 736	2/70cm 45/35W Bese Stn. SPECIAL PRICE	
FT4700	2m/70cm Dual Band FM Mobile S. PRICE	
FT280Mk()	Mkli Super 290 2m Multimode 2.5W	429.00 (5.00)
FT890MkII	Mkli 6m MiMode 2.5W	429.00 (5.00)
FT2311R	23cm FM Transceiver	475.00 (5.00)
FT211RH	2m 45W FM Mobile	309.00 (5.00)
FT212RH	New 2m 45W FM Mobile	349.00 (5.00)
YHA15	2m Helicel	B.50 (2.50)
YHA44D	70cm   wava	12.50 (2.50)
MMB15	Mobile Bracket	14.65 (2.50)
FT411	2m H/H Keyboard	225.00 (3.00)
FT811	70cm H/H Keyboard	239.00 (3.00)
FT470	2m/70cm Duel Band H/H (Body Only)	349.00 (3.00)
FT23R	2m Mini H/H	209.00 (3.00)
FT73R	70cm Mini H/H	229.00 (3.00)
FNB9	Niced Bettery Pack (23/73)	34.60 (2.50)
FNB10	Niced Bettery Pack (23/73)	34.60 (2.50)
FNB11	Niced Battery Pack (23/73)	87.86 (2.50)
NC18C	Charger (23/73)	17.71 (2.50)
SMC2B	Charger (23/73) 13A Plug	17.71 (2.50)
NC28	Charger (23/73)	17.71 (2.50)
NC29	Base Cherger (23/73) Car Adapt Charper (23/73)	69.00 (3.00)
PAB		24.16 (2.50)
MH12A2B	Speaker Mic Speaker Mic Ministure (23/73/727)	31.06 (2.50) 31.05 (2.50)
MH18A2B		
FRG9600M PA4C	60-960MHz Scenning RX Power Supply for 9600	509.00 (9.00) 29.00 (2.50)
	Charger	11.50 (2.50)
NÇBC PA3	Car Adeptor/Charger	21.85 (2.50)
YM24A	Speaker Mike	31.06 (2.60)
FRG8800	HF Receiver	649.00 (9.00)
FRV8800	Converter 118-175 for above	100.00 (3.00)
FRT7700	RX ATU	69.00 (3.00)
MH 188	Hand 600 Bpin mic	21.00 (3.00)
MD188	Desk 600 Spin mic	79.00 (3.00)
MF1A3B	Boom mobile mic	25.00 (3.00)
YH77	Lightweight phones	19.99 (3.00)
YH55	Pedded phones	19.99 (3.00)
YH1	L/weight Mobile H/set-Boom mic	28.75 (3.00)
S82	PTT Switch Box 290/790	22.00 (3.00)
SB10	PTT Switch Box 270/2700	22.00 (2.50)
FL2026	25W Linear	115.00 (3.00)
FL6020	6m 10W Linear	109.00 (3.00)

Antennas		
z RX Discons	24.95	(4.0
Hz Diecone	75.00	(4.0
3e HF Tribander	348.45	(B.0
4e HF Tribender	299.00	(8.0
HF Tribander	349.00	(8.0
obile	39.95	(3 D

VISA

Ext PSU 1735 50MHz multi-mode portable 50MHz multi-mode portable 2m 28W FM Mobile 2m New Mini Handheld New 2m 25W Base Sin 10.75E 70cm HiHeld 18 and Minister 2m 10cm 10W Milholdo 2m 70cm 10W Milholdo 2m 70cm 10W Milholdo 6m 50m Nz 15E 1300MHz Discone Ext Speaker DC 2m 10C Cable 1870/8711 FM Board (R70/R71) FM Board (R70/R71) World Clock. FM Board (R70/R71)
World Clock
Waterpoof Bag all com N/H
Deak Charger
Better/ Pack 6.4V (2/4E/D2/04E)
Barter/ Pack 10.8V
12V Charge Lade (9/31/F0/E)
DC/DC converter operate from 12V
NEW Mins speaker mic
Speaker/Mic Speaker/Mic Headset inc PTT/Vox unit 1022 + BP3 1032 + BP5 1,3kµ600µ 8P Bess Mic 150kHz-1300MHz RX

HF Transceiver
HF Transceiver
New HF Transceiver
New HF Transceiver
New HF Transceiver
100W ATU (75 1/745)
150W ATA (735)
50MHz multimode 2489.00 | 10.

797.00 | 10.

978.00 | 10.

978.00 | 10.

978.00 | 10.

978.00 | 10.

978.00 | 10.

978.00 | 10.

978.00 | 10.

978.00 | 10.

978.00 | 10.

978.00 | 10.

978.00 | 10.

978.00 | 10.

978.00 | 10.

978.00 | 10.

978.00 | 10.

978.00 | 10.

978.00 | 10.

978.00 | 10.

978.00 | 10.

978.00 | 10.

978.00 | 10.

978.00 | 10.

978.00 | 10.

978.00 | 10.

978.00 | 10.

978.00 | 10.

978.00 | 10.

978.00 | 10.

978.00 | 10.

978.00 | 10.

978.00 | 10.

978.00 | 10.

978.00 | 10.

978.00 | 10.

978.00 | 10.

978.00 | 10.

978.00 | 10.

978.00 | 10.

978.00 | 10.

978.00 | 10.

978.00 | 10.

978.00 | 10.

978.00 | 10.

978.00 | 10.

978.00 | 10.

978.00 | 10.

978.00 | 10.

978.00 | 10.

978.00 | 10.

978.00 | 10.

978.00 | 10.

978.00 | 10.

978.00 | 10.

978.00 | 10.

978.00 | 10.

978.00 | 10.

978.00 | 10.

978.00 | 10.

978.00 | 10.

978.00 | 10.

978.00 | 10.

978.00 | 10.

978.00 | 10.

978.00 | 10.

978.00 | 10.

978.00 | 10.

978.00 | 10.

978.00 | 10.

978.00 | 10.

978.00 | 10.

978.00 | 10.

978.00 | 10.

978.00 | 10.

978.00 | 10.

978.00 | 10.

978.00 | 10.

978.00 | 10.

978.00 | 10.

978.00 | 10.

978.00 | 10.

978.00 | 10.

978.00 | 10.

978.00 | 10.

978.00 | 10.

978.00 | 10.

978.00 | 10.

978.00 | 10.

978.00 | 10.

978.00 | 10.

978.00 | 10.

978.00 | 10.

978.00 | 10.

978.00 | 10.

978.00 | 10.

978.00 | 10.

978.00 | 10.

978.00 | 10.

978.00 | 10.

978.00 | 10.

978.00 | 10.

978.00 | 10.

978.00 | 10.

978.00 | 10.

978.00 | 10.

978.00 | 10.

978.00 | 10.

978.00 | 10.

978.00 | 10.

978.00 | 10.

978.00 | 10.

978.00 | 10.

978.00 | 10.

978.00 | 10.

978.00 | 10.

978.00 | 10.

978.00 | 10.

978.00 | 10.

978.00 | 10.

978.00 | 10.

978.00 | 10.

978.00 | 10.

978.00 | 10.

978.00 | 10.

978.00 | 10.

978.00 | 10.

978.00 | 10.

978.00 | 10.

978.00 | 10.

978.00 | 10.

978.00 | 10.

978.00 | 10.

978.00 | 10.

978.00 | 10.

978.00 | 10.

978.00 | 10.

978.00 | 10.

978.00 | 10.

978.00 | 10.

978.00 | 10.

978.00 | 10.

978.00 | 10.

978.00 | 10.

978.00 | 10.

978.00 | 10.

9

C W Keyers 42.76 (3.00) 49.89 (3.00) 28.35 (3.00) 28.95 (3.00) 28.95 (3.00) 25.49 (3.00) 99.95 (3.50) 89.96 (3.50) 37.00 (3.00) 32.78 (3.00) 35.00 (3.00)

STARMASTER Electronic Keyer Unit (No Paddle) Electronic Memory Keyer (No Paddle) Rotators

All Bend ATL/Tower in Matching Power Supp Matching Speaker 10/180 2kW Linear 2m H/Held 70cm H/Held 2m H/H 2m H/H Keyboerd 2m 25W M/M Mobile VHF/UHF Transceiver 6en Coverage HF/RX 118-174MHz Convent Gen Coverage HF/RX
118-174MHS Convertar (R20
General Coverage HF/RX
118-174MHS Convertar (R50
Zm/70cm FM Mobile
Zm/FM Mobi (R2000)

SWR/PWR Meters

HANSEN	4 4 4 4 4 4 4 4 4 4 4 4 4 4 4 4 4 4 4 4		
JD110	1.5-150MHz	18.50	(3.00)
017/8	3.5-150MHz	26.65	[4.00]
Yeesu Y560		93.15	13.00
Yaesu YS500	140-525MHz	81.65	(3.00)
Cornet CM420	140-150/430-450	36.00	(4.00)
Comet CD120	1.B-200MHz	75.00	(4.00)
Comet CD160	H1.6-60MHz	89.00	(4.00)
Comet CD270	D140-625MHz	78.00	(4.00)

Miscellaneous

2 Way SO239 Switch

SMCS 2N	2 way 'n' Skts Switch	.23.50	(3.00)	
Kenpro KP21N	2 way Switch 'n' Socket Deluxe	27.00	(3.00)	
T25	30W Dummy Load	11.25	(3.00)	
T100	100W Dummy load	49.00	(3,00)	
T200	200W Dummy load	65.00	(3.00)	
WAI	Wavemeter 120-450MHz	24.95	(2,50)	
PK232	Packet/RTTY Terminal	299.96	(3.00)	
Datong D70	Morse Tutor	63.40	(3.00)	
Dattong FL2	Audio Fitter	100.91	(3.00)	
Detong FL3	Audio Filter/Autonotch	145.51	(3.00)	
Detong ASP	Processor 4pin	93.15	(3.00)	
Datong ASP	Processor Spin	93.15	(3.00)	
Detong AD370	Active Antenna	77.62	(3.00)	
Datong PCI	General Coverage Converter	164.80	(3.00)	

Fibre Gless

OPEN TUES.-SAT. 9.00-5.30 (CLOSED MONDAYS) LUNCH 1-2pm

54.70 (4.00) 95.00 (4.00)

49.50 (4.00) 78.00 (4.00) 149.00 (6.00) 179.00 (6.00) 236.00 (6.00) 445.00 (6.00) 199.00 (6.00) 345.00 (6.00)

SMCS 2U

DELIVERY/INSURANCE PRICES IN BRACKETS (E&GE)

18.95 (3.00)



### D A T O N G ELECTRONICS LIMITED

Clayton Wood Close West Park Leeds LS16 60E Tel: 0532 744822

For products you can rely upon to give amazing results

For information on Active Antennas. RF Amplifiers. Converters. Audio Filters, the Morse Tutor and Speech Processors send or telephone for a free catalogue and selective data sheets as required.

All our products are designed and made in Britain. Orders can be despatched within 48 hours subject to availability.



Many Radio Amateurs and SWLs are puzzled.
JUST WHAT ARE ALL THOSE STRANGE SIGNALS YOU CAN HEAR BUT NOT IDENTIFY ON THE L.F. AND H.F. FREQUENCIES? A few of them, such as CW, RTTY, and Packet you'll know - but what about the many other signals?

Feiko Clockstraat 31, NL-9665 BB Oude Pekela, The Netherlands Tel: 010-31-5978-12327 Fax: 010-31-5978-12645 Please specify disk size 3.5" or 5.25" when ordering!

Hoka Electronics have the answer! There are some well known CW/RTTY decoders with limited facilities and high prices, complete with expensive PROMS for upgrading, etc., but then there is CODE 3 from Hoka Electronics! It's up to you to make your choice - but it will be easy once you know more about CODE 3! CODE 3 works on any IBM-compatible computer with MS-DOS having at least 640Kb of RAM. CODE 3 hardware includes a complete digital FSK Converter with built-in 230V a.c. power supply and RS232 cable, ready to use. You'll also get the best software ever made to decode all kinds of data transmissions. CODE 3 is the most sophisticated decoder available the best news of all is that it only costs £249 plus VAT! The following modes are included in the base-program (with the exact protocols).

- Packel Radio AX25, 50 to 1200 Baud
   Hell: Synchronous/asynchronous, all speeds
   Fax: Weather charts, photograhps with up to 16 grey scales at 60, 90, 120, 180, 240 rpm
   Morse: Automatic and Manual with speed
- ◆ Press DPA: F7b spec. 300Baud ASCII
- Wirtshaftdienst: F7b spec., 300 Baud ASCII
  Sport Information: F7b spec.,
  300 Baud ASCII
  FECA: FEC 100(A) ITA 2-P FEC Broadcast
  Autospec Bauer: ITA 2 including 3 modes
  Spread 11, 21 and 51
  SITOR A and B automatic

- Pol-ARQ Duplex ARQ Artrac ITA 2 TWINPLEX F7b-1 upto F7b-6 Duplex ARQ ASCII
- ASCII
  Baudot: ITA 2 plus all types of Bit
  Inversion, at any speed
- ARO: CCIR 476, CC1R 625 mode A
   FEC: Sel-FEC CCIR 625 476-4 mode
  B Sito Amtor
   ARO-S: ARO 1000S
   ARO-S: ARO 1000, RA 2-p Duplex
   ARO-E: ARO 1000, IRA 2-p Duplex

- ★ ARO-N: ITA 2 Duplex
   ★ ARO-E3: CCIR 519 ITA 3
   ★ ARO-6 5/6 character 90 and 98
   ★ TDM 242: CCIR 242 2/4 channels
   ★ TDM 342: CCIR 342 2/4 channels
   ★ FEC-S: FEC 1000 SITA 3

All modes in preset and variable user-defined speedrates and shifts. Three options are available to use with the CODE 3 and consist of:

- OSCILLOSCOPE, this facility displays the measured frequency versus time, including split-screen, storage and non-storage modes at £25.
- 2: PICCOLO MK VI (Everybody wants this facility, but it's only on offer from Hokal), the well-known multitone-mode
- 3: LONG-TIME AUTO-STORAGE in ASCII (up to several days) £25.

Plus many other special codes. Send for details, price on application.

ALL PRICES IN BRITISH POUNDS. Along with the many facilities listed, the analysis section of the CODE 3 offers you a wide choice of unique facilities such as: a built-in fow frequency spectrum-analyser for shift measurement and funing, plus precision spectrum-analyses for shift measurement and suning, plus precision spectrum-analyses (Speed Bit analysis, Speed Measurement, Character Analysis, Auto-correlation of MOD and RAW signal, bit Analysis. All these state-of-the-art features are included in CODE 3 to assist the experienced user. All options are available from the main menu, saving or loading to or from hard or floppy disk in bit form (no loss of unknown signals), hard copy with printer, on-screen tuning indicator and very easy to use Heip-files.

🖿 HOKA UK, 84 Church Street, Langford, Biggleswade, Beds SG18 9QA. Tel: (0462) 700644 🗖

#### "SRW KILOWATT LOUDENBOOM"

400 Watts output on all 9 H.F. bands. Internal mains P.S.U. Total Weight 6Kg. Only 14 wide, 10"deep and 5"high. Fits on MFI desk! Matches FT747 etc. Drive with any 50 to 100 watt output rig. RF or hardwire switching. The power gain of a beam, on all the bands. At least 2 's' points! Only £561 + VAT. For more details contact Steve Webb, G3TPW at:

#### S.R.W. COMMUNICATIONS Ltd.

Astrid House, The Green, Swinton, MALTON, North Yorkshire YO17 0SY Tel: (0653) 697513.

PLEASE MENTION PRACTICAL WIRELESS WHEN REPLYING TO ANY **ADVERTISEMENTS** THANK YOU

#### **SPECTRUM FAX** TRANSCEIVE OR RECEIVE ONLY

Our FAX programs now cater for the three popular line speeds, 60, 120 and 240 lines per minute. As always, received screens can be saved to tape, and/or sent to your printer.

Everything you need to receive FAX .....£40.00 Complete Transceive System ......£75.00

(Alternatively, we can still supply the 120 lines per minute only systems for £33 and £63 respectively)

We offer a generous trade in allowance to customers wishing to up-grade their systems. Ring or write for details.

Send large SAE (33p stamp) for details of all our products



Unit 45, Meadowmill Estate, Dixon Street, Kidderminster DY10 1HH Tel: (0562)753893

At the time of writing most of us are busy re-erecting antennas dropped in the face of gale warnings which didn't result in gales. Better that way than picking up the pieces, though!

#### **HF Bands**

Reports to
Paul Essery GW3KFE
287 Heol-y-Coleg, Vaynor, Newtown, Powys SY16 1RA

#### **Conditions**

Not bad, by and large. Obviously there is no lack of sunspots, the bad conditions occur when the geomagnetic influences go against us. So, on one day when the solar flux is X, conditions are fb and on another when the flux is also X, conditions are awful!

So, things being as they are, let's tour the bands and see what has been going on, with of course our thanks to all and sundry for inputs; your letters of course, The DX Magazine, DX News Sheet, The DX Bulletin of VP2ML, K1AR's Contest Calendar written for CQ Magazine, CARF's, The Canadian Amateur, and snippets whispered in the 'KFE ear by various kind folk. But of course, we can always use your information!

#### 1.8MHz

Now here is a band where everyone keeps quiet about their doings. Certainly there are several people who can look at scores of 200 or more countries confirmed both in Europe and elsewhere.

G2HKU writes from the Isle of Sheppey to note that the summer S-8 level of static seems at the time of his letter to be continuing, making life quite difficult; though to be sure he managed to complete contacts ons.s.b. with ON7BW and on c.w. with HB9ANJ. Ted says he can hear UA9s and UL7s, in-between bursts of static, so at least the activity is there.

The pity with this band is that for so many of the early post WWII years it carried the majority of the inter-G traffic thanks to the TVI problem, but nowadays there seems to be very little of this sort of thing happening.

#### 3.5MHz

First G2HKU, Ted mentions just the one c.w. contact on this band, that with LX/PA3EBT.

However, **GOKRJ** (Welling) has 25m of wire, end-fed, into which he puts some two watts of keyed r.f. During the month Eric made it out to GD3FXN for a new one at any power level, a two-way QRP contact with ON5AG, plus DH3IAT, DL2IAD, ON4AVA, GOCZD, GODLO, GOFTO, G3RJF, G3SES, G3ZJJ, G3YHO, G4OGF, G4UIQ, G4WZV and G8IB. c.w. of course.

Another one who uses low power is **GOHGA** (Stevenage), who puts her few watts into an 18.3m wire through a tuner arrangement. Angie found c.w. signals to work from G4RFS, G0DMN, Y3YLL, G2BB, G3IRW, G4SPY, Y21PO, PA3CCF and ON7EL.

Over the sea now, to **ON7PQ** (Kortrijk), yet again a c.w. operator. Pat found KX2A, W8JGU, KA8ZPF and ZM1AIZ.

GB4RSL was operated by the Royal Signals ARS at Llandudno Rally, and

operated on the 3.5, 7 and 14MHz bands. On 3.5 and 7MHz they found the band crammed with JOTA stations, says **GW4XKE** who reported; this in practice reduced the number of contacts made, so the number of old friends worked was a mite down. They had some help from **GM0EXN**, who came down to GW from his hideaway on Dunnet Head, up north of John O'Groats.

So, one wonders where the Phone ops on this band have got to?

#### 7MHz

To a large extent, the usefulness of this band, and indeed 3.5MHz too, depends on the calibre of both the station receiver and its operator. Those who tune across a wall of noise so seldom seem to think of inserting attenuation, or turning back the r.f. gain control, which would reveal all sorts of good things just waiting to be worked.

G2HKU mentions his c.w. contacts with HI8A, 4S7WP, W9XR and 6W1QB.

Angela at G0HGA manages to push 30 watts into her end-fed on this band, and at that level she made it on the key to NS8T, EA8VBP, TF1MM, W3NZ, K1ZZI, W10X, W4BQF, W3HVQ and the usual crop of European stations.

GM3JDR(Aukengill)suffered a 'corker' of a gale three weeks before he wrote, which resulted in various boats being wrecked all around the north coast of Scotland. Closer to home, Don's beam survived the gale, but next day when the winds had dropped to around 35kn, one half of the tribander reflector broke off close to the U-bolt, thanks as Don put it to "all the waggling up down and sideways"! However, all is not lost as the beast is repairable, so by the time of writing GM3JDR should be back in business. On 7MHz Don stuck to the key, and thus made entries in the log for JA4DND, JR1ATQ, JR1SSH, JA5RH, JA61EF, UA0ABB, RA0AA, UAOUBT, UAOQFC, UOAL, UJBJKK, CN2BB, VK8AV, TA7A/2, 4N90M, FK8GJ, VK3MR, YN1CC and 7Q7KG.

It's c.w. all the way (his favourite mode) for ON7PO, so Pat tackled this band to the tune of HIBA, ZL150A, 1A0KM, 8Q7JP, ZM1AIZ and GW3YDX/VP9.

#### **Events**

If you have a DXCC application in, you will be 'pleased' to know that they are, as at October 26, working on applications from mid-April! So, be patient.

Also with DXCC, I understand that decisions will be made soon on the 70, DL/Y2, and Penguin Is. I also understand the documentation is not only in, but accepted for the 70 effort; the problem is rather tougher, namely to decide which country it counts for!

Those useful beacons on 14.100MHz, set up by NCDXF now have added usages. After the second minute of the ten-minute sequence, W6WX/BCN in Stanford CA will QSY for a minute and then up to 28.200MHz for a minute. I understand that this is part of a plan to similarly deal with all the nine beacons in the world-wide NCDXF set-up.

The UBA contest this year was won by G5LP (c.w.) and GW4UZL (s.s.b.) congratulations! For 1991, due to the clash with the REF affair, it has been decided to split things up. The s.s.b. leg is January 26/ 27, and c.w. 23-24 February 1991 each to 1300GMT Saturday to 1300GMT Sunday. UBA have printed a little booklet which covers the Contest Rules, includes log and declaration sheets, gives some interesting breakdowns of past contests and also gives details of the 'European 1992 Community Award. We suggest you apply for a copy to: U8A HF CONTEST COMMITTEE, Galicia Jan ON6JG, Oude Gendarmeriestraat 62. B-3100 Heist op Den Berg, BELGIUM. This is also the address for logs, which are to be postmarked not later than 30 days after the event.

The Edgware club crew must be mightily amused to find, after years of their popular 'Straight Key Evening' sessions that the ARRL have re-invented the wheel by way of a Straight Key Night. Not a contest, just come on between noon and noon GMT December 29 and 30, about 60-80kHz up from the band-edges on 3.5, 7 and 14MHz and instead of RST use 'SKN' to alert others. Not a contest, so other chat quite acceptable. Report, mentioning 'Best Fist' and 'Most Interesting QSO', to ARRL SKN, 225 Main Street, Newington, CT 06111 by January 10.

G4ZZG mentions having a long chat with RB5FF, in which they discussed the problem of QSLing Russian stations, since Charles managed R-100-O. He was asking about the poor returns he has had on direct QSLs to Russian stations enclosing IRCs. Apparently, according to RB5FF, much of the incoming mail is opened by the time he gets it and only about one letter in ten is received with the contents intact. RB5FF now uses a DL station as his QSL Manager.

A letter which was delayed at the Poole office, thanks to an errant paperclip, came from **GOIAS** (Elkesley). Allan wrote in to say that the 707 stations had OSL information as follows: 707JM, operator Bill, via NK2T; 707RM, operator Ron, via K6KII; 707LA, operator Les, via Allan Hickman GOIAS, The Conifers, High Street, Elkesley, Retford Nottingham DN22 8AJ. Another station noted in the letter was 707JA, a Japanese operator only active with a wire dipole and 2W on 28MHz of whose QSL details Allan was unsure.

We received news of the TOPS Activity Contest, over December 1-2 just too late for inclusion; however, we can say that TOPS is a c.w. club founded as far back as 1946, and details are obtainable from Phil Evans GW8WJ, 2 Ffordd Ty Newydd, Prestatyn, Clywd, Wales LL19 8BP.

#### **WARC Bands**

After years of neglect these seem to be everyone's favourites nowadays! I've been making sporadic attempts to persuade something or other to load up on these bands! First ON7PQ, who offers KL7U, 4S7WP, G3WQV/4U on 10MHz, CT0B, JH1QDB/JDI, 7Q7JA, FK8FS, A35XK on 18MHz; and on 24MHz PA0GAM/STZ, V47MXX, FH5EJ, CR7CWT, 3B8CF, LX2PA, UM9MYN and 4K3BB.

G2HKU starts on 10MHz with KL7U and SV9ADH on 10MHz, with 18MHz being represented by YU3AG/MM of Rabat, N2DAN, VE7SR, K3DMG; that left 24MHz reserved for KC1RG.

A new reporter now - welcome aboard! In the shape of GW4WZN (Anglesey) who runs an FT102 into a three-element monobander on 18MHz plus a CB vertical conversion for 28MHz. On 18MHz this combo netted Tony C6AFW, ZS1VW, Z21CSS, 8P6CC, PY2WZ, lots of VKs and ZLs, VE2-3-6-7, W1-2-3-4-5-6-7, a bucketful of JAs and a long-path LU9DM.

The 10MHzc.w. from GM3JDR netted Don ZM7AMO, TI2PZ, NI6T, VK5LU, OH2AQ/OJO, JA3EMU, JA4MRL, JA0BWX, 7K1SPD, UA9CM, and SV9/ DL4EBN/P. Turning to 18MHz, he worked JH1QDB/JD1, VK4NL, KL7KJ, PV8ADI, 4X3BB, ZC4CZ, VE7SR, UA0FDD, 8R1J, HL1CG, UW9TB, YN1CC, NL7G, KH6US, K9EL/VS6, RVOYF, ZK1XK, UAOAU, V44KJ, VK6HD, EA9KD, VE6UM, HI8A, KP2A, 5B40G, PT7SY, VP2E/KT8Y, KE2FB/DU3, VE7SR, ZL1GQ, ZM1HV, 7K1SPD, YBOUSJ, J28HE, V63AN, JT1CO, 4K4QQ, ZL3GQ, VK2TB, FH5EJ and heaps of JAs. That left 24MHz, where Don tabled EA9KD, 3B8CF, TA2AO, VK4RF, ZL3GQ, VS6WU, ZL1HY, U0AG, VK4NJ, VK3VJ, UA9CF, CU2AR, ZL2ANT, VK2OI, VK5MD, YN/SM0OIG, SV9ADH, VK4SS, HL1CG, FH5EJ, AH3C, VK4NJ, KL7U, OA4ZV, 4K3ABB, 3B8FE, HI8A and another shoal of JAs. When a mike was applied, Don raked in 3D2AG, V73BN, UI8QU, PT7BZ, DU1KK, 3B8CF, 6W10J, CE3GEI, HL1CG, ZL1HY, VK6HD, VU2NUD, A92BE, CU1AC, ZL1GQ, VK5MV, PJ6/KV4AD and yet more JAs.

A late letter from G4ZZG (Mansfield) notes that he has a mini-beam on a homebrew telescopic mast. This normally sits at 5m, is generally used at 7m but is rarely taken up to the full height of 10m. In addition, there is a quarter wave antenna for 18MHz - the favourite band - on one gable end, and on the other a ground-plane with which to listen to what Charles describes as the 'two-metre drivel'! The GW3KFE piece on antennas recently provoked Charles into putting up an additional 7MHz dipole having one leg along the ridge and the other coming down towards the ground. What this demonstrated has been mentioned elsewhere in this piece, but as Charles says, at least one reader has been provoked into thinking about getting on other bands,

#### COMMUNICATION CENTRE OF THE NORTH

The largest range of communications equipment available in the North. Full range of receivers, transceivers, antennas, power supplies, meters. Ali tubing - wall brackets - rotators - insulators.

#### **FULL KENWOOD RANGE IN STOCK.**

BUTTERNUT		SCANNING RECEIVER RANGE	
HF2V 40-80M vertical	£142.00	AR300 Base Station	
20MRK 20M add on kit	£33.49	AR2002 Base Station	£487.0
HF6VX 6 band vertical	£167.00	AR950 Base Station	
TBR160S 160M add on kit	£53.99	AR900 Hand-Held	
HF5B Triband Mini Beam	£235.00	AR800 Hand-Held	
NEW R5 5 Band Vertical	£259.80	RS37S Airband Hand Held	
CUSHCRAFT		ICOM R7000 Base Station	
A3 3 element Triband	£339.00	R535 Airband Base Station	
A4 4 element Triband		WIN 108 Hand-Held Airband	
10-3CD 3 element 10m		AR1000 Hand-Held	£249.0
15-3CO 3 element 15m		SWR/POWER METERS	
20-3C2 3 element 20m		MFJ815 HF 2kW SWR/PWR	£57.3
AP8 8 band 25ft vertical	£181.00	SX200 1.8-200MHz	
AV5 5 band 25ft vertical		SX400 140-525MHz	
R5 5 Band vertical Antenna		W510 1.6-30MHz	£79.0
15 element 2 Boomer		DIAWA CN410M 35-150MHz	
ANTENNA TUNERS		DIAWA CN460M 140-450MHz	
Kenwood AT230	£200 00	NS660P 1.8-150MHz + PEP	
		KOYO-100 1.8-60MHz	
MFJ 982B 1.5kW Tuner		KOYO-200 1.8-200MHz	
MFJ 949C 300W Versatuner		KOYO-400 140-525MHz	£62.0
MFJ 9410 watt Basic		DUMMY LOADS	
MFJ 1601 Rendom Wire Tuner		MFT300 Watt D. load	£33.9
Kenwood AT250 Automatic Tuner		TenTec 300 Watt Dummy Load	
TEN TEC "254" 200 Watt Antenna Tuner		L20 20 Watt Dummy Load	
ET-1 300 Watt Antenna Tuner	£99.00	HF225 GENERAL COVERAGE RECEIVER	

A FULL RANGE OF RECEIVERS FOR AIR-BAND - MARINE - SHORT WAVE - AVAIL G5RV full size £18.50 half size £16.00. Full range of Antenna - NEW HIGH POWER GSRV ANTENNA £32.00

Accessories plus full range or VHF - UHF - HF mobile antennas

Full range of RSGB and ARRL pulications in stock. Exchanges welcome, Sencond hand lists daily. Send S.A.E. for details of any equipment. HP terms. Access/Barclaycard facilities. pen 6 days a week. 24 Hour Mail Order Service. Goods normally despatched by return of post. POSTAGE-CARRIAGE EXTRA AT COST.

**FULL TEN-TEC RANGE NOW AVAILABLE** "Paragon", "Corsair", "Omni V"

plus all accessories

Phone 0942-676790.

#### STEPHENS JAMES LTD.

47 WARRINGTON ROAD. **LEIGH, LANCS, WN7 3EA** 

SG-230

#### ARTUNER

HF ANTENNA COUPLER SSB, AM, CW & DATA **FAST - INTELLIGENT - ACCURATE OPERATES WITH ANY HF TRANSCEIVER** 

The Smartuner high technology coupler intelligently tunes any length antenna (8 to 80ft) in the HF band. The unit will operate with any HF transceiver within its specifications. The Smartuner switches 64 input and 32 output capacitance combinations plus 256 inductance combinations in a "pi" network resulting in over a half-million different ways to ensure a perfect match for the transceiver; and, it remembers the frequency and the tuning values and will re-select these values in less than 10 ms next time you transmit



Includes shipping to U.K.

- MICROPROCESSOR CONTROLLED
   1.8 TO 30 MHz RANGE
- NON-VOLATILE MEMORY
- WATERPROOF
- BITE INDICATOR • FOR MARINE, AVIATION, HAM AND PARA-MILITARY APPLICATIONS
- 10ms RETUNING TIME • 8 TO 80 FT ANTENNA (ALL Types)

• 10 TO 150W INPUT POWER

Visa and Mastercard/Access Accepted

DEALER ENQUIRIES ARE WELCOME

DELIVERY FROM STOCK

SGC Inc. SGC Building, 13737 S.E. 26th St. Bellevue, WA. 98005 USA P.O.Box 3526, 98009. Telex: 328834. Fax: (206) 746-6384 Tel: (206) 746-6310

#### **FAX AND WEATHER SATELLITES**

Full resolution charts and greyscale pictures from any SPECTRUM computer to a dot matrix printer. Basic system £40 plus interface for FAX £40 or WX SATS £59.

#### TX-3 RTTY CW ASCII TRANSCEIVE

The best software available with every feature you could want. Needs TIF1 or terminal unit. BBC-B/Master and CBM64 tape £20, disc £22 SPECTRUM tape £35, +3 disc £37 inc. adapter board. Also VIC20 RTTY/CW transceive program £20.

#### RX-4 RTTY CW SSTV AMTOR RECEIVE

4-mode performance, superb features and ease of use make this still a best-seller. Needs TIF1 interface. BBC-B/Master, CBM64 tape £25, disc £27. VIC20 tape £25. SPECTRUM tape £40, +3 disc £42 inc. adapter board (needs TIF1 also). Software-only version (input to EAR socket) tape £25, +3 disc £27.

TIF1 INTERFACE Designed for TX-3 and RX-4 software and only available with them. Kit £25 (assembled PCB + cables, connectors) or readymade, boxed with all connections £40.

#### **GX-2 FAX SSTV TRANSCEIVE**

Greyscale FAX and mono and colour SSTV on the BBC computer. Fantastic system. Reviews March 90 Amateur Radio and August 90 Ham Radio Today. Complete system of EPROM, interface, instructions, leads, only £99 or £119 with direct FAX printing option.

#### **RX-8 8 MODE RECEIVE**

Every possible feature and performance to receive FAX, HF & VHF PACKET, COLOUR SSTV, RTTY, CW, AMTOR, UoSAT and ASCII on any BBC computer. Reviews Oct 89 Ham Radio Today and March 90 Amateur Radio. Complete system of EPROM, interface, instructions, leads and demo cassette £259.

#### **APT-1 WEATER SATELLITE MODULE**

Enables all weather satellite signals to be displayed on any FAX system. £59. Version for our RX-8 system just plugs in and only £39 if ordered with RX-8.

BBC LOCATOR with UK, Europe, World maps £10, MORSE TUTOR £6, LOGBOOK £8, LOCATOR £7, RAE MATHS £9. For BBC, SPECTRUM, CBM64, VIC20, Electron. BBC, CBM64 programs available on disc at £2 extra.

Lots of information available about everything, please ask. Prices include VAT and p&p by return.

#### technical software (P.W.)

Fron, Upper Llandwrog, Caernarion LL54 7RF Tel: (0286) 881886.

VISA

Practical Wireless, January 1991

so I'm truly satisfied with my work! The 18MHz bookings this time incidentally included on c.w., VP5P, VE7SR, SV1CU, CY9CF, CN8VV, ZB2/WA6CDR, WB2KKI. W2FCC, K3DOL, UT5WX, U0AL and UV3EH, plus s.s.b. contacts with ED2NCE(a 'special' to commemorate 900 years of the town of Estella, QSLs via EA2CCG), JP5DX, 4K3BB (Novaya Zemlya), J37AJ, VK2IP, SP1MHV. OE6HPD, DJ3NC/P and RB5FF.

#### 28MHz

I never cease to be amazed at this band! Despite all the DX beacons audible a couple of evenings ago, there wasn't a solitary thing DX or otherwise audible anywhere else on the band!

Of course, the thing to do in such a case is to try a longish CQ - it's quite surprising what such a call will scare up.

ON7PQ mentions A43DX/A, V47NXX, K1EFI/VP9, 4K0ADS, BY5RA, ZD8CUE, V31SW, KH6IJ, JT1CO, CP8/DJ4SN, HI8A, TI7SS, 8Q7JP, GW3YDX/VP9 and 7Q7JA

Turning to G2HKU, he worked K7UOT (Utah), K7WK (Arizona), W7LR (Montana), JF5HVI and YV1AD. All c.w. - I suspect Ted's lost his mike!

GOHGA (Stevenage) has just ten watts

on this band, and to this she owes her c.w. contacts out to K4TP, WA8G, WA10IH, W7FID, KZ1H, WB3GOC, HD4EH, XM3AT, PT7NN, RM7M, RA3UU, UB5ZFQ, UA3WER, and of course the more local EUs like LZ, OH3SS and LA3FL.

GW4WZN mentions FR5CY, JAs, UL7QBB, XU8DX, CO2RX, CX1VP, CX4SB, K1-2-3-4-7 and VKs.

In the intervals of repairing his beam. GM3JDR did find time to come on 28MHz and raise TR8BY, 5H0QL, J28NU/P, A47RS, HL2DDK, BY7KT, BY5RA, VP5A, RL0PIJ and some JAs.

G4ZZG worked FY5FE, UA9KCJ, HK1HHK, YU3AG/MM off Mauretania, VK6WT, V47NXX, PY6XO, and VK2BJ.

#### 21MHz

Yours truly tripped over the RSGB contest on the evening of October 14, and in a half-hour managed a string of Europeans plus three W7 stations; just getting nicely into the swing of it when the telephone brought things to an abrupt halt!

G4ZZG tried the band out and managed CX8DR, a QRP signal from CX3EU and

Up there at GM3JDR the s.s.b. on this

band yielded him VK4BGG, HLOY, P29SC, UA0WV, HS0AC and JAs. His c.w. produced UZOALW, OHOBT, HZ1AB, ATOT, J8/FG5ED, ROAIM, ROAJB, ROARS, Y90ANT, VK3ELB, UZOQXU, 4KOADS, 3C1EA, JT1BR, WL7BUD, JT1CD and many JAs

GOHGA's ten watts managed to raise NU1W, KC4BEM, WD3S, K7QQ, UA9MD. UA9MCM, UA0AO, LY2BZ, 9H1GI, RY8B/ RB5BA and W1-2-3-4 in the contest.

Turning to G2HKU, we find Ted on the key to VE2BCB, 9H1GI, XM1RJ, CP6AA and HK3R0

Now we go over the water to ON7PQ, who raised BY5RSA, 7Z1AB, HR1LW, 3D2AG, 4K3BB, ZL150A, HL0B, A35XK and FR5AI/J.

#### 14MHz

Back-Scatter

VHF Up

Reports to

David Butler G4ASR

Yew Tree Cottage

Lower Maescoed, Herefordshire HR2 0HP

Firstly, GM3JDR who mentions c.w. contacts with OHOBT, R1SO (Solowki Is), UA9G/W7YS, 4K4QQ, VK1AAQ, JU750CS, JAOBWX, 4K2BDU, KC6EE, YV5BHI, JT1KAA, 7Q7RM, EX7M and the usual crop of JAs.

Her 20W on this band raised OH3BI,

LA7TQ, DL6ZBA, RB4GA and UB4FWW for GOHGA.

Now G2HKU, who offers RAO/UV3DA, ZC4HMS, HI8DMX, UL7LD, HC2TI and COSLY

GB4RSL at the Llandudno Rally managed to raise VK6NS, VK3CDR, OE6PN, CT5CRP and others on this band - on s.s.b. we assume.

That leaves ON7PQ to wind the story up with 4K4/EK0AK, ZL7TZ, FP/G3LMD, ZL150A, 8Q7JP, ZX8CW, A35XK and GW3YDX/VP9.

#### **Finale**

As I mentioned earlier, I really could do with more reports. Suddenly 'HF Bands' seems to have developed a bias in favour of c.w., so out you come you s.s.b. types, and tell us what you've worked!

Please send your news to me at the address at the head of the article, to reach me by 1 January 1991. Meantime, enjoy your Christmas and New Year, and may 1991 bring you all you wish yourselves!

COME ON YOU 'PHONE FANS - SEND YOUR REPORTS TO PAUL NOW!

#### Solar Data for October 1990

The quiet side of the sun was looking our way during the last week of September and in consequence there was very little solar input. This state continued through the first week of October, 10 quiet regions being reported on the sun's disc on October 7. The sunspot count moved slowly up from 169 on October 1 to 215 by the 7th. By contrast the two week period, October 8-19, saw some very disturbed conditions. On October 9, a magnetic storm commencing around midday, reached substorm level

This was the prelude to a number of sudden ionospheric disturbances which occurred over the next few days. Scottishtype auroral activity was noted on October 10-11, activity being most intense in the far north. The sunspot count rose during this period, peaking at 386 on October 15. Solar flux levels also rose, being measured at 179 units on October 8 and peaking at 232 units on October 15.

The geomagnetic A index see-sawed throughout the period, being 3 units on October 8, at a sub-storm level of 36 units on October 10, falling to 13 units by October 14 but back up to storm level of 32 units on October 15. The major storming on the 15th was possibly due to effects from several disappearing filaments.

With the quiet side of the sun having rotated around again, the two week period from October 20 through to the end of the month saw a decline in solar activity. The sunspot count dropped from the 220 mark on October 22 down to 97 by November 1

Solar flux levels dropped similarly, down to 152 units on October 28. The geomagnetic A index was quiet for this period, except for October 24 when a level of 22 units was recorded. There is now very little doubt that the peak of Cycle 22 has already been reached and it is unlikely that there will be solar activity of sufficient magnitude to change the cycle maximum from that of July 1989. If this is correct, and it certainly looks likely, then Cycle 22 will go on record as the shortest rise to solar

#### The 50MHz Band

maximum ever recorded

Despite a number of readers reporting that conditions were very poor during October, the band was in fact open for DX on more occasions than was realised. Snag was, of course, that these openings only occurred on isolated days and were fairly brief. It also meant that much monitoring of white noise had to be done to get the most out of the hand

In the November issue of PW, I wrote that the months of October and November were the most likely for an opening to Australia and, that if conditions were right, the band would be open around 0730-0930UTC. Fortunately this proved correct and I am pleased that a number of PW readers got in amongst the action. The initial sign that propagation exists to the far east is usually given by the reception of video signals around 49MHz. The first report I have of this was on October 7 when signals were heard in central Europe. It was 10 days later that the first UK station detected anything from Australia. Around 0900UTC on October 17, Geoff Brown GJ4ICD (JER) copied VK video signals on 46.172MHz. On October 18 at 0815UTC, OH2TI worked 4F3BAA, the new prefix for the Philippines and between 0900-0930UTC he heard and worked VK8ZLX (PG66). Around the same time, stations in Greece were working into Hawaii. By now the more observant stations in the UK had sat up and noticed what was happening and were ready and waiting the next day, October 19, for the DX. Between 0850-0903UTC, VK4BRG (QG48) worked a number of stations including G3ZSS, G3WOS, G4AHN, G6HKM and GJ4ICD. At the same time, Peter VK8ZLX had propagation into Holland and Sweden, working a number of stations. Nothing



Zone 29 Alice Springs PG66

RADIO HIS RST TIME MY RST 2 WAY QSL THE 0902 G4 ASR 50 5-3 Yes T Direct

Date 12 - 10 19 89 Txcvr Tc 575A

Antenna Sel. Amplifier (00 W SP RTTY F.M. AMTOR

PO Box 3242 Alice Springs C.W. E.M.E.. N.T. 0871 Australia 73 de OP

**PETER SUMNER** 

appeared to have been worked from the UK on October 20-21 but VK4FNQ contacted stations in DL, OZ, SM, SV and 9H on the 21st. Arne Nilsson SM7AED (J065) reports that he worked, between 0840-0940UTC, VK4ABW, VK4ALM(QG56), VK4FNQ, VK4FP (QH30), VK4JH (QH30), VK4VV (QH22), KG6UH/DU1 and KE0SC/ DU3 (PK04). Another opening to western Australia occurred on October 27 between 0925-1000UTC with PAOHIP hearing VK6JQ (PH12) and VK6YU (OF77). Stations in DL and G also worked the VK6's. This state continued through to the next morning with PAOHIP hearing VK6JQ from 0915-1115UTC and SM7CMV (J075) working KG6DH/DU1, KE0SC/DU3 and KJ6W0/ DU3 between 0950-1017UTC. Apparently, a few G stations managed to work into Australia around these times but I have not as yet received any confirmation of this Byron Fletcher G6HCV (SFD) reports a number of VK6 stations heard around 0958UTC on October 31. PA0HIP was a bit more specific mentioning that he worked VK6HK (OF78), VK6RO (OF77), VK6YU and VK6JQ, ali between 0925-1115UTC. Gareth Jones GW6ARL (GDD), using an FT-690R and 3-element Yagi, reports that he worked VK6TM and is now aiming for DXCC. 100 countries on 50MHz. Congratulations to all those stations that managed to work down under. I suspect that those of you that didn't are going to have to wait another 10 years or so for conditions to be right again. Arrange to have your holidays around October 2000. Don't say you haven't been warned!

The band was also good for DX in other directions apart from the far east. Eta Martyr GGHKM (ESX) found OH1LEU (KP01), OH6NRJ (KP32), OH8AXN (KP23) and SM2DME (J089) on September 30. An opening to southern Africa, on October 15, gave a QSO with ZSGWB. There was a minor aurora on October 20, resulting in a contact with GM0GEI (I077). A number of stations were heard on the 22nd, including OZ1ELF, TR8CA, ZSGWB, 3X1SG and 9H5AB. It was even better on October 23, with HC2FG, HC5K, TR8CA, V51E, ZSGAXT, ZSGSS, ZSGWB all heard and 9L1US worked for a new country and square.

Ted Collins G4UPS (DVN) passes on the news that N4EJW heard the GB3SIX beacon at 1127UTC on October 8 and that K1JRW was heard in the London area around midday but no QSOs resulted. Later in the day, at 1505UTC, Ted heard 9L1US working into G, DL, PA and SV. On October 9, he heard the CT0WW beacon at 1320UTC via Sp-Eand at 1500 UTC, V51E and V51 VHF. There was more Sp-E propagation on October 10, allowing contacts with CT1LN, OE6DGG and SM7CMV. The 15th was a good day, starting early at 0938UTC, by working SM7AED. The OZ7IGY beacon was heard at the same time. At 1222UTC, the ZS6WB keyer was heard for 20 minutes, followed by the V51VHF and 9L1US beacons. A few hours later A22BW, ZS6AXT, ZS6LN and ZS6WB were all pounding in with very strong signals. On October 21, Ted worked OZ1EIP and heard TU2EW, TU4DH, V51E, V51VHF, ZD8VHF and 3X1SG. It was very much the same on

the 22nd, with EA4CGN via crossband, V51E, ZS6WB and 3X1SG appearing in the log. Also heard were FY7THF, HC1FG, TRBCA, ZB0T, ZS6AXT and ZS9A.

At my QTH, the only sign of DX was via the southerly t.e.p. path to Africa. On October 1, between 1810-1835UTC, V51E was heard in beacon mode on 50.102MHz peaking 559. It was

heard again on October 15 at 1600UTC. At 1625UTC aguick c w exchange was made with ZS6LN (KG46) at a distance of 8950km. Signals were fairly weak, 539 bothways. One week later, on October 22, the V51E beacon was heard between 1600-1730UTC. In this case it appeared that Elayer propagation was linking into a t.e.p. path which existed to the south. At 1650UTC, ZB0T (IM76) was heard putting a very strong signal into the UK. The other Namibian beacon, V51VHF (JG87) on 50.018MHz was heard peaking 559 between 1716-1730UTC. It runs 50W into a ground plane antenna. The rare DXCC country, Walvis Bay, was heard at 1737UTC when ZS9A (JG77) popped up briefly on 50.111MHz. Listen out for this station when the V51 beacons are audible. He normally operates on c.w. A similar propagation path existed on October 31. From 1700UTC, many Italian stations were heard around 50.160MHz at S-9+. Between 1738-1815UTC, a number of African stations were heard including ZS50M (KG50), ZS6LN and Z23JO. Towards the end of the opening, around 1835UTC, a number of s.s.b. stations on Malta were copied, including 9H1AW. This latter station is better known as Alan Wright GW3LDH who was on holiday at the time.


Finally, to put us all firmly in our place, here is a sample of DX worked or heard by **GJ4ICD** during October, CT, DL, F, GM, I, LA, OE, OH, ON, OZ, PA, SM, SV, 9H, A22BW, CN2CW, FRSSIX, FY7THF, JABIE, HC2FG, PZ1AP, TR8CA, TU4DH, VK4BRG, V51SW, ZDBVHF, ZS6PJS, 3DA0BK, 3X1SG and 9L1US. It may not surprise you that Geoff notched up his 99th country, on October 28at 1137UTC, by working CN2CW via Sp-E.

#### The 70MHz Band

Tropo conditions on this band during October were pretty dismal. Even the c.w. contest on the 21st failed to generate much activity.

At my QTH, the four hour c.w. event only produced 25 contacts. Unfortunately, 20 of those QSOs were made in the first two hours, leaving ample time to work the other five stations! The only portable stations heard out on the hills were EI9FK/P and GM4ZUK/P.

Colin Redwood G6MXL(DOR) found



conditions during the 70MHz Trophy contest on August 16 to be excellent. He worked G1SWH (MCH), GM4UJS/P (DGL) and GM8TFI/P (SCD) for new counties.

Martin
Andrews
GM6VXB (GRN)
reports that he is
the only fixed
station operating
from IO97 square.
He operates on all
modes with an

FT101B, transverter and amplifier into a 6element Yagi. Being located in a northerly latitude, visible auroras are quite common but they do not often result in radio propagation. However, when work loads permit, and conditions are right, he can often be found via this mode.

Another station operating from a rare locator is **Robert lbbotson GDDVY**. He is located in J003 (LCN) and despite being situated very close to sea level, is capable of putting out a very good signal.

Gordon Smith GW6TEO (DFD) in locator IO71, is a new station on the band, making his first QSO on November 11. He is using an IC290E into a Microwave Modules transverter and a BNOS amplifier giving about 80W into a 4-element Yagi at 10m above ground level.

Dave Hilton-Jones G4YTL (OFE) has been active on the band for some years with 25W from a home-brew transceiver into a 3-element Yagi. Very recently he completed a 4CX250B amplifier and replaced his old antenna with a 4-element Yagi.

QSB, the Four Metre Newsletter edited by G4WND, mentions a number of stations active on the f.m. mode. Andy Dunham G60HM (CBE) uses a Pye Westminster and HB9CV antenna and although his QTH is badly shielded to the south he still manages to work many locals including G0CFD, G0FHM, G1PSO, G6PSE, G8GIN and G8SAN.

A few miles further south, Clive Asquith G4ENB (BFD) reports much f.m. activity from the Dunstable and Luton area. The Dunstable Downs Radio Club now has over a dozen members running mainly modified Westminsters but also the odd Europa and Whitehall p.m.r. rig.

In 1986, Jerry Russell G4SEU founded the idea of promoting activity on 70MHz by having 13 different stations throughout the UK operating the special event callsign G84MTR, each for a 28 day period. In 1991 the same idea will be resurrected with the help of Roger Banks G4WND. Permission has again been granted by the RSGB for GB4MTR to be operated by 13 different stations, all of whom will have multiband capability to enhance the promotion of 70MHz on other frequencies. A special QSL card will be produced and an award scheme will operate with a certificate available to

successful applicants. The first station to operate GB4MTR, from January 1-28, will be G4WND (SFD) located in Tamworth. I will give further information in next month's column regarding the rules of the award scheme.

#### The 144MHz Band

The autumnal tropo season came and went with hardly a whisper of DX. There were a number of minor openings during October, mainly restricted to stations located close to coastal paths. Oh well, maybe next year!

On October 11, stations in south-east England were able to work into Eastern German and Czechoslovakia via tropo. A duct also existed over the top of the UK allowing EIGGF (Co Wexford) to work a number of stations also in DL and OK G8PYP, located on the south coast, worked DD2VA and DB8KJ whilst over in Essex, G6HKM found DB3TH/P, DC6HQ/P, DD1UA, DD4VK, DH3IAD, DK9WB, DL4EAU/P. DL8OAR, FC1GWT, FC10ET, LX1RR and OK1FFV/P (JN69). In the GDR contest, at the beginning of October, Ela worked Y25JI/P and Y46Cl/P, both in locator JO51. She also made contact with DL5UZ (JN49) giving him his first contact with the UK.

Graham Peyman GOKON (DOR) has written for the first time to the column, detailing contacts made on the band over the summer period. Using a Trio 9130 giving 25W into a 15-element Yagi, four Sp-E contacts were made in 1990 including EA6PS (JM19) and EA7PZ (IM67). Being located on the south coast. Graham is able to take advantage of tropp paths that exist frequently to Spain. On August 4-5 he worked EA1WZ (IN53), EA1CJT/P (IN63), EA2BFM/P (IN81), EA2BWA/P (IN93) and EB1CFK (IN73). A rare wet square, EA2AWD/MM in IN74, was worked on August 12. The QSO had started on tropo but floundered because of QSB but thanks to a large meteor burst, from the Perseids shower, was quickly completed.

Graham mentions that his main mode of operation is c.w. and that he wishes more operators would use the mode for local QSOs instead of using it just for DX chasing.

Derrick Dance GM4CXP (BDS) prefers, however, to use the mode mainly for DXing. On the other hand, it is possible that stations in the far flung north don't have many locals to talk to anyway. Whatever way you look at it, the use of c.w. should be encouraged on the v.h.f. hands

Ron Wilson G4NZU (NOT) certainly agrees with this but is worried at the apparent lack of activity with the mode. He looked back at his old log books to find the date on which his 100th c.w. station was worked each year. During the years 1985-1988, the 100 was reached by early or middle March. In 1989, this had slipped to early May and in 1990 it was pushed back to the end of June. It is difficult to base statistics on this method but the trend may be correct. I would like to know what type of propagation mode Ron made most of his

#### Annual v.h.f./u.h.f. table January to December 1990

QSOs by. If a good aurora occurred on January 1, I might possibly work 100+c.w. stations on the first day of the year. Perhaps c.w. activity is proportional to the sunspot cycle?

A hastily scribbled note was received from **Ian Wright GW1MVL** (CWD). Something about getting married and moving QTH! Before the big day he found time to work FC1ARR (IN98), GJ3XBY/P, GM6LJE and GW4GFX/P, all during the September IARU contest.

Gary Nicholas GW7EVG (CWD) has been going through a painful learning curve recently. The red lead should really have gone to the positive terminal! So his 144MHz score for 1990 remains static at 37 counties and 6 countries. That is, until the IC202 comes back from the menders!

The first leg of the annual ARRL e.m.e. contest was held over the weekend of October 13-14. I tried listening with a single 18-element Yagi on a 10m boom, fixed horizontally. This size of Yagi allowed me to copy signals off the moon for just under two hours, but with moonrise occurring around 3am, I was only inclined to try listening during both moonset periods. On October 13, at 1329UTC, a QSO was made with W5UN, the moon being at 16° above the horizon. The next moonset period, on October 14, found W5UN, AF9Y, WA1JXN/ 7 and SM2CEW, the latter station being worked at 1348UTC, again when the moon was at 16° elevation.

GJ4ICD was also using a single Yagi, a 19-element in his case. Around 1400UTC on October 13, Geoff worked W5UN and heard I2FAK, OH7PI and ON7RB.

In last month's PW, I reported that **David Law GOLBK** (YSS) had not, as yet, been able to work OZ1HNE, a two Yagi station. During the contest on October 13, Dave succeeded in working him in 22 minutes. Other contacts made with the four9-element Yagi array included DL8DAT, 12FAK, OZ4MM, SM2CEW, SM5FRH and W5UN. A total of 20 others stations were heard on random. Prior to the contest, on October 6-7, Dave worked DL5MAE, 11TXD, N5BLZ and VE7BQH.

#### The 430MHz Band

As with the lower v.h.f. bands, tropo conditions have been virtually non-existent. Even the u.h.f./s.h.f. contest on October 6-7 failed to find much support from the UK.

GJ4ICD didn't hear any UK stations on 430MHz during the contest but mentions that over 20 French stations were worked as far away as the Spanish border. Contacts were made with stations in IN93, 94, 97, 98, JN05, 06, 09 and JN28 but nothing from the east or north.

G6MXL reports that PE0MAR/P was the highlight of the contest, so conditions must have been very poor indeed.

G6HKM took part in the cumulative contest on October 17 but tropo conditions were rock bottom. Best DX during October was FD1JRX (JN25).

Rik Royall G8ESB (YSN) mentions that he has skeds, most weekday evenings at 7pm local time, with G6JQV (DYS) and GM0DNH (TYS). They call initially on

Station		VIHz Countries	70MH Counties	lz Countries	144M Counties	Hz Countries	430Mi Counties	_	1296M Counties		Points
G1SWH	46	33	54	7	85	20	45	8	15	5	317
G6HKM	53	37			65	23	34	13	28	11	264
GOIMG	49	31	44	4	52	13	32	4		_	229
G4ASR	27	36	59	8	55	31					216
G6MXL	14	22	26	5	41	9	24	8	13	4	166
GONFH	40	20	21	3	48	9	11	2	2	2	158
GOFYD	20	24	1	1	75	20	11	4		_	156
G8PYP	27	31	2	1	49	18	21	6			155
GD4XTT	31	18			73	17	10	4		_	153
G8ESB	9	5	18	3	48	7	36	5	15	4	150
GOEVT	21	23		-	36	14	5	1		-	100
GW4HBK	2	12	39	7			29	4			93
GM4CXP	9	6	7	3	53	13				_	91
G4ZTR	_	_	_	_	59	19	_	_	_		78
GW1MVL	2	2			43	10	11	2	_	_	70
G7CLY	_	_	_	_	60	9	_	_	_	_	69
G4SEU			62	6	_	_	_	_	_		68
GW7EVG			_	_	37	6	_	_	_	_	43
G7CFK	18	12									30
GM1ZVJ	1	9			2	1					13

432.200MHz, moving to 432.210MHz when contact has been established. Anyone is welcome to call in.

Ian White G3SEK (OFE) reports that he has shut down his 430MHz e.m.e. station for the winter, while he replaces the entire antenna system. He would have preferred to have replaced his old 8 Yagi array with something like a 6m dish but thinks it wouldn't suit his neighbours who have become acclimatised to Yagis. The new system will consist of 16 Yagis, rear mounted and able to rotate in polarisation to overcome the cross-polarisation problems that arise from Faraday rotation and inter-continental longitude differences. lan was fortunate to have attended the International 430MHz & Above EME Conference' in Trenton, New Jersey, last August in which the opportunity was taken to review e.m.e. procedures. As a consequence the operating procedures for 430MHz and up have been changed, particularly necessary now that more DXpedition stations are starting to include 430MHz e.m.e. in their plans. Copies of these procedures are available from myself on receipt of an s.a.e.

#### The Microwave Bands

Conditions on the 1296MHz band were quite good on September 28 allowing **G6HKM** to have QSOs with GUBIRF, ON4ABJ (JO21) and PA3DYS (JO21) who had only 200mW. The tropo opening, on October 11, which caused good propagation on the 144MHz band also extended up to 1296MHz giving contacts for Ela with DC6HQ/P and DF6IY, both in JN48. **John Hunter G3IMV** (BKS) worked several DL stations on 1296MHz during this opening, many over 600km.

#### Annual c.w. ladder

		Band	(MHz)		
Station	50	70	144	430	Points
G4ASR	59	31	170	_	260
G40UT		48	138	_	186
G4NZU	18	5	159	_	182
GDOELY	12	-	144		156
GM4CXP	11	7	78	-	96
GOFYD	31		62	1	94
GODJA	17	1	10		27
GW4VVX	3	1	9	l —	12

Number of different stations worked since 1 January 1990

#### **VHF News**

#### Stewart Howarth GM0GTU/MM sent in a report from the Drill Rig Ocean

Victory located in the northern area of the North Sea, Because of the nature of the work he is unable to be specific about when he is on board but is hopeful that his contract will continue through this winter. Accommodation space is limited on the drill rig and there are problems concerning the siting of antennas and electrical interference this may cause. Apart from that, Stewart is active on both 144MHz and 430MHz whenever he can find free time. He is able to work into southern Norway or eastern Scotland at any time on tropo and can even access the R0 repeater GB3SS. Most of his DX contacts have been made on c.w. via aurora. His only complaint is the bad manners from operators during these openings. Several QSOs have been lost because of other stations calling, particularly those who ignore 'KN' sent at the end of each over. Stewart thinks he could work two to three times as many stations if everyone waits for each contact to be fully completed. He is determined not to disappoint anyone by having the QSO cut short by bad mannered operators. I think we'll agree with that.

#### **Dxpedition Update**

Jan-Martin LASAK passes on the news that QSL cards for his expeditions to J037 and J038 will soon be confirmed. Over 500 cards have been waiting to be processed since 1987

#### **Beacon and Repeater News**

Since suffering from storm damage in early 1990, the Belgian beacon ON4VHF on 144.984MHz has been operating at a power level of only 200mW. It has recently been taken out of service for general updating but will be back using microprocessor control together with other beacons on 430, 1296 and 2320MHz.

For some time there has only been one v.h.f. beacon in Poland, SP9VHF on 144.900MHz. SP5CCC passes on the news that in December 1990 four more beacons became operational. These are SP5VHF on 144.872MHz and SP5UHF on 432.872MHz, both located in K002PC and similar units located in K011GF, SP8VHF on 144.922MHz

#### Deadlines

Please send your letters to reach me by the end of December. I always write up the column in the first few days of the following month. Don't forget that I can also receive messages via packet radio at my mailbox GB7TCM

Photographs of your shack, antennas or any v.h.f. activity are especially welcome. Other pictorial items such as QSL cards, awards, certificates, etc., are also required.

and SP8UHF on 432.922MHz. They all run under 5W into crossed dipoles.

The v.h.f. repeater GB3BI, operating on channel R5 is off the air for a system overhaul. Contact GM4UMA for further details.

Four u.h.f. repeater units, GB3GR near Grantham on RB11, GB3NN in Wells on RB2, GB3OS in Stourbridge on RB2 and GB3YL in Lowestoft on RB14, are now back on the air.

The 1.3GHz f.m. TV repeater GB3GT on RT2 is off the air for maintenance. More details can be obtained from GM0GIB.

The Cambridge packet repeater GB7PX now has a 1.3GHz port. This should speed up the linking to other nodes. Another new 1.3GHz linking station is GB7AM located in Islington, Devon.

#### **Meteor Showers**

The following data, concerning meteor showers occurring in January, will help you determine in which direction to beam at specific times and when the shower is below the horizon.

The Quadrantids meteor shower will be encountered between January 2-6 peaking sharply on Friday 4th. Between 0000-0400UTC beam south-east or northwest, 0400 to 0600UTC beam north or south, 0700 to 1000UTC beam east or west, 1200 to 1700UTC beam north-east or south-west. The shower radiant is low between the hours of 1700-0000UTC and is therefore not usable for meteor scatter. I have always found this shower to be particularly good to Scandinavia in mid afternoon.

#### **QRZ Contest!**

Additions have been made to the monthly Nordic activity contest to reflect the introduction of the 50MHz band throughout Eurone

In addition, changes have been made to the days on which these activity periods are held. The band sections will now run as follows: 144MHz on the first Tuesday of each month, 430MHz on the second Tuesday, Microwaves on the third Tuesday and 50MHz on the fourth Tuesday of the month. All sections will run from 1800-2200UFC during the winter and 1700-2100UTC during the summer. Contacts must be made with stations located in Denmark, Finland, Norway or Sweden. Monthly and yearly results are available, the yearly winner from each European country being awarded a contest Diploma. The full set of rules can be obtained from myself on receipt of an s.a.e.

Dates for the first of the Scandinavian activity contests in 1991 are as follows: 144MHz activity on January 1, 430MHz on January 8, Microwaves on January 15 and 50MHz activity on January 22.

If fast or slow scan television is your game, you should tune in to the first of the BATC Winter Cumulatives being held on January 3 and January 11. Each session lasts from 1900-2400UTC and is held on any band for which these modes are allowed.

#### **Broadcast Round-up**

Reports to Peter Shore via the PW Editorial Office

At the time of writing, the Gulf Crisis had subsided into continuing rhetoric by President Saddam and the Western powers, whilst on the international radio front, a war of frequencies has broken out. Several frequencies used by Iraqi Radio (both from Iraq and the transmitters in Kuwait annexed by Iraqi) have been jumped on by other Arab broadcasters who are attempting almost, one might think, to jam Iraq. Some details appear in the African and Middle Eastern news section.

Jamming of BBC Arabic language transmissions by Iraq ended during October, and the additional frequencies given to the Arabic service were taken off during November.

BBC World Service celebrated two victories in November - the Czech authorities agreed to allow World Service programmes to be broadcast on transmitters within Czechoslovakia and BBC World Service in English, Czech and Slovak, together with English by Radio, will be available to listeners who will no longer have to rely on short wave.

The Chancellor's autumn statement brought good cheer, with the news that funding for the next three years is to be increased by around 6% in real terms. The increase in the Grant-in-Aid, provided from the coffers of the Foreign and Commonwealth Office, will allowincreased investment in news and current affairs areas, in particular enabling increased news coverage for Eastern Europe and parts of the Far East. In addition, the construction of a new relay station in Thailand has been authorised and will commence in the next two years at a cost of around £20 million.

Interestingly the Dutch government announced the preceding week that it was not prepared to meet the cost of a joint BBC/Radio Netherlands station in Thailand. Radio Netherlands plans to lobby the government to reverse the decision, and will no doubt be aided by the British decision. The World Service station is planned to have two senders, but this would be increased in the event of Radio Netherlands joining the project.

In the Pacific KVOH, a religious station operated by the High Adventure Ministries, which currently operates from California principally directed to Cuba, announced plans to build a transmitting site on Guam. This would broadcast Mandarin and Cantonese to Asia, with Japanese and Korean added later. It is expected that the new site will operate with the callsign KHVN.

Radio Netherlands is to introduce more single side-band transmissions in its schedules, the station announced during November. With new transmitters in place on Bonaire, s.s.b. tests will start in the new year to evaluate the performance of the new senders. In an interview on Media Network the head of the station's frequency bureau, Jan Willem Drexhage, cited the Final Acts of the World Administrative Radio Conference (WARC) for HFBC (high

frequency broadcasting) in 1987 which resolved that all d.s.h. transmissions should cease at the end of 2015, subject to the review of a future WARC. The problem is that most of the world's short wave listeners do not have receivers capable of s.s.b. reception, and many short wave broadcast transmitters are not capable of s.s.b. transmissions. It is a chicken and egg situation to a certain extent, with broadcasters unwilling to change to s.s.b. whilst only a tiny proportion of listeners possess suitable receivers, and manufacturers not prepared to invest in the production of chean's s.h. receivers until broadcasters start using the mode.

The Soviet Union has made further reductions in its language services, and the October Revolution parade in Moscow. usually a good indication of what the station is up to, suffering from vastly reduced coverage on all networks. Radio Moscow's Russian World Service joined the domestic Mayak service only briefly for the event on November 7, and no live relays were heard on any foreign language service, including English. Meanwhile Polish from Moscow has been reduced by half, and Mongolian Radio relays of Radio Moscow's Mongolian service have been cut to just 30 minutes. It is interesting to note that whilst Moscow has systematically reduced many of its language services in terms of number of hours broadcast, its overall position in terms of daily frequency hours has remained fairly static. Emphasis has been placed on English, with more than a third of all frequency hours devoted to Radio. Moscow's English World Service.

#### European Stations All times UTC(=GMT)

English from Radio Austria at 0730 appears to have moved from 0730 to 0530, with the weekend 1030 to Australasia disappearing all together. The 1630 English to Africa broadcast has been retimed to 1730, with frequency changes from 21.49 and 11.78MHz both replaced by 12.01 and 6.155MHz.

Radio Finland's present schedule of English programmes is now:

0000-0025 on 11.755, 9.645MHz, 963, 558 & 252kHz

0730-0745 on 11.755, 9.56, 6.12MHz,

963, 558 & 252kHz 0900-0930 on 21.55 & 17.80MHz 0930-0955 on 17.80(ush) & 15.245MHz

0930-0955 on 17.80 (usb) & 15.245MHz 1150-1215 on 21.55 & 15.40MHz (Mon-Fri only)

1400-1425 on 21.55 & 15.40MHz (to 1445 on Sunday)

1500-1530 on 15.185, 11.85, 11.755, 9.64, 6.12MHz, 963, 558 & 252kHz

1930-1955 on 11.755, 9.55, 6.12MHz, 963, 558 & 252kHz

2200-2225 on 11.755, 6.12MHz, 963, 558 & 252kHz

Radio France international now runs two French services, noted as RFI1 and RFI2 at some times of the day, notably 0530, 0600, 1230 and 1800. RFI2 can be heard on the regular European frequency of 6.175MHz for all but the first two hypadrasts.

The early morning English bulletin has now been dropped, but English continues at:

1230-1300 on 21.645, 21.635, 17.65, 15.195, 15.155, 11.67 & 9.805MHz 1400-1500 on 21.77 & 7.125MHz 1600-1700 on 17.85, 17.845, 17.795, 17.62, 15.36, 12.015, 11.705 & 6.175MHz

Radio Norway International has halfhour English broadcasts on Saturday and Sunday:

1200 on 25.73 & 21.695MHz 1300 on 9.59 & 9.585MHz 1600 on 21.73 & 15.225MHz 1700 on 17.76 & 9.655MHz 1800 on 15.31MHz 1900 on 21.705, 17.73 & 15.22MHz 2100 on 11.85 & 7.21MHz 0100 on 11.925 & 9.615MHz 0200 on 11.925 & 9.615MHz

Radio Sweden has some bad news for followers of its regular communications magazine, Sweden Calling DXers. In November, the programme was cut from its weekly slot and given just two placings a month on the first and third Tuesdays. In addition the programme is now shorter, and will concentrate on Nordic media news. English to Europe is now:

1800 on 11.90, 9.655, 6065 & 1.179MHz 1930 on 7.265 & 6.065MHz 2200 on 6.065 & 1.179MHz 2330 on 1.179MHz 0100 on 1.179MHz

English programmes from that occasional broadcaster, the Red Cross Broadcasting Service based in Geneva are lined up for:

0310-0327 on 1, 4, 29 Jan; 1, 29 Feb; 1 Mar on 12.035, 9.885, 9.65 & 6.135MHz 0740-0757 on 31 Dec, 3, 28, 31 Jan; 25, 28 Feb on 21.695, 17.67, 13.685 & 9.56MHz 1040-1057 (dates as for 0740 transmission) on 21.77, 17.83, 15.57, 13.635 & 7.48MHz (China)

1100-1240 on 30 Dec; 27 Jan; 24 Feb on 7.21MHz

1310-1327 (dates as for 0740 transmission) on 21.695, 17.83, 15.57 & 13.635MHz

1700-1840 on 31 Dec, 28 Jan, 25 Feb on 7.21MHz

1710-1727 on same dates on 21.77, 17.83, 15.525, 11.955 & 9.885MHz

RCBS broadcasts on 7.21MHz during

the day suffer from QRM in Europe from BBC World Service transmissions which use the same frequency.

Vatican Radio has dropped the frequency of 7.25MHz for English at 1445-1500. The programme is now heard on 11.74, 9.645 and 6.248MHz. At 2050-2110, English is heard on 7.25 and 6.248MHz. At 0600 the transmission remains on 6.248 and 6.185MHz. The medium wave channel of 1.53MHz remains in parallel for all European programmes.

Radio Vilnius from November has been broadcasting at 2230 on 9.675, 6.10, 1.557MHz and 666kHz and at 2300 on 17.69, 17.665, 15.18, 11.79, 11.67 and 6.10MHz

Radio Yugoslavia transmits in English to Europe:

1930-2000 on 17.84, 15.165, 7.165 & 6.165MHz

2200-2245 on 15.165, 6.10 & 5.955MHz

#### Middle East and African Stations

Iraq's Voice of Peace has been using 21.675MHz from 1000 until 1200, 11.99 and 6.055MHz between 1600 and 1800 and at 2000 until 2200 is on 21.675MHz.

The Riyadh General Service from Saudi Arabia has been noted on 11.99MHz, a Radio Kuwait frequency used to carry Radio Baghdad since the invasion of the Emirate.

Roy Merrall, a regular correspondent to this column, sent the Radio RSA vernacular schedule which was effective to the end of December (this column was written during November!) I've included it as some frequencies will doubtless be valid beyond the New Year.

0400-0700 French on 15.22, 15.365 & 17.745MHz

0430-0530 Portuguese on 5.96 & 7.23MHz

0900-1000 Tsong (Sat/Sun only) on 9.585MHz

1400-1700 Swahili on 15.365MHz 1500-1800 Lozi on 11.90MHz

1600-1800 Chi-chewa on 5.96MHz 1800-1900 Portuguese on 7,23MHz

1800-2000 French on 15.365 & 17.745MHz

1900-2100 Portuguese on 11.95 & 15.22MHz

Roy says that the Lozi and Chi-chewa have been heard regularly after 1700, whilst Chi-chewa particularly has been giving good reception with RSA idents, sometimes in English. There is adjacent channel QRM from Radio Netherlands between 1630 and 1725 and VoA in Albanian, but after 1725 there is usually no trouble in identifying the station.

Roy goes on to say that the station OSLs quite quickly, but that he does include an IRC (international reply coupon) to oil the wheels

I wonder whether the station will hire out spare capacity at its transmitters before

TICDS broadcasts on 7.2 fiving during

For the very latest Broadcast News you can ring RadioLine (compiled by Short Wave Magazine) on 0898 654676.

Calls charged at 33p per minute off peak, 44p per minute all other times.

too long - regular listeners will recall that Radio RSA had an extensive overseas service until some months ago which was disbanded to allow the station's limited resources to be concentrated on African coverage.

#### **Asian and Pacific Stations**

Comments from Roy on Radio Australia who takes issue with the station's current schedule and the English transmission on 13.605MHz from 2200 until 0100. In fact, Roy observes, this seems to be a Chinese version of Oz by Radio, heard very clearly. There's also a clearly heard Oriental language service on 13.705MHz from 2300 to just before 0000 - unidentified so far!

KSDA the Adventist World Radio station on Guam is now in English at 2300 and 0000 on 15.61MHz, a move from 15.125MHz.

Radio Korea transmits from Seoul, in the southern part of the divided country, to Europe in English at 0800 on 13.67 and 7.555MHz; at 1800 on 15.575MHz and at 2030 on 15.575 and 6.48MHz.

Radio New Zealand is using 9.695MHz from 0900 until beyond 1500, with 9.855MHz also heard during the morning.

The Sri Lanka Broadcasting Corporation, SLBC, noted on 15.12MHz by Roy Merrall with 9.72MHz in parallel.

#### The Americas

Radio Nacional da Amazonia from Brazil is noted well in Europe on 15.445MHz.

Radio Canada International's media programme the SWL Digest is now heard to Africa on Sundays at 1835 on 17.82, 15.26 and 13.67MHz and to Europe, also on Sunday, at 2135 on 17.875 and 15.325MHz.

WCSN in Boston has English during the European day:

0600-1000 on 9.84MHz 1000-1200 on 13.595 (Sat/Sun only) on 13.76, 9.495 & 9.455MHz (to America)

1200-1400 on 21.70 (Sat/Sun only) on 13.625 & 9.53MHz (to America) 1600-2000 on 21.64MHz (Africa)

1800-2000 on 13.625 & 11.65MHz 2000-2200 on 17.555, 15.61 & 13.77MHz

2200-2400 on 17.555 & 9.465MHz

WWCR, Worldwide Christian Radio based in Nashville has been heard with German at 2300 for thirty minutes on 15.69MHz.

Heard something interesting? Write to Peter via the PW office. You can also leave a message on the answering machine after working hours.

> Klingenfuss **GUIDE TO UTILITY STATIONS**

> > Ninth Edition

#### Special Book Offer

GUIDE TO UTILITY STATIONS Ninth Edition. By Joerg Klingenfuss. Published by Klingenfuss Publications Available from the PW Book Service January/February 1991 Special Offer Price is £17.00 including p&p.

Offer valid on all orders placed before 31 January 1991

This is the latest version of the annually updated book. It covers all types of utility stations between v.l.f. and 30MHz. For those of you who want even more up-to-date information, there is a supplement service available, which gives you updates in April and August. The range of information included in this book is truly amazing, making it the short wave utility listeners 'bible'.

The beginning of the book deals with frequency allocations and covers the entire spectrum from d.c. to 150MHz. As well as the usual tabular representation of the spectrum, extracts from the international radio regulations are published which give the full technical definition of each allocation.

The main frequency list takes up most of the book and lists over 15 000 frequencies between 9kHz and 30MHz. The format used for the display of the data is the frequency followed by the callsign, location including country, mode and any operational notes. As the list also includes voice transmissions, these utility stations are highlighted by employing bold type.

A very comprehensive callsign list comes next which is very well presented in that against each callsign is the station name and location followed by all the frequencies used by that call. This is very useful for identifying new stations when all you have is the callsign. Another chapter gives a selection of the regulations regarding the construction and use of callsigns, which is interesting.

Press stations are given a special mention, starting with an alphabetical list of countries and their press agencies. This list also gives the transmission times and frequencies of all the stations mentioned. The next list that proves invaluable is the one that comprises a chronological list of press services.

In order to find an active press station all you have to do is check against this list for the required time of day and you can instantly see which stations and frequencies are in use. Then it is the turn of the FAX operator with a list of transmission schedules and frequencies for all the main FAX stations.

The final schedule concerns the NAVTEX navigational and meteorological warning service. Listed here are all the active stations along with their individual times and identification details. The remaining chapters cover the complete Q, Z and signal reporting codes, along with a host of definitions and regulations. There are even two fold-out maps showing the world and regional air route areas.

#### ■HOW TO ORDER ■

Complete both coupons in ink, giving your name and address clearly in block capitals. Coupon (2) will be used as the address label to despatch your book to you. Send the coupons with your cheque to: Practical Wireless, Book Offer (January), FREEPOST, Enefco House, The Quay, Poole, Dorset BH15 1PP. If you wish to pay by credit card (Access, Mastercard, Eurocard or Visa only), please fill in your card details and sign the coupon where indicated. Available to readers of PW in England, Scotland, Wales, N. Ireland, the Channel Islands and the Isle of Man only. Orders are normally despatched within 28 days, but please allow time for carriage. The closing date for this offer is 31 January 1991.

(1)To: PRACTICAL WIRELESS, Book Offer (January), FREEPOST, Enerco House, The Quay, Poole, Dorset BH15 1PP Please send me......Guide To Utility Stations @ £17.00 each. .....Post code...... ☐ I enclose cheque/PO (Payable to PW Publishing Ltd) £...... ☐ Charge to my Access/Visa Card the amount of £..... Card No. Valld from ..... to ..... Signature......Tel:.....

(2)		
Name		
Address		
	PostCode	9

PW JANUARY 1991 BOOK OFFER

If you do not wish to cut your copy of *PW* you must still send this flash with full details and remittance.

PW Publishing Ltd., Poole, Dorset (Reg. No. 1980539, England)



#### TBOOK SERVICE



The books listed have been selected as being of special interest to our readers. They are supplied from our editorial address direct to your door. Some titles are overseas in origin.

#### **HOW TO ORDER**

POST AND PACKING; add 85p for one book, £1.20 for two or more books, orders over £30 post and packing free, (overseas readers add £1.50 for one book, £3.00 for two or more for surface mail postage! and send a postal order, cheque or international money with your order (quoting book titles and quantities) to PW Publishing Limited, FREEPOST, Energo House, The Quay, Poole, Dorset BH151PP, Please make your cheques payable to Practical Wireless, payment by Access, Mastercard, Eurocard or Visa also accepted on telephone orders to Poole (0202) 665524. Books are normally despatched by return of post but please allow 28 days for delivery. Prices correct at time of point to press. Please note: all payments must be made in Sterling.

#### \* A recent addition to our Book Service.

#### O/P = Out of print, O/S = Out of stock.

#### **RADIO**

AIR & METEO CODE MANUAL
10th Edition. Joerg Klingenhus.
Detailed descriptions of the World Meteorological Organisation Global
Telecommunication System operating FAX and RTTY meteo stations, and its
message format with decoding examples. Also detailed description of the
Aeronautical Fixed Telecommunication Network amongst others. 289 pages £15.00

BETTER RADIO/TV-RECEPTION

A. Nallawalla, A. T. Cushen and B. O. Clerk

An Australian book giving guidance and advice to listeners seeking reliable reception of distant radio stations, and to DX listening hobby ists. 134 pages. £9.95

PASSPORT TO WORLD BAND RADIO 1991

This book gives you the information to explore and enjoy the world of broadcast band listening. It includes features on different international radio stations, receiver reviews and advice as well as the hours and languages of broadcast stations by frequency. 398 pages. £13.95

#### SCANNERS (Third Edition)

Peter Rouse GUTOKO
Aguide for users of scanning receivers, covering hardware, antennas, accessories, frequency allocations and operating prodedures. 245 pages. £1.55

SCANNERS 2
Peter Rouse GUIDKD
The companion to Scanners, this provides even more information on the use of the v.h.f. and u.h.f. communications band and gives constructional details for accessories to improve the performance of scanning equipment.
216 pages. £3.95

#### SHORT WAVE RADIO LISTENERS' HANDBOOK

resur metter
easy-to-read and non-technical language, the author guides the reader through
e mysteries of amateur, broadcast and CB transmissions. 207 pages. £7.99

#### RADIOTELETYPE CODE MANUAL

RADIOTELETYPE CODE MANUAL

10th Edition. Joerg Klingenfusa

This book gives detailed descriptions of the characteristics of telegraph
transmission on short waves, with all commercial modulation types including
voice frequency telegraphy and comprehensive information on all RTTY systems
and c.w. alphabets. 96 pages. £2.00

#### THE SATELLITE EXPERIMENTER'S HANDBOOK (USA)

A guide to understanding and using amateur radio, weather and TV broadcast satellites. 207 pages. £7.50

#### 1934 OFFICIAL SHORT WAVE RADIO MANUAL

Edited by Hugo Gerneback
A fascinating reprint from a bygone age with a directory of all 1934 s.w. receivers, servicing information, constructional projects, circuits and ideas on building vintage sets with modern parts. 260 pages. £10.15

HIGH POWER WIRELESS EQUIPMENT
Articles from Practical Electricity 1910-11
Edited by Menry Walter Young
A reprint of interesting practical articles from the early days of radio.
99 pages. CS. 55

#### **BEGINNERS**

AN INTRODUCTION TO RADIO OXING (BP91)

R. A. Penfold

How to find a particular station, country or type of broadcast and to receive it as clearly as possible. clearly as possible 112 pages. £1.95

#### **BEGINNER'S GUIDE TO RADIO**

Path Edition. Gordon J. King
Radio signals, transmitters, receivers, antennas, components, valves and semiconductors, CB and amateur radio are all dealt with here. 266 pages £7.95

#### ELECTRONICS SIMPLIFIED - CRYSTAL SET CONSTRUCTION (BP92). F.

A. Wilson Especially written for those who wish to take part in basic radio building. All the sets in the book are old designs updated with modern components. 72 pages. £1.75

#### THE SIMPLE ELECTRONICS CIRCUIT AND COMPONENTS Book One (BP62)

The aim of this book is to provide an in-expensive but comprehens to modern electronics. 209 pages. £3.50

#### **TELEVISION**

#### THE ATV COMPENDIUM

THE ATV COMPENSION Milks Wooding GSIQM Milks Wooding GSIQM This book is for those interested in amateur television, particularly the home construction aspect. There is not a 70cm section as the author felt this is covered in other books. Other fields, such as 3cm TV, are covered in depth. A must for the practical ATV enthusiast. 104 pages. C3.00

AN INTRODUCTION TO SATELLITE TELEVISION (BP195)
F. A. Wilson
Answers all kinds of questions about satellite television. For the beginner thinking about hiring or purchasing a satellite TV system there are details to help you along. For the engineer there are technical details including calculations, formulae and tables. 104 pages. 15.95

A TV-OXERS HANOBOOK (8P176)
R. Bunney
Information on transmission standards, propagation, receivers including multi-standard, colour, satellites, antennas, photography, station identification, interference etc. Revised and updated 1986. 87 pages. £5.95

GUIOE TO WORLD-WIOE TELEVISION TEST CAROS
Edition 3. Keith Hamer & Gerry Smith
Completely revised and expanded, this is a handy reference book for the OXTV
enthusiast. Over 200 photographs of Test Cards, logos, etc., world wide. 60pages
£4.95

SATELLITE TELEVISION INSTALLATION GUIDE
2nd Edition, John Breads
A practical guide to satellite television. Detailed guidlines on installing and
aligning dishes based on practical experience 56pages. £11.95

#### THEORY

#### COMMUNICATION (BP89) Elements of Electronics Book 5

Elements of Electronics poun 5

F.A. Wilson
Fundamentals of line, microwave, submarine, satellite, digital multiplex, radio and telegraphy systems are covered, without the more complicated theory or mathematics. 256 pages. 22.95

#### FILTER HANOBOOK A practical design guide by Stefan Niewiadomski

by Stetah Newtodomski
A practical book, describing the design process as applied to filters of all types.
Includes practical examples and BASIC programs. 195 pages. £25.00

#### FROM ATOMS TO AMPERES

FA.Wilson
Explains in simple terms the absolute fundamentals behind electricity and electronics 244pages. £3.50

#### AUDIO (Elements of electronics - book 6)

F.A. Wilson

This book studies sound and hearing, and examines the operation of microphones, boudspeakers, amplifiers, oscillators, and both disk and magnetic recording intended to give the reader a good understanding of the subject without getting involved in the more complicated theory and mathmatics. 320 pages, £3.55

#### PRACTICAL ELECTRONICS CALCULATIONS AND FORMILL AF (SDEE)

F. A. Wilson
This has been written as a workshop manual for the electronics enthusiast. There is a strong practical bias and higher mathematics have been avoided where possible. 249 pages. £3.95

SOLIO STATE OESIGN FOR THE RADIO AMATEUR
Wes Nayward W7201 and Doug DeMaw W1FB
Back in print by popular demand! A revised and corrected edition of this useful
reference book covering all aspects of solid-state design. 256 pages. £10.95

#### The ARRL ELECTRONICS DATA BOOK

Ooug DeMaw WIFB
Back by popular demand, completely revised and expanded, this is a handy reference book for the r.f. designer, technician, amateur and experimenter.
260 pages. 18.95

#### A BEGINNERS GUIDE TO MODERN ELECTRONIC COMPONENTS

A BELINNERS GUILL TO MELLIN THE M

#### EVERYDAY ELECTRONICS OATA BOOK

EVERYOAY ELECTROPICS USE in Journal Mike Tooley BA
This book is an invaluable source of information of everyday relevance in the world of electronics. It contains not only sections which deal with the essential theory of electronic circuits, but it also deal with a wide range of practical electronic applications. 250 pages: \$8.35

#### **LISTENING GUIDES**

#### AIR BAND RADIO HANOBOOK (3rd Edition)

Usten to conversations between aircraft and ground control. The author, an air traffic controller, explains more about this listening hobby. 174 pages. £8.99

#### AIR TRAFFIC CONTROL

Vavid Adale

A guide to air traffic control with maps, drawings end photographs explaining how aircraft are guided through crowded aircraft are guided through crowded aircraft are

OIAL SEARCH
6th Edition (With Updates), George Wilcox
The listener's check list and guide to European broadcasting. Covers m.w., l.w.,
v.h.f. and s.w., including two special maps. 54 pages. £3.55

#### FLIGHT ROUTINGS 1990

T.T.Williams Identifies the flights of airlines, schedule, charter, cargo and mail, to and from the UK and Eire and overflights between Europe and America. 104 pages. £4.95

GUIDE TO BROADCASTING STATIONS
20th Edition 1993/30. Philip Oerrington
Frequency and station data, receivers, antennas, Latin American OXing, reporting.

#### GUIDE TO FACSIMILE STATIONS 10th Edition

Joen Klingenhuss
This manual is the basic reference book for everyone interested in FAX. Frequency, aclisign, name of the station, ITU country/geographical symbol, technical parameters of the emission are all listed. All frequencies have been measured to the nearest 100Hz. 318 pages £14.00

#### **GUIDE TO FORMER UTILITY TRANSMISSIONS**

3rd Edition. Joerg Klingentusa
Built on continuous monitoring of the radio spectrum from the sixties until the
recent past. A useful summary of former activities of utility stations providing
information in the classification and identification of radio signals. 126 pages. £8.00

GUIDE TO UTILITY STATIONS
9th Edition. Joerg Klingenfuss
This book covers the complete shortwave range from 3 to 30MHz plus the adjacent frequency bands from 0 to 150kHz and from 1.6 to 3MHz. It includes details on all

types of utility stations including FAX and RTTY. There are 15802 entries in the frequency list and 3123 in the alphabetical callsign list plus press services and meteorological stations. 502 pages. (SEE SPECIAL OFFER, PAGE 67)

#### HF OCEANIC AIRBAND COMMUNICATIONS 3rd Edition Rill Laura

HF OCEANIC AURAND COMMUNICATION COMMUNICATION AND ACTION AND ACTION COMMUNICATION COMMUNICATION COMMUNICATION COMMUNICATION CONTROL OF ACTION COMMUNICATION COMMUNICATION

#### INTERNATIONAL RADIO STATIONS GUIDE (RP256)

Revised and updated in 1988. this book shows the site, country, frequency/ wavelength and power of stations in Europe, the Near East and N. Africa. North and thin America and the Caribbean, plus short wave stations worldwide.

#### MARINE UK RADIO FREQUENCY GUIDE

A complete guide to the UK s.w. and v.h.f. marine radio networks. Useful information, frequency listings and the World Marine Coestal Phone Stations. 62 pages: \$4.95

#### NEWNES SHORT WAVE LISTENING HAND BOOK Joe Pritcherd G100W A technical guide for all short wave listeners. Covers construction and use of sets for the s.w.l. who wants to explore the bands up to 30MHz. 288pages. 212.95

THE COMPLETE VHF/UHF FREQUENCY GUIDE

Updated 1990
This book gives details of frequencies from 26-2250MHz with no gaps and who uses what. Recently updated, there are chapters on equipment requirements as well as antennas, etc. 88 pages. £5.95

THE INTERNATIONAL VHF FM GUIDE
7th Edition. Julian Baldwin G3UHK and Kris Partridge GBAUU
The latest edition of this useful book gives concise details of repeaters and beacons worldwide plus coverage maps and further information on UK repeaters.

#### THE POCKET GUIDE TO BITTY AND EAX STATIONS

A handy reference book listing RTTY and FAX stations, together with modes and other essential information. The listing is in ascending frequency order, from 1.6 to 27.1MHz. 46 pages £2.95

#### SHORT WAVE LISTENERS CONFIDENTIAL FREQUENCY LIST

Covering the services and transmission modes that can be heard on the bands between 1.635 and 29.7MHz. £8.95

VHF/UHF AIRBANO FREQUENCY GUIOE (Updated)
A complete guide to the airband frequencies including how to receive the signals, the frequencies and services, VDLMET and much more about the interesting subject of airband radio. 74 pages. 63.56

WORLD RADIO TV HANOBOOK 1990
Country-by-country listings of long, medium and short wave broadcast and TV stations, Receiver test reports. English language broadcasts. The s.w.l.'s "bible". 576 pages. E18-99

#### INTERFERENCE

INTERFERENCE HANOBOOK (USA)
William R. Nelson WASFOG
How to locate and cure r.f.i. for radio amateurs, CBers and TV and stereo owners. 253 pages. £8.75

RADIO FREQUENCY INTERFERENCE (USA)
What causes r.f.? Are all r.f.i. problems difficult, expensive and time-consuming to cure? These questions and many more are answered in this book. 84 pages. £4.30

#### **AMATEUR RADIO**

#### The ARRL UHF/Microwave Experimenter's Manual

Various Authors
Authors
At truly excellent manual for the keen microwave enthusiast and for the budding 'microwaver'. With contributions from over 20 specialist authors. Chapters covering techniques, theory, projects, methods and methematics. A must for your bookshelf!

446 pages £13.50

#### AMATEUR RADIO CALL BOOK (RSGB)

AMATEUM INJUSTICATION (INCOMP)
Spring Edition
Now incorporates a 48-page section of useful information for amateur radio enthusiasts. 310 pages. £7.70

#### AMATEUR RAOIO SATELLITES the first 25 years Arthur C. Gee G2UK

Arther C. Get 1220.
This souvenit publication mainly a pictorial account of the pattern of developments which have occurred over the last 25 years, 34 pages.

AN INTRODUCTION TO AMATEUR RADIO (BP257)
I. D. Poole
This book gives the newcomer a comprehensive and easy to understand guide through amateur radio. Topics include operating procedures, jargon, propagation and setting up a station. 150 pages. £3.50

HINTS AND KINKS FOR THE RADIO AMATEUR Edited by Cherles L. Hutchinson and David Newkirk A collection of practical ideas gleaned from the pages of *QST* magazine. 152 pages. E4.95

HOW TO PASS THE RAOID AMATEURS' EXAMINATION (RSGB)
Clive Smith G4FZH end George Benbow G3HB
The background to multiple choice exams and how to study for them with sample
RAE papers for practice plus maths revision. 80 pages. 25.20

PASSPORT TO AMATEUR RADIO
Peprinted from PW 1981-1982
The famous series by GW3JGA, used by thousands of successful RAE candidates

in their studies. Plus other useful articles for RAE students. 96 pages. £1.50

PRACTICAL IDEAS FOR RADIO AMATEURS In Poole G3YWX
Offers a wealth of hints, tips and general prac

Ian Poole LIYWY.

Offers a wealth of hints, tips and general practical advice for all transmitting amateurs and short wave listeners. 128 pages £5.95

PRACTICAL GUIDE TO PACKET OPERATION IN THE UK Mike Massfield G6AWD

Airned at all user of packet mode being an excellent introduction and reference manual. Spiral bound to lay flat 70 pages A4 sized. 25.00

RADIO AMATEUR'S GUIDE TO RADIO WAVE PROPAGATION (HF Banda), F. C. Judd GZBCX

The how and why of the mechanism and variations of propagation in the h.f. bands. 144 pages. £2.55

THE 1990 ARRL HANDBOOK FOR THE RADIO AMATEUR
This is the 56th edition of this very useful hardback reference book. Updated
throughout it has several new sections covering oscilloscopes, spectrum analysers,
digital frequency synthesis, phase-noise measurement and new constructional
projects. 1200 pages. 0/5

\*THE ARRL OPERATING MANUAL Another very useful book from the ARRL. Although writen for the American radio ameteur, this book will also be of use and interest to the UK amateur. 694 pages £12.95

THE ARRL SATELLITE ANTHOLOGY
The best from the Amateur Satellite News column and articles out of 31 issues of OST have been gathered together in this book. The latest information on OSCARs 9 through 13 as well asd the RS satellites is included. Operation on Phase 3 satellites (OSCAR 10 and 13) is covered in detail. 97 pages. £4.95

THE COMPLETE DX'ER

Now back in print, this book covers equipment and operating techniques for the OX chaser, from beginner to advanced 187 pages £7.95

THE RAE MANUAL (RSGB)
G.L.Benbow G3HB

The latest edition of the standard aid to studying for the Radio Amateurs' Examination. Updated to cover the latest revisions to the syllabus.

132 pages 13.20

THE RADIO AMATEUR'S DX GUIDE (USA) 15th Edition

1300 Edition
The guide contains information not easily obtained elsewhere and is intended as an aid and quick reference for all radio emateurs interested in DX.
38 pages £2.95

THE RADIO AMATEUR'S QUESTIONS & ANSWER REFERENCE MANUAL-4th Edition. R. E. G. Petri GSCCJ.

This book has been compiled especially for students of the City and Guids of London Institute R&E. It is structured with carefully selected multiple choice questions, to progress with any recognised course of instruction, although is is not intended as a text book. 280 pages. £7.95.

ALL ABOUT VHF AMATEUR RADIO (USA)
W. I. OIT WISSAI
VHF/UHF proagation, including moonbounce and satellites, equipment and antennas. 172 pages. £7.95.

YOUR GATEWAY TO PACKET RADIO

YOUR GATEWAY TO PACKET RADIO
Stan Horzapa WA1LOU
What is packet radio good for and what uses does it have for the 'average' amateur?
What are protocols? whre, why, when? Lots of the most asked questions are answered in this useful book. It included deteils of networking and space comunications using packet. 278 pages. £7.95

#### **MAPS**

RADIO AMATEUR'S MAP OF NORTH AMERICA(USA)
Shows radio amateur prefix boundaries, continental and zonal boundaries.
760 x 636mm 62.95

IARU LOCATOR MAP OF EUROPE DARC
This multi-coloured, plastics laminated, map of Europe shows the AIRU
("Madidenhead") locator System. Indispensible for the v.h.f. and u.h.f. DXer.
692 x 872mm. 25.25

RADIO AMATEUR'S PREFIX MAP OF THE WORLD (USA)
Showing prefixes and countries, plus listings by order of country and of prefix.
1014 x 711mm. E2.95

RADIO AMATEUR'S WORLD ATLAS (USA)
Seventeen pages of maps, including the world-polar projection. Also includes the table of allocation of international callsign series. £3.50

#### DATA REFERENCE

DIGITAL IC EQUIVALENTS AND PIN CONNECTIONS (BP140)

A. Michaels

Equivalents and pin connections of a popular selection of European, American and

Japanese digital i.c.s. 256 pages: 0/P

INTERNATIONAL DIODE EQUIVALENTS GUIDE (BP108)

A. Michaels

Possible substitutes for a large selection of many different types of semiconductor diodes. 144 pages. 0/P.

INTERNATIONAL TRANSISTOR EQUIVALENTS GUIDE (BPGS)
A. Michaels
Possible substitutes for a popular selection of European, American and Japanese transistors. 320 pages. 13,56

LINEAR IC EQUIVALENTS AND PIN CONNECTIONS (8P141)

LINEAR IC ECUIVALENT A AND 1 TO A Michaels
Equivalents and pin connections of a popular selection of European. American and
Japanese linear i.c.s.
320 pages. 0/P

NEWNES AUDIO & HI-FI ENGINEER'S POCKET BOOK

Vivina Capel
This is a concise collection of practical and relevant data for anyone working on sound systems. The topics covered include microphones, gramaphones, CDs to name a few. 190 pages. Hardback £9.95

NEWNES COMPUTER ENGINEER'S POCKET BOOK
This is an invaluable compendium of facts, figures, circuits and data and is
indispensable to the designer, student, service engineer and all those interested
in computer and microprocessor systems. 200 pages. Hardback 19.95

NEWNES ELECTRONICS POCKET BOOK 5th Edition

The state of the state of electronics in a readable and largely non-mathematical form for both the enthusiast and the professional engineer, 315 pages. Hardback 20.95

NEWNES RADIO AND ELECTRONICS ENGINEER'S POCKET BOOK 18th Edition. Keith Brindley

Useful data covering math, abbreviations, codes, symbols, frequency bands/ allocations, UK broadcasting stations, semi-conductors, components, etc. 325 pages. Hardback £9.95

NEWNES TELEVISION AND VIDEO ENGINEER'S POCKET BOOK

REVITES TELEVISION AND VIDEO ENGINEER'S POCKET BOOK Engine Transidle

This is a valuable reference source for practitioners in "entertainment" electronic equipment. It covers TV fraception from v.h.f. to s.h.f. display tubes, colour camera technology, video recorder and video disc equipment, video text and hi-fi sound. 323 pages. Hardback O/P

POWER SELECTOR GUIDE (BP235)

J. C. J. Van de Ven This guide has the information on all kinds of power devices in useful categories (other than the usual alpha numeric sort) such as voltage and power properties making selection of replacements easier. 160 pages. £4.95

TRANSISTOR SELECTOR GUIDE (8P234)

J. C. J. Yan de Ven
This guide has the information on all kinds of transistors in useful categories (other
than the usual alpha numeric sort) such as voltage and power properties making
seletion of replacements easier. 192 pages. Q/P

#### FAULT FINDING

ARE THE VOLTAGES CORRECT?
Reprinted from PW 1902-1903
How to use a multimeter to fault-find on electronic and radio equipment, from simple resistive dividers through circuits using diodes, transistors, i.c. sand valves.

GETTING THE MOST FROM YOUR MULTIMETER (BP239)

This book is primarily aimed at beginners. It covers both analogue and digital multimeters and their respective limitations. All kinds of testing is explained too. No previous knowledge is required or assumed. 102 pages. £2.95

MORE ADVANCED USES OF THE MULTIMETER BP269

R.A. Penfold

This book is primarly intended as a follow-up to BP239. Getting the most from your Multimeter. By using the techniques described in this book you can test and analyse the performance of a range of components with just a multimeter (plus a very few inexpensive components in some cases). The simple add-ons described extend the capabilities of a multimeter to make it even more useful. 85 pages . £2.95.

OSCILLOSCOPES, HOW TO USE THEM, HOW THEY WORK 3rd Edition

lan Hickman
This book describes oscilloscopes ranging from basic to advanced models end the accessories to go with them. £12.95

PRACTICAL HANOBOOK OF VALVE RADIO REPAIR
Chas E. Miller
The definite work on repairing and restoring valved broadcast receivers dating from the 1930s to the 60s. Appendices giving intermediate frequencies, valve characteristic data and base connections. 230 pages. Hardback £20.00

TRANSISTOR RADIO FAULT FINDING CHART (BPT0)
C. E. Miller
Used properly, should enable most common faults to be traced reasonably quickly. Selecting the appropriate fault description at the head of the chart, the reader is led through a sequence of suggested checks until the fault is cleared. 635 x 455mm (approx). 20.95

#### **CONSTRUCTION**

COIL DESIGN AND CONSTRUCTION MANUAL (BP 160)

B.B. Banbani
Covering h.f. coils to power transformers this 100 page pocket sized book is 
crammed full of information and tables for the constructor. 110 x 175mm 100 pages 
22.50

FURTHER PRACTICAL ELECTRONICS CALCULATIONS AND FORMUL

(RP144)
F. A. Wilsee
Covering Maths, digital maths, electrostatics, electromagnetics and all forms of electronic calculations, with many worked examples, of amplifiers, noise, feedback etc. 450 pages, 110 x 175mm £4.95

HOW TO DESIGN AND MAKE YOUR OWN P.C.B.s (BP121)

Designing or copying printed circuit board designs from magazines, including photographic methods. 80 pages. 22.50

INTRODUCING ORP

Collected articles from PW 1983-1985
An introduction to low-power transmissio

An introduction to low-power transmission, including constructional details of designs by Rev. George Dobbs G3RJV for transmitters and transceivers from Top Band to 14MHz, and test equipment by Tony Smith G4FAI. 64 pages. £1.50

MORE ADVANCED POWER SUPPLY PROJECTS (BP192)

The practical and theoretical aspects of the circuits are covered in some detail. Topics include switched mode power supplies, precision regulators, dual tracking regulators and computer controlled power supplies, etc. 92 pages. £2.95

POWER SUPPLY PROJECTS (BP76)

R. A. Penfold
This book gives a number of power supply designs including simple unstabilised types, fixed voltage regulated types and variable voltage stabilised designs.
91 pages. 22.56

PRACTICAL POWER SUPPLIES
Callacted articles from PW 1978-1985
Characteristics of batteries, transformers, rectifiers, fuses and heatsinks, plus designs for avariety of mainstriven power supplies, including the PW Marchwood giving a fully stabilised and protected 12V 30A d.c. 48 pages. £1.25

Doug DeMaw W1F8
This book deals with the building and operating of a successful QRP station. Lots of advice is given by the author who has spent years as an ardent QRPer. All the text is easy-to-read and the drewings large and clear. 77 pages. £4.95

TEST EQUIPMENT CONSTRUCTION

Describes, in detail, how to construct some simple and inexpensive, but extremely useful, pieces of test equipment. 104 pages. 22.55

50 (FET) FIELD EFFECT TRANSISTOR PROJECTS

F.G.Rayer
50 circuits for the s.w.l., radio emateur, experimenter or audio enthusiast using f.e.t.s. 104 pages. £2.95

#### ANTENNAS (AERIALS)

AERIAL PROJECTS (BP105)
Practical designs including active, loop and ferrite antennas plus accessory units 96 pages. £2.50

ALL ABOUT CUBICAL QUAD ANTENNAS (USA) W. J. Drr W6SAI & S. D. Cowan W2LX

Theory, design, construction, adjustment and operation of quads. Quads vs. Yagis. Gain figures. 109 pages. £5.50

ALL ABOUT VERTICAL ANTENNAS (USA)
W. I. Orr WSSAI & S. O. Cewan WZLX
Theory, design, construction, operation, the secrets of making vertical work.
191 pages, \$7.56

AN INTRODUCTION TO ANTENNA THEORY (BP198)

H. C. Wright
This book deals with the basic concepts relevant to receiving and transmitting antennas. Lots of diagrams reduce the amount of mathematics involved. 86 pages. E2.95

ANTENNA IMPEDANCE MATCHING

Proper impedance matching of an antenna to a transmission line is of concern to antenna engineers and to every radio amateur, a properly matched antenna as the termination for a line minimises feed-line losses. Power can be fed to such a line without the need for a matching network at the line input. There is no mystique involved indesigning even the most complex multi-element metworks for broadband coverage. Logical step-by-step procedure is followed in this book to help the radio amateur with this task. 192 pages. £11.95

BEAM ANTENNA HANDBOOK (USA)
W. I. Orr W6SAI & S. D. Cowen WZLX
Design, construction, adjustment and installation of h.f. beam antennas.
198 pages. 18.75

\*NOVICE ANTENNA NOTEBOOK
Deag De Maw W1FB
Another book from the pen of W1FB, this time offering "new ideas for
beginning hams". All the drawings are large and clear and each chapter ends
with a glossary of terms. 130 pages . \$3.95

**OUT OF THIN AIR** 

OUT OF THIN AIR
Collected Antenne Articles from PW 1977-1960
Including such favourites as the ZL Special and 'ZBCX 18-element beams for 2m, and the famous "Slim.Jim", designed by Fred Judd GZBCX. Also features systems for Top Band, medium wave/nong wave loop designs and a v.h.f. direction finding loop. Plus items on propagation, accessories and antenna design.

All nanes EL BB.

SIMPLE, LOW-COST WIRE ANTENNAS FOR RADIO AMATEURS (USA)
W. I. Orr W6SAI & S. D. Cowen W2LX
Efficient antennas for Top Band to 2m, including "invisible" antennas for difficu Efficient antennas for Top Band to 2m, including "invisible" antennas for difficult station locations. 191 pages. £6.75

THE ARRL ANTENNA BOOK (USA) 19th Edition
A station is only as effective as its antenna system. This book covers propagation, practical constructional details of almost every type of antenna, test equipment and formulas and programs for beam heading calculations. £12.96

THE ARRL ANTENNA COMPENDIUM (USA)
Volume One
Fascinating and hitherto unpublished material. Among the topics discussed are
quads and loops, log periodic arrays, beam and multi-band antennas, verticals and
reduced size antennas. 175 pages. E7.50

WIRES & WAYES
Collected Antenna Articles from PW 1998-1994
Antenna and propagation theory, including NBS Yagi design data. Practical designs for antennas from medium waves to microwaves, plus accessories such as a Lus, s. w.r. and power meters and a noise bridge. Dealing with TVI.

W1FB'S ANTENNA NOTEBOOK
Doug DaMaw W1FB
This book provides lots of designs, in simple and easy to read terms, for simple wire and tubing antennas. All drawings are large and clear making construction much easier. 124 pages: 65.35

25 SIMPLE AMATEUR BAND AERIALS (BP125)

E.M. Not!

How to build 25 simple and inexpensive aerials, from a simple dipole through beam and triangle designs to a mini-rhombic. Dimensions for specific spot frequencies including the WARC bands. 80 pages. \$1.95

25 SIMPLE INDOOR AND WINDOW AERIALS (BP136)

Designs for people who live in flats or have no gardens, etc., giving surprisingly good results considering their limited dimensions. 64 pages. £1.75

25 SIMPLE SHORT WAVE BROADCAST BAND AERIALS (BP132) E. M. Noli

Designs for 25 different aerials, from a simple dipole through helical designs to a multi-band umbrella. 80 pages. 21.95

25 SIMPLE TROPICAL AND MW BAND AERIALS (BP145)
E. M. NOII
Simple and inexpensive aerials for the broadcast bands from medium wave to 49m. 64 pages: £1.75

THE RAOIO AMATEUR ANTENNA HANDBOOK William I. Orr WSSAI & Swart. D. Cowan WZLX Yagi, Quad, quagi, I-p, vertical, horizontal and "sloper" Also towers, grounds and rotators. 190 pages. ES.75 antennas are all covered.

#### COMPUTING

AN INTRODUCTION TO COMPUTER COMMUNICATIONS (BP177)

R. A. Penfold

Oetails of various types of modern and their applications, plus how to interconnect computers, moderns and the telephone system. Also networking systems and RTY. 96 pages £2.95

AN INTRODUCTION TO COMPUTER PERIPHERALS (BP170)

J. W. Penfold
Covers a wide range of computer peripherals such as monitors, printers, disk
drives, cassette recorders, modems, etc., explaining what they are, how to use
them and the various types of standards. 80 pages. £2.50

NEWNES AMATEUR RADIO COMPUTING HANDBOOK
Joe Pritchard G1U0W
Shows how radio amateurs and short wave listeners can 'listen' to signals by reading text on a computer screen. This book also covers the aplication of computers to radio housekeeping' jobs such as log-keeping, DSL cards, satellite predictions and antenna design as well as showing how to control a radio with the computer. 368pages. £14.95

#### MORSE

INTRODUCING MORSE
Collected Articles from PW 1982-1985
Ways of learning the Mosse Code, followed by constructional details of a variety of keys including lambic, Triambic, and an Electronic Bug with a 528-bit memory.

48 pages. £1.25

THE SECRET OF LEARNING MORSE CODE

Mark Francis
Designed to make you proficient in Morse code in the shortest possible time, this book points out many of the pitfells thet beset the student.

87 pages: 24.35

The prepaid rate for classified advertisements is 42 pence per word (minimum 12 words), box number 60p extra. Semi-display setting £13.90 per single column centimetre (minimum 2.5cm). Please add 15% VAT to the total. All cheques, postal orders, etc., to be made payable to Practical Wireless. Treasury notes should always be sent by registered post. Advertisements, together with remittance should be sent to the Classified Advertisement Dept., Practical Wireless, Enefco House, The Quay, Poole, Dorset BH15 1PP. Telephone (0202) 676033.

## **Classifie**

Whilst prices of goods shown in advertisements are correct at the time of going to press, readers are advised to check both prices and availability of goods with the advertiser before ordering from noncurrent issues of the magazine

#### Receivers

B.F.O. KITS, resolves single-side band on almost any Also Steepletone FM/AIR/MW £9.95 CORRIGAN RADIOWATCH, 7 York Street, Ayr KA8 8AR.

G3LLL for ICOM & YAESU - BUT Holidays? Phone first Also CW Filters FT101ZD, 902, 707 & 102 £40 P.P. -Valves & Mod kits 101E, etc. - P.X. Commission sales, HOLDINGS AMATEUR ELECTRONICS, 45 Johnson Street, Blackburn BB2 1EF. Tel: (0254) 59595.

**80NY ICF-2001D**, boxed, guarantee, unwanted. Competition prize. £250. Phone (0562) 700467.

The Editor and staff at PW Publishing Ltd. wish all our readers and advertisers A Happy and **Prosperous** New Year!

#### Scanning Add-On

PRO 2004/5/6 + PS90 MODULE = Searches - memorises - recalls automatically. Reviewed PW-SWM. Details S.A.F. G3IES BRISTOL 500742.

#### Service Sheets and Servicing

**ACCESS TECHNICAL INFORMATION SERVICES (PW)** 

**EUROCARD** 

MASTERCARD TERCARD 76 Church St., Larkhall, Lenarkshire ML9 1HE Immediate quotes - Phone 0698 884585 Mon-Fri 9-5, 0698 883334 any other time IMMEDIATE DESPATCH OF ALL Phone Orders by ACCESS, VISA, etc. or to Listed Custom

WORLD'S LARGEST COLLECTION OF SERVICE MANUALS ... from £3.50 to £50 ... Most unobtainable elsewhere Every issued FULL SIZE SERVICE SHEET in stock; CTVs or Combinations £3.50/Singles £2.50 Plus :SAE LSAE for any Quotation, plus huge FREE Catalogue, STREE Review, Priceliats, etc. For £3 ... Comprehensive Service Manuals & Sheets Catalogues PLUS 1989 Chassis Guide & £4 Vouchers Spectrum Repair & Service Guide £5.00. Video Recorders Service Guide 27.00 Giant Collection of 10 Huge Binders covering all main CTVs to end 1989, (FREE Updating) £265

## Available for most Video Recorders, Colour & Mono Televisions, Cameras, Test Equipment, Amateur Radio, Vintage Valve Wireless, Any Audio, Music Systems, Computers, Kitchen Appliances, etc. Equipment from the 1930s to the present and beyond. Over 100 000 models stocked, orignals and photostats, FREE catalogue Repair and Data Guides with all orders.

MAURITRON TECHNICAL SERVICES (PW), 8 CHERRY TREE ROAD, CHINNOR, OXON, 0X9 4QY Tel: (0844) 51694 Fax: (0844) 52554

TECHNICAL MANUALS, AR88, CR100, R210, HR0, £4 each. Circuits only 150 pence, plus SAE, lists thousands. BENTLEY, 27 De Vere Gardens, liford, Essex IG1 3EB. Phone 081-554 6631.

#### SERVICE MANUALS from £1.00

Рув 7228	£1.50
Pye 7324	£1.50
Pye 7225	£1.50
Pye 7227	£1.50
Pye 3150	£1.50
Pye 7323	£1.50
ITT VC100	
ITT VC10012	£1.50
Grundig 2 x 4 GBVCR	£2.50
Grundig 2 x 4 plus GBVCR	£3.50
Grundig 2 x 4 stereo GB VCR	£2.50
Bush BC6268 (photocopy) colour TV	£1.00
Grundig S7150GBcolour TV	£1.50
Grundig Super colour 1514GB	£1.50
Murphy MC7240 colour TV	£1,50

Others available from 50p, send large s.a.e. Cheques payable to PWP Ltd. Box No. 21. PW Publishing Ltd., Enefco House, The Quay, Poole, Dorset BH15 1PP.

#### TEST EQUIPMENT MAINTENANCE

Spare Parts, Service Manuals and a comprehensive repair service now available for all makes of Test Equipment (Scopes, Generators, PSUs, AVOs, Counters, DMMs, etc. etc.).

We support equipment manufactured by over 100 different companies.

New secondhand Test Equipment also supplied. Valves & Misc Components also supplied.

Trade Enquiries welcome. No minimum order charge

#### **HESING TECHNOLOGY**

41 Bushmead Road, Eaton Socon, St Neots, Camba PE19 3BT Tel: (0480) 214488 (anytime) 216870 (eves).

#### RACK CHASSIS

FOR THE CONSTRUCTOR UNITS ARE CONSTRUCTED OF

ALL ALUMINUM PARTS
FRONT & REAR PANELS ARE
CLEAR BRUSHED ANODIZED
THE BALANCE OF PARTS ARE
BLACK BRUSHED ANODIZED
UNITE SHIPPED PLAT
UNAMSEMBLED RU=1.75¹

MODEL SIZE (M.W.D') € PRICE
1RUS 11.75 x 19 x 5
38.00
1RU1 1.75 x 19 x 7
40.50
1RU10 1.75 x 19 x 10
43.00
2RU5 3.50 x 19 x 5
40.50
2RU7 3.50 x 19 x 7
43.00
2RU1 3.50 x 19 x 10
48.00
3RU5 5.25 x 19 x 10
3RU5 5.25 x 19 x 7
3RU10 5.25 x 19 x 7
57.00 UNABBEMBLED SEND FOR FREE CATALOG OF SHEET METAL BOXES, RACK CHASS RACK PANELS, SHEET METAL PUNCHES, PRESS-ON LETTERING RU7 3.50 x 19 x 7 43.00 PUNCHES, PRESS-ON LETTERING, RU10 350 x 19 x 10 48.00 HAND PUNCH IOTS, RU50 5.25 x 19 x 5 51.00 PROFESSIONAL AND OUR UNE OF OVER 300 PROFESSIONAL AUDIO PRODUCTS.

BESCOM, INC.
2100 WARD DR.
HENDERSON, NV. 89015 LV. S.A.
(702)-565-3400 FAX (702)-565-4828



ALS

Please insert this advertisement in the next available issue of Practical Wireless for.....insertion/s. I enclose Cheque/P.O. for £.....(42p per word, please add 15% VAT to total). Rates and Postal Address at top of page. (Cheques and Postal Orders should be made payable to Practical Wireless).

#### CATEGORY HEADING.....

Name.

Address .....

#### Computer Soft/w & Hard/w

COMMODORE COMPUTERS (+4, C16, 64, 128). "MICROCOM" CW/RTTY TX/RX with superb Morse tutor. "TURBO LOG" ultimate high speed station log. "MICROCOM INTERFACE" ready built. S.A.E. to:- Morsy Micro Computing, Enzie Slackhead, Buckie, Moray AB5 2BR. (Tel: 0542 7384).

IBM/COMPATIBLE SHAREWARE CATALOGUE, 7000+ files, wordprocessors, spreadsheets, communications, Ham & games. Send £1.50 or 2 disks & return postage. AK SHAREWARE, 54 Sheldrake Road, Christchurch, Dorset BH23 4BP.

ATARI 520/1040/STE MORSE MASTER Complete CW tutor for novices and professionals. Send/receive under realistic on air conditions, complete with cable. £29.99 from BOSCAD LTD, 16 Aytoun Grove, Baldridgeburn, Dunfermline, FIFE KY12 9TA. For info Tel: (0383) 729584, evenings.

#### Educational

ELECTRONICS WORKSHOP Repairs, rebuilds, modifications, advice. Specialists in valve equipment. See also PAYL School Green, G1NAK Chylean, Tintagel, Cornwall. Tel: (0840) 212262.

R.A.E. PAY AS YOU LEARN Correspondence. £2 per lesson includes tuition. See also Electronics Workshop. Green, C. Eng., M.I.E.E. Chylean, Tintagel, Cornwell. Tel: (RRAD) 21/2562

MAIDSTONE YMCA Kent's radio tuition centre for RAE Novice CB and CW. For further information Tel: (0634) 831504 (RAE): (0580) 892353 (Novice CW): (0622) 30544 (12wpm CW): (0622) 850277 (Membership details. RSGB Morse test 19th January. Dummy morse test and coaching 8th January 8pm. QSX GB2CW Sundays 8.30pm 144.25MHz.

#### **RAE COURSE ON VIDEO**

Contains nearly all you need for the Radio Amateurs Exam.

£25 inc. Post & Packing. VHS only.
PWT ELECTRONICS
21 ELMBANK, BUCKFASTLEIGH, DEVON TQ11 ODN.

#### Veteran & Vintage

THE VINTAGE WIRELESS BOOK LISTING. Published regularly containing 100s of out of print, old and collectable wireless and T.V. books, magazines, etc. Send three first class stams for next copy or £1.75 for next 4 issues. WANTED, Pre-1960 wireless books, magazines, catalogues, any printed material or Ephemra relating to wireless. CHEVETBOOKS, 157 Dickson Road, Blackpool, Lancashire FY1 2EU. Tel: (0253) 751858

VINTAGE RADIO & AUDIO ENTHU SIASTS:-Contact us for components, valves, service sheets, radios & amplifiers. Mail order to anywhere - over the counter retails Saturday only. Send 46p stemp for FREE catalogues & newsheet. THE VINTAGE WIRELESS COMPANY, Tudor House, Cossham Street, Mangotsfield, Bristol BS17 3E N. Tel:- (0272) 565472 or Fax: (0272) 575442. All major credit cards accepted by letter, PHONE OR FAX.

WANTED: PYE MOZART Hi-Fi SYSTEM, recognised by horizontal EL34S, copper front panel. Also wanted associated AM/FM tuner, looks similar to above. (0875) 33291.

#### Components

MAINLINE ELECTRONICS CATALOGUE NOW AVAILABLE. Contains more RF components than there's sliced bread at Hovis. An essential item for the radio constructor. PO 235. Leicester LE2 9SH.

#### QUARTZ CRYSTALS and FILTERS

Large numbers of standard frequencies in stock for ameteur, CB, professional and industrial applications. Stock crystals £5.50 each (inc. VAT and UK post). Any frequency or type made-to-order from £6.50. Phone or SAE for lists.

GOLLEDGE ELECTRONICS Merriott, Somerset, TA16 5NS Tel: (0460) 73718

J. A. B. The new name in Meil Order. Electronic and R. F. Components, with an evening telephone service. Catalogue 50p (Refunded on first order) from: JAS 76 Wensleydale Road, Great Barr, Birmingham B42 1PL.

TOROIDAL CORES, FERRITE BEADS, send 50p for catalogue to: FERROMAGNETICS, PO Box 577, Mold, Clwyd, N. Wales CH7 1AH.

Lake Electronics .....

#### **INDEX TO ADVERTISERS**

AH Supplies54	
AJH Electronics47	
ARE Communications8	
Aerial Techniques	
Amateur Radio Communications32	
Arrow6	
Birkett, J	
Blue Rose Electronics47	
Bredhurst Electronics48	
Cap.Co	
Castle Electronics40	
Characteristics28	
Cirkit	
Colomor	
Datong	
Dewsbury31	
Dressler Communications 18	
ERA48	
Elliott Electronics48	
Henrys Audio	
Hoka Electronics60	
Howes C.M communications32	
ICS Electronics 15, 17	
ICS Intertext40	
Icom (UK)2, 3, Cover iii	
J&P Electronics	
KW Communications43	

Langrex Supplies 40
Lee Electronics44
Lowe Electronics53
Maplin ElectronicsCover iv
Marlec Engineering47
Martin Lynch21
Photo Accoustics10
Quartslab47
RAS Nottingham48.
RSGB28
RST Valve40
RW Graphics39
Radio-Shack
Randam Electronics54
Rapid Results College40
Raycom27
SGC
SRW Communications
Short Wave Magazine48
Siskin
South Midlands Communications Cover il, 4, 5,
Stephens James
Suredata
Syon Trading47
TE Systems
Tandy
Technical Software
Tennamast 28
Total Communications
Fotal Communications
Ward Reg & Co59
Waters & Stanton9

#### Miscellaneous

GZYF LOOP ANTENNAS COMPLETE WITH ATU FOR H.F. HAM RADIO BAND TRANSMISSION (SWR One to One 40. 15 and 10 and One Point Five to One 80 and 20 JAND SWIL, AND LONG AND MEDIUM WAYE BANDS FOR BCLs. Loops 21 inches square or triangle. No special skills required. Circuits, Parst Lists with sources of supply assembly/data. HIGH FROUENCY LOOP 80 to 10 Metres FS LONG AND MEDIUM WAYE LOOP FOR 80LS 25. LONG WAYE MEDIUM WAYE AND SNORT WAYE LOOP POR LONG WIRE FOR THE BCL AND SWLEA. SHORT WAYE ATU FOR LOOP OR LONG WIRE 27. Fre-emp LW. MW and SWave 25. MW LOOP with pre amp ATU E2. FRE AMP FOR GZYF HF Loop or ATU E4. SAE details. All projects DIY. Metal Detector 22. PhotoCopy HBO manuel 64. FG. Rylands, 39 Parkside Avenue, Millbrook, Southampton SO1 9AF Tel. (10703) 775064.

**HEATHKIT U.K.** Spares and Service Centre. Cedar Electronics. Unit 12, Station Drive, Bredon, Tewkesbury, Glos. Tel: (0684) 73127.

INVENTION, DEVELOPMENT & INNOVATION LTD
Can help commercialise your idea - Telephone: Cambridge
(0223) 892789.

#### For Sale

#### RCS VARIABLE VOLTAGE D.C. BENCH POWER SUPPLY

1 to 24 volts up to 0.5 amp. 1 to 20 volts up to 1 amp. 1 to 16 volts up to 1.5 amp. 0.C. Fully stabilised. Twin panel meters for instantivoltage and current readings Overload protection. Fully variable. Operates from 240 V A.C. Compact Unit: size 9.5.5.3 ins.

E42 Incl VAT . Post EZ

NEW MODEL. Up to 38 volts DC at 6amp. 10 amp. peak, Fully variable, Twin Par Meters, Size 14.5 x 11 x 4.5 in £95 inc VAT, Care 56

RADIO COMPONENT SPECIALISTS

337 Whitehorse Road, Croydon SURREY, U.K. Tel: 081-684 1665 List Large S.A.E. Delivery 7 days. Callers Wolcomo Closed Wednesday

#### 144MHz to 2500MHz Cavity Wavemeter.

One Wavemeter to cover the VHF/UHF Bands of 144MHz to over 2500MHz. Don't get caught without one.

Write to: P. Sergent G4ONF,



6 Gurney Close, Costessey, Norwich. Tel: (0603) 747782

#### Wanted

URGENTLY WANTED: RACAL HF PRESELECTORS MA 1120 in like new condition. International Committee of the Red Cross, Telecommunication Department, 19 Avenue de la Paix, CH-1202 GENEVA. Telex: 414 226 CCR CH Fax: 022 733 2057.

SURPLUS ELECTRONICS COMPONENTS, test gear, computers, amateur, bought for cash, (0425) 274274.

MOST VALVES WANTED: for cash, Large or small quantites must be unused and boxed. CBS, 157 Dickson Road, Blackpool FY1 2EU (0253) 751858.

YAESU ANALOGUE WORLD CLOCK Must be in mint condition, Phone Thanet (0843) 593546.

#### NOTICE TO ADVERTISERS

Would intending and existing advertisers please note that *Practical Wireless* has an editorial policy not to accept advertising for surveillance and 'bugging' transmitting and receiving equipment.

#### YOUR LOCAL DEALERS

SOUTH WALES

#### **ELECTRO MART**

Receivers, Scanners, Howes, ERA, CB, Marine radio etc. part exchange welcome.

> 96 High St, Clydach, Swansea Tel: 0792 842135

WEST MIDLANDS

#### BADGER BOARDS

MULTIPLE or SINGLES & KITS

Please send S.A.E. for information or write for quotation to:

**BADGER BOARDS** 87 Blackberry Lane Four Oaks, Sutton Coldfield B74 4J or 021 353 9326

OXFORDSHIRE PROCOMM (UK)

Cash paid for used Amateur Equipment.

Part exchange welcome SAE for stocklist. 9 a.m.-9 p.m. Mon-Sat

Callers by appointment please. 102 Larkhill Road, Abingdon 0X14 1BJ 0235 532653 &

0860 593052

RILEY'S T.V. SERVICES LTD.

SLIPPLIERS. SCANNERS — C.B. 27-934 MHZ — AERIALS — TEST METERS — TOOLS — TELEPHONES KITS AND CABLES

> 125 LANGWITH ROAD HILLSTOWN CHESTERFIELD S44 9SP PHONE 0246 826578

> > CLOSED WEDNESDAY

#### HERNE BAY ICOM (UK) LIMITED

The Official Icom Importer Unit 8. Sea Street Herne Bay, Kent CT6 8LD Tel: 0227 369464

Fax: 0227 360 155 Open Mon-Fri 9 am-5.30 pm (Lunch 1-2.00 pm)

SOUTHAMPTON

#### **South Midlands Communications**

Official Yaesu Importer

S.M. House, School Close, Chandlers Ford Industrial Estate, Eastleigh Hants SO5 3BY. Tel: 0703 255111

**PORTSMOUTH** 

#### Nevada **Communications**

Importers of the Nevada range of 934MHz equipment

189, London Road, North End, Portsmouth, Hants, PO2 9AE Tel: 0705 662145

DEVON

#### Reg. Ward & Co. Ltd.

The South-West's largest amateur radio stockist. Approved dealer for Kenwood, Yaesu and Icom

1 Western Parade. West Street, Axminster, Devon, EX13 5NY Tel: 0297 34918

(Closed 1:00-2:00 and all day Monday)

#### BUCKINGHAMSHIRE

#### Photo-Acoustics Ltd.

Approved Kenwood, Yaesu and Icom dealer (part exchange always welcome)

58 High Street, Newport Pagnell, Buckinghamshire MK16 8AQ Tel: 0908 610625

(Mon-Fri 9:30-5:30, Sat 9:30-4:30)

EAST YORKSHIRE

#### "Characteristics"

FOR YOUR AMATEUR RADIO AND CB REQUIREMENTS GOOD PRICES GIVEN FOR YOUR SURPLUS EQUIPMENT OPEN SUNDAY

44. Hilderthorpe Road Bridlington Y015 3BG



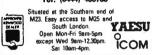
Telephone 0262 673635



WEST SUSSEX

#### **BREDHURST** ELECTRONICS LTD.

High St., Handcross, West Sussex Tel: (0444) 400786



YORKSHIRE

VAESII СОМ Kenwood

#### Alan Hooker **Radio Communications**

42. Netherhall Road, Doncaster, Tel: 0302 325690

Open Mon-Sat 10-5pm Closed Thursdays

CORNWALL

24hrs, 7 Days a Week

#### SKYWAVE

RADIO AMATEUR & MARINE COMMUNICATIONS SERVICES ICOM, YAESU, NAVICO JAYBEAM, Etc.

47 Trevarthian Road. St. Austell, Cornwall PL25 4BT Tel: 0726 65418 Voice Bank: 0426 961909 PLEASE MENTION

#### PRACTICAL WIRELESS

WHEN REPLYING TO ADVERTISEMENTS

SOUTH YORKSHIRE

P. A. Electronic Supplies

NEW COMPONENTS KITS TRANSISTORS I/C ANO SURPLUS EQUIPMENT MAIL ORDER CATALOGUE SEND CO/PO FOR £1.50

96 Rawmarsh Hill Parkgate Rotherham

Open Six Days Mon to Sat Mon to Sat Phone (0709) 527109

#### HF/VHF/UHF RECEIVERS FROM RADIO SHACK

We will be at our usual stand No. 61 at this year's Leicester Amateur Radio Show. For those of you who want a pedigree transceiver there may still be a Collins, but we have no axe to grind and will sell you anything from Icom, Kenwood and Yaesu to name but a few.

Do you want a new computer? We can also supply you with almost anything that takes your fancy and take in your amateur gear in trade!

Come along and talk to us ...... 1399 AR-800E..... £169 IC-R100 £499 IC-R72 £645 R-5000 PRO-38 PRO-34 AR-900E £199 £249 £875 £199 IC-R7000 ..... £895 AR-1000 ..... €249 PRO-2005..... >R9000 ...... £3995 AR-3000 ...... £249

#### RECEIVING and TRANSMITTING **Equipment by**

ICOM, KENWOOD, YAESU, JUPITER, FAIRMATE and all LEADING MANUFACTURERS. COMPUTERS by TANDON, PHILIPS, CAMBRIDGE, TANDY and OTHERS, ALL SOFTWARE.

MAIL ORDER & EXPORT A PLEASURE 73s — Terry G3STS

COME AND GET A BARGAIN!

CLEARANCE SALE **STARTING** JAN 1st 1991



#### RADIO SHACK LTD

188 BROADHURST GARDENS. **LONDON NW6 3AY** 

(Just around the corner from West Hampstead Station on the Jubilee Line) Giro Account No. 588 7151 Fax: 071-328 5066 Telephone: 071-624 7174



## OCOM

### Count on us!

#### 10-765 HF ALL BAND TRANSCEIVER



We enjoy listening. It's part of what we do well. So when ICOM heard you talking, our engineers designed a transceiver specially for you – the serious DX enthusiast with worldwide contacts in mind. The result is the new super advanced IC-765, an HF all band transceiver built to expand your HF world.

The IC-765 is equipped with ICOM's exclusive DDS (Direct Digital Synthesizer) System, a fully automatic antenna tuner, an electronic keyer with iambic operation and a full break in function.

#### **Fully Automatic High Speed Antenna Tuner**

A built in CPU automatically memorises the pre-set position of each band without pre-set controls, tuner speed is ultra fast since tuning starts from a preset position. If the tuner cannot tune from the previous preset position, the re-try function changes the preset position and memorises the best position.

#### 10Hz Digit Display

The large fluorescent display shows 7 digits for the operating frequency, the 10Hz digit is displayed.

#### **Band Stacking Register**

Each band memorises the last used frequency, mode and IF filter condition (narrow or wide).

#### **Complete System for CW Operators**

The IC-765 has many advanced functions for CW operators such as CW pitch control, a built-in electric keyer, a keying speed control and high speed full break-in capability.

#### **New PLL Circuit**

The advanced ICOM DDS System ensured high speed PLL lock-up times, clear signal emissions, and high C/N characteristics. A high speed PLL provides very fast CW full break-in performances.

#### **Convenient Miscellaneaous Functions**

- 105dB dynamic range
- 10dB preamp and 10, 2030 dB attenuator
- 99 memory channels
- Split memory on channels 90-99
- Built-in FL32A and FL52A CW narrow filters
- Programmed scan and memory scan
- IF, shift and Notch filter
- Fast/Slow/OFF Selectable AGC
- RF type speech compressor
- Noise blanker
- DATA switch for advanced data communications

#### Icom (UK) Ltd.

Dept PW, Sea Street, Herne Bay, Kent CT6 8LD. Tel: 0227 363859. 24 Hour.

**Helpline:** Telephone us free-of-charge on a Mon-Fri 09.00-13.00 and 14.00-17.30. This service is strictly for obtaining information about or ordering Icom equipment. We regret this cannot be used by dealers or for repair enquiries and parts orders, thank you. **Datapost:** Despatch on same day whenever possible.

Visa & Mastercards: Telephone orders taken by our mail order dept. instant credit & interest-free H.P.





