

#### THE NEW

## FT-1000 FOR DYNAMIC DX

The FT-1000 is a new top of the range all mode h.f. transceiver that is the result of more than 25,000 hours of intensive research by Yaesu's top design engineers. They have adopted a completely new approach to the application of digital and RF technology. The extensive use of surface mounted components has allowed six microprocessors and five Direct Digital Synthesisers to be integrated with a simple to use operator interface to give a highly reliable full featured transceiver that has been optimised for serious h.f. applications. Please write or call SMC or your local authorised Yaesu dealer for the full specifications of this dynamic new transceiver and discover how you can open up the bands.



Prices and specifications are subject to change without notice

Chandlers Ford Industrial Estate, Eastleigh, Hants SO5 3BY Tel: (0703) 255111



APRIL 1990 (ON SALE MARCH 8) VOL. 66 NO. 4 ISSUE 997

#### Editor

Rob Mannion G3XFD **Assistant Editor** Dick Ganderton C.Eng MIEE G8VFH Art Editor Steve Hunt Technical Features Editor Elaine Richards G4LFM **Technical Projects Sub-Editor** NG ("Tex") Swann G1TEX **Technical Artist** Rob Mackie **Editorial Assistant** Sharon George Administration Manager Kathy Moore **Accounts Manager** Alan Burgess Clerical Assistant Rachel Parkes

#### Advertisement Manager

Roger Hall G4TNT PO Box 948 London SW6 2DS = 01-731 6222 Cellphone 0860 511382 FAX 01-384 1031

#### Advert Copy and Make-up (Poole Office)

Marcia Brogan

Poole (0202) 676033

FAX Poole (0202) 666244

#### Editorial and Advertisement Offices:


Practical Wireless
Enefco House
The Quay
Poole
Dorset BH15 1PP
Poole (0202) 678558
(Out-of-hours service by answering machine)
FAX Poole (0202) 666244

Prestel 202671191

## Contents April 1990

- 15 Competition Corner
- 19 ★ Discount Vouchers ★
- 22 Satellites Mean
  Business!
  W.D. Higgins
- 23 Amateur Satellites Our Business!
  Pat Gowen G310R
- Product Detector for SSB or CW

  Adrian Knott G6KSN
- The Standard C528
  144/430MHz FM Handy
  Transceiver
  Richard Ayley G6AKG
- 37 Receiver Front-end
  Limitations
  Gordon J King lEeng
  AMIERE G4VFV



22
Cover and article photographs courtesy of British Telecom International

- 43 PW Badger Cub Part 2
  Mike Rowe G8JVE
- 49 What is Propagation?
  Ron Ham
- 50 Stabberies Not Included
  Peter Rouse GU1DKD
- 54 The Windom Revisited Dick Pascoe G0BPS
- 56 Radio Diary
- 57 Ten Spot

  John Petters G3YPZ
- PW Review
  Palomar M-827 SWR &
  Power Meter
  Mike Richards G4WNC
- 61 Backscatter

#### Regular Features

83	Advert Index
84	Book Service
16	News Desk 90
57	On the Air
59	PCB Service
13	Keylines
19	Services
81	Wanna Swap
41	Wireless-Line

Receiving You

COPYRIGHT® PW PUBLISHING LTD. 1990. Copyright in all drawings, photographs and articles published in Practical Wireless is fully protected and reproduction or imitation in whole or part is expressly forbidden. All reasonable precautions are taken by Practical Wireless to ensure that the advice and date given to our readers are reliable. We cannot however guarantee it and we cannot accept legal responsibility for it. Prices are those current as we go to press.

PUBLISHED on the second Thursday of each month by PW Publishing Ltd., Enefco House, The Quey, Poole, Dorset BH151PP, Printed in England by Blackmore Press, Shaftesbury, Dorset Tet 0747 53034. Distributed by Seymour, Winsor House, 1270 London Road, Norbury, London SW16 40H, Tet 01-679 1898, Fax 01-679 8907, Telex: 8812955. Sole Agents for Australia and New Zealend - Gordon and Gotch I Asia] Ltd., South Africa - Central News Agency, Ltd. Subscription Repartment, PW Publishing Ltd., Enefco House, The Quey, Poole, Oorset BH151PP, PRACTICAL WIRELESS is soid subject to the following conditions, namely that it shall not, without the written consent of the publishers first having been given, be lent, re-sold, hired out or otherwise disposed of by way of trade are than the recommended selling price shown on the cover, and that it shall not be lent, re-sold, hired out or otherwise disposed of in a mutilated condition or in any unauthorised cover by way of Trade, or affixed to or as part of any publication or adverbising, literary or pictorial matter whatsoever.

## **NEVADA** introduce the world's FIRST

1000 CHANNEL **PROGRAMMABLE SCANNER** 

### the

### Fairmate HP100E

 15 - 600MHz and 830 - 1300 MHz frequency coverage

 An incredible 1000 channel memory capacity

10 independent search bands

 A fast 40 channel per second search speed

 User-selectable search steps from 5KHz to 995KHz

Modes - AM. FM and new Wideband FM for commercial reception

- Selectable 10dB attenuator
- Keypad and rotary tune controls

Each Fairmate 100E comes complete with:

- Full set of high capacity Ni-Cads
- Two antennas (one VHF, one UHF)
- Carry case
- Shoulder strap
- Belt clip
- DC cable
- Earpiece for private listening

MANUFACTURERS OF MANY FAIRMATE ARE POPULAR AOR BRAND RADIOS! All this for under £300



for our latest Catalogue packed full of information on Scanners, Amateur & CB Radio use your credit card for same day despatch

HOTLINE: 0705 662145 FAX: 0705 690626



# 





## IC-24ET DUAL BAND FM HANDPORTABLE COMPACT, DUAL BAND, AND MULTI-FUNCTIONAL

The demands from discerning Radio Amateurs throughout the world increase as technology breaks new barriers.

ICOM's answer to these demands is the new IC-24ET. One of the most compact dual band transceivers in the world. Designed to fit easily and comfortably in your hand, the transceiver weighs only 340g, and measures just 52(w) x 136.5(h) x 24.5(d) mm.

The IC-24ET is so lightweight but has many features not found in larger bulkier handportables. Make telephone-style calls by using the crossband duplex function, simultaneous transmitting on the 144MHz band receiving on the 430MHz band and vice versa.

Enjoy operating with the many other features which are easily activated via the convenient keyboard. Frequency setting, Band selection, Memories, simplex/duplex scan functions, priority watch clock/timer and many other settings.

By connecting a 13.8v D.C. supply to the transceiver directly a full 5W of output power is available on both bands. A reduced power output occurs when operating with the supplied BP-82 nicad battery pack.

A dual band function display shows operating band frequencies with a lighting function for night operation. The power saver circuit ensures lower current drain during standby conditions and can be programmed without internal modifications.

#### **Options and Accessories:**

BA-TI Bottom cap
BC-72E Desktop charger
CP-12 Cigarette lighter cable
Speaker/Microphone
HS-51 Headset

MB-30 Mounting bracket
UT-50 Tone squelch (C.T.C.S.S.)

A variety of battery packs and carry cases are also available to suit your operating needs.

For more detailed information on the IC-24ET contact your nearest ICOM stockist.

Icom (UK) Ltd.

Dept PW, Sea Street, Herne Bay, Kent CT6 8LD. Tel: 0227 363859. 24 Hour. Fax: 0227 360155.

Visa & Mastercards: Telephone orders taken by mail order, instant credit & interest-free HP.

Despatch on same day whenever possible.

## Count on us!

## IC-726 HF/50MHz ALL MODE TRANSCEIVER HOT ACTION ON THE HF AND 50MHz BANDS

Now that the HF and 50MHz bands enter a period of intensity, conditions for long distance communications have never been better.



The new ICOM IC-726 is a compact, easy to use transceiver which covers the amateur bands from 1.8 to 50MHz. It can be used in your home, car and in portable locations on SSB, CW, AM and FM modes.

With minimal switches and controls enjoy uncomplicated operating for beginners or veterans alike. And ICOM have incorporated their superior DDS (Direct Digital Synthesizer) system, a feature that enhances PLL lock up times. The same feature is built into ICOM's state-of-the-art IC-781 advanced H.F. Transceiver.

Other features include a general coverage receiver, dual VFO's, band stacking registers, attenuator, preamp, noise blanker, RIT, memories and much more. R.F. output is 100W on the H.F. band and 10W on 50MHz band from separate antenna sockets.

An optional AH-3 H.F. Automatic Tuner will allow you to operate on the H.F. bands in any location. Just push the tuner switch on the IC-726 and the tuner automatically adjusts for a minimum VSWR. The tuner can match a 12M longwire across the 160-10M bands. Use the weather resistant AH-3

in your car (with AH-2b mount and whip) boat, at home or in the field.

#### **Options and Accessories**

Opnons an	d Accessories:
AH-3	H.F. Automatic tuner
AT-150	A.F. Automatic matching
	tuner
PS-55	AC power supply
CR-64	High stability crystal
FL-100	CW narrow filter 500Hz
FL-101	CW narrow filter 250Hz
SM6/SM8	Desk microphones
SP7	External loudspeaker

Icom (UK) Ltd.

Dept PW, Sea Street, Herne Bay, Kent CT6 8LD. Tel: 0227 363859. 24 Hour. Fax: 0227 360155. Visa & Mastercards: Telephone orders taken by mail order, instant credit & interest-free HP. Despatch on same day whenever possible.

# SMC South Midlands Co

SMC are pleased to be able to offer a wide range of receivers and scanners. We stock all the popular makes and models ranging from handhelds to

dedicated bases. Shown below are a few from our selection.

SCHOOL CLOSE, CHANDLERS FORD IND. EST., EASTLEIGH, HA

## FREE FINANCE — BUY NOW SAVE MON

SCANNERS SCANNERS

**SCANNERS** 



#### YUPITERU

These are the latest wideband scanners to hit the market and are already proving very popular. With very wide coverage 25-1300MHz (except 550-800MHz) and a host of operating features they are proving to be the 'ones to beat'.

MVT 5000 Handheld Scanner \$299.00 inc. VAT MVT 6000 Mobile Scanner \$345.00 inc. VAT

#### OTHER MAKES

The following scanners and receivers are normally available from stock (except R9000) and fully complement the rest of the range. £ 229.00 £1095.00 £3995.00 £ 989.00 £ 855.00 £ 487.29

UNIDEN 200XLT Handheld Scanner JRC NR0525 HF Receiver ICOM R7000 HF/MF/UHF Receiver ICOM R7000 VHF/UHF Receiver ICOM R71E HF Receiver AOR AR2002 VHF/UHF Scanner



SONY RECEIVERS

SMC are pleased to be able to offer the SONY range of Multiband Receivers. They feature all the technology allowing unequalled coverage of broadcast and shortwave bands, yet remaining both compact and easy to use. All the models illustrated cover VHF broadcast. SW broadcast and some SW or Air bands (only on certain models).

ICFPROBO

ICF-SW1E ICF-7600DS £229.00

£149.95 £159.00



#### **YAESU**

Yaesu receivers and scanners are designed and built to the highest specifications with meticulous attention to detail. This is borne out by the popularity of these two units, the FRG 9600 VHF/UHF scanner and the FRG 8800 HF

FRG 8800 0.15-30MHz Receive FRV 8800 118-174MHz VHF Converter FRG 9800 60-950MHz Scanner FG 9800 60-950MHz Scanner FC 9850X 0.15-30MHz HF Converter FC 1300 800-1300MHz UHF Converter £ 19.00 £ 119.00

#### SALE SPECIALS

REGENCY MX850E AM/FM 60-89, 118-136, 140-174 & 406-£179.00 VHF HANDY (RX40) FM 141-179.99MHz € 99.00 SKYVOICE AIRHANDY (KE3000) AM 118-136MHz Carriage £2.50 extra £129.00

## THE NEW FT1000



#### ADDITIONAL FEATURES

Other features include adjustable IF width, IF shift, IF notch and APF controls. AGC presentable for fast, medium and slow + defeat, on/off selectable, preamp + adjustable attenuator -6dB, -12dB, -18dB,. Adjustable - mic gain, RF power o/p, processor and drive controls. Built in electronic keyer with adjustable speed control. Twin independent frequency displays with mode indication + much more.

#### **BRIEF SPECIFICATIONS**

- ★ General Coverage Receiver 100kHz-30MHz
- Ham bands TX 160-10m
- Modes CW, USB, LSB, AM, FM, RTTY and PACKET
- VFO steps 10Hz CW, SSB, RTTY, 100Hz AM, FM, PKT
- Auto antenna impedance range 16.7 to 150 ohms
- Selectable receiver band widths 2.4Khz, 2Khz, 500Hz, 250Hz
- ★ Dual band receiver tuning and monitoring with balance control
- Power output up to 200 watts P.E.P. 50W AM
- Sensitivity preamp on SSB/CW 0.25 micro volts 10dB S/N
- ★ D.D.S. Direct Digital Synthesiser
- Dual selectable noise blankers with adjustable threshold
- Frequency stability ± 20ppm (0 to +50°C) ± 200Hz F3  $\pm$  0.5ppm (0 to +60°C),  $\pm$  150Hz, F3 with TXCO-1 fitted
- ★ 99 memories

LEEDS SMC (Northern) Nowell Lane Industrial Estate Leeds LS9 8JE Leeds (0532) 350606 9-5.30 Mon-Sat CHESTERFIELD Chest. (0246) 453340 9.30-5.30 Tues-Sat JERSEY SMC (Jersey)
1 Belmont Gardens
St. Helier, Jersey
Jersey (0534) 77067
9-5 pm Mon-Sat BIRMINGHAM SMC (Birminghan 504 Alum Rock Road Alum Rock Alum Hock Birmingham B8 3HX (021-327) 1497/5313 9.00-5.00 Tues-Fri 9.00-4.00 Sat

AXMINSTER
Reg Ward & Co Ltd
1 Western Parade
West Street Axminster Devon EX13 5NY Axminster (0297) 34918 9-5.20 Tues-Sat



SOUTHAMPTON SHOWROOM open 9.00-5.00 Monday to Friday, 9.00-1.00 Saturday. Service Dept open Mon-Fri 9.00-5.00. SOUTH WALES AGENT: John Doyle, Transworld Comms, Neath (0639) 632374 Day (0639) 642942 Eve. Closed Thursday

## mmunications Ltd. TYAESU

ITS. S05 3BY TEL: 0703 255111 FAX: 0703 263507 TLX: 477351

## 0% INTEREST SUBJECT TO STATUS

## PERFECT PORTABLES

What could Yaesu engineers do to improve on the hugely popular FTx90R series? The answer was easy, they designed and built the FTx90R2 series. The FT  $\times$  90R2 series of transceivers provide high performance and a 2  $\cdot$  5W output, when used with 'C' cells or nicads, ideal for serious portable operators, or when combined with matching linears, an easy to use compact multimode mobile or base station.

What more could you ask from a transceiver?



FT290R2 FT690R2 FT790R2

ALL THE ABOVE ARE SUPPLIED WITH FBA8, MH10E8 AND STRAP AS STANDARD.

#### **OPTIONS INCLUDE**

FL2025 2m 25W LINEAR £115.00 FL6020 6m 10W LINEAR £109.00 FL7025 70cm 25W LINEAR £139.00 FBA8 EMPTY CELL CASE £27.00 MMB31 MOBILE BRACKET £17.50 CSC19 VINYL CASE £8.50 NC26C NICAD CHARGER £11.50 FTS7 CTCSS UNIT £40.00

### LIGHT IN THE HAND AND ON THE WALLET

The newest range of handhelds from Yaesu have all the very best in current electronic circuit technology combined with outstanding ergonomic design to produce a powerful yet extremely compact family of radios. The cases have rubber gasket seals around all the external controls and connectors to keep out dust, rain or spray and are fully compatible with all the existing FT23R accessories.

Top of the range must be the amazing FT470 Dualbander with a full 5W RF output on both 2m and 70cm (with FNB12). Dual independent IF circuits allow simultaneous reception on both bands with an audio balance control. Forty-two memories, 4 VFOs, 20 button keypad, defeatable Automatic Power Off and Power Saver are just a few of the functions available at the touch of a button.

Next in line are the FT411 and FT811, single band 2m or 70cm transceivers. Up to a full 5W RF output is available (with FNB 12). A 16 button keypad gives access to all the comprehensive user functions including forty-nine memories, dual VFOs, defeatable Atuomatic Power Off and Power Saver to name but a few.



#### SMC NORTHERN (LEEDS) CLOSED SATURDAY AFTERNOONS

\*FREE FINANCE ON SELECTED ITEMS
On many regular priced items SMC offers Free Finance (on invoice balances over £120) 20% down and the balance over 6 months or 50% down and the balance over a year You pay no more than the cash price!
Details of eligible items available on request
"Subject to status."

PRICES & AV

Free interlink delivery on major equipment Small items, Plugs, Sockets, etc by post £1.75. Anten-nas, cables, Wires & larger items. Lynx up to £5. Interlink delivery available, upon request for items other than radios from £7.30 depending on weight. Same day despetch whenever possible.

YAESU DISTRIBUTOR WARRANTY Importer warranty on Yaesu Musen products. Ably staffed and equipped Service Department. Daily contact with the Yaesu, Musen-factory. Tens of thousands of spares and lest equipment.

PRICES & AVAILABILITY SUBJECT TO CHANGE WITHOUT PRIOR NOTICE



WX2 VHF/UHF Base

ARF

## South Midlands Communications Ltd.


#### **COMET & HOKUSHIN ANTENNAS**

New from Hokuskin, an exciting range of high performance antennas, the WX1 has been a best selier for some time now, available are its bigger brothers the WX2 and WX4. Both are multi section 2m/70cm collinears and the mechanical construction the best we have sem yet. On the mobile front a new mini dual band mobile, the HS-727SK, very similar to the Comet CHL21J, and tests with our network analyser confirm its compatibility with our existing range of gutter and mag mounts. Also available a low profile hatchback mount and cable, the SS-81, two new dual band antennas, the very slim VM-720SKR and the compact HS-727VMS. Both are suitable replacements for the 70N2M. For the HF enthusiasts a compact 10m HB9CV dual driven element antenna that is extremely light and very clearly. cleverly constructed.

WX4 VHF/UHF Base 144/432MHz 7.8/10.8dB gain HS-727SS VHF/UHF Mobile 144/432 mini 1/4 5/8 wave 144/432MHz 6/8dB gain 200W max Dual driven element 6dBi gain 500W PEP max MOBILE ANTENNAS **DUAL BAND BASE ANTENNAS** .£4.95 WX1 2m/70cm colinear...... 2m 5/8 wave folding £13.25 WX2 2NE 2m/70cm colinear. 78B WX4 2m 7/8 wave. £15.00 2m/70cm colinear, high gain .... 2m 7/8 wave folding...... 2m 8/8 wave 70cm 2 x 5/8.... Duplexer Viess 1.6-150/410-460MHz 125.50
ANTENNA MOUNTS £33.73 70cm 3 x 5/8.. 70cm 2 section colinear .... £32.80

**DUAL BAND MOBILE GCCA** Gutter mount and cable ... CHL21J Mini dual band mobile..... .. £14.95 HDTMCA S/S trunk mount and cable ..... 09 812 CHL23.I Small dual band mobile SOMM Mag mount and cable... £12.75 S/S hatch back mount NEW ..... £11.25 2m 6/8 70cm 3 x 5/8..... 7ON2DX £37.75 **RS17** Mini hatch back mount NEW ...... £12.50 HS-727SS Dual band mini antenna NEW 616 95 R\$16 Mini gutter mount NEW ..... £12.50 HS-727VMS 2m 1/2 70cm 2 x 5/8 NEW ..... £25.95 SS-B1 Mini back mount & cable NEW... VM-7020SKR2m 1/2 70cm 2 x 5/8 NEW £24.95 CK-3LX Cable assembly for RS16, 17, TBR £19.95

CARRIAGE BASE ANTENNA £7.50, MOBILE ANTENNAS £4.00, CABLES AND MOUNTS £3.50



#### **ROTATORS**



Superb engineering standards combined with nin sharp setting accuracy means new technology from Yaesu create Kenpro Hygain.

	A CONTRACTOR OF THE PARTY OF TH	
ROTATORS	100	
AR200XL	OFFSET TYPE 3 WIRE	.£38.50
G-250	BELL TYPE TWIST/SWITCH CONTROL	.£78.00
G-400	BELL TYPE METER CONTROLLER	
G-400RC	BELL TYPE ROUND CONTROLLER	
G-600RC	BELL TYPE ROUND CONTROLLER	£219.00
CD45	BELL TYPE METER CONTROLLER	£218.90
HAM1V	BELL TYPE METER CONTROLLER	£327.00
T2X	BELL TYPE METER CONTROLLER	
G-800SDX	BELL TYPE 450 DEG VAR. SPD	
G-1000SDX	BELL TYPE 450 DEG VAR. SPEED	
G-2000RC	BELL TYPE ROUND CONTROLLER	
KR500	ELEVATION METER CONTROLLER	
KR5400	AZIMUTH/ELEV DUAL CONTROL	£279.00
RC5-1	BELL TYPE ROUND CONTROLLER	
RC5A-3	BELL TYPE VAR. SPEED AND PRESET	
RC5B-3	BELL TYPE VAR. SPEED AND PRESET	£675.00
ROTATOR HA	IDDWIDE	
AR200AB		017.50
KS505		C10.05
GS-065		
GC-038	LOWER MAST CLAMP G-400, 600 etc	
GC-038 9523	CHANNEL MASTER BEARING	
CK46	ROTARY BEARING 1.5-2.5 MAST	£24.05
MC1	LOWER MAST CLAMP RC5 SERIES	626.00
		. 123.00
	ONTROL CABLE	
RC5W	5 WAY G-400RC, 800, 1000SDX PER MTR	
RC6W		£0.66
RC8W	8 WAY HAMIV, T2X 2000RC RC SERIES	

ROTATORS FREE, ROTATOR HARDWARE \$2.85, ROTATOR CABLE

£3.50 UP TO OVER 20 MTS, OVER 20 MTS. £5.00

#### STRUMECH VERSATOWER

10m 2 ele HB9CV

675.00

299.00

C99 95

... £25.50

| MINITOWER 10M10 Series | 10M10P30 | 30FT POST MOUNT...... | 10M10P30 | 30FT BASE PLATE MOUNT | 10M10FB30 | 30FT FIXED BASE MOUNT. €530.76 STANDARD 13M20 SERIES
STANDARD 13M20 SERIES
13M20P26 25FT POST MOUNT
13M20P30 60FT POST MOUNT
13M20P30 60FT POST MOUNT
13M20P30 40FT FIXED BASE MOUNT
13M20F30 40FT FIXED BASE MOUNT
13M20F30 40FT FIXED BASE MOUNT
13M20B730 40FT BIXED BASE MOUNT
13M20B730 40FT BIXED BASE MOUNT
13M20B730 40FT BASE PLATE MOUNT
13M20BP30 40FT BASE PLATE MOUNT
13M20BP40 40FT BASE PLATE MOUNT
13M20BP30 50FT BASE PLATE MOUNT 6646.30 £761.30 £317.40 £481.85 £596.85 £750.95 6845.25 25FT MOBILE TOWER £2387.40 **60FT MOBILE TOWER** 13M20M60 \$2557.60 HEAVY DUTY 16M20 SERIES 40FT POST MOUNT 60FT POST MOUNT 80FT POST MOUNT 16M20P40 090270 16M20P80 £1426.00 80FT POST MOUNT.
40FT FIXED BASE MOUNT.
60FT FIXED BASE MOUNT.
80FT FIXED BASE MOUNT.
40FT BASE PLATE MOUNT
60FT BASE PLATE MOUNT
80FT BASE PLATE MOUNT
40FT MOBILE TOWER.
80FT MOBILE TOWER. 16M20FR40 ¢64400 16M20FB60 16M20FB80 16M20RP40 16M20BP60 16M20M40 16M20M60 80FT MOBILE TOWER

£763.60 £1219.00 €851 00 £2847.40 £2967.00 ALL TOWERS EXCEPT MOBILES ARE AVAILABLE FROM STOCK 10M10 SERIES SUPPLIED WITH STANDARD WINCHES. 13M20 & 16M20 SERIES ALL SUPPLIED WITH AUTO BRAKE WINCHES. ALL ARE SUPPLIED WITH H2R HEAD UNIT DRILLED TO TAKE GS-065 BEARING. HOLDING DOWN BOLTS FOR BP AND FB TOWERS ARE AVAILABLE AT £28.75 PER SET EXTRA. ALTERNATIVE WINCHES AND HEAD UNITS ARE AVAILABLE AT EXTRA COST DELIVERY IS BY QUOTATION DEPENDENT UPON DISTANCE

#### **MORSE KEYS**





MORSE KEYS			p.p.
HK702	STRAIGHT KEY	£42.75	£1.75
HK703	STRAIGHT KEY	£49.69	£1.75
HK704	STRAIGHT KEY		£1.75
HK705	STRAIGHT KEY		£1.75
HK706	STRAIGHT KEY	£28.95	£1.75
HK707	STRAIGHT KEY	£25.49	£1.75
HK708	STRAIGHT KEY		£1.75
HK710	STRAIGHT KEY		£1.75
HK711	STRAIGHT KEY KNEE MOUNTING.		£1.75
BK100	MECHANICAL BUG	£41.45	£2.00
MK701	SINGLE LEVER PADDLE		£1.75
MK702	SINGLE LEVER PADDLE		£1.75
MK703	SQUEEZE KEY	£37.00	£1.75
MK704	SQUEEZE KEY		
MK705	SQUEEZE KEY		
MK706	SQUEEZE KEY	235.00	£1.75
HK802	DELUXE BRASS KEY	£99.95	
HK803	DELUXE BRASS KEY	£89.95	€2.50
HK804	DELUXE BRASS KEY	£95.00	£2.50
MORSE EQUIPM	MENT		
KP100		£109.25	€2.50
DEWSKEYSTD	STAR MASTER KEYER	£54.69	€2.50
DEWSKEY M	STAR MASTERKEY MEMORY	£94.99	£2.75
D70	MORSE TUTOR	£63.40	FOC
DATA TERMINA	1		
PK232/FAX	MULTIMODE DATA TERMINAL	20 0803	FOC
PK232/MAIL	MULTIMODE DATA TERMINAL		100
TINEUE MIPAL	CAW Mail Drop	.1319.93	

**SOUTHAMPTON (0703) 255111 CHESTERFIELD (0246) 453340 AXMINSTER (0297) 34918** 

LEEDS (0532) 530606 **BIRMINGHAM 021 327 1497** 

For full addresses see previous page.



BREDHURST ELECTRONICS LTD. High St, Handcross, W. Sx. RH17 6BW (0444) 400786

#### SITUATED AT SOUTHERN END OF M23 — EASY ACCESS TO M25 AND SOUTH LONDON

RECEIVERS	
HF225	£395
iCR71	£855
R2000	£595
VC10 V.H.F. Converter	£161
FRG8800	£649
FRV8800 V.H.F. Converter	£100
R5000	£875

HF TRANSCEI	VERS
TS950s	£3199
TS940s	£1995
TS440s	£1138
TS140s	£862
TS680s	£985
FT767GX	£1599
FT757GX2	£969
FT747GX	£659
IC765	£2499
IC751A	£1500
IC735	£979
IC725	£759
IC726	FGRG

IC/25	£/59
IC726	£989
2M TRANSCEIV	ERS
TH25E	£238
TH205E	£199
TH215E	£228
TS711E	£898
TR751E	£599
TM231	£289
FT411 + FNB10	£259
FT290R II	£429
FT211RH	£309
FT212RH	£349
IC2GE	£265
IC228H	£385
IC275E Inc PSU	£1069
IC2SE	£275
IC2SET	6206

70CM TRANSCEIVERS	
/UCIVI TRAIN	SCEIVENS
TS811E	£908
TR851E	£699
TH405E	£245
TH415E	£268
FT790Rii	£499
FT711RH	£349
FT712RH	£375
IC4GE	£299 £310
ICASE ICAARE	£429
IC440E	2723

IC4SE	£310
IC448E	£429
DUAL BAND TRANSCEIVERS	· 6 <sup>2</sup> .
TM721E	£699
TS790E	£1495
FT470R + FNB10	£423
FT736R	£1369
FT4700RH	£675
IC32E	£399
IC3210E	£499

IC2500E	2073
SCANNING RECEI	VERS
ICR7000 FRG9600M R21 AR2002 R535 Airbend STANDARD AX700E	£989 £509 £465 £487 £249 £575
ANTENNA TUNER	UNITS
FHT7700	£59

ANTENNA TU	<b>NERUNITS</b>
FHT7700	£59
FC757AT	£349
AT230	£208
AT250	£366
ICAT 100	£379
MFJ941D	£105
MFJ949C	£158

#### DATONG P&P AD370 Active Antenna FL3 Multimode Filter D70 Morse Tutor ASP Speech Processor £77.62 £145.54 £00 £3.40 £00 £3.40 £00 3.00 £145.54 2.00 2.00 2.00 2.00

SA4502way SO239	£19.49	1.50
SA450N 2way N	£26.99	1.50
Drae 3way SO239	£18.69	1.50
Drae 3way N	£24.15	1.50
C54 4way BNC	£30.39	1.50
MFJ-1701 6way SO239	£30.72	1.50

POWER SUPPLIES		
BNOS 12/5E	£74.75	5.00
BNOS12/20E	£178.25	5.00
DRAE 6amp	£78.72	3.00
DRAE 12amp	£104.71	5.00
DRAE 24amp	£151.34	5.00

R537S Airband	£69.00	2.00
Sony Air 7	£249.00	2.00
Win 108 Airband	£175.00	2.00
AOR AR900	£199.00	2.00
YUPITERU MVT5000	£299.00	

PALOMAR ANTENNA PRODUCT	rs
Antenna Noise Bridge — Up to 100MHz Tuner-Tuner — Tune your ATU transmitting LED S.W.R. Meter — Auto SWR up P.E.P. 9:1 Balun. For the T2FD Antenna.	£99.95

## ANTENNA RANGE J Beam 'Minimax' Tribander J Beam TB3 MK3 Tribander Buttemut HF6VX Butternut HF2V Cushcraft A3 Tribander Cushcraft 2M 15WB Tonna 20505 5ele 50MHz Tonna 20809 9ele 144MHz G Whip tribander L94.39

	P&P
£33.50	2,50
£42.50	2.50
£20.00	2.00
£22.00	2.00
£81.79	2.50
£77.09	2.50
	2.50
	£33.50 £42.50 £20.00 £22.00 £81.79

FILTERS		
AKD HPF1 AKD Braid Breaker AKD Notch Filter	£6.75 £6.75 £7.75	1.00 1.00 1.00
BNOS Low pess filter 6m LF30A Low pess filter	£29.95 £32.26	1.50

ANTENNA BITS		
HI-Q Balun 1:1 5kW PEP.	£13.95	1.00
Bricomm Balun 4:1 1kW	£14.95	1.00
Bricomm 7.1MHz Epoxy Traps (pair)	£12.65	1.50
Self Amalgamating Tape 10m x 25mm	£4.25	0.75
T-piece polyprop Dipole centre	£1.60	0.25
Small ceramic egg insulators	£0.65	0.20
Large ceramic egg insulators	£0.85	0.20

CABLES ETC.	
URM67 low loss coax 50 ohm per metre UR76 50 ohm coax dia. 5mm per metre UR70 70 ohm coax per metre UR95 50 ohm coax dia. 2.3mm per metre	£0.35 0.10 £0.35 0.10

## PALOMAR TUNER TM



#### £99.95

Do you use an antenna tuner? Then you need the new Palomar Tuner-Tuner to tune it to your operating frequency without transmitting. Just listen to the Tuner-Tuner's noise with your receiver. Adjust your tuner for a null and prestol you have 1:1 SWR. It's as simple as that.

#### PALOMAR R-X NOISE BRIDGE



#### **PALOMAR**

**SWR & POWER METER** 



#### £124.95

●The only meter that shows PEP output directly, accurately, instantly.

Shows power and SWR on bright red light bars. See PEP and SWR while you talk! Automatic "hands-off" SWR reading. Power ranges 20-200-2000 Watts. Works from 1-30 MHz. Power required 12-V DC.

#### Learn the truth about your antenna.

The Palomar R-X Noise Bridge tells you if your antenna is resonant or not and, if it is not, whether it is too long or too short. It gives resistance and reactance readings on dipoles, inverted Vees, quads, beams, multiband trap dipoles and verticals from 1 to 100 MHz.

GOODS NORMALLY DESPATCHED WITHIN 24 HRS. – PRICES CORRECT AT TIME OF GOING TO PRESS – E&OE

MAIL ORDER & RETAIL

#### PALOMAR PREAMPLIFIER



#### £149.95

Can't hear the weak ones when conditions are bad? Receiver lacks sensitivity on 20, 15 or 10? Get the world famous Palomar preamplifier. Tunes from 160 to 6 meters. Gives 20 dB extra gain and a low noise figure to bring out those weak signals. Reduces image and spurious responses too.

An RF sensing circuit bypasses the preamplifier during transmit. The bypass handles 350 Watts.

#### BALUNS SPECIAL ORDER ONLY



1:1 & 4:1 HIGH POWER VERSIONS ALSO AVAILABLE

1.7-30 MHz.350W PEP, Ratios to match 50/ 75/100/150/200/250/300/375/450/600/800 ohms. Specify ratio. Model PB £23.95

BREDHURST ELECTRONICS LTD HIGH ST, HANDCROSS, W. SUSSEX. RH17 6BW (0444) 400786

Open Mon-Fri 9am-5pm except Wed 9am-12.30pm. Sat 10am-4pm

## GAREX THE ORIGINAL SCANNER SPECIALISTS

Pioneers in the UK scanner market. The Company that offers its customers the security of complete service backup. Experienced technical staff to help you make the right choice we stock all major brands, so we don't pressurise you into buying the model we want you to have. Reliable equipment, fully tested before despatch with guaranteed factory-backed in-house maintenance if required. If we cannot service it, we don't sell it. You can trust Garex!

#### SECONDHAND STALL!

Our large turnover of scanners means we always have a range of fully reconditioned and guaranteed secondhand items. Ask for list.

#### LATEST MODELS

Contact us for details.

#### **AOR 2002** THE WIDE RANGE SCANNER

- Covers: 25-550MHz, 800MHz-1.3GHz AM & NFM & WFM on all bands
- Computer interface socket
- 20 memories
- Compact size 12V dc operation
- Up/down step control knob



£487

#### **REVCO RS-3000**

- THE COMPACT SCANNER

  \* Size only 6"×2"×8"

  \* Covers: 26-32MHz, 60-90MHz, 118-180MHz, 380-512MHz
- AM & FM all bands
- Liquid crystal display
- 50 memories
- Scan, search, priority

£225

#### **AOR 800E**

#### THE SMALLER HANDY-SCANNER

- Covers: 75-106MHz, 118-175MHz, 406-496MHz, 830-950MHz
- AM & NFM programmable on all bands
- Full scan & search functions are available
- 20 memories

Measures only 2.5"×5.5"×2"
Nicads, charger & BNC whip antenna included in £169.50

#### JIL SX-200N

THE SUPERIOR SCANNER

- The choice of the professionals
- Proven reliability Covers: 26-88MHz, 108-180MHz, 380-514MHz
- AM & NFM on all bands Positive action keyboard
- 16 memories 12V dc & 240V ac

£325

#### JIL SX-400 THE PROFESSIONAL SCANNER

Basic coverage 26-520MHz AM. NFM & WFM

- Expandable from 100kHz to 1.4GHz with SSB and CW
- Computer control options
- IF output terminals

Specifications set by professionals

£649

#### **BLACK JAGUAR BJ200 Mk III**

THE VALUE FOR MONEY HAND SCANNER

- UK version
- Wide coverage 26-30MHz, 60-90MHz, 108-180MHz, 210-260MHz, 380-520MHz.
- AM and FM all bands, manual and programmable
- Nicads, charger, soft case, flexwhip antenna. Car adaptors and other accessories available.

£199

#### AOR900 UK

#### THE FAVOURITE HAND SCANNER

- UK version full service backup.
  Covers 108-180MHz, 220-280MHz, 300-380MHz, 420-470MHz, 830-950MHz.
- AM and FM all bands, manual and programmable.
- 100 memories (5 banks of 20).

Nicads, charger, flexiwhip antennas.

£199

#### WIDE-BAND PRE-AMPLIFIERS

The problem with omni-directional wide-band antennas is their lack of gain. The REVCO PA3 range of wide-band pre-amplifiers complement the antennas and compensate for their short-comings. The basic spectification of the products is similar: coverage 20MHz-1GHz, at 1GHz: minimum gain 13dB, noise factor 5.5dB. Choose from a mast-head version (PA3) or a standard die-cast box style (PA3). Best results are normally obtained from the masthead model which gives a boost to weak signals which would otherwise have been lost in the feeder cable. Also feeder cable noise is not amplified which is the case if the amplifier is mounted at the base of the feeder. On the other hand, the die-cast box version requires no special installation and Is readily taken out of circuit. The masthead model is supplied with a special power unit which feeds the

requires no special installation and Is readily taken out of circuit. The masthead model is supplied with a special power unit which feeds the DC supply into the antenna feeder. No psu is provided for the PA3I as any 9-15V DC source is suitable (current requirement about 25mA).

The PA3I finds application in instrument work, e.g. input to spectrum analysers, boosting the output from signal generators to give a low-power TX.

The standard version of the PA3I has BNC sockets and is designated "PA3I/B"; available to special order N-type sockets ("PA3I/N") or SO239 ("PA3I/S").

A special feature of the PA3 series is a high-pass filter to attenuate frequencies below 20MHz; high-power HF & ME broadcast stations can be very troublesome! & MF broadcast stations can be very troublesome

PA3 Masthead, with PSU £49.95 PL259 N-type £53.95

PA31/B BNC £35.50 PA31/N N-type £38.95 PA31/S S0239 £35.50

#### REVCONE

The UK's favourite discone composed of traditional

The UK's favourite discone composed of traditional British quality engineering. 
The REVCONE works well without exaggerated advertising claims. It is designed to cover 50 to 500MHz, and thousands of satisfied users will testify to its efficiency. Unlike some manufacturers we do not quote inflated figures for galn. A gain figure is meaningless unless the reference point is stated. Optional vertical whip feature: It is possible to fit a vertical whip section to a discone. We do not want to give you the "Hard self!" where this vertical element is concerned but

whip section to a discone. We do not want to give you the "Hard sell" where this vertical element is concerned, but there is some evidence that it may improve the performance of the antenna around the resonant frequency of the whip. That's why we make it an optional feature.

Another option is the N-type connector instead of the popular SO239. N-types give a better UHF performance, but they cost a bit more. The choice is yours.

Because the REVCONE is British-made by a company which has been in business for 30 years, you buy with confidence, knowing that there is back-up should anything go wrong.

Standard model (S0239 socket) £35.95 N-socket model £37.95 Cable and plugs available





## TESTING! TESTING! TES

INCREDIBLE

PROFESSIONAL EQUIPMENT AT AMATEUR PRICES

#### 1 GHz Universal **Counter Timer**

This high quality, 10Hz to 1GHz multiple function counter has an 8-digit, high brightness, 7-segment LED display and a high

stability crystal oscillator for maximum accuracy. The meter has six function switches - 3 Frequency Modes, Period, Totalise and Check Modes. A HOLD switch allows you to halt the display whilst the count continues. The unit has heavy-duty rubber feet and a fold-away tilt stand. Supplied with a 2m mains lead, a 1m lead with a BNC plug at one end and red and black crocodile clips at the other, plus a comprehensive operator's manual.

#### 20MHz Triple-Trace Oscilloscope

**VALUE AT JUST** 

A precision laboratory 3 channel - 3 trace oscilloscope packed with features you'd expect to pay TWICE the price for:

★ Sensitive vertical amplifier 1mV/div allows very low level signals to be easily observed ★ 150mm rectangular CRT has internal graticule to eliminate parallax error ★ X-Y mode allows Lissajous patterns to be produced and phase shift measured ★ TV sync separator allows measurement of video signals ★ 20ns/div sweep rate makes fast signals observable \* Algebraic operation allows sum or difference of Channel 1 and 2 to be displayed ★ Stable triggering of both channels even with different frequencies is easy to achieve \* 50mV/div output from Ch 1 available to drive external instrument e.g. frequency counter

★ Hold-Off function permits triggering of complex signals and periodic pulse waveforms



#### Multipurpose **Dip Meter**

A multipurpose transistor dip meter covering the range 1.5MHz to 250MHz in six overlapping ranges. This unit can be used as a dip meter or absorbtion wavemeter and an audio signal output is also provided for connection to a crystal earpiece. Battery check function. Supplied with a comprehensive operator's manual.

ONLY 9.95 MDM50







PHONE BEFORE 5PM FOR SAME DAY DESPATCH

POP INTO A MAPLIN SHOP TODAY AND DISCOVER A UNIQUE SHOPPING EXPERIENCE

All items will be on sale in our shops in Birmingham, Bristol, Leeds, Hammersmith, Edgware, Nottingham, Southampton, Southend-on-Sea, Reading and Newcastle.

After Spm you will be connected to our 24 hour answering service with which you can leave your order. Please have ready your Customer Number, reference numbers, and Credit Card defails when you telephone.

#### **Co-Axial Cable Stripper**

This handy stripper tool will quickly become indispensable. Removes the inner and outer sheath of co-axial cables simultaneously and will accommodate cables from 4mm to 7mm diameter.

ONLY CCS50

Order Coupon	Send this coupon to P.O. E	Box 3, Rayleigh, Essex	SS6 8LF
Quantity	Description	Code	Price
ddress	Post Code	H order below £9 25 add 75p. 4 between £9 25 and £10, make £9 25 and £10 make £10 Add Camage Total	75p
	ny Credit Card account for the cost	of goods despatched.	
redit Card No.			
ccess Amex Visa		Delete	as requir
ordering by Credit Car			

## **ICS**

#### **ICS Electronics Ltd**

#### **Superior Quality Amateur Radio Accessories**

#### MM-3: The Ultimate Morse Keyer



- 44,000 characters in 20 soft partitioned memories
- 2-99 wpm speed selection
- Morse trainer with real time QSO simulator

The MM-3 has attracted excellent reviews in the UK amateur radio press. The CW contester will find that its advanced features, such as automatic serial number generation, will give his station the competitive edge. The novice, wishing to learn or improve his or her CW technique will find it invaluable.

MM-3: £169.95 inc VAT plus £5.00 post and packing

#### AT-300 Antenna Tuner



- 300 watts continuous rating
- Built in power/ SWR meter
- Balanced, unbalanced outputs
- Four switched antenna outputs

The AT-300 uses a unique low pass filter design, giving genuine harmonic reduction. The large, attractive cabinet keeps inductor 'Q' high and insertion losses low. Superior engineering and attractive design make this a desireable addition to any shack.

AT 300: £209.95 inc VAT plus £5.00 post and packing

ICS Electronics Ltd. Unit V, Rudford Industrial Estate, Arundel, West Sussex BN18 0BD **Telephone: 0800 525142 (Orders)** 0903 731101 (Enquiries) Facsimile: 0903 731105

RST MAIL ORDER CO. LANGREX SUPPLIES LTD, 1 MAYO ROAD, CROYDON SPECIAL EXPRESS MAIL ORDER SERVICE

9.3				
	EME7 2.50	PY82 1.50	6AS7G 8.75	6SA7 3.00
AZ31 4,00				
CL33 8.50	EN91 6.50	PY83 1.26	6AT6 1.25	6SC7 2.75
DY86/7 1.50	EY51 2.75	PY88 2.00	6AU5GT 5.00	69G7M 2.50
DY802 1.50	EY96 1.75	PY500A 4.00	6AU6 2.50	6SJ7 3.25
E89CC 10.33	EY88 1.78	PY800 1.50	6AW8A 3.75	6SK7 3.50
E180F 12.05	EY500A 3.00	PY801 1.50	6B7 3.25	6SL7GT 3.00
E810F 35.48	EZ80 , 1.80	QQV02-6 19.50		6SN7GT 3.00
EABC80 1.25	EZB1 1.60	QQV03-10 <b>5.00</b>	68A6 1.50	6SS7 2.75
EB91 1.50	GY501 <b>3,00</b>	QQV03-10 Mull 15.00	6BA7 5.00	6U8A 2.25
EBF80 1.50	GZ32 4.00	QQV03-20A 25.00	6BE6 1.50	6V6GT 4.25
EBF89 1.50	GZ33 4.75	QQV06-40A 27.50	6BH6 2.50	6X4 3.00
EC91 8.00	GZ34 MuMGE 7.50	QQV06-40A Mul39.50	6BJ6 2.25	6X5GT 1.75
ECC33 4.50	GZ37 4.75	OC03-12 6.00	68N6 2.00	12AX7 1.75
ECC35 4.50	KT61 7.50	R18 3.00	6BQ7A 3.50	12BA6 2.50
ECC81 1.75	KT86 15.00	R19 9.24	6BR7 <b>6.00</b>	12BE6 2.50
ECC82 1.75	KT66 GEC 30.00	SP41 8.00	6BR8A 3.50	128H7A GE 6.50
ECC83 Siemens 2.25	KT77 Gold Lion 12.00	SP61 4.00	6BS7 6.00	128Y7A GE 7.00
ECC85 3.50	KT88 16.00	U19 13.75	6BW6 0.00	12E1 17.00
ECC88 3.50	N78 16.00	U25 <b>2.50</b>	6BW7 1.50	12HG7 12GN7 5.50
50000 3.30				
ECC91 8.93	OA2 3.25	U26 2.50		30FL1/2 1.38
ECF80 1.50	OB2 4,36	U37 9.00	8C4 1.25	30P4 <b>2.50</b>
ECH35 3.00	003 2,50	UABC80 1.25	6C6 <b>3.50</b>	30P19 2.50
ECH42 3.50	003 2.60	UBF89 1.50	6CB6A 2.50	30PL13 1.80
ECH81 3.00	PC86 2.50	UCH42 4.00	8CD8GA 5.00	30PL14 1.80
ECL80 1.50	PC88 2.50	UCH81 2.50	6CL6 3.75	5728 70,00
ECL82 1.50	PC92 1.75	UCLB2 1.75	8CG7 GE 5.25	805 45.00
ECL83 3.00	PC97 1.75	UCL83 2.75	6CH6 13.00	
ECL86 1.75	PC900 1.75	UF89 2.00	6CW4 8.00	811A 15.33
EF37A 5.00	PCF80 2,89	UL41 10.00	6D6 3.50	812A \$2.50
EF39 2.75	PCF82 1.50	UL84 1.75	6DQ5 GE 12.00	813 65.00
EF41 3.50	PCF86 2.50	UY41 4.00	6DQ68 4.75	8417 GE 11.50
EF42 4.50	PCF801 2.50	UY85 2.25	6EA8 3.00	866A 35.00
EF50 2.50	PCF802 2.50	VR105/30 2.50	6EH5 1.86	872A 20.00
	PCF805 1.70		6F6 3.00	931A 18.50
EF54 5.00				
EF55 3.50	PCF808 1.70	Z759 <b>25.00</b>	8GK8 3.50	2050A GE 9.95
EF80 1.75	PCH200 3.00	ZB03U 25.00	6H6 3.00	5783 6.80
EF86 5.00	PCL82 2.00	2021 3,25	6HS6 3.77	5814A 4.00
EF91 2.95	PCL83 3.00	3B28 15.00	6.15 4.50	5842 10.00
FP92 6.37	PCL84 2.00	4CX250B 41.00	6,16 2,00	8080 <b>0.00 L</b>
EF183 2.00	PCL85 2.50	5R4GY 5.50	6J7 4.75	61468 GE 15.00
EF184 2.00	PCL86 2.50	5U4G 4.50	6JB6A GE 9.50	
				6550A GE 13.85
EH90 1.75	PCL806 2.60	5V4G 2.50	6JE6C 8.50	6883B GE 15.95
EL32 2.50	PD500 6.00	5Y3GT 3.50	6JS8C GE 11.25	6973 8.75
EL33 7.50	PFL200 2.50	5Z3 4.00	6K6GT 2.75	7025 GE 7.00
EL34 Mullard 10.00	PL36 2.50	5Z4GT 2.50	6K7 3.00	7027A GE 12.50
EL34 Siemens 4.50	PL81 1.78	6/3OL2 1.75	6108 3.00	7581A GE 11.95
EL36 2.50	PL82 1.80	6AB7 3.00	6KD6 GE 41.95	7586 18.00
ELL80 25.00	PL83 2.50	6AH6 5.00		7587 23.00
			6L6G 7.50	
EL81 5.25	PL84 2.00	6AK5 5.98	6L6GCSYL 9.00	7868 8.50
EL84 2.25	PL504 2.60	6AL5 1.90	6L6GC Siemens 4.50	8068 GE 11.50
EL86 2.75	PL508 6.50	6AM6 0.02	6L6GC GE 9.50	8417 GE 11.50
EL91 7.30	PL509 8.00	6AN5 4.78	6L7 2.50	
EL95 2.00	PL519 5.00	6AN8A 4.50	61.06 8.50	
EL360 18.50		6AO6 3.25		Prices correct when
				going to press
EM34 8.50	PY33 2.50	6ARS 25.00	12AX7A GE 7.00	0 0 to proces
EM81 2.50	PY81 1.50	6AS6 0.66	6RHH8/6KN8 10.00	

Open deily to callers: Mon-Fri 9 a.m.-4p.m.
Valves, Tubes and Transistors – Closed Satturds
Terms C.W.O. only, allow 7 days for delivery.
Quotations for any types not listed S.A.E.
Tots and packing £1.00 per order + VAT
VSA CARDS ACCEPTABLE OVER TELEPHONE

Open 6 days a week. 24 Hour Mail Order Service. ids normally despatched by return of post. POSTAGE-CARRIAGE EXTRA AT COST

#### COMMUNICATION CENTRE OF THE NORTH

The largest range of communications equipment available in the North. Full range of receivers, transceivers, antennas, power supplies, meters. Ali tubing - wall brackets - rotators - insulators.

#### **FULL KENWOOD RANGE IN STOCK.**

BUTTERNUT		SCANNING RECEIVER RANGE	
HF2V 40-80m vertical	£142 NN	AR300 Base Station	
20 MRK 20m add on kit	C22 40	AR2002 Base Station	
		AR950 Base Station	
HF6VX 6 band vertical		AR900 Hand Held	
TBR160S 160m Add on kit		AR800 Hand Held	£165.00
HF4B Triband Mini Beam		JUPITER II Hand Held	€299.00
NEW R5 5 Band Vertical	£259.00	JUPITER MV600 Base Station	
CUSHCRAFT		ICOM R700 Base Station	
A3 3 element Tribander	£220 00	R535 Airband Base Station	
A4 4 element Tribander		WIN 108 Hand Held Airband	£175.00
10-3CD 3 element 10m		AR1000 Hand Held	\$249.00
		SWR/POWER METERS	
15-3CD 3 element 15m		MFJ 815 HF 2kw SWR/PWR	657.32
20-3C2 3 element 20m		Ym1E Twin Meter 3.5-150MHz	
AP8 8 band 25ft vertical		DIAWA CN410M 35-150MHz	
AV5 5 band 25ft vertical		DIAWA CN460M 140-450MHz	
18 element 2m Boomer		NS660P 1.8-150MHz + PEP	
15 element 2m Boomer	£98.95	KOYO-100 1.8-60MHz	
ANTENNA TUNERS		KOYO-200 1.8-200MHz	
Kenwood AT230	C200 00		
		KOYO-400 140-525MHz	E122.00
MFJ 962B 1.5k Tuner		DUMMY LOADS	
MFJ 949C 300W Versatuner		DL60 60 watt	
MFJ 941D watt Basic		MFJ2600 300 watt	£30.00
MFJ 1601 Random Wire Tuner		NEW MDDEL	
Kenwood AT250 Automatic	£366.00	HF225 GENERAL COVERAGE RECEIV	ER £395.00
A FULL RANGE OF RECEIVERS	FOR AIR-BAI	ND - MARINE - SHORT WAVE - AVAI	LABLE

GSRV full size £16.50, half size £14.50 Full range of Antenna – Accessories plus full range of VHF – UHF – HF mobile Antennas. Alpha HF Linears now available.

Full range of RSGB and ARRL publications in stock. **FULL TEN-TEC RANGE** Part Exchanges welcome. Second hand lists daily. Send S.A.E. for details of any equipment. HP terms. Access/Barclaycard facilities. NOW AVAILABLE "Paragon", "Corsair", "Argosy", "Century", "Omni V"

Phone 0942-676790.

STEPHENS JAMES LTD. 47 WARRINGTON ROAD, LEIGH, LANCS. WN7 3EA.

plus all accessories

Prices excluding VAT add 15%

## Keylines


Valves are here to stay - for the forseeable future - if the response to my February 'Keylines' is anything to go by! The replies from readers wanting more valve projects was larger than I had expected, and the tone of the average 'yes' letter was very keen to say the least. Your comments were very interesting and I thank those of you who took the trouble of jotting down ideas for suitable projects. One or two letters reminded me of the various pitfalls that await the constructor attempting to build valved equipment and, although I appreciate their comments, I'm fully aware of the biggest problem - that of obtaining special components,

I have already looked into the valve-holder and valve supply situation and am pleased to report that they are freely available at a very reasonable price. However, to keep problems to a minimum any valve project in PW will use, wherever technically possible, one specific valve, in other words the same valve for r.f., detector and a.f. stages. This immediately removes perhaps the biggest bugbear to home construction, that of being stuck for one particular item on the shopping list. We shall also ensure as far as we can, that you can wind all inductors yourself, when they cannot be obtained from the regular mail-order sources.

Several readers took the obvious, and very sensible step of warning of the possible dangers to inexperienced constructors, when they have to work with relatively high voltages for the first time. Don't worry, our idea is to keep our readers and not to electrocute them! To this end we are working on a project that will satisfy as many needs as possible by using valves, lower voltages, simple construction and with the option of portability combined with a built-in budget price tag.

#### **Box 88**

It does not seem so long ago to me (I must stop using that phrase - even if it is true)



that you could hear radio amateurs ending their CQ calls on the h.f. bands with 'No Box 88s please'. For the uninitiated I should perhaps explain that the famous Box 88 was the only authorised route into the USSR for QSL cards and was, for many years, the only way our fellow enthusiasts in the Soviet Bloc could confirm a QSO. In those days, anyone not wishing to work someone from behind the 'Iron Curtain' would often enda CQ with a 'No Box 88s'. How things have changed, and in such an incredibly short space of time! I've noticed for some time that QSOs to 'Iron Curtain' countries are now far more than the old 'rubber stamp' variety. The 'chattier' QSOs cannot just be attributed to a better understanding of English either, it's much more than that!

Nowadays you can learn a great deal about the amateurs who live in Eastern Europe and their approach to the hobby via the amateur bands themselves and through their various magazines. Every month the PW office receives magazines from Eastern Europe. They all looked very interesting indeed and I was

particularly pleased to meet an interpreter who was able to make up for our lack of Russian, etc., and provide us with a complete run-down on their editorial content. It turned out to be a very worthwhile exercise indeed.

One very interesting parallel between 'us' and 'them', is that they are also suffering from a lack of young people taking up the hobby! This I found surprising, but the amount (and apparent good quality designs) of 'homebrew' equipment projects must surely reflect the almost total lack of imported professionally-built equipment in Eastern Europe. The various radio magazines, although printed on relatively poor quality paper, have a very good design format when you consider that they are all produced on a very tight budget.

In particular, the Czech amateur radio magazine is looking forward to a change in format and is asking readers for ideas, while clearly stating that they are stuck with the same paper and typeface for the time being. Reading through the transcription of this magazine, it is obvious that 'Glasnost' has truly

arrived in Czechoslovakia and has been welcomed with open arms. However, an unwelcome import from the West (inflation of course!) arrived at the same time, forcing the publishers to raise their cover price. Oh well, we can at least all suffer equally and moan about the same problems now can't we?

#### Equality

G3XFD

Thinking about equality has brought a very strange form of discrimination to mind, and it's something British amateur radio could well do without as far as I'm concerned. We're all radio amateurs and we all take whatever road we wish in the hobby, to wherever takes our fancy. Some people, such as myself, enjoy working with low power and c.w. on the h.f. bands. Others enjoy v.h.f., u.h.f. and the microwave regions of the radio spectrum and concentrate on building and operating equipment suitable for their own needs.

Why discrimination of any sort exists in a hobby as diverse as ours is a question that I find difficult to answer.

Unfortunately it is there and unless we take steps to rid the hobby of this unnecessary extra burden, it could taint amateur radio in such a way that it could discourage newcomers.

I am thinking about the very unfortunate attitude shown by a very few licensed amateurs, who-quite unjustly - look on B licence holders as being 'inferior'. I have also been told (by the victims themselves) that the discrimination is particularly unpleasant when it becomes known that a particular licensee has entered amateur radio via CB.

As is usual, whenever you look prejudice in the face as a rational individual - it can sometimes be seen to be operating in both directions. I know this to be true as some licensed amateurs have introduced themselves, as 'I'm only a B licensee' or 'I'm an A licensee and I don't like the B licence'!

Surely a bit of paper (or is it a computer print-out sheet nowadays?) proving that you can send and receive Morse at 12 words a minute, cannot make that much difference to people sharing the same hobby? During my working life I've met radio amateurs driving tractors on farms, working as postmen, designing broadcasting transmitters, working in the police, as doctors and so on. Surely then, if there is such a large crosssection of human life to be found in our hobby we must have a great deal in common whether or not we hold that precious Morse pass.

Let's see an end of this dreadful and totally unfair discrimination before we welcome the new novice licensees onto the airwayes. If we don't act now, the discrimination will be directed towards the very people who'll be the radio amateurs of the future. You can be sure that such prejudice will be self-perpetuating. Amateur radio took a long time to lose its reputation as an elitist activity and we should all work together to ensure that that particular label is never again pinned on the amateur radio hobby.

## Receiving You...

#### Dear Sir

I express hereby my general appreciation for the electronic appliances reviews published regularly in PW.

The main principle for an honest review must be independence of the reviewer.

The review of the Yaesu January 1990 is very positive. Also the concluding paragraph contains the . words "It was a pity to have to return the unit following review, even when it left me for one day for photography I started having withdrawal symptoms! Maybe I'll have to have a word with the bank manager .... ' Very suggestive, indeed!

But the last sentence mentioned that Chris Lorek is Head of Research and Development at SMC (in very small letters).

There we have it!

The reviewer is an employee of SMC, South Midland Communications Ltd. and SMC is the sole distributor for United King**★★★★**STAR LETTER★★★★

#### Dear Sir

Ok, enough is enough. Not only do you expect us to buy Practical Wireless, you also want us to take a pair of scissors to it, cut it up and then return it to you. This must be some sort of master plan to save money, by recycling all of the paper that is returned under the guise of competitions. Well, no way, I'm not going to be some sort of pawn in this game of yours. Couldn't you do the same FT-1000 h.f. transceiver by • as you did for the Wordsearch and put the competition on Chris Lorek G4HCL in PW • a separate piece of paper. This way, I get to keep my Practical Wireless intact, instead of losing a full page of very good information.

The other way, is to make sure that there are only

advertisements on the reverse side of the competition.

Well, that's my grouch over and done with. Keep up with the competitions, my 16 year old daughter loves doing them. Just one other thing, please find my entry enclosed.

Dave McKay G6BTY Redcar, Cleveland

Editor's reply: Fair comment Dave, we're looking into the possibility of putting the competition page on to a removable sheet along with other information. I'd be interested to hear from other readers with the same objection.

Conclusion: The personal integrity of Chris Lorek is not in discussion but the independence of the reveiwer is not present and the reliability of the review is substantial degraded.

Please in the future independent reviewers! Furthermore, I request you to pay some attention to the circuitry, so publish at least the block diagram of the reviewed electronic appliance.

Frans Koop PA0FKP The Netherlands

#### Dear Sir

In your editorial of the February issue of Practical Wireless you asked if anyone was interested in building thermionic valve gear.

I was first introduced to valves some fifty years ago and I have not lost my interest in them. Now retired, I still build projects but would love to build an 80/100W c.w. transmitter. Not separate units, but all in one case, preferably with v.f.o. control and digital frequency display.

I feel sure that some of us old timers would enjoy the challenge of a bit of 'metal bashing' again. The one problem that remains is the source of supply for the components, as they take a bit of finding.

David T. Busby G4HFL North Harrow, London

#### Dear Sir

Just having the January 1990 edition of the Practical Wireless, I feel a need to congratulate you all for having made an excellent radio magazine even better. Rest assured, I certainly will renew my subscription. Besides, I do hope you will let the use of colour flow on to other pages but commercial ones.

Hermod Pedersen Chairman SDXF Sweden

#### Chris Lorek G4HCL replies to the letter from Frans Koop PA0FKP, The Netherlands.

"Whether the product is Alinco, Icom, Kenwood, Standard, Yaesu or whatever, it is true to say that any reviewer who demonstrates a favouritism for a particular make or model of equipment does not last very long! Hence, I take great lengths to judge equipment on its own merits. As a result all the major UK amateur dealers are more than happy for me to review their products, which I do so with pleasure.

All my reviews are done entirely in my own time, with equipment loan arranged either by myself or through a magazine. Taking the case of the Yaesu FT-1000, I first saw the transceiver at the Leicester Exhibition, the event where PWasked me to review it for them. At the event, PWarranged the loan of the set to me. I took it home from the exhibition and following my tests returned it when required by PW for photography purposes. The equipment supplier received a copy of the review script only on the same day as I personally gave my completed review script to PW.

In common with other reviewers, I am professionally engaged in the radio field, being the Head of Research and Development of the Commercial Radio Division of SMC Ltd (commercial radio accounting for the vast majority of this multi-national firm's business). Another well-known and respected UK amateur radio reviewer is indeed employed by the company who owns Standard, and I was employed by a different branch of that company when I commenced writing reviews several years ago.

Hence, rather then possibly casting incorrect doubts in some people's minds, I feel it would have been more correct following the FT-1000 review to state that although I am employed by the Commercial Radio Division of SMC Ltd, the review was done entirely independently, as many PW readers may quite wrongly associate the many SMC outlets throughout the world only with amateur radio products. As an analogy, a division of the PW organisation arranges advertising for some UK amateur dealers in competing magazines yet we all take great lengths to remain independent lest

In conclusion, after writing for many years my un-biased approach has been proved to hold true, and my enthusiastic style remains the same throughout different jobs, nothing has changed. After having over 300 published articles and reviews, the proof's in the pudding so to speak". Chris Lorek G4HCL

#### **Rob Mannion G3XFD comments:**

The fact that Chris Lorek works for SMC was made very clear. It should also be noted that Chris does not work for the Amateur Radio retail arm of SMC. I take great care, and will continue to do so, to ensure that reviews are as honest as possible.

## Receiving You...

Send your letters to the Editorial Offices in Poole, the address is on our contents page. Writer of the Star Letter each month will receive a voucher worth £10 to spend on items from our PCB or Book Services, or on PW back numbers, binders, reprints or computer program cassettes. And there's a £5 voucher for every other letter published.

Letters must be original, and not duplicated to any other magazines. We reserve the right to edit or shorten any letter. Brief letters may be filed via our Prestel Mailbox number 202671191. The views expressed in letters are not necessarily those of *Practical Wireless*.

#### Dear Sir

I should like to congratulate you on the new format of PW. I have been a reader since just after the War, when Camm's Comic, as it was affectionately called, cost 9d. In my opinion, the January and February 1990 issues are the best ever. The covers are attractive and eye catching and you have achieved just about the right balance regarding content.

I particularly like 'Key Lines' although I do not always agree with your comments!

Having been unable to find a clear frequency on 40 meters this evening, I have yet to be convinced that there is a real need for a novice licence. I am certain that the high cost of equipment deters many youngsters and indeed adults with family commitments, from taking up the hobby. It is up to enthusiasts to demonstrate to beginners the real thrill that can be achieved and the excellent results obtainable by using home-made equipment. Excellent reasonably priced kits are now available from a number of sources and the G-ORP Club, of which I am a member, provides plenty of ideas and encouragement for both the inexperienced and the more advanced constructor. Just after the War, when I first became interested in radio, all equipment used valves. When transistors became available, it was a long time before I was weaned away from valves. There was always something very satisfying about seeing the glowing filaments of a valve. At least we knew something was happening!

Transistors were always dull and have been called the fastest fuses on three legs. However, most of my projects now use transistors and transistorised rigs have the big advantage over valve gear in that they can be run off small batteries outside in the open and in other locations where mains electricity is not readily available.

However, I look forward to building many more projects described in the pages of *PW*, using both valves and transistors.

Keep up the good work!

M. J. E. Gater G4ICC

President ISWL

#### Dear Sir

I would like to take this opportunity to say how pleased I am with PW and SWM.

I am 19 years of age and an electronics apprentice. All the different projects printed provide me with a good practical understanding of circuit diagrams and help me to use my acquired knowledge from school and work in building my own projects.

What I like too is the article 'Practically Yours'.

Perhaps at this point, I should mention how impressed I was with the 'Computing Corner' by Paul Newman. I realise that this series appeared quite recently (1988 infact) and therefore can hardly be reintroduced in the magazine so soon afterwards. However, a similar series would be almost welcomed by most readers I am sure, and in my opinion would offer a greater range of subject matter for your subscribers. Hope you can come up with something in this direction.

In the meantime, all best wishes for a successful and prosperous 1990 for both magazines.

Clive Thomas HB9EAL Switzerland

### **Competition Corner**

How many English words of four or more letters can you make up using only the letters in the phrase

#### **PRACTICAL WIRELESS**

You score one point for words of four to seven letters, two points for words with eight to twelve letters and three points for words containing thirteen or more letters. Plurals do not count as separate words. Words having a radio connotation will score double points. Only words to be found in the *Chambers 20th Century Dictionary (New Edition 1983)* will be allowed.

List the words on a separate sheet of paper, complete the form below, including the points total claimed and send both the list and the form to: Practical Wireless, How Many Words Competition April, Enefco House, The Quay, Poole, Dorset BH15 1PP to arrive not later than Friday 13th April 1990. The reader with the highest score will be awarded, First Prize the winner can choose either a one year subscription or £20 in vouchers for the book service. The two runners-up can choose from either a six month subscription or £10 in book vouchers. The Editor's decision is final and no correspondence will be entered into.

Subscription Voucher	My total number of points, using the formula above, from words made up from the letters in 'Practical Wireless' is:
Name	
Address	
***************************************	Postcode

## Newsdesk '90

#### **Poles Apart**

South Midlands Communications Ltd are providing virtually all the radio communications equipment for the most exciting expedition of 1990.

North Pole 90 is the first Anglo/Soviet unsupported expedition to walk from the tip of the USSR to the geographic North Pole, a journey of 900 gruelling miles.

Two British explorers, Dr Mike Stroud and Sir Ranaulph Fiennes, who will be pulling sledges each weighing some 300lb, will be monitored on their mission by two experienced British radio operators, Laurence and Morag Howell, no strangers to working in the extreme climatic conditions they are about to face.

SMC is providing both



highly sophisticated commercial communications, ranging from ultra compact handhelds through to point-to-point communications as well as amateur radio equipment, all of which will be rigorously tested by the couple. Reliability of radio equipment and clear communications are vital to the success of the mission and the husband and wife team will be in constant contact with the expedition.

Laurence Howell is to be situated at the base camp Shredny Island whilst Morag will be located on a small tented camp some 960km north of the Arctic sea ice

In use will be FT-757 and FT-747 h.f. transceivers which have already been well proven at temperatures of -60°. The expedition hope to have a GB/UAO callsign on all bands, inlcuding 50MHz. The sta-

tion will comprise an FT-960R with companion amplifier. There will also be Morag's FT-726R fitted with the 144 and 430MHz bands plus satellite boards to facilitate diverse communication operations, and all stations are expected to be activated from the first week in March for approximately two months.

Laurence intends to continue his extensive research into radio anomo-

lies in polar latitudes and will be using SMC's equipment to the full. He will also be contacting his amateur radiolinks throughout the world, in order to raise money for the Multiple Sclerosis Society which the expedition is supporting.

Morag expalined, "It is, of course, imperative that we maintain a 24-hour a day radio watch, this is in addition to carrying out daily scientific activities. We have to be alert to every sound and this can be mentally strenuous. Although we will be geographically separated for some time, Laurence and I will be in constant radio communication."

North Pole 90 is sponsored by Damart-warming news for our radio operators?!

#### **TX Enhancer**

Housed in a small shielded attractive enclosure, the TX Enhancer simply plugs inbetween the microphone and the mic jack of the radio. For use in a.m., f.m. and s.s.b. operation, on h.f., v.h.f. and u.h.f. radios, it contains a status l.e.d. and a two-position. centre-off switch.

One position keys up your transmitter and injects a short duty pulsed tone into the mic audio. This provides a pulsed drive in s.s.b. for safe, no-rush tuning of your linear amplifier while allowing more accurate tune-up than can be had by tuning up in the c.w. mode with a reduced carrier, because each pulse will provide 100% peak output, but the average output will be approximately 25%. The other position provides a short beep transmitted at the end of each of your transmissions, telling the station you're in contact with that it is his turn to talk.

Useable in the p.t.t. mode (and VOX mode with almost all Icoms and most Kenwood), it is especially useful in roundtables or just plain ragchewing. Requires one battery supplied. Price \$62.00. Specify version when ordering. Add \$5.00 shipping and handling USA and Canada, \$13.00 elsewhere. Version K8-200 works with all Kenwoods that have an 8-pin mic jack. Version 18-346 works with all Icoms that have an 8-pin mic jack

For information contact: International Radio and Computers Inc., 751 S Macedo Blvd., Port Street Lucie, FL 34983. USA Tel: 1-(407)879-6868.

#### Add-on VOX


Proelectron have extended their range of assembled and tested p.c.b. modules to include a transceiver VOX unit

Originally developed for use with budget h.f. transceivers such as the FT-77, the VOX1 will also find many applications with v.h.f. and u.h.f. mobile rigs rarely fitted with this feature.

Pre-set controls are fitted for Gain, Antivox and Delay and the on-board relay provides full TX/RX change-over as well as switching for the microphone line. Assembled on a high quality CAD designed p.c.b. measuring 72 x 60mm, the unit is simply wired between the microphone and transceiver, requiring no mods to either.

Priced at £30 inclusive, the VOX1! is available Mail Order from:

Proelectron, 35 Cromwell Road, Cheltenham GL52 5DN. Tel: (0242) 571223.





#### **Wanted List**

The Vintage Wireless Company Ltd have just published a new 'Wanted List' for 1990. The 28-page book has a comprehensive listing of their stock requirements for 're-distribution' to enthusiasts world-wide.

If you are interested in this kind of wireless equipment, you may like to know that their showrooms are now open every Saturday to callers on a casual basis from 10am to 3pm.

The Vintage Wireless Company Ltd., Tudor House, Cossham Street, Mangotsfield, Bristol BS17 3EN. Tel: (0272) 565472.

### ARROW — FOR THE BEST DEAL IN AMATEUR RADIO!!

#### TH75E KENWOOD **DUAL BANDER**

with receive 140/169 & 430/460 Mhz Nicad & Charger £398.00

#### **NEW! C528 STANDARD DUAL BANDER**

with receive 130/172 350/470 & 890/960 Mhz!



#### NEW! IC-24E



ICOM mini dual bander 2M & 70cms FM **DISCOUNT PRICE £349** incl. nlcad, charger

#### TS440S KENWOOD

**HF Base Station** with Internal ATU

Please Phone for Price

#### **NEW ICOM IC-R1**

Micro-size handheld scanner 150Khz/ 1300 Mhz

£399



#### TS140S or TS680S with 6M



Phone for **Best Price** 

#### NAVICO SPECIAL!!!

Try the best performing 2M FM mobile in your own vehicle for a week FREE OF CHARGE.

Contact any ARROW BRANCH for details: AMR1000 £247.25 AMR1000S £299.00



#### TR751E — *Free Credit*

**EXCELLENT 2 Metre** performance from this great allmode rig. Dep: £199 + 9

payments £44.44.



#### **NEW!! AR1000**

SuperScanner 1000 Channel memory & 15-1300Mhz.





HP100E **NEW HP100E from** FAIRMATE. 25/1300 1000 channel memory

£279.00

#### **NEW IC-R72 RECEIVER**



General coverage 100Khz/30Mhz, compact size

£599

#### IC-2SE


A 2M micro Handy & a **SCANNER!** Comes complete with nicad, charger & receive. Extended 80-190Mhz! **DISCOUNT PRICE £249** 



#### IC-4SE

Amazing micro 70cms handy with nicad + charger. Receives 380-500 & 800-950 Mhz!! DISCOUNT PRICE £279.

#### **ONLY £499!!**



The most remarkable Scanner yet. AX700 with Panoramic Display.

#### **JUPITER SCANNERS!**

25-1300 Mhz with exceptional performance (really sensitive at 900 Mhz!) MTV5000 Handheld £275 MTV6000 Base/Mobile £339 Incl. FREE nicads, DC. Lead & case £275 (Super slimline design)



#### R-7000

ICOM's superb VHF/UHF/ SHF receiver



£895 DISCOUNT PRICE

#### **NEW SHOWROOM** IN N. WEST OPEN!!

Greensway Arcade, Gerrard Street, Ashton-in-Makerfield, Wigan, Lancs. Tel: 0942 713405

Jim Cook, G6TYB is at your service Mon-Sat

#### **IC735 STAR BARGAIN**



IC-735. Microphone, 30 Amp. PSU £995.00 THE PACKAGE!!

Finance arranged subject to status. APR typical 34.4%. Written quotations on request. If you would like data sheets on any item(s) please send a Stamped self-addressed envelope.

#### **COMET PRICE LIST JANUARY 1990**

ne labor inst of which ground plans CHL21J 144/432 Mhz, Unity/2.15dB,100W Only 29cms long.. CHL250H 144/432 Mhz 3.0dB/5.5dB 200 Watt 0.95 metres long £32.80 2x4 SERIES & DUAL BANDERS featuring the unio 2x4MAX 144/432 Mhz 8.5dB/11.9dB 200 Watt 5.4 metres "N" G.

DUPLEX & TRIPLEXERS Zinc alloy disease CFX5140 50/144/432 Mhz 800/800/500 Watt PEP 55dB isolation£38.18 CF416 144/432 Mhz 800/500 W PEP 60dB isolation .....

SR Series to order only. MONO BANDER MOBILE ANTENNAS CA285 5/8 wave 3.5dB 300Watt 1.32 Metres Base loaded ....... CA287C 7/8 wave 5.2dB 200W 1.89 metres double co-phase ..... 

MONOBAND BASE ANTENNAS ABC21 5/8wave Ground Plane 144 Mhz 3.4dB 200W 1.4 metres... \$24.50 ABC22A 2 x 5/8 wave 144 Mhz 6.5dB 2.87 metres......

ABC23 3 x 5/8 wave 144 Mhz 7.8dB 200 W 4.5 metres 259.50 ABC71 5/8 wave ground plane 432 Mhz 3.4dB .54 mtrs....... ABC72 2 x 5/8 wave GP.432 Mhz 200W 5.8dB 1.07 metres ..... . \$34.85 CA712EF 432 Mhz Twelve x Half wave! 9.5dB 3.10 metres ..

#### MF & 50 MNZ

CHA-5 Vertical with Loaded Radials for 80/40/20/15/10 M 200W SSB 5.29 Metres. Features trifilier wound toriodal core... 52HB4 4 EI.HB9CV Bearn 10.4dB for 50 MHz 400W SSB 3.2M ... 267.00 CBL30 HF 1.7 - 30 Mhz Balun 1:1 1kw ..

CRZ/DISCONE & NANOHELD ANTENNAS

CRZ12DB A Unique wide band Active antenna 500Hz to 1500 Mhz 1.24 Metres with controller .....

### RADIO LTD.

5 The Street. Halfield Peverel. Chelmsford. Essex CM3 2EJ. Tel: 0245 381626/381673 Fax: 0245 381436 Hours: 9-5 (Closed Thursdays)

**GLASGOW SHOWROOMS:** 

Unit 17, Six Harmony Row, Goven, Glasgow, Scotland G51 38A. Tel: 041 445 3060. Hours 8.30-5.30 Mon-Fri. (Closed Saturday). AGENT

LEICESTER - DAVE FOSTER Tel: D533 608189 Latest calls 8.30pm pleasel







YOUR ORDER CAN BE TELEPHONED WITH CREDIT CARD DETAILS & DESPATCHED IMMEDIATELY! FREE FINANCE DN MANY MAJOR ITEMS AT ARP. (Ask for details of qualifying items see examples above).

## Newsdesk '90

#### 28MHz Cushcraft

The ideal companion for that new 28MHz band mobile transceiver could be the CS28M (magmount) antenna.

The CS28M is a new adaptation of the popular Cushcraft/Signals mobile antennas recognised by professional users around the world for their rugged looks and dependability.

The antenna comes witha 1.25 m stainless steel whip and spring, a standard 19 mm (brass base) 40 kg pull, chrome plated magnet, Mylar pad and 4.5 m RG58AU with PL259 connector.



#### **Converting CB Rigs**

"Since the Wireless Telegraphy (Citizens' Band and Amateur Apparatus) (Various Provisions) Order 1988 (SI 1988 No 125) came into force on 8 August 1988, we have been issusing authorities to licensed amateurs on request, allowing them to possess non-approved (ilegal) 26.1 MHz to 28MHz CB sets for the purpose of converting them to operate on the amateur frequency band 28MHz to 29.7 MHz. Such CB sets are of course any which do not conform to the Department of Trade and Industry Performance Specification MPT1320 or MPT1333.

"We have been willing to issue these authorities so as not to restrict the legitimate activities of amateurs who may already be in possession of such sets for conversion purposes. However we have always envisaged that we would issue these authorities for a limited period only. It is, of course, our intention to remove non-approved CB sets from circulation and we do not wish to inadvertently encourage people to acquire them by continuing to issue authorities for an unnecessarily long period. The sale of illegal CB sets is of course retricted under the Order and therefore any person who sells such a sets to another commits an offence under the Wireless Telegraphy Act 1949.

We therefore propose to cease issuing authorities for the possession of non-approved CB sets after 31 December 1990. This will not affect sets for which amateurs already hold authorities - these will remain valid. We will also continue to issue authorities to amateurs who purchase sets from other licensed amateurs where the set is already converted by an authority we have issued."

The Department of Trade & Industry

#### Unusual Requests

We often get asked to publicise some very odd radio events, but I think this is the most unusual to date.

Can you help track and monitor seals in the wild? No it's not an April Fool either. The Sea Mammal Research Unit of the Natural Environment Research Council is currently monitoring the movements and behaviour of the grey seals that range along the east coast of England and Scotland. A group of these animals have been caught on the Isle of May in the Firth of Forth, fitted with radio tags and then released. The data collected from these and other tagged seals will help us to answer questions about how these seals interact with their marine environment.

The tags transmit in the telemetry frequency band of 173.2 - 173.35MHz, 10mW e.r.p. The transmission is a pulse of approximately 40ms once a second and can be detected by listening to constant

wave or side band on any appropriate receiver or transceiver. The resulting audio tone is easily detected over the noise within a range (from a good vantage point) of 8-16km. The Unit has four automatic recording stations situated along the east coast at St Abbs Head, Crail, St. Andrews and Montrose. These stations monitor the movements of the tagged seals continuously.

Each station consists of a commercially available receiver connected to a three element Yagi antena tuned to the appropriate bandwidth and mounted as high as practically possible. The receiver is controlled by a computer which tunes each specific frequency in turn and monitors it for a set period of time. Detection is achieved by monitoring the audio output of the receiver which is a tone in the range of 1 - 2kHz (if the receiver is tuned properly). Using this technique, the station is extremely sensitive and has very good noise rejection. The receiver sends an RS232 output to the computer which summarises and stores the data for each frequency. The computer is programmed to reject as interference any spurious signals received much quicker than once a second

With these stations we can tell which seals are in the area and whether they are swimming or on land, because the transmitter is fully attenuated when the antenna is submerged in sea water.

Although the results from these stations are excellent, additional information will expand our coverage as well as indicating any gaps. If you think you can help by listening for seals on a regular or opportunistic basis, please contact:

Sea Mammal Research Unit. c/o British Antarctic Survey, High Cross, Madingley Road, Cambridge CB3 0ET. Tel: (0223) 311354.

### Competition : Winners

The winners for the February 1990
'Spot the Difference'
Competition have been drawn from the hat.
The 1 year subscription goes to Mr. W. Stanley in Co. Down.
Six month subscriptions go to Dario Laurenti in Italy and G. ten.

Veen from The

Netherlands.

•

#### **YAGIS**

No, not antennas, it's the Young Amateur Group in Scotland. They are intending to work through all the Scottish repeaters, although the locations make this a formidable task. They will be undertaking this sponsored event on March 10 and operating under the club callsign GMOMVZ/M.

If you hear them, please answer, especially on the least used Scottish repeaters.

#### **QSL Address**

Would radio amateurs who work the Cyprus station ZC4AK please note that R.A. Evans G3VHE is not his QSL manager. He used to hold this call as a club callsign nine years ago, but

when the club closed down it was re-allocated at a later date to the present holder.

In the past few years I have received many QSL cards for this station, but the correct address is:

ZC4 Bureau, JSB, BFPO 53.

#### Queries

We will always try to help readers having dificulties with a Practical Wireless project, but please note the following simple rules:

- 1: We cannot give advice on modifications to our designs, nor on commercial radio, TV or electronic equipment.
- 2: We cannot deal with technical queries over the telephone.
- 3: All letters asking for advice must be accompanied by a stamped, selfaddressed envelope (or envelope plus IRCs for overseas readers).
- 4: Make sure you describe the query adequately.
- 5: Only one query per letter please.

#### **Back Numbers & Binders**

Limited stocks of many issues of PW for the past years are available at

£1.80 each including post and packing.
Binders, each aking one volume of PW, are available price £3.50 each (£1 P&P for one, £2 for two or more).

Send all orders to the Post Sales Department.

#### Subscriptions

Subscriptions are available both in the UK and overseas. Please see current issues for the latest prices.

#### **Constructional Projects**

Each constructional project is given a rating to guide readers as to its complexity

Beginner: A project that can be tackled by a beginner who is able to

identify components and handle a soldering iron fairly competently. Intermediate: A fair degree of experience in building electronic or radio projects is assumed, but only basic test equipment is needed to

complete any tests and adjustments.

Advanced: A project likely to appeal to an experience constructor and often requiring access to workshop facilities and test equipment for construction, testing and alignment. Definitely not recommended for a beginner to tackle on their own.

Components for our projects are usually available from advertisers. For more difficult items a source will be suggested in the article. Kits for many of our recent projects are available from CPL Electronics and FJP kits, both of who advertise in the magazine.


The printed circuit boards are available, mail order, from the Post Sales Department - see page 59 for the latest prices.

#### Mail Order

All PW services are available Mail Order, either by post or using the 24hr Mail Order Hotline (0202) 665524. Payment should be by cheque (overseas orders must be drawn on a London Clearing Bank), Access, Mastercard or Visa please.

#### Wireless Line

This is the information service for the radio enthusiast, updated each Friday. Calls cost 38p per minute peak time and 25p per minute offpeak. The number to ring is: (0898) 654632.



Cut out this coupon and bring it with you to any of the rallies that Practical Wireless is attending and you can save 5% on goods bought from our stand.

If you collect the coupon from two separate months of Practical Wireless you can save 10% on goods purchased from Practical Wireless at the rally.

If you don't want to cut up your magazine, bring the whole issue along and we will validate the coupon without removing it from your magazine.

Offer limited to a total of two coupons per transaction

## **PW DISCOUNT VOUCHER 1 APRIL 1990**



### NOW NO DEPOSIT

AND UP TO 4 YEARS TO PAY

## "A DREAM COME TRUE"

TO ALL FT 290 OWNERS, OR FOR THOSE WHO WANT TO OPERATE HF FROM THEIR 2 METRE RIG———

TOKYO HI POWER HAVE PRODUCED THIS SUPERB TRANSVERTER DRIVEN FROM 144-146MHz AT 3-10W AND PRODUCING 40 WATTS OF EITHER FM OR SSB ON EITHER 10-15-20-40-80 METRES.

THE UNIT IS ABOUT THE SAME SIZE AS THE FT 290.

SO WHY NOT ENJOY THE IMPROVING CONDITIONS ON THE HF BANDS USING YOUR 2m EQUIPMENT.



£249 - CASH/ CHEQUE/ CREDIT CARD OR 12 PAYMENTS OF £12.74



#### Kenwood TS440S & Auto ATU

One of the finest HF transceivers ever produced by Kenwood. Whether used as a base station or mobile — its superb specification rates it high amongst its competitors.

Special Exhibition Offer TS440S with auto ATU **AND FREE** Revex 30amp power supply — at list price or 48 payments of £43.06.

£1,282

WITHOUT AUTO ATU £1039

WHEN IT COMES TO BREAKING
THE PRICE BARRIER WE ARE
RARELY BEATEN. NOW A
SUPERB DUAL BAND
TRANSCEIVER FROM STANDARD
AT AN AMAZING £349.00
CASH/CHEQUE/CREDIT CARD
OR NO DEPOSIT AND
36 MONTHLY PAYMENTS OF
£14.01 PER MONTH

Here are 25 good reasons why you should consider the new STANDARD C520

- ★ Dual band receive
- ★ Full duplex transmit (between 2 & 70)
- Receive coverage 130-175MHz, 330-470MHz & 820-960MHz
  - \* Handheld auto repeater facility
  - ★ Select 5-tone pager facility
  - ★ DTMF keyboard
  - \* Selectable RF power output
  - ★ CTCSS option (programmable against frequency)
  - ★ 5, 10, 12.5, 20, 25, 50kHz programmable step sizes
  - ★ Programmable offsets between 0 and 39.995MHz
  - ★ 20 memories on VHF and UHF
  - ★ Manual toneburst 1750Hz fitted
  - \* Reverse repeater facility
  - ★ Power save
  - \* Squeich defeat
  - ★ Dial illumination
  - ★ Priority function
  - ★ Multiple scanning modes
  - ★ Dual display
  - ★ Separate volume and squeich control for each band
  - ★ Full range of accessories available
  - ★ Measures only 2.5ins x 7ins x 1.5ins
  - ★ Full 5W output when powered by 13,8 volts do
  - One year parts and labour warranty
  - Supplied complete with empty battery case, duplex entenna, belt clip and carrying strap



STANDARD C520 **£349.00** 

LICENSED CREDIT BROKERS A.P.R. 29% SUBJECT TO STATUS

## MORE **BARGAINS** FOR N.E.C.



G4VXI

Both Brenda and Bernie will be pleased to welcome you to our stand at the N.E.C.



Bernie G4AOG

#### **ICR7000HF Receiver** 500kHz - 2GHz



YES, 500kHz to 2GHz CONTINUOUS receive in one unit. Using the ICR7000 multimode facilities, this probably makes the "2 in 1" ICR7000HF Receiver the most versatile scanner available today. Because of the enormous frequency coverage, the ICR7000HF has 200 mode sensitive channels for increased flexibility.



The R-5000 from Kenwood 100kHz-30MHz. SSB/AM/CW/FM/FSK

Now available on 48 monthly payments of £26.70 or cash/cheque/ £795 credit card

Now available on A.R.E. super credit terms. 48 monthly payments of £33.22 A.P.R. 29% Cash/cheque/credit card price

£989.

#### REMEMBER

WE SELL ALL WELL KNOWN BRANDS, LET

US QUOTE FOR YOUR CHOICE

48 PAYMENTS CASH/CHEQUE/

KENWOOD — ICOM — STANDARD

NE 01-997 4476 A.R.E. HAVE BEEN **FORTUNATE IN** SECURING THE UK AGENCY FOR FRITZEL **ANTENNAS** 

> FRITZEL OF GERMANY HAVE A WORLD WIDE REPUTATION FOR MANUFACTURING HIGH QUALITY AND HIGH SPEC AMATEUR AND PROFESSIONAL BEAMS AND VERTICALS, ETC. - FOR HF AND VHF.

£27.71 £825.00 £3995.00 £75.42 £2245.00 £30.06 £895.00

CREDIT CARD

POA

£925.00

TS140 **ICOM781** £134.36 **ICOM765 ICOM735** ICOM726 £30.06 £895.00 ICOM725 £23.48 £699.00

£31.07

PHONE FOR DETAILS

TS950 TS680

#### Feature

For the past few years, business communications systems have been enhanced considerably by the use of satellites. One example has been two-way data links. available by using Data Earth Stations (DES), W. D. Higgins thought it may be useful to people new in the field of DES to know what it's all about. how DES work and will they work for them?

#### **Satellites Mean Business!**

Satellites have inherent advantages and disadvantages over fixed link communications systems. DES, or Data Earth Stations, make full use of the advantages, they include:

- (a) Ease of access/connection
- (b) Mobility of communication set up
- (c) Interface with existing equipment
- (d) Reliability

Data output from a computer, (in the form of a digital signal of so many bits per second) has to be converted into a form acceptable for transmission on satellite links. The interface equipment normally includes moderns, multiplexers and r.f. amplification systems. A few words about these components may be of use to those unsure of their meanings.

#### Modem

A modem converts a binary digital signal of 1s and 0s at a certain voltage level into an analogue audio signal consisting of two tones. One tone represents logic 1, the other logic 0.

A modem is normally able to convert in both directions, i.e. digital to analogue and analogue to digital. Modem derives its name from the two functions that it performs (MODulation and DEModulation).

#### Multiplexer

To make full use of available bandwidth in communications systems, equipment has been designed to 'multiplex' signals, i.e. enable more than one signal to be sent over a communications channel.

One multiplex technique is **frequency shifting**. A signal (be it audio or data) is converted to a signal at a different frequency and combined with other similar shifted signals. The complete 'package' of signals is fed over a comms link and unravelled at the other end.

#### **RF Equipment**

When various signals have been processed correctly and combined to form a radio frequency signal, various things happen to it as it is processed by different pieces of the r.f. equipment.

Processing includes up/down conversion of

frequency by converters, amplification of r.f. signals in low noise amplifiers and travelling wave tube systems and combining of r.f. signals by r.f. combiners.

#### Access

Time Division Multiple Access (TDMA) techniques make it possible for different satellite users to access a satellite, in different locations of its footprint. This can make systems more efficient and increase availability.

TDMA works by a process of enabling each earth station to send its signal in bursts. The gap between each burst is used by other earth stations.

#### Frequencies

DES systems tend to make use of frequencies in the C Band of the radio spectrum (about 4GHz). It has advantages over the Ku Band (11GHz), in the form of the cost and error rates due to environmental conditions.

#### **Future Trends**

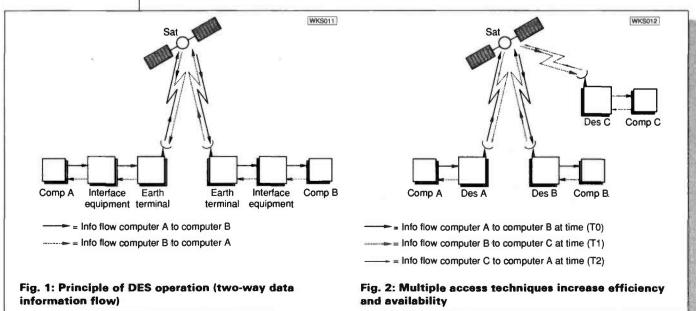
More users than at present may be connected to DES/satellite systems. This would increase demand on satellite time. If demand increased significantly, new satellites and new satellite systems may be manufactured to satisfy the increased demand.

Improvements in different parameters of satellite systems may be discovered by research and development establishments around the world. Improvements could include new light-weight alloys for use within the satellites, increased efficiency solar cell operation, refinements of the electronics components, etc.

Additional uses for DES/satellite systems could include communications for remote areas around the world (e.g. data links to hospitals, educational establishments, etc.). They could become a 'lifeline' to villages in peril due to natural disasters.

#### Conclusions

In the past few years, use of Data Earth Stations employing satellite technology has increased. Two-



Things to Consider	Advantages	Disadvantages
Location of users of the computer 'network'	Ease of connection of each user	Security of information. (Effectively, anyone within the footprint, with the correct equipment and access codes can receive data)
Can connection be made by one satellite?	Independence of users (A fault somewhere should only be local to that particular user)	A 'window' unobstructed to the satellite is required
What satellites will be used?	Possible mobility of users	Useful life of satellites is only about seven years.
Up link and down link parameters (frequency, power, TDMA)	World-wide reliable communication	Initial costs may be expensive
Interface parameters (acceptable signals, format, speed, voltage)	Wide bandwidth transmissions	
Physical size (antenna, equipment, etc)	Remote/rural areas can have access to modern technological communications systems	
Environmental conditions (temperature, humidity, etc.)		
Ease of operation (who will actually use the equipment)		
Costs (capital, satellite time, systems cost, etc.)		

A summation in tabular form. If advantages and other considerations outweigh disadvantages then satellites could be the answer.

way data communications around the world is now a common occurrence for multinational companies. For each user the basic pieces of equipment are (a) computer (b) interface equipment (c) earth terminal.

The main advantages of DES/satellite systems are (a) ease of connection (b) mobility of users (c) world-

wide access (d) wide bandwidth transmission.

The main disadvantages include (a) the security of the information (b) an unobstructed 'window' to the satellite is required (c) the useful life of a satellite is only about seven years (d) the initial capital costs may be high.

PW

### Amateur Satellites - Our Business!

#### **Early Space Experiments**

Over thirty years ago, Perry Klein W3PK, had thought about the possibilities and probabilities of reflecting v.h.f. amateur radio signals off those early low earth orbiting 'Discovery' satellites. Calculations based on path loss and satellite cross sectional area reflectivity showed that it could not be done, but radio amateurs are world renowned for achieving the impossible. So the experiment was attempted. Needless to say, it seemed to work, as QSOs were made between Perry and stations in W0 as the satellite passed above the intermediate path. We now know that in fact, the path was due to the ionised trail left behind the satellite.

Amateur radio employment of the infamous copper needles experiment and the 'ECHO' balloon were not found to be really possible. The tiny signals reflected from the maximum possible amateur licensed power permitted and the then limitation of v.h.f. and u.h.f. receiver sensitivity, plus the restrictions of pre-transistor signal to noise ratios, were not condusive to success.

#### OSCAR-1 - The First Amateur Satellite

In 1960, an American amateur half jokingly wrote in QST that an amateur radio satellite might be a good idea. In reply, one of the readers working for an aerospace contractor, indicated that spare payload was often available on satellite launches. Negotiations for carrying an amateur satellite 'piggy back' with the main payload might prove to be fruitful.

Thus, project OSCAR was born, 'OSCAR' being an acronym for 'Orbital Satellite Carrying Amateur Radio'. The next stage was building a satellite for launch, and this was undertaken by a dedicated group of amateurs on the west coast of USA. They designed and built OSCAR-1, which was a lightweight, strangely curved package that had to be matched to the 10lb additional weight restriction permitted, and tailored to fit the curved space available in the top of the Thor-Agena launcher. It flew into a 92 minute period 82 degree inclination orbit on 12 December 1961. OSCAR-1 didn't do too much - it was merely a primary battery powered 0.1 watt 144MHz beacon that transmitted its allocated W3OHI callsign as an abbreviated HI, but the number of HIs sent out per minute could be related to the spacecraft temperature. Throughout its short 18 day life, the satellite was followed by over five thousand enthusiastic radio amateurs throughout the world, and provided the first space experiment and a valuable guide to tracking and Doppler shift changes to boot.

#### **Following Amateur Spacecraft**


The success of the project promoted the building of OSCAR's 2, 3, 4 and 5. OSCAR-2 was a clone of OSCAR-1. It was launched on 2 June 1962, and also lasted for 18 days before incineration as it re-entered into the earth's upper atmosphere.


OSCAR-3, the world's first free access active communications satellite, followed on 9 March 1965. It was placed into a far higher 975km orbit. It contained a translator, with both uplink and downlink in the 144MHz band, which because of

#### **Feature**

AMSAT is into the business of Amateur Satellites, and is providing futuristic space age communication techniques for the world community of radio amateurs. Pat Gowen G3IOR. looks back on the history of AMSAT and brings us right up to date on this fascinating aspect of amateur radio.

Practical Wireless, April 1990





The picture on the left shows the huge area of solar panels on OSCAR-10 as it is prepared for thermal and high vacuum testing. On the right now shown minus solar panels, OSCAR-10's balance is discussed by Dick Daniels and Jan King (W3GEY).

desensing only permitted contacts between highly powered stations. Its silver-zinc primary batteries lasted out for 15 days, but in that time 176 two-way QSOs were reported as having been made through it, including the first transatlantic satellite contacts. The three channel solar powered telemetry beacon was also very successful and continued sending down voltage and temperature readings for several months.

OSCAR-4 was launched from Cape Kennedy on 21 December 1965 by a *Titan III-C*, but sadly, the rocket's third stage failed to ignite, placing the satellite into a highly elliptical 18 200 x 105 nautical mile orbit. It lasted only a short time, but permitted a number of good two way contacts, including the first W/UA 144MHz/432MHz satellite QSO.

A new amateur satellite group came into being, consisting of students at Melbourne University. They built OSCAR-5, which was launched by ITOS-1 into a 1500km orbit under the auspices of AMSAT in the USA on 23 June 1970. It carried no translator, but tested various concepts used in later AMSAT and other satellites. This satellite used bar magnets to pull it into stabilised alignment with the earth's magnetic field, and it could be controlled by signals sent up from earth-bound command stations. The 7- channel 28MHz beacon giving telemetry and the transmitter sending it out lasted for 6 weeks, until the primary cells became exhausted. Many interesting and new propagational studies resulted, all of which were to be put to good use with the next satellites

OSCAR-6 was built by AMSAT and launched by NASA with the NOAA-2 satellite on 15 October 1972 from Lompoc, California. It was a real winner, and was the first satellite that could be easily be used by any amateur with a low power 144MHz transmitter and a normal 28MHz communications receiver. The 1460km 102° inclination orbit gave world coverage, and a mutual inter-station coverage radius of some 8 000kM. A number of amateurs, including the author, made the first satellite DXCCs using it. It had 24 channels of meaningful telemetry, highly sensitive receivers, a.l.c. controlled strong output, good magnetic stabilisation, and even a 'codestore' that could re-transmit stored 18 word messages sent up from earth. Using solar cells to charge the NiCad on board battery, the spacecraft had a long and successful lifetime.

OSCAR-7 had a similar basis to OSCAR-6, a comparative 144MHz to 28MHz transponder, and an additional 432MHz to 144MHz transponder. It went aloft on 15 November 1974 and was also highly successful, being used by many thousands of world amateurs. Major contributions to this satellite came from AMSAT-DL in Germany and groups

formed in Hungary, Australia, Canada and Japan, thus demonstrating the international aspect of the world amateur satellite building community. There was an added extra bonus with this satellite because the solar cells continued to supply power long after the battery had open circuited which resulted in a very extended active life for the spacecraft.

OSCAR-8 flew on 5 March 1978. It was primarily funded by a donation from the ARRL and was built by AMSAT. It too had a 144MHz to 28MHz transponder, and could be easily employed by all world amateurs. This satellite did not fly so high as OSCAR-6 or 7, but provided excellent communications to an ever increasing band of satellite users. The second phase of satellites was complete, and higher (sic) ambitions were now sought.


#### Phase III satellites

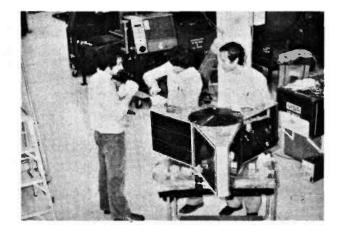
For communications over the wide area of the Soviet Union, the MOLNIYA orbiting satellites are employed. They are in highly elliptical orbits, which, whilst hugging the earth at the southern perigee point for a short pass period, ascending as they go north to hover around apogee for long periods of time. AMSAT also planned for a satellite in such an orbit, which would then provide long periods of effective communications for the majority of world amateurs by using a regular u.h.f. uplink and a v.h.f. downlink.

A very advanced, wide bandwidth satellite, with its beam antennas kept correctly orientated towards the earth by magnetic torquing of the satellite's attitude was evolved. Flight hardware for the project came from Canada, Hungary, the USA, West Germany and Japanese AMSAT groups. The Phase III development was the AMSAT flagship, and every available source of expertise, energy and funding went into the project, with no remaining funds available for insurance cover.

The mission lifted from the Kourou ESA launch pad at 1430UTC on Friday 23 May 1980, a day now known as 'Black Friday' in AMSAT circles. Sadly, the Ariane launcher hit a major problem, and the range safety officer had to destroy the rocket soon after lift off and that Phase III project is now resting in 300 feet of water off the coast of Devil's Island. As well as the satellite, AMSAT was now broken and effectively drowned, and future business looked very bad indeed.

As in all times of trouble, friends, fellow amateurs and world radio societies came to the rescue. Many life members of AMSAT sent in generous contributions as well as re-renewing their all-time membership subsrciption. AMSAT was





rescued from the deep by its supporters, and work started on a similar spacecraft that was later to become the currently operational OSCAR-10.

#### The UoSATs

OSCAR-9 lifted off on 6 October 1981. Like OSCAR-11 which flew later, this satellite was built by the University of Surrey, and provided the first full scientific amateur spacecraft. The beacons transmitted in Morse c.w. and digital format messages, news and many more channels of telemetered data that could be read out by earthbound amateurs using modems and computers. Round the world, readings could be stored as whole orbit data and transmitted down in bulk, and the first amateur digital communications experiment commenced.

#### **RS & ISKRA Satellites**

In the meanwhile, a USSR based group of enthusiasts built and arranged with the COSMOS launch agency the the joint launch of RS-1 and RS-2 on 26 October 1978. Both satellites provided very high circular polar orbiting 145MHz to 29MHz transponders. The satellites were equipped with highly sensitive 144MHz to 28MHz transponders which gave strong downlinks enabling amateur stations up to 9 600kM apart to communicate with the simplest of antennas. They also carried high capacity codestores and ROBQT transmitters that could automatically respond and reply to stations calling the satellite.

On 17 December 1981 there followed the USSR COSMOS mass multi-satellite launch of RS-3, 4, 5, 6, 7 and 8, providing a multitude of amateur interest around the world. Later still came the launch of RS-10/11, two currently operational transponders that use the power supply of a combined COSMOS navigation satellite. In addition to 144MHz to 28MHz, transponders, a codestore, ROBOT facilities etc, the satellites can also provide 21 to 29MHz and 21 to 145MHz transponding capabilities. RS-12/13, which will be similar to their predecessors, and RS-14, which is to be a 432MHz to 144MHz transponder satellite incorporating the AMSAT-DL RUDAK digital communications experiment are planned to be placed in orbit during 1990.

The Soviet amateur spacecraft programme included the building of the ISKRA satellites by students from many countries at the Moscow Aviation Institute. These were 21 to 29MHz transponders, with a beacon, telemetry system, command and codestore. They were 'launched' by

merely being placed out of the SALYUT-7 manned space station by hand, and consequently, being placed into a very low orbit at a time of high solar flux, overheated and had rather a short life.

#### **FUJI Satellites**

Japan and its advanced electronics technology was not left out, as after contributing to earlier AMSAT orbiters, JAMSAT and JARL combined with NASDA to fly JAS-1, a 144MHz to 432MHz mode 'JA' analogue plus a mode 'JD' digital transponder, in FUJI-OSCAR-12. This spacecraft was too small for a full complement of solar cells, and consequently had limitations of power supply. It commenced operations well, and was avidly used by many amateurs. It continued operations intermittently until late 1989, by when the cataracting solar cells and reducing NiCad battery storage capacity called for it to be abandoned. JAS-1-b is a much improved version of the earlier version, with more and better solar cells and improved antennas. It was placed into orbit at 0135UTC on February 7, at the same time that this article was being written. By the time you are reading these words, it will be on, and actively stabilised as FUJI-OSCAR-20, uploaded, and fully operational on both modes.

#### Phase III - at Last!

OSCAR-10 and OSCAR-13, both currently operational, are in highly elliptical orbits that place the spacecraft at an apogee of some 35 000km for six hour periods twice daily. These satellites were launched on Ariane rockets from the ESA pads in South America. The rescue mission of contributions and donations mounted by amateur radio enthusiasts throughout the world permitted the relaunch of the first rebuilt and further improved Phase III satellite from Kourou on 16 June 1983. This time, apart from a collision with the Ariane third stage which damaged the antennas, and a misfire of the kick motor which resulted in a non ideal orbit, all went well.

The use of both OSCAR-10 and 13 transponders permit almost world-wide mutual communications between radio amateurs covering nearly half of the earth's hemisphere at any one time. Such ultra-DX QSOs are little affected by propagational and solar disturbances. OSCAR-10 takes an uplink of 432MHz to give a 144MHz downlink, but OSCAR-13 gives this plus 144MHz to 432MHz, 1296MHz to 432MHz and 432MHz to 2300MHz transponder modes of operation as well. Any amateur equipped with nominally powered 144MHz and 432MHz

Visible in the picture on the left is the fitting, by Dick Daniels and Jan King, of OSCAR-10's apogee kick motor.In the right hand picture the team members of AMSAT install and check out the electronics of OSCAR-10.

## WITH THE GRAND OPENING OF OUR NEW AMATEUR SHOP RAYCOM ANNOUNCES NEW DIRECT PHONE NUMBERS

SALES HOTLINE, 021 552 0073 and HELP LINE 021 552 0051 (73's and 51's)

#### JUPITER II



Save money when you buy this top-of-the range scanner. 100 memories, coverage from 25-550/800-1300 MHz, priority channel monitor, channel lock-out delay and auto AM/FM switching go to make a great package and we add further value still.

value still.

Choose either a free broadband mag-mount or a free mast-mount SkyScan scanner antenna worth £14.95 and a free cigar adapter kit when you order your Jupiter II (and £20 off RRP!)

£299.00 .. save £39.90

#### SPECIAL OFFERS

SECOND HAND RIGS.

Please ask for details of our Second Hand Equipment List. There are many bargins to be found, and it all carries a 3 month warranty.

BEARCAT SCANNERS.

Please enquire about the special PRICES now available on most Bearcat Scanners, treat yourself to the scanner you have always wanted at an unbelievable price.

For details of these and other offers, please write enclosing a large S A E.

#### ICOM IC-R7000



An unbeatable offer from Raycom - £30 off the retail price and a free Bearcat handy scanner covering 29-512MHz. (with some gaps) worth £99.95 - a total saving of an Incredible £129.95! Can't believe it? Send SAE for an information leaflet and offer details. Raycom Credit Card is available - just £96 deposit and £36 per month!

£959.00 .. save £130.00

#### **ICOM IC-3210**



ICOM's popular dual bander, 25 watts on both bands, great looking and readable display, full duplex capability, 40 memories and input monitor for instant repeater check. All you need add is an antenna and we have taken care of that.

Regular retail prices:

IC-3210	£499.00
Broadband mag-mount antenna	£14.95
Total regular price	
Raycom package price	£479.00

#### SAVE £35!

Raycom Credit Card is available on this pack, just £48 deposit and monthly payments of just £18! Why wait, send for written details now!

#### ICOM IC-725



ICOM's latest addition to the family, the 725 gives a full 100 watts of multi-mode power and is the second rig to use the DDS (Direct Digital Synthesizer) system. 10 Hz steps for smooth tuning, all mode squelch, 26 memories, and many other features make the 725 the starter rig for those who want more than a starter rig it's unbeatable value - just look!

Regular retail prices:

IC-725	£759.00
FM TX/RX (AM RX) board	£40.00
20 Amp PSU	£129.99
G5RV 1/2-sized antenna	£14.95
Fist mic	£21.00
Total regular price	£964.94
Raycom package price	£849.00

#### SAVE £116!

Raycom Credit Card is available on this pack, just £85 deposit and monthly payments of just £32! Why wait, send for written details now!

#### YAESU FT-747GX



HF all mode 100W transceiver, 0.1-30MHz, with the exclusive *Raycom* mod improving receiver dynamic range by 15-20 dB. Turns a good receiver into a *great* receiver. Ideal as a base and particularly suited for mobile/marine use with it's light weight and click-stop dial. Save money with the *RAYCOM STARTER PACK* - it's unbeatable value - just look!

Regular retail prices:

FT-747GX	£659.00
Raycom RX mod	£59.00
20 Amp PSU	
G5RV 1/2-sized antenna	£14.95
Fist mic	£21.00
Total regular price	£883.94
Raycom package price	

#### SAVE £135!

Raycom Credit Card is available on this pack, just £77 deposit and monthly payments of just £28! Why wait, send for written details now!

#### YAESU FT-470



Yaesu's new dual bander is ex-stock at last and packed with features - dual display, dual band monitor, 4 VFO's and 42 memories, power saver, auto power off, CTCSS, DTMF autodial and a wide range of options - SAE for information sheet.

 Regular retail prices:
 £389.00

 FT-470
 £389.00

 FNB-10 nicad 7.2v, 600mAH
 £34.50

 Wall charger
 £17.71

 Soft carry case
 £10.58

 Broadband mag-mount antenna
 £14.95

 Total regular price
 £466.74

 Raycom package price
 £425.00

#### SAVE £42!

Raycom Credit Card is available on this pack, just £45 deposit and monthly payments of just £16! Why wait, send for written details now!

RAYCOM COMMUNICATIONS SYSTEMS LIMITED, INTERNATIONAL HOUSE, 963 WOLVERHAMPTON RD, OLDBURY, WEST MIDLANDS B69 4RJ. TEL 021-544-6767, Fax 021-544-7124, Telex 336483 IDENTI G.





#### RAYCOM gives you more BUYING POWER

ALL MAJOR CREDIT CARDS ACCEPTED. BC, ACCESS, DINERS. INSTANT CREDIT UP TO £1000 (SUBJECT TO STATUS) WITH RAYCOM CREDIT CARD (APR 34.5%). FREE CREDIT ON CERTAIN ITEMS AT MRP. CALL NOW FOR MORE DETAILS.

#### ORDERING INFORMATION

WE STOCK ICOM, YAESU, BEARCAT, MFJ, BUTTERNUT, CUSHCRAFT, AEA, TONNA, NAVICO, TEN-TEC AND WELZ AMONG MANY OTHERS. SEND SAE FOR FULL LIST.

#### TEL: 021-552-0073

PHONE BEFORE 4PM FOR NEXT DAY DELIVERY BY COURIER (£15.00) - OR 2PM FOR DELIVERY BY POST (£10.00 PAP). PLEASE ALLOW TIME FOR CHEOUES TO CLEAR, MANY OTHER ITEMS IN STOCK. PLEASE CALL FOR MORE INFO AND FOR EXTRA SPECIAL DEALS!

#### INFOLINE 0836-771500 5-9pm (weekdays)

OPENING HOURS 9-5.30 MON TO SAT, LATE NIGHT FRIDAY TIL 7 PM. 73 DE RAY GKZH, AND JULIAN.

#### RAYCOM EXCLUSIVE ACCESSORIES AND UPGRADES

#### THE WORLD FAMOUS RAYCOM FRG-9600 MARK II & MARK V

The Yaesu FRG-9600 has always been a desirable scanner since its' first introduction, offering the user continuous coverage between 60-905 MHz with all modes (SSB up to 460MHz) at a good price and with all the options you would expect to get with a well designed scanner (TV and computer interfaces, mobile bracket, etc.) Raycomoffers exclusive upgrades to new or existing units.

#### FRG-9600 MARK II

We extend the frequency coverage to at least 950 MHz (this depends on individual units) and fit a low loss 'N' connector. By modifications to the front-end RF switching we retain the single connector and improve the sensitivity throughout the range, typically by 3 to 4 'S' points! Beware of imitations - nobody does it as well as we do!

#### FRG-9600 MARK V

Incorporating all of the Mark II mods above, the Mark V adds a short wave converter board to give continuous coverage from 150 KHz to 950 MHz, retaining all the modes of the standard unit. An elliptical filter in the input circuit, combined with a high dynamic range active mixer results in a unit which will copy Radio 4 or Stateside 10 metre SSB as easily as 900 MHz FM cellphones. Please send S.A.E for an information leaflet.



FRG-9600 standard 60-905MHz £479	9.00
FRG-9600 Mark II 60-950MHz £499	9.00
FRG-9600 Mark V 0.15-950MHz £629	5.00
FRG-9600 Mark II pack £54!	5.00
FRG-9600 Mark V pack £699	9.00
Standard to Mark II upgrade£40	0.00
Standard to Mark V upgrade £149	9.00
Raycom Mark II to Mark V upgrade £129	9.00
All packs include a mains power unit and RO'	YAL
1300 discone (as below), worth £85! Great va	lue!

## Grand opening offer, to Celebrate the Launch of our new Showroom.

Yupiteru MVT- 6000 25 to 550 Mhz and 800 to 1300 Mhz, ONLY £349.00 inc accessory pack.



#### RAYCOM FIRST WITH THE NEW ICOM RECEIVERS

#### IC - R1

500 KHZ TO 1300 MHZ
100 MEMORIES
AM / FM SELECTION
IN BUILT CLOCK
MULTISCAN FUNCTION
SAME SIZE AS IC-2SET
AND MUCH MUCH MORE,
ALL FOR £399.00 INC FREE
RAYCOM BROADBAND MAG
MOUNT ANTENNA.



#### IC - R100

500 KHZ TO 1800 MHZ
121 MEMORIES
PREAMP AND ATTENUATOR
ANL FOR AM
AFC ABOVE 50 MHZ ON FM
SMALL AND COMPACT
ALL FOR £499.00 INC FREE
RAYCOM ROYAL 1300
DISCONE ANTENNA



#### RAYCOM EXCLUSIVE ANTENNAS

### ROYAL 1300 DISCONE STAINLESS STEEL CONSTRUCTION

A quality unit manufactured in Britain, the Royal 1300 is ideal for wideband scanners & scanning receivers.

Specifications:
Receive 25-1300 MHz
Transmit 50, 144,
430, 900, 1200 MHz
Power 200 watts
Connector type 'N'
Cable supplied
RA519

Type Discone 8+8 Length 1.7 metres Weight 1 Kg



HR1300 discone ..... £59.50

## BB-145S BROADBAND MAGMOUNT

Another exclusive Raycom import, the BB-145S ia a broadband ¼ wave mag mount antenna for mobile scanners and 2 metre transceivers. Supplied complete with 4 metres of quality co-ax and PL259 plug, this easily installed antenna is compact in size due to the integral loading coil and is specified for 138-172MHz, but often loads at 70 cms!

BB-145S magmount ..... £14.95

F25

transceivers and/or a 1296MHz transmitter and 432MHz receive plus suitable beam antennas can use them.

#### The Newest Satellites

The latest satellites put up in late January this year are the six 'Microsatellites' placed in orbit by the Ariane rocket from the ESA French Guiana launch site. They emanate from design and building projects of the University of Surrey in England, AMSAT in North America and Weber State College in Utah, AMSAT-Argentina and AMSAT Brazil. They are mainly packet radio store-and-forward orbiting mailboxes, but have a few extra delights, such as a Morse c.w. 437MHz beacon on LU-SAT, and the spoken message facilities being transmitted from the DOVE Brazilian satellite on 145.825MHz. Details on space operations will be found in past, current and future issues of *PW* under the 'Amateur Satellites' column of 'Backscatter'

#### **Ham-in-Space Missions**

Additionally to all of the launched satellite projects, AMSAT is closely involved with other space related activities. Radio amateurs regularly crew the Russian MIR space station and also the American Shuttle missions, and they often come up with amateur radio activities to communicate from space with their colleagues on earth. The numerous modes used, and intended, include speech f.m. on 144MHz, SSTV, WBTV, packet radio, propagational experiments, auto-record sessions, with quite a few others in the pipeline.

#### Spin-Off

Many productive experiments have been conducted by numerous radio amateurs, astronomers, scientists, as well as many universities, colleges, schools and other educational establishments. The UoSAT satellites have researched digital communication techniques and have worked with scientific institutions in providing solar and magnetic data and as a source of inspiration to the study of many inter-related subjects. They are used by many teachers as an exciting and stimulating path into geography, physics, mathematics, trigonometry, geometry and many other subjects.

Research into the use of ever increasing and lowly populated u.h.f. and s.h.f. amateur allocated frequencies has brought the u.h.f. and microwave bands into the domain of reliable world-wide communications.

Early findings on inverted Doppler were discovered with OSCAR-7. Many propagational abnormality studies have been effected and are ongoing using the signal sources outside the ionosphere for investigation into the auroral zone and solar effected paths. As a result of early work by AMSAT amateurs, the COSPAS and SARSAT (Search And Rescue SATellites) used for the detection and location of downed aircraft by measurement of the Doppler rate and curves produced from emergency location transmitters picked up by the orbiters, are now a regular joint Soviet-American feature.

All of these efforts and findings, plus many more, help to demonstrate to the wider community that amateurs are playing a valuable role beyond that of the 'Hancock' image, which is often applied to amateur radio. Recognition of achievements and results, and the frequent application of the found technologies to applications, all help to safeguard our allocated bands from the greed of those who would take and exploit them for commercial and military deployment. When the WRC meet to allocate future bands and frequencies that are now in great demand, our amateur bands may be safeguarded by the very fact that they are seen to be used to good purpose and to good effect.

#### The Future

Plans are now well underway that will provide an AMSAT-DL 1269MHz to 435MHz satellite that should provide easy round-the-world mobile and even possibly, contacts from hand-held transceivers Additionally, AMSAT North America are working on a geostationary satellite that will be accessible from low power equipment without the need for tracking, rather like the existing TV direct broadcast satellites.

The International AMSAT organisations are now not too far from providing functional interlinking geostationary satellites that can give continuous whole earth communications to amateurs using the smallest, lightest portable equipment, such as the 'Dan Dare' wrist watch type communicators that were once only in the realms of science fiction.

Other missions under current investigation include a solar sail spacecraft and a lunar beacon or transponder. These are technically feasible, but are dependent upon the goodwill of the various launch agencies and the funding that can be found for them. Groups are now evidenced in many countries all around the world that are anxious to design and promote the launch of futuristic spacecraft for use by all radio amateurs, but we have come a long way from the free 'piggy back' rides of the early days, as satellite launches are now big business. They need the support, funding and contributions and utilisation of the world community of radio amateurs, to be able to succeed in the endeavours to provide such advances to all the potential users.

#### Starting on Satellites?

You may think that using and enjoying the advantages that satellites provide is a complex, uphill and advanced subject, and that the cost of operating your hobby through the space medium is prohibitively expensive, but be assured that this is not necessarily so. You probably have the apparatus required already, and a few hints and tips are all that you need to get started. Whilst the cost of building satellites and having them launched can seem a fortune, when the cost is shared out among the many thousands of users it comes to a fractionally small contribution of that which you allocate to your own station.

If you are keen to help, and would like to have more information on getting aboard and using the spacecraft, your local AMSAT organisation is there to help you. It also helps to build and launch the satellites that you may enjoy. Send a large s.a.s.e. to Ron Broadbent G3AAJ, at 94 Herongate Road, Wanstead Park, London E12 5EQ, and you will receive a bumper bundle from him all about AMSAT-UK, information on your local organisation, input on the amateur radio satellites, advice on how to use them, and the availability of all the helpful accessories you may need. Although non-profit making, and run by radio amateurs for radio amateurs, amateur satellites are AMSAT's business!

The present day use of satellites for global communications and television is mainly thanks to the work done by all members of **AMSAT** throughout the world. With their work and dedication they demonstrated that the man in the street could also benefit in day-today life from satellites.

### An Inexpensive Product Detector for SSB or CW

The prototype product detector described in the following article, was built from parts found in the 'junk-box' and proved easy to construct.

#### Why Use It?

There are many receivers currently on the market covering the short wave bands. They have great sensitivity on broadcast stations, but fail to resolve the type of transmissions to be found in the h.f. amateur and utility bands. The predominant mode of operation in these bands is, for spectrum and power efficiency, the single sideband mode.

This mode (s.s.b.) is a comparatively narrow band mode of working in which the transmitted energies are concentrated, by using filters, in the sideband above or below the carrier frequency. Also to reduce the overall power requirements of the transmitter itself, the carrier frequency is also suppressed by as much as 60dB (one millionth). This reduces the power required, as r.f. energy is only produced when there is speech or other signal to transmit. This efficiency of power has one major disadvantage for the listener with an a.m. only receiver, on their set the signal will sound like 'Donald Duck' but is not as intelligible.

To enable these emissions to be understood, the signal must have the carrier reinserted before the detection stage. For absolute clarity the carrier must be reinserted exactly, in both phase and level, but as long as the frequency is almost correct the results will be more than adequate. The missing sideband need not be regenerated, as it would be merely a complete but mirror-imaged replica of the remaining sideband. When trying to listen to c.w. it is only necessary to add a b.f.o. to cause an audio heterodyne. This unit was built to cope with both types of signals with only a slight change in the way they are resolved.

#### The Circuit

The circuit shown in Fig. 1 was evolved to remove the receiver deficiencies mentioned, and has subsequently been found to give excellent results with receivers with an i.f. in the range if 450 to 470kHz. Transistor TR1, and its associated components, form a Colpitts type oscillator tuning over the range of 450 to 470kHz. The coil L1, along with capacitors C2, C5, C6 and the diode D1, determine the exact frequency of oscillation. Diode D1, although normally thought of as a power rectifier, is acting as a Varicap diode in this instance. The potential picked off by the wiper of R2 is used to vary the capacitance of the diode and make it act as a fine tuning control once the centre frequency has been set. To reduce loading on the oscillator transistor, TR2 buffers the output from TR1. The Zener diode, D2, regulates the supply to the fine tuning control network R1-3, to 5.1V. This will minimise variations of the nominal 12V supply altering the oscillator frequency.

The final stage, transistor TR3 is the product detector, which mixes the output of the buffer amplifier stage TR2 via capacitor C8, with the i.f. input signal fed in via R12 from socket SK1. The resulting audio frequencies, along with the original input frequencies, appear slightly amplified at the collector of TR3. Capacitors C11 and 13 form, along with resistor R17, a low pass network. The audio signal is passed out to the audio stages via Capacitor C14.

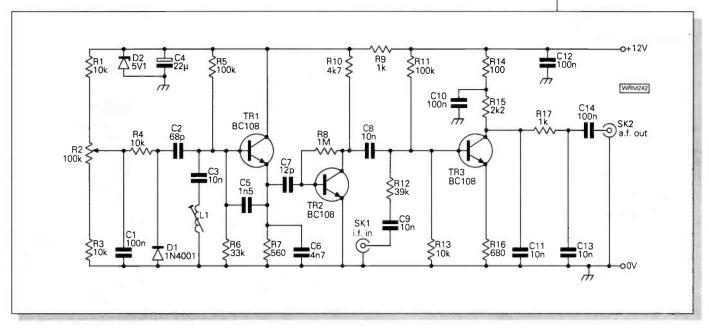
#### Construction

The construction of the project should cause no real problems, with the possible exception of the coil, L1. This is 90 turns of 0.2mm enamelled copper wire, pile wound on a 6.3mm former with

#### Feature

There are many i.c. product detectors available 'off-the-shelf' from the leading semiconductor manufacturers nowadays. In spite of that, Adrian Knott G6KSN felt that it would be a useful exercise to build a cheap alternative.

Fig. 1: The circuit diagram of the product detector



ferrite core. There are few restriction on the gauge of wire used. A fine enamelled wire in the range of 0.25 to 0.1mm (30 to 42s.w.g) may be used in winding this component. Mount all other components on the board with the minimum lead length following the component layout shown in Fig. 2. The prototype was built from parts found in my 'junk-box' and cost very little to make, but even using new parts the cost should not be too great. When completed, mount the board in a suitable (metal) screening box and connect the sockets to the correct places on the circuit board using coaxial cable.

Evidently, some modification will have to be made to the receiver. How much and what those modifications are, will depend on the receiver in use and whether the product detector is to be fitted internally or externally.

Basically speaking, an output must be taken from the final i.f. amplifier stage, buffered and coupled using coaxial cable to the input SK1. The recovered audio signal, available from SK2 has to be amplified by either an external unit, or by using the receiver audio stages themselves. Make the necessary alterations according to the situation.

#### **Setting Up**

Setting the product detector up is comparatively simple. First set the fine tune control R2 to mid position and tune the radio to a good strong a.m. signal, then using a non-metallic adjustment tool, trim the core of L1 to zero beat with the a.m. signal. That completes the setting up.

Incidentally, RAF VOLMET transmits digitised weather signals on 4.772MHz 24 hours a day and has a good signal all over the UK. This may also be used to facilitate tuning. Finally I wish you all good DX and enjoyable listening with your new reception aid.

HOW MUCH ? £ 11.00 HOW DIFFICULT Intermediate

This little unit can bring a new dimension to a receiver without a b.f.o.

#### Shopping List

#### Resistors

0.25W 5% Carbon film **R14** 100Ω 560Ω R7 **R16** 680Ω R9.17 1kΩ **R15**  $2.2k\Omega$  $4.7k\Omega$ **R10** R1,3,4,13 10k 33k R6 39k **R12** 100k R5,11 1ΜΩ **R8** 

Potentiometer Rotary

100k 1 R2

#### Capacitors

Miniature Disc ceramic

12pF 1 C7 68pF 1 C2 10nF 5 C3,8,9,11,13 100nF 4 C1,10,12,14

Close tolerance polystyrene

1.5nF 1 C5 4.7nF 1 C6

Electrolytic axial lead, 16V working

22μF 1 C4

#### Inductor

L1 90 turns pile wound on a 6.3mm former with a ferrite slug

#### Semiconductors

**Transistors** 

BC108 3 TR1-3

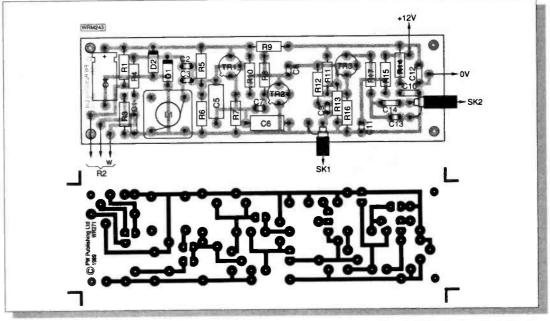
Diodes

BZY88C5V1 1 D2 1N4001 1 D1

#### Miscellaneous

Miniature coaxial cable, coaxial plugs and sockets as required, p.c.b., 6.3mm coil former and ferrite slug, a suitable screened box, Veropins as required.

Fig. 2: The track pattern and component overlay of the unit



# THE MAGNUM RALLY

Scotlands biggest radio rally

on SUNDAY MARCH 25
at the Magnum Leisure Centre
Harbourside, Irvine New Town.
Traders, raffles, bring and buy.
Admission £1.50 - children free

Sponsored by Irvine Development Corporation

#### PACKET RADIO FROM THE SPECIALISTS!

Siskin Electronics have a policy of supplying the best range of packet radio equipment available for the radio enthusiast. We have examined the products of many manufacturers and are pleased to be able to offer what must be the widest range of equipment available from just one UK supplier. All prices include VAT and were valid when going to press.

PACCOMM	
HANDIPACKET (LeTNC)	£199.00
MICROPOWER-2	
MICROSAT PSK MODEM No	w/£ 189.00
PC-120 dual port PC specific of	ard.£139.00
PC-320 dual port PC card	
TINY-2 with PMS	
TNC-320 dual port.In Stock!	£179.00
9600 baud modem	
REALTIMECLOCK	£ 29 95

AEA	
PK232 best selling multimode	£289.95
AMT 3 AMTOR/RTTY New!	£169.95
PK232+MAILBOX	£319.95
PK232 MAILBOX upgrade	£POA

KANTRONICS	
DVR 2-2 two metre data radio	£ 199.00
KPC2 HF/VHF with Wefax	£165.00
KPC4 VHF/VHF dual port	£242.00
KM all mode with Wefax	£285.00
"Smart Watch" real time clock	.£ 29.95

#### UPDATES

The latest firmware revision with minimal fuss and expense! PHONE FOR DETAILS

#### TRANSCEIVERS/RECEIVERS

HF-225 Gen. Coverage Receiver... £395.00 Navico AMR 1000 Transceiver.... £247.00 Navico AMR 1000S Transceiver... £299.00

#### SOFTWARE

(Packet, AMTOR, RTTY & FAX etc.) We supply suitable software for most computers <u>FREE</u> of charge with all TNC purchases.

#### SATELLITE TV

We have just been appointed official stockists for the exciting range of UNIDEN Sattelite Typroducts! Phone for details or pop in for a demo!

If it's in stock (and it usually is !) we will despatch it to you same day!

NOTE: Prices do not include carriage

#### Siskin Electronics Ltd

2 South Street, Hythe, Southampton, SO4 6EB. FAX: 0703-847754

Tel: 0703-207155



## GX-2 FAX SSTV TRANSCEIVE FOR THE BBC COMPUTER

Fantastic system supporting all modes of FAX and mono and colour SSTV. All facilities. Send for brochure. Complete system of EPROM, interface, leads, instructions only £99 or £119 with direct FAX printing option.

## TX-3 RTTY / CW / ASCII TRANSCEIVE

Split-screen, type-ahead operation. Clock, review store, 24 large memories, callsign capture and much more. Needs TIF1 interface or T.U.

BBC-B/Master and CBM64 tape £20, disc £22 SPECTRUM tape £35, +3 disc £37 inc. adapter board (needs interface or T.U. also).

Also VIC20 RTTY/CW transceive program £20.

## RX-4 RTTY / CW / SSTV / AMTOR RECEIVE

This is still a best-selling program and it's easy to see why. Superb performance on 4 modes, switch modes at a keypress to catch all the action. Text and picture store with dump to screen, printer or tape/disc. Needs TIF1 interface. BBC-B/Master, CBM64 tape £25, disc £27. VIC20 tape £25. SPECTRUM tape £40, +3 disc £42 inc. adapter board (needs interface also). Spectrum software-only version (input to EAR socket) tape £25, +3 disc £27.

TIF1 INTERFACE Designed for TX-3 and RX-4 software only available with them. Kit 20 (assembled PCB + cables, connectors) or ready-made £40, boxed with all connections.

#### RX-8 FOR THE BBC COMPUTER FAX, HF and VHF PACKET, COLOUR SSTV, RTTY, CW, AMTOR, UoSAT, ASCII RECEIVE

Every possible feature and superb performance. Full printer and disc support. Send for our brochure or see review in Oct 89 Ham Radio Today.

Complete system of EPROM, interface, instructions, all leads and demo cassette £259.

BBC LOCATOR with UK, Europe, World maps £10, MORSE TUTOR £6, LOGBOOK £8, LOCATOR £7, RAE MATHS £9 for BBC, Spectrum, CBM64, VIC20, Electron. BBC, CBM64 programs available on DISC at £2 extra.

Prices include VAT and p&p by return.



#### technical software (P.W.)

Fron, Upper Llandwrog, Caernarfon LL54 7RF Tel: 0286 881886





## **MORE BARGAINS** AT N.E.C. BIRMINGHAM

WE HAVE BEEN FORTUNATE IN PURCHASING A LARGE QUANTITY OF YAESU FT 747GX TRANSCEIVERS DIRECT FROM OUR AGENT IN JAPAN AND WE ARE PLEASED TO BE ABLE TO OFFER THESE AT THE

AMAZING PRICE OF



AVAILABLE WITH NO DEPOSIT AND 48 MONTHS TO PAY -£16.76 PER MONTH (SUBJECT TO STATUS) APR. 29%

CW & AM FILTERS ARE AVAILABLE

THE FT747 HF TRANSCEIVER SSB/CW/AM (AND OPTIONAL FM) 100 WATTS PEP OUTPUT ON ALL HF BANDS AND GENERAL COVERAGE ON RECEIVE. 100kHz - 30MHz, DUAL VFO 20 MEMORIES. ALTOGETHER Α SUPER ECONOMICAL **TRANSCEIVER** 

ARE Communications Limited, 6 Royal Parade, Hanger Lane, Ealing, London W5A 1ET, England Tel: 01-997 4476 Fax: 01-991 2565



Opening Hours Monday-Friday 9.30 to 5.30 NOW OPEN SATURDAY MORNINGS 10.00-1pm

#### THE CENTRE OF ENGLAND HAM RADIO and Computer and Electronics Mobile Rally Open 10.30am EASTER SUNDAY, APRIL 15th

All the best bargains available from well known traders Large flea market + Bring and Buy + surplus equipment Tables let by the hour + Free Raffle Large Car Park Free - catering - bars

At the National Motorcycle Museum

Brickenhill near N.E.C. Birminham (Jcn 6 M42)
Admission £1 Children with parent Free R.A.I.B.C. Members F

Trade Enquires 0952598173 THIS IS THE EASTER HAM RADIO RALLY HELD IN 3 LARGE HALLS WITH INTEREST FOR EVERYONE

Concession on price to visit Motorcyle Museum on the day

## VIDEOTIV. S.W.L. HAN CIUDS WOLCOWS & PS From BIRMINGHAM LIVERPOOL and MANICHESTER BUILDINGHAM STATION MAZIONAL EXHIBITION Fiori BIRMINGHAM talk in - coaches welcome

## **Short Wave** Magazine

For the enthusiastic scanning, airband, DXTV and broadcast listener

March '90 issue now out



GM60AL and GM4VHZ

Our wind up, tiltover Tennamasts are ideal for HF and VHF beams. Designed and professionally built by amateurs for amateurs, they are safe and easy to use, slim, elegant and economically priced from £190. Immediate delivery.

**BEAM KITS** Homebrew your own GM4UTP 5 Band Quad or VK2ABQ Beam with our low cost kits. We can supply Head Units separately to suit, 2-3

Call 05055 3824 (24 hours) for Brochure and Info plus friendly technical advice

TENNAMAST SCOTLAND 81 Mains Road, Beith, Ayrshire KA15 2HT



## The Standard C528 144/430MHz FM Handy Transceiver

It seems a very long time ago since I had anything to do with a Standard hand-held transceiver, that is in a servicing capacity. I used to marvel at their neatly designed internal workings, wondering how on earth they managed to cram a whole 5W sixchannel marine band transceiver into such a small space. As you can imagine, my curiosity was greatly aroused when I was approached to review their latest creation, a frequency synthesised 144/430MHz transceiver in one small box! I just had to see it to believe it.

#### **First Impressions**

I have a gut reaction to most electronic equipment, I either loath it, or I instantly love it. I'm glad to report the latter as my first impression. The rig passed my acid test, I could actually pick it up and use it without having to consult the manual on how to switch it on and tune anything in. The rig came well packaged with a battery case to take six AA sized cells, a dual-band helical antenna and a very comprehensive manual including a circuit diagram. A belt clip and carrying strap came already fitted. Some of you may think that to supply a 'handy' with just a battery case is a bit of a handicap, but on reflection I didn't think so. NiCad AA cells are reasonably cheap on the surplus market and so are their chargers. Personally, I would much rather have a cheaper rig that I could add to later. Plus the fact it makes the XYL think you're being restrained in your spending habits.

#### **Physical Attractions**

Basically for your money you get two separate f.m. transceivers housed in one smart, black plastics case. The transceivers share things like the microphone, speaker, antenna, p.s.u. and control c.p.u., but that's all. The battery pack follows modern conventions and is a slide fit on the bottom of the rig. While on this point, I would have liked to have seen the battery clip assembly fashioned in metal, rather than being formed out of the same plastics moulding as the transceiver's overall case. This in my mind, would have made the rig a little bit more durable.

Like most hand-held transceivers these days the control panel layout is governed by the overall size of the equipment. As equipment gets smaller the best ergonomic layout of the controls gets more difficult. On the whole, I would say Standard have had a pretty good stab at the overall layout of the rig. The five main rotary controls, 144MHz squelch and volume, plus ditto for 430MHz and a frequency tuning dial are all laid out across the top surface of the rig.

Also located on the top control surface of the rig are sockets for v.h.f. and u.h.f. speaker outputs (3.5mm jack) as well as the antenna (BNC type); not to mention the microphone socket and a 2.5mm jack. All sounds a bit crowded doesn't it? Well to be honest, with fingers like mine I found the v.h.f. squelch a bit difficult to adjust, it being so close to the antenna and with a slippery control surface on the knob. This could quite easily be overcome, if some ridges were moulded around the



One of the top prizes in our recent Wordsearch competition was a dualband hand-held from Standard. Richard Ayley G6AKG offered to check out just how good a prize we were offering.

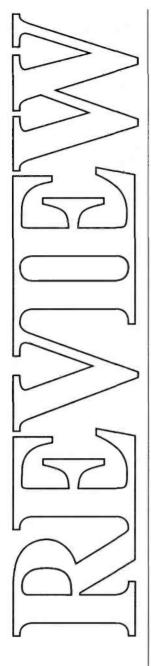
circumference of the knob, as has been done to the rotary tuning control. The 144MHz and 430MHz volume and squelch controls, operate completely separate from each other and are of a concentric type.

All the controls including the key pad, are made from a hard wearing rubber compound. As well as the sockets already mentioned, there is one on the righthand side of the case for an external power source (Japanese coaxial type, outer +VE). The manual says the rig will operate on any voltage between 6 to 16V d.c. All the sockets with the exception of the antenna have sturdy weather-proof 'bung' type covers.

#### **Button Punching**

On the front surface of the rig is a numeric key pad, a speaker/microphone grill and a very busy looking l.c.d. operations display. The key pad is reasonably straightforward although it does have three levels of operation. The first is purely as a means of entering a number i.e., an operating frequency. Although personally I feel the rotary frequency control is far more convenient for this operation.

The second level of operation is to give control over such functions as dual-watch, TX power output, repeater shift and power save, to mention



just a few. These functions are accessed via a small button placed above the p.t.t. switch (the function button!). As the manual clearly explains, all the functions marked in blue legends above each numeric pad are activated when the function key is pressed.

Third level key pad operations are saved for those functions less used in everyday operating, like changing repeater offsets or enabling rotary frequency control while the key pad frequency lock is on. I feel that Standard's logical layering of key pad operation follows very closely to those of most users needs and no doubt contributes greatly to the rigs ease of operation.

#### **Under Control**

Two of the most important buttons on the front panel, not yet mentioned, are marked VHF and UHF. These two larger buttons govern which of the two transceivers are under control from the key pad and/or rotary frequency control. In addition to being able to enter frequencies via the key pad and rotary tuning control, it is possible to shift frequency by pressing one of two buttons which have a primary function as up/down keys. It would seem that Standard have covered all the options on this line of operation.

The five small buttons situated to the left of the key pad are as follows; CALL which sends a 1750kHz tone to the transmitter for repeater access, CL cancels down operations such as scanning and dual-watch etc.

For the uninitiated, dual-watch basically gives you the ability to flip between two channels on receive. One channel is in the memory (or on this rig if you like, memories being scanned) and the other on the dial, when a station is heard on the dial, it stops and listens for a moment then flips back to the memory. If on the other hand the frequency on the memory becomes busy then the rig will lock on that channel and will only revert to watching both frequencies when instructed. On some equipment this function is called priority watch, which I feel is a very apt name.

The next button has little or no relevance unless you have the tone squelch or paging options fitted. The final two buttons control memory scan and v.f.o. memory operation. The rig has 10 memories per band and each is capable of storing not only the frequency of operation, but also individual repeater shifts. The shifts are fully adjustable up to +/-5MHz.

Finally, the two smallest buttons on the rig, one of which operates display illumination consisting two lamps either side of the display window. This button has a toggle action or if just pushed once the lamps stay on for approximately 5 seconds. The level of display illumination I found to be excellent, even on the darkest night. The other small button gives a very useful feature, that of being able to lift both squelches without adjusting either of the rotary controls. This I found particularly useful when operating mobile stations which intermittently lifted the user preset level of squelch.

#### Scanning

As the rig came, it was obvious by the repeater shifts and channel steps that the set had been initially programmed for US operation. Both these parameters are easily altered and saved to memory. The tuning steps that are available are 5, 10, 12.5, 20, 25, and 50kHz. I'm sad to report that only 25kHz channel spacing is supported by the relevant i.f. filtering. Still, what can you expect there's only so much room in one box!

Memories can be scanned individually on each band both for busy and clear frequencies, likewise with the v.f.o.s. The memories can also be flipped through via the rotary frequency control. All the memory settings are retained with an on-board lithium battery. All the memories can be reset without dismantling the rig.

Each band v.f.o. can be user-set to cover any 1MHz portion of 144MHz or 430MHz. Unlike most transceivers I have operated, this one had a function found more commonly on a scanning receiver; that of program scan. Where the user has the option to set limits between which the receiver can scan.


I liked the scanning function available on this rig, with one exception. That exception is the synthesiser on the review model which was pre-programmed to cover the US band allocations. This means you could, by mistake, stop the receiver scan, on what sounds like an open repeater and end up working your local police station!

#### **Display Window**

The liquid crystal display on this rig is amazing as it not only shows frequency, but also, in a bargraph fashion, signal strength on both bands and TX power out. The TX power can be set to three levels: high, medium and low, each setting being flagged up with either H, M or L. Memory numbers and the type of scan in operation, plus repeater offset and many other features are displayed e.g., dual-watch, power save, automatic power off, to mention but a few. In fact just about every aspect of operation is flagged up. At times it did remind me of one of those pocket space invader games.

I must admit that under everyday operation, the display was showing what seemed to be a spurious S or AP, and I had to refer to the manual to remind myself what they meant. This was caused mainly by the fact that neither function seemed to be having a visible effect on the operation of the transceiver.

Both functions, however, have a very dramatic effect on battery life. Function S cuts power consumption on receive (squelch closed) by approximately 30 percent, yet has no audible effect



#### Specification General Receiver Receiver type **Double-Conversion** Frequency ranges Superheterodyne 144-147MHz VHE Intermediate Frequencies UHF 430-439.995MHz first 21.8MHz. Modulation type second 455kHz Microphone impedance $600\Omega$ UHF first 23.05MHz, Speaker impedance second 455kHz **Operating Voltage Range** 6-16V (through Sensitivity -10dB (-16dB" with supply jack) JAIA method) S/N at Nominal input voltage 7.2V 1μV input 30dB or better Current drain Squelch Sensitivity -14dB 200mW (10% t.h.d. During transmission 13.8V High (5W) **Audio Output Power** app. 1300mA UHF into 8Ω) VHF app. 1100mA Mid (2.5W) Transmitter UHE app. 1000mA RF output Power High: with CBT 151 Bat. Pack VHF UHE 2 NW app. 900mA 7.2V High (2W) VHF 2.4W UHF app. 1000mA with CNB 151/53 2.5W VHF app. 850mA UHF Mid (2W) VHF 2.8W UHF app. 1000mA with CNB 152 5.0W VHF app. 850mA UHF 13.8V or 7.2V Low (350mA) VHF 5.0W Mid: with CBT 151 app. 480mA UHF UHE 1.8W app. 480mA During Standby (twin-band mode) VHF 2.3W app. 70mA with CNB 151/153 Mono band mode

UHE

VHE

UHF

VHF

Low

with CNB 152

FM Method

Max Frequency Deviation

Spurious emissions

**Built in Microphone** 

on the rigs scanning or receiving capabilities. While AP function stops absent minded people like myself walking away from the rig while it's quietly on receive, as it switchs the unused rig off after 30 minutes, but not before issuing 5 warning bleeps I might add.

During Bat, save (twin-band mode)

VHF

UHF

VHF

Dimensions

Weight

Mono band mode

Auto Power Off (APO)

app. 45mA app. 36mA

app. 32mA

app. 18mA

app. 17mA

55 x 157 x 31mm

450g (inc. antenna and batteries)

app. 1mA

Talking of tones, the rig issues one every time a control button is pushed. If you're programming a frequency, it issues a long bleep when the entry has been accepted, and a low frequency bleep is issued if a wrong button sequence has been entered. Fortunately all these tones can be muted, much to my relief!

#### What's in the Box?

Technically the rig is very advanced in design, much of the circuitry being contained in integrated circuits. Both receiver strips are double-conversion superhets, the v.h.f. side having a first i.f. of 21.8MHz and a second of 455kHz. The u.h.f. side has a first i.f. of 23.05MHz and again a second of 455kHz. Both the receivers are very sensitive, which is good, but I noted that the rig suffered from r.f. leakage around the antenna, making it impossible to effectively use an attenuator.

The audio output stage runs 200 mW into  $8\Omega$  with 10 percent distortion. This I found to be more than adequate even in a noisy mobile environment. The rig's tiny speaker seems able to produce good quality audio right up to two thirds volume.

The transmitter, as expected for a rig this size, is very modular in construction. The transmitter line up for each band follows the same pattern. A simplistic view of each transmitter strip is the c.p.u. (main logic controller) programmes p.l.l. (phase lock loop) chip, which in turn drives a separate v.c.o. (voltage controlled oscillator) for each band.

The TX v.c.o. on each band is where the audio modulation is added by means of a varicap diode. There are in fact four v.c.o.s, two of which provide the first local oscillator signal for each receiver. From the v.c.o. the TX signal goes through several stages of buffering and filtering before being fed into a modular power amplifier. With the rig running on 13.8V power source each module is capable of producing 5W of r.f. on its allotted band; not simultaneously I might add.

2.5W

2.5W

2.5W

2.5W

Reactance

+/-5kHz

Electret

0.35W (UHF/VHF)

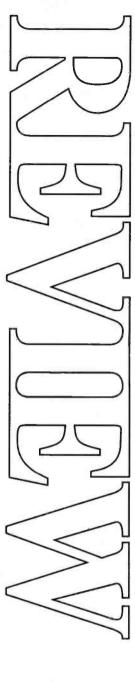
-60dB or better

#### Hands On

With a dual-band rig of this size you really feel the need to be a person with a split personality, as it is quite possible to find yourself trying to listen to two QSOs at once.

I got very confused on several occasions, by leaving the volume up on the local 430MHz repeater, of which I was monitoring and then trying to make a call through its 144MHz counterpart. Half way through the QSO while TXing on 144MHz the 430MHz box chimed in, making me think I had dropped carrier on 144MHz. This uncanny knack of being able to transmit on one band while receiving on the other, brings me on to the most fun thing about this rig. It is possible to lock the 144MHz side on TX and allow it to repeat a signal originating on 430MHz or visa versa.

This must be the ultimate deception available to a fox in the local 144MHz hunt. Although I'm not sure about the legality of such a move with regards your licence so it might be wise to check first. There is of course some constraints on what frequencies can be used for full duplex cross-band operation. It is not possible to use a 430MHz receive frequency that falls on or near the third harmonic of the 144MHz transmit signal.



## D-MM GOOD VALUE!

Cirkit's new range of Digital Multimeters offer a quite unbeatable combination of features and value:



- Ranges include: frequency, capacitance and temperature
- Housed in strong ABS cases
- Overload protection on all ranges
- Full one year warranty
- 31/2 digit, auto zero, auto polarity LCD, plus low batt indication
- 200 hour battery life
- All meters supplied with test leads, battery and manual

#### TM5315B

Remarkable value

18 ranges

• 10A dc current Price £19.99

dc volts: 200mV-1kV ac volts: 200V, 750V dc current: 200uA-10A

resistance: 200Ω-20MΩ

Continuity and diode test Basic dc accuracy: ±0.8% Size: 128 × 72 × 33mm

#### TM5375

 Frequency measurement to 20MHz

ac/dc current to 10A

ac volts: 200mV-750V dc current: 200uA-10A ac current: 200uA-10A

dc volts: 200mV-1kV

Resistance: 200Ω-20MΩ Frequency: 2kHz-20MHz Continuity, diode & HFE test Basic dc accuracy ±0.5%

Price £36.75

#### TM5365

Frequency & capacitance measurement

 Compact size Price £37.90 dc volts: 200mV-1kV ac volts: 200mV-750V dc current: 200uA-10A

ac current: 200uA-10A

Frequency: 2kHz-200kHz Capacitance: 2nF-20uF Logic, continuity, diode and

Capacitance: 2nF-20uF

Frequency: 2kHz-10MHz

Resistance: 200Ω-2000MΩ

#### TM175

 Freq. measurement to 10MHz

Capacitance measurement 1pF to 20uF

39 ranges

dc voits: 200mV-1kV ac volts: 200mV-750V dc current: 200uA-10A ac current: 200uA-10A

Continuity, diode, HFE, logic & LED test.

Resistance: 200Ω-2000MΩ

Price £57.49

#### TM135

Temp, measurement Capacitance

measurement 40 ranges

dc volts: 200mV-1kV ac volts: 200mV-750V dc current: 200uA-10A ac current: 200uA-10A Resistance:  $200\Omega$ - $2000M\Omega$ Temperature: 200°-750°C Capacitance: 2nF-20uF Diode, HFE & continuity test

Price £45.95

#### TM115

 0.5% accuracy Transistor HFE test

 26 ranges Price £33.67 dc volts: 200mV-1kV ac volts: 200mV-750V dc current: 200uA-10A Resistance:  $200\Omega$ - $2000M\Omega$ Continuity, diode & HFE test Basic dc accuracy ±0.5

ac current: 200uA-10A

Prices inc VAT. Please add 90p for p&p.





Cirkit Distribution Ltd. Park Lane, Broxbourne, Herts EN10 7NQ. Telephone (0992) 444111.

## **GAREX ELECTRONICS**

#### **WEATHER SATELLITE SYSTEMS** SPECTACULAR NEW ATARI ANIMATED SYSTEM

Garex are proud to announce that they are the first appointed dealer for this incredible new Timestep product. Following on from Timestep's phenomenal success in the education market a special low cost Atari ST version of their animation system is now available. Simply plug in your existing receiver to view amazing pictures. For the ultimate, add a Meteosat receiver for unbelievably smooth 14 frame animation that is completely automatic once set up. Just watch the clouds roll by! New pictures are added twice an hour if required, the oldest being discarded automatically. This sophisticated package will run on any Atari ST1040 and compatible colour monitor, comes complete with all software and colour-keyed Atari interface unit.

£299.00

Cottonal 16 grey scale adaptor for colour monitor

Optional 16 grey scale adaptor for colour monitor For those who would like a one-stop-shop, we offer the complete package of a ready-to-run system:

Meteosat Dish and receiver, Atari interface unit. Grey scale adaptor, 14in Colour Monitor, Atari ST1040 computer, software (including demo-disc) AND, OF COURSE, ALL PLUGS AND CABLES.

On your doorstep £1,695.00

#### **NEW COMMODORE "AMIGA" INTERFACE AND** SOFTWARE

Superb high resolution pictures 600 pixels x 400 lines. Compatible with "PIXmate THE fully featured image processing program. £299.00

#### **COMPACT FRAME STORE SYSTEM**

The basic MICROWAVE METEOSAT system, no complications, a complete plug in and go package requires no computer, no software, and can be up and running, including dish alignment within 10 minutes. Nothing more to buy: Dish, Microwave Receiver, Frame Store, 12in b/w Monitor AND ALL PLUGS AND CABLES. Designed by Timestep, supplied by Garex £995.95

#### SATELLITE ACCESSORIES

Meteosat Receiver. Dish input and 2 watt audio output	£270.25
Meteosat Preamp, 15dB gain 0.6dB noise figure GaAs FET	£92.00
NOAA 10 channel VHF Receiver	£155.25
NOAA BASIC Turnstile antenna	£34.95
NOAA BASIC Preamp, 3 pole filter, boxed, 14dB gain	£24.95
SAE for full details and prices of other 'separates'	

#### **GAREX VHF RECEIVERS**

- \* A simple but versatile design capable of covering spot frequencies in the range 25-200MHz.
- 25-200MHz.

  ★ Excellent sensitivity (typically 0.4uV for 12dB SINAD)

  ★ Double superhet (10.7MHz and 455kHz IFs)

  ★ Choice of IF bandwidths from "W-SAT" to "12.5kHz" PMR standards.

  ★ The basic receiver is single channel crystal controlled.
- Multichannel option
- ★ 2 watt audio output stage having a low quiescent current. ★ Requires 10-14V DC supply 153 x 33 x 13mm PRICES Stock Versions: (fully assembled, aligned and tested boards) 6m, 4m, 2

Crystals extra, prices on request

★ Mains power supply module Other frequencies, special options, cased versions

POA

## GAREX VHF PREAMPLIFIERS \* MINIATURE — GENERAL PURPOSE \*

★ Compact size: 34 x 9 x 15mm

Up to 26dB gain

★ Can be made for any frequency in the range 40-200MHz
★ 3dB bandwidth ±3MHz (at 145MHz)
★ Input and output impedance 50 ohms

★ Saturated output +15dBm

★ 1dB compression ±10dBm
★ Supply voltage 8-17V DC at 5-10mA Versions (fully assembled, aligned and tested boards) 6m, 4m, 2m and Weather Sat

Airband 118-136MHz (reduced gain)
Other frequencies in the range 40-200MHz

★ Low noise

#### **★ HIGH PERFORMANCE** ★ 2 metre PRE-AMPLIFIER

★ 3 band-pass stages for improved selectivity # 16dB gain with 1dB NF

Gas-filled Relays as used in pre-amp

VISA

★ Switches 35 watts

\* RF switched (fail-safe action): gas-filled relays Assembled, tested pcb Boxed version

€42.50 £49.95 £4.95

MAIN DISTRIBUTORS FOR REVCO ELECTRONICS LTD

Prices include UK P&P and 15% VAT Ask for details of our interest Free Credit

GAREX ELECTRONICS

HARROW HOUSE, AKEMAN STREET, TRING HP23 GAA
TEL: TRING (044282) 8580
and CHEDDINGTON (0296) 668684
Callers by appointment only



## Receiver Front-end Limitations

Although receiver fronts-ends are low-level stages (designed to work with very low signal levels) they do exhibit some of the characteristics of high-level power amplifier stages, especially in terms of input overload. If a power amplifier ('linear') is driven hard there comes a point as the drive is increased when the rise in output fails to correspond to the increase in input. Eventually, no output level change occurs as the drive is further increased (very severe overload). Thermionic valve amplifiers generally have a more gradual lead-up to the compression point than do amplifiers based on solid-state devices. Valve amplifiers tend to overload more gracefully!

Compression is the symptom of amplitude nonlinearity, which is best shown by a curve, as in Fig. 1. Here, the full-line curve represents an input/ output (transfer) characteristic. A perfectly linear transfer characteristic, as indicated by the broken line, would yield an output at C on the output axis. However, due to the compression, the output in reality rises only to point B.

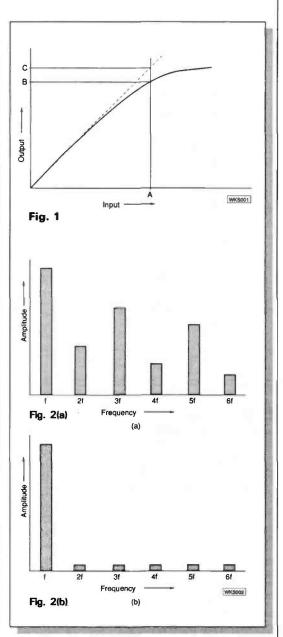
Compression in itself is not really the problem since this could be calculated for. The primary problem is the effect that the amplitude nonlinearity has on the spectrum of the signal emerging from the amplifier. Let us suppose that we drive an amplifier with a signal of frequency f at input level A. Now, owing to the non-linearity and hence the compressed output, the signal at output level B might well have the spectrum as shown at (a) in Fig. 2. Here, in addition to the fundamental signal f, we have a multiplicity of harmonics at 2f, 3f, 5f, 6f, etc.

Absolutely perfect linearity in any valve or solidstate amplifier is an impossibility. Thus, there is always going to be some harmonic production. With a sanitary drive, though, so that only the most linear part of the characteristic is utilised, the amplitude of harmonics and their numbers will be very small indeed. It is only when we start driving 'linears' and, indeed receiver front ends hard, that nasty things happen. The spectrum at (b) in Fig. 2 would be representative of a very linear transfer characteristic. Here, only very low-level harmonics are shown.

Looking again at (a) in Fig.2, we see that the odd-order harmonics (3rd, 5th, etc.) have a higher amplitude than the even-order ones. (2nd, 4th, 6th). Whether the odds or evens are of the higher amplitude depends essentially on the mathematical nature of the transfer curve itself. Valves and field effect transistors have a curve which tends towards lower amplitude odd-order harmonics, while the converse is generally true for bipolar transistors.

#### **Harmonic Effect**

The production of harmonics in power amplifiers can be easily understood to be an undesirable state of affairs, since we are then transmitting spurious signals as wel as the fundamental. A 144MHz band linear, for example, driven at say 144.5MHz would produce a series of harmonics at 289MHz, 433.5MHz, 578MHz, etc. The strength of the harmonics would increase with the increase of drive to the linear. How well they would be transmitted



would depend on the linear's filtering, the antenna used and, indeed, on whether any bandpass filtering is used between the output of the linear and the antenna!

The effect of receiver front end overload is less apparent, yet it can be be mistaken for a transmitter shortfall, especially on the 144MHz band under conditions of high activity. One example of this is when a strong, local signal appears on several frequencies as well as on its correct frequency. The strong signal may also appear 'mixed' with weaker signals, an effect sometimes manifest on f.m. simplex channels when many stations are working simultaneously on the band and when an antenna pre-amplifier is in use. Similar symptoms can result, of course, if the transmitter producing the strong signal is generating spurious signals - but it is usually the receiver front-end overloading rather than the transmitter producing spurii.

#### Feature

Following on from the article on receiver sensitivity, Gordon J King IEng AMIERE G4VFV now looks at the problems involved with the overloading of receiver front-ends

Fig. 1: Input/output transfer characteristic, showing non-linearity and ultimate compression which are responsible for r.f. intermodulation.

Fig. 2: (a) Harmonics to the 6th order resulting from amplitude nonlinearity, (b) Very low amplitude harmonics resulting from more linear operation.

Reg Ward & Co. Ltd. 1 Western Parade, West Street, Axminster, Devon, EX13 5NY. Telephone: Axminster (0297) 34918

FT787	1995.00 () 244.88 (3.00) 87.55 (3.00) 862.00 () 985.00 () 1138.81 ()
FEX787(2)	1995.00 () 244.88 (3.00) 87.55 (3.00) 862.00 () 985.00 () 1138.81 ()
FEXT87(2)	244.88 (3.00) 87.55 (3.00) 862.00 () 965.00 () 1138.81 ()
Ext 378/10    O/cm Module (767)   189.00   139	862.00 (─) 965.00 (─) 1138.81 (─)
SprigsTox   Speaker   Sp	965.00 (—) 1138.81 (—)
FT/37(3X   Budget HF Transceiver   669.00   — AT150   150W AT(4 [735]   385.00   (3.50)   TS440   9 Band TX General Cov RX   FT/75(7X   Mill HF Transceiver   989.00   — AT150   150W AT(4 [735]   315.00   13.50)   TS440   9 Band TX General Cov RX   FT/700   AP S.U.   219.00 (4.00   P556   Ext PSU (735)   185.00   13.50)   315.00   13.50   13.50   13.50   FT/57(1D   AP S.U.   149.00   3.00   C555   SOMHT until-mode portable   499.00   — P550   Auto/ATU   FT/57(1D   AP S.U.   49.00   3.00   C5256   Ext PSU (735)   40.00   C2900   — P550   Auto/ATU   FT/57(1D   AP S.U.   AP S.U.   250.75   40.00   C2900   — P550   Auto/ATU   FT/57(1D   AP S.U.   AP S.U.   250.75   40.00   C2900   — P550   Auto/ATU   FT/57(1D   AP S.U.   AP S.U.   AP S.U.   AP S.U.   AP S.U.   FT/57(1D   AP S.U.   AP S.U.   AP S.U.   AP S.U.   AP S.U.   FT/57(1D   AP S.U.   AP S.U.   AP S.U.   AP S.U.   AP S.U.   FT/57(1D   AP S.U.   AP S.U.   AP S.U.   AP S.U.   AP S.U.   FT/57(1D   AP S.U.   AP S.U.   AP S.U.   AP S.U.   AP S.U.   AP S.U.   FT/57(1D   AP S.U.   AP S.U.   AP S.U.   AP S.U.   AP S.U.   AP S.U.   FT/57(1D   AP S.U.   AP S.U.   AP S.U.   AP S.U.   AP S.U.   AP S.U.   FT/57(1D   AP S.U.   AP S.U.   AP S.U.   AP S.U.   AP S.U.   AP S.U.   FT/57(1D   AP S.U.   AP S.U.   AP S.U.   AP S.U.   AP S.U.   AP S.U.   FT/57(1D   AP S.U.   AP S.U.   AP S.U.   AP S.U.   AP S.U.   AP S.U.   FT/57(1D   AP S.U.   AP S.U.   AP S.U.   AP S.U.   AP S.U.   AP S.U.   FT/57(1D   AP S.U.   FT/57(1D   AP S.U.   AP S.U.   AP S.U.   AP S.U.   AP S.U.   AP S.U.   FT/57(1D   AP S.U.   AP S.	1138.81 ()
Frigor	111.00 (0.00)
CC700	144.82 {3.00}
PP757HD   Heavy Duty 2m P5.U.   258.73   4.00   C2900	222.49 (3.00)
CZ28E   T25W FM Mobile   386.00   SP2.30   External Speaker Unit   FT4700   New Zm/70m Dual Band FM Mobile   FT5.00 (7.00)   C25E   ZE New Minis Hi-Fi   Z75.00 (-) PS430   Matching Power Supply FT690   Mill Gen M/Mode 2-5W   Speaker	208.67 (3.00)
F1290 Mill Super 790 2m Multimode 2.5W 429.00 (—) 6275E New Zm 25W Base Stn IC75E 1989.00 (—) 5743.0 Matching Speaker 5785.0 (—) 5743.0	96.49 (3.00) 173.78 (3.50)
F1580 Mill 5m MMode 2-5W 599 00 15:0	40.81 (3.00)
YHAAAD 70cm /2 Wave 12.50 (2.00) IC32E MEW 2m/70cm Dual Band H/Held 399.00 (3.00) BS8 Band Scope Unit (830/940)	343.62 (3.50)
	77.00 (2.50) 1495.00 (7.00)
YM49   Speaker Mike   23,000   2,000   C.490   70.cm 10W M/Mode   817.00 (→) 11.922   10/180 2.kW Linear   MMB15   Mobile Bracket   14,555   2,000   C3,210   2,000   C3,210   2,000   MMB15   Mobile   49,000 (4,00)   TH25   N6W 2m M/Heidd	238.00 (3.00)
MMB15   Mobile Bracket   14.55   2.00   C.3210   2m/70cm FM Duel Band Mobile   499.00   (4.00)   TH25   MKW 2m MHeld   FF411   New Zm HM Keyboard   225.00   3.00   C125   23cm HM   428.00   3.00   TH45   NKW 70cm HM Held   FF811   New Zm HM Keyboard   225.00   3.00   CR71   Gen Cov RX   825.00   (3.00   CR71   Gen Cov RX   825.00   (3.00   CR71   Gen Cov RX   825.00   (3.00   CR71   Gen Cov RX   CR71	269.00 (3.00)
F1811 New 70cm HH Keyboard 229.00 (3.00) (CR71 Gan Cov RX 825.00 — TH75 MEW 2m/70cm HHeld F1970 New 2m/70cm Dual Band HH 389.00 (3.00) (7.000 VHF,UHF Scanner 57.00 — TH205 2M HHH	P.O.A. (—)
F1470 New 2m/70cm Duál Bánd H/H 389.00 (3.00) (57000 VHFAUH Scanner 987.00 (—) TH205 2M H/H F1238 2m Mini H/H 200.00 (3.00) AH7000 25 1300MHD Discone 12.00 (3.00) TH215 2M H/H Keyboard	215.28 (3.00)
FT23R 2m Mini HVH 2008 03 (3.00) 3.17000 25 13000MHz Discone 122.00 (3.00) TH215 2M HVH Keyboard FT23R 7000 Mini HVP Let 122.00 (2.00) SP3 Ext Speake 61.00 (2.50) TR751 2M 25V M/M Mobile	252.13 (3.00) 599.00 ()
FT73R 70cm Mini HH 228.00 (3:00) AH7/000 25-1300MHz Discone 82.00 (3:00) R78B9 Nicad Battery Pack (22/73) 34.50 (2:00) SP3 Ext Speaker 61.00 (2:50) TR751 2M 257W M/M Mobile RNB10 Nicad Battery Pack (22/73) 34.50 (2:00) CK70 DC Cable (R70R71) 7.00 (2:00) TS790 VHF/UHF Transceiver	1495.00 ()
ENDS Nicod Reman, Duck (2072) 67 66 (200) EX257 FM Board (R70/R71) 41.00 (2.00) R2000 Gen Coverage HF/RX	599.00 ()
NC 18C Charger (23/73) 17.71 (2.00) GC5 World Clock 43.00 (2.50) VC10 118-174MHz Converter (M2000)	161.94 (2.50)
	875.00 (—) 167.21 (2.50)
NC.28 Charger (23/73) 17,71 (2.00) BC35 Desk Charger (23/73) (5.00) BC35 Desk Charger (23/73) (7.00) BC35 Desk Charger (23/73) (7.00	469.00 (5.00)
PA6 Car Adapi Charger (23/73) 24.15 (2.00) BP4 Empty Battery Case (2/4E/02/04E) 9.20 (2.00) TM721 2m/70cm FM Mobile	675.00 (5.00)
MH12A2B Speaker Mic 31.05 (2.00) BP5 Battery Pack 10.8V 90.96 (2.50) IM231E NEW 2m FM Mobile 50/10/5W	289.00 (5.00) 318.00 (5.00)
	318.00 (5.00) 28.31 (2.00)
	46.08 (3.00)
FNB5 Empty Cell Case (FT727) 10.00 (2.00) HM9 Speaker/Mic 21.86 (2.50) MC60A 8P Desk Mic	88.22 (3.00)
FRG9800M 60-950MHz Scanning RX 509.00 (—) HSS1 Headset Inc P11770X Unit 41.29 12.00) MCd0 Electric Desk Mic	53.98 (3.00)
PACC Power Supply for 9500 23.00 (2.00) LC24 Micro + BP322/23 7.50 (2.00) MC85 Desk Mic Audio Level Comp MARTS Models Review 1 n. no. 27.00 LC21 C32 + BP3 9.20 (2.00) MC43 BP First Mic	99.00 (3.00) 22.22 (2.00)
NCCC Charges 920 (2.00) IC42 IC32 + 896 820 (2.00) MC35 4P Fist Mic	21.72 (2.00)
PA3 Car Adaptor/Charger 21.85 (2.00) SM8 1.3kμ/600μ 8P Base Mic 82.00 (2.50) MC55 Mobile Mic (6p.o. 8p)	52,67 (3.00)
	32.26 (2.50)
FRIG8800 HF Receiver	24.36 (2.50) 37.54 (2.50)
	465.00 (6.00)
MH188 Hand 600 80 n mic 21.00 (2.00)	
MD188 Deck 600 8nin mic 79.00 (2.00) HI-MOUND	
MF1A38 Boom mobile mic 25.00 (2.00) Hx702 Straight key (adjustable tension) 42.75 (2.00) Hx702 Straight key (adjustable tension) 49.69 (2.00) Hx703 Straight key (adjustable tension) 49.69 (2.00) Hx703 Straight key (adjustable tension) 49.69 (2.00)	rs —
VH55 Padded choose 19.99 (2.00) HK704 Straight key (adjustable tension) 26.35 (2.00) INTOIS 120/4404 (2.00)	52.75 (2.50)
YH1 Liveight Mobile H/set-Boom mic 28.79 (2.00) HK705 Straight key (adjustable tension) 26.25 (2.00) JD110: 15-15/MHz	12.50 (2.00)
SB1 PTT Switch Box 208/708 22.00 (2.00) HK/06 Straight key (adjustable tension) 28.96 (2.00) VALIX 3.5.150MHy	31.50 (3.00)
	93.15 (3.00)
ET726 MDW 2/70cm 25W Bare Str. 1 256 00 (_) HK803 Straight key (Brass) 89.95 (3.50)	81.65 (3.00) 53.40 (3.00)
FT2311R 23cm FM Transceiver 475.00 (—) MK703 Squeeze key 37.00 (2.00)	33.30 (3.00)
FT211RH 2m 45W FM Mobile 309.00 (—) MK 704 Squeeze key 24.99 (2.00)	
11 00 12 00 MK 706 Squeeze key 36 00 (2 00)	
SMCS 2U 2 Way SO239 Switch	16.95 (2.50) 23.50 (2.50)
OTR24D World Clock 39.00 (3.00) Dewsbury Electronic Kever Unit (No Peddle) 54.70 (3.00) SWK.5.2 2 Way Switch in Spect Deluza	23.50 (2.50) 27.00 (2.50)
Dewisbury Electronic Memory Reyer (No Peddle) 96.00 (3.00) T30 30W Dummy Load	10.29 (2.50)
A mit amount of 100W Dummy load	45.00 (3.00)
Dotators 1200 2004 Dummy load	65.00 (3.00)
VIF 50-500MHz RX Discone 22.50 (3.00)	24.95 (2.00) 299.95 (3.00)
Jaybeam TB3 MkIH 3e HF Tribander 348.45 (8.00) AR200XL Light Duty 38.50 (4.00) Datong D70 Morse Tutor	63.40 (3.00)
Hyosin TH3JNR 3e HF Tribander 299.00 (8.00) G400 Medium Duty 139.00 (4.00) Datono FL2 Audio Filter	100.91 (3.00)
Teative CD318 JR 4e HF Tribander 299.00 (8.00) G400RC Medium Duty (Round Face) 169.00 (5.00) Datong FL3 Audio Filter/Autonotch	145.54 (3.00) 93.15 (3.00)
Creative CD318 JR 4e HF Tribander 346.00 (8.00) G600RC Medium/Heavy Duty 219.00 (5.00) Datong ASP Processor 4pin CA274KC 27/0cm Mobile 38,95 (3.00) G200RC Heavy Duty 445.00 (5.00) Datong ASP Processor 8pin	93.15 (3.00)
WX1 2m/70cm Base Fibre Glass 54.95 (4.00) G500 Elevating Rotator 149.00 (5.00) Datong AD370 Active Antenna	77.62 (3.00)
CA2X4Max 2m/70cm Base Fibre Glass 99.95 (4.00) GR5400 Azimuth/Elevating 279.00 (5.00) Detong PCI General Coverage Converter	154.60 (3.00)
Instant credit available.	
PERCENTAGES Mail/Telephone order by chaque or OPEN TUESSAT. 9.00-5.30 STOCK ITEMS USUALLY DELIVERY/INSUR	
PISM credit card. Cheques cleared before (CLOSED MONDAYS) DESPATCHED WITHIN 48 HRS IN BRACE (CLOSED MONDAYS)	REID

Professionally Designed Equipment for Amateurs

Our reputation for high quality equipment has spread and we are now regularly sending 6 metre transverters around the world. In every case our equipment is individually tested and aligned to meet these high specifications.

All our transverters meet the same high specification

SECOND HARMONIC: < - 70dB SPURII: < -60dB

INTERMOD: < -32dB NOISE FIGURE: <2.5dB

#### **TRANSVERTERS**

Our 2m IF transverters require a drive level of 0.5 - 3.0 watts, or up to 12 watts with our 7dB switched attenuator. The 10m IF models can be supplied for drives between 0.25mW and 20W with a separate receive output if required.

- 144/50MHz 25W p.e.p. £199 + £4 p&p
- 28/50MHz 25W p.e.p. £209 + £4 p&p 145/70MHz 25W p.e.p. £249 + £4 p&p 145/70MHz 10W p.e.p. £199 + £4 p&p

- 28/70MHz 10W p.e.p. £209 + £4 p&p
   144/28MHz 25W p.e.p. £209 + £4 p&p
   7dB switched Attenuator £25 + £2 p&p

#### PRE AMPLIFIERS

Low noise (< 1dB) GaAs FET Pre-amplifiers for 6m, 4m and 2 metres. RF or DC Through Switching (Max 100W p.e.p.).

• Indoor boxed unit £38 + £2 p&p

- Masthead (line powered) with indoor DC feed unit £75 + £4 p&p
- LOW NOISE GRAS FET MASTHEAD PRE AMPS for 50MHz, 70MHz, 144MHz, 432MHz and 934MHz.

200W POWER HANDLING £99 + £4 p&p. RECEIVE CONVERTERS

10M receive, 2M IF. With thru switching on transmit use with 6m transverter and work 10m/6m Crossband £45 + £2 p8p

RECEIVE ONLY CONVERTERS

2m IF for 4m, 6m or 10m, receive £39 each + £2 p&p each 10m IF for 2m, 4m or 6m receive £39 each + £2 p&p each

MET ANTENNAS

50MHz 3 el. £42,95, 5 el. £64,40, 70MHz 3 el. £37,30 p&p £4,50 SEMI CONDUCTORS BGY41B 450MHz 15W Module £20 + £1 p&p



37 Long Ridings Ave, Hutton, Brentwood, Essex CM13 1EE. Tel: 0277 214406



### DTI APPROVAL TO CONVERT MULTIMODE CB's TO 10M

For licenced amateurs only, rigs accompanied by the DTI written authority to possess and convert

CB to 10 FM Conversion Boards, for CB's with LC7136/7 and TC 9119 PLL's to give 29.31-29.70 MHz. Built and aligned board type SC29 £18.50. Or send your rig and we'll fit it £35 inc. P&P. For rigs with MM 55108 use SC29F board, £31.50 fitted inc. carriage.

Multimode CB 10M conversions, kits from £23 to £49.50 dependent on rig type. Fitted from £25 to £75 dependent upon type.

FM Conversions for Yaesu rigs, FT 101, FT 107, FT 707 etc. For rigs with AM. Built and tested boards £64. Or send your rig and we'll fit them £130 inc., return carriage.

FM Board for HF receivers, R600, R1000, FRG7000 etc. Type FD455 demodulator board £7.50. Type NS 1000 noise squelch board £14.

MANY OTHER KITS FOR AMATEUR AND CB SEND £1 FOR LIST PLEASE

VAT & P&P INC PRICES Delivery within 14 days if available 24 hr answering

SHOP TIMES: 9 am-1 pm & 2 pm-5 pm TUES-FRI 9 am-1 pm & 2 pm-5 pm SAT CLOSED SUNDAY & MONDAY

### S SPECTRUM COMMUNICATIONS

MANUFACTURERS OF RADIO EQUIPMENT AND KITS UNIT B6, MARABOUT INDUSTRIAL ESTATE, DORCHESTER, DORSET. TEL: 0305 62250

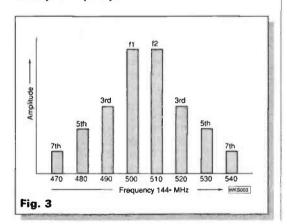


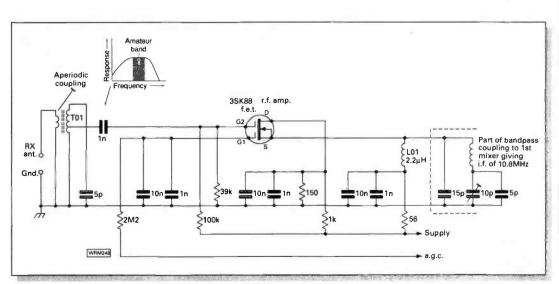
#### RF Intermodulation

In addition to the creation of harmonics from a pure, single frequency signal, amplitude nonlinearity can also produce inharmonious signals when two or more signals of different frequencies are applied to the input. These new signals are called intermodulation products, IPS for short. Let us consider what happens when there are just two signals on frequencies f1 and f2. First, two new signals are produced corresponding in frequency to f1=f2 and f2-f1. As an illustration let us make f1 144.500MHz and f2 144.51MHz. Thus the new signals correspond to 289.01MHz and 0.01MHz and, in this case, are so far removed from the 144MHz amateur band that they are generally insignificant. These are called second-order IPS. In addition to these, there are also the straight harmonics of fland f2, such as 2f1, 2f2, 3f1, 3f2, etc., but again since these are well above the fundamental frequencies they are naturally filtered out by the circuit design.

#### **Odd-Order RF Intermodultation**

Odd-order harmonics include the 3rd, 5th, 7th etc., as we have seen. Now, odd-order r.f. intermodulation is a much bigger problem than 2nd or even-order r.f. intermodulation because the new frequencies produced can fall close to the originating frequencies, especially when the originating frequencies themselves are close together. The sum products such as 2f1 + f2 and 2f2 + f1 are not such a problem since, again, they are well up in frequency.





However, let us consider the 3rd-order IPS which correspond to 2fl - f2 and 2f2 - fl using the two frequencies for fl and f2 as just exampled. We then find that 3rd-order IPS are produced, separated by a mere 10kHz. This is better seen from the spectrum display in Fig. 3. This display also reveals other pairs of IPS, corresponding to the 5th and 7th orders.

The 3rd-order products result from the product of three signals, which can either be independent signals or just two signals as we have seen. The 5th-order IPS derive from 3f2 - 2f and 3f1 - 2f2, while the 7th-order IPS derive from 4f2 - 3f1 and 4f1 - 3f2. The even higher odd-order IPS continue in this sequence. In other words, each pair of IPS is separated evenly from its partner by a frequency equal to the difference frequency of the two originating signal.

The amplitude of the IPS depends on the amount of non-linearity involved, while the orders are influenced by the mathematical nature of the non-linearity. As already noted, valves and field-effect transistors generally produce lower amplitude odd-order IPS than bi-polar transistors, which is one reason why field-effect transistors are commonly employed in receiver front-ends.

All the IPS in Fig.3 would tend to find their way through the receiver circuits and give rise to spurious responses, assuming sufficiently large amplitudes. Remember, though, that it needs at least two signals to produce IPS, and that for significant response the two signals would need to be relatively strong. Under practical conditions, the effect on reception can change as different signals of varying strength come and go. With only one of the originating signals modulated, each response would carry that same modulation. With both modulated, however, each spurious response might well carry the modulation of the two (or more) signals.

When the modulation is single-sideband, severe 3rd or higher odd-order intermodulation has the effect of widening the bandwidth so that each signal of excessive strength appears to occupy a greater spectrum than normal. This is because an s.s.b. signal has its own range of audio sidebands, which themselves produce close-in IPS. Such apparent widening might also be accompanied by difficulty in achieving resolution of the s.s.b. signal.

When there is a multiplicity of strong signals, as there well might be under lift conditions during a contest, for example, the signals all tend to to add on a peak basis, so that ultimately the net signal level is

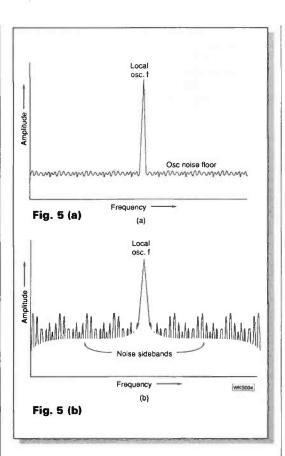
Fig. 3: RF
intermodulation
products arising from
two parent or driving
signals at f1 and f2.
Each order yields a
pair of products. The
3rd-order products
are usually of
greatest amplitude
and are therefore
more important than
the others.

Fig. 4: The r.f. amplifier front-end of the Yaesu FT-480R, showing the aperiodic antenna coupling (fairly wideband) and part of the bandpass coupling to the mixer.

Fig. 5: (a) Spectrum of a very 'pure' local oscillator signal. (b) Spectrum of a local oscillator affected by noise sidebands.

These can be transferred to a weak, wanted signal when a strong carrier occurs close to the weak, wanted signal.

This is reciprocal mixing, as explained in the text.



such that even the best of of front-end designs commences to exhibit the symptoms of odd-order intermodulation. This is particularly likely when a fairly high-gain antenna preamplifier is connected between the receiver (or transceiver) antenna input. If such an amplifier has a gain over the passband of, say, 12dB, then the signal level applied to the frontend will be lifted by four times (12dB equals four times voltage ratio), which could be enough to push the receiver r.f. amplifier/mixer into severe nonlinearity. Things can become pretty hectic when there are several very strong s.s.b. signals on the band, owing to the complex intermodulation of their sidebands!

Signals which are not actually within the 144MHz amateur band can sometimes evoke spurious responses, should they find their way into the front-end from the antenna at high level. For example, two very strong signals, one at 133MHz and the other at 278MHz, would produce a weak response at 145MHz (in band), even though the unwanted signals are outside the tuning range of the receiver. This would be a 2nd-order response at f2f1 (278MHz-133MHz = 145MHz). Although the input selectivity of 144MHz transceivers is fairly flat over the band, there is generally a reasonable degree of band-pass filtering which should attenuate out-of-band signals (see Fig. 4). However, when a very strong signal falls just out of the amateur band, then it may be necessary to use additional filtering at the receiver input.

Modern h.f. transceivers are commonly equipped with a number of separate bandpass filters, providing both r.f. preselection and r.f. to mixer preselection, one set for each band, which are diodeswitched. Triple or quadruple conversion is also common nowadays, with intermediate frequencies in the order of 40MHz, 9MHz and 455kHz. The high frequency first i.f. minimises 'image' responses by shifting them outside the response of the r.f. pre-selection

#### IF and Image Responses

The Trio TS-940S has quadruple conversion with intermediate frequencies of 45.05, 8.83MHz, 455 and 100kHz (the latter i.f. is not used on f.m.). The oscillator in this example would be running at 59.25MHz to yield the 45.05MHz first i.f. from a 14.2MHz incoming signal. (e.g., i.f. equals oscillator frequency minus incoming signal frequency). A signal arriving at the input around 45.05MHz would have to penetrate the pre-selection of the band in use to produce a response. The rig could be expected to have an i.f. rejection ratio of, at least, 100dB, which means that an antenna signal around 14mV at the i.f. would be needed to evoke a similar response as a tuned, in-band signal of  $0.14\mu V$ .

Still assuming a local oscillator signal of 59.25MHz, the mixer would also produce the first i.f. of 45.05MHz from an input signal of 104.3MHz (e.g., 104.3 minus 59.25 equals 45.05MHz). This response, which occurs at the tuned frequency (14.2MHz) plus two times the i.f. (90.1MHz), is known as the second-channel or, more commonly now, the image response. Again, the degree of response is dependent on the attenuation provided by the r.f. pre-selection at the particular band. A rejection ratio similar to that of the i.f. should be expected.

Another spurious response not very often considered, is known as half i.f. response or repeat spot response. Let us still assume that the receiver is tuned to 14.2MHz and that a very strong signal at 36.725MHz is being picked up by the antenna. This signal could be strong enough to produce a second harmonic at the front end of 73.45MHz. Now, let us also suppose that the local oscillator is producing a second harmonic at 118.5MHz. Thus, from these two signals the mixer will deliver the i.f. (e.g. 118.5 minus 73.45 equals 45.05MHz). The repeat spot, then, is produced by a strong signal which is half the i.f. above the tuned frequency, when the oscillator is working the i.f. above the signal frequency. It usually needs a very strong signal to evoke a response, the suppression ratio also being dependent on the purity of the oscillator signal.

#### **Blocking**

Sometimes called gain compression, the blocking effect is very apparent when a strong carrier occurs somewhere within the passband (often close to the signal), since then the wanted signal falls dramatically in strength, just as though the strong signal has taken away the wanted signal. Blocking is caused by a stage in the front-end being driven so hard that it becomes saturated and then has difficulty in passing any further signal (see Fig.1). Blocking and intermodulation are somewhat related in terms of cause at least.

#### **Reciprocal Mixing**

Another large signal aberration is so-called reciprocal mixing, but unlike harmonic production, intermodulation and blocking it is not a direct result of non-linearity. Reciprocal mixing stems from the local oscillator which, instead of possessing an absolutely 'pure' spectrum, is endowed with undesirable noise sidebands. A pure oscillator spectrum would appear as at (a) in Fig. 5. Here the oscillator signal rises cleanly above the noise floor.

The spectrum at (b) shows an oscillator signal rising from a much higher noise floor which is, in fact, composed of a whole spectrum of 'noise

Practical Wireless, April 1990

sidebands, clustering each side of the signal. Fig.5 (b) is the sort of spectrum that might occur from a particularly noisy frequency synthesiser, being very similar to that of tape modulation noise.

Let us suppose that our 144MHz band rig is tuned to a weak signal at 144.3MHz, that the first i.f. is 10.8MHz and that the frequency of the local oscillator is below the frequency of the incoming signal, therefore running at 133.5MHz. If a strong signal were suddenly to appear at 144.31MHz, 10kHz above the tuned frequency, it would arrive at the mixer and, in effect, tend to act as another 'local oscillator' signal, while the sideband noise from the real local oscillator would then seem to the mixer as another 'wanted' signal.

That sideband noise centred on 135.51MHz would thus appear within the i.f. passband along with the real wanted signal. In other words, the oscillator noise sidebands would be dumped on the weak 144.3MHz signal we are trying to receive, thereby further impairing its signal and hence readability noise ratio. In a severe case the noise sidebands might completely mask the weak signal. It is because of the reversed role of the mixer to the slightly off-frequency strong signal, acting as a 'local oscillator', and the noise sidebands acting as a 'wanted signal' that the term reciprocal mixing has been coined.

One of the purest oscillators is a crystal circuit with high Q tuning. It is almost impossible to measure reciprocal mixing accurately with a synthesised signal generator, but for this test I have found the non-synthesised Marconi TF995B/2 signal generator useful. This instrument uses valves and has a relatively clean spectrum.

The parameters discussed relate to the strong signal performance of receivers, that is, how strong a signal can be accommodated before the receiver badly misbehaves. The 3rd-order intermodulation performance is very important since it can set the upper side of the dynamic range sandwich (the noise floor and sensitivity setting the lower side). Poor 3rd-order intermodulation performance will also lift the noise floor under the practical conditions of many in-band signals and sidebands. The 3rd-order response increases by 3dB each time the r.f. is raised by IdB (5th-order by 5dB per dB r.f. increase, and so on).

Intermodulation problems arise from any nonlinearity, as already explained, so in the front-end the non-linearity can occur both in the r.f. amplifier (if used) and mixer. Of course, for a mixer to function it must have non-linearity to provide the i.f. from the 2nd-order product! The craft is to keep the odd-order products as low as possible, especially under conditions of strong input signals. Recent designs are focused on the attenuation of odd-order products, with a current lean towards the use of 'double balanced' mixers. For the sake of good, small-signal performance, the mixer must also have a low noise characteristic.

#### **Testing For 3rd-Order Intermodulation**

The outputs of two signal generators are for the least interaction intermodulation and the signals are tuned to the particular band and spaced, say, by 10kHz. One

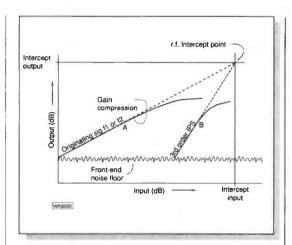


Fig. 6: A plot expressing the r.f. intercept point, which can be referred either to the input or output signal level. This is fully explained in the text.

generator is switched off, and the receiver under test is tuned to the remaining signal and the levels adjusted to provide a datum response corresponding to the receiver's sensitivity. Both generators are then switched on and the receiver tuned to one of the 3rdorder responses. For example, the tuning would be to 144.490 or 144.520MHz if the two input signals are at 144.500 and 144.510MHz.

The outputs of the two generators are increased in step so that their amplitudes correspond until a response signal equal to that of the datum sensitivity response is obtained. The 3rd-order intermodulation ratio can be expressed as the dB difference between the input required for the 3rd-order response and that for the on-tune datum sensitivity.

#### **RF Intercept Point**

Another expression of 3rd-order (or higher oddorder) intermodulation is shown in Fig. 6. A plot (curve A) is made of the input/output power. Initially a 1dB increase at the input will give a 1dB increase at the output. The output slows and ultimately ceases at the gain compression point, and 3rd-order IPS rise from the noise floor. A plot (curve B) is then also made of this response.

Now, the r.f. intercept point is really an imaginary one which is obtained by extending the plots A and B until they meet or intercept. The parameter can then be then be expressed either as the input intercept or the output intercept. The appropriate signal level is generally expressed in dBm (dB above 1mW) The output intercept will always be higher than the input intercept by the dB gain of the device (e.g. front-end) under test.

This theoretical expression of 3rd-order intermodulation is handy because it can also be used to determine the effective dynamic range of a receiver.

As the 3rd-order response increases fast beyond gain compression, a good test is to switch off an antenna pre-amplifier if reception is marred by intermodulation problems. If the trouble clears up it is a sure sign that the front-end is being overloaded. Sometimes, just swinging a 144MHz band beam Yagi antenna off-beam, thus reducing a powerful signal coming from a particular direction, is enough to prove whether the trouble lies in the reciever or transmitted signal!

#### WIRELESS-LINE...WIRELESS-LINE...WIRELESS-LINE...WIRELESS-LINE...WIRELESS-LINE...

Your connection for up-to-date information on all aspects of amateur radio and home construction.

Dial 0898-654632 for the latest news on Propagation, HF, VHF & Satellite Operating, DX, Special Event Stations, Exhibitions, Rallies, Cancellations and all the other news.

Read to you by Elaine Richards G4LFM, the bulletin is up-dated each Friday.

Don't forget - for the latest news, contact Wireless-Line on 0898-654632. Calls are charged at 38p per minute Peak, 25p per minute off-peak.

## C5200 Dual Bander



C528

This super compact dual band transceiver is proving as popular as the C500 was - why not try one at Picketts Lock?



£379

Practical Wireless,

April 1990

## THE MINI C112 **2**M FM



Has to be seen to be believed - has sensitivity of a base station, but fits into your top pocket.

£239

### **AX700E Scanner**

50-905MHz Scanning Receiver



See Shortwave Review £575

C500



New low price of £335

\*including **CNB III** Nicad Pack

400 EDGWARE ROAD, LONDON W2 01-723 5521 Tlx 298765

OPENING TIMES:







## The PW Badger Cub Part 2

Construction

The PW Cub is constructed on a double-sided glass fibre p.c.b. on which the top copper layer is used solely for 'earthing' components by a low impedance path to ground. A few general tips before beginning building can save time and money. You should, before handling IC1, take the necessary self earthing precautions as this is a c.m.o.s. device, and as such is sensitive to static discharge.

When fitting the transistors, push them as close to the top plane as possible without shorting any of the pins or cases to the earth plane itself. Transistor TR7 is fitted with its small heatsink and then mounted just above the plane but not in contact with it. The r.f. power transistor (TR7) has one anomaly, the pin-out configuration as shown in the Towers Transistor Book, update 3, is wrong (according to the manufacturers information). The emitter and collector connections are reversed on the pin-out shown. This transistor is not like most other ones in similar cans. Should you think of substituting the somewhat cheaper 2N3866, some modifications will have to be made to the board because of the differing pin-out.

#### Construction


Let us start by winding the inductors L7-11, not forgetting to leave sufficient 'tails' to make the connections through the board. The inductor (L7) is the only one wound with a 5mm internal diameter. It consists of 3 turns of 0.71mm (22s.w.g.) enamelled copper wire wound using the shank of a 5mm drill as the former. The turns are spaced to cover a length of 10mm. Inductors L8-10 all consist of 4 turns of the same wire, but this time wound on a 3mm former.

Again, the coils should be wound to cover a length of 10mm. Inductor L11 is a single turn but is left unstretched and with long legs to allow connection to the board. Also wound on a drill shank is the heatsink for TR6, which is fashioned from a small piece of tinplate wrapped around a suitable drill as a former, to ensure a reasonably tight fit on the component.

Using the layout in Fig. 2.1 as a guide place and solder all resistors and capacitors. Then IC1. On the original unit, a holder was used for this last component as it can be sensitive to static build-up. The i.c. was fitted at the last moment prior to testing.

Using the correct S18 coil, mount and solder those in the correct locations on the board, again using the layout a r.f.c.s, taking care with the insulation when passing the wire through the ferrite bead as they have sharp edges. These consist of two turns each for both RFC1 and 2, not 22 turns as listed in the Shopping List in the last part of the article. For the 12V line filters FB1-3, feeding transistors TRs5-7. Each is a small length of 0.71mm wire passed through a ferrite bead before attaching the wire to the board. The r.f. connections to socket SK2 and the receiver should be made from good quality r.f. coaxial cable. The microphone connection from socket SK1 to the board, and the +12V feed from the board to the receiver, may be made from ordinary lightweight coaxial cable the outers of which should be connected to the earth plane.

Fit the relay RL1, followed by the cans over the S18 coils, then the Veropins as required. Now comes a slightly more difficult operation as screens have to be manufactured from either tinplate or some p.c.b. material. These screens consist of three 23x10mm pieces of either material mounted in the positions shown in the layout diagram. Whichever material is chosen it should be as thin as possible.



Check every other component for placing and orientation on the board and then finally solder the crystal or crystals into position with the minimum of heat and physical strain. Once again check for dry joints and or solder bridges. A check for shorts between the supply lines with an Ohmmeter completes the construction

#### Setting Up

The PW Badger Cub is a low power transmitter, but none-the-less as a rough guide, between one and two watts of r.f. power should be available when fully tuned.

Start the setting up procedure by turning all variable controls to about mid position in each case, if more than one channel has been fitted then choose a channel which is in the middle of the frequency range. Attach an r.f. power meter, able to read about 5W maximum, to the antenna output and key up the transmitter. A small power reading should be evident, if no power reading is obtained then a small r.f. probe may be required to measure each stage in following the circuit through. First tune C33 and C34 for maximum output from the board. This eleminates the possibility that TR7 could become hot due to complete output mismatch.

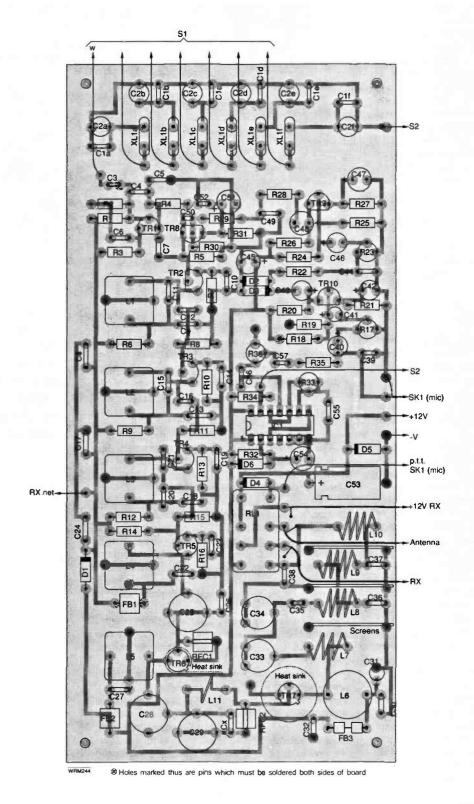
Then repeat the following actions sequentially several times to ensure maximum r.f. is being produced. Tune inductors L1, L2 and L3 for maximum output. When satisfied that no more is available, then adjust the capacitors C25, C28 and C29, again trimming them in sequence several times for maximum power. If it proves difficult to achieve maximum power and the vanes of C29 are fully meshed at any maximum produced, then a small 10pF may be added in the position marked Cx. This capacitor is shown in both the circuit diagram Fig 1.2 shown last month and the circuit overlay Fig. 2.1 on page 44 and 45.

#### On Air Tests

At this point the help of a fellow amateur is very useful in setting up both tone and microphone deviation and microphone gain. In the absence of test equipment an 'on-air' test should prove more than adequate for these pre-set controls. Finally, we come to setting up

Continuing in this issue, Mike Rowe G8JVE describes the construction and alignment to complete the PW Badger Cub f.m. transmitter.


Fig. 2.1: The Component overlay and



The PW Badger Cub p.c.b. will be available from our PCB Service.

Remember that when IC1 is placed onto the board, suitable precautions have to be taken against static damage.

track pattern of the PW Badger Cub.



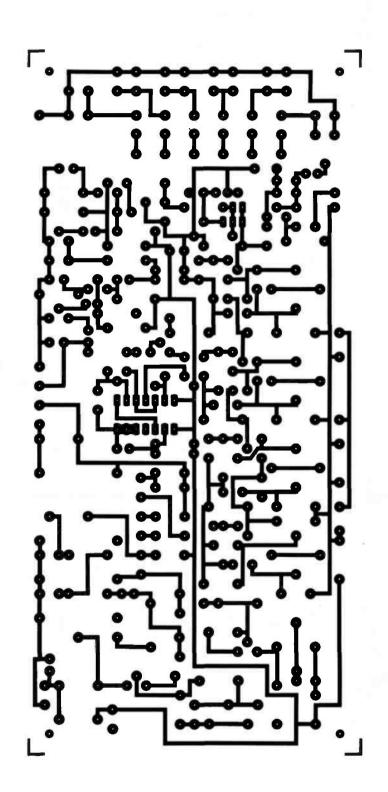
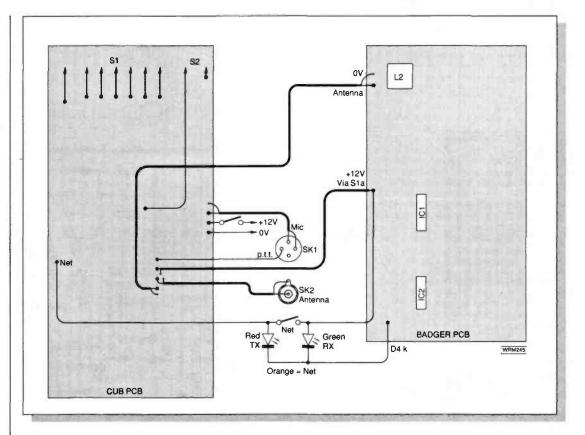


Fig. 2.2: The general inter-connection diagram, showing how the PW Cub board is wired into the existing PW Badger receiver, published in PW October 1988.



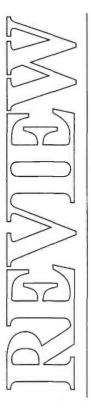
the exact transmission frequencies. The easiest method is with the use of a frequency counter. If you do not possess one and you do not have an acquaintance who has one then, again you may set it 'off-air' for the best quality.

PW

Those not fitting the PW Cub into the Badger should refer to the original October 1988 article if in doubt.

**1** 35

#### The Standard C528 144/430MHz FM Handy Transceiver



I hope by now you have the impression I really liked using this rig. Apart from a few gripes here and there I found the rig very sensitive, easy to use in a hurry and relatively well laid out. I was particularly impressed by the display, it being very easy to use in all lighting conditions and from very oblique angles. Liquid crystal displays are notoriously hard to read at some angles. Standard seemed to have overcome this problem by making the clear plastics window over the display into a lens bending the image of the display around corners.

As far as the manual was concerned I found it very easy to use, enabling me to manipulate the equipment quickly and accurately. However, I did feel it a bit short of explanation on what some of the functions were actually doing.

The only other very small gripe I have to make is regarding the antenna, it's very riged in construction and one gets the feeling that if it were caught on anything it might be possible to break it's socket clean out of the rig. Having said that the antenna does a splendid job on both bands.

#### **Options**

The Standard C528 has a host of optional extras, four types of battery pack and chargers (normal, mobile and quick charge) for instance. The different sizes of battery provide options between high capacity or high voltage. Not to mention two types of speaker microphone and a head set with p.t.t. for mobile operation. I see also on the list, soft cases to take the rig and all its different size batteries, plus a mobile mounting bracket. Last but not least is a c.t.c.s.s. (tone squelch) unit; although I'm not sure if this is available in the UK, as this type of operating technique has not caught on here.

#### Summary

It's time to give it back I suppose, I shall be sad to see it go. Having used the rig while mobile/portable and as a base station I feel it is a light and versatile rig and well priced (£379) when all considered. Our thanks go to Norman at Lee Electronics for the loan of the review equipment. For further details contact: Lee Electronics, 400 Edgware Road, London W2. Tel: 01-732 5521.

## C.M.HOWES Mail order to: EYDON, DAVENTRY COMMUNICATIONS

NORTHANTS NN11 6PT

Tel: 0327 60178

#### "Thanks for the nice signal report, OM.

#### The station here is home-brew."

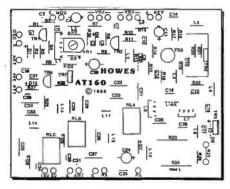
It's a great feeling to be able to say you built the equipment yourself, not to mention the enjoyment you gain from doing the construction. You can feel sorry for the guy, who spent over three grand on his new set, and isn't enjoying his radio as much as you are. Sure his set seems to have knobs for everything, but somewhere along the black box production line, they took the fun out. How many extra QSOs do you get with 1000 memories, and fifty less than essential functions?

May we suggest a rig that offers the challenge and pleasures of low power communication, combined with the fun of building it yourself?

#### SINGLE BAND CW **TRANSMITTERS**

These little rigs are simple to build, but offer a nice sounding CW note that you can be proud of. Key shaping and output filtering are provided, as is one crystal to get you on the air. RF output power is adjustable with an onboard control. Provision is made for connecting a VFO (HOWES CVF range) for full band coverage, and you can also add a DcRx Direct Conversion receiver for transceive operation if you

CTX80	(80M 5W)	Kit: £13.80	Assembled PCB: £19.90
CTX40	(40M 3W)	Kit: £13.80	Assembled PCB: £19.90
MTX20	(20M 10W)	Kit: £22.90	Assembled PCB: £29.90
CVF VFO	(80, 40 or 20M)	Kit: £10.40	Assembled PCB: £16.90
50pF	Tuning capacitor t	to suit VFOs:	£1.50



Parts Location overlay on AT160 PCB

#### **DUAL BAND AM/DSB/CW** TRANSMITTER

The HOWES AT160 transmitter is great for the 160M club net, local nattering on AM, and long distance working on CW. 10W PEP output is available on both 80 and 160M bands. Front panel controls are provided for output power and carrier level. Excellent modulation quality is provided by a low level balanced modulator, class A driver stages, and plenty of RF negative feedback. Full key shaping is provided. The transmitter is broadband with no tuned circuits to align. Harmonics are -40dB or better with relay switched output filters. One crystal (80M) is provided, as is PTT switching (including antenna relay).

Matching microphone amplifier and dual band VFO kits are available.

AT160	(Dual Band TX)	Kit: £34.90	Assembled PCB: £53.90
VF160	(Dual Band VFO)	Kit: £19.90	Assembled PCB: £34.20
BBA A	(Min Asserted TV)	Via C E CO	Assembled DCD, C 0.00

#### DCRx DIRECT CONVERSION **COMMUNICATIONS RECEIVERS**

These receivers make a great introduction to amateur radio for the novice, besides being widely used by experienced QRP (low power) operators as part of a transceiver. Modes are SSB and CW, with up to 1W of audio output for 'speaker or 'phones. These are straightforward, single band receivers, and give amazingly good results. A "hardware" package to suit (case, dial, tuning caps, knobs, sockets etc) is available. There are versions for 20/30M, 40M and 80M amateur bands.

Kit: £15.60 Assembled PCB: £21.50 DcRx Hardware:

#### DXR10 10, 12 & 15M **COMMUNICATIONS RECEIVER**

This three band receiver gives SSB and CW reception on the three highest frequency shortwave amateur bands. These are commonly known as "DX" bands, and you can hear stations from all over the World. You don't need a big antenna for these frequencies, and this set will give great results with a simple wire dipole (details in the kit instructions). Performance is excellent

DXR10 Kit! £24.90 Assembled PCB: £36.90 **DXR10** Hardware: £14.00

#### ACCESSORY KITS

We have lots of add-on goodies to tempt you with. Could you fancy extra filters, or perhaps a digital frequency display? Need a good quality ATU?

CTU30 All HF Bands ATU 30W Kit: £27.90 Assembled PCB: £33.90 CM2 Quality Mic with VOGAD Kit: £11.90 Assembled PCB: £15.90 CSI 4 SSB & CW Dual B/W Filter Kit: £9.90 Assembled PCB: £15.90 Assembled PCB: £11.90 DCS<sub>2</sub> "S meter" for receiver Kit: £7.90 DFD5 Digital Counter/Display Kit: £39.90 Assembled PCB: £59.90 SWB30 SWR/Power Indicator Kit: £12.50 Assembled PCB: £17.30

All HOWES kits come with a good quality Printed Circuit Board, full clear instructions, and all board mounted components. If you would like more information, please send an SAE for a free catalogue or information sheets on any specific products. Technical help and Sales are available by 'phone during office hours. PLEASE ADD £1.00 P&P to

your order total.

73 from Dave G4KQH Technical Manager.



**ERA LTD 26 CLARENDON COURT** WINWICK QUAY **WARRINGTON WA2 8QP** Tel: (0925) 573118



**PPLICATIONS** 

MKII MICROREADER £154.95

BP34 AUDIO FILTER £99.50 incl. VAT, P&P and audio demo tape.

MKII MICROREADER

The Microreader is a small compact unit that allows anyone equipped with a suitable SW receiver, to read Morse & RTTY signals simply and without fuss. No computers, interfaces or program tapes are needed, just connect the Microreader to the ear or speaker socket & switch on. The decoded words appear on the built in 16 character LCD display screen.

The Microreader contains all the filtering & noise blanking needed to allow reception even under bad conditions. A three colours bargraph tuning indicator makes precise tuning simple, while shift indicators take some of the guess work out of RTTY. Despite the fact the Microreader contains two fast processors (12 MHz), it is extremely quiet generating virtually no RFI. The Microreader can also if you wish, transfer the decoded messages to any printer, computer or terminal unit equipped with an RS232 port.

In the tutor mode, the Microreader will send random groups of characters with variable speed & spacing, or plug in your own morse key to check your sending. In both cases the characters are shown on the display.

Following in the footsteps of the BP20 the BP34 combines ease of use with performance not found in any other filter in the amateur market.

REVIEW PW SEPT 89

#### **BP34 FEATURES**

Easy to use - The one knob design allows total concentration on the signal.

High Performance - 34 orders of filtering results in 80dB (min) stopband: ripple less than 0.3dB.

High Quality - Use of high quality components ensures performance reliability.

"Without doubt, the BP34 is the best filter I have used." (Rev George Dobbs G3R.IV )

To order or for more information on any of our products, ring or write. All Products unconditionally guaranteed for 12 months.

#### SPECIAL NOTICE TO READERS

Although the proprietors and staff of PRACTICAL WIRELESS take reasonable precautions to protect the interests of readers by ensuring as far as practicable that advertisements in PRACTICAL WIRELESS are bona fide, the magazine and its Publishers cannot give any undertakings in respect of claims made by advertisers, whether these advertisements are printed as part of the magazine, or are in the form of inserts.

While the Publishers will give whatever assistance they can to readers having complaints, under no circumstances will the magazine accept liability for non-receipt of goods ordered, or for the late delivery, or for faults in manufacture. Legal remedies are available in respect of some of these circumstances, and readers who have complaints should address them to the advertiser or should consult a local Tradings Standards Office, or a Citizen's Advice Bureau, or their own solicitor

PRACTICAL WIRELESS PROJECT KITS	SI	MICONDUCTORS		MIDUCTORS
BADGER 144MHz Receiver 78.70 OTTER SOMHz Receiver 52.90 RTTY TUNING INDICATOR 29.80 BLENHEIM VHF to HF Receive Convener 22.90	BC107 0.16 BC108 0.16 BC109 0.16 BC148, 0.16	555 0.30 556 0.57 741 0.30 CA324 0.46	7805 0.46 7812 0.46 7815 0.46 7824 0.80	KANK3333 0.80 KANK3334 0.80 KANK3335 0.80
DOWNTON F to V Converter 23.90	8C214L 0.14	CA3130E 1.06	7905. 0.48	TOROIOS
AXE Syna Tracz   22.00  AXE Syna Tracz   33.90  33.90  33.90  34.90  34.60  35.90  36.20  36.	BC277 0.12 BC377 0.14 BC549 0.14 BC559 0.12 BF199 0.31 BF200 0.45 BF241 0.25 BF961 0.70 BF961 0.80 J304 0.80 J304 0.82 J310 0.82 J714 0.52	CA3140E 0.87 CA3240E 1.25 HA1197 . 1,70 LF351 0.58 LM380 1.25 LM386 0.70 MC1456 0.46 MC1456 0.50 S042P 2,86 SL1621 9.00 SL1640 7,70 SL6270 3.29 SL6440 3.29 SL6440 3.29 SL6440 3.29	78LD9 0.52 LM317T 2.80 LM317T 0.70 LM723 .0.82 C1060 .0.87 W005 .0.30 SBL1 Mixer 7.50 CRYSTALS 10MHz 4.80 21MHz 4.80 2415MHz4.4.50	1502 0.4 1506 0.5 1696 0.9 1696 0.0 "MEON" COMPONENTS PCB. 5.0 PELAY 3.2 DICCAST BOX 7.0  SWITCHES SPOT MIN TOGGLE 0.7
MEON TRANSVERTER PA KIT Available for 2, 4 or 6 Metres, 20 Watts out for 0.5 Watt in. Can be housed within the Meon enclosure in a separate diecast box supplied with the	VN10LM 0.85 2N2369A 0.40 2N3055 0.87 2N3819 0.82 2N3866 1.10	TL071 0.46 TL072 0.58 TL084 0.80 XR2205 5.40 XR2211 4.15	31½MHz4.90 38¼MHz4.90 39.8MHz 5.20 42MHz 4.80 116MHz 5.20	OPDT MIN TOGGLE 0.80 1P 12 WAY 0.90 2P 6 WAY 0.90 3P 4 WAY 0.90 4P 3 WAY 0.90
M 45.10; M 46.510; M 46.51	specification A including PCB, (Free with kits).  CPL	li kits are compour box, all compour SAE for free price Close, Hern	plete unless stall hents and hardw e list. Cheque, P	Il Components are to full ted (excluding batteries), ware. Article Reprints 50p .O. or Access, Visa to: ICONICS lesbrough TS8 9HE. 57

#### LOSING DX?

ANTENNA TUNER to BOOST RECEPTION and reduce interference 100kHz-30MHz, for outside or INDOOR ANTENNAS, end-fed LONG WIRES or dipoles, BANDPASS design, IDEAL for R1000 etc, only £31.30. HEAR more RARE DX.

V.L.F.? EXPLORE 10-150kHz, Receiver £28.20.

ANTENNA NOISE BRIDGE, find faults FAST, measure RESONANCE 1-160MHz and RADIATION RESISTANCE 2-1000 ohms - without transmitting, only £27.90.

Each fun-to-build kit (ready-made to order) includes ALL parts, case, pre-wound coils, pcbs are fibre-glass, instructions, by-return postage etc and details of other kits.

CAMBRIDGE KITS 45 (PD) Old School Lane, Milton, Cambridge.

VA	\L\	VE:	5	High Quel	ity h Clumity	Prices or but mey		when going te. 15% VAT			
A1065		IEBF89		EF85	0.90	EY51	0.90	PI 81	1.30	UCC85	0.70
A2293		EC52	0.65		1.45	EYB1		PL82		UCH42	2.50
A2900	12.75			EF89		EY86/87		PL83		UCH81	0.75
AR8		EC92		EF91		EY88		PL84		UCLB2	1.60
ARP3		ECC81		EF 92	2.15	EZ80		PL504		UF41	1.86
ARP35	1.50	ECC82		EF95	1.40	EZB1		PL508		UF80	1.60
ATP4	0.90	ECC83		EF96		GM4	11.05	PL509	5.25	UF85	1.45
B1 2H	6.90	ECC84	0.80	EF183	0.75	GN4	6.30	PL519		UL84	1.50
CY31	2.40	ECC85	0.75	EF184		GY501		PLB02	6.60	UM80	1.60
DAF70	1.75	ECC88		EF812	0.75	GZ32	2.60	PY80	0.90	UM80*	2.30
DAP98	1.35	ECC189	1.20	EFL200	1.85	GZ33	4.20	PY81	0.75	UM84	1.30
DET22		ECC804	0.85	EH90	0.85	GZ34		PY81/800		UY82	1,10
DF92	0.96	ECF80	1.25	EL32		GZ34°		PY82	0.75	UY85	0.86
DF96	1.15	ECF82	1,25	EL34	3.25	GZ37		PY88		VR105/30	2.75
DH76		ECF802	1.80	EL34*	9.50	KT77**		PY500A	2.10	VR150/30	2.75
DL92	1.70	ECH42	1.65	ELB2	0.70	ML4		QQV03/10	5.95		4.95
DY86/87		ECH81		EL84	1.35			QQV03/10*		2749	0.75
DY802		ECH84		EL88	1.45	MX120/01		QQV03/20A			19.90
E92CC		ECLB0		EL90	1.75	N78		QQV08/40A			3.45
E180CC		ECL82		B.91	6.50		1.70	QQV06/40A1			3.75
E1148	0.75	ECLB5		EL95	1.80	PCL82		QV03/12		Z803U	21.15
EA76		ECLB6		EL504	2.30	PCL84	0.86	SP61		Z900T	4.30
EB34		EF9		EL519		PCL86		TT21	47.50		1.90
EB91		EF22		EL821		PCL805/85		TT22	45.00		0.95
EBC33	2.20	EF37A		EL822		P8500/510		UABC80	0.75		1.20
EBC90		EF39	1.40	ELLBOSE	4.50	PFL200	1.10	UBF80	0.96		1.20
EBC91		EF80		EMBO		PFL200*		UBF89	0.96		0.85
EBF80	0.75	EF83	3.90	EMB7	2.86	PL36	1.60	UCC84	0.65	1T4	0.75
		VALV	ES AND	TRANSISTO	ORS Talent	hone enougnes	for white	es, transistors, et	r.		
POSTAGE	C1 C3 65	p. 13-15 85	. £5-£10	£1: £10-£1	5 (1.20, 1	15-E20 £1.75	Over £	20 £2.30; Over	al or	ost Delivery b	y return.
								Goldhawk Ro			

Tel: 01-743 0899 Fax 01-749 3934. Open Monday to Friday 9 a.m.-5.30 p.m.

Practical Wireless, April 1990

## What is **Propagation?**

Feature

In the February issue, I showed that in 1972, my first full year of observation for 15 hours per day, that my equipment counted 1 299 587 meteor 'pings' and how good it was to see the numbers rise and fall as the earth passed through the major showers. The super resolution of the Quadrantids, Fig. 1, in January 1973 set the pace for the rest of 1973 and 1974 when a total of 1 607 918 and 1 551 354 'pings' were recorded respectively. I concluded the experiment at the end of 1974 because it was very time consuming and I felt that a three year consistent experiment was enough proof that the system worked and, if anyone was interested, a larger and more sophisticated radio observation was feasible. The total 'pings' counted over three full years amounted to 4 458 859. In that time the equipment worked for 14 845 hours (5137 (72), 4993 (73) and 4715 (74)) which gave a mean average for the whole period of around 300 'pings' per hour.

The project lay dormant until March 1984 when I had a visit from Dr Patrick Moore and Dr John Mason, joint authors of the book, *The Return of Halley's Comet* (ISBN 0-85059-667-X) and editorial consultants to the monthly magazine *Astronomy Now*. Although their visit was for a general discussion about solar and auroral activity, John asked about the meteor work because this was one of his specialist subjects. And after a short successful demonstration, with a dipole and a scanner, he decided to repeat and advance the experiment at his home near Arundel.

#### **Room For Expansion**

Being an electronics engineer as well as an astronomer and Public Relations Officer for the British Astronomical Association, John soon had his own system running and found that his early results were similar to mine. John, who has now done a great deal of work in this field, rightly suggests that further observations should be made trying a variety

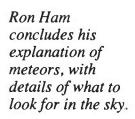
of highly directional antennas looking at different areas of the sky.

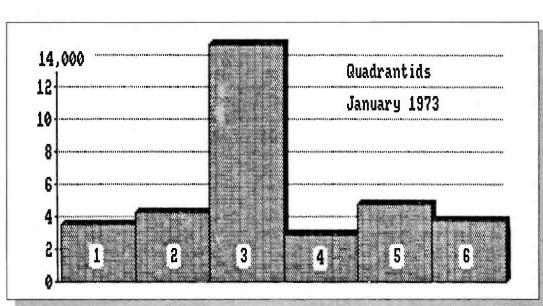
In addition, more sensitive equipment and filtering could be tried, plus an investigation into the possibilities of using transmissions from other broadcast stations to obtain alternative angles between the sources of the signal, decaying meteor trails and the observers location. In fact, there is a great deal of work, needing a lot of patience, still to be done.

#### Take A Look

To understand this subject better, take a look at the heavens on a clear dark night. It should not be long before you see a streak of bright light dart across the sky as a random meteor burns-up in the earth's atmosphere, a mere 70 to 130km above you. The trail you see is called the radiant and this is named after the constellation of stars, millions of light years away, from which it appears to come. For instance, an observer would look toward the constellation of Leo, between November 15 and 20, to see the earth's passage through the swarm of meteor particles known as the Leonids and so on for the Quadrantids (January 1-6), Lyrids (April 19-25), Perseids (July 23-August 20), Orionids (October 16-27), Geminids (December 7-16) and Ursids (December 17-25). Precise details are published annually in the Meteor Diary section of the Handbook of the British Astronomical Association.

Obviously this does not conclude the subject of meteors and in future, with the aid of this new column, I intend to keep you aware of developments in this fascinating field of astronomy in our 'back yard'. Next time, I plan to begin looking again at the real grass roots of the often hazardous medium through which all terrestrial radio signals must travel. Don't forget if you have any queries on propagation, do drop me a line at Faraday, Greyfriars, Storrington, Sussex RH20 4HE, and I will do my best to help.





Although the Quadrantid Shower is supposed to last from the 1st to the 6th of January, there is normally one peak as shown on the 3rd of over 3 times any other day.

#### **Feature**

### Stabberies Not Included



More libelous make-believe from Peter Rouse GUIDKD I must start this, the second, in these occasional jottings with an apology. I said at the end of the last article that I would be reviewing the new ICRKWFRG-7000000GTL Multi-Everything transceiver in this column but have since learned that this is impossible. Apparently the equipment is not yet in production and I had not realised that Yascom's advertising department works five years in advance of the production team.

Yascom were so horrified with the comments made in the last report that they even had their chief designer, Mr Itchitoe, write to me direct from Japan and warn that any further reference to the ICRKWFRG-700000GTL would be met with a visit from the 'regal' department. I had the last laugh though because clearly Mr Itchitoe has not fully grasped our language and, in the best tradition of some instruction manuals from the Far East, made me laugh when he said, and I quote: "you kneecaps be rearranged and we no use anaesthetic". I assume this means that the tuning 'caps' need to be adjusted with a non-inductive trimming tool.

#### **Crockett and Tubbs Lookalikes**

I am glad, that at long last fashion designers have come to realise that Radio Amateurs are not a load of old fuddy duddies who do nothing but wear sensible pullovers and sandals. I was therefore delighted to receive an invitation to the first of Pierre Cardigan's (YF-RONT) fashion shows for those of our persuasion. The highlight was the 'Hamorak' in either Pye blue or real-ale brown. This stylish jacket was mottled with simulated silicone grease stains and soldering iron burns (beautifully styled holes that were delightfully crispy and brown around their edges). This must be ideal wear for a visit to the club or rally. Several sweatshirts were also on offer (this year's colours are 'Box Black' and 'Import Grey') and carried such logos as "Hams don't do it but they talk about it".

I was also impressed with his beard-boom-mic (it just clips on); the ideal accessory for those amateurs who work 144MHz at rallies and do not like things

strapped round their head or attached to their glasses.

Pierre, of course, also provides a matching range of cosmetics. His E-layer friendly aerosols will come as a delight to amateurs young and old. There's the 'Speco-mist'; just a squirt (Roland Acne) makes the average lens look as if it has not been cleaned for weeks and as if it is covered in several greasy fingerprints (he's even working on pre-grimed sticking plaster for on-the-spot repairs that don't look as if they've just been done). However, the real show stopper was the 'bargain counter clearer'. Now, how often have you been to a rally and had to fight your way to the counter with the best bargains? It need be no more. Pierre's scientists have developed a special chemical spray based on a scent secreted by female pigs when they do not want to breed. (It is actually a synthetic substitute based on raw Garlic). A quick squirt on your 'Hamorak' is guaranteed to clear all space for a radius of about twenty feet. Finally, Pierre has perfected spray-on Dandruff which, I swear, looks just like the real thing and is guaranteed to stick to clothing for at least a fortnight.

Finally, like most Fashion designers, Pierre also includes accessories. I was particularly taken with his home-brew selection which included a set of six unmatched control knobs and a kit of blown fuses, which come complete with ready cut strips of cigarette packet foil (Galois appear to be just as good as the more familiar British brands).

#### **Contest Rules**

The Joint Advisory Council on Contests have now announced three new categories for awards which are as follows:

- (1) Best Microphone Processor. Judges will be listening not only for gross distortion but also the microphone's ability to pick-up sounds from several miles away during speech pauses.
- (2) The Midas Certificate. This is awarded to the station with the most expensive and powerful set-up for portable operation. Radios, towers, caravans, portable spa-baths, etc., can all be included in the value which must be signed by a certified accountant.
- (3) Plodblaster Cup. This will be awarded to the station with a signal wide enough to fill most of the 2m band. In the event of a tie-break, the cup will go to the station that attracts the most written complaints from emergency services operating outside of the band.

#### More on SPROCKET

You may recall that the revolutionary (in more sense than one) new digital communication network called SPROCKET was described in detail in my last ramblings. Design team leader, Mike Beergut, now tells me that several new commands have now been added and are called version V1.03357 and are available on ROM (Rather Overpriced and Manylegged). They are:

LITHP Substitute "TH" for every occurrence of "S"

BURNPA Transmit a continuous sine wave for 2 hours

COCKSNOOK Precede all messages with "My gear's better than your gear" (also see SNEER).

THRUSHBLIP Transmit a quick burst and make Sparrows leap off your Yagi.

COOKTHRUSH See BURNPA

SNEER Automatically send COCKSNOOK to any station with less than two thousand pounds worth of equipment.

SLAGOFF Automatically simulcast to a Packet BBS and leave a message that is of little use to man nor beast.

#### **Sordid Pictures**

I sadly have to inform readers that a recent court case has brought our hobby into disrepute. A well-known kit manufacturer has been jailed for supplying indecent photographs. It appears that he not only had a stock of pictures showing Japanese transceivers with their covers off, but also some hard-core material which even showed parts of the r.f. circuitry with the screening cans removed.

In passing sentence, Justice Jasper Multi-Mode said, "I have never heard of the Rolling Stones nor a Mister Michael Jagger but I do know that this is a most serious crime. You did lewdly expose to young and impressionable people, material that could have led them into the disgusting habit of home-brewing. You are hereby sentenced to five years hard labour (working out the RS-232 pin-out connections between all known computers) and will live on nothing but bread and Belinda's coffee grounds".



#### **Swap Spot**

I have a CB radio with 'SWAR' meter, rogerbleep, burner and echo-mic plus Russian 35mm Grubbychef camera with spare lens-cap. Will exchange for all-mode h.f. rig such as Yaesu FT-One or similar.

## Way above the competition

A complete range of mobile antennas for Amateur, PMR and cellular radio systems with builtin quality to maintain peak performance and long life.
On-glass, magnetic and 'through-body' mounts.

UK distributors for the Doppler Systems Inc range of Radio Direction Finders (now up to 1 GHz). Wideband scanners, preamplifiers and antennas plus a full range of VHF monitor receivers.

For a quality signal buy a quality antenna

Main distributor: Garex Electronics, Tring, Herts. 044 282 8580



Local Dealers Nationwide

Revco Electronics Ltd, Station Yard, South Brent, Devon TQ10 9AL. Tel (0364) 73394 Fax (0364) 72007



## DEWSBURY



## ELECTRONICS



## IF IT'S KENWOOD MUST DEWSBURY

A FULL RANGE AVAILABLE



TS-140S £862.00



TS-940S £1995.00





APPROVED KENWOOD DEALER



R2000 £595.00



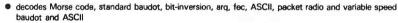
R5000 £875.00

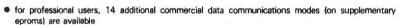


TS-440S £1138.00

#### **WAVECOM W4010**

professional-grade, high-performance data communications decoder/analyzer, yet easy to use and at an affordable price:





- measures baud rates with high accuracy and makes synchronous and asynchronous bit analysis
- led-bar indication for tuning
- hard- and software additions and upgrade capabilities
- built in f7-b (f6) decoder
- universal microprocessor video card (24 lines × 80 characters or 18 lines × 40 characters)
- extensive rfi-filtering on all lines
- 5 int. language sets, including Cyriflic, Greek and Hebrew
- RS-232c/v. 24 serial port, Centronics parallel port
- optimal customer's support due to in-home r+d and 1 year warranty

PRICES FROM £942.00 inc. V.A.T. **NOW AVAILABLE WITH FAX** 

SEND S.A.E. FOR DETAILS

FULL RANGE OF KENWOOD PRODUCTS STOCKED

We are also stockists of DAIWA - POCOM - JRC - TAR - WAVECOM - VIBROPLEX -MICROWAVE MODULES - B.N.O.S.

Dewsbury Electronics, 176 Lower High Street, Stourbridge, West Midlands DY8 1TG

Telephone: Stourbridge (0384) 390063/371228

Fax: (0384) 371228

Instant finance available subject to status. Written details on request.



VISA

## **DEWSBURY**



## **ELECTRONICS**





DEWSBURY ELECTRONICS ARE DELIGHTED TO ANNOUNCE FOUR NEW ADDITIONS TO THEIR BANGE OF STAR MASTERKEY PRODUCTS.

**★ ★ SUPATUTA ★ ★** 

★ ★ SUPAKEYA ★ ★

**★ ★ SUPACONTROLA** ★ ★

★ ★ SUPADUPA ★ ★

FOR DETAILS OF THESE NEW PRODUCTS SEND S.A.E. OR WATCH THIS SPACE.







STAR MASTERKEY
CMOS MEMORY KEYER
8 MEMORIES, BEACON
MODE, DIRECT & GRID
BLOCK KEYING. FULL
DETAILS IN PREVIOUS ADS.
STILL ONLY £95.00



STAR MASTERKEY MKII DOT-DASH MEMORIES IAMBIC OR SIDE SWIPE, SEMI AUTOMATIC MODE, 12 VOLT OR INTERNAL BATTERY. PRICE £54.70

**FULL RANGE OF BENCHER KEYS** 

POST, PACKING AND INSURANCE ON EITHER KEYERS £3.00

FULL RANGE OF KENWOOD PRODUCTS STOCKED

We are also stockists of DAIWA — POCOM — JRC — TAR — WAVECOM — VIBROPLEX — MICROWAVE MODULES — B.N.O.S.

Dewsbury Electronics, 176 Lower High Street, Stourbridge, West Midlands DY8 1TG

Telephone: Stourbridge (0384) 390063/371228

Fax: (0384) 371228

Instant finance available subject to status. Written details on request.



VISA

#### Feature

## **The Windom Revisited**

Is the Windom a dated antenna?
Dick Pascoe
GOBPS put
forward this article to prove it isn't.

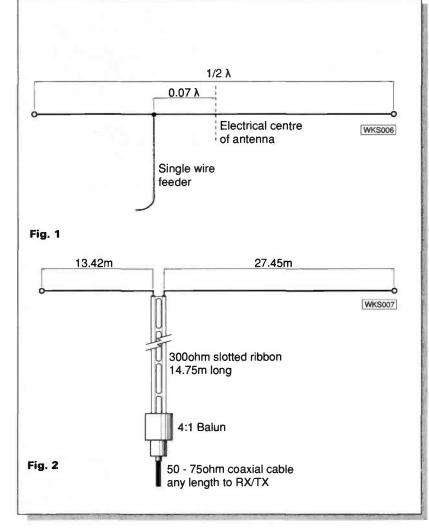
I returned from holiday (ex 9H3JX) to find my Top Band dipole had suffered the fate of all wire antennas. Yes it had broken, just by the feed point. It just shows what this modern wire is like. This script is the result of my search for the ultimate antenna. The amateur's dream, a simple antenna that costs pence (at most) to make, and yet can work world wide.

I started looking around to find something to replace the defunct dipole, and investigations showed that there was more to wire antennas than meets the eye. The abundance of information is demonstrated by the number of books available on the subject.

Fashion seems to have moved in many various directions over the years, so is it so strange to see

Table 1.

A typical v	.s.w.r.	plot th	e New	Windo	m ante	nna	A STREET	
Frequency	1.8	3.6	7.0	14.2	21.2	28.5	MHz	
v.s.w.r.	2.5	1.4	1.5	2.4	1.8	1.8	Ratio	



the mini-skirt return, and that old shirt that I finally threw away last week, is now all the rage again. Strange innit???

#### **The Original Windom**

Antennas, or is it antennae? (not with us: Ed.) are examples of those things that change with fashion. Today's rage is for the beam antenna, but not everyone has the room (or the bank balance) to fit one.

One of the most popular antennas is the G5RV invented by Louis Varney of the same callsign. Even this 'standard' antenna has, as with many other designs, several variations. I would wager that Louis would never had guessed that his antenna would prove so popular! Some time before Louis invented the original design of his antenna, many amateurs around the world were using something called a 'Windom' antenna.

The original antenna was designed back in the '30s by the late General Loren G. ('Windy') Windom W8GZ. There were some thoughts at the time that he had pinched the idea from earlier designs, two amateurs employed by the Bell Laboratories had in 1929 published a design using a single wire feeder. When cut correctly, the original Windom provided an acceptable match on all the harmonically related bands of 3.5MHz, 7MHz, 14MHz and 28MHz. Unfortunately the main problem is that the WARC bands of 10, 18 and 24MHz are not harmonically related. Recently an American amateur Bob Grove (WA4PYQ) has suggested a potentially better solution. He was searching for an 'all band' coaxial fed dipole for short wave listening but which would also give good performance on transmission. After many attempts Bob came up with a design which I have tried out with great success.

The original Windom antenna uses a single wire feeder as shown in Fig. 1. As pointed out by Les Moxon G6XN, we should avoid a single feeder because of the built in losses, as detailed in HF Antennas For All Locations page 222. We know that VS1AA has carried out several experiments using the Windom principal but with very long wires. It is understood that the feed point on this version is the Windom feed point of one third of the distance from one end, at the lowest frequency in use. I have not carried out any experiments on this system so I cannot comment.

#### Unforeseen Advantage

As mentioned before the original Windom, a simple 'flat-top', was fed at point 15% from one end

Fig. 1: Diagram of the original Windom

Fig. 2: The new Windom with balanced feed

of the top section. Over the years many variations have been tried using coaxial feeder or various twin feeder options. If we compare the original Windom, as in Fig. 1, and the latest version (Fig. 2) it may be seen that there are many differences. I cannot comment on the original, except to say that it must have worked very well to have remained popular. After using the modified Windom for some time now I can say I have no plans to revert back to any other form of antenna.

One unforeseen advantage of the antenna, came as I fed the short end over roof of the three storey house. With the short end attached near to the gutter, the feed point was right above the shack! (see Fig. 4)

#### First Venture

One day when chatting to an old friend he mentioned that at one time the balanced Windom was popular (see Fig. 5). As this is twice the standard length only those with a large plot of land would have the space. The feed point was fed with  $600\Omega$  twin feeder which does help to minimise the losses.

Looking at the new version of the antenna it may be seen that a 4:1 Balun transformer is now required. What is, and how do I make a 4:1 Balun? The answer is simple as long as you have a few cheap ingredients and the description below. You will need the following: A piece of ferrite rod, a length of enamelled or plastics coated copper wire about 1 metre long, and some insulating tape.

The piece of ferrite rod may be gleaned from a recently expired m.w. radio or purchased at a rally The wire should be a minimum of 1.25mm or 16s.w.g. and any insulation should be as thin as possible. Fold the piece of wire in two: leaving about 80mm free, wind both lengths tightly together for 10 or 12 close turns on to the piece of ferrite rod. Keeping a grip of everything wind the insulating tape over the windings to keep them in place. Referring to Fig. 3 identify the ends of the windings and connect them together as drawn. Then make up the complete antenna.

My first venture, using the new Windom, on 18MHz (just after it became available to us) brought LUs, Ws, VK, etc. all at the same time. When was the last time you heard of a G station under a pile up????

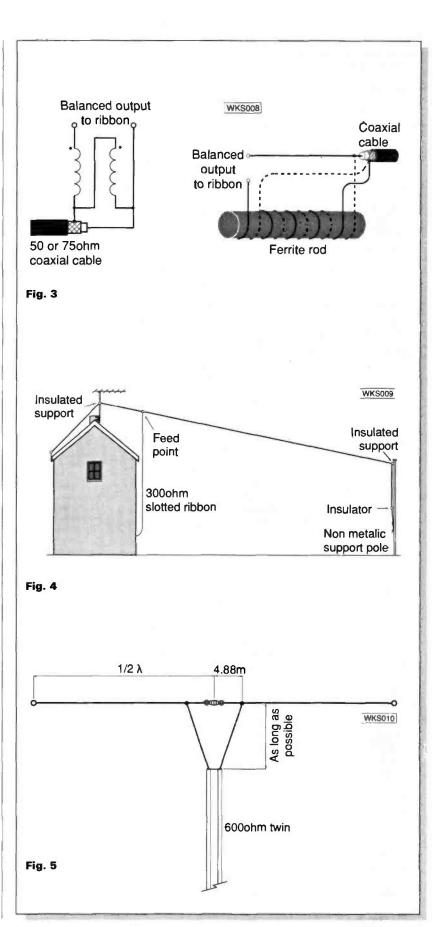
The version I use has  $300\Omega$  Bofa slotted ribbon for the whole feeder length, and with an a.t.u. I am convinced of its worth.

Why not change your dipole. The NEW WINDOM has some very distinct, not to mention hidden, advantages.

Fig. 3: The h.f. Balun transformer

Fig. 4: This was the unexpected advantage found in the installation

Fig. 5: The Balanced Windom antenna



# Radio Diary

\*March 9-10: There will be an amateur radio show at Picketts Lock Centre, Picketts Lock Lane, Edmonton, London N9. Details from: London Amateur Radio Show, 126 Mount Pleasant Lane, Brickett Wood, Herts AL2 3XD.

\*March 18: The Norbreck Amateur Radio, Electronics and Computing Exhibition organised by the Northern Amateur Radio Societies Association (NARSA) at the Norbreck Castle Exhibition Centre, Blackpool. Peter Denton G6CGF. Tel: 051-630 5790.

March 18: The Wythall Radio Club will be holding their 5th annual radio rally at Wythall Park, Silver Street, Wythall, Worcestershire. That's on the A435 near junction 3 on the M42, south-west of Birmingham. Rally opens at 11am. There will be three halls plus a marquee, the usual trade stands, flea market, a large Bring & Buy, bar and snacks with talk-in on \$22. Admission 50p. Chris Pettitt G0EYO. Tel: 021-430 7267.

March 18: The Tiverton Radio Club's Mid Devon Rally will be held at the Pannier Market, Tiverton. There's ample free parking, food and drink available, club-room open all day. Talk-in on S22 with doors opening at 10am. G4TSW, Mid Devon Rally, PO Box 3, Tiverton, Devon EX16 6RS.

March 25: South East Kent (YMCA) ARC are holding their first South East QRP Convention and Table Fair at the YMCA, Dover. Doors open from 10.30am to 4.30pm. There will be a lecture program on h.f. and v.h.f. QRP, plus traders and a Bring & Buy. Talk-in on S22. Dick Pascoe G0BPS. Tel: (0303) 276171.

March 25: The Cunninghame & District Amateur Radio Club will be holding their rally at the Magnum Centre, Irvine.

March 25: The Pontefract & DARS 11th Components Fair will take place in the Carleton Comunity Centre, Pontefract from 11am to 4.30pm. There will the usual stands, a bookstall, Bring & Buy and a licensed bar. Talk-in on S22. Admission free. B. Atkinson. Tel: (0977) 704067.

April 1: Bournemouth Radio Society will be holding its annual Amateur Electronics (Radio, Electronic & Computer) Bring & Buy Sale at Kinson Community Centre, Pelhams, Millhams Road, Kinson, Bournemouth, Doors open at 2pm. Admission is 50p including a prize draw ticket. Refreshments will be available. Talk-in on S22. Vic G4PTC. Tel: (0202) 516593 after 1800.

April 8: The 4th Launceston Radio Rally will be held in Launceston College. There will be the usual traders, Bring & Buy, hot snacks and a bar available. Doors open 10am with Talk-in on S22. Maggie. Tel: (040921) 219.

**April 8**: The Cambridgeshire Repeater Group Amateur Radio Rally will be held at the Philips Radio Communications - Catering Centre, St Andrews Road, Chesterton, Cambridge. Doors open 10.30am, auction items accepted from 9.30am. **G.M. Gardner GOHEM. Tel: (0799) 23689**.

**April 8**: The Swansea ARS are holding their 9th Amateur Radio Trade Rally in the Swansea Leisure Centre. This is situated on the A4067 Swansea-Mumbles coast road. There will be trand stands, catering facilities, a licensed bar, bookstand, Bring & Buy, etc. **Roger Williams GW4HSH. Tel: (0792) 404422**.

**April 8**: The Lough Erne ARC will be holding their annual rally in the Killyhevlin Hotel, Enniskillen.

April 15: The Centre of England Amateur Radio Rally will be held at the Motorcycle Museum, Bickenhill, near the NEC Birmingham. It's being held in three large exhibition halls and free ample parking. Frank Martin G4UMF. Tel: (0952) 598173.

\*April 21-22: The RSGB are holding their Convention and Exhibition at the NEC, Birmingham.

April 22: The Marske rally will be held in the Marske Leisure Centre, Marske by the sea. Doors open 10am. Mr Phoenix G7CBR, 1 Conway Road, Redcar, Cleveland. Tel: (0642) 48005.

April 29: The Bury Radio Society will be holding its annual Hamfeast at the Castle Leisure Centre, Bolton Street, Bury. Doors open at 11am (disabled at 10.30am). Talk-in on S22 and SU8. Catering facilities and a licensed bar are available as well as the giant Bring & Buy. C. Marcroft G4JAG, Mosses Community Centre, Cecil Street, Bury.

\*May 13: The VHF Convention will take place at Sandown Park Racecourse, Esher, Surrey.

\*May 13: The Yeovil Amateur Radio Club will be holding its 6th QRP Convention in the Preston Centre, Monks Dale, Yeovil. D.J. Bailey G1MNM, 7 Thatcham Close, Yeovil, Somerset BA21 3BS.

\*May 20: The 33rd Northern Mobile Rally will be held at the Great Yorkshire Show Ground, Harrogate. Mike GOMKK. Tel: (0423) 564353/507653.

May 20: The 7th National Amateur Radio Car Boot Sale will be held at the new venue of Stockwood Park, Luton. This is easier to get to (not far from junction 10 on the M1). Private sellers £7 in advance or £9 on the day, traders £20. Clive G4ENB. Tel: Luton 27907.

May 20: The Parkanaur Amateur Radio Rally will be held at the Silverwood Hotel, Lurgan, Co. Armagh. Doors open at 12 noon and the entrance fee is £1. There will be the usual trade stands, Bring & Buy, bookstand, QSL bureau, etc., Talk-in on S22. The proceeds of this rally go to the Stanley Eakins Memorial Fund at Parkanaur near Dungannon. Jim Lappin Gi1YGS. Tel: (0762) 851179.

May 20: The Cambridge & District ARC are holding their 5th Annual Rally & Radio Car Boot Sale at Coleridge Community Centre, Radegund Road, Cambridge. Doors open at 10.30pm. **Brian G4TRO. Tel: (0223) 353664**.

May 27: The 14th annual East Suffolk Wireless Revival will be held at the Civil Service Sportsground, Straight Road, Bucklesham, Ipswich. There will be a Bring & Buy, Car Boot Sale, a transceiver clinic, 50MHz demo station, all the usual traders and lots more including a children's play area. Paul Whiting G4YQC. Tel: (0473) 642595.

May 28: The 1990 Bircotes Radio Rally will be held near Bawtry, Doncaster. Doors open at 11am (10.30am for the disabled). Talk-in on S22. Details and or boking forms from: Pat Smith, 23 Florence Avenue, Balby, Doncaster. Tel: (0302) 857526.

June 2: The first Belfast Amateur Radio Convention, organised by the RAIBC (Northem Ireland Area), is being held in the Ormeau Park Recreation Centre, Ormeau Embankment, Belfast. All the usual convention attractions will be there plus demonstrations and talks on the hobby by local well-known amateurs. They are also trying to cater for the XYLs by having demonstrations on microwave cookery, crafts and first aid. The special event station operating on the day will be GB2BRC.David Caldwell GI0HOW. Tel: (0232) 471370.

\*June 10: The Royal Naval Amateur Radio Society Annual Mobile Rally will be held in the Sports Field, HMS Mercury, near Petersfield, Hants from 1000-1700.

\*June 24: The Annual Longleat Mobile Rally will be, as usual, held at Longleat near Warminster, Wilts. Shaun O'Sullivan G8VPG. Tel: (0225) 873098.

July 1: The Worcester & District Droitwich Strawberry Rally will be held at the High School, Droitwich. There will be the usual trade stands, Bring & Buy, family entertainment and strawberry fields (weather permitting). Gates open at 11am with free car parking and entrance. Tony G4OPD. Tel Worcester 620507 or Derek G4RBD. Tel: Worcester 641733.

Practical Wireless and Short Wave Magazine in attendance.

MORE NEXT MONTH, RALLIES FROM JULY TO NOVEMBER.

Last month I mentioned a.m. in passing. This has proved an interesting mode over the last few months with strong signals from Stateside workable most afternoons.

There is something quite relaxed and different about a 28MHz a.m. QSO that those who were licensed before the 70s will recall from the heyday of 1.8MHz a.m. It is an almost unhurried experience, with attention being paid to hi-fi quality audio, and the art of rag chewing, with proper procedure rather than the snappy CB style, non callsign overs often associated with s.s.b.

The place to look is 29.0 to 29.1MHz after 1200UTC. A 'G' station calling CQ in that portion of the band is likely to attract a considerable amount of calls, and the chance of making some long term friendships.

Stateside stations are frequently bemoaning the fact that there are so few European amateurs still using the mode, despite good propagation conditions.

Many stations are using old DX100 or Viking Valiant transmitters, but a few such as Corky Crosby K1GWT are using recently made home-brew transmitters in the old tradition, which sound superb.

Pictured is the r.f. section of K1GWT's homebrew a.m. TX, which runs 170W input to a 4-125 p.a. which uses high level modulation.

Corky runs this into a 2-element quad which works very well into the UK. Other regulars in the a.m. section are K2UTC from New York. White **Plains** VE3OWL (ex G8ADZ) in Ottowa, W5PYT in Ozona, Texas and

#### This month John Petters G3YPZ, looks at CB rig conversions

W7GTV in Arizona.

TA1AW, DL9EBO, VY2DG (Prince Edward Island) and G2DPQ have also been heard or worked on the mode, while ZS6BVY and LW2DBM have been worked cross mode (s.s.b. to

Old a.m. rigs are often available very cheaply at rallies and can be a lot of fun. I recently bought a KW Vanguard of mid 50s vintage, which needed the screen grid resistor in the 6L6 driver replacing, but now produces about 30 watts of plate and screen modulated a.m. The only problem with the mode is that it does attract TVI, BCI and telephone breakthrough.

Low power from a modified CB rig will produce excellent OSOs into a simple antenna system when conditions are right, and with so many current multimode h.f. rigs around these days, many people could discover a whole new (?) mode.

The Society for the Promotion of a.m. - set up to keep the mode alive, can be reached at WB6TRQ, PO Box 27, Potrero, California 92063, USA.

Send a large self addressed envelope with some IRCs.

#### **FM CB Rigs**

Many of the legal CB rigs can be easily modified to 29MHz, others need a board such as that offered by Spectrum Communica-tions of Dorchester, telephone (0305) 62250 to get them to shift. Spectrum also offer a service of fitting and aligning these boards to your rig as well.

#### The Icom ICB1050

Of the easily convertible rigs the Icom 1050 is perhaps the most

Tony Jones G4IPR, has forwarded a series of ideas that were developed by a group of amateurs in the North London area over a period of years.

The r.f. amplifier m.o.s.f.e.t. is upgraded and the mixer is changed from a bi-polar device to a dual gate m.o.s.f.e.t. increasing sensitivity. A crystal filter is fitted in

the last i.f. to improve selectivity, and the squelch and s-meter circuitry are substantially improved. The frequency coverage will be between 29.310 and 29.700MHz, with the option of repeater shift (100kHz offset) or an extra 10 channels using the existing highlow power switch.

The transmit audio stages are modified to provide a wider bandwidth for improved audio quality.

The transmitter is modded to give typically 6 to 7 watts output.

The first task is to check that the rig is performing where it is supposed to be, ie. on 27MHz CB. Checking the receiver should be straight forward, as local 27MHz signals should be in abundance. A dummy load on the TX with an s.w.r. meter in line, and monitoring on a general coverage RX should verify that the TX in functioning.

A binary adder is made up on a separate board which effectively increases the count of the binary channel switch. The circuit is shown in Fig. 1. S0 to S6 are the inputs from the switch, values being 2 to 127. D0 to D7 are the data outputs to the MC145106 p.l.l. chip on the main p.c.b. RS and LI are the repeater shift and reverse repeater shift (listen) respectively.

The drawings in Fig. 2 and Fig. 3 show the switch circuits for repeater shift and 100kHz TX and RX shift respectively. Reverse repeater can be achieved by connecting RS or LI via a switch (probably a 3 or 4 way in this case) to the RX + 9V rail, which is earthed on receive, on the main board. Note that the diode providing the LI input seems unneces-


			+5∨			WPM249
So	0			7	9 Cin	7
		41	√7 <b>}</b>	6		10 Do
St	0 1		1	5		
				4	IC1	11 OD1
S2	0	1	-	3	4008	40
				1		12 0 D2
S <sub>3</sub>	<del>-    </del>			15		13
-		11.		1	Cout 14	O D3
Rs		2x1N414				
Li		2 1 1 1 4 1 4	<u> </u>			
	\$ \$	\$ \$4x150k			9	
S4	-11		_	7	Cin	7.
				6		10 OD4
S <sub>5</sub>	0		-	5		
				3	IC2	11 OD5
S6	<u> </u>		1	2	4008	12
				1		O D6
			}	15	C	13 O D7
			3x150k		NC 14	00/
	pins active			) V	IC1,2 =	0V pin 8 -5V pin 16

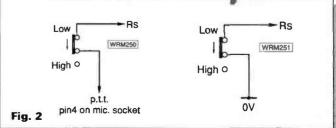
Switch Pan	BCD Output	Original Freq	New Count	New freq
1	40	27.60125	211	29.310
10	49	27.69125	220	29.400
20 30 40	59	27.79125	230	29.500
30	69	27.89125	240	29.600
40	79	27.99125	250	29.700

\* These frequencies require the crystal frequencies to be lowered by 1.25kHz with their associated trimmers.

The additional count given is 171 (1.71MHz) or 161 (1.61MHz) on repeater shift.

K1GWT's home-brew a.m. transmitter.





The M-827
automatic power
and s.w.r. bridge
from Palomar
Engineers is
unusual in its style
and presentation
and could prove to
be very useful.
Mike Richards
G4WNC put the
meter through its
paces.

## The Palomar M-827 SWR & Power Meter

Power meters and s.w.r. meters are one of those items of essential equipment that many amateurs take for granted and the market tends to reflect this. The Palomar M-827 however breaks some of the trends mainly in its presentation and simplicity of operation. The first thing you notice is that there are no meters on the front panel but just two bargraph type displays, one for power and the other for s.w.r. So let's connect up and see just what this instrument is capable of.

#### **Getting Started**

Connecting-up, as with most s.w.r. meters, was actually very simple with two SO-239 sockets mounted on the rear panel for the connection of the transmitter output and the antenna or antenna tuner. As the M-827 is an active device a power source was required and the review model required 12V d.c. at a quoted consumption of 100mA. In fact, the consumption varied widely on the review model depending on the number of l.e.d.s illuminated. The range was measured as 41 mA quiescent and up to 290mA with all l.e.d.s lit. The US version could be mains powered, but as far as I'm aware this 117V version is not available in the UK. The d.c. power connections comprised a single red wire for the positive supply and a ground post for the negative.


In order to minimise the amount of stray r.f. the positive lead was fitted with two ferrite rings, one just outside the case and the other immediately inside. With all the connections made, operation was just a matter of selecting the appropriate power range, switching on and firing-up! The power ranges provided were 20, 200 and 2000W for full scale deflection, the 2000 range reflecting the American origins of this unit. The s.w.r. range on the other hand was scaled 1.0 through to 10.0. The unusual point about both scales was that they were logarithmic. Although this might sound a little odd, it is in fact quite logical for this application. For example, the logarithmic s.w.r. scale meant that over half the scale was used to represent the range from 1:1 to 1.5:1. This was ideal because when adjusting an a.t.u. for optimum matching, this lower end of the range is the area where the final trimming is often so difficult to see on a conventional meter.

Moving on to the power meter, the logarithmic scale here was particularly well suited to s.s.b. operation. This is because the human voice has a very wide volume range during normal speech - a more appropriate technical term is wide dynamic range. This wide dynamic range means that for a transmitter set up for 100 watts output, the actual power level for large parts of the transmission will be around 10 watts or 20 watts. On a conventional linear meter this would be at the very bottom end of the scale and would be quite difficult to read.

The M-827, however, leaves these power levels well up the scale and very readable. In fact, it was quite possible to detect power levels of 20 watts even when set to the 2000 watt range which illustrates the value of logarithmic scaling quite well. Another important point about the power meter is that by employing an l.e.d. bargraph display, the response time limits are minimal so the display can easily follow voice peaks and hence give a clear indication of the peak power.

I'm sure you've all experienced the confusion caused when operating s.s.b. with a sluggish power meter - there's a great temptation to overdrive the transmitter in an attempt to get the meter reading closer to 100 watts on voice peaks! The M-827 encourages a much more controlled use of mic gain and compression by clearly indicating the r.f. output level.

The ability the read s.w.r. at any power level without having to fiddle with the usual 'set-s.w.r.' control was also



#### Specification

SWR Range Power Range Frequency Range Power Supply 1.0 to 10.0 (log) 20/200/2000W 1.7MHz to 30MHz 12 volts at 100mA (300mA peak)

very convenient. I found that the s.w.r. reading was pretty well constant for power levels between about 10% and 90% of the selected range. I initially had my doubts as to how useful a bargraph display would be for spotting the dips and peaks that occur when using an a.t.u. for matching between the transmitter and antenna. My doubts were unfounded as I soon became accustomed to the display. I found that the fast response of the display actually speeded up the tuning process. As to the overall accuracy of the M-827, I found it to be perfectly adequate for its main intended use of aiding the matching between transmitters and antennas. The obvious limitation to its accuracy was the use of only ten l.e.d.s for the displays, but as I have said this did not deter from its intended role.

#### **Under The Bonnet**

The standard of construction used in the M-827 was quite good with the case basically comprising two U sections of aluminium with just two securing screws. There was however, a lack of support at the top of the front and rear panels, which gave the whole unit a slightly flimsy feel.

Moving inside there were two good quality glass fibre printed circuit boards. One contained the r.f. bridge and was mounted on the rear panel immediately behind the input and output sockets. The second board was mounted on the front panel and contained two hybrid l.e.d. displays and drivers and an unmarked integrated circuit which was used to compute the s.w.r. from the two outputs of the r.f. bridge.]

As we were going to press Bredhurst Electronics have just sent us details of the latest SWR and Power Meter from Palomar. This meter has improved resolution, 30 l.e.d.s for power and s.w.r., four power ranges, 2 Watts full scale to 2000 Watts full scale and it can read s.w.r. with power as low as 0.1W. So the latest version seems to have answered the smallest criticisms about the M-827.

#### Summary

Although on first seeing the M-827 I was a little dubious as to its capabilities, I have been convinced that it is in fact a very useful and well thought out item of test equipment. I feel that it should find particular favour with s.s.b. operators as it completely overcomes the response time variations associated with conventional electro-mechanical meters. The Palomar M-827 is available from Bredhurst Electronics Ltd., High Street, Handcross, West Sussex RH17 6BW. Tel: (0444) 400786 price £124.95. My thanks to Bredhurst for the loan of the review model.



## PCB SERVICE



0202 665524

Printed circuit boards for Prectical Wireless constructional projects are available from the PW PCB SERVICE. The boards are made in 1.5mm glass-fibre, and are fully tinned and drilled. All prices include postage, packing and VAT for UK orders.

Orders and remittances should be sent to: PW Publishing Limited, FREEPOST, Energo House, The Quay, Poole, Dorset BH15 1PP, marking your envelope PCB SERVICE. Cheques should be crossed and made payable to PW Publishing Ltd.

When ordering, please state the Article Title and Issue Date as well as the Board Number. Please print your name and address clearly in block letters, and do not send any other correspondence with your order. You may telephone your order using Access or Visa. A telephone answering machine will accept your order outside office hours.

answering machine will accept your order outside office hours.

Please allow 28 days for delivery. Always check the latest issue of PW for the current details of price and availability.

Please enquire for p.c.b.s not listed here.

Board	Title of Article	lasue	Price £
WR271	PRODUCT DETECTOR	APL 90	ТВА
WR270	BADGER CUB	APL 90	TBA
WR269	GLYME	FEB 90	6.70
WR268	IRWELL (r.f. p.a.)	FEB 90	6.00
WR264	IRWELL (relay)	FEB.90	5.00
WR263	IRWELL (vfo)	JAN 90	6.00
WR267	FORTYNINER	JAN 90	6.00
WR266	TUNED ACTIVE ANTENNA	JAN 90	5.60
WR265	TUNED ACTIVE ANTENNA (psu)	JAN 90	5.60
WR262	REPEATER TIME-OUT	DEC 89	4.82
WR261	AM TX FOR 1.8MHz	NOV 89	6.50
WR260	10MHz RECEIVER	OCT 89	5.00
WR259	10MHz RECEIVER	OCT 89	5.00
WR258	10MHz RECEIVER	OCT 89	5.00
WR257	LOW BATTERY WARNING	SEPT 89	5.88
WR256	ACTIVE FILTER	AUG 89	6.96
WR254	TX CONTROL FOR MOBILE USE	JULY 89	5.08
WR253	TS940S MODIFICATION	JUNE 89	5,54
WR252	TWO TONE OSCILLATOR	MAY 89	6.52
WR251	RF OPERATED RELAY	FEB 89	3.80
WR250	DC/AC POWER CONVERTER	JAN 89	3.22
WR249	"MARLBOROUGH" MF CONVERTER	DEC 88	4.60
WR248	"BADGER" 144MHz RECEIVER	OCT 88	9.10
WR247	ZENER DIODE TESTER	AUG 88	3.56
WR246	"PORTLAND" RF VOLTMETER	JULY 88	3.59
WR244	PRACTICE MORSE KEY	JULY 88	2.96
WR245	STOPBAND FILTER FOR PW BLENHIEM	JUNE 88	2.90
WR243	VHF MONITOR RECEIVER (AUDIO)	APRIL 88	2.30
WR242	"ORWELL" VARICAP TUNE OPTION	MAR 88	2.90
WR241	"ORWELL" MED, WAVE RECEIVER SET	MAR 88	
WR240		**	9.10
WR239			
WR238	"OTTER" 50MHz RECEIVER	JAN 88	7.10
WR237	RTTY TUNING INDICATOR	NOV 87	5.20
KANGA	HIGH STABILITY VFO (see issue)	OCT 87	
WR236	"BLENHIEM" VHF CONVERTER	SEPT 87	4.50
WR235	MAINS ON/OFF FOR BATT RADIOS	SEPT 87	3.00
WR234	SIDE-TONE OSCILLATOR	JUNE 87	2.70
WR233	"DOWNTON" F-V CONVERTER	JUNE 87	3.90
WR232	"AXE" SIGNAL TRACER	MAY 87	5.50
WR231	TALE SIGNAL HIAGEN	141741 07	9.20
WR230		**	5.20
WR228	"BLANDFORD" RECEIVE CONVERTER	APRL 87	
WR227	DE STOTOTO TRECEIVE CONVENTEN	/ St 11E 0/	9.70
WR226	1	"	0.70

WR298 WR225			£
	"ITCHEN" LCR BRIDGE	APRL 87	3.40
	"WOODSTOCK" SW CONVERTER	MAR 87	4.10
WR219	MASTHEAD PRE-AMP PSU	FEB 87	2.50
WR218	MASTHEAD PRE-AMP FOR 144MHz	FEB 87	4.20
WR224	"WESTBURY"BASIC WOBBULATOR	JAN 87	3.50
WR214	MOD SRX-30D (AUDIO)	DEC 86	3.00
WR223	HIGH-IMP MOSFET VOLTMETER	DEC 86	2.90
WR222	"TAW" VLF CONVERTER	NOV 86	2.80
WR216	LF BANDS ACTIVE ANTENNA	NOV 86	2.40
WR220	GET STARTED LOW-COST CONVERTER	OCT 86	2.40
WR217	AUTOMATIC NICAD CHARGER	OCT 86	2.40
WR215	SIMPLE 50MHz CONVERTER	SEP 86	3.60
WR213	MOD FRG-7 (CARRIER Osc)	JUN 86	2.70
WR210	"ARUN" PARAMETRIC FILTER	MAY 86	8.10
WR211	"MEON" FILTER (SMALL)	APR 86	3.10
WR209	SIMPLE AUDIO OSCILATOR	MAR 86	4.30
WR208	RF SPEECH PROCESSOR	MAR 86	4.10
WR207	CRYSTAL CALIBRATOR	JAN 86	2.10
WR206	RTTY/MORSE MODEM (Plug-in)	JAN 86	2.80
WR205	RTTY/MORSE MODEM	JAN 86	5.40
WR204	WQ MEDIUM WAVE LOOP	NOV 85	3.00
WR203		OCT 85	2.80
WR199	"MEON" 50MHz TRANSVERTER	OCT 85	6.70
WR202	ECONOMY UHF PRE-SCALER	SEP 85	3.70
WR201	ADD-ON BFO	AUG 85	2.50
WR200	LOW-COST CRYSTAL TESTER	JUL 85	2.50
		JUN 85	
WAD302	BATTERY CHARGER CONTROLLER		3.00
WR197	"COLNE" (Osc/Converter)	JUN 85	3.90
WR198		MAY 85	3.90
A005	"COLNE (VFO)	APR 85	3.10
A004	"COLNE" 3.5/114MHz RX (RF Amp)	APR 85	3.10
WAD249	MOD FRG-7 (BFO)	FEB 85	3.00
WAD280**		FEB 85	7.10
WA002	"TEME" (RECEIVER)	JAN 85	4.30
WA001	"TEME" (VFO/DOUBLER)	DEC 84	2.80
WR178	DART (Audio / change)	DEC 83	3.00
WR177	DART (p.a.)	NOV 83	3.00
WR176	DART (v.f.o.)	NOV 83	3.00
WAD246	"DART" FOLLOW-UP	DEC 84	4.00
WR196	"TEME" 7/14MHz WRP (TX)	NOV 84	3.70
WR 195	STABLE TONEBURST	NOV 84	2.60
WR194		NOV 84	4.50
WR189/92 Pair	BUG KEY WITH 528-BIT MEMORY	OCT 84	8.50
WR190	MOD FRG-7 (SWITCHING)	OCT 84	4.50
WR187	MORSE SENDING TRAINER	JUL 84	4.50
WR185	AUTO-NOTCH FILTER	JUN 84	6.50
WR184	SIMPLE TOP-BAND RECEIVER	JUNE 84	6.50
WR183	TOP-BAND DF RECEIVER	APR 84	6.50
WR179		MAR 84	7.50
WR161		JUL 83	4.20
WR165 ect set	"SEVERN" 7MHz QRP TX/RX	-	14.9
WR169	"SEVERN" (TRANSMITTER)	JUL 83	6.50
WR168	"SEVERN" (CH.OVER/SIDETONE)	JUL 83	6.50
WR166	"SEVERN" (RECEIVER/AUDIO)	JUN 83	6.50
WR165		JUN 83	5.20
WR167	RTTY TERMINAL UNIT FOR ZX81	JUN 83	7.80
WR160	LMS REGENERATIVE RECEIVER	FEB 83	5.20
WR156		NOV 82	5.20
WR143	ATV CONVERTER	APR 82	7.10
WR144		MAR 82	6.50
WR126	"EXE" 10GHz TRANSCEIVER	AUG 81	7.70
WR095	TRANSCEIVER POWER SUPPLY	SEP 80	3.85
WR068	AF SPEECH PROCESSOR	JAN 80	5.20

## HAVING DIFFICULTY GETTING YOUR COPY OF PRACTICAL WIRELESS?

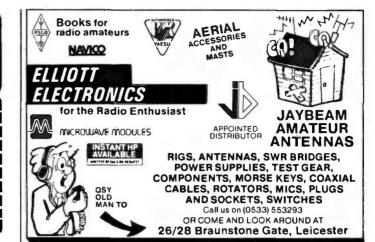
Be sure of getting your copy of PW each month. Place this regular order form with your newsagent... today

Dear Newsagent,   please reserve / deliver my n	Distributed by Seymour
NAME	
     Signed	

#### MAKE YOUR INTERESTS PAY

More than 8 million students throughout the world have found it worth their while! An icknowestudy course can help you get a better Job, make more money and have more fun out of life! IcS has over 90 years experience in home-study courses and is the largest correspondence school in the world. You learn at your own pace, when and where you want under the guidance of expert 'personal' tutors. Find out how we can help YoU. Post or phone today for your **PREE INFORMATION PACK** on the course of your choice. (Tick

Electronics		Radio, Audio and TV Servicing	
Basic Electronic Engineering (City & Gulids)		Radio Amateur Licence Exam (City & Guilds)	
Electrial Engineering		Car Mechanics	
Electrical Contracting/ Installation		Computer Programming	
GCE over 40 'O' and 'A' level st	bjects		
Name		Address	
International Co	rrespondence	Schools, Dept. EES40 312/314 High S 9588 or 041-221 2926 (24 hrs.)	treet, Sutton





25 The Strait Lincoln, Tel. 20767 Partners J.H.Birkett.

MHz in 7 Switched Bands. With BFO, CW Fiter, Noise Limiter etc., in an unconverted condition @ £50 Carr. £6.

GaAS FETS 186Hz STRIPLIME Out of Spec. Devices @ 3 For £1.99.

BUMPER MOUNT CALIBRATED WHIP AERIAL With Base and 20m Coax, ‡ wave on 35 To 60MHz, ‡ on 90 To 170MHz @ £9.50 (P.&P. £3).

STORMO BOOT MOUNTING TRANSCEIVER 79 TO 110MHz 10 Channel FM, No Crystals or Controls @

£8. (P.&P. £3). AIR SPACED VARIABLE CAPACITORS 500+500pF Medium Size @ £2.95, 500+500pF Medium Large

AIR SPACED VARIABLE CAPACITORS 500+500pf Medium Size @ £2.95, 500+500pf Medium Large £3.30, 500+500pf Large Broadcast size @ £3.50, 200+350pf With Slow Motion Drive @ £2.50, 125+125pf Direct Drive @ £1.95, 10+10+20pf @ £1.50. DOUBLE POLE ODUBLE THROW SLIDE SWITCHES with Long Dolly at 8 For £1, 16 For £1.60. TRANSISTORS SIMILAR TO BFY51 2N3421 @ 12 For £1. MINIATURE WIRE ENDED ELECTROLYTICS 4.7uf 50V.w., 10uf 63V.w., 1000uf 10V.w. All At ½ For £1, 56uf 6V.w. @ 50 For £1. AIRCRAFT VALVE TRANSMITTER TYPE M7 10D-23449 No Information or Accessories @ £15 (P.&P.

CJI. AIRCRAFT 380 CHANNEL CONTROL UNIT TYPE M42 10L-16842 @ £4.95 (P.8P. £1) AIRCRAFT VALVE RECEIVER TYPE M11 100-23448 No Leads or Controls @ £12.95 (P.8P. £3). AIRCRAFT VALVE RECEIVER TYPE M12 100-23448 No Leads or Controls @ £12.95 (P.8P. £3). ACCESS AND BARCLAY CARDS ACCEPTED. P.&P. 60p under £5. Dver Free, Unless otherwise stated C.M. HOWES AND WOOD AND DOUGLAS KITS Available By Post and for Callers.

### ORP KITS AT ORP PRICES!

AN 80m CW QRP TX/RX KIT FOR £76.25!

- ★ Ready Built £126.50
  ★ Complete in EVERY detail!
- ★ VFO, AF Filter, Sidetone etc!
- ★ Fully Detailed Manual!

Other Super Kits include

3 BAND RECEIVER, ATU's, AUDIO FILTER etc etc . . . all 'well styled' and complete!

> For full details of the DTR3 and the rest of our range, send a SAE to:

LAKE ELECTRONICS, 7 MIDDLETON CLOSE, **NUTHALL, NOTTINGHAM NG16 1BX.** 

Or ring Alan G4DVW on (0602) 382509 (callers by appointment only).



Clayton Wood Close West Park Leeds LS16 6QE Tel: 0532 744822

For products you can rely upon to give amazing results

For information on **Active Antennas, RF Amplifiers, Converters,** Audio Filters, the Morse Tutor and Speech Processors send or telephone for a free catalogue and selective data sheets as required.

All our products are designed and made in Britain. Orders can be despatched within 48 hours subject to availability.







Between the deadline for your letters, and now, as I start this piece, there has been a slight breeze over most of the southern and western parts of the country. The result, as far as this column is concerned is that the antennas were, er - modified; the beam has a driven element with one end depressed and t'other in the air. As for the l.f. wire, while in the 1987 gale it was seen-off by a complete garden shed roof, this time it was assaulted by a flying chunk of roofing felt. At least, I suffered no other damage and there were no local casualties. Someone not so far from here wasn't so happy, though; he found his shed roof next morning - 20 metres up a tree!

#### Help!

This one is for an old-timer, Cecil Runeckles, who in pre-war days operated a station first as SU8RS from 1930 and a year or two later as G2YZ in UK. As he was never noted in any pre-war callbooks, what is needed is a QSL or other documentary evidence of his G2YZ activity to get him re-licensed. All offers of help from OTs or QSL-collectors to Jack Tootill G4IFF, QTHR, please. I have already mentioned to G4IFF that Cecil in fact was mentioned in John Clarricoat's book, World at their Fingertips but, alas, only in connection with his SU8RS activity.

#### Bands

Justhow are they fairing? The general feel is that the peak is about due to coincide with you reading this column; but at least you'll have the consolation that while the rise from minimum is a matter of three years or so, the slowerfall takes up the rest of the time to the next minimum. So - there's hope for you yet! Anyway, we won't be sure till six months or more after it happened, when the smoothed figures show the truth. Most of the operators who were around for the last peak are of the opinion that, whatever the figures may say, this cycle hasn't been as good as the last one.

#### Vale

Last time, I just had time for a brief mention of the death of Frank Anzalone W1WY: Frank was 87 when he passed on. and his Contest Calendar column in CO Magazine carried details of all the significant and most of the minor local contests worldwide; and Frank passed copy galleys of his piece each month for more than 30 years to me, his predecessor G6QB, and many another DX columnist around the world. As for his operating skills, he was well-known on Top Band, and the big contests as well as DX. I am told that even in his fast illness he wanted to leave hospital so he could be on the bands and work Rotuma for a new one!

Also in the past month I heard of the passing of Ronald Plant G4CP, who died on December 19; his last contact was made the previous day, after a halfcentury on the air. He was taken ill that night and died next day. G4CP was a past President of FOC, and in DX terms he has been heard to say that if Walvis Bay received approval that will take him up to 370 countries, which is a fine score. (Since writing the above, I have heard that Walvis Bay was indeed accepted.)

Reports to Paul Essery GW3KFE 287 Heol-y-Coleg, Vaynor, Newtown, Powys SY16 1RA

**HF Bands** 

#### Reports

Thanks to everyone who has been so kind as to write, despite the lack of published deadlines. For the next few months, the deadlines are to reach me by March 26 and April 30. The address as ever, 287 Heol-y-Coleg, Vaynor, Newtown, Powys SY16 1RA.

#### News

As always this comes from yourselves, from RSGB DX News Sheet, The DX Magazine, The DX Bulletin of VP2ML, The Canadian Amateur, The Contest Calendar now under K1AR and of course a pair of Mark One ears; my thanks to all these sources.

FJ/N0IMH will be active from St Barthelemy, on all bands s.s.b./c.w., March 15 to 31. This one counts as St Martin for DXCC purposes. QSL to NOIMH

FT4WB is a new call on Crozet; QSL via FD6ITD, Jean-Pierre Berthoumieux, 29 Rue du Cammas, F-31650, Saint Orens de Gameville, France.

There are now four amateurs on Kerguelen, FT5XA and FT5XH; QSLs for the former to FD6ITD as in the previous paragraph, while the latter's cards will be handled by F2CW, J Calvo, Le Bois de L'Essard, Nercillac, F-16200, Jarnac, France.

The VR6 gang have been joined by G30KQ, who arrived on January 16; Jim was VR6JR back in 1985, and will be active during the forthcoming VR200 celebrations.

Around the CQ WWWPX SSB Contest time, three members of a group called the Pacific Association of Overpower Needers DX Club(I) will be operational from Ogasawara, between March 22 and April 1 as JK1ZNB/JD1. QSLs via JS1GHA, PO Box 24, Nakahara, Kanagawa 211, Japan.

#### **Sad Tales**

From DXNS I hear the saga of KH6JEB's attempts in response to a request from T77C to get a T32BF card from KH6GDR for I4SJZ. Compressing things a little, KH6JEB tried for almost a year by letter and telephone, and in the end actually paid a personal visit to KH6GDR before he succeeded. What a contrast - KH6JEB going to that trouble, and the couldn't-care-less attitude of KH6GDR.

I hear there are problems over the XW8KPL/XW8KPV documentation; it seems they were 'authorised' by the KPL News Agency following 'verbal permission' from the government. The 'documentation' so far, as I understand, was merely a piece of KPL News Agency headed notepaper setting this out. If in fact this is true, then it must throw reliance on to the XW8DX/XW8CW operation; but here I understand that the written authority for the operation is being translated for ARRL. Await developments on this one!

The 3A2AG who asks for QSLs via OH2DY is another Slim - don't waste a QSL on him.

#### Reports

Let me first say how pleased I am that despite the absence of given deadlines, many people have written in , making my work that much easier.

#### The 28MHz Band

As one would expect, the normal downturn in conditions due to winter has affected 28MHz more than the other bands: but that is not to say that there have been no pickings for the dedicated.

GOCKP (Tonbridge) says his interest in DX chasing went up several points when he changed from a four-element Minibeam to the present TH3, despite having hooked 240 countries on the Minibeam in one year. Since the TH3 has been up, Steve has managed 207 countries on 28MHz alone in a year. GOCKP is very much a c.w. addict and his crop for this period included XT2KG, AP2UR, BY1SK, 9J2BO, VP5P, P29PL, ZF2OA, XW8CW, HZ1HZ, CN8FC, TU2JT, J37AE, 9V1YC, 8P9EM, 6W1QB, V31AT, 8P9FF, XW8KPV, XV2A, 3Y5X, 8Q7BX, 3W5JA, BV2OA, 5Z4FN, 3DA0BK, 3C1EA, 7P8FC, JD1AMA, KH0/JF2SKV and V31TP

GM4UQD operates both c.w. and s.s.b. from his mobile set-up, around the Livingston area; on 28MHz c.w. Alistair, managed WB4FFW, VE1AID (Prince Edward Island), W7IR, WB8VP, NE3P, PY2CYE, RA3GD, PY2ACJ, K4FAD, PY1JE, PS7HMB, KA00 and VE3DXR who onginally hailed from Glasgow. On the s.s.b. front K4PI/PJ7, V47KO (St Kitts, QSL via K3NZ), WA8HSV, W1EXC, LY2CL, K8KKK, AD3V, SV1YH, KA2YZW, WP4Q (Puerto Rico), XL32AR for a VE specialevent, KA3TSN and KA3LOQ

Next the letter from G2HKU (Minster), who stuck to the key 100% during the period, to manage WY0B, KNOV, NR70, FH5EJ (Mayotte) and 3DA0BK for Swaziland.

Next we look to GM3JDR (Aukengill); taking the s.s.b. contacts first I note V47KO, K4PI/PJ7, YC1DYB, PJ7A, 8P9X, 4U1UN, VP2EXX, PJ8T, PJ1B, V47K, HL90B, LU4YZ, YC1FCC, LU5DSE, VS6WS, 9N90ILY, PY30L; on the c.w. front, I see 4M2BYT, HC8U, CE1LDS, FG5R, J79DX, LU4FD, HL11E, HL1XP, PP7JR, PJ4/K3IPK, BY8AC, XW8CW, XW8KPV, PU1AAS, CN2OX, FR4FD, 9Y4H, YV5AE, UA0LT, UA0FDX, PY1AVZ/PR100, PR1VOY/PR100, 8P9HR, 5C2CW, 3C1EA, YV1FVU, 9J2B0, ZD8VJ, UA0ZWI, ZV7A, CW8B, JT1T, BY5RA, BZ10K, PY0/PY1DFF, XF4T, 8J2DEP, FH5EJ, JW9XG, ZP0Y, TL8CM, 5U7QL and 8P9H1

Turning to GOHGA in Stevenage, Angie says her friends just don't believe how many Ws she has raised: the list in front of me is too long to give in full, but let's just mention some 18 in W1, 12 W2s, 10 W3s, 25 W4s, 7 W5s, 5 W6s, 4 W7s, 13 W8s, 15 W9s and 5 W0s; not forgetting the other stuff, such as VE5ZX, VE3OXR, VE2GDI, VE3EAM, VP2MT, HK7/SM5SV PY1BVY, HK1HHX, PY2GVQ, TF3EJ UZ9WWB and 4Z4DX. These were all hooked on c.w., with around 50 watts to a vertical dipole; s.s.b. raised UA3LIL and 9H1HV when testing a microphone!. Now to GW0HWK (Wrexham) who

makes his first appearance; Mike operates from home with an Icom 720A and a TB2 at 10m, and from the work QTH in Ruthin where the antenna is a homebrew trapped dipole at 7m. Mike in fact has a mighty problem at the home QTH in that when beaming NW, he is looking straight at a mountain some quarter-mile away which rises another couple of hundred feet above the QTH, so all the contacts towards USA tend to be 7-9 Spoints as compared with other stations a few miles east. Reception checked by substitution, no problem: what to do? Perhaps the only possibility, short of relocating much nearer the top, is to try lowering the beam to see if the power (and incoming signals) can be persuaded to at least launch over the top. However, as some consolation, the 28MHz signals noted included UA9LEH, AP5HQ, FC/G4CAJ/MM (British Virgin Is), NH6CJ/5 for Oklahoma, AK6T, NODYY, N5LFT (Mississipi), NK5K, VK8UK (Darwin), N8IHS with 2W in Michigan, the 3 watt W1BDC and various smaller

Next we have ON7PQ (Kortrijk); Pat sticks to his c.w. last, having made 5BDXCC, WAZ, 5BWAC this way, and for this time the results were XW8CW, FR4FD, XW8KPV, AP2UR, XV2A, 3Y5X, 3W5JA, FP5HL, EA9EA, VK6XA, A92QL, ZS8MI and

After an all-c.w. merchant, an all-.s.b. merchant: G3NOF (Yeovil) noticed things were good to N. America but notso-hot in other directions, until the last few days before he wrote. Single sideband contacts were made with BY5RT, BY8AC, HL2IVL, J79CH, JAs, TU2QQ, V31BB, VS6BX, WA7GIG (Idaho), WB9CQX/7 (Arizona) and ZS6UN/ OH7NRW.

Now a young newcomer to the hobby makes his bow; GOMFR. Gareth makes his start in the hobby at the ripe old age of fifteen, and seems to be a 100% c.w. user. On 28MHz, he raised YV6AZC, VK6ASM, 3Y5X, UAOAAB, JA3VXH, PY1BVY, 3Y5X, UAOAAB, JA3VXH, PY1BVY, TR8JLD, XX9TDM, TZ6VV, V31AT, C08LY, 3DA0BK and 9J2AL.

Finally, an old-timer; G3BDQ (Hastings) who sounds thoroughly fedup with his results this time; be that as it may, 28MHz still yielded 3Y5X, UB4MZL/ RL40, 5U7NU on s.s.b. for an all time new country, ZLs and VKs.

#### **WARC Bands**

My appeal for more news of the goings on has been heeded; special thanks to all who did so.

First a newcomer GOBXQ/M. Rod is a 100% mobile operator, but can only get on outside working hours. For the moment on 24MHz, Rod is chasing a WAS, for which at the time of writing only Idaho and Mississipi were still outstanding. Some 49 countries have been raised and there are regular contacts with VK and

Another newcomer is GOGQK (Newport, Shropshire), says he "inhabits 12 metres most days" and considers it a refuge for ragchewers and those who dislike contests. Mel reckons on almost daily contacts with N9DEO, W2FLK, W7ZJ, W1DW, W1KHL, W0ZFC, WA1FNU, KB9AA, WD0BRV, WA1QPE, W2EIY, WA6KEP, WB6JSB and W6SAI, on 24MHz; as for 18MHz, the most regular denizen of the band is W2FJ. Mel uses a TS-530 and a home-brew 2-element beam

for 21MHz, which with the aid of a Capco a.t.u. is loaded on 10, 12, 15, 17 and 20m.

Yet another newcomer is G5FF (Stroud), who is also ex-G5AB and ex-SU1AB. Arthur follows 18MHz each day at 0900 and 1900Z, with an FT-102 and an 80m dipole fed with 72Ω twin feeder from a site around 240m a.s.l.

This set-uponc.w. managed JJ1NHY, JR7DPV, JA7SSB, JA3JM, JA1LFS, JA5NNS, JA3SRB, JA8LG, JJ1FSK, JA4VUQ, JA1DTC, JA1CBF, JA8GMZ, JR5JAQ, JA1VND, JA0VUQ, JA4CSH, ZL1ATZ, ZL1HY, ZL1FZ, ZM2AGY, ZL2UW, ZL1BEK, VK7AAQ, VK6AKG, VK6RQ, VK30X, VK3MR, VK3DQ, W6QNA, W86FKR, WB6LCV, WZ6C/ST4, W6SO, K6KEO, K6TL, KW5A, K6JFY, W60V, KH6AQ, N6AR/P, K6VPN, KL7CYL, W7GB, KN7K, KL7RYL, KL7GU, KL7US, FY5YE, ZM1BSG, VE1, VE2, VE3, VE7, VY2 and lots of smaller fish.

All three WARC bands were tried by G2HKU; Ted mentions WB2QMU on 10MHz, while on 18MHz there was a QRP contact using four watts, with AA2U, and a normal-power one with W8IQ; and on 24MHz KJ6FY and KB7ECP/I were raised.

Turning to GW0HWK, Mike found it very quiet when he got to checking it in the early evenings; GM4TYU was raised for a new county, and loads of USA and Russians 'working each other by the logbook full' - low signals to Mike. As for 24MHz, there was more activity, including QS0swith J37AJ, ZB2IT, WU6T, WB2YRL, N9DEO, W1KHL, N8KMW, W3ASA, KA5W, NA8D, W0SPF, K8FEI, W2DV, KC1NO, WB1FDW, N2CTZ, W4EKQ,

KD3JG, W3HAO, W9WPV, VE1HT, W1KAL, W2RVK, WX8Y, KA9CPU, W2WGL, W8MTC, N1GCQ and lots of Europeans and Russians, usually calling nx

G3NOF almost forgot to mention his forays on 18MHz, but he does say that all he managed were the odd European and East Coast W contact.

#### The 21MHz Band

Space closes in upon me apace, so I will have to be brief. G3BDQ worked 3Y5X on c.w. and s.s.b., XV2A (c.w.), CE1HIK, HS0AIT and A43XA all s.s.b.

The c.w. from GOCKP went to VP2EM, XW8CW, HS0E, EL2FQ, 5H3ZW, VP5P, XW8KPV, A41JV, 3Y5X, 5Z4FN, FR5AI/G and XX900.

Leighton Smart GWOLBI (Trelewis) has a trap dipole and monoband dipoles for 21 and 14MHz at 4.5m a.g.l., fed from an FT-101E, but he prefers to stick to one watt or less QRP, and on 21MHz he was happy enough to raise UB5ZFN and HA9KRQ.

Contacts on 21MHz for G3NDF included s.s.b. with CE7ZK, DU9RG, ES5DE, HK4BHA, JAs, NH6HF, UD6DFF, UH8AAQ, UL8JJ, UL7GX, UW0MF for CQ Zone 19, VE1MIC (a special for the Curling Championship), VKs, VK9ND, VP2EXX, XT2BX, Y2/DL8NBJ/P, Y2/DL8NBJ both Ruegen Is, VI0AD, ZL7NAB, 3W3RR, 3Y5X and 3P9AF.

GW0HWKmentionedWA1N,W8LRH, KA5KBP, K4R0Z, KA4ETQ, VE7WES, N3FLU/M and various EU stations.

Turning to GM3JDR, Don mentions J79DX, PJ4/K3IPK, TU4B, 8Q7BX on c.w., while s.s.b. accounted for TL8WD.

Now to DN7PQ; Pat mentions 3Y5X, 3W5JA, 9N90ILY, FR4FP, 3D2XR, JT1CS, A43XA, ZS8MI, TY0AS and FW/SM7PKK.

#### The 14MHz Band

Let's first see how GM4UQD made out; c.w. to VE3BMC, VE2GNW, UA1ZY (Murmansk), VE3IVT, and on s.s.b. UW9AWZ, EA8/DK4KF, UL8LWZ, GM0IJY/P on Hutton Oil Platform, UL70B, 4X1BD, 4X4FR, KD7N, VE7TB, W6RXF, VE6MV, VE7IG, VP5Q, HI3HBD (QSL via HI8LC), KD7TI, UL7FEC, VP2EXX, plus shoals of East Coast Ws and smaller fry.

G3BDQ offers just two; JA7GBS and WA7NXS, with just 100 watts to a sloping dipole

GOCKP says his crop included XX9AF, 9M5HF, HS0E, 3D2WZ, FK8FG, 5H3ZW, XW8CW, XT2KG, 3D2XR, 3W5JA, G4WYG/ST2, 3W3RR, ZS8MI, F00GMZ, T32BE and Z21CA, all on c.w.

**GWOLBI** deployed his one watt on this band for PAOHTT, DJ2ID, DK1DXK, IK1DHA, SM5LJB and 4N7N.

Still with c.w. G2HKU offers 4K3BB and UW1ZC/UA10 (Novaya Zemlya).

G3NOF left the band alone while conditions were better, so he only has A92QL, DK7UY/J6L, TU2QQ, VQ9HB, YJ8AB, 3W3RR and 9K2YA.

GW0HWK doesn't bother much on 14MHz either; 9Y4IBN, K10XK/M, plus

lots of East Coast Ws and Europeans.

For GM30DR it was LY38M, ZK2RY, J6DX, PJ4U and 8P9HT.

As for GOHGA, Angie managed various EUs with her long-wire, but the pick was a one-watt QSO with CT4CH who was himself using 5 watts.

DNTPQ says his log includes ZD7KM, 3Y5X, 3D2XR, 9J2AF, VQ9DX, FR4FP, ZD8VJ, K7SS/PTI (Puyallup Tribe of Indians), A92QL, 7X4AN, VP2V/W2GUP, TY0AS, ZF2OS, HP1AC, V2/G6QQ, PJ9JT and DK7UY/J8.

We close this section with GOMFR, who mentions KH6IJ, VU2AYB, ZD8VJ and KH6CTQ.

#### **Top Band**

G3BDQ had a single foray and managed 9H8B, and heard some SMs calling on sked for a VK5 one evening, fruitlessly.

GW0HWK is just getting going on the band and so far as worked a couple of locals and heard various G and GM stations.

GOHGA mentions many Gs, GM4SID, GD4BEG and PA0DWW from her 20m wire.

#### The 3.5 and 7MHz Bands

Alas, my space has run out, so I will have to pass up on these two. However, I acknowledge and thank GM3JDR, G0HGA, G0MFR, ON7PQ, G3NDF, G2HKU, GW0LBI, G3BDQ and GW0HWK for their notes covering 3.5 and 7MHz.

## Back-Scatter

#### VHF Up

Reports to
David Butler G4ASR
Yew Tree Cottage
Lower Maescoed, Herefordshire HR2 0HP

#### Solar Data for January 1990

During the first two weeks or so of January there was a general decline in solar activity. In the first week sunspot levels were averaging around 190, and consequently flare activity was very low. The geomagnetic A index was quiet for most of the time, dipping down to 4 units on January 6. The solar flux level similarly fell, averaging 196, for the period up to January 7. The flux levels continued to fall during the second week, being 165 units on January 9. Only one small flare was noted during this period. This general decline was bad news for 50MHz enthusiasts. However activity started to pick up from January 15 and a considerable rise in solar flux levels was recorded. The level on January 21 was up to 265 units. Unfortunately these levels are way down on those forecast for this time of the year. The geomagnetic Aindex declined to quiet and on January 19 it only made 2 units. Between January 2325 some very large sun spot groups were seen crossing the sun's visible disc. Numerous small flares were responsible for a number of ionospheric disturbances giving rise to a few auroral events towards the end of the month.

Radio conditions during January were pretty gloomy. If the wind didn't grind your antennas into the ground, then the heavy rain certainly helped to dampen any enthusiasm for OXing. All in all a pretty dismal month. Still, spring is on its way and hopefully many of you will be busy resurrecting the antenna systems ready for the Sporadic-E and tropo seasons.

#### The 50MHz Band

First up this month is a report from **John Heys G3BDQ** (SXE) mentioning that conditions on the band during January took a dive, and that OX openings almost vanished. Before the band changed for the worst, John caught a brief 15 minute

opening on December 27 in which a number of W1 stations were worked. Conditions on December 28 were much better with a good opening between 1345-1555UTC to VE1, W1, W2, W3, W8 and W0. KA0KK (lowa) and K0IR (Minnesota) were particularly good contacts in this event. The first day of the new year saw an opening between 1520-1550UTC with stations in W2, W3 & W4, ON4ACO (JO10). worked at 1354UTC on January 4, was claimed by John as a new country. My understanding of the situation is that although ON stations obtained permission to operate on 50MHz, no permits had in fact been issued during January. Some Belgian stations were later quoted as saying they had come on the band 'inadvertently' without realising that permits were required! On January 15 there was an unexpected Sporadic-E opening to Scandinavia in which LA1YCA, LA2FGA, LA3HO, LA9BM, OH2TI, OZ4VV. SM6PU and SM0CHH were worked between 1929-2025UTC. John has now worked 40 countries on the band and has also obtained his final card, from Japan, for the WAC award.

lan Galpin G1SMD (DOR) reports that the opening on January 15 had apparently started around 1530UTC but because of work he was unable to get on until 1815UTC. In the following three hours, contacts mainly on s.s.b. were made with LA9BM, OH1YP, OZ7DX, SM6ESG, SM6KJX, SM6PU and SM0CHH. Other stations heard but not worked included LA2FGA, OH2TI, OH5IY, OZ20E, OZ4VV and SM6ESG. Ian wonders if any Es contacts were made on 144MHz around 2030UTC when, he noticed the skip on 50MHz shottening to about 800km

50MHz shortening to about 800km.
AtmyQTH (HWR) I managed to catch two Es openings. The first occurred on January 1, between 2215-2245UTC. Contacts onc. w. were made with LA1MFA (JP99), OH2TI (KP20) and OH9SCL (KP26). The other opening, on January 15 between 1750-2040UTC, resulted in contacts with OH3MF and OH3XA bothin

KP20, OZ1CFT, OZ4VV, OZ7DX, OZ7IS, SM6CKU and SM0CHH.

Ted Collins G4UPS (DVN) hardly misses any openings on 50MHz. In the first three weeks of January a sizeable amount of real DX was recorded. Contacts were made on January 1 with VE1YX, AA2U, K2U0P/4, WB40SN (EL96), WB2PMP/4 (EL96), WA40WC (EL97) and WD4IXD (EL98) with V31PC and KP4BZ being heard at 1545UTC. Nothing was heard on January 2 but the next day gave contacts with HC5K and W3EP/1. Ted reports that J37AE was heard working into G & GW at 1240UTC. On to January 4 with contacts being made with VE, W1,2,4 & 8. Stations heard included DL3ZM/YV5, YV4AB and YV5ZZ, all around 1245UTC TI2HLwasworkedat1423UTCon January 5, the FY7THF beacon heard at 1152UTC on January 7, VE worked on January 12 and W1 and W3 on January 16. On January 19 there was a good opening to the States with VE1BVL, VE1YX, K1TOL, WA10UB, WA1T and K2QIE being worked on c.w. at strengths between \$7-9. All excellent DX, just showing what can be worked if you are prepared to put the time into the band. Ted also worked the normal European theatre during the month, contacts being made two-way with CT, GM, LA, OH, OY, OZ, SM, SV, T77 and, via crossband, with OE and OK. A DL station also appears in the log but I think we had better ignore that one!

#### The 70MHz Band

lan Wright GW1MVL (CWD) reports that he now has a Pye Westminster crystalled up on 70.450MHz and 70.475MHz and that a local station GW1LHV has a similar system.

Dave Brown GD4XTT (IOM) has plans to become active on the band. He intends putting up a 50/70MHz dual band antenna, 4-elements and 5-elements respectively. The intention is to convert his 50MHz Spectrum transverter to 70MHz and to this end Dave requires the circuit diagram of the Spectrum TRC4-10 (early type). Can anyone help to get GD4XTT on 70MHz? Send photocopies to Cleckheaton, Ballaragh, Lonan, Isle of Man.

Operators of the band may care to note that **Bob WA10UB** has 70MHz receive capability and may wish to try for crossband contacts when F2 conditions look right.

#### The 144MHz Band

John Hoban GOEVT (YSW) reports that a good tropo opening occurred on December 2-3. Contacts on the 2nd were made with SM1ALH (J097), SM6RTM (J078) and SM7PXS/7 (J086). Many SM's in J057, 86 & 87 were heard, the best being SM0NMJ in J088. The opening also extended to Denmark and East Germany. By December 3, propagation had shifted more to the east allowing contacts to be made with ON, OZ, PA and Y. Auroral openings on December 12 & 30 gave contacts with a number of Scottish stations, GM4IPK being particularly strong on the 30th. Results in both the Geminids and Quadrantids meteor showers seemed very poor. YU2EZA was the only station to be heard using random operation on December 13-14. A listening session on January 4-5, two days after the peak of the Quadrantids, gave short bursts of signals from OE5DLL, OK3LQ and I4XCC, but John was unable to

complete with anyone.

Peter Hirons G1CEI (HPH) entered the 144MHz Fixed Station Contest on December 3 and was pleased to work G4KUX (DHM) for a new county. Best DX of the day was GM0GMD in Stirling. Conditions on tropo were found to be quite good on January 2. Contacts were made with EA3AWD (IN93), FC1GXX (IN95), FC10QJ (IN96), FF1LEQ (IN97), F6HRE (IN93) and F9LB (IN96).

At the QTH of Steve Damon G8PYP, (DOR) the band has been remarkably quiet. Tropo lifts allowed contacts with PEINCB (J022) on November 29 and F6HRE (IN93) and FC10QJ (IN96) on January 2

YU2PHI was heard at 0115UTC on December 14 via the Geminids shower, and IK4DCX heard at 0227UTC on January 4 via the Quadrantids shower, but in both cases contact could not be completed.

#### The 430MHz Band

Paul Brocket G1LSB (LCN) managed to eke out what little tropo signals there were on the band. On December 2, contacts were made with SM6AFH (J066), SM6CEN (J057), SM6HYG (J058) and SM7NNJ (J086). Conditions into Western Germany were good on January 3 allowing Paul to work DF7VX (J041).

Having experienced good 144MHz tropo conditions on January 2, Peter G1CEI moved up in frequency to 430MHz and was pleasantly surprised to observe that this band was also open. At 2214UTC contact was made with EA3AWD (IN93) for a new all time country. Within the hour, s.s.b. contacts were also madewith FC1GXX (IN95) and F9NB (IN96). Peter mentions that the weather map had a

high pressure area over France with the isobars running due north/south.

Over on the Isle of Man, GD4XTT, has been having a fair bit of success since upgrading to 30 watts and a 21-element Yagi. In fact, Dave reports that it has made a tremendous difference to the performance of his station since installation last November. During the latter part of November and early December, contacts were made with G11WO (NOR), G1JYB (YSN), G3KBS (BRK) and G4JNZ (HPH), bringing the county score up to 34. The band was in particularly good shape on December 3 allowing numerous contacts to be made with stations on the near continent and south-east England. DL3KP (J030), FC1LUW (J010), 30 PAs and 10 ONs were worked. Most signals were at the \$9+ level, even 1 watt stations in Holland were peaking around the 55 mark, Dave reckons he could have worked many more continental stations but he tended to concentrate on Gs in southern England. Dozens of stations in Buckinghamshire, Bedfordshire, Cambridgeshire, Suffolk, Hertfordshire, London, Essex, Kent, Surrey and West Sussex were worked. Dave was especially looking for G4BLX in East Sussex but couldn't hear him on. During the event GIOGDP (ATM) was contacted to bring the country score up to 12. The tropo conditions continued through to the next day, giving more contacts into DL and PA. County No 43 was notched up on December 8 by working G4MAP (HWR).

#### The Microwave Bands

Congratulations to Julian Gannaway G3YGF who won both the narrow-band and wide-band sections of the recent 10GHz cumulative contests. G3ZME and G4EFT came second and third respectively in the n.b. section, whilst G0KZP and F6DPH obtained silver and bronze positions in the w.b. section.

#### **VHF News**

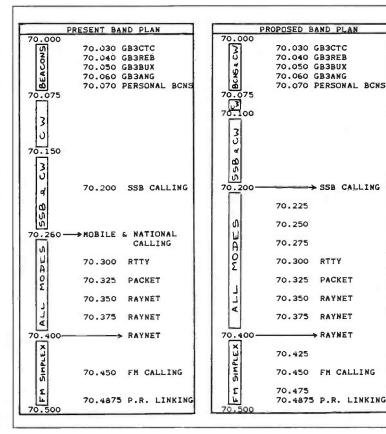
Detlev Y22HA has recently changed sides and is now living in West Germany. He sends his 73s to all radio amateur friends and hopes to be active someday with a new callsign.

A few months ago I mentioned that Mark Salorskis GM6TKS was being posted to Gibraltar. He has now been issued with the callsign ZB0T and should be active on both 50MHz and 144MHz. Watch out for Mark during the Sporadic-E season.

Bo OZ1DJJ returned to Greenland during February. He is active from various squares on SOMHz and 144MHz using the callsign OX3LX. QSLs go via Uffe Lindhardt OZ1DOQ, Ostrigade 49, 2tv, DK-2300 Kobenhavn S, Denmark.

#### **New Countries on 50MHz**

Last month I reported that Denmark has obtained 50MHz operating privileges. Further details have been obtained from Ivan Stauning OZ71S. All classes of amateurs, with a valid licence, are allowed to use the band 50.0 - 52.0MHz on the following terms. The band is primarily reserved for broadcast and television purposes as well as land mobile services. In case of interference the use of the band will cease immediately. The relevant power limits are 100 watts input for



Proposed 70MHz Bandplan



Unit 5 Parsons Green Estate **Boulton Road** Stevenage Herts SG1 4QG



#### THE FILTER SPECIALISTS



MAIL ORDER DEPT. Stock Items Normally Despatched within 48 hours, 21 days latest.

TEL. 0438 351710

#### TV INTERFERENCE PROBLEMS??!!

Are you having trouble receiving a watchable picture on your TV? If so, the cause may be aerialborne interference. For many years AKD has manufactured a low cost range of in-line interference suppression filters that are easily inserted into the aerial system to help reduce the effects of interference from local taxi radio, CB, amateur radio, airport radar, etc. Each filter is terminated in standard aerial co-ax plug and socket and requires no external power. Fitting could not be more simple. No technical knowledge is needed. There are 13 standard stocked filters in our range, but individual filters can be tuned to reject interference at specific frequencies if required. If you are not sure which filter type to order or have any questions regarding interference phone our helpline on 0438 351710 and ask for John who will be pleased to assist you in making the best choice of filter.

#### THE FILTER RANGE IS AS FOLLOWS:

#### FILTER TYPE RBF1

range of filters designed to eliminate Radar Blip, especially noticeable on video recorders. ocked on channel 36 and 846MHz (RAF Boulmer interference) can be tuned at our factory om 420MHz to 890MHz. from 420MHz to 890MHz

FILTER TYPE TNF2 (Suitable for UHF TV only)
A range of Tuned Notch filters stocked on generally useful frequencies used by Amateur
Radio operators, CB users, Private Taxi companies. Can also be factory tuned to reject any
spot frequency up to 300MHz. Now stocked at 50 & 70 MHz.

27.95 each

#### FILTER TYPE HPF1

Used in weaker reception areas for general interference problems, Use with UHF TV, Video & Pre-Amps £6.95 each

#### FILTER TYPE HPFS

Used in strong signal area for severe interference on UHF only

The HPF6 is a 6 section UHF high pass filter particularly useful for the rejection of any aerialborne interference below 450 MHz yet having minimal insertion loss on Bands 4 & 5 (UHF TV). It can be used with UHF TV, video recorders and should be sited before any aerial pre-amp. In common with all the other filters in the AKD range the HPF6 requires no external power and is simply fitted in line with the aerial co-ax with its standard terminations.

£7.50 each

#### FILTER TYPE BB1

A general purpose filter that can be used on its own or together with other filters in our range for severe interference problems. Ideal at the input of VCR and Pre-Amps.

#### FILTER TYPE HPF6



£17.00 each

#### Technical Details:-

Petrinical Details:—
Peass Band:— frequency range 470-895MHz
Stop Band:— (inner only) DC-450MHz typical >75db @ 300MHz >30db @ 435MHz
Input & Output Impedance:— 75 ohms nominal
Case Material:— Aluminium
Case Size:— 122×40×25mm (excl socket, flylead & plug)
Terminations:— Standard Belling Lee type aerial co-ax plug and socket

#### Unifilter 'CLAMP-ON' RADIO-FREQUENCY CHOKE







Allows leads to be torroidially protected without the need to cut or remove plugs or connectors. Ideally suited for moulded plugs, leads, ribbon, and large diameter cables. Can easily be fitted and stacked in multiples to increase rejection. 'UNIFILTER' works by suppressing the interference currents that flow along the *outside* of cables without affecting the signals or power flowing inside. This means that you don't need to worry about upsetting normal operation or invalidating guarantees. Suitable for both reducing the emission of, or rejecting the effect of, common mode' interference as experienced on computer, hi-fi & speaker leads, as well as the normal mains & serial cables.

UF 4 KIT (SUITABLE FOR SMALLER INSTALLATIONS) £9.89

UF 8 KIT (FOR MULTI INSTALLATIONS) £19.55

ALL PRODUCTS ARE AVAILABLE FROM US DIRECT MAIL ORDER OR WHY NOT MAKE USE OF OUR ACCESS & VISA FACILITIES TO ENSURE MINIMUM DELAY

ALL AKD PRODUCTS CARRY THE USUAL AKD 2 YEAR GUARANTEE. PRICES QUOTED ARE CORRECT AT TIME OF GOING TO PRESS AND INCLUDE VAT, POSTAGE & PACKING

TRADE ENQUIRIES WELCOME TRADE ORDERS CAN NOW BE PLACED BY FAX ON 0438 357591

Props: RT & VEL Wagstaffe. Technical Adviser: John Armstrong



MERLIN WAY, BOWERHILL, MELKSHAM, WILTSHIRE SN12 6TJ. Tel: 0225 706886. Fax: 0225 708594



#### **WIZARDS PACKS**

#### THIS MONTH'S WIZARDRY The WIZARD PRECISION FILTER

240 volts AC, 13 amps input, 4 off IEC 6 amp sockets output, On/Off switch, Precision Pot-ter block RFI filter, VDR, Mains lead and Plug, Merlin made case and built and tested.

This filter helps to remove your RF from the

#### Price £27.48 VAT Paid P&P £3.00

#### The WIZARD'S best 13.8 volt PSU kit so

In the ldt: Pre built PCB, Super Mains Transfrom Properties of the Cooper Mains Transformer, 3 inch Cube Heatsink, 600000 Flectrolytic, 25amp Bridge Rectifier, 12V DC Fan, Mains Fitter, Overvolt Relay, LED Indicators, Amp Meter, Fuse Holders, Terminals and On/Off Switch.

This PSU has an output of 8amps and 8 to 18amps intermittent. With a full set of data

#### Price £33.80 + £4.50 P&P

#### LINEAR AMPLIFIER BUILDERS

8 off 220uF 400V Electrolytics with mounting clips

#### Price £15.00 post paid

Printed Circuit Permanent Magnet Motor/Generator with toothed belt reduction drive. Input/Output 2VDC to 30VDC at upto 10Amps. Price £14.00 + £3.50 P&P.

New in Controller Card for the above and others Input power + and — opto 50VDC. This will give a single 5k ohm pot variable speed forward and reverse. Price £7.50 + £2.50 P&P.

COMPRESSORS—Gast rotory air/vacuum pump 20psi/29invac,1/12th HP 240Vac motor. Good for Desoldering/Airbrush work. Just £17.00+£3.00 P&P. IN THE INIZARDS DENI—We have from time to time the following new and S/H stock, Printers, Monitors mono/ colour. Valve amps and PSUs. Lots of odds and ends.

MORE DATA—Ring the wizard on 0225 706886 (Day time) 0225 763027 (Home). For more information or for a

PAYMENT—Access, Cheque, PO and Cash Post and Packing on components £1.50, over £20.00 £1.00. Please

Thank you John and Adrian the Sorcerers Apprentice!

We would like to thank all our new customers for their support. By the way if you have a project you would like to be manufactured, we are always on the lookout for new Wizardry.

Sorry for the delay over the list, but we have put all our stock on computers and this has taken time, this is the Wizard's worst enemy!

Storno Mobile Radio Telephone Type 634 66-88 MHz 12.5 kHz Cannal Spacing ±.2.5 kHz Cannal Spacing ±.2.5 kHz Deviation Max Bendowith 1000 kHz RF Output Power 10 walts Mod CMA Mod FM itarity D. 7ut 12 Volt or 24V Input DC with Control Gear and Data OK for 4 mt

#### THE WIZARD POWER CUBE

#### Specification

- 20 Amp Hour Dryfil Battery
   Inbuilt Mains Charger
   3 RF Fittered
   Solar Cell Input (Cells optional)
   Compact Size/Portable
   Mertin Made

£25.00 + £5.00 P&P

- - Price £76.00 + P&P £8.00

cells with internal electronics contained in weatherproof housing  $3\frac{1}{4} \times 3\frac{1}{4}$ " reqs ext power modern equip. £14.50. control units also available. PDWER UNIT General purpose bench HT/LT PU for 240V o/ps HT var 0 to 500V. 100Ma to 350V & 6.3V AC at 3 amps ct fitted V/Ma meter, screw term equip. £14.50. control units also available. PDWER UNIT General purpose beach HT/LT PU for 240V olps HT var 0 to 500V. 100Ma to 350V & 6.3V AC at 3 amps ct fitted VIMa meter, screw term connec, in case. £38. MONITOR CRT part of Army D11 Tx. Modulation monitor tunes 2/22Mc/s in 5 bands se 2½" CRT. TB & Y amp. etc also as 2x Ap 0sc at 1015 & 1605c/s to enable two tone tests to be made on SSB Tx circs, regs ext power with circ. £34.50 suitable trans for conversion. £7.50. SIG GENS Marconi TF995A/2 AM/FM 1.5 to 220Mc/s var olp & deviation, fine & coarse atten, metered olp neat unit size 17 x 12 x 9" tested with book. £15 also American USM-44 10/420Mc/s narrow band AM sig gen for 230V bench unit tested. £95. CONT METER Na.1 portable Gaiger Counter with meter led 0.1 to 10 Mill/Rongt also provision for phones two part unit contained in carry bag with phones & cable, reg 300V, details of transis PU supplied tested with book. £45 AERIAL SWT type J of R1154/55 Inst selects Ae etc. £18.50. R.F. UNITS spare front ends for R210 Rx tunes 2/16 Mc/s in 7 bands with 455Kc olp with valves & circ. £18.50. A.F. OSC Advance J1 for 240V Sine wave olp 15c/s to 50Kc in 3 bands olps at 5 & 500 ohm tested. £28. MICROMAVE HEAD UNITS part of ARAX-10 equip covers 2/11 f2 in 3 bands uses crystal video Rx with TWT amp one for aach band with 4 signal olps per band reg ext in case size 15 x 11 x 20" £95. S.S.B. ADAPTORS part of Army R234 Rx for use with 100Kc lifs as 3 filters provides low level audio olp uses some 22 min valves regs ext power & 100Kc drive on 19" panel with meter etc with book. £33. SPEAKER P.A. Army type 11" die 15 ohm nom 20 wests weatherproof. £26. FLASH UNITS aircreft strobe type flash units in weatherproof fittings 3" die for use on 24V 0C lwill work on 12V with lower olp) kit comprises 2 x flash tubes, transis power unit, cables these flash alt port stbrd, made by Hella. £35 set. ARC-44 AIRBORNE T/Rx compact unit intended for use in Helicopters covers freq range 24 to 51.9 Mc/s in 280 100Kc chan, F.M. nom 0/P 8 watts i with circ. £45. METAL BOXES miss selection of small enclosed boxes suitable RF use etc some die cast all with int fittings 6 for £9.50. PLUG INs. Type A for use with Telequip 0.43 Scopes @ £14.50. ROTARY COMV. 1/P 18V DC 0/P 230v AC 180 watt 50c/s sine wave, approx 18 amp 1/P

H.T. TRANS Pria 200/250V Sec 1720V at 550 Ma for FW Bridge £55, COLLS Roller Coaster tur coils 20 Uh nom 2/20 Mc/s 36 frs on 2" ceremic former ext size 6½ x 3 x 3" new. £28. TAPE AUDIO ½" on 7" spools 1800ft at present recorded with morse training lessons 4 tapes £11.50.

OPTICAL ACCS. misc selection of items inc eyepiece, lens cell, lenses, prisms, mirrors, mostly new. 10/12 items. £23. LASER DETECTOR HEADS part of Simfire weapons simulator head contains 3

new. £45. Above prices include Carr/Postage & VAT. Goods ax equipment unless stated new SAE with enquiry or 2×20p stamps for List 44/1.

#### A.H. SUPPLIES

Unit 12, Bankside Works, Darnall Rd, Sheffield S9 5HA. Phone. 444278 (0742)

Annual v.h.f./u.h.f. table Final Positions for 1989

	50M	Hz	70M	Hz	1448	ЛHz	430A	AHz	1296	ИНZ	
Station	Counties	Countries	Total points								
31SWH	68	33	71	7	93	24	60	9		_	375
G6HKM	57	46			82	29	50	18	36	10	328
38LHT	64	19	35	5	81	32	56	15	12	5	324
34ZTR	30	17	49	8	73	27	25	8	23	5	265
GOIMG	69	29	41	5	56	12	27	5	_	_	244
GIDOX	36	18	49	6	66	18	29	6	16	7	241
36NB	70	44			56	17	26	4	-	_	217
GW6VZW	72	33	_	_	75	21	_		_		201
G4LDR	43	12	_	_	61	16	52	12	_	_	196
G8PYP	34	29	1	1	59	26	29	11	_	_	190
GM1SZF	40	26			71	21	17	8	_	_	183
G1LSB	28	11		_	47	27	47	18	_	_	178
G4XEN	21	9	13	2	63	21	33	9	_	_	171
GD4XTT	34	9	-		58	15	43	12	_	_	171
GOEVT	28	29		_	40	29	6	7	_	_	139
GM4CXP	28	11	4	1	61	19	4	2	_	_	130
GOEHV		_	44	5	62	16	_	_	_	_	127
GOFYD	3	5		_	88	23	4	2	_	_	125
G8XTJ	40	14	_	_	54	13	_	_		_	121
G3EKP	-25	15	27	6	25	7	5	4	_	_	114
G4V0Z		_	64	8		_	31	7	_	-	110
GIVJP	15	4	_	_	74	12	_	_	_	_	105
G1CEI	5	5	_	_	60	14	12	5	_	_	101
G3FPK			_	_	72	27	_	_	_	_	99
GITCH	21	23	-	_	38	15	_	_	_	_	97
GW4HBK	_	_	61	7	_	_	24	4	_	_	96
GW1MVL		_	_	_	56	22	3	4	_		85
G7CLY	_	_	_	_	58	14	4	1	-	_	77
G7CFK	43	33	_	_	_	_	_	_	_	_	76
GIGEY	4	2	_	_	_	_	34	8	2	2	52
G4AGQ		-	16	3	14	8	9	2			52
GM1ZVJ	3	4	_		26	16			_	_	49
GOHGA		_ '	_	_	32	12	_	1	_	_	44
G6MXL	2	1	4	1	7	4	8	5		_	33
GOHOZ	12	_			25	4	_	_	_		29

licence classes B, C & D and 500 watts input for A & E licence classes. This arrangement will run until 31 December 1990, when it will be reviewed. The Danish PTT announcement also covers the Faroe Islands. OY9JD is active and has already worked a number of UK stations. Catch him via aurora or Sporadic-E.

Belgian amateurs have also been given permission to operate on 50MHz, although at the time of writing no permits had been issued. They are allowed, on a secondary basis, to use the band 50.000-50.450MHz with a maximum transmit power of 30 watts. Note that the band is not likely to be available to UK amateurs operating in Belgium under the CEPT agreement.

The January issue of the Swiss Radio Society's magazine Old Man, indicates that permission to operate between 50-52MHz has been granted. Again, at the time of writing no permits had been issued.

Among those known to have applied for permission are HB9CRQ, HB9DBM and HB9QQ. The maximum power allowed is 100 watts e.r.p.

The initial permits run for 12 months, ending on 31 December 1990.

A letter from the Austrian PTT, dated January 14, mentions that Austrian amateurs may use the band 50-52MHz from February 1, for a preliminary period of 12 months. Fixed stations will be limited to 25 watts into antennas of horizontal polarisation. No mobile or portable operation is allowed. There is a geographical protection zone within which operation is not allowed during TV hours, approximately 0900-2400UTC. Call areas 0E2, 0E5 and part of 0E6 are allowed 24 hour operation.

Luxembourg amateurs should be allowed access to the band fairly soon. They are awaiting written permission from the authorities.

All this progress is very good news. Excluding LX, I note that 29 DXCC countries in Europe now have permission to operate on 50MHz. I'll give you one month to work out which they are!

#### Proposed 70MHz Bandplan

Over the past 12 months or so there has been a considerable increase in the number of stations using the channelised area of the band. Recently the RSGB VHF Committee looked at ways of modifying the existing bandplan to create additional channels in the all mode and f.m. simplex sub-bands. It must be stressed that the proposed plan is exactly that. It is a proposal open for discussion. The VHF Committee require your views before any moves are made to alter the 70MHz bandplan. Study of the proposed bandplan shows that none of the subbands are disadvantaged. The exclusive c.w. allocation is reduced by 50kHz but at the same time the beacon band will not be an exclusive allocation, the same situation incidentally as 50MHz. The s.s.b. sub-band is reduced from the existing 110kHz down to 100kHz, hardly much to complain about. The s.s.b. calling frequency on 70.2MHz is retained. The only move that may cause inconvenience is the move to phase out the National and Mobile calling frequency on 70.260MHz. It may be possible that crystals can be tweaked up/down to 70.275MHz or 70.250MHz and that one of these frequencies eventually becomes the calling frequency. Can operators with p.m.r. equipment see if there is any difficulty in shifting 10kHz or so? I would be interested to see if you can accomplish this. With the proposed plan a number of All Mode and f.m. channels will become available for use. If you can think of any alternative plan let me know. Before you go moving the packet radio channels around, you should remember that the DTI have only given clearance for 70.325MHz and 70.4875MHz. New frequencies would have to be negotiated, and this can take some considerable time. What do you think? Contact me with your views now, before it is too late!

#### Help Wanted

Jim Smith G1DWQ is appealing for

help regarding r.f.i. problems he is experiencing. The interference is coming from an Amiga 2000 computer located extremely close to his shack. This machine totally wipes out 50MHz and to some extent 144MHz. Although it is mounted in a metal case nothing seems to reduce the problem. Ferrite rings around the mains lead and various forms of earthing have been tried. Jim has tried running his station from batteries but to no avail. Does anyone have experience in tackling this type of problem? If you can provide a solution contact Jim Smith. 61 Mallard Road, Colehill, Wimborne. Dorset

A slightly unusual request insofar that GD4XTT wants some of you to stop sending certain items to him. I refer of course to stamped addressed envelopes. They are simply not valid in the Isle of Man, or in the Channel Islands for that matter. Dave apologises to all those who are sending QSL cards to him and are not receiving direct replies. Since making improvements to his station the number of cards received has increased greatly and he cannot justify buying stamps on a continual basis. Dave recommends that it is worthwhile joining the RSGB just for the bureau facility alone. It is more cost effective than sending out QSL cards via alternative methods.

#### **Expeditions**

Want Lord Howe Island on 50MHz? Steve Gregory VK30T and Joel Paladino N6AMGwill be signing VK9LE from March 25 to April 8. QSL's go via VK30T.

If you really want to be imaginative, try listening for Kerry Mundell ZL2TPY who will be activating Kermadec Island (AF09). He will be using the callsign ZL8TPY between March 29 - April 8. Equipment will run between 300 to 400 watts into a 5-element Yagi.

Another New Zealander, Ted Barnes ZL2TAX, will use the callsign **ZL7TAX** when he activates Chatham Island (AE16) between April 2 and April 9.

Richard LaChance AH6IO and Bert

Ingalls KH6HI are planning to operate from Central Kiribati (T31) and Kingman/Palmyra(KH5) on 50 MHz sometime during March or April.

Another expedition planned for the same time frame is by Jim Treybig W6JKV. He is hoping to be active on 50 MHz from Wallis & Futuna Islands (FW). It is also possible that Easter Island (CEO) and San Tome & Principle (S9) may also be visited during 1990.

Jim Russell G30KQ will be operating from Pitcairn Island for at least 3 to 4 months with the callsign VR200JR. He has a TS-680S and 3-element Yagi, plus 3 big 'lorry' batteries which he should be able to charge up each evening when the Pitcairn 240VAC generator is on. Although Jim has been on Pitcairn before, this is the first time that the Island has been activated on 50MHz.

Towards the end of May, G4ZUR, G8BFL and G8UUR will be attempting to activate the 3 peaks, Ben Nevis, Snaefell and Snowdon on 50MHz and 144MHz. The group also wish to warn those of you thinking of mounting an expedition to Sark during July. Don't! They plan to go there between July 21-28 with equipment for h.f., 50MHz, 70MHz and 144MHz.

Another team visiting the Channel Islands will be the Northant's Expedition Group. They will activate the Island of Herm, between May 1-8, on all h.f. bands and 50MHz. Further details next month.

#### **Wet Squares**

Last month I gave details of the survey trip that the Royal Research Ship Challenger was carrying out in the Atlantic Ocean. Andy Adams GW0KZG/ MM has sent me modifications to the previous schedule and an update on the second leg of the journey. The R.R.S. Challenger sailed from Barry, South Wales on February 26 to carry out equipment trials in the Irish Sea, arriving at Ardrossan (1075) on February 28. The first part of the scientific cruise started from Ardrossan on March 1, going to the working areas described last month. There will be port calls at Oban (1076) on March 10, Torshavn (IP61/62) on March 19 and Torshavn again on March 28. R.R.S. Challenger will sail from the Faroe Islands to Dundee on March 29 arriving in 1086 on March 31. Previously the North Sea cruise was to have started from Great Yarmouth but to rationalise between the two trips and to avoid unnecessary steaming the start will be from Dundee on April 4. There is some uncertainty as to the direction Andy will take on leaving Dundee, or the daily programme, but there will be a short port call on April 15, in Den Helder, Holland (J022/23). Challenger is scheduled to arrive in Great Yarmouth (J002) on May 3. I can supply, on receipt of a stamped addressed envelope, a locator map giving plots of both proposed cruise tracks.

Further information has been received regarding LAODT/MM. Damion will be active from February 5 to March 5, then off for one month and active again from April 5 to May 5 and so on. When he is active, between April to September, Damion will sail from Bergen (Norway) to Spitzbergen (Svalbard). He normally puts calls out at 0030UTC on 144.300MHz and then moves up to 144.315MHz. When Damion is not sailing he is active using his home call GM4JEF from 1089.

#### **Beacon and Repeater News**

**GB3NGI**, the beacon on 50.057MHz, is off the air following damage to the antenna system.

Terry Cooper G4XOP, the secretary of the Mid-Cornwall Beacon & Repeater Group has passed on information regarding the 50MHz beacon GB3CTC. Because of inter-modulation problems the beacon is temporarily off the air. Although spectrum analysis shows the transmitted signal to be clean, it appears that the signal is mixing with a commercial station on site and causing problems with another receiver. Filters have been inserted but the problem still persists. If you want any further details regarding any of the beacons or repeaters under the group's care you should contact Terry G4XOP, 55 Meadway, Parkway, StAustell, Cornwall PL25 4HT.

A new 10GHz beacon, GB3CMS, on 10368.960MHz, recently became active. Located near Chelmsford, Essex, it presently runs 2mW into a slotted waveguide. Reports would be most welcome. Dick Merrell G4GUJ is the man to contact. He will also give you details of further improvements planned for this beacon.

The Ipswich v.h.f. repeater **GB3PO**, located for 16 years at the BT Research Laboratories, Martlesham Heath, has moved and is now co-sited with the group's u.h.f. repeater GB3IH. It has also changed frequency and cannow be found on channel R2.

The West Sussex v.h.f. repeater GB3WS has also moved to a new site. It is still operational on channel R6. Reports would be welcomed by Mike Senior G4EFO.

144MHz QRB Table
Distance in kilometres

Station	Tropo	Aurora	Meteors	Sporadic-E
GOCUZ	2943	1758	1996	2943
GODAZ	1251	876	2026	2249
G0EVT	3080	1640	1808	3080
G0FYO	1315	1624		2019
GOISW	1059	566	_	2057
GOLBK	3060	1755	1876	2350
GIDWQ	1454	1812		1836
G1EZF	1730	1757	1920	2375
G1KDF	3023	1421		2386
G1LSB	1319	733	1732	2723
G1SWH	3035	1429		2372
G3FPK	1835	1686		2337
G3LTF	1824	1846	2021	2174
G3SEK	1560	1681	1872	2154
G4ASR	2848	2029	2107	2853
G4DHF	1498	1530	2000	2448
G4JCC	1334	1158	1018	2173
G4MUT	1163	684	1533	2068
G4RGK	1466	1757	1920	2375
G4VXE	2862	1446	1501	2880
G4YTL	1404	1774	2025	2172
G4ZTR	935	1535	_	1978
G6DER	1834	997	1957	2068
G6DZH	1357	711	_	2233
G6HCV	2880	1450	1912	2880
G6HKM	1304	1555	_	2265
G6LEU	2620	910		2430
G8HHi	1742	_	_	2058
G8JDX	2667	1368		2663
G8LHT	3070	1780	1868	2510
G8MFJ	1209	1210	1329	2168
G8PYP	1083	1451		2318
GD4XTT	3053		_	1700
GIIJUS	3067	1614	1507	2216
GI8YDZ	1216	1809	1901	2562
GJ4ICD	1620	1100	2050	2090
GM4CXM	1428	1750	2100	2023
GM4YXI	3160	1881	2048	2513
GW6VZW	2830	1473		2236
DN1CAK	1420	1166	1948	2725
DN1CDQ	1420	1166	1948	2124

#### Annual c.w. ladder Final Positions for 1989

		Bano	(MHz		
Station	50	70	144	430	Points
G4ASR	121	7	386	1	515
G40UT	-	31	240	-	271
G4NZU	7	19	236	3	260
GOHGA	-	_	192	-	192
G4XEN	7	_	144	9	160
GM4CXP	29	1	114	1	145
G0FYD		_	117	-	117
GW4VVX		_	73		73
G4AGQ		15	53	-	68
G4V0Z	-	46	_	8	54
G3FPK	-	_	41		41
G0FYD		_	31		31
GD0ELY	1	_	27		28
GW4HBK		22	_		22
GW4VVX		_	9		9

Number of different stations worked since 1 January 1989

The Stornaway v.h.f. repeater is undergoing modifications to its control gear. **Revd Bennie GM4PTQ** can supply further details.

In a move to improve incoming signals, the receive antenna of the Cornish repeater, **GB3NC**, has been changed to a collinear.

The Guernsey packet repeater GB7GP on 144.650MHz, which recently returned to service, now has a port on 70.4875MHz. Further information should be available from GU4YMV. Unfortunately, his particulars are withheld in the latest callbook!

The Scottish packet repeater, **GB7SP**, recently located at Paisley, is off the air as some miscreant has stolen the equipment.

The Amateur Television repeater, GB3RT, located at Rugby, has been switched off following a need to change sites. It is likely to be off the air for some time. Mike Wooding G6IQM, the editor of CQ-TV magazine, can give you further information.

A new ATV repeater, GB3TG, located near Milton Keynes, is now operational on 10150MHz. Running 1 watt e.r.p. it is beaming 315 degrees. Already P5 signals have been received 6km away. Reports would be welcomed by Dave McQue G4NJU. He might even tell you about the plans to link this 10GHz unit with the group's 1.3GHz repeater.

#### **RF Software for IBM Compatibles**

Despite my promise last month not to turn this column into a computer buff's corner I couldn't resist mentioning a new release of software that may be of interest to some of you, Roger Blackwell G4PMK has written ASTER, primarily aimed at the amateur astronomer, but also of great use to those whose interests are influenced by astronomical phenomena, in particular radio amateurs. Individual ASTER modules feature; Moon, Sun, Planets, Comets, Stellar objects, Jovian Moons, Meteor Showers, Sun and Moon Calendar and Astronomical Conversions. The program performs positional astronomy calculations and predictions. Outputted tracking data gives the azimuth and elevation of objects at specific time intervals. ASTER runs on a PC or compatible, including PC1512/1640 machines. It is available on 5.25in or 3.5in disk and comes with a 42-page user manual and two year support of any upgrades. Further details can be obtained from Roger Blackwell, 57 Station Road, Scholes, Leeds LS15 4BY.

An upgrade is available to the US/UK RF library of BASIC programs which I

QTH Locator Squares Table

Station	1296	430	144	Total
G3IMV	48	124	429	601
G4KUX	-	120	372	492
G3UVR	82	135	246	463
G4RGK	50	124	284	458
G3XDY	91	148	206	445
GJ4ICD	59	119	263	441
GODAZ	27	128	277	432
G3JXN	87	134	179	400
GOLBK	46	89	254	389
G1EZF	_	93	263	388
G4XEN	_	111	274	385
G6HKM	46	109	217	372
G6DER	78	110	183	371
G4DEZ	49	49	249	347
DN1CAK	7	53	277	337
G4RRA	_	80	255	335
G3CDJ	44	103	186	333
G4SSD	_	93	229	322
G4FRE	72	146	102	320
G1KDF	37	102	180	319
G1LSB	-	143	172	315
ONICDO	7	54	251	312
G4TIF	_	110	200	310
G4DHF	_	-	307	307
G1EGC	23	80	198	302
G8HHI	38	110	148	296
G8PNN	64	99	129	292
G8LHT	14	93	185	292
G6MGL	59	89	141	289
G4NBS	63	105	119	287
DL8FBD	_	_	280	280
G8ATK	45	91	143	279
G4MUT	31	93	153	277
G0EVT	_	57	209	266
G4PCS	_	3	258	261
G1GEY	11	77	168	256
G3NAQ	_	80	175	255
G6STI	24	69	152	245
G6DZH	_	87	154	241
G3FPK	_	_	241	241
G4IG0	_	_	238	238
G0EHV	_	75	160	235
GM4CXP	_	31	198	229

Station	1296	430	144	Total
EI5FK	_	56	172	228
G4MEJ	_	-	213	213
G8LFB	_	-	209	209
GW4FRX	_	l —	204	204
GISWH	_	53	149	202
G8MKD	_	49	150	199
GJ6TMM	_	48	151	199
G4YCD	_	-	197	197
GIIJUS	_	-	192	192
G4DOL	_	l —	186	186
G4ZTR	30	50	97	177
G7ANV	-	_	153	153
G6MXL	16	45	91	152
GW6VZW	-	6	143	149
G4FVK	21	49	78	148
G4AGQ	1	42	104	147
GOFYD	_	1	142	143
G1DWQ	_	-	142	142
G8PYP	_	31	105	136
GW1MVL	_	22	109	131
G1WPF	-	29	97	126
GOFEH	_	24	101	125
G8XTJ	l —	_	116	116
GIIMM	_	17	98	115
GM0HBK	-	_	107	107
G1SM0	-	-	106	106
GI40WA	_	l —	103	103
GM0GDL	_	22	81	103
G1TCH	_	6	95	101
G1SWH	-	53	148	101
G1D0X	8	16	73	97
G1CE1	_	18	77	95
G6MEN	4	26	63	93
G7ENF	_	19	70	89
G4WHZ	7		76	83
GOISW	_	17	59	76
GOHEE	_	_	73	73
GU4HUY	_	_	73	73
G0HDZ	_	-	64	64
G1NVB	-	_	58	58
GM1ZVJ	_	_	48	48
GM0J0L	_	_	47	47
G2DHV	2	7	33	42
G7CLY	<b>—</b>	2	40	42
G7AHQ		-	34	34
1 1975				-

No satellite or repeater QSOs Starting date January 1 1975

covered in detail lastmonth. The changes only effect the programfile SAT.BAS. It is a new version and now includes Kepler elements for the sun and moon.

The circuit analysis program MACE has also been upgraded. If you wantthese upgrades or the VK3UM e.m.e. planner, also mentioned last month, send me three 5.25in disks plus return postage and packing.

#### **QRZ Contest!**

Operators of the 70MHz band should note that the last two cumulative contests of the current series will be run from 0900 to 1100UTC on March 11 and March 25. The Fixed station contest will run concurrently on March 25. Contestants may enter both sessions, using the same contacts, but with separate logs.

Don'tforget that the Derby and District Amateur Radio Society 144MHz contest will be held on Sunday March 11 between 1300 to 1700UTC. Further details can be found in the February issue of *PW*.

If you want to increase your table score on 50MHz then the RSGB Trophy contest scheduled for Sunday April 8 should be an easy way of picking up some of the rarer counties.

If working Scandinavians is your forte then you should remember that an activity contest has been arranged to promote activity from OZ, OH, LA & SM. Contest activity periods are between 1800 to 2200UTC, 144MHz on the first Tuesday of the month, 432MHz on the first Thursday and Microwave bands on the first Monday.

The Danish Society (EDR) will present a contest diploma to the winning station in each country. I can supply a full set of

rules on receipt of a stamped addressed envelope.

#### **VHF Tables**

Congratulations to Gerry Schoof G1SWH who topped the 1989 v.h.f./u.h.f. table. Second and third positions go to Ela Martyr G6HKM and lan Harwood G8LHT respectively. I wonder what the positions would have been if Ela was QRV on 70MHz?

Modesty forbids me to say who came top of the c.w. ladder. It may be of interest to know that virtually every contact made was via aurora whereas those of the runner up, lan Cornes G40UT, were predominantly via tropo in a 'real' QSO environment. I have had seconds thoughts about removing the c.w. ladder after receiving a number of letters on the subject. If there is sufficient support then it will continue. Send your scores to me

Remember that the new 5 band locator squares table, covering 50MHz throughto 1296MHz, will commence from the May issue.

#### **Deadlines**

I made an error last month giving details of when letters should be sent to me. As a generalisation correspondence should arrive to me no later than the last week of the month. More specifically I require letters to me by March 26, April 30, May 28. The March deadline is particularly important as the IARU Conference in Torremolinos takes place throughout the first week of April, and time to write the column is therefore very limited.

#### RTTY

Reports to Mike Richards G4WNC 200 Christchurch Road. Ringwood, Hants BH24 3AS

#### **FAX for IBM PCs**

I recently discovered, via a readers letter, the program PC-HFFAX which provides comprehensive FAX reception facilities for IBM PCs and compatibles. At the time I was not aware of any UK sources of the program, but this has now been corrected. Comar Electronics now handle this package and recently sent me a demo disk for evaluation. I can report that the results on my Amstrad PC2086 were very impressive and lintend to take them up on their offer of a review copy. For those of you who may not have heard of this package here are a few of its main features:

False colour and greyscale display. Storage and retrieval from disk.

Image zoom.

Image reversal. lmage pan.

Contrast control.

Tuning oscilliscope. IOCs - 60, 90, 120, 180 and 240. Automatic image capture.

Automatic Frame sync.

Although receive only, the facilities provided are very comprehensive and it is likely to appeal to the amateur as well as the short wave listener. So, if all goes well, you should see a review of PC-HFFAX in this column over the next few months. However, if you can't wait for the review, Comar Electronics will be delighted to help and can be contacted by phone on 0983-200308 and their address is 1A Birmingham Road, Cowes, 10W P031 7BH.

#### PC-RTTY

The equipment review for this month is the PC-RTTY program from BARTG. The program was actually written by Mike Martin G4VRQ, but the sale and distribution are handled by BARTG. Let's start with the hardware requirements which are: IBM PC/XT or 100% compatible (Amstrads are fine).

At least one floppy drive. One or more RS-232 ports. Mono or colour monitor. RS-232 compatible terminal unit. DOS Version 3.2 or greater.

The features provided are quite extensive and include contest mode and c.w. ident. Installation of the program was very straightforward and simply involved either making a back-up copy of the supplied disk or transferring the contents to your hard disk, depending on what system you had. As with a lot of modern software the instruction book was provided on disk in ASCII form, for the user to print out. In my case I chose to load the document into a word processor and reformat it to fit my preferred A4 size paper. This resulted in an instruction manual of some 11 pages.

These instructions were perfectly satisfactory and covered all aspects of the program operation well. With the software ready to run and the instructions read and understood the next step was to sort out the interfacing between the computer and terminal unit! The important point to remember here is that the computer uses RS-232 levels, so if your terminal unit is not designed to work with these levels you will need to build a simple level converter before you can start. In addition to the normal transmit and receive data connections p.t.t. control was provided via the Request To Send line (RTS) on the RS-232 port. Again this was at RS-232 level so it could not be connected directly to the p.t.t. line on the transceiver. Fortunately help was at hand as the instruction book contained a simple single transistor and relay circuit to provide either 12V or ground for transmit.

One point you may like to note is that if you leave your rig and terminal unit connected to the computer when running other programs you may find that you inadvertently key the transmitter. This is in no way related to this RTTY program but is a simple fact that some software packages address the RS-232 port and may send the RTS line high causing the transmitter to be keyed. In view of this it may be worth installing a switch in the p.t.t. line so it can be disabled when running other programs. The program is started by typing PC-RTTY which runs a batch file which first prompts you for the time in GMT before entering the main screen of the program. The main screen layout was fairly conventional for RTTY programs and used a split screen with the top half (14 lines) used to display all received text.

#### **Transmitted Text**

In addition transmitted text was also displayed in the top section, after it had been transmitted. This gives a full picture of the QSO in this section of the screen and was in fact used to build the QSO review buffer. At the very top of the display was the parameter line which indicated the mode, time, operator call, port, baud rate and the memory left in the QSO buffer. The lower part of the screen was used for the type-ahead buffer. This was capable of storing up to 5000 characters, though only 395 characters in five lines were actually displayed on the screen.

In order to keep the maximum amount of information on screen, carriage returns were displayed simply as a small triangle and preset messages were indicated by the message number in inverse video. There were a number of other useful features associated with the transmitted text designed to simplify operation. There was a call capture feature which allowed the operator to store the other station's callsign in a temporary buffer. This was achieved simply by typing the call in square brackets e.g. [G4WNC]. Once this had been entered the standard sign on and sign off message of "other call" DE your call" was automatically sent whenever F8 was pressed. In addition to being able to imbed an "auto return to receive" character in the type-ahead buffer you could also force ac.w. ident by keying in Ctrl X and add a time stamp and a bell character - all useful features.

#### **Contest Mode**

One area where this program scores over many others is in the provision of a contest mode. This facility has been included fairly obviously to ease operation when working contests. In essence it is an automatic serial number generator which increments every time the program switches from transmit to receive. Obviously a manual override is essential for those times when you need to repeat the serial number. This is provided with the facility to manually increment or decrement the number or even select a new start number.

#### **Split Operation**

This latter feature was handy when operating a contest with split operating periods as you could confidently turn the computer off during break periods and then manually set the serial number to the new starting point when operation was resumed. The facility to send prepared messages from disk files was a great benefit and the program allowed ten such messages to be available at any one time. These files must be simple ASCII files terminated by and end-of-file (ctrl-Z). The program could handle prepared messages up to 10K long and automatically inserted a line feed and carriage return at the first space after the 60th character. The program also filtered and converted all incoming characters so you didn't have to remember to use only upper case etc. If any unrecognised characters were encountered in the message, they were replaced by a single hyphon. The combination of prepared messages and contest mode meant that the program was a joy to use under contest conditions.

I mentioned the QSO buffer earlier and this could be reviewed during normal operation by presssing the HOME key followed by PAGE DOWN to scroll through the contents. The ability to review the OSO buffer may at first seem a little pointless, but I can assure you it is often extremely useful especially when the operators name disappears off the screen and you find you have forgotton to write it down! When you exit the program you are given the option to save print or abandon the QSO buffer.

#### Summary

I found the PC-RTTY program to be very effective with no real problems. The contest operator will find the contest mode particularly useful, especially when combined with the prepared message facility. Personally I was disappointed to find that the program only supported a monochrome display and baud rates of 45 or 50 baud.

This latter point does rather restrict operations as there are now some RTTY bulletin boards that support the faster baud rates. It also restricts its use for the short wave listener as they really need the full range of baud rates from 45 to 110 baud. However, all is not lost as Mike Martin sent me a copy of version 2.0 of the program which rectifies these points. The new version supports colour monitors with the default colours as white on blue. though these can all be changed within the program if required.

There have been a number of other

modifications which really amount to a general refinement of the original program. An example of this is the change to the 'auto return to receive' character which is now displayed as R using inverse video whereas the earlier program used a double arrow. Another useful extra was the provision of a printer echo allowing QSOs to be recorded on the printer as

they happened.
The BARTG PC-RTTY ver 1.53 is available from Peter Adams, 464 Whippendell Road, Watford, Herts WD1 7PT. The current price for this version is £9.95 inclusive. Readers interested in version 2.0 will have to wait a while as the program is still being tested and a release date has yet to be set. However, I have been assured that users of the earlier versions will be able to upgrade at a reduced price. One important point to note is that the program is currently only available on 5.25in disks, so 3.5in users will have to arrange their own transfer.

#### **BARTG VHF/UHF Contest**

This annual spring time contest takes place between 1800UTC on Saturday April 14 and 1200UTC on Sunday April 15. As is usual with this type of contest, a four hour rest period must be taken and declared during the contest. The bands used are 144MHz, 432MHz and 1296MHz, but of course repeater and satellite contacts are not valid! The contest is open to all operators in zones 14 and 15. Although portable operation is allowed, this must be from one location or at least within 1km for the entire contest period.

Contacts:

Stations may not be contacted more than once on any one band.

#### Messages:

1) Time of start of the contact in UTC which must comprise the full four digits.

2) Normal three figure RST report. 3) Message number, which will be the normal three figure number starting at 001 and incrementing by one for each

4) Locator, which should ideally comprise the Maidenhead system or the QTH given as either a town or as a bearing and distance from a town (25km limit)

Logs: Each band must be recorded on a serarate A4 size log, preferably BARTG type and be acompanied by a cover sheet similar to RSGB form 427. The log must contain: date, time, RST sent, message number sent, locator, estimated distance and points claimed. Scoring: All two-way RTTY contacts on 144MHz and 432MHz score in accordance with the distance chart whilst 1296MHz contacts score as one point per km.

Distance: For 144MHz and 432MHz contacts score one point for contacts up to 50km and an additional 2 points for each 50km increment.

#### Sections:

- 1) Single operator.
- Multiple operator.
- 3) Shortwave listener.

All logs for this contest should be sent to BARTG Contest manager, c/o Mr J. Alderman, 38 Greenacres, Shoreham by Sea, Sussex BN4 5WY

FOR THE VERY LATEST IN WHAT'S HAPPENING IN THE WORLD OF AMATEUR RADIO. CALL WIRELESS-LINE ON (0898) 654632

Calls charged at 38p per minute peak, 25p per minute off-peak.

MVT5000 JUP1 JUP2 JUP3 JUP4 DA900	R RANGE 25-1300Mtz handy 299,00 Case & belt hook 9.95 DC cigar lead 4.95 Set of 4 nicads 6.00 Mains adapter 14.50 Flexible antenna 9.00 Base/Mobile Rx 379.00
MVT6000	Base/Mobile Rx379.00
ALINCO ALD24E DR110E DR110E DR310E ALX2E EBP3N EDH10 ESC3 DJ100E DJ100EX DJ500E EBP9NAZ EBP6NAZ EBP6NAZ ELH230D ELH260D	2m/70cm mobile 399.00 2m/70cm mobile 299.00 70cms fm 35W mobile 375.00 2m/70cm mobile 375.00 2m/70cm mobile 349.00 2m micro handy 69.00 NiCad 450 mAh7.2V 28.95 NiCad 160 mAh7.2V 23.00 DC to DC ALX2E 16.95 Case/belt clip 14.00 2m handy tevr 219.00 Extended rx 229.00 Dualband hand 375.00 Nicad 7.2V 500mAh 35.95 Nicad 9.6V 450mAh 29.95 2m amp. 1–5W/10–30W 75.00 2m amp. 1–3W/50W 119.00
AZDEN PCS6000	2m mobile329.00
	ND/REVEX
L20 L20N SX100 SX200 SX400 SX600 SX1000 P300 W510 W520 W540 W544 W570 S20 S20N rodD24N	15-50w load PL259   15.95     15-50w load "N"   22.95     15-50w load "N"   22.95     Vswr 1.6-60 MHz   95.00     Vswr 1.8-200 MHz   65.00     Vswr 1.8-200 MHz   79.00     Vswr 1.8-255 MHz   119.00     Vswr 1.8-1300 MHz   159.00     30 Amp psu   149.00     Vswr 1.6-30 MHz   79.00     Vswr 1.6-30 MHz   59.95     Vswr 140-525 MHz   63.00     Vswr 140-600 MHz   119.00     Vswr 140-460 MHz   119.00     Vswr 140-460 MHz   119.00     Vswr 140-460 MHz   39.95     Vswr 140-460 MHz   39.95     Vswr 140-525 MHz   63.00     Vswr 140-460 MHz   39.95     Vswr 140-460 MHz   39.95     Vswr 140-525 MHz   63.00     Vswr 18-1300   19.00     Vswr 1
DIAMO CP4	ND ANTENNAS 10-40m vert
CP5 D130N X50 X500 CP22J EL770H NR72M M285	10-40m vert
EL2E RH702B DP-GL	2m 5/8th PL259       14.95         2m 7/8th PL259       32.95         70cms gain BNC       26.00         Gutter mount       10.00
EL2E RH702B	2m 6.3dB

R5000	Deluxe HF receiver875.00
VC20	Conv. 108-174MHz167.00
R2000	HF receiver 595.00
VC10	Conv. 118-174MHz161.95
RZ1	Rx 500 kHz-905 MHz 465.00
YAESU	HF
F1747GX	HF Transceiver659.00
	FM board 40.00
F1757GX2	HF Transceiver969.00
FP700	20 Amp power supply219.00
FC757AT	Automatic atu 349.00
FP757HD	Heavy duty psu259.00
MMB20	Mobile mount 25.00
FC700	Manual antenna tuner 149.00
FT767GX	HF transceiver 1599.00
SP767	External speaker 69.95
YAESU	VHF
FT4700RH	2m/70cm mobile 50W675.00
FT470R	2m/70cm body
FT23R	2m body209.00
FT73R	70cm body229.00
FBA10	Cell case AA 11.50
FNB9	200mAh pack 34.50
FNB10	600mAh pack 34.50
NC27C	Mains charger FNB9 17.70
NC28C	Mains charger FNB10 17.70
NC29	Desktop charger 69.00
MMB32A	Mobile bracket 16.00
FNB3A	425mAh nicad FT727R 41.00
FNB4A	600mAh nicad FT727R 46.00
CSC17	Soft case
CSC18	Soft case
MMB21	Mobile mount FT727R 10.00
PA3	12V charger 21.85
NC9C	Mains charger
NC18C	Mains charger 17.50
YHA27	Dual Band helical8.75
FT290R2	2m all mode portable429.00
FT690R2	6m all mode portable399.00
FT790R2	70cm mode portable 499.00
FBAS	Additional cell case 27.00
MH10F8	Speaker/mic
NC26C	Mains charger FBA-8 11.50
MMB31	Mobile mount 17.50
CSC19	Soft case9.00
FT411	FT23 body225.00
FT811	FT73 body239.00
MMB34	Mobile mount9.00
FT736R	Multimode 2m/70cm 1359.00
FT212RH	2m Tevr. FM 45W349.00
	70cms Tevr. FM 45W349.00
FT712RH	
MMB11	Mount FT290 MK1 29.95

KENWOOD VHF/UHF

TS711E TS811E SP430

TS790 PS31

SP31 TR751E TR851E

VS1 TM231E TM531E

SP40 SP50 TM731E TM701E

TH45E

BC2 BT2 SC8 SC11 AD1 TH205E

TH215E TH405E TH415E SMC31 SMC32

BT5

SMC25

2m Base SSB/CW/FM.... 70cm Base station ......

Matching psu

External speaker

2m multimode mobile ....

70cm multi-mode

70cm multi-mode
Voice module
2m FM 50w
70cms FM mobile 35w
23cms FM mobile
Mobile Speaker
Mobile Speaker
Mobile Speaker
Mobile Speaker
Mobile Speaker
2m/70cms FM 25W
2m/70cms FM handy
2m FM handheld
70cms FM handheld
Charger

Charger Dry case Soft case PB21H case

Screwed phono/BNC 2m handheld .....

Dry battery case...... Rapid nicad charger.

**ALINCO ALX2E** 

SUPER DEAL!

2M Handy

£149!

140-150MHz 3 Watts/500mW Memory channel **Battery** save Charger Ni-cad Aerial

Strap

26.00

Mag. mount

Mobile 1.5-1300 MHz.

Base 1.5-1300 MHz.

Low pro. mt. TNC.

2m/70cm whip TNC

2m/70cm whip TNC.

2m whip TNC

80m 2W SSB/CW 189.00
40m version 189.00
20m version 189.00
DC/DC 13.8V to 9.6V 19.95
Speaker microphone 29.00
VXO xtals 10.00

Carry case ...... 80m 10W linear 40m 10W linear 20m 10W linear

HF transceiver...

Automatic atu

Mobile mount

Mobile atu 80-10m

band ATU etc.

Hr transceiver
Internal auto atu
Heavy duty PSU
HF transceiver
TS140S + 6m module
Mains power supply
Matching speaker

**CREATE ANTENNAS** 

KENWOOD HF

80-10m linear Sidetone CW Mobile mount

HF trevr. + ATU. 2499.00 HF tevr. + + 3199.00 HF all band tevr. 1995.00 Automatic atu. 244.00 Ext. spkr. + filter 87.50 Voice synthesizer 32.25

 Station scope
 343.50

 9 band 2kW linear
 1495.00

 HF Low pass filter
 32.25

MB100A MA1100 MA1000 MA200

MX3.5S

MX75 MX7S MX14S PM1 MS1 XTALS BM6

PL3.5S

PL7S PL14S PL1000 CWS2 PR3S AN-7 AN-14

TS950SD TS940S AT940S SP940 VS1 TS440S PS50 TS140S TS680S PS430 SP430 AT250 AT130 MB430 AT230 SM220 TL922 LF30A

PL7S

**MIZUHO QRP** 

Compact nicad charger.... Spkr/mic....

 2m handheld
 228.00

 2m handheld
 228.00

 70cm handheld
 245.00

 70cm handheld
 268.00

 Speaker/mic
 29.70

 Miniature speaker
 23.95

... 40.75

186 00

21.00

....3.95

... 11.85

Matching speaker ... 2m & 70cms ......

## ALINCO DUAL BAND OFFER!

Down in Price.

## £399! DR510E

#### 2m/70cm Full Duplex.

Here is your chance to purchase a top range dual band transceiver at a price that is truly amazing. This current production transceiver is offered complete with Mobile Bracket, Hardware, DC lead, Microphone, etc., plus a full 12 month Warranty from a company you can trust!



#### Send for brochure.

- \* 144/430 MHz Dual Bander
- \* 45/35 Watts high power out
- Rugged Die-cast case Size: 2" x 2" x 8" approx.
- Built-in duplexer
- 6 channels steps 5-25kHz
- 1750Hz tone built-in
- Standard offsets for repeaters
- Dual VFO control
- 14 memories

- \* Priority channel
- Listen on input
- Memory skip
- **Odd Offset**
- **Band** scanning
- Memory scanning
- Priority scanning
- Single antenna socket
- Rotary channel/freq control
- Electronic tuning

#### MAIL ORDER OR RETAIL FAST, FRIENDLY EFFICIENT







## SPECIAL **OFFER!**

*ALINCO DJ100E* 2M 3 Watts £169!

Includes Ni-cads, charger, aerial belt clip & strap Optional receive coverage

137 - 170MHz

- 3 Watts
- LCD Display 10 memories
- 12.5kHz steps **Battery Save**
- Compact size
- Direct 12v chge. 12 months wtty.



AA Ni-Cads 600mAh 65p each. Post £1 any qty 4 way charger £7.95



YAESU	RECEIVERS	
FRG8800	HF receiver	649.00
FRV8800	Conv. 118-175MHz	100.00
FRV/WFM	Module WBFM	20.00
FRA7700	Active antenna	49.00
FRT7700	Antenna tuner	59.00
FRG9600M	60-950 MHz scanner	499.00
PA4C	PSU for FRG9600	25.00
FC965DX	Conv. 0.15-30 MHz	89.00
	ACCESSORIES	
Most miss a	nd filters from stock	

Most mics and filters from stock. Please phone or write.

<b>ICOM</b>	HF	
C781	HF Tevr. + ATU, CRT . 450	0.00
C765	HF transceiver 249	9.00
C751A	HF transceiver 150	0.00
C726	Compact HF tevr98	9.00
C735	HF transceiver97	9.00
C725	HF transceiver	9.00
	RECEIVERS	
CR71E	100 KHz-30 MHz Rx 85	5.00

ICR71E	100 KHz-30 MHz Rx 855.0
R7000	Rx. 25 MHz-2 GHz989.0
<b>ICOM</b>	VHF
IC575H	50 MHz base 100W 1199.0
IC2GE	2m FM handheld
1C2SE	2m handportable275.0
IC2SET	2M handy
IC2E	2m FM handy 1.5w/BP3235.0
ICO2E	+ keypad 3w/BP3249.0
IC228E	2m FM mobile 25w 365.0
IC228H	2m FM mobile 45w 385.0
IC290D	2m multimode mobile 559.0
IC275E	2m multimode base AC 1069.0
1C4SE	70cms FM handy310.0
IC4SET	70cms FM handy DTMP 310.0
IC4GE	70cms FM handy
IC448E	70cms FM mobile 25W 429.0



15.80

RETAIL ONLY:- 12 North Street, Hornchurch, Essex RM11 1QX Tel: (04024) 44765

IC448E IC490E IC32E IC24ET IC3210 IC2500E

70cms FM mobile 25W ....
70cms all mode mobile...
FM 2m/70cms 3/5W ....
FM 2m/70cms
FM 2m/70cms 25W ....
FM 2m/70cms

#### ALINCO DR 110 2M 45 Watts!



The new 2 metre mobile transceiver from ALINCO is superbvalue. Steps of 5, 10, 12.5, 20, 25kHz plus high power make it

suitable for a wide number of applications, 14 memory channels and rotary dial control make operation a joy. Improved LCD display makes night operation much easier. The dimunutive size  $(5.5' \times 2.5' \times 6.75')$  makes for easy installation in the modern car. Other features include up/down mic., 3 way scanning, 1750Hz tone-burst, reverse imput, memory skip, and of course a full mobile mounting kit. Send for colour brochure today!

#### WIRE AERIALS FOR ALL!

Spring is coming so why not spend some money in the area that really does pay dividends, the aerial system.

G5RV-FULL This famous 80-10M 5-band system is 102ft long and comes completely tuned. Just connect 50 Ohm feeder to SO239.

G5RV-HALF The 40-10M 4-band version needs just 51ft and gives you a simple system that needs only 50 Ohm feeder to complete.

ZEPP Systems. Many years ago the Zepp was popular but needed an ATU. The new Sagant Zepps are super single band half waves that can be end fed direct with 50 Ohm coax. No long lengths of hanging coax and amazing efficiency. 150 Watts rated. Models for 80, 40 & 20M.

HALF-ZEPPS These are half-size versions, ie, 80M is only 66ft long. "Dipole efficiency in half the length". Models for 160, 80 or 40M.

#### G5RV-FULL ...... 16.95 2 p&p G5RV-HALF...... 13.95 2 p&p

OTHER **AERIALS** STOCKED: **JAYBEAM** DIAMOND TONNA CREATE

#### ALINCO DJ500E £319





- \* 5, 10, 12.5,
- \* 25kHz steps
- \* 2.5 Watts output
- \* 144-146/430-440MHz Tx
- \* Programme Shifts
- \* Full duplex
- Battery Save
- 20 Memories
- \* Reverse Repeat

#### **NO EXTRAS! Includes:**

Rubber Aerial, Ni-cads Charger, Hand Strap, Belt Clip.

#### "STILL THE MOST SENSITIVE" SCANNERS! 25-1300 MHz\* Handheld JUPITER II

- Direct up/down tuning 5, 10, 12.5, 25, 30 kHz steps 100 memories 10 programmable bands
- Step change frequency correction High speed scan 20 per sec. Carrier or audio scan
- Battery Saver
- Telescopic antenna (BNC) Fast memo load feature
- \* Fast memo toad reature

  \* Individual memory unload

  \* Uses 4 × AA cells (Jupiter II)

  \* Size 7 \* 2.5" × 1.5"

  \* 700 MHz first IF

  \* Proper English Manual

  \* Superb sensitivity.

  \* Does not cover 550-800Mhz,

The Jupiter scanners are now recognised as the best on the market. Ironically recent competitive models have underlined this fact!

#### Sensitivity.

The Jupiter is more sensitive than the competition. Our own tests and an independent review have shown this to be the case even at VHF. And when it comes to UHF, the Jupiter wins hands down.

#### Battery Saver.

How often have you had batteries go down on you? With the Jupiter you can reduce this problem. It has a built in battery saver that will dramatically


#### Channel Stens.

It's nice to be able to change channel steps. Most scanners have this essential feature. But with the Jupiter when you change steps the frequency is corrected to the nearest channel multiple. Some models don't offer this which means that you will end up with some horrific muddles on the display and lots of missed stations.

#### 25-1300 MHz\* £345 Mini-mobile/base JUPITER 6000 inc. P.S.U.



£299



#### Memories.

The Jupiter has struck a realistic balance in the number of memories and banks, 100 memories is more than enough for most mortals. And conveniently they are all empty when you get the receiver! What is more, you can empty all memories in one go or just empty them one at a time. Check the etition on this!

#### Pre-programmed Bands.

The Jupiter is the only scanner that has pre-programmed bands with proper upper and lower limits retained in its memory. Just two buttons to press and the receiver will scan between the band limits. Again, no other model offers

#### Last frequency retained.

Whatever frequency you last listened to is remembered by the Jupiter and it will be there again when you switch back on. Imagine the frustration with some models that insist on re-setting the frequency every time you switch

#### User friendly.

If you have ever owned a scanner that does odd things or performs functions If you have ever owned a scanner that does odd things or performs functions in a most complex way, then you will know how tempting it is to throw it across the room! The Jupiter never invites such harsh treatment. It does everything in a most sensible and easy to understand manner. The fact that it is extremely sensitive is also rather comforting. Of course we can supply almost any scanner from stock. The choice is yours. But we have this old fashioned ldea that our customers should be happy with their purchase. With Jupiter we have no such worties!

FREE CATALOGUE & PRICE LIST! We now have an illustrated catalogue of some interesting products for the radio amateur that we have never had the space to advertise. Also details of new items coming along. Just drop us a first class stamp and we will send you this plus our price list of over 700 items!

#### MIZUHO "MX" QRP SSB/CW RIGS £189

Now in stock these 2 watt single banders for 80, 40 or 20 metres are real beauties. VXO control (one xtal supplied) gives 25kHz segments on 80 and 40, and 50kHz on 20 metres: Features IRT, blanker,



meter, speaker, morse key. BNC socket. Powered from AA cells or external supply. Pocket size 66W × 39H × 142mm deep. As used by GRSRN on Ben Nevis. Over 100 in use already. Send for gen.

#### A QRP STATION Free Offer!

Buy a Mizuho 80, 40 or 20m rig and we will give you a set of ni-cads, 12V charging lead and a G5RV system completely free of charge! Limited offer so act now!

#### SECONDHAND BARGAINS!

~-			_		-
R532	VHF Airband	169.00	Jaguar	Handheld VHF/UHF Good	49.00
R535	VHF/UHF Airband Exc.	215.00	Air-7	VHF + BC Exc	69.00
R535	VHF/UHF Airband Good.	199.00	BC100XL	Handheld VHF/UHF Exc	159.00
R537S	VHF Air Exc	45.00	AOR900	Handheld VHF/UHF Exc 1	157.00
PRO-2004	Base VHF/UHF Exc	239.00	ALR22E	2m FM transceiver Exc	229.00
PRO-2021	Base VHF/UHF Good	149.00	TR7730	2m FM transceiver Fair	159.00
AOR-2002	Base VHF/UHF Exc	375.00	FT-790R	70cms SSB/FM Exc	289.00
AOR-2002	Base VHF/UHF Exc	369.00	FDK700E	2m FM Mobile Fair	39.00
PRO-2009	Base VHF/UHF Exc	109.00	FRT7700	Rx ATU Exc	49.00
PRO-32	Handheld VHF/UHF Exc	139.00	Datong	PC1 Rx converter Mint	89.00
PRO-32	Handheld VHF/UHF Good	129.00	DJ100E	2m Handheld Mint	179.00
PRO-34	Handheld VHF/UHF Exc	199.00	DJ500E	2m/70cm Handheld Mint 3	319.00
·BC200XL	Handheld VHF/UHF Exc	159.00	DRSIDE	2m/70cm Mobile Mint	69.00
PRO-30	Handheld VHF/UHF Exc	129.00	DR110	2m FM Mobile Mint	249.80

ALL FULLY CHECKED 3 MONTHS' WARRANTY

E. & O.E.

RETAIL & MAIL ORDER: - 18-20 Main Road, Hockley, Essex SS5 4QS Tel: (0702) 206835, 204965 Visa and Access by telephone. 24hr Answerphone.



#### Amateur Satellites

Reports to Pat Gowen G3IOR 17 Heath Crescent Hellesdon, Norwich, Norfolk NR6 6DX

This month's column will concentrate primarily on a great event in amateur radio history, the new AMSAT Microsats, though we shall try to keep a little space for some other news as well.

#### **ARIANE V-35 Cargo**

Thanks to a totally successful launch, the number of active amateur radio satellites has now jumped from four to ten. The ESA launch, which was the first multiamateur satellite emplacement since the USSR launch of RS-3, 4, 5, 6, 7 and 8, could have taken even more, as 800lbs of lead ballast was flown to compensate the thrust to the low capacity loading!

After many changes, the \$100 000 000 French SPOT-II imaging satellite and the far less expensive multi-amateur radio microsatellite ARIANE V-35 launch date was finally mated to January 21 at 0135UTC, the 20th anniversary of the first AMSAT organised launch of OSCAR-5. The countdown got to lift off minus six minutes before it had to be stopped due to the presence of a large highly charged cloud over the launch site. The launch range safety officer was obliged to continuously postpone lift off, until it was beyond the short launch window period. due to the possible hazard of a lightning strike. The count resumed to re-attempt launch in the next window, at the same clock time the following evening.

#### **ALINS BC**

The AMSAT Launch Information Network (ALINS) got into gear, with relays to the whole world by stations on the f.m. repeater network, the OSCAR-13 satellite and all the main amateur bands. For those with access, it was on TV from SPACENET-1 on Transponder 4, channel 7. Full details of the history, building, purpose and function of the six international amateur satellites was provided in sequence as the launch countdown proceeded by W3IWI, W3GEY, G3YJO, G0/K0KA, NK6K, N4HY, LU7JC and N5BF, leading to the lift off at 0135:30.395UTC broadcast direct from the bunker of the Kourou ESA French Guiana launch site by WD0HHU/FS7.

Tracking station relays followed by giving each sequential stage of the orbital injection process. At launch plus 2:39 we sawfirst stage separation, then 2nd stage ignition3seconds later. Following fairing separation and 2nd stage separation, the 3rd stage ignited at at +4:53, separating at+16:49. Atignition plus 17:06, SPOT-Ilwas launched. UoSAT-D became orbiting Uo-14 at launch plus 20:06, then off went UoSAT-E to become Uo-15 at +20:07 just one second later. At +21:01 PACSAT-1 was put out to give PO-16, one second later DOVE was DO-17, WEBERSAT was WO-18 in the next second, finalising with LU-SAT to commence as LO-19 at lift off plus 21 minutes and 4 seconds.

Many thousands of AMSAT and general space enthusiasts became overnight insomniacs while they listened to the superbly structured and well presented commentary relay, and were ready to look for the first signals as the satellite telemetry systems were commanded on by ground stations over the next few hours. After only a few hours sleep. European followers were up again to monitor the first pass.

#### The New Satellites

The microsats, like the SPOT-II, are in a sun synchronous ca 800km orbit at 98.7 degrees to the equator. This means that they will pass over roughly the same spots at the same equivalent solar time daily. If you calculate the pass times for one day, then the next days passes will all come over some 28 minutes earlier.

Initially, all the satellites were invery close proximity, and were first heard by those still awake after having stayed up for the launch, in a collective huddle as they came over the UK NNE horizon at 0900 later that morning. All signals from all microsats were present, and all at good strength apart from a few brief fade outs as the spacecraft tumbled giving end-on antenna nulls. The Brazilian AMSAT OSCAR-17 DOVE on 145.825MHz was particularly strong, and was noted as fully quieting on a hand held TR-2400

using the 'rubber duck' antenna.
Within a week discernment between the orbiters by sharp lobe Yagi users was possible, as the bunch slowly separated into their own discreet orbits. This was accomplished by a slightly different spring tensility on each spacecraft, aided and abetted by Newtons third law. Separate Keplerian elements will be evolving for each satellite, and will be published as soon as necessary and when the full set of accurate evidence is gathered. See under 'Keplerian Elements' for the latest

#### Frequencies and Modes

As previously explained, the various frequencies, modes and formats of the new satellites needs some degree of versatility. To simplify the process, here are the findings and the basis of requirement.

#### OSCAR-17

The DOVE DO-17 f.m. spoken messages will later be heard on 145.825MHz with a normal unmodified 145MHzf.m. base station, mobile or handheld receiver, but the initial and alternate 1200baud a.f.s.k. AX.25f.m. transmissions using the same frequency, will require an unmodified TNC-2 (or clone) with the same 145MHz f.m. transceiver. Such a system was used to good effect on the first day by Tony Gould G4UAM of Lingwood, Norfolk, who listened to the signal on a 'Slim Jim' antenna on his IC-2E, connected to his TNC using a Commodore-64 with the Digicom 4-01 program. Ted Double G8CDW of Swaffham, Norfolk, picked up the signal

by accident on his loft installed dual band collinear feeding a 12dB gain pre-amplifier and FT-480R on Wednesday January 23 at 1331 UTC, Using a TNC-320 set to a 1200 baud rate, he had perfect copy. A section of his printed output is shown in Fig. 1. To explain this telemetry, its decode and parameters of study, see Fig. 2. The DOVE OSCAR-17 telemetry content, was written and provided with that of the three other American microsatellites by AMSAT's Bob McGwier N4HY, and sent along for our digestion by Vin G4ULS. Bob is writing and uploading a program soon that will decode all the TLM from all the satellites.

DOVE has a 1 watt r.f. 2401.207MHz Band beacon. Watch out for over 100kHz of doppler shift on high angle elevation passes!

The other microsats, PACSAT P0-16 on 437.025MHz, WEBERSAT W0-18 on 437.075MHz and LU-SAT LU-19 on 437.150MHz digital system all employ 1200baud p.s.k. AX.25. Theywill all require an s.s.b. receiver and a TNC with a 1200baud demodulator, e.g. compatible with the Fuji-DSCAR-12 and JAS-1-b system, and NOT the 400baud p.s.k. demodulator as used with the digital telemetry from the elliptical orbiters OSCARs 10 and 13.

#### OSCAR-18

The content details of the telemetry coming down from WEBERSAT OSCAR-18, from which update news, findings and received telemetry print out is awaited, is given in Fig. 3.

#### OSCAR-16

PACSAT-OSCAR-16 telemetry is shown in Fig. 4. The telemetry is sent once each 10 seconds. The time message is the first in each cycle, and the 'wash message is last. Note that the 'wash' message does not contain a trailing carriage return. Like others, the TLM block entries are in the format CC:NN where CC is the channel number in hexadecimal NN is the telemetry count for that parameter, also in hexadecimal, with a range of 00 to FF (0 to 255 decimal). A copy

DOVE-																			
wash				000	16, e	da	C=61	×70	ı										
DOVE-											_		_						
PHT:	upti	ne.	is i	839	7/23:	02	: 38	•	T1 mm	1	# T	ue	Jan	23	13	3:3	1 1 32	19	790
DOVE-	1 >WA	SH:																	
Hash	addr	115	580 t G	300	10, e	da	c=0	w7c	ś										
DOVE-	1>TI	ME-	-1:																
PHT:	upt1	44	1 . 6	035	7/231	62	: 58	÷	Time	1	. T	ue	Jan	23	13	3:3	: 52	1	790
DOVE-	1,>TL	M:																	
00:59	01:	58	82:1	AE	03:3	4	Ø4:	SA	<b>05:5</b>	8	160	6E	Ø7:	48	08:	6E	091	SF	ØA : A
0B:F0	@C:	E8	@D:	DB	BE : 4	C	ØF:	24	10:D	2	11:	BØ	12:	80	13:	DE	14:	82	15:A
16: 98	17:	88	18:8	36	19:8	Ð	1Aı	84	19:8	4	1C:	80	1D:	89	iE:	CE	1F:	66	20:C
DOVE-	1 >TL	M:																	
00:5A	Ø1:	59	02:1	BA	03:3	4	04:	58	05:5	8	86 t	6F	Ø7:	40	08:	6E	991	68	BAIA
OB:FO	OC:	EA.	. OD:	DΒ	BE:3	2	DF:	24	10:D	4	11:	90	12:	99	13:	DE	14:	81	15:A
16:89	17:	88	18;1	89	19:8	A	1A:	<b>8</b> 5	19:8	4	1C:	8E	1D:	82	1E:	CE	1Fi	69	20 i C
DOVE-	1>TL	Ms																	
21:B2	22:	6D	23:	30	24:2	F	25:	24	26: 9	8	27:	88	28:	01	291	58	2A:	00	28:0
2C:00	2D:	97	2E1	65	2F : 9	F	301	CD	31:A	8	32:	CD	33:	18	341	AA:	35:	A8	36:A
37: 9E	38:	B4	398	<b>9</b> D	3A: 8	1													
DOVE-	1>TL	M:																	
21:AB																			
2C:00							30:	CD	3119	E	32:	DØ	33:	10	341	A9	35:	A7	361A
37: AE	38:	B1	39:	9C	3A: 8	10													
DOVE-	1 >8T	ATI	JS:																
B-80 0	9 00	79	9 B@	16	3 CC	01	20	86	99	26	80	219	98	86	90	8 6	8 8	200	8

Υ =	elemetry Count (00- Result (In specifie	d Units).				
HEX	Descripions	Cı	B:	As	Uniter	
		cccccccc	pppppppppp	********	UUUUUU	
0	Rx E/F Audio(W	+0.000	+0.0246	0.000	V(p-p)	
1	Rx E/F Audio(N	+9.000	+0.0246	0.000	V(p-p)	
2	Mixer Bias V:	+0.220	+0.0102	0.000	Volts	
3	Osc. Bisd V:	+0.000	+0.0102	0.000	Volts	
4	Rx A Audio (M)	:+0.000	+0.0246	0.000	V(p-p)	
5	Rx A Audio (N)	+0.000	+0.0246	0.000	V(p-p)	
6	Rx A DISC:	+10.427	-0.09274	2.200	kHz	
7	Rx A 5 meters	+0.000	+1.000	0.000	Counte	
8	Rx E/F DISC:	+9.6234	-0.09911	0.000	icHz	
9	Rx E/F S meter	:+0.000	+1.000	0.000	Counts	
Α	+5 Volt Bus:	+0.000	+8.0305	0.000	Volts	
В	+5V Rx Current	+0.000	+0.000100	0.000	Amps	
C	+2.5V VREF1	+0.000	+0.0108	0.000	Volts	
D	8.5V BUS:	+0.000	+0.0391	0.000	Volts	
E	IR Detector:	+0.000	+1.000	8.000	Counte	
F	LO Monitor In	+8.000	+8.000037	0.000	Amps.	
16	+10V Busi	+0.000	+0.05075	0.000	Valts	
11	GASFET Bias I:		+0.000026	0.262	Amps	
12	Ground REF:	+8.888	+0.0100	0.000	Valts	
13	+Z Array VI	+0.000	+0.1023	0.000	Volts	
14	Rx Temps	+101.05	-0.6051	9.000	Deg. C	
15	+X (RX) temps	+181.85	-0.6051	0.000	Deg. C	
16	Bat 1 V:	+1.7932	-0.0034084	0.000	Volts	
17	Bat 2 V:	+1.7978	-0.0035316	0.000	Volts	
18	Bat 3 VI	+1.8046	-0.0035723	0.000	Volts	
19	Bat 4 Vr	+1.7782	-0.0034590	0.000	Volts	
18	Bat 5 Vz	+1.8410	-0.0038355	0.000	Volts	
1 B	Bat 6 V:	+1.8381	-0.0038450	0.000	Volts	

of a section received by John Branegan GM4IHJ is shown in Fig. 5. John says: "PACSAT-1 is sending clear readable copy, but deep fading makes narrow beam aerials essential. I used either a 21element or a 48-element multi-beam with AZ EL control, as I found that the omni and collinear antennas were unable to cope with the fades". GM4IHJ employed his Icom-451 and a FUJI modem modified TNC-320. He found that the signal must be clear of noise, and that the receive system must be clearly able to recognise a PACKET, otherwise no printing occurs. He advises: "If you use a FUJI modem, switch to 'Lock AFC' and then watch the OCO light on the TNC. If this is flickering, no printing will result, but, if the light is steady it will print". Over the pass he monitored, three drop outs occurred due to deep fades, but between 0939 - 0941, 0942 - 0944, 0945 - 0947 and 0948 to 0949 he printed well. It is hoped that stabilisation will reduce this problem with time.

Like DOVE, PACSAT has a 1 watt r.f. output 'S' Band beacon, but on 2401.117MHz, which will be commanded on soon. Listen from 2401.220MHz at the start of an overhead pass down to 2401.000 at LOS to follow it.

#### **OSCARs 14 & 15**

Both UoSATs, Uo-14 on 435.070MHz and Uo-15 on 435.120MHz, although initially on 1200bauds, can employ 9600baud a.f.s.k. AX.25, which may be compatible with the K9NG and other similar 9600 baud modems now in common use on terrestrial packet applications. It is very likely that UoSAT-E OSCAR-15 may be kept to the 1200baud rate, but UoSAT-0 OSCAR-14 will go to 9600baud when the programs have been written and loaded up to the satellite. As yet, we do not even know the connect callsion. and the whole scene is rather a mystery tour. Because of the huge work load in having to prepare two satellites, the UoSAT team have been as yet unable to provide the information required, and the channels and decoding of the telemetry are so far unknown but it is hoped to include these in future columns.

Although putting out excellent signals for the first two days in orbit, OSCAR-15 has, as far as can be determined, been totally silent since. It is not yet known if this absence of signals is a problem, an intermittent fault or the result of an uplink command mis-interpretation. The University of Surrey is investigating and urgently want to know if anyone hears the satellite downlink come up on the assigned primary or secondary frequency allocated. They ask any positive observers of the signal to ring the UoSAT/AMSAT Department on Guildford (0483) 509141 or at the University of Surrey on (0483) 571281 or telex them on 859331.

Please try to report any content that was heard, from when to when, and if possible the AOS, TCA, LOS and any known tracking position made.

Another potential problem is that all the packet satellites (or should we call them 'datellites') have been noted as suddenly dumping a massive 58K of telemetry down. This is not intentional, and AMSAT would like to know when and where this is happening. If this artifact is observed, please contact AMSAT to let them know the details of your observation.

#### OSCAR-19

The LUSAT c.w. telemetry has its own separate format and frequency, and will come down as Morse code at 12 words per minute on 437.125MHz with up to plus or minus 10kHz doppler shift. It will thus only need a conventional receiver with a smooth fast tuning knob, ears, a pencil and a calculator or Morse reading computer program to resolve. Signals are noted as being S.8 using only a 8in wire to a simple receiver inside the shack. The great advantage of LU-19 is that the 0.5 watt LUSAT beacon on 437.125MHz c.w. is readable by all without special equipment. Please note that this is a unique experiment of LU-SAT LU-19, and is not the same format as that transmitted as 1200baud p.s.k. on 437.150MHz.

LUSAT12w.p.m.Morse c.w.telemetry transmissions will be in the format "E LUSAT HI HI NL 111 222 333 444 555 666 777 888". The initial 'E' is an artifact of processing for the purpose of power measurement, 'LUSAT' is the spacecraft identifier, and 'HI HI' is the international identifier for OSCAR spacecraft. 'N' indicates which version of the code is running from the EPROM. The firmware is stored 7 times in the EPROM to protect against environmental degradation, so the range is 1 - 7; the lowest non corrupt version number is executed. 'L' is '0' for '6805 OK' and 'E' for '6805 ERROR' where 6805 is the internal functioning RAM microprocessor.

To save vital transmitter power and so maintain battery charge, all numerals are sent in the abbreviated Morse code form with superfluous dots or dashes suppressed, known as 'reduced c.w. as often partially employed in OXpeditions and QRQ c.w. contests.

Thus A = 1, U = 2, V = 3, 4 = 4, E = 5, 6 = 6, B = 7, 0 = 8, N = 9, and T = 0. We then use the following equations to convert the readings discovered to the actual engineering units, as:

Channel Parameter	Formula	Unit value
1 = N1 + 5 Reg.Voltage	636/N1	= volts
2 = N2 + 10 Volt Battery	0.064xN2	= volts
3 = N3 c.w. TX Temp	0.354(134.7-N3)	≈ Deg. C
4 = N4 c.w. TX Power O/P	(10.9+N)2/40.1	= mW
5 = N5 Box no.4 Temp.	0.356(136-N5)	= Oeg. C
6 = N6 +10 V current	0.7xN6	= mA
7 = N7 Panel +Z volts	0.15xN7	= volts
8 = N8 Reg.+8.5 volts	0.056×N8	= volts

For those who would like to practice a real decode, the first audible frame of LUSAT-OSCAR-19 c.w. telemetry heard from the UK at 0900 on January 22 read "E LUSAT HI HI AO AUD ABU AVA AD4 AU4 A6D A4N AE6". There follows each frame a long silent pause, during which one needs to be careful not to let the signal. frequency slide out of the receiver passband. The doppler shift on a high angle elevation pass is quite substantial, up to plus and minus 9.7kHz of the nominal frequency, e.g. up to almost 20kHz in the course of an overhead pass. This seems little when compared to the PACKSAT OSCAR-16 2401.115MHz and DOVE OSCAR-17 2401, 209MHz beacons, which

WEBER-OSCAR-18: Equations are in the form  $Y = A \times N^2 + B \times N + C$  where: = T = Releastry Count (00-FP). A, B, C = Equation coefficients. Y = R = Result (In specified Units). ADC Equations: V = 0.01016 N - 0.05080. N = 98.43 N + 5.000

HEX	Descripions	Cı	D:	At	Unite
		CCCCCCCC	bbbbbbbbb	*********	uuuuu
0	Rx D DISC:	+11.087	-0.08949	0.000	kHz
1	Rx D S meters	+0.000	+1.000	0.000	Count
2	Rx C DISC:	+10.322	-0.09448	0.000	kHz
3	Rx C S meter:	+0.000	+1.000	0.000	Count
4	RM B DISC:	+10.348	-0.09004	0.000	kHz
5	Rx B S meter:	+0.800	+1.000	0.000	Count
6	Rx A DISCI	+11.387	-0.09535	0.000	kHz
7	Rx A S meters	+0.000	+1.000	0.000	Count
8	RM E/F DISC:	+10.746	-0.09348	0.000	kHz
9	Rx E/F S meter	1+8.989	+1.000	8.000	Count
A	+5 Volt Bus:	+0.000	+0.03523	0.000	Volts
B	+5V Rx Current		+0.000234	0.000	Amps
C	+2.5V VREF:	+0.000	+0.0133	0.000	Volts
D	8.5V BUS:	+0.000	+0.0524	0.888	Volts
E	IR Detector:	+0.000	+1.000	0.000	Count
F	LO Monitor I:	+0.000	+0.000033	0.000	Amps
10	+10V Buss	+0.000	+0.0767	0.000	Volts
11	GASFET Bies I:		+0.000026	0.000	Amos
12	Ground REF:	+0.000	+0.0100	0.000	Volts
13	+Z Array VI	+0.000	+0.1023	0.000	Volts
14	Rx Temps	+100.01	-0.5980	0.000	Deg.
15	+X (RX) Temps	+100.01	-0.5980	0.000	Deq.
16	Bat i Va	+1,8292	-0.0037196	0.000	Voits
17	Bat 2 V:	+1.8202	-0.0036943	0.000	Volts
10	Bat 3 Vi	+1.8050	-0.0036721	0.000	Volts
19	Bat 4 Vs	+1.8576	-0.0038979	0.000	Volts
IA	Bat 5 V:	+1.8095	-0.0037439	0.000	Voite
LB	Bat 6 V:	+1.8979	~0.0041754	0.000	Volts
iC	Bat 7 Vs	+1.8246	-0.0038126	0.000	Volts
D	Bat 8 Vi	+1.7486	-0.0030128	0.000	Volts
IE	Array VI	+8.292	+0.06176	0.000	Voits
1F	+5V Bus:	+1.838	+0.0312	0.000	Volts
20	+8.5V Bus:	+5.793	+0.0184	0.000	Volts
21	+10V Bus:	+7.650	+0.0250	0.000	Volts
22	BCR Set Points	-3.6934	+1.1277	0.000	Count
23	BCR Load Cur:	-0.0405	+0.00620	0.000	Amps
24	+8.5V Bus Cur:		+0.000830	0.000	Amps
25	+5V Bus Cur:	~0.00763	+0.00394	0.000	Amps
26	-X Array Curs	~0.00140	+0.00374	0.000	Amps
27	+X Array Cur:	+0.00946	+0.00226	0.000	Amps
28	-Y Array Curs	-0.01018	+0.00224	0.000	Amps
29	+Y Array Curi	-0.01010	+0.00224	8.000	Amps
ZA	-Z Array Curi	-0.01516	+0.00237	0.000	Amps
2B	+Z Array Curs	-0.02111	+0.00237	0.000	Amps
2C	Ext Power Curs		+0.00250	0.000	Amps
2D	BCR Input Curi		+0.00332	0.000	Amps
ZE.	BCR Output Cur		+0.00327	0.000	Amos
2F	Bat 1 Temps	+100.01	-0.5988	0.000	Deg. (
30	Bat 2 Temps	+100.01	-0.5980	0.000	Deg. (
51	Baseplate Temp:		-0.5980	0.000	Deg. (
32	PSK TX RF Duti			+0.0001786	
32	RC PSK TX Dut:		-0.01203	+0.0001786	Watts
5.5 54			-0.20969		Watts
35	PSK TX HPA Tem		-0.5980	0.000	Deg.
	+Y Array Temps		-0.5980	0.000	Deg. (
36	RC PSK HPA Tem		-0.5980	0.000	Dag. (
37	RC PSK BP Temp		-0.5980	0.000	Deg. (
38	+Z Array Temps	+6.0000	+1.0000	0.000	Counts

Fig. 3.

can travel over 100kHz in the course of a similar overhead pass!

#### **DOVE and Educational Newsletters**

For those who are using or intend to use the educational aspects of OOVE OSCAR-17, Richard Ensign N8IWJ, the AMSAT Science Education Advisor reports that the OOVE Newsletter has nowbeen taken over by Doug Loughmiller K051. If you need the regular supply of updated information to apply to your work, which is free to such users, please write to him at Douglas Loughmiller K051, President AMSAT-NA, 620 Fairway Drive, Paris, Texas, TX 75460, USA. He may be called on (USA) 214-784-3740.

Richard is now editing the self-supporting AMSAT Educational News, and produced three pre-launchissues of these, giving a total of 36-pages with information on DOVE and all the other microsats. They contain complete tracking information, simple non-computer tracking aids for both the northern and southern hemispheres, reception information, a comprehensive look at the launch site, the launch campaign and sequence, a complete and detailed guide to the microsat telemetry and the OOVE packet radio telemetry reception, and alook at one of the science

education experiments on board the Weber State College OSCAR-18 microsat. This latter exercise, may be of great interest to those teachers and students who wonder if our satellites are hit by meteoroids, as the WEBERSAT impact detector experiment is designed to confirm the possibility If anyone would like to have the set of three issues write to Richard and send him \$5.00 or the equivalent to cover postage and production costs. Bank drafts or cheques should be made out in Richard's name, as he will be sending these, plus some additional surprises directly to you. His address is: Richard C. Ensign, AMSAT Science Education Advisor, 421 N. Military, Dearborn, MI 48124, USA, and his home telephone number for any queries, questions or advice is (USA) 313-274-1718.

Future issues of AE News will commence from launch to give monthly updates. An overseas (to USA) subscription for ten issues in the year is \$10.00 in US funds made payable to 'AMSAT' and sent to AMSAT-NA, at Box 27, Washington DC 20044, USA. These issues will cover the sharing of classroom facilities involving satellites, student projects, US Space Shuttle experiments, tracking, night time viewing of large satellites, other satellites with educational potential, and a whole lot

more including satellites still in the development stage. Contributions are also welcome :

#### **Advice to Users**

For the general non-specialised listener, there is no doubt that DOVE and LUSAT-CW are the winners. They are both receivable and translatable without specialised equipment, and lend themselves to a whole series of interesting and educational aspects. Doppler effects, polar front propagational abnormalities, eclipse and temperature variables, and a whole lot more experiments are possible. What is more, the signal strengths are such that the simplest of receivers and antennas can be used. WEBERSAT and PACSAT give a few more problems, and the need for more outlay. The UoSAT pair, although better in signal strength, are as yet an unknown entity, as we have yet to learn of any specialised programmes required to be able to read the information coming down

It is not known that all the new microsat commercial modems will work on all modes, and it is strongly recommended that unless evidence of full function can be demonstrated, users stick to G3RUH and 9600baud FUJI modems, as they are known to perform perfectly

John Branegan has pointed out that a.f.c. is vital, as if a p.s.k. or b.p.s.k. signal is more than 50Hz mistuned, no printing will evolve. The Doppler shift is considerable, so, for this reason, the receiver must be fitted with up/down frequency scanning. In addition, it is necessary to modify your TNC so that the received data signal from the FUJI modem bypasses the existing TNC, using a modification recommended by G3RUH that comes with his FUJI modem. Should you wish to use the set-up for terrestrial p.s.k., you will need to fit an additional DCD output from the FUJI to your TNC to tell it when the channel is blocked by another signal. John also points out another hazard to the casual reader, and a further threat to the earth's depleting tree situation. "Beware - it eats printout paper!" he warns. " A wall to wall pass consumes a lot of fanfold!"

Now back to the regular and less foreboding earlier amateur satellites.

#### RS-10/11

With the decay of the powerful auroras, and the consequent attenuation and tonal degradation, paths to and from the constantly active RS-10 transponder **Keplerian Elements** 

Satellite	NOAA 9	NOAA 10	NOAA 11	METEOR 2/16
nt. Design Object No.	84-123A 15427	86-073A	88-089A	87-068A
lement Set	154 <i>21</i> 464	16969 320	19531 181	18312 353
poch Year	1989	1989	1989	1989
poch Day	358.37059184	359.38159645	361.19840430	359.12010021
nclination	99.1560	98.6177	98.9617	82.5656
RAAN Eccentricity	349.2440 0.0015852	26.0889 0.0014507	304.5397 0.0011883	68.2762 0.0012914
Arg of Perigee	137.3129	57.8914	51.8704	29.5537
Aean Anomaly	222.9284	302.3671	308.3642	330.6382
Mean Motion	14.12358236	14.23372960	14.11365902	13.83575654
Decay Rate Orbit Number	0.00000716 25920	0.00001001 16988	0.00000989 6470	0.00000219 11891
Nodal Period	102.013495	101.225584	102.085514	104.136883
-drag	3.664e-06	5.004e-06	5.071e-06	1.192e-06
ncrement	25.500658	25.306683	25.520328	26.162872
-Drag Beacon-QRG	9.219e-07 137.620=APT	1.259e-06 137.500=APT	1.276e-06 137.620=APT	2.979e-07 137.400=APT
reacon-uno	1707.0=HRPT	1898.0=HRPT	1707.0=HRPT	137,400=AF1
lef. EQX	01 Jan 1990	30 Dec 1989	30 Dec 1989	30 Dec 1989
rbit	26038	16054	6510	11959
HMM.MM Jegrees W	0031.05UTC 111.11	0030.35UTC 75.39	0049.11UTC 163.35	0054.23UTC 47.82
		100000000000000000000000000000000000000	10.00	1
atellite	METEOR 2/17	METEOR3/02	METEOR 2/18	METEOR 3/03
nt. Design Ibject No.	88-005A 18820	88-064A 19336	89-018A 19851	89-086A 20305
lement Set	182	335	130	37
poch Year	1989	1989	1989	1989
poch Day	359.07664191	358.59495985	359.0752 <b>3990</b>	357.42223227
nclination IAAN	82.5432 128.8639	82.5275 40.9579	82.5250 7.1871	82.5508 341.9667
ccentricity	0.0018038	0.0017943	0.0016303	0.0017392
rg of Perigee	92.5272	32.8558	130.3015	48.9339
Aean Anomaly	267.7956	327.3640	229.9571	311.3270
Mean Motion	13.64259498 0.00000231	13.16874349 0.00000391	13.83906209 0.00000117	13.15844727 0.00000056
lecay Rate Irbit Number	9609	8797	4148	783
lodal Period	104.085445	109.407569	109.111970	109.493156
-Drag	1.255e-06	2.468e-06	8.364e-07	3.543e-07
ncrement	26.150187	27.480693	26.156957	27.501992
·Drag leacon-QRG	3.138e-07 137.300=APT	8.171e-07 137.300=APT	1.591e-07 137.850=APT	8.859e-08 137.850=APT
Ref EQX	30 Dec 1989	28 Dec 1989	30 Dec 1989	30 Dec 1989
rbit	9678	6842	4217	870
HMM.MM	0132.25UTC 356.63	0020.07UTC 62.93	0132.07UTC 118.27	0053.90UTC 134.82
egrees W			110.27	134.02
atellite	OSCAR 10	OSCAR 11	RS10/11	OSCAR 13
nt. Design Object No.	83-058B 14129	84-021B 14781	87-054A 18129	88-051B 19216
lement Set	444	577	987	19216 G4JUJ
poch Year	1989	1989	1989	1990
poch Day	344.40088763	359.61074467	359.90099707	1.293348715
nclination	25.9017	97.9813	82.9265	57.1369
RAAN ccentricity	229.8032 0.6018187	52.6953 0.0014049	96.5598 0.0010684	175.7081 0.8848491
rg of Perigee	100.2539	77.2959	236.1622	217.9609
Mean Anomaly	328.6863	282.9819	123.8531	0
Mean Motion	2.05879900	14.64633000	13.72044742	2.096993727
ecay Rate Irbit Number	0.00000069 4884	0.00002210 31055	0.00000173 12568	0 1187
lodal Period	899.2	98.377173	105.011916	686.6
-Drag		1.014e-05	9.656e-07	1 -
ncrement.	175.3	24.595206	26.378853	172.2
Drag leacon-QRG	145.810/.987	2.551e-06 145.826/435.025	2.414e-07 29.357/.408	145.812
Javan-unu	. 70.010/.30/	2401.5	145.857/.903	435.651
11			29.407/.453	2400.660
-4 FOV	20 Da. 1000	01 1 4004	145.907/.953	
lef EQX Irbit	30 Dec 1989 4925	01 Jan 1990 31149	30 Dec 1989 12625	
HMM.MM	0726.53UTC	0046.81UTC	0123.11UTC	
legrees W	343.75	53.19	25.75	
atellite	SALYUT 7	MIR	POLAR BEAR	HILAT
nt. Design	82-033A	86-017A	86-088A	88-063A
bject No.	13138	16609	17070	14154
lement Set	955 1989	305	495 1989	684
poch Year poch Day	360.78042801	1989 360.70905091	349.24495166	1989 350.99084571
nclination	57.6076	51.8209	89.5369	82.0344
AAN	88.6102	117.8991	65.1425	220.9879
ccentricity	0.0000257	0.0001785	0.0041317	0.0048026
rg of Perigee Mean Anomaly	335.0650 24.9877	191.0524 168.9634	98.8957 261.6884	81.4623
Mean Motion	15.51232243	15.58356881	13.72748792	279.1961 14.28075778
ecay Rate	0.00033864	0.00045990	0.00000464	0.00001680
rbit Number	43789	22118	15461	33714
lodal Period	92.767680	92.343255	104.962927	100.893541
-Drag ncrement	1.305e-04 23.575761	1.748e-04 23.471232	2.586e-06 26.316123	8.316e-06 25.356540
Drag	3.210e-05	4.300e-05	6.482e-07	25.336340 2,078e-06
eacon-QRG	19.953/142.417	143.625=voice	435.9744	435.974
	925.240	166.130=data+	149.980	
lef EQX	01 Jan 1990	ranging 29 Dec 1989	22 Dec 1989	22 Dac 1000
IGI EULA	43880	29 Dec 1989 22154	155 <b>54</b>	22 Dec 1989 33788
rbit	4300U			
rbit HMM.MM egrees W	0101.09UTC 53.34	0025.19UTC 357.43	0034.25UTC 34.30	0051.09UTC 246.95

	Squations: V * 0	.01028 # - 0.0		31 N + 2.000	
ÆΧ	Descripions	CCCCCCCCC C1	B: bbbbbbbbbbb	A:	Units:
0	Rx D DISC:	+9.202	-0.08990	0.000	kHz
1	Rx D S meter:	+0.000	+1.000	0.000	Counts
2	Rx C DISC: Rx C S meter:	+9.179	-0.09277	9.000	kHz
4	Rx B DISC:	+0.000 +9.837	+1.000	0.006 0.000	Counts
5	Rx B S meter:	+0.000	+1.000	0.000	Counts
6	Rx A DISC:	+9.779	-0.09144	0.000	kHz
7	Rx A S meters	+0.000	+1.000	0.000	Counts
Θ	Rx E/F DISC:	+10.817	-0.07911	0.000	kHz
9	Rx E/F S meter:		+1.000	0.000	Counts
A	+5 Volt Bus:	+0.000	+0.0305	6.800	Volts
B	+5V Rx Current. +2.5V VREF:		+0.000250	0.000	Amps
D	8.5V BUS:	+0.000	+0.0108 +0.0391	0.000	Volts Volts
Ē	IR Detector:	+0.000	+1.000	0.000	Counts
Ē	LO Monitor I:	+0.000	+0.000037	0.000	Amps
0	+10V Buss	+0.000	+0.0500	0.000	Volts
1	GASFET Bias I:		+0.000026	0.000	Amps
2	Bround REF1	+0.000	+0.0100	0.000	Volts
3	+Z Array V: Rx Temp:	+0.000	+0.1023 -0.6051	0.000 0.000	Volts
5	+X (RX) temps	+101.05 +101.05	-0.6051 -0.6051	0.000	Deg. C
6	Bat 1 Vi	+1.8225	-0.0038046	0.000	Volts
7	Bat 2 Ve	+1.9418	-8.0046890	0.000	Volts
Θ	Bat 3 V:	+1.8699	-0.0041641	0.000	Volts
9	Bat 4 Vs	+1.7403	-0.0032880	0.000	Volts
A	Bat 5 Vr	+1.8792	-0.0042492	0.000	Volts
B	Bat 6 Vs Bat 7 Vs	+2.0499	~0.0054532	0.000	Volts
D	Bat 8 Vs	+1.9062 +1.7536	-0.0045331 -0.0033192	0.000 0.000	Volts Volts
Ē	Array VI	+0.055	+0.06790	0.000	Volts
F	+5V Bus:	+2.035	+0.0312	8.000	Volts
2	+8.5V Buss	+5.464	+0.0184	0.000	Volts
1	+10V Bus:	+7.650	+0.0250	0.000	Volts
2	BCR Set Point:		+1.1276	0.000	Counts
3	BCR Load Curs	-0.0477	+0.00767	0.000	Amps
5	+8.5V Bus Cur: +5V Bus Cur:	-0.00179 -0.00104	+0.000874 +0.00406	0.000 0.000	Amps Amps
6	-X Array Cur:	-0.00995	+0.00243	0.000	Amps
7	+X Array Curs	-0.02370	+0.00254	0.000	Amps
8	-Y Array Curs	-0.82228	+0.00273	0.000	Amps
9	+Y Array Cur:	-0.01810	+8.00259	0.000	Amps.
A	-Z Array Cure	-0.02230	+0.00221	0.000	Amps
BC	+Z Array Cur: Ext Power Cur:	-0.02000	+0.00232 +0.00250	0.000 0.000	Amps Amps
D	BCR Input Cur:		+0.00250	0.000	Amps
E	BCR Output Cur		+0.00303	0.000	Amps
F	Bat 1 Temps	+101.05	-0.6051	0.000	Deg. C
0	Bat 2 Temps	+101.05	-0.6051	0.000	Deg. C
1	Basepit Temps	+101.05	-0.6851	0.000	Deg. C
2	PSK TX RF Outs		+0.00361	+0.0000869	Watts
3	RC PSK TX Out: PSK TX HPA Tem	**************************************	+0.00172 -0.6051	+0.0001180	Watts
5	+Y Array Temp:		-0.6051 -0.6051	0.000	Deg. C
4	RC PSK HPA Tem		-0.6051	0.000	Deg. C
7	RC PSK BP Temp		-0.6851	0.000	Deg. C
8	+Z Array Temp:	+101.05	-0.6051	0.000	Deg. C
9	S band power:	-A AAAA	+0.00435	0.000	Watts
<b>.</b> 7	S band HPA Tem		+1.000	0.000	Counts

PACSAT-1>TIME-1 <UI>:PHT; uptime is 040/21:20:00. Time is Wed Jan 24 09:49:01 1990 PACSAT-1>WASH <Ul>:wash addr:3440 0000, edac=0x7d
PACSAT-1>WASH <Ul>:wash addr:3680 0000, edac=0x7d
PACSAT-1>TLM <Ul>:21:80 22:60 23:47 24:38 25:30 26:04 27:54 28:41 29:05 2A:25 2B:09

2C:05 2D:71 2E:72 2F:72 2F:9E 30:A2 31:9F 32:00 33:5F 34:A1 35:9F 36:9F

PACSAT-1>STATUS <UI>: 80 00 00 78 80 18 EE 01 00 80 00 00 B0 00 00 00 00 00 00 00

37:A4 38:B2 39:D2 3A:01

Fig. 5



50MHz		144/435MHz	POWER SPLITTERS	
5 element	CS8 71(a)			£48.360
			4 way 144MHz	£57.530
144MHz		1250MHz	2 way 435MHz	£45.696
4 element	£29.39(a)	23 element	4 way 435MHz	£55.76(
4 element crossed	£37,26(a)	4 × 23ele - stacking frame - power	2 way 1250MHz	£38.35(
9 element fixed	£33.12(a)	splitter	4 way 1250MHz	£43.36(
9 element portable	£35, 19(a)		2 way 1296MHz	£38.35(
9 element crossed	£62,10(a)	1296NWz	4 way 1296MHz	
13 element		23 element	2 way 2300MHz	
17 element		4 x 23 ele - stacking frame - power	4 way 2300MHz	£43.36(
		splitter	ANDREW HELIAX	
435MHz		FF -lamest RAS STAN		£4.70/
9 element	£30.43(a)	A to EE als advables been some	'N' Connectors	
19-element	£36.64(a)	splitter	N CORNECTORS	1, 10.000
19 element crossed	£42.44(a)	Spirituri	TELESCOPIC MASTS -	STACKIN
21 element 432MHz	£47.61(a)	2300MHz	FRAMES - COAXIAL CAI	
21 element ATV	£47.61(a)	25 element		

SOLE U.K. DISTRIBUTOR RANDAM ELECTRONICS (P)

FREEPOST, ABINDON, DXON, DX14 18R. Tel: (0235) 23080 (24hrs)



#### **G6XBH G1RAS G8UUS** Visit your Local Emporium Large selection of New/Used Equipment on Show AGENTS FOR: YAESU • AZDEN • ICOM • NAVICO • ALÍNCO ACCESSORIES: Welz Range, Microwave Modules, Adonis Mics, Mutek Pre-Amps, Barenco Mast Supports, DRAE Products, BNOS Linears & P.S.U.'s \* ERA Microreader & BPS4 Filter, SEM Products \* AERIALS, Tonna, New Diamond Range of Mobile Whips, Jaybeam BRING YOUR S/H EQUIPMENT IN FOR SALE JUST GIVE US A RING Radio Amateur Supplies 3 Farndon Green, Wollaton Park, Nottingham NG8 1DU Off Ring Rd., between A52 (Derby Road) & A609 (Ilkeston Road) Monday: CLOSED Tuesday-Saturday: 10.00 a.m. to 5.00 p.m.

Tel: 0602 280267

HAVE YOU NOTICED THAT THERE IS SO MUCH RADIO SPECTRUM TO SCAN, AND LITTLE OR NO INFORMATION AVAILABLE ON WHERE THE REALLY INTERESTING TRAFFIC IS? LOOK NO FURTHER - WE OFFER A WIDE RANGE OF FREQUENCY LISTINGS AND BAND PLANS.

FOR A FREE COPY OF OUR LATEST CATALOGUE JUST SEND AN A4 SAE TO S.S.C. P.O. BOX 71 BOURNEMOUTH DORSET BH9 1DT.



#### DENBOO

400W O/P, Mains Powered, 9 Band HF Linear

Introductory Offer: Only £499, direct from the designers:— S.R.W. Communications Ltd, ASTRID HOUSE, The Green, Swinton, MALTON, N. Yorks, YO17 CSY. Tel (0653) 697513. Please write or 'phone Steve Webb G3TPW, for more details and leaflets.

Don't miss the LARGEST single day show in the U.K.

## ORBR

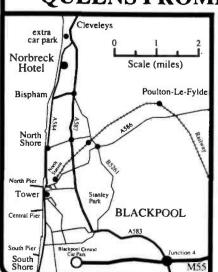


by the Northern Amateur Radio Societies Association at the

NORBRECK CASTLE HOTEL EXHIBITION CENTRE QUEENS PROMENADE, NORTH SHORE, BLACKPOOL

on Sunday, March 18th, 1990

Doors open at 11 a.m.



- \* Over 100 trade stands
- \* Bring & Buy stand
- \* RSGB stand and book stall
- \* Restaurant and Bars
- \* Organised by over 50 clubs
- \* Club stands
- \* Amateur Computer stands
- \* Construction competition
- \* Facilities for the disabled
- \* Grand Raffle
- \* Free car parking (plus free bus service from extra car park)
- \* Overnight accommodation at reduced rates (contact hotel directly)

#### RADIO TALK-IN ON S22

Admission £1 (OAP's 50p, under 14's free) by raffle ticket and exhibition plan Exhibition Manager: Peter Denton, G6CGF, 051-630-5790

## **ACTIVE RECEIVE ANTENNAS** SPECIALISTS IN DRESSLER

NOW NEW ARA 1500 Phone for details 50MHz-2000MHz

(8139 (N-TYPE £159) **ARA** 900

**ARA 30** £129

**ACTIVE ANTENNA ARA** 900

50MHz to 1300MHz Gain 17dB Typical

TECHNICAL SPECIFICATIONS

Noise Figure 1 dB at 50-190AM/12 1.50B below 300AM/12 2.00B below 400AM/12 2.7dB below 400AM/12 3.00B below 650AM/12 4.6dB below 650AM/12 4.6dB below 1500AM/12

£159.00 (N-Type Connectors) £139.00 (PL259 Connectors)

Post £3.00 or Securicor £10.00 Intercept Point 3rd Order: 18dBm at Input



HZ . . . 40MHZ WITH LIMITED PERFORMANCE UP TO 100MHZ Professional electronic circuitry Meets professional demands both in electronics and mechanical ruggednes. 1.2m long glass fibre rod. Circuit is built into with very wide dynamic range. ARA 30 ACTIVE ANTENNA

thick 2.5mm

> waterproof aluminium

3oth antennas come complete with 7 metres of cable, interface, power supply and brackets, £129 tube. Ideal for and swireceiving systems. £129. See Review in Dressler preamps available. August 1985 Issue p.35 commercial

Also a wide range of masthead pre-amps available for most V.H.F. and U.H.F. frequencies, including scanner pre-amps from £89.

NEW TS950 H.F. TRANSCEIVER £P.O.A.

# **191 FRANCIS ROAD**

OPEN MON — SAT SAM — 5.30PM
INTEREST FREE HP FACILITIES AVAILABLE
ON MANY ITEMS
PROMPT MAIL ORDER LEYTON - E10 6NQ - LONDON TELEX 8953609 LEXTON G PHONE 01-558 0854 01-556 1415 FAX 01-558 1298





VZA

Or contact your local agent anytime on the totlowing numbers: Slewart (Bromley, Kent) 01-466 5199, 0860 634528. Terry (Biggleswade, Beds.) 0767 316431. Prices correct at time of going to press. Please phone for latest puole.

## SPECIAL OFFERS

IC781 H.F. TRANSCEIVER EP.O.A.

60000 0000

MOOI

All ICOM stocked including accessories

IC 3210

C 228 C 765 S 785 201

C 2SE C 2 C 4SE C 4 SE

IC-R9000

INCLUDING ARA 30 + ARA 1500(N) E3,899

IC-R7000

INCLUDING ARA 1500(N)

0

IC-R71 : 0 : 0

INCLUDING ARA 30 £855 KENWOOD R5000

INCLUDING ARA 30 £899

E 349.00 E 2249.00 E 449.00 E 459.00

Special Price ... Special Price ... Special Price ... Special Price ...

SCANNERS



22222 22 22222 22

Jupiter II INC, case, NICADS, belt clip, 12v car leed... NEW FARMATE HP100

AOR 2825 SMHz-1500MHz... AOR 2002 AR 900 BC 2000XLT. RZI KENWOOD.

PANADAPTOR DELUXE £499.00


STANDARD AX700 frequency list.

FRG 9600 50 - 950 MHz £500.00



YAESU

KENWOOD



£1995 £1,150 £2,000 £2,000 £2,000 £2,000 £479

Kenwood R5000 + ARA 30
Kenwood R5000
VC20 Converter
T5880 HF + 6 Mkr inc. Microphone
T5840 inc Auto ATU inc. Microphone
T5840 inc Auto ATU
T5840 inc Auto ATU
T5840 inc Auto ATU
T5840 inc Auto ATU

P.O.A.

TM231 2m TX/RX
NEW TM 731 New Mobile Dual Band
TH 75 New 2/70 Dual band

## STANDARD

WE ARE STANDARD AUTHORISED DEALER	THORISED DEALER
C500 DUAL BAND	6763
C150 2 MTR	023
C528 DUAL BAND	6263

## SONY

76-108MHz 116-136 ARRAND 1234Hz3-395MHz 141 - AM - SSB 32 MEMORIES 141 - AM - SSB 32 MEMORIES 1524 EARPHONE	Sory ICF 7600DS FMIAMISSB 8009 E159 Sory Sw1 150-20M CG + FM Stereo E249 Sory Pro 80-1504F-108MHz, 115MHz-224MHz, 1254MHz, 115MHz-828, 115MHz-828, 115MHz-828, 115MHz-828, 115MHz-828, 115MHz-828, 115MHz-828, 115MHz-828, 115MHz-828, 115MHz-848, 115	SONY ICF 7600DS 76-108MHz 76-108MHz 153thz-29-995MHz Complete with case, Complete with case,
76-108MHz 116-136 AIRB 153KHz-29.995 160 - AM - SSI 1NC PSU, CAR 8. EARPHONE	Sony ICF 76 Sony SW1 1 Sony Pro 80 AM-FM-SSB. Sony Air 7 Sony AN1 A	SONY ICF 76-108MHz 76-108MHz 153kHz-29.99 Complete wit

have been much improved, and far more use has been demonstrated

Dave Rowan G4CUO, has been burning the midnight oil, and was pleased to see a re-institution of the number of transatlantic stations active. His log book shows good QSOs with KA1LMX on Rhode Island, N4IQV in Virginia, WA8EBM in Michigan, N9GHV in Illinois and W0EJ in lowa, the latter being a very long haul. N8AM in Michigan was a 'got away' but is being pursued.

In early March, peaking toward April, auroral conditions will undoubtedly reoccur. Whilst such propagation produces excellent sub-horizon, albeit tone 'A', downlinks from many distant stations, QSOs will again be difficult and as the days lengthen, the presence of terrestrial f.m. in the satellite sub-band will also escalate

#### JAS-1-b

The launch of the new JARL/JAMSAT satellite was unexpectedly postponed, and finally took place at 0135UTC on February 7. The new FUJI/OSCAR-20 is putting down good 25 w.p.m. Morse code telemetry consisting of 5 lines of 4 groups of data on 435.795MHz ±8kHz of doppler shift. All the telemetry readings look good. The analogue s.s.b. and c.w. 145.900 - 146.000MHz uplink giving a 435.900 -435.800MHz inverting transponder was operating the following day, producing excellent signals from an uplink of only 10W to a ground placed antenna. Despite the weight for full magnetic stabilisation attainment, little roll or tumble QSB was in evidence, speaking well for the spacecraft's new antenna system.

Dave Rowan G4CUO reports early Mode JAs.s.b. QSLs with DL1CF, G8ATE ON5UG and W8VXH, whilst G3IOR worked DL6KG. Dave reports that there are two spurious keying emissions within the transponder analogue downlink passband at 435.840 and 435.885MHz and apart from this he is really delighted with the potential of the new satellite. He has calculated an approximate set of functional Keplerian Elements for the spacecraft which give reasonably good tracking:

**Epoch Year Epoch Day** 038.106713 Inclination 99.1161 RAAN 109.05 0.05418 Eccentricity Arg of Perigee 344,1375 Mean Anomaly 5.3979 Mean Motion 12.842134

This puts the satellite at a slightly elliptical 1350km orbit, with a period of some 112 minutes and an increment of approximately 028.2°W per orbit. A set of calculated pass times will produce passes of about 15 minutes later each day. Far more detail and a more accurate set of elements will appear in next month's column, by when the digital transponder should be uploaded and operational.

It is quite possible that in addition to JAS-1-B, yet another satellite will soon be with us, in the form of the earlier foretold RS-14. It may well go into space before RS-12/13, as plans are in hand to launch it on Gagarin Day, 12 April 1990. Yuri Gagarin, the first man in space, operated as UA1LO.

#### **AP-Satellite?**

Words are circulating that Pakistan is soon to launch a satellite using the 2m band, and from what has been overheard, it would appear NOT to be the 145.800 -146.000MHz sub-band allocated for the amateur space service. Any verifiable input on this matter would be appreciated.

It was interesting to note that as propagation to RS-10 improved, so did e.m.e. capabilities. Doug Mallett G3HUL reports that during mid-January he heard echos of his own and other modestly powered stations coming back at strengths never heard before. "I was actually getting good readings on my Smeter" said Doug. "This is a very rare occurrence". Doug made good QSOs with IN3HER, K1FO, N4GJD, OK1KIR, UA1ZCL, UA9FAD and YV5ZZ.

#### OSCAR-10

The first AMSAT elliptical orbiter continues to perform well, and is on for use all the time. Being no longer under command control, its attitude cannot be re-angulated, hence signal paths can at times be poor when pointing is impaired. The attitude changes are as follows:

April 1990: A.Lat 28, A.Long. -11. July: A.Lat 17, A.Long -5. October: A.Lat. 5, A.Long. 2. January '91: A.Lat 353, A.Lon.9.

#### OSCAR-13

The current transponder schedule until at least February 21 is adjusted with a 210/0 attitude, and is:

Mode 'B' transponder on from MA 000 to MA 160.

Mode 'JL' transponder on from MA 160 to MA 190. Mode 'S' beacon only on from MA

190 to MA 192

Mode 'S' transponder on from MA 192 to MA 198.

Mode 'S' beacon again from MA 198 to MA 200. Mode 'B' transponder on again MA

200 to 256. Omni antennas on from MA 235 to

MA 075. The new schedule operative until May

9 will be Mode B from MA 0 to MA 165

Mode JL from MA 165 to MA 195 Mode JL & the S Mode beacon (only) from MA195 to MA 200

Mode B & S transponder mode from MA 200 to MA 205

Mode B from MA 205 to MA 256 (000) The omni-directional antennas will be deployed between MA 240 and MA 60. Remember that the Mode J uplink receiver suffers from desensitisation when the Mode S beacon is active

From February 21 to May 21 the transponders will be turned off from MA 20 to 90 due to solar eclipses lasting between 12 and 29 minutes, preventing the solar energy from maintaining battery charge. During this period, all Mode S MA 195 to MA 205 operations will be terminated.

Peter Gueziow DB2OS of AMSAT-OL, has had several reports of problems on mode 'J', evidenced as a sudden emergence of severe lack of sensitivity He explains that in mid January AMSAT-

LUSAT-OSCAR-19: Equations are in the form Y =  $\hat{A}$  x N<sup>2</sup> +  $\hat{B}$  x N + C where: N = Telemetry Count (00-FF). A, B, C = Equation coefficients. Y = Result (in specified Units). ADC Equations: Y = 0.00953 N. N = 104.94 V. a Hote I: The thermistor is located near the box centre adjacent to the LUSAT thermistor channel No. 5. \*\*e\*\* Note 2: The thermistor is located near the -X face of the box on the experiment baseplates.

HEX	Descripions	C:	Bı	A:	Units
		CCCCCCCC	ddddddddd	*******	uuuuu
0	Rx D DISC:	+9.802	-0.08779	0.200	kHz
1	Rx D S meter:	+0.000	+1.000	0.000	Count
2	Rx C DISC:	+8.429	-0.09102	0.000	kHz
3	Rx C S meter:	+0.000	+1.000	0.000	Count
4	Rx B DISC:	+9.291	-0.28317	0.000	kHz
5	Rx B S meter:	+0.000	+1,000	8.000	Count
6	Rx A DISC:	+9.752	-0.08310	0.000	kHz
7	Rx A S meter:	+0.000	+1.000	0.000	Count
é	Rx E/F DISC:	+10.110	-0.0B610	0.000	kHz
9	Rx E/F S meter		+1.000	0.000	Count
A	+5 Volt Bus:	+0.000		8.888	
			+0.0305		Volts
B	+5V Rx Current		+0.000250	0.000	Amps
	+2.5V VREF:	+0.000	+0.0108	0.000	Volts
D	0.5V BUS1	+0.000	+0.0391	0.000	Volts
E	IR Detector:	+0.000	+1.000	0.000	Count
F	LO Monitor I:	+8.000	+0.000037	0.000	Amps
0	+10V Bus:	+0.200	+0.0508	0.000	Volts
1	GASFET Bias I:	+0.000	+8.000026	9.000	Amps
2	Ground REF:	+0.000	+0.0100	0.000	Volts
3	+Z Array Vs	+0.000	+0.1023	0.000	Valts
4	Rx Temp:	+93.24	-0.5609	0.000	Deg.
5	+X (RX) Temps	+93.24	-0.5609	0.000	Deg.
6	Bat 1 V:	+1.7343	-0.0029740	0.000	Volts
7	Bat 2 V:	+1.7512	-0.0032113	0.000	Volts
8	Bat 3 V:	+1.7790	-0.0034038	0.000	Volts
9	Bat 4 V:	+1.7286	-0.0030036	0.000	Volts
A	Bat 5 V:	+1.8114	-0.8036960	0.000	Volts
Ð	Bat 6 VI	+1.7547	-0.0032712	0.000	Volts
C	Bat 7 V:	+1.7151	-0.0030739	0.000	Volts
D	Bat B Vs	+1.6846	-0.0028534	0.000	Volts
E	Array V:	+8.612	+0.06433	0.000	Volts
F	+5V Bus:	+2.035	+0.0312	0.000	Volts
0	+8.5V Bus	+5.614	+0.0184	0.000	Volts
21	+10V Bust	+7.650	+0.0250	0.000	Volte
2	BCR Set Points	+2.191	+1.0616	0.000	Count
3	BCR Load Curs	-0.0244	+0.00628	0.000	Amps
24	+8.5V Bus Curs	+0.00412	+0.00023	0.000	Amps
5	+5V Bus Cur:	+0.02461	+0.00438	0.000	Amps
6	+X Array Curs	-0.01614	+0.00232	0.000	Amps
7	-X Array Cur:	-0.01158	+0.00238	0.000	Amps
8	-Y Array Curi	+0.00278	+0.00206	0.000	Amps
9	+Y Array Curs	+0.00136	+0.00206	0.000	
A	-Z Array Curs	+0.00370			Amps
			+0.00209	0.000	Amps
Ð	+Z Array Curi	-0.00793	+0.00216	0.000	Amps
D	Ext Power Curs	-0.02000	+0.00250	0.000	Amps
E	BCR Input Curs	-0.00701	+0.00283	0.000	Amps Amps
E F	BCR Output Cur		+0.00344	0.000	Amps
	Bat 1 Temps	+93.24	-0.5609	0.000	Deg.
20	Bat 2 Temp:	+93.24	-0.5609	0.000	Deg.
1	Baseplt Temp:	+93.24	-0.5609	0.000	Deg.
2	PSK TX RF Outs	+0.1059	+0.00095	+0.0000834	Watts
3.	RC PSK TX Out:		+0.00135	+0.0000033	Watts
4	PSK TX HPA Tem		-0.5609	0.000	Deg.
5	+Y Array Temps		-0.5609	Ø. ØØØ	Deg.
6	RC PSK HPA Tem		-0.5609	0.000	Deg.
7	RC PSK BP Temp	+93.24	-8.5609	0.000	Deg.
8	+Z Array Temps	+93.24	-8.5689	6.988	Deg.
9	LU Bon Temp As	+93.24	-0.5609	0.000 *	Deg. I
8	LU Bon Temp Ds	497 74	-0.5609	8.000 **	Deg. (

DL decided to switch on the mode 5 MA units earlier, with only the beacon on during the 'JL' mode to enable 'S' mode users with small antennas to find the satellite. The transponder schedule was changed so that the mode 'S' beacon came on at MA 140. Unfortunately, wheneverthe 'S' mode is on, the mode 'J' 144MHz uplink receiver demonstrates dramatic desensitisation. Peter says This effect seems to be due to some spurious signals of the mode 'S' transponder. I recall that we had the same effect last year when the Mode 'S beacon was switched on during mode 'JL' operational transponder periods'

James Miller G3RUH informs us that a lunar eclipse is forecast for OSCAR-13 for 30 minutes from 2215UTC on March 26, and stations are not to use the satellite transponder at this time of depleted battery charging.

#### **Keplerian Elements**

The sets from Birger Lindholm includes the first ones for 1990. Do not forget to check your sidereal times given earlier. The latest microsat set follows as

a single set for the undefined 'Microsat-4' that may be temporarily used for all the cascade, as it is believed to be central to the stream.

Satellites.	Mean Microsats
International	
Designation	Yet to be confirmed.
Object Number	9-05-'N'
Epoch Year	90
Epoch Day	024.38180079
Inclination	98.7167
Right Ascension of	
Ascending Node	100.8503
Eccentricity	0.0012258
Argument of Perigee	210.658
Mean Anomaly	149.3875
Mean Motion	14,28756933
Acc., Decay rate or	
Drag Factor	0.00017243
Epoch Orbit Number	Rev 33
Beacon Frequencies	As given in text

They seem to give a reasonably good fit, but next month we shall need to give them separately, as they will have taken up discernible different pass times by

#### **Propagation**

Reports to Ron Ham Faraday

Greyfriars, Storrington, West Sussex RH20 4HE

#### Solar

Please remember readers, NEVER LOOK DIRECTLY AT THE SUN, WITH OR WITHOUT AN OPTICAL INSTRUMENT, BECAUSE IT CAN SERIOUSLY DAMAGE YOUR EYESIGHT. Experienced astronomers project the sun's image on to a screen and then pencil in the shape and positions of any sunspots that are present at the time. Before even doing this I suggest that you get some advice from your local astronomical society about the proper way to use a projection system. Their address should be available from your public library or by writing to the British Astronomical Association, Burlington House, Piccadilly, London WIV 9AG

While using the projection method, from locations in Edinburgh or Glasgow, Ron Livesey found 4 active areas on December 7, 11, 21 and 22; 6 on days 2, 25 and 28; 7 on the 4th and 26th and 8 on the 3rd. Cmdr Henry Hatfield (Sevenoaks), using his spectrohelioscope [a very specialised instrument], located 2 sunspot groups, 16 filaments and 11 quiescent prominences at 1233 on January 7, 1 group, 24 fils. and 11qps at 1126 on the 13th and 2 groups, 26 fils., 10qps and a medium sized semi-eruptive prominence on the sun's east limb at 1232 on the 24th. Ted Waring (Bristol) counted 18 sunspots on January 4 and 8.

The h.f. bands seemed upset around the 28th/29th of December, solar flares no doubt!" wrote John Woodcock (Basingstoke) and Ern Warwick (Plymouth) heard the background noise surging on 28MHz around midday on January 2, 6, 7 and 14. Steve Reader (Nuneaton) heard sudden large increases of noise at 50MHz around 1215 on January 19 and Henry Hatfield recorded bursts of solar noise at 136 and 1297MHz on the 20th. Unfortunately, overcast skies prevented him using spectrohelioscope to identify the source of the noise on the sun's disc. He also recorded large bursts of noise on 136MHz at 1146 and 1350 to 1455 on the 9th.

"The mean sunspot number for December 1989 was 165.1," wrote Neil Clarke GOCAS (Ferrybridge) who also supplied a graph, Fig. 1a, showing how the daily number of solar flux units ranged from around 225 at the beginning down to 165 in the middle and peaking at 285 toward the end of the month. No doubt that large rise on Neil's chart is due to the increasing number of sunspots shown in Figs. 5,6 and 7 drawn by Patrick Moore at his observatory in Selsey at 1115 on December 19, 0940 on the 24th and 1105 on the 26th respectively. Although his observations were hampered by cloud on January 2, 14, 17 and 21, he was able to see that large double, Fig. 8, at 1310 on the 22nd.

#### Auroral

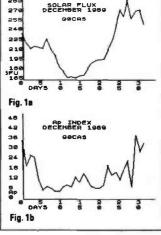
76

Ron Livesey, the auroral coordinator for the British Astronomical Association, received reports of aurora described as "raybundles" from observers in Cornwall overnighton December 1st, Denmark and West Ireland on the 4th, Mersey on the 17th, North Dakota on the 22nd and South Scotland on the 26th; "active, flaming

and flickering" from North Dakota, Mersey and North Scotland on the 1st, North Dakota on days 5, 24, 26, 30 and 31; "coronal structures, half sky" from Forres on the 17th and North Scotland on the 29th and "all-sky" from Inverness on the 29th

The auroral effect on terrestrial radio

signals was reported by **Tony Hopwood** (Worcester) on days 12, 16, 24, 29 and 30 and by **Doug Smillie** (Wishaw) on the 1st and 30th. Ern Warwick reports "weak aurora" on the signals from the German beacon DKOWCY at 1800 on January 5, and echos on 28MHz transmissions from the North American beacon WA4DJS on



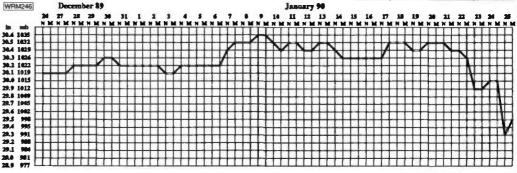


Fig. 2

			cem					_	•	_	_	_	_	_		nuar											-			
L7GQ	26	21	28	29	30	31	1	2	3	4	5	6	1	8	9		11	12	13	14	15	16	17	18	19	20	21	22	23	2
	v	v	v				v	v	v	v	v	v	v	v	v	X	v	X		v	v	v	v	v	v				v	
FOAAB	X	X	X	X	X	X	X	X	X	X	X	X	X	X	X	X	X	X	X	X	X	X	X	X	X	X	X	X	X	X
LOIGI	X	Х	X	Х	X	Х	Х	Х		Х		Х	X	Х	Х	Х	Х	Х	Х	Х	Х	Х	Х	Х	X	Х	Х	Х	Х	)
A2HB									X		Х																			
A3JA	X	Х	Х	Х	Х	Х	X	X	Х	X	X	Х	X	X	X	Х	X	X	X	X	Х	Х	Х	X	X	Х	Х	Х	X	)
A6RCM	X	Х	X	X	Х	Х	Х	Х	Х	Х	×	Х	X	Х	X	Х	Х	Х	Х	Х	X	Х		X	X		Х	Х	Х	)
A7PS						Х	Х	Х																						
/4M	Х	Х	Х	X	Х	X	X	X	Х	X	Х	Х	X	X	X	X	Х	Х	Х	Х	.X	X	X	Х	Х	X	Х	Х	Х	)
A30EM						Х	Х	X		X	Х		X	Х	X	Х	X													
A9UBX													Х																	
B4UPI	Х	Х		X		X	Х		X	Х	Х	Х	Х	X	X	Х	Х	X		X	Х	X	Х	X	X		Х	Х	Х	)
B6SVK																			X											
C4DPC	X	X	X	X	X	X	Х	X.	Х	Х	Х	X	Х	X	X	Х	Х	Х	X	Х	Y	X	X	X	X	Х				>
D4EC	x	X	Ŷ	x	x	X	x	X	X	X	X	Ŷ	X	X	Ŷ		,,	X	x	X	X	x	x	Ŷ	X	Ŷ	X	X		•
E2DI/B	X	X	Ŷ	Ŷ	Ŷ	^	x	x	x	Ŷ	Ŷ	Ŷ	X	X	X	X	X	x	x	x	Ŷ	Ŷ	Ŷ	X	â	X	Ŷ	x	Х	>
E5GY/B	â	â	^	^	^		â	â	â	â	â	Ç	â	^	^	^	^	^	â	Ŷ	^	^	^	^	â	â	^	^	^	1
	â	â		V	V	V	Ŷ	Ŷ	â	â	â	XXXX	â	Х	v	V	V	v			V	v	V	V	Ŷ					
F4MS	Ŷ	X		X	X	X	X	â	Ŷ	â	â	0	Ŷ	â	X	X	X	X	X	X	X	X	Ŷ	X	Ŷ	X	V	V	V	)
J4X/B	^	^		Α.	A	A	Α	A	^	Ÿ	^		^	^	A	^	^	^	Α.	X	X.	A	X	Α,	A	A	X	X	X	)
M4MY	v	v	v									X									v									
W7Y/B	X	X	X					Х	14			X									Х									
A5TEN	X	Х	X	X		Х	Х	14.0	Х	X		X	X	Х	X	Х	Х	X		X		X	X					X		
U1UG					X			X		Х	X	Х	Х		Х			Х	X	Х	Х	X	Х							
U4XI	X																													
X20/B	Х	X	X	Х	Х	X	Х	X	Х	Х	Χ.	Х	Х	Х	Х	Х	Х	Х	Х	X	X	Х	Χ.	Х	Х	Х	X	X	X	)
8KHE	Х																													
A4CK												Х																		
KOEG	X	Х			Х			Х	Х		X				X		Х	X					X							
H2TEN	X	X	X	Х	X	Х	X	X	X	X	X	XX	X	X	X	Х	X	X	X	Х	X	X	X	X	X	X	X	X	X	)
Y2AMI	X	X	X	X	x	X	X	X	X	X	X	X	X	X	X	,,	^.	•		^	x	X	X	X	x	^	**	^	•	)
Y2GOB	^	^	^		Ŷ	x	^	^	^	Ŷ	X	x	^	//	^						^	^	^	^	^					•
K5TEN	Х	Y	Х	X	Ŷ	x	Х	v	Х	X	x	x	Х	Х	Х	Х	Х	Х	Х				Х	Х	V		X			
E1MUF	^	^	^	^	^	^	^	^	^	^	^	^	^	^	^	^	^	^	0				^	^	^		^			
E2HOT	v	V	V	v	v	v	v	v	X	V	X	V	v	X	X	Х	Х	X	â	X	Х	X	Х	X	Х	X			Х	)
	X	X	X	X	X	X	X	X	â	X	â	X	X	â	^		^	^	^	^	^	^	^	^	^	^			^	-
E3TEN		X	X		Α.		A		^		^		٥	^		X				v		v		v	v					
E6YF	X		Х	X		X		Х		X	.,	Х	X							X		X		X	X					
K2RSY	X			X	X				X	Х	X		X	X		X	X	X	X	X	X	Х	Х		Х	X				
K5WI													X			Х	X			X	X					X				
K6RWA														X		X	X	Х		X		Х	X		Х	X				
S6TEN																										X				
VA4DJS	X		X	Х	X	Х	Х	Х	Х	X	X	X	X	X	X	X	X	X	Х	Х	Х	X	X	X	X	X	X		X	)
VB4JHS																										X				
/C8E	X	X	Х	Х	X	Х	Х	X	Х	X	Х	X	X	X	X	X	X	X	Х		Х	X	X	X	X	X	X	Х	X	)
V3VD	X	X	X	X	X	X	X	X	X	X	X	X	X	X	X	X	X	X	X	X	X	X	X	X	X	X	X	X	X	>
V7JPI/B	X	X			•	•		x	-	X		X			-				x	x	X				X	Ŷ				-
V8FKL/4						X	X	•											•	,	•				•					
V8UR/B	X	X	Х			^	^	Х	X	Х	X	X	Х	Х			Х	Х			Х	Х	X		Х	Х				
V8UT/B	^	^	^					^	^	^	^	^	â	^			^	^			^	^	^		^	^				
V9UXO	Y	Y	Y	v	v	·¥	Y	v	¥	Y	Y	Y	x	X	Y	Y	Y	Y	Y	v	Y	Y	Y	Y	Y	V	Х	X	Y	
	X	X	X	Ŷ	Ŷ	X	X	X	X	X	X	X	÷		X	X	X	Ÿ	X	Ŷ	Ŷ	Ÿ	X	X	X	X	^	^	Ŷ	?
02KHP	X			X	X	X	X	X	٥	X	X	X	X	X	X	X		X	X	X	X	X	X	X	X	X	V	v	X	)
D8HF	X	Х	X	X	X	X	Х	Х	X	X	X	X	X	Х	X.	X	Х	X	Х	X	X	X	Š	X	X		X	X	X	)
L2MHF																							X							
S1LA_	X	X		X	Х	X	Х	Х		Х	Х	Х	Х	X	X	Х	Х	X	Х	Х	Х	X	Х	Х	X	Х	Х			
S5VHF	X	X	X	X	Х	X	Х	X	X	X	X	X		X	X	X	X	X							X					
S6PW	Х	X	X	X	Х	Х	Х	Х	Х	Х	Х	Х	Х	Х	Х	Х	Х	X	X X	X	X	X	X	X	X	Х	X	X	X	×
21ANB	Х	X	Х	Х	X	Х	X	Х	X	X	Х	Х	X	X	X	X	Х	Х	X.	Х	X	X	X	X	X	X	X	X	X	×
N3ZHK	X	X			X		X	X	X	X		Х	X	Х		X	Х	X					X		X		Х			
									X		Х	X	X	X	Х		X	X	Х		Х	X	X		X		X		Х	×

## ICOM

## Count on us!

## IC-725 Budget HF



- General Coverage Receiver
- 105dB Dynamic Range
- 100W Output

- DDS System
- 26 Memories
- Scanning
- CI-V Computer Control
- Semi Break-in

The new ICOM IC-725 budget H.F has been produced due to the demand for a simple, high specification transceiver. Despite the limited features, compared to more expensive equipment this set retains a superior level of technical performance necessary to operate on the H.F. bands today.

Additional features include Noise Blanker, Pre-amp, Attenuator, AGC and RIT. The DDS Sytem (Direct Digital Synthesizer) ensures fast Tx/Rx switching times, ideal for Data Communications. An A.T.U. controller is built

into the IC-725 for use with the AH-3 H.F. Automatic Antenna Tuner for mobile or base station operation.

Accessory options available are the PS-55 20A P.S.U., AH-3 Auto Antenna Tuner, UI-7 AM Tx. FM Tx/Rx Unit, FL-100 500Hz CW Filter, FL-101 250Hz CW Narrow Filter and SP-7 External Loudspeaker.

For more information on the IC-725 budget H.F. and other ICOM amateur equipment contact your nearest authorised ICOM dealer or phone us

#### Icom (UK) Ltd.

Dept PW, Sea Street, Herne Bay, Kent CT6 8LD. Tel: 0227 363859. 24 Hour.

Helpline: Telephone us free-of-charge on 0800 521145, Mon-Fri 09.00-13.00 and 14.00-17.30. This service is strictly for obtaining information about or ordering from equipment. We regret this cannot be used by dealers or for repair enquiries and parts orders, thank you.

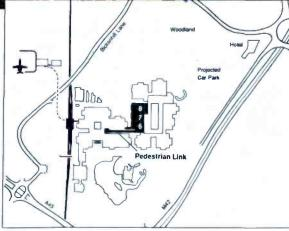
Datapost: Despatch on same day whenever possible.

Access & Barclaycard: Telephone orders taken by our mail order dept, instant credit & interest-free H.P.

## NATIONAL CONVENTION AND AND EXHIBITION

Saturday 21 April — Sunday 22 April
HALL 7, NATIONAL EXHIBITION CENTRE, BIRMINGHAM





With over 100 stands, free parking and easy access, this is the **premier** amateur radio event of the year. Full facilities are available for disabled visitors and an extensive lecture programme is offered.

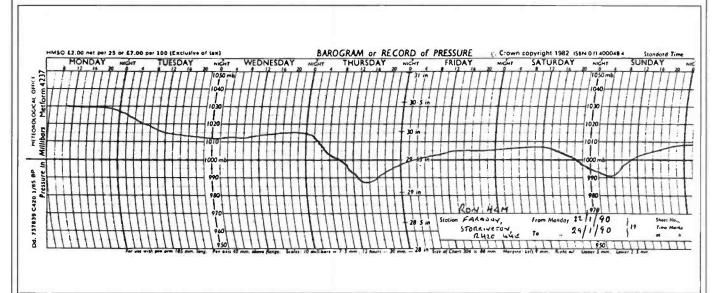
Opening times: Saturday 21st April, 10 till 6 Sunday 22nd April, 10 till 5

Talk-in on 2 metres, \$22

Entry fee — £2

TRADE ENQUIRIES WELCOME

TEL 0277 225563 office hours



WRM227

Fig. 4

the 18th and 19th and from a 'G' and two stations in the USSR on the 20th.

#### Magnetic

The various magnetometers used by Tony Hopwood, Karl Lewis (Saltash), Ron Livesey, David Pettitt (Cartisle) and Doug Smillie between them recorded storm conditions at some time on December 1. 2, 3, 4, 5, 10, 12, 22, 24, 26, 27, 29, 30 and 31 and the computer print out, Fig.1b, showing the Ap index for the month was kindly supplied by Neil Clarke.

#### Sporadic-E and F2

Simon Hamer (New Radnor) received television signals from Australia (46.25MHz) and China (49.75MHz) during an 'F2' opening at 0900 on December 12 and, later in the day at 1700, logged pictures, via Sporadic-E, from Albania, Austria, Czechoslovakia, Hungary, Italy, Poland, Portugal, Scandinavia, Spain, the USSR and Yugoslavia in Band I and several East European f.m. broadcast stations between 66 and 73MHz.

#### **Meteor Scatter**

Simon Hamer identified "pings" of pictures in Band I, via meteor trail reflection, from Czechoslovakia on December 15, Denmark on the 17th, Finland on the 27th and then added Germany, Ireland, Italy, Norway, Poland and Sweden on January 3 at the peak of the Quadrantids meteor shower. In addition he logged "pings" from the Danish f.m. broadcast transmitters at Rangstrup on the 3rd and Naestved on the 5th, and Steve Reader heard several 'pings' of signal from an unidentifiable station on 50MHz at 1225 on the 19th.

The Editor, Rob Mannion G3XFD found both long and short skip on 28MHz during the early evening of January 15 when, at 1730, he worked the Editor of the American radio magazine QST, heard both sides of a QSO between stations in Scotland and the USA, worked into Italy and listened for a while to an amateur in Sweden.

Although the background noise was very quiet, Rob noted rapid fading on some signals.

#### **Propagation Beacons**

First of all my thanks to Mark Appleby G4XII (Scarborough), Chris van den Berg (The Hague), Henry Hatfield, John Levesley GOHJL (Bransgore), Greg Lovelock G3III (Shipston-on-Stour), Ted Owen (Maldon), Fred Pallant G3RNM (Storrington), Ted Waring and Ern Warwickfortheirdetailed 28MHz beacon logs from which I compiled the chart in

Mark Appleby heard the 15W beacon DA4CK on 28.240MHz at 1530 on January 6, Greg Lovelock copied "CQ DE EA7PS BCN 1W GP QTH LAT 3638N LONG 15W PSE QSL" (28.202MHz) on January 2, KA30EM/BCON MEADVILLE P (28.205MHz) on January 7, "KA6SVK BCN 15W" (28.280MHz) on January 13, "KE5GY/BCN FIVE WATTS VERTICAL ARLINGTON TEXAS PSE QSL 73" (28.201MHz) on December 22 and Ern Warwick reports that PY2GOB and ZS1LA have been transmitting on 28.221 MHz and 28.275MHz since October 10 and January 4 respectively and copied "VVV DE KA9UBX/BCN WEST BEND, WI. 2 WATTS VERT" on 28.224MHz at 1510 on the 7th. Ern also logged signals, almost daily from the beacons in Brazil (PY2AMI) and Italy (IK6BAK) on 24.931 and 24.915MHz respectively, OH2B, ZS6DN/B and 4X6TU/ B on 14.100MHz and DK0WCY on 10.144MHz. Among those he heard less frequently between December 31 and January 20 were JA2IGY, KH60/B and 4U1UN/B on 14.100MHz.

#### Tropospheric

The slightly rounded atmospheric pressure readings for this period, Fig. 2, were taken at noon and midnight from the Short and Mason barograph installed atmy home in Sussex. Apart from January 23, the pressure remained above 30.0in (1015mb), often higher between 30.4in (1029mb) and 30.6in (1036mb), from December 26 to January 24 when it suddenly fell from 30.0in at midnight on the 24th to 29.2in (988mb) around 1500 on






Fig.7 the 25th, Fig. 4, as the ferocious storm with hurricane force winds crossed the British Isles causing so much damage and loss of life. It began rising again at 1600 reaching 29.5in (998mb) by midnight. The pressure change for the second, thankfully less severe, storm is traced between 1600 on the 27th and 0800 on the

Simon Hamer found conditions good for DX on January 4 when he logged f.m. broadcast signals from the Benelux countries and Eire and pictures from Belgium, France and Holland in the u.h.f. band and I logged several co-channel "warbles" and at least 7 foreign voices in Band II at 1025 on the 19th, and BBC Radios Bristol and WM and a Belgian station all around 95.5MHz at 0845 on the




Fig. 6



Fig. 8

#### 934MHz

"The usual Christmas morning greetings net was enjoyed by a considerable number of stations over flat conditions," wrote Terry Wyatt UK-845 from Walton on Thames. The high atmospheric pressure in early January, which peaked at 1032mb (30.5in) on the 8th, meant contacts for Terry between his home in Surrey and stations in Wokingham (Berks), Watford (Herts) and a mobile at Brighton in Sussex.

FOR THE VERY LATEST IN WHAT'S HAPPENING IN THE WORLO OF AMATEUR RADIO. CALL WIRELESS-LINE ON (0898) 654632 Calls charged at 38p per minute pask 25p per minute off-pask.

#### **Broadcast Round-up**

Reports to Peter Shaw

With dramatic events continuing in the East, short wave radio once again proves how useful it is as a primary source of information. A clandestine station called 'Azadlyk' or Freedom sprang up in mid-January in Azerbaijan, and was even reported by the Soviet news agency Tass. It seems that the station operated on frequencies used by the Mayak second programme from Moscow, assuring it of large audiences.

Meanwhile, an independent radio station has started in Lithuania. Called M1 (standing for music, and the first independent station in the Soviet Union), it is run by just four people, and can be heard within a 150km radius of Vilnius. Equipment for the station was provided by the West German station SDR, the Ritter Sport confectionery firm and the German social democrats.

Few people doubt that Germany will be reunified in the very near future and it is very interesting to speculate what will happen to international broadcasting then. Currently, there are three international broadcasters in East and West Germany - Radio Berlin International, Deutsche Welle and Deutschlandfunk. The latter two emanate from smart, modern facilities in the city of Cologne, with high power transmitters in Germany and at overseas relay bases, whilst RBI has the benefit of being located in what will undoubtedly be the new capital of Germany, but with outdated studios and transmitters. As with the rest of East German industry and commerce, much capital will need to be injected into RBI in order to bring it up to the standards currently enjoyed by its Western counterparts. And what will the new station be called. DW Berlin perhaps?

We have reported on closer ties between Poland and broadcasters overseas, and now concrete evidence of this is provided by an agreement between Polish radio's first programme and the voice of America, whereby several VoA programmes are to be rebroadcast on Polish Radio, including VoA News in English and Polish at 2348 for ten minutes every day, a press review programme on Mondays at 1125, a Top Ten pop music programme at 1410 on Saturdays and American Polonia Speaking at 0945 on the fourth Tuesday of the month. Polish Radio's

first programme is carried on 225kHz, long

The Voice of Nigeria is reported to be about to reactivate its 500kW transmitters in order to bring the station to international standard. Priority for the rejuvenated station will be an African audience, with languages spoken on the continent the prime focus, including English and French. The station has been operating with reduced facilities for some years, with just one of its five 500kW senders operating at half power. The Voice of Nigeria also has one 300kW and two 100kW senders.

The Swedish Riksdag or Parliament has authorised the installation of three new h.f. transmitters for Radio Sweden to replace the ageing equipment at Hoerby and Karlsborg. The new transmitters may be ready by 1994, which reprieves the station from premature closure at the end of 1994 since the current transmitters contain pcbs in oil and it will be forbidden to use such equipment in Sweden from the beginning of 1995.

In Switzerland, the long running saga of new transmitting sites for Swiss Radio International seems to have hit another snag. the Swiss authorities intend to build four transmitters north of Lausanne near Mount Jorat, but local residents in the western Swiss Canton of Vaud are to submit a petition to the Swiss Communications Minister.

#### **European Stations**

All times UTC (=GMT)

The current schedule for Radio Sofia, in Bulgaria, includes English transmissions : 0400-0500 on 9.70 & 7.115MHz

0730-0800 on 17.825, 15.160 & 11.720MHz

1530-1630 on 15.37, 11.84 & 11.735MHz 1830-1930 on 15.37, 11.84 & 11.735MHz 1930-2000 on 9.70, 7.155 & 6.07MHz 2130-2200 on 9.70, 7.155 & 6.07MHz 2230-2330 on 11.68 & 9.70MHz

In the Soviet Union, Radio Moscow has introduced two new 30 minute broadcasts in Romanian at 1230 and 1400 on 9.795, 7.38

and 4.895MHz increasing the total output from 35 to 42 hours each week in Romanian.

Estonian Radio has started a new service for seamen and has asked for reception reports from around the world using the frequency of 5.925MHz on Sundays alternately in Estonian and Russian from 0700. Listeners are invited to telephone the studio whilst the programme is on the air on 43-44-91. An address, together with telex, FAX, and telephone numbers were given:

Estonian Radio , Lomonosova 21, Tallinn 200001, USSR, Telex 173-271, FAX 43-41-72 and telephones 43-44-24 and 43-43-39.

Radio Station Peace and Progress seems to have stopped Indonesian language transmissions which until January were heard on Tuesdays and Wednesdays. Instead, Radio Moscow's Indonesian language programmes have been extended to 60 minutes in line with transmissions during the rest of the week.

#### Middle Eastern and African Stations

Iran is currently transmitting English: 1130-1225 on 11.79, 9.685, 9.61 & 52MHz

1930-2030 on 11.865, 9.022 & 6.03MHz Israel has English broadcasts:

0000-0030, 0100-0125, 0200-0225 on 11.605, 9.93 & 9.435MHz

0500-0515 on 17.63, 15.485, 11.655, 11.588 & 9.435 MHz

1100-1130 on 21.78, 17.59, 17.578, 17.575, 15.65, 15.485 & 11.585MHz.

1800-1815 on 11.655 & 11.585MHz 2000-2030 on 17.63, 15.64, 15.485, 13.75, 11.605 & 9.435MHz

2230-2300 on 15.615, 13.75, 11.605, 9.93 & 9.435MHz.

The Voice of Israel has easy Hebrew lessons daily at 1830 for 20 minutes on 11.655 and 11.585MHz.

If you are looking for some obscure languages, Israel might be the station to tune into; on Tuesday and Thursday at 1330, 21.79 and 17.575MHz beamed to the Middle East

carry Temanite, whilst on Sunday and Wednesday at 1445 for ten minutes, Tat may be heard on 21.79, 17.685, 17.575, 17.64 and 15.485MHz beamed to Europe and the Americas.

Radio RSA has moved its early evening English broadcast from 1800 to 1900 and changed frequency to 17.765 and 15.23MHz.

Radio Omdurman has moved just 10kHz up to 11.635MHz, in parallel with 9.54MHz between 0330 and 2100.

#### Asian and Pacific Stations.

Radio Afghanistan has started to use the channel of 4.975MHz for its first programme, in parallel with the long established frequency of 4.74MHz. The new frequency may have replaced 3.965MHz which has carried the first programme for some time.

Meanwhile, English services from Radio Afghanistan to Europe seem to have been increased from 30 to 60 minutes daily. Transmissions are now at 1830 until 1930 on 6.02, 7.215 and 9.635MHz.

Radio Bangladesh has English transmissions to Europe:

0800-0830 & 1230-1300 on 11.705 & 15.195MHz.

1815-1900 on 15.255 & 11.705MHz.

Bengali to Europe follows the evening English broadcast at 1915 until 2000 on the same channels.

English news broadcast by the Bhutan Broadcasting Service has been heard on nominal 5.025MHz (actually noted on 5.023MHz) at 1415, with sign-off at 1500. Taiwan's Voice of Free China which has

Taiwan's Voice of Free China which has transmitters in the Republic and uses facilities of WYFR in Florida, broadcasts in English at 2200 for 60 minutes daily on 15.37, 11.805 and 9.8525MHz.

Standard Chinese from VoFC to Europe may be heard at 1900 on 17.845, 15.44 and 15.37, and at 2200 on 11.86, 9.765 and 9.51MHz with both transmissions lasting for 60 minutes.

The Voice of Vietnam has returned to its 12MHz channel for most of its broadcasts, including English at 1600 (to Africa), 1800, 1900, 2030 and 2330 when 12.02 and 9.84MHz are used for the 30 minute transmissions.

News this month of progress on the amateur television repeater scene.

First of all, the Emley Moor repeater, south of Leeds in Yorkshire. On the problem front GB3ET has suffered a loss of signal to the south-east. Ken G8VDP first reported the problem and then set off up the tower to investigate the problem. Everything in the turret room was found to be functioning well, but a look at the antenna itself soon revealed the problem. The antenna is mounted on a YTV mast on the north east of the tower and points east into what was the clear, but the tower has now grown a new dish on the east of our TX antenna and this dish completely obscures any r.f. to the south-east. At present they are not sure how they are going to fix this problem but you can rest assured that they will find a fix - "We have come too far to lose all our south-east viewers", says Trevor G8CJS.

The transmitter has been changed for a free running Solent unit on loan from G6LIC, which is proving to be more stable than the Wood & Douglas TVT 1240 used

### Back-Scatter

#### ATV

Reports to Andy Emmerson G8PTH 71 Falcutt Way Northampton NN2|8PH|

before, so they have invested in a crystallocked version. This is now being completed by Clive G8EQZ and will shortly go into service. Ant Products (Derek Simpson) has now almost finished the new receive antena which is the same design as the transmit antenna and this will go into service in due course.

The loaned satellite receiver is still in service but again Clive G8EQZ is looking into a better one, so until then users will have to put up with the low deviation in repeat mode. Flushed with success at now being able to radiate colour signals from the new transmitter, Trevor has rebuilt the logic so that eight different test patterns are now being radiated. The pages rotate in sequence and include News, Coming Events and a very large ET caption for the hard of viewing. Page 8 has a very large K and is only displayed when someone has accessed the repeater and dropped out. The K is maintained for about 10 seconds, so it is possible to get back from TXto RX in the most antiquated of stations

and see proof of having got in. The 10 seconds is interruptible by any other in coming signal, and so does not hold up QSOs. On the finance front they have had one or two further donations, one from G6RIL who will shortly be seen on the repeater with a Wood & Douglas RX and Solent TX and SC1040 p.a. Producing software and e.p.r.o.m.s takes up a lot of time but generates some income for the repeater, so it must be worthwhile! One of the prominent features of the BATCs convention at Harlaxton in May is the Bring and Buy stall, which this year will be managed and run by GB3ET. This will mean a lot of work for the group but they get to keep the commission charges so it will swell funds.

On the organisation front a committee has been formed, and the meetings are held monthly at Wooly Edge Services on the M1 (northbound). If you are interested please get in touch with either Barry or Trevor. Barry G6LIC can be reached on (0924) 822605 and Trevor G8CJS can be reached on (0532) 670115.

#### **New Proposals**

Several schemes for new television repeaters are in the offing. These include GB3TN at Fakenham, GB3TT at Bolsover, GB3DV 'somewhere in Dorset' (all these are 24cm) and GB3XT (10GHz) near Burton-on-Trent. I have contacts for the last two, in case you'd like to offer assistance or support. For the Dorset repeater you should get in touch with Les G0FAJ, 29 Overlands Road, Wyke Regis, Weymouth, Dorset. Bob Platts G80ZP is your man for GB3XT, and he is at 8 Station Road, Rolleston on Dove, Burton-on-Trent, Staffs DE13 9AA.

In addition, the Rugby TV repeater is set to move from Barby to a higher spot near Coventry. There was a scheme for a TV repeater covering Oxford and the Vale of Aylesbury but that seems to have gone quiet lately. But if you know different ...

#### Repeater Roster

Just to keep you up-to-date, here is a list of TV repeaters already on the air, compiled from the RSGB's Repeater Report. The format is repeater callsign, channel, location, the callsign of the person to contact for further information (see callbook) and status in January 1990.

GB3AF RTZ Durham G1FBY tempor fair.

GB3CT RTZ Crawley G4ZPP operational.

GB3GV	RT2	near Leicester	GOCND	low power.
<b>GB3HV</b>	RT3	High Wycomba	G4CRJ	operational.
G83NV	RT2	Nottingham	GSYKC	operational.
GB3PV	RT2	Cembridge.	G4MDC	temp off eir.
GB3RT	RT2	near Rugby	G6IQM	operational.
GB3TG	10G	Milton Keynes	G4NJU	licenced.
<b>GB3TV</b>	RT2	Dunstable		
		_		

 GB3UD
 RT2
 Stoke-on-Trem
 G8KUZ
 operational.

 GB3UT
 RT1
 Bath
 G8CPF
 AM TV

 GB3VI
 RT1
 Hastings
 G4BCD
 AM, opperational.

GB3ZZ RT2 Bristol GeVPG operational. All these use f.m., except GB3UT and GB3VI. I'd welcome news from any of these groups, also any updates and additions.

#### Andy's Soapbox

The more I look at the way amateur television is going, the more I see repeaters as the future. I am not convinced they are entirely for the best, but they certainly promote activity and encourage newcomers to the hobby, people who may be unable or unwilling to set up a more elaborate station for Simplex contacts. Pressure on the lower u.h.f. bands is bound to increase, almost inevitably from the packet radio people, who have given amateur radio a 'hightech' image and a degree of street credibility that it was lacking for a while.

I won't bore you with my views on packet except to say that I think it is killing off 'real radio' and causing very real QRM to our video mode. We should seek to reach an accommodation with the PR brigade and learn to live together, and not ignore the situation.

But changing technology will inevitably determine the way our hobby moves, regardless of what other modes do, and I am convinced we shall all be moving to 10GHz soon. Even five years ago that sounded like arrant rubbish: you needed a degree in microwave technology and a G3 callsign to work Xband, and even then you could only make it work with a monster dish on a warsurplus tripod from some mountain-top in north Yorkshire or Wales. Now it's all different: there are small dishes, surplus satellite TV receivers at silly low prices and Solfan heads for £5. You'll be able to put together a complete station for well under£100 and some kind soul will put up a TV repeater on a tower block in nearly every major town. These repeaters will be linked on 2.3GHz and by tapping out a few touch-tone digits on a keypad mike, you'll be able to hook yourself through to another TV repeater 120km away or more. Too bad that your QSO partner is not monitoring currently, but some things never change in amateur radio. Am I right or am I right? Drop me a line and express your own point of view!

#### **Good (quality) News**

Are you an ATV junkie? Do you flick through the ATV literature voraciously and still want more after that? Well, how about an off-beat idea? Join another repeater group! (Severnside Group members stop reading now ...)

I say this because I am continually impressed by the quality and quantity in P5, the newsletter of the Severnside ATV Group, and it seems a crime that most ATVers don't get to see it! Recent issues have included an excellent series on video editing, books reviews, how to get the best out of a Solent transmitter and a low-cost DTMF (touch-tone) encoder. You get an extremely worthy 10-page effort every quarter and by subscribing you are also supporting the work of the repeater group. For details send an s.a.e. to Shaun O'Sullivan G8VPG, 15 Witney Close, Saltford, Bristol BS18 3DX. Don't forgetthe group sells admirable antennas, pre-amps and f.m. TV transmitters for 24cm: again, an s.a.e. to G8VPG will bring you details.

#### Sign-off

Once more that's another session over. Please continue to send in your comments, reports and letters ready for the next article. Thanks.

## Wanna Swap!

Have many valves. Would exchange for complete copy of Wireless World Radio Valve Data seventh edition by Illife Books of 1961-4. Also wanted a comprehensive CV to civilian valve conversion book. R Southall. Tel: (0526) 20520.

Have Yaesu FRG-7000, 0.25-30MHz receiver in very good condition. Would exchange for a v.h.f. receiver or scanner. Paul Forrester. Tel: (0946) 823797.

Have Eddystone 840 receiver, as new, no screwdrivers or soldering iron near it, plus Telequipment Lab scope with workshop manual, also JVC stereo keyboard KB300B. Would exchange for Airmec C864 or old gramophone. L Conway. Tel: 01-594 7840.

Have Icom and Pye v.h.f. and u.h.f. equipment, looking for T1154 and WWII indicator units No 6, 62, 162, 184, etc., w.h.y? E. Green G4EZM. Tel: Blackpool 47176.

Have AVO Model 8 Mk 3 multimeter. Would exchange for Datong D70 Morse tutor. Dave MacLiver. Tel: Ayr 520925.

Have an American model handie 144MHz portable and 7.2V 600mAH battery pack complete with speaker mic. Would exchange for a video camera. Paul Daly, Tel: 01-961 6627.

Have Trio TS-510. Would exchange for a 144MHz multi-mode or dual band mobile rig. Would also consider other options. Dave McLachlan, 71 Ellfield Court, Northampton NN3 4LS or leave a message on @GB7AAA for G1BGF.

Have Collins R351 (430MHz) receiver, BC1000 (WS31), Commodore Pet computer; components from post WWII era including tens of valves, coils on ceramic formers, h.d. transformers. Would exchange for any of: TX12, a.t.u. matching unit TX12, B47, R216 or Pye Westminster. P Webra G7FXO. Tel: Swanage 425805 evenings.

Have R206. Would exchange for FRT-7700 a.t.u., FRV-7700 v.h.f. convertor and matching speaker. Cash adjusyment available. Keith Heselton, 3 Upavon Court, Penhill, Swindon, Wilts SN2 5HD.

Have Philips 4307 7in reel-to-reel recorder, or Eddystone 740 RX. Would exchange for Eddystone EA12 or 888A amateur only receiver. R. Kay G3NSW. Tel: Manchester 759 7084.

Have 26in Telefusion (similar to Telfunken FE709) in good condition and working order. It has v.h.f. and u.h.f. tuning with scales and full circuit diagram. I could deliver in the Warrington area. Would exchange for computer equipment, w.h.y? D. Bisset. Tel: Warrington 62410.

Have PRO 2009 v.h.f./u.h.f. base scanner and manual. Would exchange for an Era Microreader or Sony ICF or similar receiver, or w.h.y? D. Simpson, 42 Wareham way, Crook, Co. Durham DI15 ONG.

Have DX40U and VF1U. Would exchange for anything v.h.f./u.h.f. or ATV. Tony Williams , 26 Aston Avenue, Winsford, Cheshire CW7 2HX.

Have Racal RA218 s.s.b. adapter. Would exchange for accessories, w.h.y?, for the RA17. M. Swan, Tel: Norwich 622290.

Have sailing dingy, an easy to handle catamaran, with 7m glass fibre hulls and marine ply decking. Complete with aluminium mast, stainless steel rigging, red sails and a towing trailer to a value of £550. Would exchange for a 430MHz multi-mode transceiver and accessories to similar value, or h.f. transceiver with full receive coverage of 1-30MHz. Would also consider 50MHz or 70MHz transceiver of similar value. M. Overton. Tel: 091-388 5936 evenings or weekends.

Send your swaps to our editorial offices in Poole. No traders... we do check. The prepaid rate for classified advertisements is 42 pence per word (minimum 12 words), box number 60p extra. Semi-display setting £13.90 per single column centimetre (minimum 2.5cm). Please add 15% VAT to the total. All cheques, postal orders etc., to be made payable to Practical Wireless. Treasury notes should always be sent by registered post. Advertisements, together with remittance should be sent to the Classified Advertisement Dept., Practical Wireless, Enefco House, The Quay, Poole, Dorset BH15 1PP, Telephone (0202) 676033.

Whilst prices of goods shown in advertisements are correct at the time of going to press, readers are advised to check with the advertiser both prices and availability of goods before ordering from non-current issues of the magazine

VISA

#### Receivers

B.F.O. KITS, resolves single-side band on almost any radio, £11.95. Also Steepletone FM/A(R/MW £9.95. CORRIGAN RADIOWATCH, 7 York Street, Ayr KA8 8AR.

G3LLL FOR ICOM & YAESU CW Filters FT101ZD, FT902, FT707, FT102 £40 P.P. - Valves & Mod kits FT101MK1-E, PX commission sales. HOLDINGS AMA-TEUR ELECTRONICS,45 Johnston Street, Blackburn BB2 1EF. (0254) 59595.

YAESU FRG 8800 with FRT770 and FRA770 active antenna. All in purpose built, self contained, drop front cabinet. Regret sale but room desparately needed! £500. Tel: (0953) 860229.

RECEIVERS EX-M.O.D. 1-20MHz with lead and manual £60.00, oscilloscopes EX-M.O.D. double beam with lead and manual £50.00, A 41 VHF PXRH back-pack sets £50.00, Bradley Electronic Multimeters £45.00, new Larkspur Morse Keys £12.00. All prices include P&P. Tel: Wolverhampton 20315.

#### Valves

#### **VALVES for Audio, Industry** Receiving & Transmitting

Rare and obsolete types a speciality! Special prices for wholesale quantities. Orders from Gvt. Depts., PLCs, overseas etc. welcome. Also CRT, IC, Klystrons, Magnetrons,

Also CH1, IC, Riystrons, Magnetrons,
Transistors, USA valves etc.
RETAIL: Minimum order £20:
ECC81 £1.50, ECC82 Brimar £1.50, ECC83 £0.95,
ECC83 £0.95, ECC83 £0.95, ECC83 £0.95,
ECC83 £0.90, 4CX350A Eimac £100.00,
4CX1000A Eimac £425, 6JS6C £10.95, 6KD6 £12.50,
GL6GC G.E. £9.50.
Please add 15% VAT £1.15 P&P.
Phone or Fax for immediate quote. Discounts for quantity.
Phone (0403)210729 Fax (0403) 40214. Min order £20.
Viae and Access accepted

Visa and Access accepted BILLINGTON VALVES
39 Highlands Rd, Horsham, Sussex RH13 5LS
(callers by appt only)
Office hours mon-fri 9am-5.30pm

#### Service Sheets

#### ACCESS **TECHNICAL INFORMATION SERVICES (PW)** MASTERCARD

**EUROCARD** TERCARD 76 Church St., Larkhell, Lanarkehire ML9 1HE EUI
Immediate quotes - Phone 0698 884585 Mon-Fri 9-5, 0698 883334 any other time
IMMEDIATE DESPATCH OF ALL Phone Orders by ACCESS, VISA etc. or to Listed Custom

WORLD'S LARGEST COLLECTION OF SERVICE MANUALS ... from £3.50 to £50 ... Most unobtainable elsewhere Every issued FULL SIZE ERVICE SHEET in stock; CTV's or Combinations £3.50/Singles £2.50; Plus :SAE LSAE for any Quotation, plus huge FREE Catalogue, STREE Review, Pricelists, etc.

For £3 ... Comprehensive Sercie Manuals & Sheets Catalogues PLUS 1989 Chassis Guide & £4 Vouchers Publication of \$10 May 100 May 100

TECHNICAL MANUALS, AR88, CR100, R210, HR0, £4 each Circuits only 150 pence, plus LSAE, lists thousands. BENTLEY, 27 De Vere Gardens, Ilford, Essex IG1 3EB. Phone 01-554 6631.

SERVICE MANUALS

SERVICE MANUALS

Available for most Video Recorders, Colour & Mono
Tast Equipment, Amateur Radio,
Available Systems, Available for most Video Recorders, Colour & Mono Televisions, Cameras, Test Equipment, Amateur Radio, Vintage Valve Wireless, Any Audio, Music Systems, Computers, Kitchen Appliances etc.

Equipment from the 1930's to the present and beyond.

Over 100 000 models stocked, originals and photostats FREE catalogue Repair and Data Guides with all orders.

AURITRON TECHNICAL SERVICES (PW), 8 CHERRY TREE ROAD, CHINNOR, DXDN, DX9 4QY Tel: (0844) 51694 Fax: (0844) 52554

#### **Antennas**

TRAPS FOR D.I.Y. Tribander beams and Anti-T.V.I. Trap-Dipoles. Aerial D.I.Y. Bits, Baluns, Data: 28p SAE. Aerial Guide £1. G2DYM, Uplowman, Devon, EX16 7PH (03989) 215

#### Kits

MICROTRANSMITTER, VHF/FM, 14 x 28mm, free microphone, £4.50. VOX, 9-12V, £7.99. Bleeper transmitter, VHF, £7.99. SAE list kits, built units, plans. ACE 99 Greenheath, Hednesford, Staffs. (05438) 71902

#### Components

#### QUARTZ CRYSTALS and FILTERS

Large numbers of standard frequencies in stock for amateur, CB, proffessional and industrial applications: Stock crystals £5.50 each (inc. VAT and UK post). Any frequency or type made-to-order from £6.50.

**GOLLEDGE ELECTRONICS** Merriott, Somerset, TA16 5NS Tel: (0460) 73718

#### Wanted

WANTED VALVES ESP. KT66, KT88, PX4, PX25, Klystrons, Magnetrons, Transistors, I.C.s, Plugs, Sockets. If possible send written list - we reply same day. Cash waiting. BILLINGTON VALVES, 39 Highlands Road, Horsham RH13 5LS. Callers please phone for appointment. Tel. (0403) 210729. Fax: (0403) 40214. Telex: 87271.

SURPLUS ELECTRONICS COMPONENTS, test gear, computers amateur, bought for cash, (0425) 274274.

CAN ANYONE BUILD FOR ME, "49m car radio s.w. converter\*, Jan. 90 issue. Tel: Jim Morton (0602) 841446.

934MHz HAND HELD RADIO (Transceiver), Good price paid for good unit, Ring (0892) 863651 (Kent). Thankvou.

ORDER FORM PLEASE WRIT	TE IN BLOCK (	CAPITALS		
Please insert this advertisement in the next available I enclose Cheque/P.O. for £(42p per wo (Cheques and Postal Orders should be made payable to Practical Wi	rd, please add 15% VAT			op of page.
	CATEGORY HE	ADING		***************************************
			A STREET SEED	
Name				
Address				
	Annual de la constante de la c			

#### For Sale

QSL CARDS. Individual and personal designs. In 1/2/3 colours. A new-service from K CARDS. Send SAE for details to 289 Church Street, Blackpool FY5 3HJ.

R. F. BYRNE QSL DESIGN! from £5. S.A.S.E. for details: G6MEN P.O. Box 32 Shrewabury SY1 1ZZ.

ELECTRONIC KEYER - PEK1. Built and tested PCB Module. Only £22 (inclusive). For full specification send SAE to PROELECTRON, 35.Cromwell Road, Cheltenham, GL52 5DN.

TRANSCEIVER VOX circuit. Simply connect between microphone and transceiver. Send s.a.e. for details (state make/model of transceiver). PROELECTRON, 35 Cromwell Road, Cheltenham, GL52 5DN.

ROBOT 400 SSTV TX/RX £300. Also ROBOT 800 SSTV, CW, ASCII, RTTY terminal £200. Both perfect. Ring Dave 021-552 7560.

250 RADIO, ELECTRONICS AND TV FOR SALE. Elector, Everyday Electronics, Practical Wireless, Television, Wireless World, Popular Communications (USA) and others. £1.50 per journal including postage. Send s.a.e. stating journals wanted. Immediate reply. C.B. BOYILL, 12 Gorselands Close, Dartnell Park, WEST BYFLEET, Surrey KT14 6PU.



Fully variable.
Operates from 240V A.C.

£42 Incl. VAT -Post £2.

#### RADIO COMPONENT SPECIALISTS

337 Whitehorse Road, Craydon SURREY, U.K.
Tal: 01-684 1665
List, Large S.A.E. Delivery 7 days Callers Welcome Closed Wednesday

VALVES FROM 1939-1969 UK and USA s.a.e. for list. All cheap, no VAT. A. BIKKER "Bradgate", 9a Tudor Hill, Sutton Coldfield, West Midlands B73 6BD.

TWO HANDHELD SCANNERS Tandy Realistic PRO30 £80. Tandy Realistic PRO34 + mains charger Ni-cad batteries £150. Both receive aircraft and many other services, owners manual supplied. Send correspondence to Practical Wireless, PO Box 19. Enefco House, The Quay, Poole Dorset BH15 1PP.

AH Cupplies

#### Computer Soft/w & Hard/w

### ATARI ST New for the Atari ST comupters MORSE DECODER

Now you can use your Atari ST to decode morse "OFF AIR"!! Incoming morse is decoded and displayed on the screen, and may also be saved to disc or sent to your printer. The program is self tracking. An interface to the RS232 port is required, and can be supplied ready built with connectors fitted.

PROGRAM, INTERFACE & C. W. FILTER WITH A. G. C. .. £35.00

#### J.B.P. ELECTRONICS LTD.

Unit 45, Meadowmill Estate, Kidderminster DY10 1HH
Tel: (0562)753893

COMMODOR COMPUTERS (+4, C16, 64, 128). "MICROCOM" cw/rtty tx/rx with superb Morse tutor. "TURBO LOG" ultimate high speed station log. "MICROCOM INTERFACE" ready built. S.A.E. to:-Moray Micro Computing, Enzie Slackhead, Buckie, Moray, AB5 2BR. (Tel. 0542 7384).

IBM/COMPATIBLE SHAREWARE CATALOGUE, 7000 + files, wordprocessors, spreadsheets, communications, Ham & games. Send £1.50 or 2 disks & return postage. AKSHAREWARE, 54 Sheldrake Road, Christchurch, Dorset BH23 4BP.

#### PC SOFTWARE BY G4BMK

RTTY: £15, AMTOR: £30, AMTOR+RTTY: £40, SPLIT SCREEN, SCREEN COLOURS SELECTABLE, FAST SYNCHRONIZING, SUPERB AUTO-PRINT, CLOCK, DISC LOGGING, FILE SEND MODE, PRINTING ETC. USE WITH ANY T.U. SUCH AS ST5, OR OUR OWN: £68 AM7911 MODEM CHIP - SPECIAL PRICE - £11. DRAGON 32/64 AND CBM 64/128 - PLEASE ENQUIRE.

GROSVENOR SOFTWARE (PW), 2 BEACON CLOSE, SEAFORD, E. SUSSEX BN25 2JZ. TEL: (0323) 893378

PK-232 Advanced Electronic Applications Inc. data terminal unit. £175 o.n.o. 3 1/2\* disc PC-PAKRATT & PC-FAX software also available. Phone Mike on (0572) 812447.

#### INDEX TO ADVERTISERS

AH Supplies
Birkett, J
CPL       48         Cambridge Kits       48         Centre Of England Rally       37         Cirkit       36         Colomor       48
Datong
ERA
Garex10, 36
Henry's Audio51 Howes, CM Communications 47
ICS Electronics
Lake Electronics60 Langrex Supplies12

Lee Electronics42	
Magnum Rally	
Nevada Communications2 Norbeck Rally73	
RN Electronics       38         RSGB       78         RST Valves       12         Radio Shack       88         Randam Electronics       73         RAS Nottingham       73         Raycom       26, 27         Revco Electronics       51	
SRW Communications       73         SSC       73         Siskin       31         South Midlands Communications       Cover ii, 6, 7, 8, 87         Spectrum Communications       38         Stephens James       12	
Tandy	
Ward Reg & Co38 Waters & Stanton68,69	

#### Educational

COURSE FOR CITY & GUILDS, Radio Amateurs Examination. Passthis importent examination and obtain your licence, with an RRC Home Study Course. For details of this and other courses GCSE, Career and professional examinations, etc.) write or phone: THE RAPID RESULTS COLLEGE, Dept. JX31, Tuition House, London SW19 4DS. Tel. 01-947 7272 (9am-5pm) or use our 24hr Recordacall Service: 01-946 1102 quoting JX31.

**ELECTRONICS WORKSHOP** Repairs, rebuilds, modifications, advice. Specialists in valve equipment. See also PAYL School. Green G1NAK Chylean, Tintagel, Cornwall. (0840) 212262.

R.A.E. PAY AS YOU LEARN Correspondence. £2 Per lesson includes tuition. See also Electronics Workshop. Green C. Eng., M.I.E.E. Chylean, Tintagel, Cornwall. (0840) 212262

#### Veteran & Vintage

THE VINTAGE WIRELESS BOOK LISTING. Published regularly containing 100s of out of print, old and collectable wireless and T.V. books, magazines etc. Send two first class stamps for next copy or £1.50 for next 4 issues. WANTED, Pre-1960 wireless books, magazines, catalogues, any printed material or ephemra relating to wireless. CHEVET BOOKS, 157 Dickson Road, Blackpool, Lancashire FY1 2EU. Tel: (0253) 751858.

FOR VALVES, SERVICE DATA, AMPLIFIERS AND RADIOS, Try The Vintage Wireless Co., first. Send for free information package. 1990 Catalogue available April £4.00.Cossham Street, Mangotsfield, Bristol BS17 3EN. Tel; 0272 565472.

FOR SALE Radio Valves and service sheets. 4 Stainecross Avenue, Huddersfield. (0484) 651408.

#### Miscellaneous

C2VF LOOP ANTENNAS COMPLETE WITH ATU FOR H.F. HAM RADIO BAND TRANSMISSION (SWR One to One 40, 15 and 10 and One Point Five to One 80 and 70) AND SWL's, AND LONG AND MEDIUM WAVE BANDS FOR BL's. LOOPS 21 inches square or transgle. No special skills required. Circuits, Parts Lists with sources of supply assembly/data. HIGH FRQUENCY LOOP 90 to 10 Metres 55. LONG WAVE MEDIUM WAVE LOOP 100 to 10 Metres FOR THE 8CB AND SWL ES. HORT WAVE ATU FOR LOOP 100 LONG WIRE ANTENNA 64. SHORT WAVE ATU FOR LOOP CON LONG WIRE ANTENNA 64. SHORT WAVE ATU FOR LOOP OR LONG WIRE ANTENNA 64. SHORT WAVE ALOOP WITH PROPAULY CONTROL OF COMPLETE AND FOR COVER 100 PM (100 PM). THE SHORT WAVE AND FOR COVER 100 PM (100 PM). MIT SHORT WAVE AND FOR COVER 100 PM. MIT SHORT WAVE

**HEATHKIT U.K.** Spares and Service Centre. Cedar Electronics Unit 12, Station Drive, Bredon, Tewkesbury, Glos. Tel: (0684) 73127.

#### RADIO BOOKS FREE CATALOGUE

LARGE RANGE OF BOOKS COVERING SHORT WAVE LISTENING, AERONAUTICAL, MARITIME, AMATEUR, UTILITY STATIONS ETC.

INTERBOOKS P490, 8 ABBOT STREET, PERTH PH2 0EB. TEL: (0738) 30707

T	HE SCIEN	TIFIC WIR	E COMPA	NY
811	Forest Roa	d, London E1	7. Tel: 01-531	1568
	ENAME	LLED COP	PER WIRE	
SWG	1 lb	8oz	4oz	2oz
8 to 34	3.63	2.09	1.10	0.88
35 to 39	3.82	2.31	1.27	0.93
40 to 43	6.00	3.20	2.25	1.61
44 to 47	8.67	5.80	3.49	2.75
48	15.96	9.58	6.38	3.69
	SILVER P	LATED CO	PPER WIR	E
14 to 30	10.10	5.20	2.93	1.97
	TINN	ED COPPE	R WIRE	
14 to 30	3.97	2.41	1.39	0.94
Fluxcore				***
Solder	5.90	3.25	1.82	0.94
Post free, p	lease add VA	AT @ 15%. Or	ders under £3	.00 add 50r
			resistance wir	
		r enquiries w		

CALL MARCIA BROGAN ON 0202 676033 FOR ALL YOUR ADVERTISING QUERIES



### BOOKSERVICE

The books listed have been selected as being of special interest to our readers.

They are supplied from our editorial address direct to your door. Some titles are overseas in origin.



665524

#### HOW TO ORDER POST AND PACKING; add 75p for one book, £1 for two or more books, orders over £25 post and packing

VISA



665524

free, (overseas readers add £1.50 for one book, £2.50 for two or more for surface mail postage) and send a postal order, cheque or international money with your order (quoting book titles and quantities) to PW Publishing Limited, FREEPOST, Enerco House, The Quay, Poole, Dorset BH15 1PP. Please make your cheques payable to Practical Wireless, payment by Access, Mastercard, Eurocard or Visa also accepted on telephone orders to Poole (0202) 665524. Books are normally despatched by return of post but please allow 28 days for delivery. Prices correct at time of going to press. Please note: all payments must be made in Sterling.

\* A recent addition to our Book Service. O/P = Out of print, O/S = Out of stock.

#### RADIO

#### AIR & METEO CODE MANUAL 10th Edition

Joerg Klingenfuss

Detailed descriptions of the World Meteorological Organisation Global Telecommunication System operating FAX and RTTY meteo stations, and its message format with decoding examples. Also detailed description of the Aeronautical Fixed Telecommunication Network amongst others. 289 pages £14.00

BETTER RADIO/TV RECEPTION

A. Nallawalla, A. T. Cushen and B. D. Clark

An Australian book giving guidance and advice to listeners seeking reliable reception of distant radio stations, and to DX listening hobbyists. 134 pages. £9.95

BETTER SHORTWAVE RECEPTION (USA) W. S. Orr W6SAI and S. D. Cowan W2LX

Receivers, antennas, propagation, DX listening techniqués for the short waves and v.h.f. 158 pages. £5.50

PASSPORT TO WORLD BAND RADIO 1990

This book gives you the information to explore and enjoy the world of broadcast band listening. It includes features on different international radio stations, receiver reviews and advice as well as the hours and languages of broadcast stations by frequency. 398 pages. £12.95

**SCANNERS (Third Edition)** Peter Rouse GU1DKD

Aguide for users of scanning receivers, covering hardware, antennas, accessories, frequency allocations and operating prodedures. 245 pages. £7.95

SCANNERS 2 Peter Rouse GU1DKD

The companion to Scanners, this provides even more information on the use of the v.h.f. and u.h.f. communications band and gives constructional details for accessories to improve the performance of scanning equipment. 216 pages. £9.95

SHORT WAVE RADIO LISTENERS' HANDBOOK Arthur Miller

In easy-to-read and non-technical language, the author guides the reader through the mysteries of amateur, broadcast and CB transmissions. 207 pages. O/P

RADIOTELETYPE CODE MANUAL 10th Edition

Joerg Klingenfus

This book gives detailed descriptions of the characteristics of telegraph transmission on short waves, with all commercial modulation types including voice frequency telegraphy and comprehensive information on all RTTY systems and c.w. alphabets, 96 pages, £8,00

THE SATELLITE EXPERIMENTER'S HANDBOOK

A guide to understanding and using amateur radio, weather and TV broadcast satellites. 207 pages. £7.50

1934 OFFICIAL SHORT WAVE RADIO MANUAL Edited by Hugo Gernsback

A fascinating reprint from a bygone age with a directory of all 1934 s.w. receivers, servicing information, constructional projects, circuits and ideas on building vintage sets with modern parts. 260 pages. £9.95

HIGH POWER WIRELESS EQUIPMENT Articles from Practical Electricity 1910-11 Edited by Henry Walter Young

A reprint of interesting practical articles from the early days of radio. 99 pages. £6.85

#### **BEGINNERS**

AN INTRODUCTION TO RADIO DXING (BP91)

How to find a particular station, country or type of broadcast

and to receive it as cleerly as possible.
112 pages. £1.95

#### **BEGINNER'S GUIDE TO RADIO**

9th Edition Gordon J. King

Radio signals, transmitters, receivers, antennas, components, valves and semiconductors, CB and amateur radio are all dealt with here. 266 pages. £6.95

#### **ELECTRONICS SIMPLIFIED - CRYSTAL SET** CONSTRUCTION (BP92)

F. A. Wilson

Especially written for those who wish to take part in basic radio building. All the sets in the book are old designs updated with modern components. 72 pages. £1.75

#### QUESTIONS & ANSWERS RADIO

Eugene Trundle

Basics of electrical theory, radio and semiconductors, ceivers, amateur and CB radio, and test equipment. 110 pages, O/P

THE SIMPLE ELECTRONICS CIRCUIT AND COMPONENTS Book One (BP62)

The aim of this book is to provide an in-expensive but comprehensive introduction to modern electronics 209 pages, £3.50

#### <u>TELEVISION</u>

#### AN INTRODUCTION TO SATELLITE TELEVISION (BP195)

F. A. Wilson

Answers all kinds of questions about satellite television. For the beginner thinking about hiring or purchasing a satellite TV system there are details to help you along. For the engineer there are technical details including calculations, formulae and tables. 104 pages. £5.95

#### A TV-DXERS HANDBOOK (BP176)

Information on transmission standards, propagation, receivers including multi-standard, colour, satellites, antennas, photography, station identification, interference etc. Revised and updated 1986. 87 pages. £5.95

#### **GUIDE TO WORLD-WIDE TELEVISION TEST CARDS Edition 3**

Keith Hamer & Garry Smith

Completely revised and expanded, this is a handy reference book for the DXTV enthusiast. Over 200 photographs of Test Cards, logos, etc., world wide. 60pages. £4.95

#### SATELLITE TELEVISION INSTALLATION GUIDE 2nd Edition

John Breeds

A practical guide to satellite television. Detailed guidlines on installing and aligning dishes based on practical experience. 56pages. **211.95** 

#### THEORY

#### COMMUNICATION (BP89) Elements of Electronics Book 5

Fundamentals of line, microwave, submarine, satellite, digital multiplex, radio and telegraphy systems are covered without the more complicated theory or mathematics. 256 pages. £2.95

#### FILTER HANDBOOK A practical design guide by Stefan Niewiedomski

A practical book, describing the design process as applied to filters of all types, includes practical examples and BASIC programs. 195 pages. £25.00

#### FROM ATOMS TO AMPERES

F.A.Wilson

Explains in simple terms the absolute fundamentals behind electricity and electronics. 244 pages. £3.50

#### LEVEL II RADIO & ELECTRONICS THEORY Ian Ridpath ZL1BCG

A sequel to Amateur Radio & Electronics Study Course, covers advanced theory to a level for most technician courses. The handwritten format aims to make the student feel these are his own notes. 169 pages. £6.70

#### PRACTICAL ELECTRONICS CALCULATIONS AND FORMULAE (BP53)

E A Wilson

This has been written as a workshop manual for the electronics enthusiast. There is a strong practical bias and higher mathematics have been evoided where possible. 249 pages. £3.95

#### SOLID STATE DESIGN FOR THE RADIO AMATEUR Wes Hayward W7ZOI and Doug DeMaw W1FB

Back in print by popular demand! A revised and corrected edition of this useful reference book covering all aspects of solid-state design. 256 pages £10.95

#### The ARRL ELECTRONICS DATA BOOK Doug DeMaw W1FB

Back by popular demand, completely revised and expanded, this is a handy reference book for the r.f. designer, technician, amateur and experimenter. 260pages.

#### LISTENING GUIDES

#### AIR BAND RADIO HANDBOOK

David J. Smith

Listen to conversations between aircraft and ground control. The author, an air traffic controller, explains more about this listening hobby. 174 pages. O/P

#### AIR TRAFFIC CONTROL

David Adair

A guide to air traffic control with maps, drawings and photographs explaining how aircraft are guided through crowded airspace. 176 pages. £6.99

#### DIAL SEARCH 5th Edition 1988/89

George Wilcox
The listener's check list and guide to European broadcasting. Covers m.w., l.w., v.h.f. and s.w., including two special maps. 46 pages. £3.25

#### FLIGHT ROUTINGS 1989

Identifies the flights of airlines, schedule, charter, cargo and mail, to and from the UK and Eire and overflights between Europe and America. 104 pages. O/P

#### GUIDE TO BROADCASTING STATIONS 20th Edition 1989/90

Philip Darrington

Frequency and station data, receivers, antennas, Latin American DXing, reporting, computers in radio, etc. 240 pages. £9.95

#### **GUIDE TO FACSIMILE STATIONS 9th Edition** Joerg Klingenfuss This manual is the basic reference book for everyone

interested in FAX. Frequency, callsign, name of the station, ITU country/geographical symbol, technical parameters of the emission are all listed. All frequencies have been measured to the nearest 100Hz. 318 pages £12.00

#### **GUIDE TO FORMER UTILITY TRANSMISSIONS** 3rd Edition

Joera Klingenfuss

Built on continuous monitoring of the radio spectrum from the sixties until the recent past. A useful summary of former activities of utility stations providing information in the classification and identification of radio signals. 126 pages. £8.00

#### **GUIDE TO UTILITY STATIONS**

8th Edition

#### Joera Klingenfuss

This book covers the complete short wave range from 3 to 30MHz plus the adjacent frequency bands from 0 to 150kHz and from 1.6 to 3MHz. It includes details on all types of utility stations including FAX and RTTY. There are 15802 entries in the frequency list and 3123 in the alphabetical callsion list plus press services and meteorological stations. 502 pages. £19.00

#### HE OCEANIC AIRBAND COMMUNICATIONS 3rd Edition

Aircraft channels by frequency and band, main ground radio stations, European R/T networks, North Atlantic control frequencies. 29 pages. £3.50

#### INTERNATIONAL RADIO STATIONS GUIDE (BP255) Revised and updated in 1988, this book shows the site,

country, frequency/wavelength and power of stations in Europe, the Near East and N. Africa, North and Latin America and the Caribbean, plus short wave stations worldwide. 128 pages. £4.95

#### MARINE UK RADIO FREQUENCY GUIDE

A complete guide to the UK s.w. and v.h.f. marine radio networks. Useful information, frequency listings and the World Marina Coastal Phone Stations. 62pages. £4.95

#### NEWNES SHORT WAVE LISTENING HAND BOOK Joe Pritchard G1UQW

A technical guide for all short wava listenars. Covers construction and use of sets for the s.w.l. who wants to explore the bands up to 30MHz. 288pages. £12.95

#### THE COMPLETE VHF/UHF FREQUENCY GUIDE Updated 1988

This book gives details of frequencies from 26-2250MHz with no gaps and who uses what. Recently updated, there are chapters on equipment requirements as well as antennas, etc. 88 pages. £5.95

#### THE INTERNATIONAL VHF FM GUIDE 7th Edition

Julian Baidwin G3UHK and Kris Partridge G8AUU The latest edition of this useful book gives concise details of repeaters and beacons worldwide plus coverage map and further information on UK repeaters, 70 pages, £2.85

#### THE POCKET GUIDE TO RTTY AND FAX STATIONS

A handy reference book listing RTTY and FAX stations, together with modes and other essential information. The listing is in ascending frequency order, from 1.6 to 27.1MHz. 46 pages £2.95

#### SHORT WAVE LISTENERS CONFIDENTIAL FREQUENCY LIST

Covering the services and transmission modes that can be heard on the bands between 1.635 and 29.7MHz. £7.95

#### VHF/UHF AIRBAND FREQUENCY GUIDE (Updated)

A complete guide to the airband frequencies including how to receive the signals, the frequencies and services, VOLMET and much more about the interesting subject of airband radio. 74 pages. £5.95

#### WORLD RADIO TV HANDBOOK 1990

Country-by-country listings of long, medium and short wave broadcast and TV stations. Receiver test reports. English language broadcasts. The s.w.i.'s "bible". 576 pages. £18.99

#### <u>INTERFERENCE</u>

#### INTERFERENCE HANDBOOK (USA) William R. Nelson WA6FQG

How to locate and cure r.f.i. for radio amateurs, CBers and TV and stereo owners. 253 pages. £6.75

#### RADIO FREQUENCY INTERFERENCE (USA)

What causes r.f.i? Are all r.f.i. problems difficult, expensive and time-consuming to cure? These questions and many more are answered in this book. 84 pages. 24.30

#### AMATEUR RADIO

#### AMATEUR RADIO CALL BOOK (RSGB) Winter 88/89 Edition

Now incorporates a 48-page section of useful information for amateur radio enthusiasts. 310 pages. £7.00

#### AMATEUR RADIO OPERATING MANUAL (RSGB)

A mine of information on just about every aspect of amateur operating. International callsign series holders, prefix lists, DXCC countries list, etc. 204 pages. 26.16

#### AMATEUR RADIO SATELLITES the first 25 years Arthur C. Gee G2UK

This souvenir publication mainly a pictorial account of the pattern of developments which have occurred over the last 25 years. 34 pages. £2.25

#### AN INTRODUCTION TO AMATEUR RADIO (BP257) I.D.POOLE

This book gives the newcomer a comprehensive and easy to understand guide through amateur radio. Topics include operating procedures, jargon, propagation and setting up a station. 150 pages. £3.50

#### HINTS AND KINKS FOR THE RADIO AMATEUR

Edited by Charles L. Hutchinson and David Newkirk A collection of practical ideas gleaned from the pages of QST magazine. 152pages. £4.95

#### **HOW TO PASS THE RADIO AMATEURS**

EXAMINATION (RSGB)
Clive Smith G4FZH and George Benbow G3HB

The background to multiple choice exams and how to study for them with sample RAE papers for practice plus maths revision. 88 pages. £5.65

#### PASSPORT TO AMATEUR RADIO Peprinted from PW 1981-1982

The famous series by GW3JGA, used by thousands of successful RAE candidates in their studies. Plus other useful articles for RAE students. 96 pages. £1.50

#### PRACTICAL IDEAS FOR RADIO AMATEURS lan Poole G3YWX

Offers a wealth of hints, tips and general practical advice for all transmitting amateurs and short wave listeners. 128 pages £5.95

#### QUESTIONS & ANSWERS AMATEUR RADIO F. C. Judd G2BCX

What is amateur radio? The Radio Amateurs' Exam and Licence. Technology, equipment, antennas, operating procedures and codes. 122 pages. £3.95

#### RADIO AMATEUR'S GUIDE TO RADIO WAVE PROPAGATION (HF Bands)

F. C. Judd G2BCX

The how and why of the mechanism and variations of propagation in the h.f. bands. 144 pages. £8.95

#### THE 1990 ARRL HANDBOOK FOR THE RADIO

This is the 66th adition of this very useful hardback reference book. Updated throughout it has several new sections covering oscilloscopes, spectrum analysers, digital frequency synthesis, phase-noise measurement and new constructional projects.
1200 pages £15.95

#### THE ARRL OPERATING MANUAL

Another very useful book from the ARRL. Although writen for the American radio amateur, this book will also be of use and interest to the UK amateur. 684 pages £12.95

#### THE ARRL SATELLITE ANTHOLOGY

The best from the Amateur Satellite News column and articles out of 31 issues of QST have been gathered together in this book. The latest information on OSCARs 9 through 13 as well asd the RS satellites is included. Operation on Phase 3 satellites (OSCAR 10 and 13) is covered in detail. 97 pages £4.95

#### THE COMPLETE DX'ER

**Bob Locher W9KNI** 

Now back in print, this book covers equipment and operating chniques for the DX chaser, from beginner to advanced. 187 pages **£7.95** 

#### THE RAE MANUAL (RSGB)

G.L.Benbow G3HB

The latest edition of the standard aid to studying for the Radio Amateurs' Examination. Updated to cover the latest revisions to the syllabus.

132 pages £5.65

38 pages. £2.95

#### THE RADIO AMATEUR'S DX GUIDE (USA) 15th Edition

The guide contains information not easily obtained elsewhere and is intended as an aid and quick reference for all radio amateurs interested in DX.

#### THE RADIO AMATEUR'S QUESTIONS & ANSWER REFERENCE MANUAL

3rd Edition R. E. G. Petri G8CCJ

This book has been compiled especially for students of the City and Guilds of London Institute RAE. It is structured with carefully selected multiple choice questions, to progress with any recognised course of instruction, although is is not intended as a text book. 258 pages. O/P

#### VHF HANDBOOK FOR RADIO AMATEURS (USA) H. S. Brier W9EGQ & W. I. Orr W6SAI

VHF/UHF propagation, including moonbounce and satellites, equipment and antennas. 335 pages. **£7.95.** 

#### VHF/UHF MANUAL (RSGB)

G. R. Jessop G6JP

Theory and practice of amateur radio reception and transmission, between 30MHz and 24GHz. 520 pages. £8.94

#### MAPS IARU LOCATOR MAP OF EUROPE DARC

This multi-coloured, plastics laminated, map of Europe shows the AIRU ("Maidenhead") Locator System. Indispensible for the v.h.f. and u.h.f. DXer. 692 x 872mm.

#### RADIO AMATEUR'S MAPOFNORTH AMERICA (USA)

Shows radio amateur prefix boundaries, continental boundaries and zone boundaries. 760 x 636mm. £2.50

#### RADIO AMATEUR'S PREFIX MAP OF THE WORLD (IISA)

Showing prefixes and countries, plus listings by order of country and of prefix. 1014 x 711mm. £2.95

#### RADIO AMATEUR'S WORLD ATLAS (USA)

Seventeen pages of maps, including the world-polar projection. Also includes the table of allocation of international callsign series. £3.50

#### DATA REFERENCE

#### DIGITAL IC EQUIVALENTS AND PIN CONNECTIONS (BP140)

A Michael

Equivalents and pin connections of a popular selection of European, American and Japanese digital i.c.s. 256 pages. £5.95.

#### INTERNATIONAL DIODE EQUIVALENTS GUIDE (BP108)

A. Michaels

Possible substitutes for a large selection of many different types of semiconductor diodes. 144 pages. £2.25.

#### INTERNATIONAL TRANSISTOR EQUIVALENTS GUIDE (BP85)

A. Michaels

Possible substitutes for a popular selection of European, American and Japanese transistors, 320 pages, £3.50

#### LINEAR IC EQUIVALENTS AND PIN CONNECTIONS (BP141) A. Michaels

Equivalents and pin connections of a popular selection of European, American and Japanese linear i.c.s. 320 pages. O/P

#### NEWNES AUDIO & HI-FI ENGINEER'S POCKET BOOK Vivian Capel

This is a concise collection of practical and relevant data for anyone working on sound systems. The topics covered include microphones, gramaphones, CDs to name a few. 190 pages, Hardback £9.95

#### NEWNES COMPUTER ENGINEER'S POCKET BOOK

This is an invaluable compendium of facts, figures, circuits and data and is indispensable to the designer, student, service engineer and all those interested in computer and microprocessor systems. 203 pages. Hardback £8.95

#### **NEWNES ELECTRONICS POCKET BOOK**

5th Edition

Presenting all aspects of electronics in a readable and largely non-mathematical form for both the enthusiast and the professional engineer. 315 pages, Hardback £8.95

#### **NEWNES RADIO AMATEUR AND LISTENER'S** POCKET BOOK

Steve Money G3FZX
This book is a collection of useful and intriguing data for the traditional and modern radio amateur as well as the short wave listener. Topics such as AMTOR, packet radio, SSTV, computer communications, airband and maritime communications are all covered. 160 pages. Hardback £8.95

#### **NEWNES RADIO AND ELECTRONICS ENGINEER'S** POCKET BOOK 17th Edition

Useful data covering math, abbreviations, codes, symbols, frequency bands/allocations, UK broadcasting stations, semi-conductors, components, etc. 201 pages. Hardback £6.95

#### NEWNES TELEVISION AND VIDEO ENGINEER'S POCKET BOOK

Eugene Trundle

This is a valuable reference source for practitioners in "entertainment" electronic equipment. It covers TV "entertainment" electronic equipment. It covers TV reception from v.h.f. to s.h.f. display tubes, colour camera technology, video recorder and video disc equipment, video text and hi-fi sound. 323 pages, Hardback £9.95

#### POWER SELECTOR GUIDE (BP235)

J. C. J. Van de Ven

This guide has the information on all kinds of power devices in useful categories (other than the usual alpha numeric sort) such as voltage and power properties making selection of replacements easier. 160 pages. £4.95

#### RSGB RADIO DATA REFERENCE BOOK

G. R. Jessop G6JP

The 5th Edition of an essential book for the radio amateur's or experimenter's workbench. 244 pages, Hardback O/P

#### SEMICONDUCTOR DATA BOOK

Characteristics of some 10000 transistors, f.e.t.s, u.j.t.s, diodes, rectifiers, triacs and s.c.r.s. 175 pages. £9.95

#### TRANSISTOR SELECTOR GUIDE (BP234)

J. C. J. Van de Ven

This guide has the information on all kinds of transistors in useful categories (other than the usual alpha numeric sort) such as voltage and power properties making seletion of replacements easier. 192 pages. £4.95

#### FAULT FINDING ARE THE VOLTAGES CORRECT? Reprinted from PW 1982-1983

How to use a multimeter to fault-find on electronic and radio equipment, from simple resistive dividers through circuits using diodes, transistors, i.c.s and valves.

44 pages. £1.50

#### GETTING THE MOST FROM YOUR MULTIMETER (BP239)

R. A. Penfold

This book is primarily aimed at beginners. It covers both analogue and digital multimeters and their respective limitations. All kinds of testing is explained too. No previous knowledge is required or assumed. 102 pages. £2.95

#### MORE ADVANCED USES OF THE MULTIMETER **BP265**

R.A. Penfold

This book is primarliy intended as a follow-up to BP239, Getting the most from your Multimeter. By using the techniques described in this book you can test and analyse the performance of a range of components with just a multimeter (plus a very few inexpensive components in some cases). The simple add-ons described extend the capabilites of a multimeter to make it even more useful. 85 pages £2.95

#### OSCILLOSCOPES, HOW TO USE THEM, HOW THEY

lan Hickman

This book describes oscilloscopes ranging from basic to advanced models and the accessories to go with them. 133

#### PRACTICAL HANDBOOK OF VALVE RADIO REPAIR

Ches E. Miller

The definite work on repairing and restoring valved broadcast receivers dating from the 1930s to the 60s. Appendices giving intermediate frequencies, valve characteristic data and base connections.
230 pages. Hardback £20.00

#### SERVICING RADIO, HI-FI AND TV EQUIPMENT Gordon J. King A very practical book looking at semiconductor

characteristics, d.c. and signal tests, fault-finding technique for audio, video, r.f. and oscillator stages and their application to transistor radios and hi-fi. 205 pages. £10.95

#### TRANSISTOR RADIO FAULT FINDING CHART (BP70)

Used properly, should enable most common faults to be traced reasonably quickly. Selecting the appropriate fault description at the head of the chart, the reader is led through a sequence of suggested checks until the fault is cleared. 635 x 455mm (approx) £0.95

#### CONSTRUCTION

#### HOW TO DESIGN AND MAKE YOUR OWN P.C.B.s (BP121)

R. A. Penfold

Designing or copying printed circuit board designs from magazines, including photographic methods. 80 pages. £2.50

#### INTRODUCING ORP

Collected articles from PW 1983-1985

An introduction to low-power transmission, including constructional details of designs by Rev. George Dobbs G3RJV for transmitters and transceivers from Top Band to 14MHz, and test equipment by Tony Smith G4FAI. 64 pages. £1.50

#### MORE ADVANCED POWER SUPPLY PROJECTS (BP192)

R. A. Penfold

The practical and theoretical aspects of the circuits are covered in some detail. Topics include switched mode power supplies, precision regulators, dual tracking regulators and computer controlled power supplies, etc. 92 pages. £2.95

#### POWER SUPPLY PROJECTS (BP76) R. A. Penfold

This book gives a number of power supply designs including simple unstabilised types, fixed voltage regulated types and variable voltage stabilised designs. 91 pages. £2.50

#### PRACTICAL POWER SUPPLIES Collected articles from PW 1978-1985

Characteristics of batteries, transformers, rectifiers, fuses and heatinks, plus designs for a variety of mainsdriven power supplies, including the PW "Marchwood" giving a fully stabilised and protected 12V 30A d.c. 48 pages. £1.25

#### **QRP NOTEBOOK**

Doug DeMaw W1FB

This book deals with the building and operating of a successful QRP station. Lots of advice is given by the author who has spent years as an ardent QRPer. All the text is easy-to-read and the drawings large and clear. 77 pages. £4.95

#### TEST EQUIPMENT CONSTRUCTION R.A.Penfold

Describes, in detail, how to construct some simple and inexpensive, but extremely useful, pieces of test equipment. 104pages. £2.95

#### 50 (FET) FIELD EFFECT TRANSISTOR PROJECTS F.G.Raver

50 circuits for the s.w.l., radio amateur, experimenter or audio enthusiast using f.e.t.s. 104pages. £2.95

#### ANTENNAS (AERIALS) AERIAL PROJECTS (BP105)

Practical designs including active, loop and ferrite antennas plus accessory units. 96 pages, £2.50

#### ALL ABOUT CUBICAL QUAD ANTENNAS (USA) W. I. Orr W6SAI & S. D. Cowan W2LX

Theory, design, construction, adjustment and operation of quads. Quads vs. Yagis. Gain figures. 109 pages. £5.50

#### ALL ABOUT VERTICAL ANTENNAS (USA) W. I. Orr W6SAI & S. D. Cowan W2LX

Theory, design, construction, operation, the secrets of 191 pages. £7.50

#### AN INTRODUCTION TO ANTENNA THEORY (BP198)

This book deals with the basic concepts relevant to receiving and transmitting antennas. Lots of diagrams reduce the amount of mathematics involved. 86 pages. £2.95

#### ANTENNA IMPEDANCE MATCHING Wilfred N. Caron

Proper impedance matching of an antenna to a transmission line is of concern to antenna engineers and to every radio amateur, a properly matched antenna as the termination for a line minimises feed-line losses. Power can be fed to such a line without the need for a matching network at the line input. There is no mystique involved in designing even the most complex multi-element metworks for broadband coverage. Logical step-by-step procedure is followed in this book to help the radio amateur with this task 192 pages £11.95

#### BEAM ANTENNA HANDBOOK (USA)

W. I . Orr W6SAI & S. D. Cowan W2LX

Design, construction, adjustment and installation of h.f. beam antennas. 198 pages. O/P

#### HF ANTENNAS FOR ALL LOCATIONS (RSGB) L. A. Moxon G6XN

Taking a new look at how h.f. antennas work, and putting theory into practice. 260 pages. £5.19

#### NOVICE ANTENNA NOTEBOOK Doug DeMaw W1FB

Another book from the pen of W1FB, this time offering "new ideas for beginning hams". All the drawings are large and clear and each chapter ends with a glossary of terms. 130 pages £5.95

#### OUT OF THIN AIR

Collected Antenna Articles from PW 1977-1980

Including such favourites as the ZL Special and '2BCX 16-element beams for 2m, and the famous "Slim Jim", designed by Fred Judd G2BCX. Also features systems for Top Band, medium wave/long wave loop designs and a v.h.f. direction finding loop. Plus items on propagation, accessories and antenna design. 80 pages. £1.80

#### PRACTICAL WIRE ANTENNAS - Effective HF Designs for the Radio Amateur John D Heys G3BCQ

Wire antennas offer one of the most cost-effective ways to put out a good signal on the h.f. bands and this practical guide to their construction has something to interest every amateur on a budget. 100 pages. £7.53.

#### SIMPLE, LOW-COST WIRE ANTENNAS FOR RADIO AMATEURS (USA) W. I. Orr W6SAI & S. D. Cowan W2LX

Efficient antennas for Top Band to 2m, including "invisible" antennas for difficult station locations. 191 pages. £6.75

#### THE ARRL ANTENNA BOOK (USA) 15th Edition

A station is only as effective as its antenna system. This book covers propagation, practical constructional details of almost every type of antenna, test equipment and formulas and programs for beam heading calculations.

#### THE ARRL ANTENNA COMPENDIUM (USA) Volume One

Fascinating and hitherto unpublished material. Among the topics discussed are quads and loops, log periodic arrays, beam and multi-band antennas, verticals and reduced size antennas. 175 pages. £9.25

#### WIRES & WAVES

Collected Antenna Articles from PW 1980-1984 Antenna and propagation theory, including NBS Yagi design data. Practical designs for antennas from medium waves to microwaves, plus accessories such as a.t.u.s, s.w.r. and power meters and a noise bridge. Dealing with TVI. 160 pages. £3.00

#### W1FB'S ANTENNA NOTEBOOK Doug DeMaw W1FB

This book provides lots of designs, in simple and easy to read terms, for simple wire and tubing antennas. All drawings are large and clear making construction much easier. 124 pages. £5.95

#### 25 SIMPLE AMATEUR BAND AERIALS (BP125) E. M. Noll

How to build 25 simple and inexpensive aerials, from a simple dipole through beam and triangle designs to a mini-rhombic. Dimensions for specific spot frequencies including the WARC bands. 80 pages, £1.95

#### 25 SIMPLE INDOOR AND WINDOW AFRIALS

E. M. Noll

Designs for people who live in flats or have no gardens, etc., giving surprisingly good results considering their limited dimensions. 64 pages. £1.75

#### 25 SIMPLE SHORT WAVE BROADCAST BAND AERIALS (BP132)

E. M. Noll

Designs for 25 different aerials, from a simple dipole through helical designs to a multi-band umbrella 80 pages. £1.95

#### 25 SIMPLE TROPICAL AND MW BAND AERIALS

E. M. Noll

Simple and inexpensive aerials for the broadcast bands from medium wave to 49m. 64 pages. £1.75

#### THE RADIO AMATEUR ANTENNA HANDBOOK

William I. Orr W6SA! & Stuart, D. Cowan W2LX Yagi, quad, quagi, I-p, vertical, horizontal and "sloper antennas are all covered. Also towers, grounds and rotators. 190 pages. £6.75

#### COMPUTING AN INTRODUCTION TO COMPUTER **COMMUNICATIONS (BP177)**

R. A. Penfold Details of various types of modem and their applications, plus how to interconnect computers, modems and the telephone system. Also networking systems and RTTY, 96 pages. £2.95

#### AN INTRODUCTION TO COMPUTER PERIPHERALS (RP170)

J. W. Penfold

Covers a wide range of computer peripherals such as monitors, printers, disk drives, cassette recorders, modems, etc., explaining what they are, how to use them and the various types of standards. 80 pages. £2.50

#### MICROPROCESSING SYSTEMS AND CIRCUITS

Elements of Electronics Book 4

F, A. Wilson

A comprehensive guide to the elements of microprocessing systems, which are becoming ever more involved in radio systems and equipment. 256 pages. O/P

#### MORSE

#### INTRODUCING MORSE

Collected Articles from PW 1982-1985

Ways of learning the Morse Code, followed by constructional details of a variety of keys including lambic, Triambic, and an Electronic Bug with a 528-bit memory. 48 pages. £1.25

#### THE MORSE CODE FOR RADIO AMATEURS (RSGB) Margaret Mills G3ACC A guide to learning to send and receive Morse code

signals up to the 12 w.p.m. required for the radio mateur aspiring to a Class A licence having passed the RAE. 19 pages. £2.88

#### THE SECRET OF LEARNING MORSE CODE **Merk Francis**

Designed to make you proficient in Morse code in the shortest possible time, this book points out many of the pitfalls that beset the student. 87 pages. **£4.95** 

## OUR COMPLETE LINE OF PORTABLE POWER TOOLS.

When you're talking Yaesu handhelds, power takes on many

meanings.

Like maximum RF output. Sophisticated microprocessor control. Deceptively simple operation. Even cost savings—as most accessories are interchangeable throughout the line.

Added up, it's no wonder amateurs choose Yaesu HTs

more than any others.

FT-470. DUAL-BAND OPERATION PERFECTED.

2 metre and 430-440 MHz 42 memories. Simultaneous receive of both bands. Dual VFOs each band. Paging feature. DTMF autodialer (10 memories, 15 digits each). Auto repeater shift. Scanning features. Auto power-off. Battery saver. Audible command verification. Keypad and rotary-dial frequency entry. Battery packs available from 2.3 to 5 watts. More.

FT-411 SERIES. MAXIMUM SINGLEBAND PERFORMANCE.

2 metre FT-411 and 430 MHz FT-811.

49 memories. Dual VFOs DTMF autodialer (10 memories, 15 digits each). Auto

repeater shift. Scanning features. Auto power-off. Battery saver. Audible command verification. Key-pad and rotary-dial frequency entry. Many battery packs available, from 2.3 to 5 watts. More.

FT-23R SERIES. SMALL, SMART, RUGGED.

2 metre FT-23R, and 430 MHz FT-73R. 10 memories (7 store odd splits). Memory scan at 2 frequencies per second. High/low power switch. LCD power output and "S"-meter display. Auto-battery saver. Alluminium-alloy case. Water-resistant seals. Many battery packs available, from 2 to 5 watts. More.

Want more information? Call (0703) 255111 Or call into your local authorised Yaesu dealer and ask about the FT-470, FT-411 and FT-23R Series handhelds. The power in handheld performance.

South Midlands Communications Ltd, S M House, School Close, Chandlers Ford Industrial Estate, Eastleigh, Hampshire, SO5 3BY. Telephone (0703) 255111, Fax (0703) 263507, Telex 477351 SMCOMMG.

YAESU

Prices and specifications subject to change without notice.

#### YOUR LOCAL DEALERS

SOUTH WALES

#### **ELECTRO MART**

Receivers, scanners, Howes Kits, components etc. part exchange welcome.

> 96 High St, Clydach, Swansea Tel: 0792 842135

**ASHTON-U-LYNE** 

MAIL ORDER AND RETAIL PROCOM Electronics

#### **ELECTRONIC DISTRIBUTORS**

Specializing in Electronic Components and Surplus

13 Clarence Arcade, Stamford Street, Ashton-U-Lyne

Open Mon to Sat Tel: 061 343 2782

LONDON

Henry's 27MHz/934MHz Rigs & accessories in stock. Lists - S.A.E. (A4) - 26p Full catalogue (TG/P) large S.A.E. £1.00 404 Edgware Road, London W2 1ED Tel: 01-724 0323 (Open 6 days a week)

DERRYSHIRE

RILEY'S T.V. SERVICES LTD.

SUPPLIERS OF: —
SCANNERS — C.B. 27-934 MHZ —
AERIALS — TEST METERS — TOOLS — TELEPHONES KITS AND CABLES

> 125 LANGWITH ROAD HILLSTOWN CHESTERFIELD S44 9SP PHONE 0246 826578

CLOSED WEDNESDAY

HERNE BAY СОМ

#### ICOM (UK) LIMITED

The Official Icom Importer Unit 8, Sea Street Herne Bay, Kent CT6 8LD Tel: 0227 369464

Fax: 0227 360 155 Open Mon-Sat 9-5.30, (Lunch 1-2.00 pm)

SOUTHAMPTON

#### **South Midlands** Communications

Official Yaesu Importer

S.M. House, School Close, Chandlers Ford Industrial Estate, Eastleigh Hants SO5 3BY. Tel: 0703 255111

PORTSMOUTH

#### Nevada Communications

Importers of the Nevada range of 934MHz equipment 189, London Road. North End, Portsmouth, Hants, PO2 9AE Tel: 0705 662145

DEVON

#### Reg. Ward & Co. Ltd.

The South-West's largest amateur radio stockist. Approved dealer for Kenwood, Yaesu and Icom

1 Western Parade. West Street, Axminster. Devon, EX13 5NY Tel: 0297 34918

(Closed 1:00-2:00 and all day Monday)

#### BUCKINGHAMSHIRE

#### Photo-Acoustics Ltd.

Approved Kenwood, Yaesu and Icom dealer (part exchange always welcome)

58 High Street, Newport Pagnell, Buckinghamshire MK16 8AQ Tel: 0908 610625

(Tues-Fri 9:30-5:30, Sat 9:30-4:30) Closed Mondays

SOUTH WALES



PACKET RADIO: ST-PC-AMIGA COMPUTERS AMATEUR SOFTWARE FOR MOST SATELLITE TELEVISION SYSTEMS

#### ICS DEALER FOR DATA COMMUNICATIONS

19, CILHAUL TERRACE, MOUNTAIN ASH, MID GLAM SOUTH WALES, CF45 3810. TEL 0443 478940 CALLERS BY APPOINTMENT Sum-Spin Mon-Sat

WEST SUSSEX

MAJL ORDER RETAIL

#### BREDHURST ELECTRONICS LTD.

High St. Handcross West Sussex Tel: (0444) 400786

Situated at the Southern and of M23. Easy access to M25 and South London.
Open Mon-Fri Sam-Som accept Wed Sam-12:30pm.
Sat 10sm-4pm. ICOM

YAESU COM

#### Alan Hooker **Electronics**

42, Netherhall Road, Doncaster. Tel: 0302 325690

Open Mon-Sat 10-5pm Closed Thursdays

EAST YORKSHIRE

#### "Characteristics"

FOR YOUR AMATEUR RADIO AND CB REQUIREMENTS GOOD PRICES GIVEN FOR YOUR SURPLUS EQUIPMENT OPEN SUNDAY

44, Hilderthorpe Road Bridlington East Yorkshire YOA5 3BG



Telephone 0262 673635



TO FILL THIS SPACE CALL:

0202 676033 PLEASE MENTION

#### PRACTICAL WIRELESS

WHEN REPLYING TO **ADVERTISEMENTS** 

STOCKPORT

#### NCS FACILITIES LTD

YORKSHIRE

GENUINE NEW, USED SPARES & CRYSTALS SECONDHAND RIGS HAND HELDS FOR SALE/HIRE

Edgaloy, Stockport SKJ 9E6

: 061 429 6332 Fax: 061 480 0509

PMR BAND III & MARINE PART-EX WELCOME

Open Mon to Fri

**K**S

Mail Order and Retail

#### PRACTICAL SCANNERS FROM RADIO SHACK

You can only wonder in amazement at how scanners are getting smaller with more features than you ever dreamed of, such as hand helds with 1000 memories, 25 to 1300MHz etc. I must admit to being very sceptical with the specs of some of the latest, and as to whether the term 'author's licence' had been in force. There is only one way to test the pudding and to try the 'newest kid on the block' the FAIRMATE HP-100E. Starting in reverse order from 99% of our customers and radio amateurs I waded through the owner's manual (9 A5 pages of information in English) and decided to compose a Charlie Chaplin (less words and more pictures) instant simplified operation sheet to make life easier for our customers, one will be with each set. The scanner is FANTASTIC! Unbelievable performance from a hand held, even a frequency lockout in Search mode, a truly practical scanner for Practical Wireless scanner listeners, £299 including carriage from RADIO SHACK. FAIRMATE HP-100E £299.

#### OTHER SCANNERS IN STOCK

PRO-2005 25-1300MHz 400 Channels, PRO-34 200 Channel hand held, PRO-2024, PRO-2022, PRO-38, PRO-57, AR-800, AR-900, AR-950, AR-1000, AR-2002, Jupiter MVT-5000 & MVT-6000, Bearcat 200XLT to name but a few

Call us for the latest prices

**MAIL ORDER & EXPORT A PLEASURE** 

> 73s — Terry G3STS COME AND GET A BARGAIN!



#### **RADIO SHACK LTD**

188 BROADHURST GARDENS, **LONDON NW6 3AY** 

(Just around the corner from West Hampstead Station on the Jubilee Line)
Giro Account No. 588 7151 Fax: 01-328 5056 Telephone: 01-624 7174



# OICOM Count on us! IC-735 Compact HF.



As predicted the Icom IC-735 has rapidly gained the reputation it deserves. This compact transceiver is ideal for mobile, portable or base station operation. It has a general coverage receiver from 0.1 Mhz to 30Mhz with superb sensitivity in all modes, SSB, CW, AM and FM. Spectacular specifications are also achieved on RF Intercept, Dynamic Range, Reciprocal Mixing and I.F. Blocking. As HF conditions improve over the next few years it is equipment like the IC-735 that will provide clear reception even under the worst pile-ups.

The IC-735 has a built-in receiver attenuator, preamp, noise blanker and RIT passband tuning and a sharp IF notch filter ensures clear reception. The twin VFO's and 12 memories can store mode and frequency.

Scanning functions include program scan, memory scan and frequency scan. The HM12 scanning microphone is supplied.

RF output is approximately 100 watts and can be continuously adjusted down to 10 watts. The IC-735 is one of the first HF transceivers to use a liquid crystal display, which is easily visible under difficult conditions. Controls that require rare adjustment are situated behind the front cover but are immediately accessible.

Options include the PS-55 AC Power Supply, AT150 Automatic Antenna Tuner, AH2a Automatic Antenna Tuner, SM6 and SM8 Desk Mics, SP7 External Loudspeaker. Why not find out more about the IC-735 contact your local ICOM dealer or contact ICOM (UK) LIMITED.

#### Icom (UK) Ltd.

Dept PW, Sea Street, Herne Bay, Kent CT6 8LD. Tel: 0227 363859. 24 Hour.

Helpline: Telephone us free-of-charge on <u>0800 521145</u>, Mon-Fri 09.00-13.00 and 14.00-17.30. This service is strictly for obtaining information and or ordering Icom equipment. We regret this cannot be used by dealers or for repair enquiries and parts orders, thank you.

Datapost: Despatch on same day whenever possible.

Access & Barclaycard: Telephone orders taken by our mail order dept, instant credit & interest-free H.P.



## Double Tops



This very high quality 2m/70cm FM dual band mobile transceiver has been specially designed to provide maximum performance and operating convenience in an ultra compact package. An impressive array of features gives maximum flexibility in mobile installations. The transceiver has an output power of 45W (VHF) 35W (UHF) and incorporates a high/low power switch. The unit is provided with 10 programmable memories. Channel

spacing is in 5, 10, 12.5, 20 and 25kHz steps. There are four scanning modes

\* Power cable

1. VFO scanning of the entire band. 2. Memory scanning of selected memories. 3. Programmed band scanning of a selected segment of the band. 4. Priority scanning allows selection of a frequency, in VFO or memory, to serve as a priority frequency

A duplexer is built-in so that when an antenna for both bands is in use, only one feeder cable for the transceiver is necessary.

The unit is supplied with a comprehensive instruction manual. It is illegal to transmit with this unit unless you hold a Radio Amateur's Class B (or A) licence.

**Quote Reference DBT50** 

Mobile mounting bracket Mounting hardware

£499.95



#### OP VALUE AMATEUR RADIO VHF FM Handheld 2m Transceiv

- Ultra compact, lightweight design
- 6.5W Output Power (with optional 12V battery pack)
- Simple Operation
- Easy to See LCD Display 10 Channel Memories
- Battery Save
- Function Lock
- Tone Burst
- Amazing Compact Size Only 3×6×17 cm approx.

A very high quality, lightweight, 2m handheld transceiver, incorporating many useful features. This transceiver is extremely simple to operate, most functions can be performed with one hand!

**Quote Reference AHT50** 

£219.95

#### 12V Ni-Cad Battery Pack

For use with either above hand-held transceivers. A 12V 700mAh battery pack with integral DC-DC converter which allows the transceiver to be powered from a car cigarette lighter socket.

A charger is also available for use with this pack

Battery Pack NBP13 £59.95 Charger NBC13 £14.95



- 6W VHF/5W UHF Output Power (with optional 12V battery pack) Cross Band Full Duplex Operation
- Frequency selection by Direct
- Keyboard Entry or Step Up/Step Down **Automatic Battery Save Function**
- 20 Memory Channels
- Built-in DTMF Keypad and Encoder
- Amazing Compact Size Only 3×6×19 cm approx.

This unit is very compact and is one of the smallest dual band transceivers currently available. With the battery pack supplied output power is 2.5W for VHF and 2W for UHF. Frequency selection is either by direct keypad entry of the required frequency or by using step up/step down buttons in increments/decrements of 5kHz, 100kHz and 1MHz. An automatic battery save (ABS) function will extend battery life considerably. There are 20 memories (10 VHF and 10 UHF) for storing operating, offset and tone frequencies. The scanning facility has a priority function which has the ability to scan between chosen VHF and UHF frequencies. A 10dB RF attenuator is switch selectable and can be used in areas of high RF saturation

Quote Reference DHT50

£369.95



REDIT CARD HOTLINE









#### PHONE BEFORE 5PM FOR SAME DAY DESPATCH

or call in at a Maplin store in Birmingham, Bristol, Leeds, Hammersmith, Edgware, Manchester, Nottingham, Newcastle-upon-Tyne, Reading, Southampton and Southend-on-Sea. Add 75p for carriage on all mail orders. If only ordering a catalogue, just add 50p carriage. Subject to availability. Prices may change after May 1st 1990.

SEE THE COMPLETE RANGE OF TRANSCEIVERS AND LOTS MORE IN OUR BUMPER 580-PAGE CATALOGUE ON SALE NOW AT ALL BRANCHES OF WHSMITH - PRICE £2.25!