


Practical

The Radio Magazine

28MHz -**OUR MOST VERSATILE BAND**

plus

BOXING IT UP!



INSIDE - SPECIAL OFFER: RTTY Terminal / Filter / Software

-Reg Ward & Co. Ltd.-

1 Western Parade, West Street, Axminster, Devon, EX13 5NY. Telephone: Axminster (0297) 34918

| | — Yaesu — | | - | - Icom Products - | | | Trio | - |
|--|--|--|--|--|--|---|--|--|
| | HF Transceiver HF Transceiver | P.O.A. (—) 1759.00 (—) | IC751 IC745 | HF Transceiver HF Transceiver | P.O.A. () | TS940S TS930S | 9 Band TX General Cov RX 9 Band TX General Cov RX | 1795.00 1395.00 |
| | Speaker | 86.09 (2.50) | IC735 | New HF Transceiver | P.O.A. () | TS440 | NEW 9 Band TX General Cov RX | |
| | HF Transceiver | 879.00 () | PS15 PS30 | P.S. Unit Systems p.s.u. 25A | 149.50 (4.50) 343.85 (—) | TS830S | 160-10m Transceiver 9 Bands | 898.00 |
| 757 757HD | Auto A.T.U. Heavy Duty PSU | 318.00 (2.50) 199.00 (2.50) | SM6 | Base microphone for 751/745 | 39.10 (1.50) | AT230 SP230 | All Band ATU/Power Meter External Speaker Unit | 170.65 (2 51.43 (2 |
| 757GX | Switched Mode PSU | 199.00 (2.50) | IC505 | 50MHz multi-mode portable | 459.00 () | TS530SP | 160m-10m Transceiver | 779.79 |
| 290 | 2m M/Mode Port/Transceiver | 369.00 (-) | IC290D IC271E | 2m 25w M/Mode 2m 25w M/Mode Base Stn. | 519.00 (—) 779.00 (—) | TS430S | 160m-10m Transceiver | 750.00 |
| | With Mutek front end fitted 6M M/M Portable Transceiver | 399.00 (—) 289.00 (—) | IC271H | 100W version of above | 779.00 (—) 979.00 (—) | PS430 SP430 | Matching Power Supply | 139.01 (3 39.50 (2 |
| | Linear Amplifier | 79.00 (1.50) | IC27E | 25W FM mobile | 399.00 () | MB430 | Matching Speaker Mobile Mounting Bracket | 13.56 (2 |
| | Mobile Bracket | 33.00 (1.50) | IC28E | 25W FM | 325.00 () | FM430 | FM Board for TS430 | 45.00 (2 |
| 1 | Charger | 10.00 (1.50) | IC47E | 25w 70cm FM mobile B/U Supply for 25/45/290 | 595.00 () 31.05 (1.50) | SP120 | Base Station External Speaker | 33.33 (2 |
| 1 15 | Carrying Case 2m Helical | 6.50 (1.50) 7.50 (1.50) | ICR71 | General Coverage Receiver | 789.00 () | MC50 MC35S | Dual Impedance Desk Microphor Fist Microphone 50K ohm IMP | ne 39.56 (2 18.65 (1 |
| | 70cm ½wave | 10.95 (1.50) | IC02E | 2m H/Held | 299.00 (-) | LF30A | HF Low Pass Filter 1kW | 27.70 (|
| 19 | Speaker Mike | 19.00 (1.50) | IC2E | 2m H/Held 2m 10w Linear | 199.00 () | TR7930 | 2M FM Mobile | 365.60 |
| | Mobile Bracket | 14.55 (1.50) | ML1 IC4E | 70cm H/Held | 79.35 (2.50) 285.00 () | TM201A | 2M 25W mobile | 296.09 |
| | NEW 2m H/Held/C/W FNB3 NEW 2m H/Held/C/W FNB3 | 225.00 (—) 265.00 (—) | ICO4E | 70cm handheld | 299.00 (-) | TM401A TH21E | 7cms FM 12W 2M Mini-Handhelds | 350.91 189.30 |
| 3R | 70cm H/Held | 255.00 (-) | BC35 | Base Charger | 67.85 (1.50) | TH41E | 70cm Mini-Handhelds | 220.95 |
| | 70cm H/Held | 285.00 () | HM9 LC3 | Speaker mic | 20.70 (1.50) 6.90 (1.50) | TM211E | 2M FM Mobiles | 398.00 |
| 70R | 2m 25W F.M. 2m 45W F.M. | 359.00 () | ICBP3 | Carry Case Std Battery Pack | 28.75 (1.50) | TM411E | 70cm FM Mobiles | 466.18 |
| | 2m/70cm/25W/25W | 399.00 () 499.00 () | BP5 | High Power Battery Pack | 58.65 (1.50) | TS711E TS811E | 2M Base Stations 70cm Base Stations | 770.74 895.00 |
| | 60-905MHz Scanning RX | 465.00 () | CP1 | Car Charging Lead | 6.90 (1.50) | TR3600 | 70cm Handheld | 324.36 |
| 810 | Mobile Bracket | 8.50 (1.50) | DC1 | 12v Adaptor | 17.25 (1.50) | TR2600 | New 2M FM Synthesised Handh | eld 299.00 |
| | Charger | 9.60 (1.50) | R7000 IC3200 | VHF/UHF Scanning Receiver 2M/70cm Mobile Transceiver | 899.00 (—) 529.00 (—) | ST2 | Base Stand | 66.11 (|
| 2 | Car Adaptor/Charger Spare Battery Pack | 18.00 (1.50) 25.00 (1.50) | GC5 | World Clock | 39.10 (2.00) | SC4 SMC25 | Soft Case Speaker Mike | 16.95 (19.78 (|
| 4A | Speaker Mike | 27.00 (1.50) | | | | PB25 | Spare Battery Pack | 32.20 (|
| 6R | 2m Base Station | 899.00 () | | canning Receiver | 2 | MS1 | Mobile Stand | 38.41 (|
| | 70cm Module for above | 255.00 (3.00) | SMC8400 | VHF/UHF Scanner | 249.00 (3.00) | R2000 | Synthesiser 200KHz-30MHz Recei | |
| | HF Receiver Convertor 118-175 for above | 90.00 (2.00) | SX200 | VHF/UHF Scanner VHF/UHF Scanner | 325.00 (3.00) | HS5 SP40 | Deluxe Headphones Mobile External Speaker | 29.39 (18.08 (|
| 700RX | A.T.U. | 53.50 (2.00) | SX400 | VHF/UHF Continuous Coverage | 625.00 (3.00) | TL922 | 160/10M 2kW Linear | 1265.00 (|
| B8 | Hand 600 8pin mic | 17.50 (1.50) | AOR2002 | VHF/UHF Continuous Coverage | 435.00 (3.00) | TS780 | 2M/70cm M/M Transceiver | 998.00 (|
| | Desk 600 8pin mic Boom mobile mic | 75.00 (1.50) 23.00 (1.50) | | Martale Dundante | | TS670 TR9300 | 6, 10, 15, 40M 10W M/M Transcei | ver 774.13 (|
| | Lightweight phones | 17.50 (1.50) | - Contraction of | Mutek Products | Learne - Proper | TR751 | 6M M/M Transceiver NEW 2M 25W Multimode | 590.49 (525.00 |
| 5 | Padded phones | 17.50 (1.50) | SLNA 50 | 50MHz Switched preamp | 49.50 (2.00) | The second second | The second secon | |
| - 3 | L/weight Mobile H/set-Boom mic | 17.00 (1.50) | SLNA 144s SLNA 145sb | 144MHz Low noise switched preamp | 41.95 (2.00) 31.90 (2.00) | | Dawn- C | |
| . 3 | PTT Switch Box 208/708 PTT Switch Box 290/790 | 18.50 (1.50) 16.00 (1.50) | GLNA 432e | Preamp intended for 290 70cm Mast head preamp | 159.90 (2.00) | | Power Supplies | |
| 3 | PTT Switch Box 270/2700 | 18.50 (1.50) | RPCB 144ub | Front end FT221/225 | 84.90 (2.00) | | Supplied of the Control of the Contr | |
| 24D 1 | World Time Clock | 39.00 (1.50) | RPCB 251ub | Front end IC251/211 | 89.90 (2.00) | DRAE | BNOS | 60.00 |
| 1DX | Low Pass Filter | 33.00 (1.50) | GERA 1440 | 20-500MHz Preamp | 34.90 (2.00) | 4 amp 6 amp | 43.90 (2.50) 6 amp 63.00 (3.00) 12 amp | 69.00 (3 115.00 (3 |
| | I impan A | | GFBA 144e SBLA 144e | 2m Mast head preamp 2m Mast head preamp | 149.90 (2.50) 89.90 (3.00) | 12 amp | 86.50 (3.50) 25 amp | 169.00 (4 |
| | – Linear Amps – | - | RPCB 271ub | Front end for IC271 | 94.90 (2.00) | 24 amp | 125.00 (4.50) 40 amp | 345.00 |
| YO HI POV | | | TVHF 230c | 2M-FM Transverter | 299.90 (5.50) | crec | | |
| 160V 2m | , 10W in, 160W out | 244.52 (2.50) | LBPF 144v LBPF 432u | Bandpass Filter Bandpass Filter | 24.90 (2.00) 24.90 (2.00) | SMC RU120406 | 4 amp Power Supply | 14.95 (|
| | , 10W in, 85W out | 144.50 (2.50) | TVVF 50c | 6M Transverter | 209.90 (3.00) | 110120400 | - amp rower supply | 14.35 (. |
| | , 10W in, 110W out , 3W in, 30W out | 249.00 (2.50) 76.00 (2.50) | GLNA 433e | 70cm Pre-amp | 89.90 (3.00) | | V 2 . K . W . S . S | |
| | ems, 3W in, 20W out | 122.50 (2.50) | TVVF 144a | 2M Transverter | 249.90 (3.00) | - | - Aerial Rotator | 5 — |
| ROWAVE | MODULES | | | Datona Dunderate | | 100000 | | |
| L144/30-LS | inc preamp (1/3 w Vp) | 94.30 (2.50) | CAGN | Datong Products | | KR250 | Light Duty | 69.00 (|
| L144/50-S 44/100-S | inc preamp, switchable | 106.95 (2.50) | PC1 | Gen. Cov. Con. | 137.40 (2.00) | FU200 AR40 | Light Duty 5 core Medium Duty | 69.00 () 119.00 () |
| 44/100-S L144/100-H | inc preamp (10w Vp) S inc preamp (25w Vp) | 149.95 (3.00) 159.95 (3.00) | VLF FL2 | Very low frequency conv. Multi-mode audio filter | 34.90 (2.00) 89.70 (2.00) | KR400 | Med/H Duty | 129.95 |
| 144/100-L | | 169.95 (3.00) | FL3 | Audio filter for receivers | 89.70 (2.00) 129.00 (2.00) | KR500 | 6 core Elevation | 139.95 (|
| 144/2005 | inc preamp (3/10/25 Vp) | 334.65 (3.00) | ASP/B | r.f. speech clipper for Trio | 82.80 (2.00) | KR400RC | 6 core Medium Duty | 159.95 (|
| 432/30L | inc preamp (1/3w Vp) | 169.05 (2.50) | ASP/A | r.f. speech clipper for Yaesu | 82.80 (2.00) | KR600RC HAM1V | 8 core Heavy Duty 8 core Heavier Duty | 209.00 (359.00 (4 |
| .432/50 .432/100 | inc preamp (10w Vp) linear (10w Vp) | 149.50 (2.50) 334.65 (3.00) | ASP | As above with 8 pin conn | 89.70 (2.00) | T2X | 8 core Very Heavy Duty | 419.00 |
| | minor fines all | 534.00 (3.00) | D75 D70 | Manual RF speech clipper Morse Tutor | 56.35 (2.00) 56.35 (2.00) | KR5400 | Elevation/Azimuth | 245.00 (|
| O.S. | 2m, 1W in, 100W out, preamp | 197.50 (3.00) | MK | Keyboard morse sender | 137.40 (2.00) | KR5600 | Elevation/Azimuth | 357.00 (|
| 144-1-100 | 2m, 3W in, 100W out, preamp | 197.50 (3.00) | RFA | RF switched pre-amp | 36.00 (2.00) | | | |
| | | | AD270-MPU | Active dipole with mains p.s.u. | 51.75 (2.00) | | — Switches — | |
| 144-3-100 | | 175.00 (3.00) | | | | | | |
| 144-3-100 144-10-10 144-25-16 | 0 2m, 25W in, 160W out, preamp | 255.00 (3.00) | AD370-MPU MPU | Active dipole with mains p.s.u. Mains power unit | 69.00 (2.00) | | Diffiches | |
| 144-3-100 144-10-10 144-25-16 144-3-180 | 0 2m, 25W in, 160W out, preamp 2m, 3W in, 180W out, preamp | 255.00 (3.00) 295.00 (3.00) | MPU DC144/28 | Active dipole with mains p.s.u. Mains power unit 2m converter | 6.90 (2.00) 39.67 (2.00) | SMCS 2U | 2N 50239 | |
| 144-3-100 144-10-10 144-25-16 144-3-180 144-10-18 44-3-50 | 0 2m, 25W in, 160W out, preamp 2m, 3W in, 180W out, preamp 0 2m, 10W in, 180W out, preamp 2MN 50W out, preamp | 255.00 (3.00) 295.00 (3.00) 295.00 (3.00) 125.00 (3.00) | MPU DC144/28 PTS1 | Mains power unit 2m converter Tone squelch unit | 6.90 (2.00) 39.67 (2.00) 46.00 (2.00) | SMCS 2U SMCS 2N | 2N 50239 2 way 'n' Skts | 11.95 (19.49 (|
| 144-3-100 144-10-10 144-25-16 144-3-180 144-10-18 44-3-50 44-10-50 | 0 2m, 25W in, 160W out, preamp 2m, 3W in, 180W out, preamp 0 2m, 10W in, 180W out, preamp 2MN 50W out, preamp 2M 10W in, preamp | 255.00 (3.00) 295.00 (3.00) 295.00 (3.00) 125.00 (3.00) 125.00 (3.00) | MPU DC144/28 PTS1 ANF | Mains power unit 2m converter Tone squelch unit Automatic notch filter | 6.90 (2.00) 39.67 (2.00) 46.00 (2.00) 67.85 (2.00) | SMCS 2N Welz | 2N 50239 2 way 'n' Skts 2 way SO239 | 11.95 (19.49 (26.50 (|
| 144-3-100 144-10-10 144-25-16 144-3-180 144-10-18 44-3-50 44-10-50 432-1-50 | 0 2m, 25W in, 160W out, preamp 2m, 3W in, 180W out, preamp 2m, 10W in, 180W out, preamp 2MN 50W out, preamp 2M 10W in, preamp 70cm, 1W in, 50W out, preamp | 295.00 (3.00) 295.00 (3.00) 295.00 (3.00) 125.00 (3.00) 125.00 (3.00) 235.00 (3.00) | MPU DC144/28 PTS1 ANF SRB2 | Mains power unit 2m converter Tone squelch unit Automatic notch filter Auto Woodpecker blanker | 6.90 (2.00) 39.67 (2.00) 46.00 (2.00) 67.85 (2.00) 86.25 (2.00) | SMCS ZN Welz Welz | 2N 50239 2 way 'n' Skts 2 way S0239 2 way 'n' Skts | 11.95 (19.49 (26.50 (46.50 (|
| 144-3-100 144-10-10 144-25-16 144-3-180 144-10-18 44-3-50 44-10-50 432-1-50 432-3-50 | 0 2m, 25W in, 160W out, preamp 2m, 3W in, 180W out, preamp 2m, 10W in, 180W out, preamp 2MN 50W out, preamp 2M 10W in, preamp 70cm, 1W in, 50W out, preamp 70cm, 3W in, 50W out, preamp | 255.00 (3.00) 295.00 (3.00) 295.00 (3.00) 125.00 (3.00) 125.00 (3.00) 235.00 (3.00) | MPU DC144/28 PTS1 ANF SRB2 | Mains power unit 2m converter Tone squelch unit Automatic notch filter Auto Woodpecker blanker | 6.90 (2.00) 39.67 (2.00) 46.00 (2.00) 67.85 (2.00) 86.25 (2.00) | SMCS 2N Welz Welz Drae | 2N 50239 2 way 'n' Skts 2 way SO239 2 way 'n' Skts 3 way SO239 | 11.95 (19.49 (19.45) (|
| 144-3-100 144-10-10 144-25-16 144-3-180 144-10-18 44-3-50 442-10-50 432-1-50 432-3-50 432-10-50 | 2m, 25W in, 160W out, preamp 2m, 3W in, 180W out, preamp 2m, 10W in, 180W out, preamp 2M 10W in, preamp 2M 10W in, preamp 70cm, 1W in, 50W out, preamp 70cm, 3W in, 50W out, preamp 70cm, 10W in, 50W out, preamp | 255.00 (3.00) 295.00 (3.00) 295.00 (3.00) 125.00 (3.00) 125.00 (3.00) 235.00 (3.00) 235.00 (3.00) | MPU DC144/28 PTS1 ANF SRB2 | Mains power unit zer converter Tone squelch unit Automatic notch filter Auto Woodpecker blanker W/RTTY Equipme | 6.90 (2.00) 39.67 (2.00) 46.00 (2.00) 67.85 (2.00) 86.25 (2.00) | SMCS 2N Welz Welz Drae Drae | 2N 50239 2 way 'n' Skts 2 way S0239 2 way 'n' Skts 3 way S0239 3 way 'n' Skts | 11.95 (1 19.49 (1 26.50 (1 46.50 (1 15.40 (1 19.90 (1 |
| 144-3-100 144-10-10 144-25-16 144-3-180 144-10-18 44-3-50 44-10-50 432-1-50 432-3-50 432-10-50 432-10-10 | 0 2m, 25W in, 160W out, preamp 2m, 3W in, 180W out, preamp 0 2m, 10W in, 180W out, preamp 2MN 50W out, preamp 2M 10W in, preamp 70cm, 1W in, 50W out, preamp 70cm, 10W in, 50W out, preamp 70cm, 10W in, 50W out, preamp 0 70cm, 10W in, 100W out, pream | 255.00 (3.00) 295.00 (3.00) 295.00 (3.00) 125.00 (3.00) 125.00 (3.00) 235.00 (3.00) 235.00 (3.00) 195.00 (3.00) 195.00 (3.00) | MPU DC144/28 PTS1 ANF SRB2 | Mains power unit 2m converter Tone squelch unit Automatic notch filter Auto Woodpecker blanker | 6.90 (2.00) 39.67 (2.00) 46.00 (2.00) 67.85 (2.00) 86.25 (2.00) | SMCS 2N Welz Welz Drae Drae | 2N 50239 2 way 'n' Skts 2 way SO239 2 way 'n' Skts 3 way SO239 | 11.95 (19.49 (26.50 (46.50 (15.40 (19.90 (|
| 144-3-100 144-10-10 144-25-16 144-3-180 144-10-18 44-3-50 44-10-50 432-1-50 432-10-50 432-10-10 | 2m, 25W in, 160W out, preamp 2m, 3W in, 180W out, preamp 2m, 10W in, 180W out, preamp 2M 10W in, preamp 2M 10W in, preamp 70cm, 1W in, 50W out, preamp 70cm, 3W in, 50W out, preamp 70cm, 10W in, 50W out, preamp | 255.00 (3.00) 295.00 (3.00) 295.00 (3.00) 125.00 (3.00) 125.00 (3.00) 235.00 (3.00) 235.00 (3.00) 195.00 (3.00) 195.00 (3.00) | MPU DC144/28 PTS1 ANF SRB2 | Mains power unit 2m converter Tone squelch unit Automatic notch filter Auto Woodpecker blanker W/RTTY Equipme Reader | 6.90 (2.00) 39.67 (2.00) 46.00 (2.00) 67.85 (2.00) 86.25 (2.00) 2711 329.00 (3.00) | SMCS 2N Welz Welz Drae Drae | 2N 50239 2 way 'n' Skts 2 way S0239 2 way 'n' Skts 3 way S02239 3 way 'n' Skts N2 way Switch | 11.95 (19.49 (19.49 (19.40 (19 |
| 144-3-100 144-10-10 144-25-16 144-3-180 144-10-18 44-3-50 44-10-50 432-1-50 432-10-50 432-10-50 432-10-50 | 0 2m, 25W in, 160W out, preamp 2m, 3W in, 180W out, preamp 0 2m, 10W in, 180W out, preamp 2MN 50W out, preamp 2M 10W in, preamp 70cm, 1W in, 50W out, preamp 70cm, 10W in, 50W out, preamp 70cm, 10W in, 50W out, preamp 0 70cm, 10W in, 100W out, pream | 255.00 (3.00) 295.00 (3.00) 295.00 (3.00) 125.00 (3.00) 125.00 (3.00) 235.00 (3.00) 235.00 (3.00) 195.00 (3.00) 195.00 (3.00) | MPU DC144/28 PTS1 ANF SRB2 | Mains power unit zer converter Tone squelch unit Automatic notch filter Auto Woodpecker blanker W/RTTY Equipme | 6.90 (2.00) 39.67 (2.00) 46.00 (2.00) 67.85 (2.00) 86.25 (2.00) | SMCS 2N Welz Welz Drae Drae | 2N 50239 2 way 'n' Skts 2 way S0239 2 way 'n' Skts 3 way S0239 3 way 'n' Skts | 11.95 (19.49 (19.49 (19.40 (19 |
| 144-3-100 144-10-10 144-25-16 144-3-180 144-10-18 44-3-50 432-1-50 432-1-50 432-10-50 432-10-10 | 0 2m, 25W in, 160W out, preamp 2m, 3W in, 180W out, preamp 0 2m, 10W in, 180W out, preamp 2M 50W out, preamp 2M 50W out, preamp 2M 10W in, preamp 70cm, 1W in, 50W out, preamp 70cm, 3W in, 50W out, preamp 70cm, 10W in, 50W out, preamp 70cm, in 10W in, 50W out, preamp 10cm, in 10W out, preamp 10cm, | 255.00 (3.00) 295.00 (3.00) 295.00 (3.00) 125.00 (3.00) 125.00 (3.00) 235.00 (3.00) 235.00 (3.00) 195.00 (3.00) p335.00 (3.00) | MPU DC144/28 PTS1 ANF SRB2 Tono 550 ICS/AEA PK64 | Mains power unit 2m converter Tone squetch unit Automatic notch filter Auto Woodpecker blanker W/RTTY Equipme Reader Complete Packet Amton/RHa etc. Universal Packet TNC | 6.90 (2.00) 39.67 (2.00) 46.00 (2.00) 67.85 (2.00) 86.25 (2.00) 201 239.00 (3.00) | SMCS 2N Weiz Weiz Orae Drae Kenpro KP2 | 2N 50239 2 way 'n' Skts 2 way S0239 3 way 'n' Skts 3 way 50239 3 way 'n' Skts IN2 way Switch - Miscellaneous | 11.95 (*) 19.49 (*) 26.50 (*) 46.50 (*) 15.40 (*) 19.90 (*) 24.15 (*) |
| 144-3-100 144-10-10 144-25-16 144-3-180 144-10-18 44-3-50 432-1-50 432-1-50 432-10-50 432-10-50 432-10-50 432-10-50 | 0 2m, 25W in, 160W out, preamp 2m, 3W in, 180W out, preamp 0 2m, 10W in, 180W out, preamp 2M 10W in, 180W out, preamp 2M 10W in, preamp 70cm, 1W in, 50W out, preamp 70cm, 10W in, 50W out, preamp 70cm, 10W in, 100W out, pream 70cm, 10W in, 100W out, pream 50 20 20 20 20 20 20 20 20 20 20 20 20 20 | 255.00 (3.00) 295.00 (3.00) 295.00 (3.00) 125.00 (3.00) 125.00 (3.00) 225.00 (3.00) 235.00 (3.00) 195.00 (3.00) 196.00 (3.00) 196.00 (3.00) 196.00 (3.00) | MPU DC144/28 PTS1 ANF SRB2 Tono 550 ICS/AEA PK64 PK80 BENCHER BY1 | Mains power unit 2m converter Tone squelch unit Automatic noteh filter Auto Woodpecker blanker W/RTTY Equipmo Reader Complete Packet Amton/RHa etc., Universal Packet TNC Squeeze Key, Black base | 6.90 (2.00) 39.57 (2.00) 46.00 (2.00) 67.85 (2.00) 86.25 (2.00) 27.1 329.00 (3.00) 239.00 (3.00) 67.42 (2.50) | SMCS 2N Weiz Weiz Orae Drae Kenpro KP2 | 2N 50239 2 way 'n' Skts 2 way S0239 2 way 'n' Skts 3 way S0239 3 way 'n' Skts N2 way Switch Miscellaneous Wavemeter | 11.95 (19.49 (19.45 (19 |
| 144-3-100 144-10-10 144-25-16 144-3-180 144-10-18 443-50 443-10-50 432-1-50 432-10-10 5 18EN 19PP 19PP 19PP 19PP 19PP 19PP 19PP 19P | 0 2m, 25W In, 160W out, preamp 2m, 3W in, 180W out, preamp 2m, 10W in, 180W out, preamp 2M 150W in, preamp 2M 10W in, preamp 70 cm, 1W in, 50W out, preamp 70 cm, 10W in, 50W out, preamp 70 cm, 10W in, 50W out, preamp 70 cm, 10W in, 100W out, preamp 70 cm, 10W in, 100W out, preamp 50 cm, 10W in, 10W out, preamp 50 cm, 10W o | 255.00 (3.00) 295.00 (3.00) 295.00 (3.00) 125.00 (3.00) 125.00 (3.00) 235.00 (3.00) 235.00 (3.00) 235.00 (3.00) 535.00 (3.00) 535.00 (2.00) 535.00 (2.00) | MPU DC144/28 PTS1 ANF SRB2 Tono 550 ICS/AEA PK64 PK80 BENCHER BY1 BY2 | Mains power unit 2m converter Tone squelch unit Automatic notch filter Auto Woodpecker blanker W/RTTY Equipme Reader Complete Packet Amton/RHa etc. Universal Packet TNC Squeeze Key, Black base Squeeze Key, Chrome base | 6.90 (2.00) 39.67 (2.00) 46.00 (2.00) 67.85 (2.00) 86.25 (2.00) 201 329.00 (3.00) 239.00 (3.00) | SMCS 2N Welz Welz Drae Drae Kenpro KP2 DRAE T30 T100 | 2N 50239 2 way 'n' Skts 2 way S0239 2 way 'n' Skts 3 way 50239 3 way 'n' Skts IN2 way Switch Miscellaneous Wavemeter 30W Dummy load 100W Dummy load | 11.95 (19.49 (19 |
| 144-3-100 144-10-10 144-25-16 144-3-180 144-10-18 44-3-50 442-3-50 432-10-50 432-10-50 432-10-50 432-10-50 432-10-50 432-10-50 432-10-50 | 0 2m, 25W in, 160W out, preamp 2m, 3W in, 180W out, preamp 0 2m, 10W in, 180W out, preamp 2M 50W out, preamp 2M 50W out, preamp 70cm, 3W in, 50W out, preamp 70cm, 3W in, 50W out, preamp 70cm, 10W in, 50W out, preamp 50cm, 10W in, 50W out, preamp 50cm, 10W in, 10W out, preamp 50cm, 10W out, pre | 255.00 (3.00) 295.00 (3.00) 295.00 (3.00) 125.00 (3.00) 125.00 (3.00) 235.00 (3.00) 235.00 (3.00) 196.00 (3.00) 935.00 (3.00) 106.70 (2.00) 535.00 (2.00) 535.00 (2.00) 535.00 (2.00) | MPU DC144/28 PTS1 ANF SRB2 C' Tono 550 ICS/AEA PK64 PK60 BENCHER BY1 BY2 H-MOUND M | Mains power unit 2m converter Tone squetch unit Automatic notch filter Auto Woodpecker blanker W/RTTY Equipme Reader Complete Packet Amton/RHa etc. Universal Packet TNC Squeeze Key, Black base Squeeze Key, Chrome base MORSE KEYS | 6.90 (2.00) 39.57 (2.00) 46.00 (2.00) 67.95 (2.00) 86.25 (2.00) 2011 239.00 (3.00) 239.00 (3.00) 239.00 (3.00) 67.42 (2.50) 76.97 (2.50) | SMCS 2N Welz Welz Drae Drae Kenpro KP2' | 2N 50239 2 way 'n' Skts 2 way S0239 2 way 'n' Skts 3 way 50239 3 way 'n' Skts IN2 way Switch Miscellaneous Wavemeter 30W Dummy load 100W Dummy load 200W Dummy load | 11.95 (19.49 (19.40 (19 |
| 144-3-100 144-25-16 144-3-180 144-3-180 144-10-180 443-15-0 443-15-0 432-15-0 432-10-10 5 185EN 197P 1900 100 100 | 0 2m, 25W In, 160W out, preamp 2m, 3W in, 180W out, preamp 2m, 10W in, 180W out, preamp 2M 150W in, preamp 2M 10W in, preamp 70 cm, 1W in, 50W out, preamp 70 cm, 10W in, 50W out, preamp 70 cm, 10W in, 50W out, preamp 70 cm, 10W in, 100W out, preamp 70 cm, 10W in, 100W out, preamp 50 cm, 10W in, 10W out, preamp 50 cm, 10W o | 255.00 (3.00) 295.00 (3.00) 295.00 (3.00) 125.00 (3.00) 125.00 (3.00) 235.00 (3.00) 235.00 (3.00) 235.00 (3.00) 535.00 (3.00) 535.00 (2.00) 535.00 (2.00) | MPU DC144/28 PTS1 ANF SRB2 CT Tono 550 ICS/AEA PK64 PK80 BENCHER BY1 BY2 H-MOUND MK703 | Mains power unit 2m converter Tone squelch unit Automatic notch filter Auto Woodpecker blanker W/RTTY Equipme Reader Complete Packet Amton/RHa etc., Universal Packet TNC. Squeeze Key, Black base Squeeze Key, Chrome base MORSE KEYS Up down keyer | 6.90 (2.00) 39.67 (2.00) 46.00 (2.00) 67.95 (2.00) 86.25 (2.00) 239.00 (3.00) 239.00 (3.00) 239.00 (3.00) 67.42 (2.50) 76.97 (2.50) 29.35 (2.00) | SMCS 2N Weiz Wetz Drae Drae Kenpro KP2 DRAE T30 T100 T200 CT20A | 2N 50239 2 way 'n' Skts 2 way S0239 2 way 'n' Skts 3 way S0239 3 way 'n' Skts 1N2 way Switch Miscellaneous Wavemeter 30W Dummy load 100W Dummy load 200W Dummy load 200W Dummy Load 200W Dummy Load 200W Dummy Load | 11.95 (19.49 (19.45) (19.46) (|
| 144:3-100 144:0-10 144:25-16 144:3-180 144:3-180 144:10-18 144:10-18 144:10-18 143:10- | 0 2m, 25W In, 160W out, preamp 2m, 3W in, 180W out, preamp 2m, 10W in, 180W out, preamp 2M 150W in, preamp 2M 10W in, preamp 70 cm, 1W in, 50W out, preamp 70 cm, 1W in, 50W out, preamp 70 cm, 10W in, 50W out, preamp 50 cm, 10W in, 10W out, preamp 10W in, 10W out, preamp 10W in, 10W i | 255.00 (3.00) 295.00 (3.00) 295.00 (3.00) 125.00 (3.00) 125.00 (3.00) 125.00 (3.00) 235.00 (3.00) 235.00 (3.00) 195.00 (3.00) 195.00 (3.00) 535.00 (2.00) 53.50 (2.00) 63.50 (2.00) 63.50 (2.00) 41.50 (2.00) | MPU DC144/28 PTS1 ANF SRB2 Tono 550 ICS/AEA PK64 PK80 BENCHER BY1 BY2 H-MOUND MK703 HK704 | Mains power unit 2m converter Tone squetch unit Automatic notch filter Auto Woodpecker blanker W/RTTY Equipme Reader Complete Packet Amton/RHa etc. Universal Packet TNC Squeeze Key, Black base Squeeze Key, Chrome base MORSE KEYS Up down keyer Up down keyer | 6.90 (2.00) 39.67 (2.00) 46.00 (2.00) 67.85 (2.00) 86.25 (2.00) 2011 329.00 (3.00) 239.00 (3.00) 239.00 (3.00) 67.42 (2.50) 76.97 (2.50) 29.35 (2.00) 19.95 (2.00) | SMCS 2N Welz Welz Drae Drae Kenpro KP2' DRAE T30 T100 T200 CT20A CT20A | 2N 50239 2 way 'n' Skts 2 way 'n' Skts 3 way 50239 3 way 'n' Skts N2 way Switch Miscellaneous Wavemeter 30W Dummy load 100W Dummy load 20W Dummy Load PL259 20W Dummy Load PL259 20W Dummy Load PL259 20W Dummy Load PL259 | 11.95 (19.49 (19.40 (19 |
| 144-3-100 144-25-16 144-3-180 144-3-180 144-10-18 44-3-50 443-2-150 432-150 432-10-10 5 18EN 19P 100 100 100 100 100 100 100 100 100 10 | 0 2m, 25W in, 160W out, preamp 2m, 3W in, 180W out, preamp 0 2m, 10W in, 180W out, preamp 2M 50W out, preamp 2M 50W out, preamp 70cm, 3W in, 50W out, preamp 70cm, 3W in, 50W out, preamp 70cm, 10W in, 100W out, preamp 70cm, 10W in, 10W out, preamp 10cm, preamp 10Cm, 10W out, preamp 10Cm, 10 | 255.00 (3.00) 295.00 (3.00) 295.00 (3.00) 295.00 (3.00) 125.00 (3.00) 125.00 (3.00) 125.00 (3.00) 235.00 (3.00) 235.00 (3.00) 235.00 (3.00) 53.50 (2.00) 53.50 (2.00) 53.50 (2.00) 41.50 (2.00) 36.50 (2.00) | MPU DC144/28 PTS1 ANF SR82 CTono 550 ICS/AEA PK64 PK86 BENCHER BY1 H-MOUND MK703 HK704 HK706 HK707 | Mains power unit 2m converter Tone squetch unit Automatic notch filter Auto Woodpecker blanker W/RTTY Equipme Reader Complete Packet Amton/RHa etc. Universal Packet TNC. Squeeze Key, Black base Squeeze Key, Chrome base NORSE KEYS Up down køyer | 6.90 (2.00) 46.00 (2.00) 46.00 (2.00) 67.85 (2.00) 86.25 (2.00) 29.00 (3.00) 239.00 (3.00) 239.00 (3.00) 67.42 (2.50) 29.35 (2.00) 19.95 (2.00) 19.95 (2.00) 19.35 (2.00) 18.25 (2.00) | SMCS 2N Weiz Wetz Drae Drae Kenpro KP2 DRAE T30 T100 T200 CT20A | 2N 50239 2 way 'n' Skts 2 way S0239 2 way 'n' Skts 3 way S0239 3 way 'n' Skts 1N2 way Switch Miscellaneous Wavemeter 30W Dummy load 100W Dummy load 200W Dummy load 200W Dummy Load 200W Dummy Load 200W Dummy Load | 11.95 (19.49 (19.40 (19 |
| 144-3-100 144-10-10 144-25-18 144-3-180 144-10-10 44-10-50 432-1-50 432-1-50 432-10-10 VPP WPP WPP WPP WPP WPP WPP WPP WPP WPP | 0 2m, 25W In, 160W out, preamp 2m, 3W in, 180W out, preamp 2m, 10W in, 180W out, preamp 2M 150W in, preamp 2M 150W in, preamp 70 cm, 10W in, 50W out, preamp 50 cm, 10W in, 10W out, preamp 50 cm, 10W in, 10W out, preamp 10W in, 10W in, 10W out, preamp 10W in, 10W in, 10W out, preamp 10W in, | 255.00 (3.00) 295.00 (3.00) 295.00 (3.00) 125.00 (3.00) 125.00 (3.00) 235.00 (3.00) 235.00 (3.00) 195.00 (3.00) 195.00 (3.00) 535.00 (2.00) 535.00 (2.00) 63.50 (2.00) 63.50 (2.00) 63.50 (2.00) 63.50 (2.00) 63.50 (2.00) | MPU DC144/28 PTS1 ANF SRB2 Tono 550 ICS/AEA PK60 BENCHER BY1 BY2 HI-MOUND N HK703 HK704 HK706 HK707 HK710 | Mains power unit 2m converter Tone squelch unit Automatic notch filter Auto Woodpecker blanker W/RTTY Equipmo Reader Complete Packet Amton/RHa etc., Universal Packet TNC Squeeze Key, Black base Squeeze Key, Chrome base MORSE KEYS Up down keyer | 6.90 (2.00) 39.67 (2.00) 46.00 (2.00) 67.95 (2.00) 86.25 (2.00) 2329.00 (3.00) 239.00 (3.00) 239.00 (3.00) 239.00 (2.50) 67.42 (2.50) 76.97 (2.50) 29.35 (2.00) 19.95 (2.00) 18.25 (2.00) 18.25 (2.00) 39.95 (2.50) | SMCS 2N Weiz Drae Drae Kenpro KP2: DRAE T30 T100 T200 CT20A CT20A CT20N CT530 DRAE | 2N 50239 2 way 'n' Skts 2 way S0239 3 way 'n' Skts 3 way 50239 3 way 'n' Skts IN2 way Switch Miscellaneous Wavemeter 30W Dummy load 100W Dummy load 20W Dummy Load | 11.95 (19.49 (19.40 (19 |
| 144-3-100 144-10-10 144-25-16 144-3-180 144-10-18 44-3-50 442-1-50 432-1-50 432-10-50 432-10-50 92-10-50 92-10-50 92-10-50 92-10-50 92-10-50 92-10-50 92-10-50 92-10-50 93-10- | 0 2m, 25W in, 160W out, preamp 2m, 3W in, 180W out, preamp 2m, 10W in, 180W out, preamp 2M 150W in, preamp 2M 10W in, preamp 70 cm, 3W in, 50W out, preamp 70 cm, 10W in, 50W out, preamp 50 cm, 10W in, 10W out, preamp 50 cm, | 255.00 (3.00) 295.00 (3.00) 295.00 (3.00) 125.00 (3.00) 125.00 (3.00) 125.00 (3.00) 235.00 (3.00) 235.00 (3.00) 335.00 (3.00) 535.00 (2.00) 55.50 (2.00) 65.50 (2.00) 65.50 (2.00) 65.50 (2.00) 65.50 (2.00) 65.50 (2.00) 65.90 (2.00) 65.90 (2.00) 65.90 (2.00) 65.90 (2.00) 65.90 (2.00) | MPU DC144/28 PTS1 ANF SR82 CT Tono 550 ICS/AEA PK64 PK80 BENCHER BY1 BY2 HI-MOUND N HK703 HK704 HK706 HK707 HK710 HK802 | Mains power unit 2m converter Tone squetch unit Automatic notch filter Auto Woodpecker blanker W/RTTY Equipme Reader Complete Packet Amton/RHa etc. Universal Packet TNC. Squeeze Key, Black base Squeeze Key, Chrome base NORSE KEYS Up down keyer Up down solid brass | 6.90 (2.00) 46.00 (2.00) 46.00 (2.00) 67.85 (2.00) 86.25 (2.00) 239.00 (3.00) 239.00 (3.00) 239.00 (3.00) 67.42 (2.50) 29.35 (2.00) 19.35 (2.00) 19.35 (2.00) 19.35 (2.00) 19.35 (2.00) 19.35 (2.00) 19.35 (2.00) 19.35 (2.00) | SMCS 2N Welz Welz Drae Corpe Kenpro KP2* DRAE T30 T100 T200 CT20A CT20A CT30 CT30 CT30 CT30 CT30 CT30 CT30 CT30 | 2N 50239 2 way 'n' Skts 2 way S0239 3 way 'n' Skts 3 way 50239 3 way 'n' Skts IN2 way Switch Miscellaneous Wavemeter 30W Dummy load 100W Dummy load 20W Pre-set A.T.U. | 11.95 (19.49 (26.50 (19.49 (19 |
| 144-3-100 144-125-16 144-10-10 144-25-16 144-10-10 144-1 | 0 2m, 25W in, 160W out, preamp 2m, 3W in, 180W out, preamp 2 m, 10W in, 180W out, preamp 2 m, 10W in, 180W out, preamp 2 m, 10W in, 180W out, preamp 70 cm, 10W in, 50W out, preamp 70 cm, 10W in, 50W out, preamp 70 cm, 10W in, 50W out, preamp 70 cm, 10W in, 100W out, preamp 70 cm, 10W in, 100W out, preamp 70 cm, 10W in, 100W out, preamp 100 cm, 10W in, 100W out, preamp 100 cm, 10W in, 10W out, preamp 100 cm, 10W in, 10W out, preamp 10W in, 10W in, 10W out, preamp 10W in, 10W in, 10W in, 10W out, preamp 10W in, 10W | 255.00 (3.00) 295.00 (3.00) 295.00 (3.00) 125.00 (3.00) 125.00 (3.00) 125.00 (3.00) 235.00 (3.00) 195.00 (3.00) 195.00 (3.00) 53.50 (2.00) 53.50 (2.00) 63.50 (2.00) 63.50 (2.00) 63.50 (2.00) 63.50 (2.00) 63.50 (2.00) 63.50 (2.00) 63.50 (2.00) 63.50 (2.00) 63.50 (2.00) 63.50 (2.00) 63.50 (2.00) 63.50 (2.00) 63.50 (2.00) 63.50 (2.00) 63.50 (2.00) 63.50 (2.00) 63.50 (2.00) 63.50 (2.00) 63.50 (2.00) | MPU DC144/28 PTS1 ANF SRB2 CT Tono 550 ICS/AEA PK64 PK60 BENCHER BY1 BY2 H-MOUND NHX703 HK704 HK705 HK707 HK710 HK802 HK803 | Mains power unit 2m converter Tone squetch unit Automatic notch filter Auto Woodpecker blanker W/RTTY Equipmo Reader Complete Packet Amton/RHa etc. Universal Packet TNC Squeeze Key, Black base Squeeze Key, Chrome base MORSE KEYS Up down keyer Up down skeyer Up down solid brass Up down solid brass Up down solid brass Up down solid brass | 6.90 (2.00) 46.00 (2.00) 46.00 (2.00) 67.95 (2.00) 86.25 (2.00) 29.01 329.00 (3.00) 239.00 (3.00) 239.00 (3.00) 67.42 (2.50) 76.97 (2.50) 29.95 (2.00) 19.95 (2.00) 19.95 (2.00) 18.25 (2.00) 18.25 (2.00) 86.30 (2.50) 86.30 (2.50) | SMCS 2N Weiz Drae Drae Kenpro KP2: DRAE T30 T100 T200 CT20A CT20A CT20N CT530 DRAE | 2N 50239 2 way 'n' Skts 2 way S0239 2 way 'n' Skts 3 way 50239 3 way 'n' Skts 1N2 way Switch Miscellaneous Wavemeter 30W Dummy load 100W Dummy load 200W Dummy load 200W Dummy Load PL259 20W Dummy Load 20W Dummy Load P.Pugs 300W Dummy Load 2m Pre-set A.T.U. OWER 10-80 HF Tuner | 11.95 (19.45 (19 |
| 144-3-100 144-10-10 144-25-16 144-3-180 144-10-18 144-3-50 443-50 443-10-50 432-1-50 432-10-50 432-10-50 5 15EN DVP 100 100 100 100 100 100 100 100 100 10 | 0 2m, 25W in, 160W out, preamp 2m, 3W in, 180W out, preamp 2m, 10W in, 180W out, preamp 2M 150W in, preamp 2M 10W in, preamp 70 cm, 3W in, 50W out, preamp 70 cm, 10W in, 50W out, preamp 50 cm, 10W in, 10W out, preamp 50 cm, | 255.00 (3.00) 295.00 (3.00) 295.00 (3.00) 295.00 (3.00) 125.00 (3.00) 125.00 (3.00) 235.00 (3.00) 235.00 (3.00) 335.00 (3.00) 335.00 (3.00) 335.00 (2.00) 53.50 (2.00) 63.50 (2.00) 63.50 (2.00) 65.50 (2.00) 65.50 (2.00) 65.90 (2.00) 65.90 (2.00) 65.90 (2.00) 65.90 (2.00) 65.90 (2.00) 65.90 (2.00) 65.90 (2.00) 65.90 (2.00) 65.90 (2.00) 65.90 (2.00) 65.90 (2.00) | MPU DC144/28 PTS1 ANF SR82 CT Tono 550 ICS/AEA PK64 PK80 BENCHER BY1 BY2 HI-MOUND N HK703 HK704 HK706 HK707 HK710 HK802 | Mains power unit 2m converter Tone squetch unit Automatic notch filter Auto Woodpecker blanker W/RTTY Equipme Reader Complete Packet Amton/RHa etc. Universal Packet TNC. Squeeze Key, Black base Squeeze Key, Black base Squeeze Key, Chrome base MORSE KEYS Up down koyer Up down koyer Up down keyer Up down solid brass Up down solid brass Up down solid brass Up down keyer Up down solid brass Up down keyer | 6.90 (2.00) 46.00 (2.00) 46.00 (2.00) 46.00 (2.00) 67.85 (2.00) 86.25 (2.00) 239.00 (3.00) 239.00 (3.00) 239.00 (3.00) 239.00 (3.00) 67.42 (2.50) 76.97 (2.50) 29.35 (2.00) 19.35 (2.00) 19.35 (2.00) 19.35 (2.00) 19.35 (2.00) 39.95 (2.50) 82.65 (2.50) 82.65 (2.50) 82.65 (2.50) 82.65 (2.50) | SMCS 2N Welz Welz Drae Corpe Kenpro KP2* DRAE T30 T100 T200 CT20A CT20A CT30 CT30 CT30 CT30 CT30 CT30 CT30 CT30 | 2N 50239 2 way 'n' Skts 2 way S0239 3 way 'n' Skts 3 way 50239 3 way 'n' Skts IN2 way Switch Miscellaneous Wavemeter 30W Dummy load 100W Dummy load 20W Pre-set A.T.U. | 11.95 (1 19.49 (1 26.50 (1 46.50 (1 15.40 (1 19.90 (1 24.15 (1 |
| 144-3-100 144-10-10 144-25-16 144-3-180 144-3-50 443-25-50 432-1-50 432-1-50 432-10-50 432-10-50 5 18EN 19P 19P 19P 19P 19P 19P 19P 19P 19P 19P | 0 2m, 25W in, 160W out, preamp 2m, 3W in, 180W out, preamp 2 m, 10W in, 180W out, preamp 2 m, 10W in, 180W out, preamp 2 m, 10W in, 180W out, preamp 70 cm, 10W in, 50W out, preamp 70 cm, 10W in, 50W out, preamp 70 cm, 10W in, 50W out, preamp 70 cm, 10W in, 100W out, preamp 70 cm, 10W in, 100W out, preamp 70 cm, 10W in, 100W out, preamp 100 cm, 10W in, 100W out, preamp 100 cm, 10W in, 10W out, preamp 100 cm, 10W in, 10W out, preamp 10W in, 10W in, 10W out, preamp 10W in, 10W in, 10W in, 10W out, preamp 10W in, 10W | 255.00 (3.00) 295.00 (3.00) 295.00 (3.00) 125.00 (3.00) 125.00 (3.00) 125.00 (3.00) 235.00 (3.00) 195.00 (3.00) 195.00 (3.00) 53.50 (2.00) 53.50 (2.00) 63.50 (2.00) 63.50 (2.00) 63.50 (2.00) 63.50 (2.00) 63.50 (2.00) 63.50 (2.00) 63.50 (2.00) 63.50 (2.00) 63.50 (2.00) 63.50 (2.00) 63.50 (2.00) 63.50 (2.00) 63.50 (2.00) 63.50 (2.00) 63.50 (2.00) 63.50 (2.00) 63.50 (2.00) 63.50 (2.00) 63.50 (2.00) | MPU DC144/28 PTS1 ANF SR82 CIS/AEA PK64 PK80 BENCHER BY1 HI-MOUND N HK703 HK704 HK706 HK707 HK803 HK808 HK808 | Mains power unit 2m converter Tone squetch unit Automatic notch filter Auto Woodpecker blanker W/RTTY Equipmo Reader Complete Packet Amton/RHa etc. Universal Packet TNC Squeeze Key, Black base Squeeze Key, Chrome base MORSE KEYS Up down keyer Up down skeyer Up down solid brass Up down solid brass Up down solid brass Up down solid brass | 6.90 (2.00) 46.00 (2.00) 46.00 (2.00) 67.95 (2.00) 86.25 (2.00) 29.01 329.00 (3.00) 239.00 (3.00) 239.00 (3.00) 67.42 (2.50) 76.97 (2.50) 29.95 (2.00) 19.95 (2.00) 19.95 (2.00) 18.25 (2.00) 18.25 (2.00) 86.30 (2.50) 86.30 (2.50) | SMCS 2N Weiz Drae Drae Kenpro KP2' DRAE T30 T100 T200 CT20A CT20N CT530 DRAE TOKYO HI-P HC200 HC400 | 2N 50239 2 way 'n' Skts 2 way S0239 2 way 'n' Skts 3 way 50239 3 way 'n' Skts 1N2 way Switch Miscellaneous Wavemeter 30W Dummy load 100W Dummy load 200W Dummy load 200W Dummy Load PL259 20W Dummy Load 20W Dummy Load P.Pugs 300W Dummy Load 2m Pre-set A.T.U. OWER 10-80 HF Tuner | 11.95 (19.45 (19 |
| 144-3-100 144-10-10 144-25-16 144-10-10 144-25-16 144-3-50 144-10-10 144-10-10 144-10-50 1432-150 1432-10-10 1432-10-10 155EN 1VP 10V | 0 2m, 25W In, 160W out, preamp 2m, 3W in, 180W out, preamp 2m, 10W in, 180W out, preamp 2m, 10W in, 180W out, preamp 2m 10W in, preamp 70 cm, 1W in, 50W out, preamp 70 cm, 10W in, 100W out, preamp 70 cm, 10W in, 100W out, preamp 100 cm, 10W in, 100W out, preamp 100 cm, 10W in, 10W 10W | 255.00 (3.00) 295.00 (3.00) 295.00 (3.00) 295.00 (3.00) 125.00 (3.00) 125.00 (3.00) 125.00 (3.00) 235.00 (3.00) 235.00 (3.00) 235.00 (3.00) 235.00 (3.00) 53.50 (2.00) 53.50 (2.00) 53.50 (2.00) 53.50 (2.00) 41.50 (2.00) 36.50 (2.00) 36.50 (2.00) 109.95 (2.00) 109.95 (2.00) 109.95 (2.00) 109.95 (2.00) 109.95 (2.00) | MPU DC144/28 PTS1 ANF SRB2 C C C C C C C C C C C C C C C C C C C | Mains power unit 2m converter Tone squetch unit Automatic notch filter Auto Woodpecker blanker W/RTTY Equipme Reader Complete Packet Amton/RHa etc. Universal Packet TNC Squeeze Key, Black base Squeeze Key, Chrome base MORSE KEYS Up down keyer Up down solid brass Up down keyer Twin paddle keyer marble base | 6.90 (2.00) 46.00 (2.00) 46.00 (2.00) 46.00 (2.00) 67.85 (2.00) 86.25 (2.00) 239.00 (3.00) 239.00 (3.00) 239.00 (3.00) 239.00 (3.00) 67.42 (2.50) 76.97 (2.50) 19.95 (2.00) | SMCS 2N Welz Drae Drae Kenpro KP2' DRAE T30 T100 T200 CT20A | 2N 50239 2 way 'n' Skts 2 way S0239 2 way 'n' Skts 3 way S0239 3 way 'n' Skts N2 way Switch Miscellaneous Wavemeter 30W Dummy load 100W Dummy load 20W Dummy Load | 11.95 (19.45 (19 |
| SISEN DOVP 1000V 1 | 0 2m, 25W in, 160W out, preamp 2m, 3W in, 180W out, preamp 2m, 10W in, 180W out, preamp 2m, 10W in, 180W out, preamp 2M 10W in, preamp 70 cm, 1W in, 50W out, preamp 70 cm, 3W in, 50W out, preamp 70 cm, 10W in, 100W out, preamp 70 cm, 10W in, 100W out, preamp 10 cm, 10W in, 10W out, preamp 10W in, 10W in, 10W out, preamp 10 cm, 10W in, 10W out, preamp 10W in, 10W out, preamp 10 cm, 10W in, 10W out, preamp 10 cm, 10W out, | 255.00 (3.00) 295.00 (3.00) 295.00 (3.00) 295.00 (3.00) 125.00 (3.00) 125.00 (3.00) 235.00 (3.00) 235.00 (3.00) 335.00 (3.00) 335.00 (3.00) 335.00 (3.00) 335.00 (2.00) 53.50 (2.00) 63.50 (2.00) 63.50 (2.00) 63.50 (2.00) 63.50 (2.00) 63.50 (2.00) 63.50 (2.00) 63.50 (2.00) 63.50 (2.00) 63.50 (2.00) 65.50 (2.00) 65.50 (2.00) 65.50 (2.00) 65.50 (2.00) 65.50 (2.00) 65.50 (2.00) | MPU DC144/28 PTS1 ANF SRB2 C C TO 550 ICS:/AEA PK80 BENCHER BY1 BY2 HI-MOUND N HK703 HK704 HK706 HK707 HK802 HK808 MK704 MK705 KENPRO KP100 | Mains power unit 2m converter Tone squelch unit Automatic notch filter Auto Woodpecker blanker W/RTTY Equipmo Reader Complete Packet Amton/RHa etc., Universal Packet TNC Squeeze Key, Black base Squeeze Key, Chrome base Morss KEYS Up down keyer Up down solid brass Up down solid brass Up down keyer Twin paddle keyer Twin paddle keyer Twin paddle keyer Twin paddle keyer marble base | 6.90 (2.00) 39.67 (2.00) 46.00 (2.00) 67.95 (2.00) 86.25 (2.00) 2329.00 (3.00) 2339.00 (3.00) 2339.00 (3.00) 2339.00 (3.00) 2339.00 (3.00) 67.42 (2.50) 76.97 (2.50) 29.35 (2.00) 19.35 (2.00) 18.25 (2.00) 18.25 (2.00) 39.95 (2.00) 39.95 (2.00) 39.95 (2.00) 39.95 (2.00) 39.95 (2.00) 39.95 (2.00) 39.95 (2.00) 39.95 (2.00) 39.95 (2.00) 39.95 (2.00) | SMCS 2N Welz Welz Drae Drae Conse Kenpro KP2 DRAE T30 T100 T200 CT20A CT20A CT20N CT530 DRAE TOKYO HI-P HC200 HC400 CAP CO. AERIAL TUM SPC3000D | 2N 50239 2 way 'n' Skts 2 way S0239 2 way 'n' Skts 3 way S0239 3 way 'n' Skts 3 way S0239 3 way 'n' Skts IN2 way Switch Miscellaneous Wavemeter 30W Dummy load 100W Dummy load 200W Dummy Lo | 11.95 (1 19.45 (1 19. |
| 1443-100 1444-10-10 1444-25-16 1444-3-100 1444-25-16 1444-3-50 1444-10-50 1432-150 1432-10-50 1432-10-50 1432-10-50 1432-10-50 15EN 10P | 0 2m, 25W In, 160W out, preamp 2m, 3W in, 180W out, preamp 2m, 10W in, 180W out, preamp 2m, 10W in, 180W out, preamp 2M 10W in, preamp 70 cm, 1W in, 50W out, preamp 70 cm, 3W in, 50W out, preamp 70 cm, 10W in, 50W out, preamp 50 cm, 10W in, 100W out, preamp 50 cm, 10W in, 10W in, 10W out, preamp 50 cm, 10W in, 10W in, 10W out, preamp 50 cm, 10W in, | 255.00 (3.00) 295.00 (3.00) 295.00 (3.00) 125.00 (3.00) 125.00 (3.00) 125.00 (3.00) 235.00 (3.00) 235.00 (3.00) 335.00 (3.00) 335.00 (3.00) 535.50 (2.00) 53.50 (2.00) 63.50 (2.00) 641.50 (2.00) 55.90 (2.00) 55.90 (2.00) 55.90 (2.00) 55.90 (2.00) 55.90 (2.00) 55.90 (2.00) 55.90 (2.00) 55.90 (2.00) 55.90 (2.00) 55.90 (2.00) 55.90 (2.00) | MPU DC144/28 PTS1 ANF SR82 CT Tono 550 ICS/AEA PK64 PK80 BENCHER BY1 BY2 HI-MOUND N HK703 HK704 HK706 HK707 HK710 HK803 HK808 MK704 MK705 KENPRO KP100 KP200 | Mains power unit 2m converter Tone squetch unit Automatic notch filter Auto Woodpecker blanker W/RTTY Equipme Reader Complete Packet Amton/RHa etc. Universal Packet TNC. Squeeze Key, Black base Squeeze Key, Chrome base MORSE KEYS Up down keyer Up down solid brass Up down solid brass Up down keyer Twin paddle keyer Twin paddle keyer Twin paddle keyer Twin paddle keyer Squeeze CMOS 230/13.8v Memory 4096 Multi Channel | 6.90 (2.00) 46.00 (2.00) 46.00 (2.00) 46.00 (2.00) 67.85 (2.00) 86.25 (2.00) 239.00 (3.00) 239.00 (3.00) 239.00 (3.00) 239.00 (3.00) 67.42 (2.50) 76.97 (2.50) 19.95 (2.00) | SMCS 2N Welz Drae Drae Kenpro KP2' DRAE T30 T100 T200 CT20A | 2N 50239 2 way 'n' Skts 2 way S0239 2 way 'n' Skts 3 way S0239 3 way 'n' Skts N2 way Switch Miscellaneous Wavemeter 30W Dummy load 100W Dummy load 20W Dummy Load | 11.95 (1 19.49 (1 19. |
| 1443-100 1444-10-10 1444-25-16 1444-3-100 1444-25-16 1444-3-50 1444-10-50 1432-150 1432-10-50 1432-10-50 1432-10-50 1432-10-50 15EN 10P | 0 2m, 25W in, 160W out, preamp 2m, 3W in, 180W out, preamp 2m, 10W in, 180W out, preamp 2m, 10W in, 180W out, preamp 2M 10W in, preamp 70 cm, 1W in, 50W out, preamp 70 cm, 3W in, 50W out, preamp 70 cm, 10W in, 100W out, preamp 70 cm, 10W in, 100W out, preamp 10 cm, 10W in, 10W out, preamp 10W in, 10W in, 10W out, preamp 10 cm, 10W in, 10W out, preamp 10W in, 10W out, preamp 10 cm, 10W in, 10W out, preamp 10 cm, 10W out, | 255.00 (3.00) 295.00 (3.00) 295.00 (3.00) 125.00 (3.00) 125.00 (3.00) 125.00 (3.00) 235.00 (3.00) 235.00 (3.00) 335.00 (3.00) 335.00 (3.00) 535.50 (2.00) 53.50 (2.00) 63.50 (2.00) 641.50 (2.00) 55.90 (2.00) 55.90 (2.00) 55.90 (2.00) 55.90 (2.00) 55.90 (2.00) 55.90 (2.00) 55.90 (2.00) 55.90 (2.00) 55.90 (2.00) 55.90 (2.00) 55.90 (2.00) | MPU DC144/28 PTS1 ANF SRB2 C C TO 550 ICS:/AEA PK80 BENCHER BY1 BY2 HI-MOUND N HK703 HK704 HK706 HK707 HK802 HK808 MK704 MK705 KENPRO KP100 | Mains power unit 2m converter Tone squetch unit Automatic notch filter Auto Wart Y Equipme Reader Complete Packet Amton/RHa etc. Universal Packet TNC Squeeze Key, Black base Squeeze Key, Chrome base MORSE KEYS Up down keyer Up down solid brass Up down keyer Twp paddle keyer Twin paddle keyer | 6.90 (2.00) 39.67 (2.00) 46.00 (2.00) 67.95 (2.00) 86.25 (2.00) 2329.00 (3.00) 2339.00 (3.00) 2339.00 (3.00) 2339.00 (3.00) 2339.00 (3.00) 67.42 (2.50) 76.97 (2.50) 29.35 (2.00) 19.35 (2.00) 18.25 (2.00) 18.25 (2.00) 39.95 (2.00) 39.95 (2.00) 39.95 (2.00) 39.95 (2.00) 39.95 (2.00) 39.95 (2.00) 39.95 (2.00) 39.95 (2.00) 39.95 (2.00) 39.95 (2.00) | SMCS 2N Welz Welz Drae Drae Conse Kenpro KP2 DRAE T30 T100 T200 CT20A CT20A CT20N CT530 DRAE TOKYO HI-P HC200 HC400 CAP CO. AERIAL TUM SPC3000D | 2N 50239 2 way 'n' Skts 2 way S0239 2 way 'n' Skts 3 way S0239 3 way 'n' Skts 3 way S0239 3 way 'n' Skts IN2 way Switch Miscellaneous Wavemeter 30W Dummy load 100W Dummy load 200W Dummy Lo | 11.95 (1 19.45 (1 19. |





Instant credit available.

Mail/Telephone order by cheque or credit card. Cheques cleared before goods despatched.

OPEN TUES.- SAT. 9.00-5.30 (CLOSED MONDAYS)

STOCK ITEMS USUALLY DESPATCHED WITHIN 48 HRS.

DELIVERY PRICES SHOWN IN BRACKETS





OCTOBER 1986 VOL 62 NO. 10 ISSUE 955



THIS MONTH'S COVER

A selection of plastics, die-cast and folded aluminium enclosures



RECEIVER **SPECIAL**

Circuits, Mods, Vintage, etc., plus The Sony AIR-7 Reviewed

> On sale October 9

- 22 PW Review POCOMTOR AFR-2010 decoder Ken Michaelson G3RDG
- 25 28MHz-Our Most Versatile Band A. J. Nailer G4CFY
- 28 Watertight Connections Dave Harrington G3LUL
- 31 Kit Construction—It's Easy Boxing It Up Elaine Richards G4LFM
- 35 ★PW SPECIAL OFFER★ Scarab RTTY System
- 36 Automatic NiCad Charger James A. Brett G6EBR
- 40 E.R.P. Calculations and 50MHz-2 F. C. Judd G2BCX
- **42 PW Review** Scarab RTTY System
- 46 Getting Started, the Practical Way-3 Rob Mannion GM3XFD

Regular Features

72 Advert Index

29 Benny

52 Book Service

68 Bookshelf

49 Club News

18 News

16 Comment 53 On The Air

27 PCB Service 21 Products

52 PW Publications

17 Services

38, 48 Swap Spot

16 Write On



Editorial and Advertisement Offices:

Practical Wireless Enefco House The Quay Poole, Dorset BH15 1PP

☎ Poole (0202) 678558 Prestel 202671191

Editor Geoff Arnold T.Eng(CEI) FSERT G3GSR Assistant Editor Dick Ganderton C.Eng. MIERE G8VFH

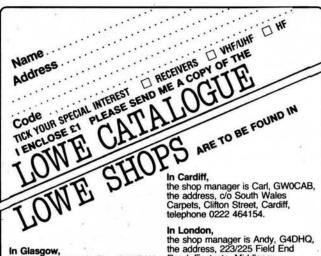
Art Editor Steve Hunt Technical Features Editor Elaine Richards G4LFM Technical Projects Sub-Editor Richard Ayley G6AK Technical Artist Rob Mackie

Advertisement Manager Roger Hall G4TNT Administration Manager

Accounts Annette Martin

COPYRIGHT © PW Publishing Limited 1986. Copyright in all drawings, photographs, and articles published in *Practical Wireless* is fully protected and reproduction or imitation in whole or in part is expressly forbidden. All reasonable precautions are taken by *Practical Wireless* to ensure that the advice and data given to our readers are reliable. We cannot however guarantee it and we cannot accept legal responsibility for it. Prices are those current as we go to press.

Practical Wireless, October 1986



In Glasgow, the shop manager is Sim, GM3SAN, the address, 4/5 Queen Margaret Road, off Queen Margaret Drive, Glasgow, telephone 041-945 2626.

In the North East, the shop manager is Hank, G3ASM, the address, 56 North Road, Darlington. elephone 0325 486121.

In Cambridge.

the shop manager is Tony, G4NBS, the address, 162 High Street, Chesterton, Cambridge, telephone 0223 311230.

In Bournemouth,

Road, Eastcote, Middlesex, telephone 01-429 3256.

the shop manager is Colin, G3XAS, the address, 27 Gillam Road, Northbourne, Bournemouth, telephone 0202 577760.

Although not a shop, there is Atthough not a snop, there is a source of good advice on the South Coast, John, G3JYG. His address is Abbotsley, 14 Grovelands Road, Hailsham, East Sussex. An evening or weekend call will put you in touch with him. His telephone number is 0323 848077.

LOWE ELECTRONICS SHOPS are open from 9.00 am to 5.30 pm, Tuesday to Friday and from 9.00 am to 5.00 pm on Saturday. Shop lunch hours vary and are timed to suit local conditions. For exact details please telephone the shop manager.

AR2002 receiver.



Frequency range of the AR2002 is from 25 to 550 and from 800 to 1300 MHz. Modes of operation are wide band FM, narrow band FM and AM. The receiver has 20 memories, memory scan and a search mode which checks frequencies between user designated limits.

The receiver has a push button keypad for easy frequency entry and

A front panel knob allows the listener to quickly step up or down in either 5, 12.5 or 25 kHz steps from the frequency initially chosen.

The AR2002 has a front panel LED bar "S" meter.

There is a front panel 3.5 mm jack socket for headphone use.

A socket for the optional RS232 interface (RC PACK) is provided on the rear panel. The RC PACK consists of an 8 bit CPU with its own ROM and RAM and with your own computer acting as a dumb terminal many additional operating facilities become available. Of course, if you want to write your course using the RC PACK as an interface then. write your own programs using the RC PACK as an interface then "the sky's the limit".

data equipment.

CD600 RTTY, CW, ASCII, TOR, AMTOR decoder, output for UHF television, monitor and printer, can also be used£188.19 inc VAT, carriage £7.00

built-in display



All advertised prices subject to exchange rate variation

CN460M . . . 140 to 450 MHz, forward 15/150 W, reflected 5/50 W, SO239 connectors £57.73 inc VAT, carriage £1.50

U66V remote head, 140/525 MHz, max 300 W, N type connectors.....£48.00 inc VAT, carriage £1.50




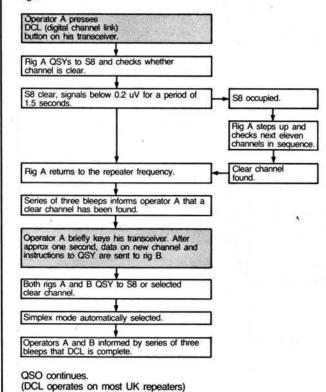
LOWE ELECTRONICS LTD.

Chesterfield Road, Matlock, Derbyshire DE4 5LE Telephone 0629 2817, 2430, 4057, 4995.

send £1 for complete mail order catalogue.

VISA







TR751E and TM2550

Amateurs have for a long time joked about the day when the equipment would take over and there would be no need of them in the shack. This would suit many wives; gardening and painting the house would no longer be a female preserve. But do not worry, this day has not yet dawned. However, certain operations currently performed by the amateur can be done much quicker and whilst mobile, more safely by present day electronics. It used to be no problem finding a clear channel; that is not so today and to find one whilst driving is positively dangerous! And that's where the new DCL system unique to TRIO comes in.

As an inexpensive option, DCL (digital channel link) is available for the two metre TM2550E FM and the TR751E multi-mode mobile transceivers. What does DCL do? Let me explain.

Imagine you are operating mobile using one of the above new rigs, you are on FM and a friend, one of your regular contacts, is using a similar transceiver fitted with the DCL option. You have established contact on S20. The DCS codes in the two rigs match, a simple matter, the relevance I will explain later, DCL is activated on both rigs, you press the channel link button and within seconds both transceivers have QSYed to a new unoccupied channel. The QSO continues and has avoided the interminable "up one" etc and at no time has your attention been taken off the road.

What happened is simple. On pressing the channel link button your transceiver automatically moved to a user designated "base" frequency: In the UK usually S8 (145.200). If the channel was clear (the rig is looking for a channel with signals not above 0.2 uV for a period of 1.5 seconds), the rig adopts this as the new channel. Without human intervention your transceiver returned to \$20, transmitted data identifying the new frequency and instructed the other rig to QSY. Within seconds both rigs are on a new clear channel. A series of three beeps sound to inform you that DCL is complete and your QSO can continue.

To avoid your string of data QSYing every DCL equipped rig within range and listening on S20, it is necessary for the two rigs to recognise each other and, more importantly, ignore the rest. This is simply arranged by a selective call system. The two operators involved knew one another, they always had a contact on their way into work and accordingly both rigs had the same prearranged DCS (digital code squelch) code activated. The system also works for larger nets. As long as the DCS codes match. The DCL system will find that clear channel and QSY each rig.

To answer your questions . . . if that base frequency, S8, had been occupied the rig would have checked the next eleven "S" channels above ie. S9, S10, S11 and so on until one falling within the signal level parameters

If \$20 was in use when the transceiver returned then it would have waited until the channel became clear before transmitting the data.

If no channels are free then the transceiver would continue to scan until either the reset button or press to talk switch restored the rig to the original

In order that data is not lost when QSYing from a repeater, the rig has to be manually keyed in order to send the new clear channel data. On the new frequency both rigs revert automatically to simplex.

I have tried to explain the operation of the DCL system. You will soon be hearing bursts of data as people QSY safely, why not call in at a LOWE shop where we will be pleased to demonstrate the system.

LOWE ELECTRONICS LTD.





Chesterfield Road, Matlock, Derbyshire DE4 5LE Telephone 0629 2817, 2430, 4057, 4995.

send £1 for complete mail order catalogue.



South Midlands

S.M. HOUSE, SCHOOL CLOSE, CHANDLERS FORD IND. EST., CHANDLER

8

OPEN DAY – FOR AMATEURS




10 am - 5 pm SUNDAY 21st SEPTEMBER

10% OFF ALL NEW EQUIPMENT PURCHASED (EXCEPT MASTS) - CASH ONLY CAR BOOT SALE - APPROX. 100 FREE SPACES - NO TABLES

WIN AN FT290R - and NUMEROUS OTHER PRIZES

FREE RADIO SPEC. CHECK. - 1.8 - 430MHz only FREE BEER & SOFT DRINKS - Whilst stocks last.

Numerous local attractions - why not make it a family day out Can't make it on Sunday? Get 10% off at any branch on Saturday 20th Ī 9 8US



YAESU'S NEW SOLID STATE LINEAR

THE FL 7000 IS A MICROPROCESSOR CONTROLLED SOLID STATE LINEAR AMPLIFIER INCORPORATING ALL THE VERY LATEST SEMICONDUCTOR TECHNOLOGY. THE LINEAR, FULLY INTEGRATED AUTOMATIC A.T.U. AND P.S.U. ARE ALL PUSH BUTTON CONTROLLED FROM AN AESTHETICALLY PLEASING FRONT

PANEL INCLUDING TWIN METER MONITORING

SPECIFICATIONS:
Freq. Coverage: All Amateur Bands (inc. WARC)
Power Output: 500W PEP.
Duty Cycle: (SSB) 100% for 30 min.
: (Full carrier) 100% for 2 min.
Size & Weight: 390×130×140mm(WHD), 30Kg (66ibs).

Matching Range: 1.8-2MHz, 25 to 100Ω unbalanced.

All other bands, 16 to 150Ω unbalanced.

Max. Frequency PWR: 600 watts.

VSWR after matching: 1:1 to 1.2:1.

Insertion Loss: <0.5dB when matched.

FL 7000 PHONE FOR BEST PRICE

NO MORE TO BUY!



FT290R & FT767X

Both the FT290RII and the FT767GX feature the very latest in R.F. and microprocessor technology to offer the operator both 1st class performance combined with ease of operation. Why not experience this for vourself, pop in today!



FT 767GX



VHF/UHF SCANNING RECEIVER ALL MODE (INCL. SSB UP TO 460 MHZ) 100 MEMORY CHANNELS

FRG9600 £465 PA4C £14.50



GENERAL COVERAGE HF RX 200 MEMORY CHANNELS VHF/UHF CONVERTER (OPT.) NRD 525 T.B.A.



GENERAL COVERAGE HF RX TWELVE MEMORY CHANNELS 118-174 MHZ WITH OPT. VHF. CONV.

FRV8800 £90 FRG8800 £575

LEEDS SMC (Leeds) 257 Otley Ros (0532) 782321

st. (0246) 453340

STOKE SMC (Stoke) 76 High Stree Talke Pits, St Audsgrove (07816) 72644 9-5.30 Tues-Sat SMC (HUMBERSIDE) S. HUMBERSIDE 247A Fre

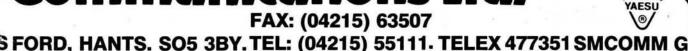
JERSEY SMC (Jersey 1 Belmont 6 St. Helier, Jersey Jersey (0534) 77067

N. IRELAND SMC N. Ireland 10 Ward Avenue Bangor County Dow 0247 464875.

JOHN DOYLE, TRANSWORLD COMMS, NEATH (0639) 52374 DAY (0639) 2942 EVE

JACK McVICAR, SCOTCOMMS, EDINBURGH 031 657 2430

mmunications Ltd.



BUYING A VERSATOWER THEN WHY NOT BUY A JAYBEAM TRIBANDER

30K!

SPECIAL OFFER THIS MONTH FP757 GX SW/MODE P.S.U. £199.00 £129.00 13.5 VOLTS 20 AMP REG

VERSATOWERS - SIMPLY THE **BEST MONEY CAN BUY. FULLY** GALVANISED - EASY TO INSTALL OPERATE - ROTATOR MOUNTING CAPABILITY - LARGE RANGE FROM 30FT to 100FT - PRICES FROM £215 EXCLUDING DELIVERY - MOST EX-STOCK

WHY NOT FIT A JAYBEAM TRIBANDER TO YOUR VERSATOWER. **NEW MK IIIS NOW AVAILABLE** EX-STOCK. TB3 £287.50 TB2 £195.50 TB1 £97.75 VR3 £66.70 LIMITED MKIIS AVAILABLE AT LOWER PRICES - FREE DELIVERY. SPECIAL LIMITED OFFER.

CAVE POUNDS ON A COMPLETE SYSTEM! PHONE FOR DETAILS

OSCAR MOBILE

£18.50

£3.00 £9.00 £18.60 £18.60 £18.60 £24.10 £29.37 £29.37 £33.70 £25.90 £10.47 £9.20 £10.50 £21.30

£5.90 £7.20 £8.60 £11.75 £16.10 £12.45 £6.00 £5.45 £11.50 £23.35

£51.00 £64.00

£43.00

£21.00

€51.00

JD110

UR7 UR7 UR7 UR7 UR3 UR5 CAR S2,5

T

TELESCOR

ELEMENT ONLY, BA 2004 2m ¹/₄ A, 2004 2m ¹/₄ A, 2NE 2m ³/₆ A, 3dB ¹/₄ 786 2m ¹/₆ A, 4.5dB 788 2m ¹/₆ A, ball mt 788F 2m ³/₆ B, ball mt 788F 2m 5.2 258 70cm 5.5dB ¹/₄ 268F 70cm 6.3dB ¹/₄ 358 70cm 6.3dB ¹/₄ 358 70cm 6.3dB ¹/₄ 2005 2007 2.7/5.1

2N6M 50/144

72SM 2S 2m/70cm 38F 2m mobile ele HS770 144/432 duplex

CARRIAGE EXTRA 52 BASES FREE WITH ELEMENTS

OSCAR BASE ANTENNAS

| SAVE F | ~(|
|-----------------------|----|
| JAY BEAN | 1 |
| THIS MONTH'S BAR | |
| TB3 hf 3 ele beam | |
| TB2 hf 2 ele beam | |
| TB1 hf rotary dipole | |
| CK1-2 conv. kit TB1-2 | |
| CK1-3 conv. kit TB1-3 | |
| CK2-3 conv. kit TB2-3 | |
| UGP/2m ground plane | |
| C5 vert. 4 8dBd Eq | |
| LR1/2m vert. 4.3dBd | |
| LR2/2m vert. omni | |
| LW5/2m 5 el 7.8dBd | |
| LW8/2m 8 el 9.5dBd | |
| LW10/2m 10 el 10.5 | |
| LW16/2m 16 el 13.4 | |
| PBM10/2m parabm 11.7 | |
| PMM14/2m parabm 13.7 | |
| 04/2m qd 4 el 9.4dBd | |
| 06/2m qd 6 el 10.9dBd | |
| Q8/2m qd 8 el 11.9dBd | |
| D5/2m 5 over 5 10dBd | |
| D8/2m 8 over 8 11.1 | |
| 5XY/2m 5 el crossed | |
| 8XY/2m 8 el crossed | |
| 10XY/2m 10 el crossed | |
| 10XY/137 Sat Xd yagi | |
| 2XY/B7/G h/ness 137 | |
| X6/2m/X12/70 2m/70cm | |

PL259 UN67/RIGS
PL259 UR67/RIGS
PL259 UR67/RIGS
PL259P UR67 push fit
UR175 reducer 50
UR176 reducer 75
PL259R de luxe UR67
PL259A de luxe UR67
PL259B de luxe UR67
PL259SM metric
URF CRAY SOCKETS-UNDS £83.38 £79.93 PL259M metric
UHF COAX SOCKETS:
CO239F 4 hole fix
SO239F100 de luxe
SO239F100 de luxe
SO239F100 hole fix
SO239SN and tinner
SO239SN and tinner
SO239SN and touer
SO239SP free angle SM
PL256 back/6 female
PL274 back/6 female
M359 elbow mrl
M358 T2F/TIM
M358AF T3F
M458 3F/TM
M558AF T3F
M458 3F/TM
M758SAF T3F
M758S M75MS
M75MS M75MS
M75MS
M75MS M75MS
M75MS M75MS
M75MS M75MS
M75MS
M75MS M75MS
M75MS
M75MS
M75MS
M75MS
M75MS
M75MS
M75MS
M75MS
M75MS
M75MS
M75MS
M75MS
M75MS
M75MS
M75MS
M75MS
M75MS
M75MS
M75MS
M75MS
M75MS
M75MS
M75MS
M75MS
M75MS
M75MS
M75MS
M75MS
M75MS
M75MS
M75MS
M75MS
M75MS
M75MS
M75MS
M75MS
M75MS
M75MS
M75MS
M75MS
M75MS
M75MS
M75MS
M75MS
M75MS
M75MS
M75MS
M75MS
M75MS
M75MS
M75MS
M75MS
M75MS
M75MS
M75MS
M75MS
M75MS
M75MS
M75MS
M75MS
M75MS
M75MS
M75MS
M75MS
M75MS
M75MS
M75MS
M75MS
M75MS
M75MS
M75MS
M75MS
M75MS
M75MS
M75MS
M75MS
M75MS
M75MS
M75MS
M75MS
M75MS
M75MS
M75MS
M75MS
M75MS
M75MS
M75MS
M75MS
M75MS
M75MS
M75MS
M75MS
M75MS
M75MS
M75MS
M75MS
M75MS
M75MS
M75MS
M75MS
M75MS
M75MS
M75MS
M75MS
M75MS
M75MS
M75MS
M75MS
M75MS
M75MS
M75MS
M75MS
M75MS
M75MS
M75MS
M75MS
M75MS
M75MS
M75M \$27.20 £16.68 £21.05 £27.20 £40.83 £53.13 265.49 N PLUGS 50 OHMS: UG536 small UG21 large €29.67 £40.77 £32.14 N SOCKETS SO OHMS:
UGS3 4 hole
NSNI nut inner
UG1052 free small
UG33 free large
N ADAPTORS:
UG37 see large
N ADAPTORS:
UG37 TEPIM
UG28 T3F
UG37 Odobbe male
UG29 double female
UG27 double male
UG37 dou N SOCKETS 50 OHMS: £47.55 £92.00 £30.30 £37.09 £49.45 £33.35 £24.73 C8/70 vert. 6.1dBd bg D8/70 8 over 8 12.3 PBM18/70 parabm 13.1 PBM24/70 parabm 15. LW24/70 24 el 14.8dBd MBM28/70 mult 11.5 £24.73 £40.83 £55.78 £48.24 £59.28 £43.70 MBM48/70 mult 14dBd MBM88/70 mult 16.3 8X7/70 crossed 10dBd 12X7/70 crossed 12dBd CR2/23cm cn ref 613.5 **ICOM** MORSE KEYS

00.66 01.71 00.62 00.75 01.75 01.38 01.05 01.50 01.71 01.60 01.92 02.15 03.14

COAX CONNECTORS

12.04 12.04 13.14 13.14 13.14 13.80 13.80 13.80

£82.65 £78.25 £189.00 £31.00 £28.50 £29.95 £31.00

| • | 00m | |
|-------------------------|--|----------|
| S | HYGAIN | |
| _ | BUY NOW | |
| £0.66 £0.93 £0.18 | There will never be a bett will not be able to repeat with new stocks. | |
| €0.18 | 12AVQ 10-20m vert TD | 281.00 |
| 20.77 | 14AVQ 10-40m vert TD | £109.00 |
| €3.25 | 18V 10-80m tppd coil | £105.00 |
| €2.58 | 103BA 3 el 10m Yagi | £102.00 |
| 21.05 | 105BA 5 el 10m Yagi | £223.00 |
| 20.88 | 153BA 3 el 15m Yagi | £138.00 |
| | 203BA 3 el 20m Yagi | €263.00 |
| 20.66 | 204BA 4 el 20m Yagi | £425.00 |
| 21.71 | 205BA 5 el 20m Yagi | £500.00 |
| 20.62 | D810-15 3 el 10-15m | £213.00 |
| 20.75 | | |
| 20.75 | TH3JR 3 el 10-20m | €303.00 |
| 21.38 | TH2Mk3 3 el 10-20 | \$283.00 |
| 21.05 | EX14 5 el 10-20m | £506.00 |
| €1.50 | QK710 40M kit Ex14 | £145.00 |
| \$1.71 | TH5MK2 5 el 10-20m | €655.00 |
| 21.60 | TH7DXX 7 el 10-20m | £759.00 |
| €1.92 | 392S Mod kit TH6-7 | \$255.00 |
| 22.15 | CARRIAGE PAID | |
| €3.14 | ROTATOR | S |

| TH2Mk3 3 el 10-20 EX14 5 el 10-20m OK710 40M kit Ex14 TH5MK2 5 el 10-20m TH7DXX 7 el 10-20m 392S Mod kit TH6-7 CARRIAGE PAID | \$283.00 \$506.00 \$145.00 \$655.00 \$759.00 \$255.00 | HS770 144/432 duplex GCCA Gutter 4m cble SOCA 4m cable + PL259 SOCALE m cable + PL259 SOCALLR 4m long reach TMCAS trunk mount 6m |
|---|--|---|
| ROTATORS | S | TMCA H.D. trunk mt SOMM magnetic mt 4m |
| S.M.C. search the world the best rotators. We are produce the most suitable installation. FU200 Offset KR250 Small bell KR400 Popular bell | 164 100 100 100 100 100 100 100 100 100 10 | SOWM adj wing mount GCD gutter d/i adj BSD bumper strap HS88BK bumper mt ext CARRIAGE EXTRA £2 BASES FREE WITH ELEMEN |
| KR400RC D1. bell KR600RC MD bell AR40 CDE bell CD45 HD bell HAMTV VHD bell KR500 Elevation KR5400 Az. & elev KR5400A Comp. control KR5600 HD Az. & elev KR5600A Comp. control CARRIAGE PAID | \$159.95 \$209.00 \$119.00 \$218.99 \$359.00 \$139.95 \$245.00 \$289.00 \$357.00 | OSCAR BASE ANT GDX1 Discone 80-480 GDX2 Discone 50-480 GDX2 Discone 100-440 VHFL Discone Rv 100-440 VHFL Discone Rv 1788B14 GP144W 2m vr 16 448B14 GP144W 2m vr 16 448B14 GP2M grind plane 3.4 S0144 SWS quad vert |

COAX SWITCHES

COAX RELAYS

£11. £19. £27.

S2U 2way vhl S2N 2way 'N' KP21N 2way 'N' AN2 2way slide AN3 3way slide POST AND PACKING £1.65

CX120A Cable Entry CX520D 3 'N' CX540D 3 BNC CX600N 3 'N'

CX600NJ 4 'N' ALL P&P £1.50

GDX1 Discone 80-480 GDX2 Discone 50-480 GDXA Discone 100-440 VHFL Discone Rx only 65-520 GP23 2m vrt 7.8d8 1/4 GP144W 2m vrt 6.4d8 1/4 GP144W 2m vrt 6.408 /4 \$25.00 GPV144UX 2m vrt sv 6.408 /4 \$46.00 GPV5S 2m vrt h.duty 64.08 /4 \$27.00 GP2M gmd plane 3.4 \$24.00 GP2M gmd plane 3.4 \$24.00 GP3X 70cm vrt 13.4 \$28.00 \$28.0

MICROV

ML144/30LS MML144/50S MML144/100S MML143/100HS MML432/30L MML432/50 MML432/100 MML432/100 MMG144V

MMG144V MMT144/28R MMC435/600 MMC50/28S MMC432/28S

MMC432/144S

MMK1296/144

| | GPVSS 2m vrt h. duty 64.081/4 GP2M grnd plane 3.4 S0144 SWS quad vert GP432X 70cm vrt 13.4 GP714 70cm vrt 10d8l 70N2V 2m/70cm2.85.7 HS770 144/70 dupkyr | £37. £24. £68. £38. £90. £40. £21. |
|----------------------------|---|--|
| 1000 | JVL QUADLOO | £163. |
| 95 45 60 60 00 | 144-16QL 2m 16dBd 144-26QL 2m 18.5dBd 432-19QL 70cm 16.5 432-27QL 70cm 18.5 | £ £45. £65. |
| 00 | 432-27QL 70cm 18.5 | Đ |

| GP714 70cm vrt 10dBi 70N2V 2m/70cm2.8/5.7 HS770 144/70 duplxr LT606 log 50-500MHz OSCAR CARRIAGE PAID | £90.00 £40.00 £21.30 £163.00 |
|---|---------------------------------------|
| JVL QUADLO | IOP |
| 144-16QL 2m 16dBd | 2 |
| 144-26QL 2m 18.5dBd | 3 |
| 432-19QL 70cm 16.5 | 245.00 |
| 432-27QL 70cm 18.5 | €65.00 |
| 1296-26QL 23cm 18.5 | £49.00 |
| 1296-47QL 23cm 22 | €79.00 |
| 2320-44QL 13cm 21 | €49.00 |
| CARRIAGE EXTRA £2.50 | CACCATEGETE! |

| £2.50 | 243.00 | 100 |
|-------|--------------------|--------------|
| VAVE | M. | 1 |
| | £94.30 | |
| | £106.95 | |
| | £149.95 £159.85 | |
| | £169.95 | |
| | £149.95 | |
| | \$299.00 | |
| | €37.90 | |
| | £236.90 £35.65 | |
| | £35.65 | |
| | £39.90 | W12" |
| | £39.90 | W18" W21" |
| | £129.95 | W21 |
| | | |

| ~ | | | | |
|----------------|--------------|-----------------|---------|------------|
| OAX CAE | LE | RIGGING KITS | £51.75 | carr £5.00 |
| 250R | £3.68/M | 40ft | £54.80 | carr £5.00 |
| 450R | £4.43/M | 50ft | £83.31 | carr £8.00 |
| 4350R | £31p/M | 3011 | 100.01 | Carr 10.00 |
| 7650R | £32p/M | | | |
| 6750R | £69p/M | | | |
| 7075R £32p/M | | | BNOS | |
| 3975R | £56p/M | 25Amp P.S.U. | 202-215 | £149.00 |
| 5775R | £71p/M | 40Amp P.S.U. | | €296.00 |
| RRIAGE £1 UP | | 2M 3/50 no pre- | amo | \$108.00 |
| 50 OVER 20 M | ITRS | 2M 10/50W no p | | £108.00 |
| ELO MAS | 272 | 2M 1/100W | | £181.00 |
| | | 2M 3/100 | | £181.00 |
| PIC 10th SECTI | ONS, GUYED | 2M 10/100 | | £157.00 |
| Y | | 2M 25/160 | | €217.00 |
| £43.0 | 0 carr £5.00 | 70cm 3/50 | | £235.00 |
| €69.5 | 7 carr £6.00 | 70cm 10/50 | | £195.00 |
| 9.883 | 0 carr £8.00 | 70cm 10/100 | | £335.00 |
| | | | | |

POWER METERS HANSEN + S.M.C. IN LINE POWER/SWR BRIDGES P.E.P., AVERAGE 1.8-440MHz

The Hansen range covers 30 quality models with top-of-the-line the FS710. This is a flat frequency response, peak envelope power and average in-line watmeter with many novel leatures. Notable being the power independent. SWR scale – no forward power calibration knob, set friend reading SWR

| FS20D | 3-150MHz | 5/20W | _ | £43.6 |
|------------|--------------|--------------|--------------|---------|
| FS200L | 3-150MHz | 1/1QW | | £43.65 |
| SWR50B | 3.5-150MHz | Twin Meter | | £30.5 |
| SWR3E | 3.5-150MHz | 20/200/1000W | HF | £28.7 |
| FS5S | 1.8-150MHz | 20/200/2000W | HF | £42.7 |
| FS5E | 3.5-150MHz | 20/200/1000W | HF | £42.7 |
| FS711U | 430-440MHz | 5/20W | Head/Display | £43.6 |
| FS711V | 50-150MHz | 20/200W | Head/Display | £43.6 |
| FS711H | 2-30MHz | 20/200W | Head/Display | £43.6 |
| FS301MH | 2-30MHz | 200/2000W | | €42.2 |
| FS301M | 2-30MHz | 20/200W | | £42.2 |
| FS210 | 1.8-150MHz | 20/200W | Auto/SWR | 265.5 |
| FS603M | 430-440MHz | 5/20W | Pep | £62.15 |
| FS601M | 1.8-30MHz | 20/200W | Pep | €62.1 |
| FS300V | 50-150MHz | 20/200W | | 253.5 |
| FS500V | 50-150MHz | 20/200W | Pep | €81.9 |
| FS500H | 1.8-60MHz | 20/200/2000W | Pep | |
| FS50VP | 50-150MHz | 20/200W | | £106.70 |
| FS50HP | 1.8-60MHz | 20/200/2000W | | £106.7 |
| FS710V | 50-150MHz | 15/150W | Pen | £107.8 |
| just direc | t reading SW | R. | | |

| 3-30L Mini (CB style) 3-170L 3.5-170MHz Relative T3-170L | 29.20 Twin Meter £17.25 FS500 |
|---|---|
| Frank Sun | 7.3 |

1.5-150MHz 10/100W



€16.50

| C | ARRIAGE PAID | POST | To Karana | |
|--------------|------------------|------------------------|---------------------------------------|------|
| WA | LL BRACK | | MINI QUA | D |
| | 3 | = / | HO1 | £189 |
| | IALITY GALVAN | | 6-20M 12rt ele | |
| W12" W18" | £8.75 | p&p £2.95 p&p £3.75 | Boom only 4.5i Carriage £4.00 | |
| W21" W24" | £12.07 £13.88 | p&p £3.75 p&p £3.75 | or G4MH mini be only £88.50 carr £ | am |

| ICV751 HF tcvr | £1465.00 |
|---------------------------|----------|
| IC745 tcvr | \$799.00 |
| IC735 HF tovr | £949.00 |
| PS35 PSU | £193.00 |
| PS15 PSU | £158.00 |
| PS55 PSU | £185.00 |
| SM6 | £39.10 |
| ICR71 Receiver | €825.00 |
| IC271E 2m base | €835.00 |
| IC471E 70cm base | £927.00 |
| Higher power units availa | able |
| IC290D All-mode | £542.00 |
| IC27E 2m FM | £399.00 |
| IC47E 70cm FM | £495.00 |
| IC2E 2m | \$225.00 |
| 1C02E 2m | £299.00 |
| ICO4E 70cm | \$299.00 |
| BP3 Ni-cad pack | £29.90 |
| LC3 Case | 26.90 |
| LC11 Case | €9.20 |
| | |

| MET ANTENN | AS |
|----------------------|----|
| 43215B 70cm 5 ele. | |
| 432/17X 70cm crossed | |
| 432/17T 70cm 15dB | |
| 144/19T 2M 14.2dBd | |
| 50/5 6M 5 ele | |
| CARRIAGE EXTRA £2.65 | |

£19.49 £56.55

£45 B8

| MORSE TUTO | RS |
|------------------------|-------|
| Datong D70 go anywhere | |
| battery powered | £56. |
| M/M Morse talker | £115. |
| MAI Moree Coller | CHED |

HK703 straight key HK704 straight key HK706 straight key HK706 straight key HK710 straight key HK710 straight key HK808 straight key HK802 straight key HK803 straight key HK804 straight key HK804 straight key MHK831 st & squeez MK702 single paddle MK702 single paddle MK705 squeeze MK705 squeeze MK705 squeeze

£16.90 £46.00 £46.00 £46.00 £68.00

SMC SERVICE
Free Interlink delivery on major equipment.
Access and Barclaycard over the phone.
Biggest branch agent and dealer network.
Interlink Service contract at £7.30. Biggest stockist of amateur equipment. Same day despatch possible.

GUARANTEE
Importer warranty on Yaesu Musen products.
Ably staffed and equipped Service Department.
Daily contact with the Yaesu Musen factory.
Tens of thousands of spares and test equipment.
Twenty-five years of professional experience.
2 Year warranty on regular priced Yaesu products.



VISA

* FREE FINANCE
On many regular priced items SMC offers
Free Finance (on invoice balances over £120).
20% down and the balance over 6 months or
50% down and the balance over a year. pay no more than the cash price! iils on eligible items on request.



ICOM

IC-28E 2m. FM mini-mobile.

Rx Range 138-174 MHz.

This new 2 metre band transceiver is just 140mm (W) x 50mm (H) x 133mm (D) and will fit nearly anywhere in your vehicle or shack. Power output is 25 watts or 5 watts low power and is supplied complete with an internal loudspeaker.

The large front panel LCD readout is designed for wide angle viewing with an automatic dimmer circuit to control the back lighting of the display for day or night operation.

The front layout is very simple, all the controls are easy to select making mobile operation safe. The IC-28E contains 21 memory channels with duplex and memory skip functions. All memories and

frequencies can be scanned by using the HM-15 microphone provided. Also available is the IC-28H with the same features but with a 45 watt output power.

Options include IC-PS45 13.8v 8A power supply, SP8 and SP10 external speakers, HS15 flexible mobile microphone and PTT switchbox.



IC271 & 471 Multimode Base stations

ICOM can introduce you to a whole new world via the world-communication satellite OSCAR. Did you know that you can Tx to OSCAR on the 430-440 MHz IC-471 and Rx on the 2m IC-271.

By making simple modifications, you can track the VFO's of the Rx and Tx either normally or reverse. This is unique to these ICOM rigs and therefore very useful for OSCAR 10 communications. Digital A.F.C can also be provided for UOSAT etc. This


will give automatic tracking of the receiver with digital

readout of the doppler shift. The easy modifications needed to give you this

unique communications opportunity are published in the December '84 issue of OSCAR NEWS. Back issues of OSCAR NEWS can be obtained from AMSAT (UK), LONDON E12 5EQ. This range includes the IC-271E-10W, IC-271E-25W, 271H-100W and the 70cm versions IC-471E-25W and 471H-75W r.f. output. The 271E has an optional switchable front-end pre-amp. The 271H can use the pre-amp AG-25, with the 471E and 471H using the AG35 mast-head pre-amp. Other options include internal switch-mode PSU's: the 271E and 471E use the PS25 and the 271H and 471H use the PS35.







The ICOM Control System

If you have a BBC Micro (Model B) or Commodore 64 or 128, the ICOM control system can control up to four (or more) ICOM radios in the range IC-751, 735, R71, R7000, 271, 471 and 1271 (and 745 with modification). The help menu shows the available functions.

ect Mode

Select Mode Freq/Memory Scan Mode Scan VFO → Memory Memory Write Memory Clear Set 'SIG' Level Memory File Read Memory File Write

Memory Up/Do VFO/Memory

Speech (If fitted) Quit



IC:735, The Compact

The new ICOM IC-735 is ideal for mobile portable or base station operation. It has a general coverage receiver from 0.1 MHz to 30 MHz and transmits on all amateur bands from 160m to 10m. SSB, CW, AM and FM modes are included as standard. RTTY and Amtor are also possible. The IC-735 has a built-in receiver attenuator, pre-amp, noise blanker and RIT to enhance receiver performance. A 105dB dynamic range with pass band tuning and a sharp I.F. notch filter for superior reception. The twin VFO's and 12 memories can store mode and frequency. The HM12 scanning mic is supplied. Scanning functions include programme scan, memory scan and frequency scan. The IC-735 is one of the first H.F. transceivers to use a liquid crystal display which is easily visible under difficult conditions. Controls that require rare adjustment are placed behind the front panel hatch cover but are immediately accessible. Computer remote control is possible via the RS-232 jack. Output power can be adjusted from 10 to 100 watts with 100% duty cycle. A new line of accessories are available, including the AT150 electronic automatic antenna tuner and the PS55 AC power supply. The IC-735 is also compatible with most of ICOM's existing line of HF accessories. See the IC-735 at your authorised ICOM dealer or contact Thanet Electronics Limited.





ICOM

VHF/UHF FM Handportables

If you want a handheld with exceptional features, quality built to last and a wide variety of interchangeable accessories, take a look at the ICOM range of FM tranceivers. All ICOM handhelds come with an IC-BP3 nicad battery pack, flexible antenna, AC wall charger, belt clip, wrist strap and personal earpiece as standard.

IC-2E/4E, 2 metre and 70cm thumbwheel handportable. These popular handhelds from ICOM are still available. For those Amateurs who require a simple but effective FM transceiver the IC-2E and 4E take some beating. Frequency selection is by means of thumbwheel switches (with 5kHz upswitch) and duplex or simplex facility. Power output is 1.5 watts or 150 milliwatts (2.5 watts is possible with IC-BP5A battery pack).

IC-02E/04E 2 metre and 70cm keypad handportable. These direct-entry CPU controlled handhelds utilize a 16-button keypad allowing easy access to frequencies, memories and scanning. Ten memories store frequency and offset. Three scanning systems, priority, memory and programmable band scan, (the IC-02E now with an improved CPU retains duplex offset). These handhelds have an LCD readout indicating frequency, memory channel, signal strength, transmitter output and scanning functions. Power output is 3 watts or 0.5 watt in low power position for the IC-02E and 2.5 watts or 0.5 watt for the IC-04E. (5 watts is possible with the IC-BP7 battery pack or external 13.8V.DC.)


STOP PRESS. New handheld available. Just released is the IC-12E 23cm keypad handportable, this new transceiver has direct keypad entry for frequency, memories and scanning systems. Ten memories store operating frequency simplex or duplex. An internal power module provides 1 watt or 100 milliwatts of RF power. Five tuning speeds including 12.5kHz and 25kHz.

Also available for ICOM handhelds are a large range of optional extras including a variety of rechargeable nicad power packs, dry-cell battery pack, desk charger, headset and boom mic, speaker mic, leatherette cases and mobile mounting brackets.

For more information on these handportables and other ICOM Amateur equipment contact your local authorised ICOM dealer or Thanet Electronics Ltd.







ICOM

K-3200E Dual-band



If you are a newly licensed or just undecided about which band to first operate, then the ICOM IC-3200E is just the answer. This is a dual-band (144-146/430-440MHz) F.M. transceiver ideally suited for the mobile operator. The IC-3200E has a built in duplexer and can operate on one antenna for both VHF and UHF, and with 25 watts of output power on both bands (the low power can be adjusted from 1 to 10 watts) you can never be far from a contact whether simplex or 2m/70cm repeater.

The IC-3200E employs a function key for low priority operations to simplify the front panel and a new LCD display which is

easy to read in bright sunlight, 10 memory channels will show operating frequencies simplex or duplex, and four scanning systems memory, band, program and priority scan. Try this exciting set from ICOM the IC-3200E, when only the best will do.

Options include IC-PS45 AC power supply, HS15 mobile boom mic, SP10 external speaker, UT23 speech synthesizer and AH32 dual-band mobile antenna.

Telephone us free-of-charge on:

HELPLINE 0800-521145.

---- Mon-Fri 09.00-13.00 and 1400-17.30 ---

This is strictly a helpline for obtaining information about or ordering ICOM equipment. We regret this service cannot be used by dealers or for repair enquiries and parts orders. Thank you

You can get what you want just by picking up the telephone. Our mail order department offers you free same day despatch whenever possible, instant credit, interest free H.P., Barclaycard and Access facility, 24 hour answerphone service.

Listed here are just <u>some</u> of the authorised dealers who can demonstrate ICOM equipment all year round. This list covers most areas of the U.K. but if you have difficulty finding a dealer near you, contact Thanet Electronics and we will be able to help you.

Alyntronics, Newcastle, 091-761002.

Amateur Radio Exchange, London (Ealing), 01-992 5765.

Amcomm, London (S. Harrow), 01-422 9585.

A.R.E. Comms, Earlestown, Merseyside, 09252-29881.

Arrow Electronics Ltd., Chelmsford, Essex, 0245-381673/26.

Beamrite, Cardiff, 0222-486884.

Booth Holdings (Bath) Ltd., Bristol, 02217-2402.

Bredhurst Electronics Ltd., W. Sussex, 0444-400786.

D.P. Hobbs, Norwich, 0603-615786.

Dressler (UK) Ltd., London (Leyton), 01-558 0854.

D.W. Electronics, Widnes, Cheshire, 051-420 2559.

Eastern Communications, Norwich, 0603 667189.

Hobbytronics, Knutsford, Cheshire, 0565-4040. Until 10pm daily. Poole Logic, Poole, Dorset, 0202 683093.
Photo Acoustics Ltd., Buckinghamshire, 0908-610625.
Radcomm Electronics, Co. Cork, Ireland, 01035321-632725.
Radio Shack Ltd., London NW6, 01-624 7174.
R.A.S. Nottingham, 0602-280267.
Ray Withers Comms, Warley, West Midlands, 021-421 8201.
Scotcomms, Edinburgh, 031-657 2430.
South Midlands Comms. & branches, 0703 867333.
Tyrone Amateur Electronics, Co. Tyrone, N. Ireland, 0662-42043.
Reg Ward & Co. Ltd., S.W. England, 0297-34918.
Waters & Stanton Electronics, Hockley, Essex, 0702-206835.





SITUATED AT SOUTHERN END OF M23 — EASY ACCESS TO M25 AND SOUTH LONDON

| RE | CEIVERS | £ | c&p) |
|-------|--------------------------|--------|------------------|
| lcom | ICR71 | 789.00 | (-) |
| Trio | R2000 | 518.00 | () |
| Trio | VC10 V.H.F. Converter | 139.00 | (2.00) |
| Yaesu | FRG8800 | 575.00 | (-) |
| Yaesu | FRV8800 V.H.F. Converter | 90.00 | (2.00) |

| | ANSCEIVERS | 1705 00 | - |
|-------|------------|---------|----|
| Trio | TS940S | 1795.00 | - |
| Trio | TS930S | 1395.00 | (- |
| Trio | TF4405 | 950.00 | (- |
| Trio | TS430S | 750.00 | (- |
| Trio | TS830S | 898.00 | (- |
| Trio | TS530SP | 779.00 | (- |
| Yaesu | FT980 | 1759.00 | (- |
| Yaesu | FT757GX | 879.00 | (- |
| lcom | IC745 | 989.00 | 1- |
| lcom | IC735 | 899.00 | 1- |

| 2.M. | TRANSCEIVERS | £ | (c&p |
|-----------|-----------------------------|--------|--------------|
| Trio | TH21E Handheld | 189.00 | (-) |
| Trio | TR2600E Handheld | 299.00 | () |
| Trio | TM201A 25w F.M. mobile | 296.00 | () |
| Trio | TR751E 25w multimode | 525.00 | () |
| Trio | TS711E base station | 770.00 | () |
| Yaesu | FT290R Portable multimode | 369.00 | (—) |
| Yaesu | FT203R +FNB3 Handheld | 225.00 | () |
| Yaesu | FT209RH +FNB3 Handheld | 275.00 | (-) |
| Yaesu | FT270RH 45w F.M. mobile | 399.00 | (-) |
| Yaesu | FT2700R 2M/70cm F.M. mobile | 499.00 | (-) |
| Yaesu | FT726R base station (70cm | | 8.8 |
| i naccomi | optional) | 899.00 | () |
| Icom | IC2E Handheld | 199.00 | () |
| Icom | IC02E Handheld | 299.00 | (-) |
| lcom | IC27E 25w mobile | 399.00 | () |
| lcom | IC271E base station | 779.00 | (-) |
| lcom | IC3200E 2M/70cm F.M. mobile | 529.00 | () |

| STAT | ON ACCESSORIES | £ | (c&p |
|--------|-----------------------------------|-------|--------|
| Drae | V.H.F. wavemeter | 27.50 | (1.50) |
| A.K.D. | V.H.F. wavemeter | 24.95 | (1.50) |
| Yaesu | FF501DX low pass filter 30MHz 1kW | 33.00 | (2.00) |
| Trio | LF30A low pass filter 30MHz 1kW | 27.70 | (2.00) |
| Adonis | AM303G desk mic with pre-amp | 46.00 | (2.00) |
| Adonis | AM503G desk mic with compression | 59.00 | (2.00) |
| S.M.C. | Polar-phaser II | 49.00 | (2.50) |

| Welz | CH20N 1300MHz N skts. | 46.50 | (1.50) |
|----------------|-----------------------------|-------|--------|
| Welz | CH20A 900MHz SO239 skts. | 26.50 | (1.50) |
| SA 450N | 2way diecast 500MHz N skts. | 22.00 | (1.00) |
| SA 450 | as above but SO239 skts. | 14.95 | (1.00 |
| Drae | 3way N skts. | 19.90 | (1.00 |
| Drae | 3way SO239 skts. | 15.40 | (1.00 |
| CS 4 | 4way B.N.C. skts. 1500MHz | 26.08 | (2.00) |

| V.H.F. | SCANNING RECEIV | /ERS | |
|---------------|-----------------|--------|----|
| Icom Yaesu | ICR7000 | 899.00 | - |
| Yaesu | FRG9600 | 465.00 | - |
| A.O.R. | AR2002 | 435.00 | 1- |
| Signal | R532 "Airband" | 209.00 | - |

| V.H.F. | HANDHELD RECEIVERS | | |
|----------------------------|-----------------------|--------|----------------------------|
| F.D.K. F.D.K. Signal | ATC720 "Airband" | 189.00 | (2.50) (2.00) (2.00) |
| F.D.K. | RX40 141-179 Mhz F.M. | 159.00 | (2.00) |
| Signal | R537S "Airband" | 64.89 | (2.00) |

| Trio | TH41E Handheld | 220.00 | 1- |
|-------|------------------------|--------|----------|
| Trio | TR3600E Handheld | 324.00 | i- |
| Trio | TM401A 12w mobile | 350.00 | <u>(</u> |
| Trio | TS811E base station | 895.00 | (- |
| Yaesu | FT703R +FNB3 Handheld | 255.00 | (- |
| Yaesu | FT709R +FNB3 Handheld | 285.00 | (- |
| Yaesu | 70cm module for FT726R | 309.00 | (- |
| lcom | IC4E Handheld | 285.00 | (- |
| lcom | IC04E Handheld | 299.00 | (- |
| lcom | IC471E base station | 889.00 | (- |

| HI-Q | Balun 1:1 5kW P.E.P. | | 11.95 | (1.00) | |
|-----------|------------------------|-----------|-------|--------|---|
| Ralcom | Balun 4:1 1kW | | 11.20 | (1.00) | |
| Ralcom | 7.1MHz Epoxy Traps (p | air) | 9.95 | (1.50) | |
| Self Ama | Igamating Tape 10M×25r | nm | 3.95 | (0.75) | ı |
| T-piece p | olyprop Dipole centre | | 1.60 | (0.25) | |
| Small ce | ramic egg insulators | | 0.50 | (0.15) | ı |
| Large ce | ramic egg insulators | | 0.75 | (0.15) | |
| CABLE | S ETC. | | | | ĺ |
| URM67 | low loss coax 50 ohm | per metre | 0.75 | (0.25) | l |

| URM67 | low loss coax 50 ohm | per metre | 0.75 | (0.25) |
|---------|----------------------------|-----------|------|--------|
| UR76 | 50 ohm coax dia, 5mm | per metre | 0.30 | (0.10) |
| UR70 | 70 ohm coax | per metre | 0.35 | (0.10) |
| UR95 | 50 ohm coax dia. 2.3mm | per metre | 0.40 | (0.10) |
| 4mm | Polyester Guy Rope (400kg) | | 0.20 | (0.10) |
| 50mtrs. | 16 swg hard drawn copper | | 6.90 | (1.50 |

| ANTER | INA TUNER UNITS | | |
|-------|------------------------------|--------|-------|
| Yaesu | FRT7700 Short wave listening | 53.50 | (2.00 |
| Yaesu | FC757AT | 318.00 | (- |
| Trio | AT230 | 170.00 | (2.50 |
| Trio | AT250 auto | 314.00 | (- |
| Daiwa | CNW518 High power | 258.00 | (- |

| OTHER | BANDS | | |
|----------------|------------------------------|-------------|----|
| Yaesu Yaesu | FT690R 6M portable | 399.00 | 1- |
| Yaesu | 6M module for FT726R | 228.00 | (- |
| Yaesu | 21/24/28 H.F. module for FT. | 726R 249.00 | 1- |
| Yaesu | IC1271E 1.2 GHz | 1099.00 | (- |

- PRICES CORRECT AT TIME OF GOING TO PRESS



BREDHURST ELECTRONICS LTD HIGH ST, HANDCROSS, W. SX. RH17 6BW (0444) 400786

NEW Y

BLUE STAR RALLY

ORGANISED BY



THE TYNESIDE AMATEUR RADIO SOCIETY

IN ASSOCIATION WITH

NEWCASTLE BREWEI

Saturday 7th March 1987

From 11am to 5pm

North East Exhibition Centre

High Gosforth Park (Newcastle Racecourse)

- Usual Trade Exhibitors
- Morse Tests Bring & Buy Stall
 - Spacious Free Car Parking
 - Licenced Bar & Refreshments
 - Talk-in Station

Enquiries to: G6VEG QTHR 091 286 6908; GØDZG QTHR 091 274 2840; G4KOT 091 234 1148 (AFTER WORKING HOURS)

SSTV – RTTY AMTOR – CW

THE RX-4 MULTIMODE RECEIVE PROGRAM NOW FEATURES

SSTV 8, 16, 32 sec, frames. Keyboard grey scale adjustment.
RTTY 4 baud rates, any shift.
RTTY and AMTOR selectable unshift-on-space. Tones directly displayed on a tuning scale for really easy and accurate tuning.
CW selectable software filters and controllable autotrack to 250wpm.

All text and pictures can be stored, recalled, saved and printed.

Spectrum needs no hardware. BBC-B, CBM64, VIC20 use the same interface as our RTTY and CW transceive program, see below.

Tape £25. Disc £27 (BBC: state 40/80 track)

RTTY and CW TRANSCEIVE

Split screen, type ahead, 26 large saveable memories, auto CR/LF, CW to 250 wpm, QSO

review and more.

For BBC-B, CBM64, VIC20. Tape £20, Disc £22. Interface kit £5, ready-made with all connections £20 (state rig if transceive). Kit available only with software.

Both these programs can use a T.U. on CW and RTTY instead.

Great Morse Tutor, Logbook, Locator, RAE Maths programs, too. More details about everything in previous adverts.

technical software (PW)

Fron, Upper Llandwrog, Caernarfon, Gwynedd LL54 7RF. Tel. 0286 881886

THE UKS LEADING STOCKIST OF BOXES HANDLES AND ACCESSORIES

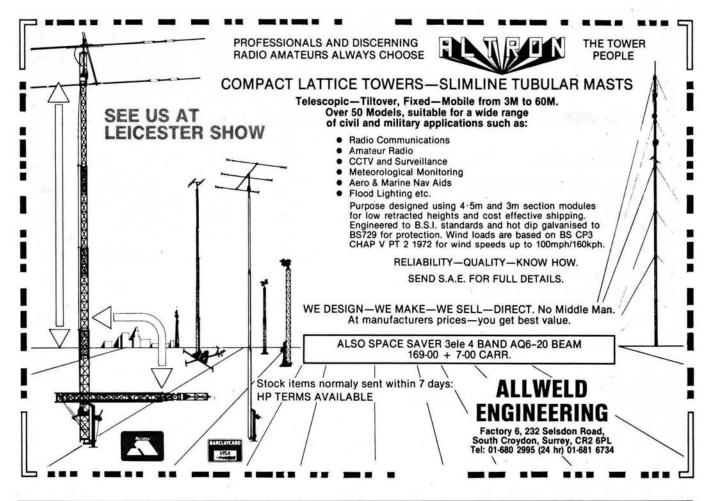
- * All types available Plastic, Aluminium, Steel
- ★ Choose from 1100 styles in 750 different sizes
- * Large range of Handles, Knobs, Feet, LEDs etc..

Huge, 104 page catalogue — full of illustrations, sizes, drawings and comprehensive information so that picking the right box for your latest project is easy!

Send just £2 for catalogue which contains two £1 discount vouchers for use when you order.

9-10 Park Street Industrial Est., Aylesbury, Bucks. HP20 1ET Telephone: (0296) 20441

Enormous Stocks - Fast Delivery







CB TO 10 FM CONVERSION BOARDS, suits all UK FM CB rigs to give 29.31 to 29.70MHz. Size only 63×40×13mm. Built and aligned board SC29 £15. Or send your rig and we'll fit it. £28 inc. return P&P for mobiles. £31 inc. for base rigs.

MULTIMODE CB CONVERSIONS, send your 120 channel rig and we'll convert it to give 28.01 to 29.70MHz in straight sequences without gaps. Colt 1200DX, Cobra 148, Hy Gain 5, Multimode 2, Major M360, Tristar 747 & 777, Super Star 360, Concorde, etc., £52.50 inc. return P&P. Jumbo or Colt Excalibur 1200, £55. 80 Channel rigs such as Stalker 9 or Major M588 are modified to give 28.31 to 29.70MHz in straight sequence without gaps. £45.00 inc. return P&P. 200 Channel in 4 bands of 50 are converted to give 28.00 to 30.00MHz or 28.00 to 29.70MHz as required. Super Hy Gain 5, Lafayette 1800, Super Star 2000. £41.50 inc. return P&P. Nato 2000 £48.50, Super Star 2000-5×40CH £66.00. Colt 1600, 4×40CH, £59.50. FREQUENCY MODEM adds FM to synthesized rigs with 455KHz IF. Type FM 455, PCB kit £6.50, PCB built £9.50.

FREQUENCY DEMODULATOR adds FM to receivers with 455KHz-IF, suits R600 & R1000. Type FD455, PCB kit £5.50, PCB built £7.50.

FREQUENCY MODULATOR adds FM to synthesized rigs or rigs with clarifier, Type FM1000, PCB kit £3.00, PCB built £4.00.

RECEIVE CONVERTERS 2, 4 or 6 Metre aerial input with 10 metre IF or 4, 6, 10 or 20 metre aerial input with 2 metre IF, 26dB gain, low noise with OSC output. Types RC2-10, RC4-10, RC6-10, RC4-2, RC6-2, RC10-2, RC20-2. PCB kit £17.25, PCB built £24.50, Boxed kit £25.00, Boxed built £35.25.

TRANSMIT CONVERTERS, 2, 4, or 6 M, aerial output with 10 M, IF, 10 M 25mW to 1W drive 500mW output, matches receive converters. Types TC2-10, TC4-10, TC6-10, PCB kit £16.50, PCB built £25.75, Boxed kit £36.50, Boxed built £50.00.

TRANSMIT & RECEIVE CONVERTERS, combination boxed unit, 500mW output, types TRX2-10, TRX4-10, TRX6-10, Boxed kit £49.00, Boxed built £89.50.

TRANSCEIVE CONVERTER, single board version of receive & transmit converters, 500mW output, with repeater shift facility. Types TRC2-10, TRC4-10, TRC6-10, PCB kit £39, PCB built £54, Boxed kit £54, Boxed built £83.25.

TRANSMIT AMPLIFIER, unswitched, suitable for Transmit Converters, Transceive Converters and MEON, 500mW in, 20W min output. Types TA2U2, TA4U2, TA6U2 PCB built & tested £48.75. Built in diecast box & tested £53.

RECEIVE PREAMPS 2, 4, 6 or 10 metre, RF & DC switched, 0-20dB variable gain, low noise, 100W handling. Types RP2S, RP4S, RP6S, RP10S. Also masthead version DC coax fed, types RP2SM, RP4SM, RP6SM, PCB kit £12, PCB built £16.75, Boxed kit £20.25, Boxed built £27.00.

NOISE SQUELCH squelches rig when noise is high. Allows reception between noise bursts. Type NS1000, PCB kit £7.25, PCB built £10.25.

VAT & P&P INC PRICES
Delivery within 14 days subject to availability. 24 hr answering.



UNIT B6, MARABOUT INDUSTRIAL ESTATE, DORCHESTER, DORSET. TEL: 0305 62250



B.N.O.S.

1986 PRICE LIST

| 2M LINEARS | i wan | 70CM LINEARS | The same | PO | WER S | UPP | LIE | 3 |
|-------------------------|-----------------------------|---------------------|----------|------------------|--------------|--------------|--------------|--------------|
| LP144-3-50 | 125.00 | L432-1-50 | 195.00 | 12/6A | | | Viii | 69.00 |
| LP144-10-50 | 125.00 | L432-3-50 | 195.00 | 12/12A | | | | 115.00 |
| L144-1-100 | 172.50 | L132-10-50 | 155.00 | 12/25A | | | | 169.00 |
| L144-3-100 | 172.50 | L432-3-100 | 295.00 | 12/40 | | 2020 | | 345.00 |
| L144-10-100 | 150.00 | L432-10-100 | 295.00 | | OFESSIO | | | |
| L144-25-160 | 230.00 | L432-25-100 | 255.00 | VOLTAC | E MODE | LS A | VAILA | BLE |
| L144-3-180 | 270.00 | LPM432-1-50 | 235.00 | a lake | NICA | DS | | |
| L144-10-180 | 270.00 | LPM432-3-50 | 235.00 | | 12. | | | |
| LPM144-1-100 | 197.50 | LPM432-10-50 | 195.00 | Format | Capacity | 1-9 | Price | 25-49 |
| LPM144-3-100 | 197.50 | LPM432-3-100 | 335.00 | AAA | (Ah) 0.18 | 2.23 | 2.12 | 2.01 |
| LPM144-10-100 | 175.00 | LPM432-10-100 | 335.00 | N* | 0.15 | 2.00 | 1.90 | 1.81 |
| | - New York Continues of the | LPM432-25-100 | 295.00 | 1/3AA | 0.10 | 1.50 | 1.43 | 1.35 |
| LPM144-25-160 | 255.00 | - | _ | 1/2AA | 0.24 | 1.20 | 1.14 | 1.08 |
| LPM144-3-180 | 295.00 | 6M LINEARS | | AA AA (Super) | 0.50 0.60 | 1.23 1.35 | 1.17 1.28 | 1.11 |
| LPM144-10-180 | 295.00 | OW LINEARS | | AA* (Super) | 0.50 | 1.25 | 1.19 | 1.13 |
| NEW LOW-PASS FIL | TERC | LP50-3-50 | 135.00 | 1/2A* | 0.45 | 1.40 | 1.33 | 1.26 |
| NEW LOW-PASS FIL | 11-15 | LP50-10-50 | 135.00 | RR | 1.20 | 2.38 | 2.26 | 2.15 |
| F50-L/U | 24.95 | LPM50-10-100 | 195.00 | C | 2.20 | 3.10 | 2.95 | 2.80 |
| F70-L/U | 24.95 | | _ | D (SUB) | 1.20 | 3.25 5.75 | 3.09 5.46 | 2.93 |
| F144-L/U | 24.95 | 4M LINEARS | min in | p. | 4.0 4.0 | 5.80 | 5.51 | 5.19 5.23 |
| F144-L/N | 28.50 | JW EINEANS | | F | 7.0 | 8.63 | 8.20 | 7.79 |
| F432-L/N | 28.50 | LPM70-10-100 | 195.00 | PP3 | 0.11 | 5.25 | 4.99 | 4.74 |
| Available direct | or fro | m all good radio de | alore | CAE to | r mor | - de | toil | _ |

Available direct or from all good radio dealers. SAE for more details.



Delivery Free (For orders over £10) those under add £1 to order total Securicor 'B' available at £5 extra



DON'T FORGET OUR NEW ADDRESS BNOS ELECTRONICS LTD. DEPT PW, STEBBING, ESSEX CM6 3SL. Tel (037186) 681

AMATEUR ELECTRONICS UK G6XBH R.A.S. (Nottingham) G1RAS **Radio Amateur Supplies** Tel: 0602 280267 **G8UUS** Visit your Local Emporium Large selection of New/Used Equipment on Show AGENTS FOR: F.D.K. ACCESSORIES: Welz Range F.D.K. Welz Range AZDEN Microwave Modules COM Adonis Mics YAESU Mutek Pre-Amps ALINCO Barenco Mast Supports KEMPRO DRAE Products BNOS Linears & P.S.U.'s AGENTS FOR CELLNET AND VODAFONE RADIOS AZDEN ICOM YAESU AERIALS, Tonna, Halbar, New Diamond Range of Mobile Whips, Jaybeam BRING YOUR S/H EQUIPMENT IN FOR SALE JUST GIVE US A RING Monday: CLOSED Tuesday-Saturday: 10.00am to 5.00pm 3 Farndon Green, Wollaton Park, Nottingham NG8 10U Off Ring Rd., between A52 (Derby Road) & A609 (Ilkeston Road)





LOWE ELECTRONICS LIMITED Chesterfield Road, Matlock, Derbyshire DE4 5LE Telephone 0629 2817, 2430, 4057, 4995

PHOTO MAIL ORDER ACOUSTICS LTD. TEL: 0908 610625



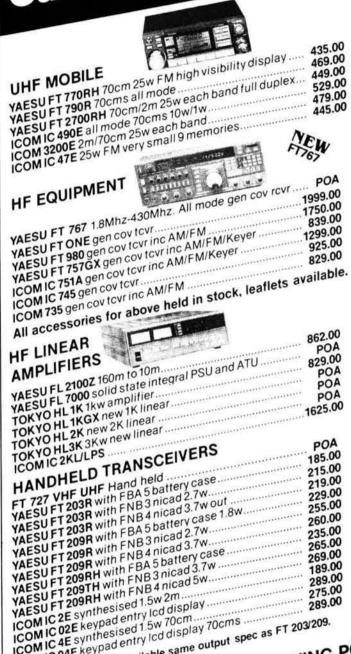
58 HIGH STREET, NEWPORT PAGNELL, BUCKS, MK16 8AQ

| TS440S | Trio | | | SWC2 | Optional coupler for SW200 140-150MHz | 25.50 | P&P (1.50) | FT2700R | 2m/70cm/25W/25W | 499.00 | Par (- |
|--|--|---|--|--|---|---|--|--|--|--|--|
| 134403 | NEW Amateur band transceiver/ | 200722 | P&P | SWC3 SWC4 | 2KW HF coupler for SW200A/B 23cms coupler for SW200A/B | 30.20 | (1.50) (1.50) | MMB10- NC9C | Mobile Bracket FT209/709 Charger | 8.50 10.00 | (1.00 |
| PS50 | General coverage RX Heavy Duty PSU for TS440S | 950.00 192.60 | (3.00) | VHF Receivers | Escris coupler for SH200VD | 33.30 | (1.50) | PA3 FNB2 | Car Adaptor/Charger | 19.00 25.00 | (1.0 |
| T440 S940S | AUTO ATU 101 1544U5 | 125.00 1795.00 | (3.00) | NEW | | | - 1 | YM24A FT726R | Spare Battery Pack Speaker Mike FT208/708 2m Base Station | 27.00 | (1.00 |
| S930S S830S | | 1395.00 898.00 | (-) | R7000 | VHF/UHF Scanning Receiver | 2899.00 | 12.001 | 430/726 | 70cm Module for above | 899.00 309.00 | (2.50 |
| T230 P230 | All Band ATU/Power Meter | 170.65 | (2.00) (1.50) | AOR 2002 | VHF/UHF continuous coverage scanner | 435.00 | (3.00) | FRG8800 FRV8800 | HF Receiver Converter 118–175 for above | 575.00 90.00 | (1.50 |
| 530SP | External Speaker Unit with filters 160m-10m Transceiver | 51.43 779,79 | (-) | FRG9600 HX2000E | 60-905MHz scanning receiver Handheld VHF UHF scanner | 465.00 269.00 | (3.00) | MH188 MD188 | Hand 600 8pin mic Desk 600 8pin mic | 17.50 75.00 | (1.00 |
| 430S 430 | 160m-10m Transceiver Matching Power Supply | 750.00 139.01 | (3.00) | R537S R532 | Handheld airband receiver Mobile Base Portable airband receiver | 64.90 209.88 | (3.00) (2.50) (3.00) | MF1A3B | Boom mobile mic | 23.00 | (1.00 (1.00 (1.00 |
| 430 | Matching speaker Mobile Mounting Bracket | 39.50 13.56 | (1.50) | H332 | - Sony Products | 209.00 | (3.00) | YH77 YH55 | Lightweight phones Padded phones | 17.50 17.50 | (1.00 |
| 8430 1430 | FM Board for TS430 | 45.00 | (1.50) | 2001D | 150KHz-30MHz, 76-108MHz, 108-13 | 6MHz 32 | _ | YH1 YH2 | L/weight Mobile H/set-Boom mic L/weight mobile h/set-boom mic | 17.00 17.00 | (1.00 |
| P120 C50 | Base Station External Speaker Dual Impedance Desk Microphone | 33.33 39.56 | (1.50) | | memories AM/SSB/FM broadcast/Airbar | nd 329.95 | (3.00) | SB1 | PTT Switch Box 208/708 | 18.50 | (1.00 |
| C35S F30A | Fist Microphone 50K ohm IMP HF Low Pass Filter 1kW | 18.65 27.70 | (1.50) (1.00) (1.00) | 7600D | 150KHz-30MHz, 76-108MHz, 10 mem SS8-FM broadcast receiver 108-136MHz, 144-174MHz, 76-108MHz | 179.95 | (3.00) | SB2 SB10 | PTT Switch Box 290/790 PTT Switch Box 270/2700 | 16.00 | (1.00 |
| K88A | 6KHz AM filter for TS430S/440S | 42.38 | (1.00) | Air-7 | 108-136MHz. 144-174MHz. 76-108MH MW/SW superb handheld receiver | 12 + LW/ 249.95 | (3.00) | QTR24D | World Time Clock | - 39.00 | (1.00 |
| K88C K88CN | 500Hz CW filter for TS430/440/830/530 270Hz CW filter for TS430/440/830/530 | 46.89 | (1.00) | | - Icom Products - | | | NEW FT767GX | HF Gen. Coverage trans. with optional | VHF/UHF/ | |
| (88S) (88SN | 2.4KHz SSB filter for TS440S 1.8KHz SSB filter for TS430/440/830/53 | 43.22 | (1.00) | IC751A IC735 | HF Transceiver | 1399.00 | (-) | FL7000 | 6M modules Solid state linear with built in auto ATL | P.O.A. | = |
| C85 | Deluxe Desk Mic with Audio Compensator | 87.58 | (2.50) | IC735 PS15 | New HF Transceiver P.S. Unit | 899.00 149.50 | (4.00) | FT727G | Dual band handheld transceiver 144 | | |
| C42S C40S | Up-Down Hand Mic 8-Pin 500 Ohm Up-Down Hand Mic 6-Pin 500 Ohm | 18.10 17.05 | (2.50) (1.50) (1.50) | PS30 SM6 | Systems p.s.u. 25A Base microphone for 751/745 | 343.85 39.10 | (1.00) | FT290R | 430-440MHz up to 5W on each band MKII, 2M multimode portable with opt | tional 25W | (- |
| C60A | Desk Mic with built-in Pre-amp | 71.25 | (2.50) | IC290D | 2m 25w M/Mode | 519.00 | (-) | | - Power Cumplies | P.O.A. | (- |
| 1201A 21E | 2M 25W mobile 2M Mini-Handhelds | 296.09 189.30 | (-) | IC271E IC271H | 2m 10W M/Mode Base Stn. 100W version of above | 649.00 979.00 | (-) | DRAE | Power Supplies | | |
| MC1 | 70cm Mini-Handhelds Headset with vox for TH21E/41E/2600/36 | 220.95 | (-) | ICR71 ICO2E | General Coverage Receiver 2m H/Held | 789.00 299.00 | (-) (-) (1.00) | 4 amp | 0.50 (2.00) 6 amp 3.00 (2.50) 12 amp | 69.00 | (2.50 |
| 28 | case for TH21E/41E | 10.20 | (2.00) (1.00) | IC04E | 70cm handheld | 299.00 | (-) | 12 amp 8 | 3.00 (2.50) 12 amp 6.50 (3.00) 25 amp | 115.00 169.00 | (2.50) (3.00) (4.00) |
| 29 21 | case for TR2600/3600 DC/DC converter for TH21E/41E | 20.95 21.50 | (1.50) (1.50) | BC35 HM9 | Base Charger Speaker mic | 67.85 20.70 | (1.00) | 24 amp 12 | 5.00 (4.00) 40 amp | 345.00 | (4.00) |
| 26 1211E | DC/DC converter for TR2600/3600 2m FM Mobiles 25W | 21.50 22.05 398.00 466.18 | (1,50) | LC11 BP4 | Case for IC02E-04E Empty battery pack for Icom handhelds | 8.05 9.20 | (1.00) (1.50) | 1000000 | - Aerial Rotators | 0200000 | yganan |
| 411E 711E | 70cm FM Mobiles 25W 2M Base Stations | 466.18 770.74 | | IC490E | 70cms 10W multimode | 579.00 | (3.00) | KR400 KR500 | Med/H Duty 6 core Elevation | 119.00 139.95 | (2.50 |
| 811E | 70cm Rase Stations | 895.00 | (-) | BP3 BP5 | Std Battery Pack High Power Battery Pack | 28.75 58.65 | (1.00) | KR400RC | 5 core Medium Duty | 147.95 199.00 | (2.50 (2.50 (2.50 (2.50 (2.50 |
| 10 3600 | callsign display unit for DCS system 70cm Handheld with DCS | 119.23 324.36 | (1.50) (—) | CP1 DC1 | Car Charging Lead 12v Adaptor | 6.90 17.25 | (1.00) | KR600RC KC038 | 6 core Heavy Duty . lower mast clamps | 14.00 | (2.50 |
| 2600 | New 2M FM Synthesised Handheld Base Stand | 299.00 66.11 | (1.50) | R7000 1C3200 | VHF/UHF Scanning Receiver 2M/70cm Mobile Transceiver | 899.00 529.00 | (-) | - | — Switches — | 1023 | _ |
| AC30 126 | Speaker Mike Spare Battery Pack | 66.11 24.30 28.26 | (1.00) (1.00) (1.00) | SPECIAL O | FFER | | | Sigma Sigma | 2 way SO239 2 way 'n' Skts | 14.49 19.95 | (1.00 |
| S1 | Mobile Stand | 38.41 | (1,00) | IC505 | 50MHz multimode 10W ONLY | 349.00 | (3.00) | Welz CH20A | 2 way S0239 | 26.50 46.50 | (1.00 |
| 2000 C10 | Synthesised 200kHz-30MHz Receiver VHF Converter 118-174MHz for R2000 | 518.73 139.05 | (2.50) | NEW | | | 1984-1000 | Weiz CH20N Drae | 2 way 'n' Skts 3 way S0239 | 15.40 | (1.00 |
| S5 P40 | Deluxe Headphones Mobile External Speaker | 29.39 18.08 | (1.00) | IC28H | 2M 45W FM Mobile Transceiver | 359.00 | (3.00) | Drae | 3 way 'n' Skts | 19.90 | (1.00 |
| L922 | 160/10M 2kW Linear | 1265.00 499.00 | (7.00) | | Mutek Products - | | _ | TONNA | —— Aerials — | - | _ |
| 1EW | 6M M/M Transceiver | 433.00 | (3.00) | SLNA 50 SLNA 144s | 50MHz Switched preamp 144MHz Low noise switched preamp | 49.90 41.95 | (1.50) (1.50) | Tonna | 5 element 50MHz | 37.90 | (5.00 |
| R751E | 2M Multimode with DCL (mobile) | | (3.00) | SLNA 145sb GLNA 432e | Preamp intended for 290 70cm Mast head preamp | 41.95 31.90 | (1.50) | Tonna Tonna | 9 element fixed 'N' socket 144MHz 2×9 element 'N' socket 144MHz | 27.80 52.10 | (5.00 (5.00 |
| lu1 | DCL option for TR751E | 26.76 | (1.00) | BBBA 500u | 20-500MHz Preamp | 159.90 34.90 299.90 | (2.50) | Tonna Tonna | 9 element portable 144MHz 13 element portable 144MHz | 29.80 41.40 | (5.00 |
| | - Linear Amps - | - | | TVHF 230c TVVF 50c | 2M HF Transverter 6M Transverter 2M input | 209.90 | (5.00) | Tonna Tonna | 17 element 'N' socket 144MHz 9 element 435MHz 'N' socket | 55.40 25.80 30.95 | (5.00 |
| ICROWAVE MODULE | | | | GLNA 433e TVVF 144a | 70cm Pre-amp 2M Transverter | 89.90 249.90 | (2.50) (2.50) (2.50) (2.50) | Tonna | 19 element 435MHz 'N' socket | 30.95 | (5.00 |
| ML144/30-LS IML144/50-S | inc preamp (1/3w i/p) inc preamp, switchable | 94.38 106.95 | (2.00) | GMFA 144e TVVF 50a | 2M Mast Head Preamp 6M Transverter 10M input | 119.95 | (2.50) | Tonna Tonna | 2×19 element 435MHz 21 element 432MHz "N" socket | 36.00 40.15 | (5.00 (5.00 (5.00 |
| MML144/100-S IML144/100-HS | inc preamp (10w i/p) inc preamp (25w i/p) | 149.95 159.95 | (2.50) | | | 249.90 | (2.50) | Tonna Tonna | 21 element 438MHz ATV 23 element 1250MHz | 40.15 27.75 | (3.00 |
| ML144/100-LS | inc preamp (1/3w i/p) | 169.95 334.65 | (2.50) | BENCHER | V/RTTY Equipme | ent – | | Tonna Tonna | 23 element 1296/1269MHz 55 element 19 1296/1269MHz | 27.75 44.75 | (3.00 |
| | | | (2.50) | BY1 | Squeeze Key, Black base | 67.42 | (2.00) (2.00) | | SS COMEN TO TESS TESSING | | 10.00 |
| ML432/30L | inc preamp (3/10/25 i/p) inc preamp (1/3w i/p) | 169.05 | (2.00) | | | | | | | *** | 40.00 |
| IML432/30L IML432/50 | inc preamp (1/3w i/p) inc preamp (10w i/p) | 169.05 149.50 | (2.00) | BY2 | Squeeze Key, Chrome base | 76.97 | (2.00) | G5RV G5RV | Full size 102' Half size 51' | 16.75 14.25 | (2.00 |
| MML432/30L AML432/50 AML432/100 AMT144/28 | inc preamp (1/3w i/p) inc preamp (10w i/p) inear (10w i/p) 2M linear transverter 10W output | 169.05 149.50 334.65 129.95 | (2.00) (2.50) (3.50) | HI-MOUND MORSE KI | Squeeze Key, Chrome base EYS | 76.97 | | G5RV HB9CV | Half size 51' 2 metres | 14.25 3.95 | (2.00 (2.00 (3.00 |
| AML432/30L AML432/50 AML432/100 AMT144/28 AMT144/28R AMT432/28S | inc preamp (1/3w i/p) inc preamp (10w i/p) linear (10w i/p) 2M linear transverter 10W output 2M linear transverter 25W output 70cms linear transverter 10W output | 169.05 149.50 334.65 129.95 236.90 195.50 | (2.00) (2.50) (3.50) | 155000 | Squeeze Key, Chrome base EYS Straight key Deluxe version of above on Marble | 76.97 18.10 | (2.50) | G5RV HB9CV HB9CV Slim Jim | Half size 51° 2 metres 70cms 2 metre | 14.25 3.95 3.95 8.95 | (2.00 |
| AML432/30L AML432/50 AML432/100 AMT144/28 AMT144/28R AMT144/28R AMT1296/144G | inc preamp (1/3w i/p) inc preamp (10w i/p) linear (10w i/p) 2M linear transverter 10W output 2M linear transverter 25W output 70cms linear transverter 20W output 23cms linear transverter 2W output 24Cms linear transverter 2W output | 169.05 149.50 334.65 129.95 236.90 195.50 258.75 | (2.00) (2.50) (3.50) (3.50) (3.50) (6.00) (2.00) | HS-MOUND MORSE KI HK708 HK702 HK706 | Squeeze Key, Chrome base EY\$ Straight key Deluxe version of above on Marble Base Straight key | 76.97 18.10 34.50 19.50 | (2.50) (3.00) (2.50) | G5RV HB9CV HB9CV Slim Jim 1-1 & 4-1 3.7 and 7.1MHz | Half size 51° 2 metres 70cms 2 metre Baluns Traps (pair) | 14.25 3.95 3.95 8.95 12.95 9.50 | (2.00 (2.50 (2.00 (2.00 |
| IML432/30L IML432/50 IML432/100 IMT144/28 IMT144/28R IMT432/28S IMT1296/144G IMC144/28 | inc preamp (17/3w l/p) inc preamp (10w i/p) linear (10w i/p) linear (10w i/p) 2M linear transverter 10W output 2M linear transverter 10W output 2Ocms linear transverter 2W output | 169.05 149.50 334.65 129.95 236.90 195.50 258.75 | (2.00) (2.50) (3.50) (3.50) (3.50) (6.00) | HI-MOUND MORSE KI HK708 HK702 | Squeeze Key, Chrome base EYS Straight key Deluxe version of above on Marble Base Straight key Straight key Straight key Squeeze paddie | 76.97 18.10 34.50 19.50 18.50 | (2.50) (3.00) (2.50) (2.50) | GSRV HB9CV HB9CV Slim Jim 1-1 & 4-1 3.7 and 7.1MHz Dipole Copper wire | Half size 51" 2 metres 70cms 2 metre Baluns Traps (pair) Centrepieces 50M rolls hard drawn | 14.25 3.95 3.95 8.95 12.95 | (2.00 (2.50 (2.00 (2.00 (0.50 |
| ML432/30L ML432/100 MT144/28 MT144/28R MT144/28R MT1296/144G MC144/28 MG144V M.O.S. | inc preamy (1/3w I/p) inc preamy (1/0w I/p) linear (10w I/p) linear (10w I/p) 2M linear transverter 10W output 2M linear transverter 25W output 70cms linear transverter 10W output 23cms linear transverter 2W output 2M converter 2M RF switched GASFET preamp | 169.05 149.50 334.65 129.95 236.90 195.50 258.75 35.65 37.90 | (2.00) (2.50) (3.50) (3.50) (3.50) (6.00) (2.00) (2.00) | HI-MOUND MORSE KI HK708 HK702 HK706 HK707 | Squeeze Key, Chrome base EY\$ Straight key Deluxe version of above on Marble Base Straight key | 76.97 18.10 34.50 19.50 | (2.50) (3.00) (2.50) | GSRV HB9CV HB9CV Slim Jim 1-1 & 4-1 3.7 and 7.1MHz Dipole | Half size 51" 2 metres 70cms 2 metre Baluns Traps (pair) Centrepieces 50M rolls hard drawn Masthead coaxial relay with control | 14.25 3.95 3.95 8.95 12.95 9.50 2.00 7.95 | (2.00 (2.50 (2.00 (2.00 (0.50 (2.00 |
| IML432/30L IML432/50 IML432/100 IMT144/28 IMT144/28R IMT1296/144G IMC144/28 IMG144V UK.O.S. PM 144-1-100 PM 144-3-100 | inc preamy (1/3w I/p) inc preamy (10w I/p) linear (10w I/p) linear (10w I/p) 2M linear (10w I/p) 2M linear transverter 25W output 70cms inear transverter 10W output 2M converter 2W output 2M converter 2M RF switched GASFET preamp 2m, 1W in, 100W out, preamp 2M, 3W in, 100W out, preamp 2M, 3W in, 100W out, preamp | 169.05 149.50 334.65 129.95 236.90 195.50 258.75 35.65 37.90 | (2.00) (2.50) (3.50) (3.50) (3.50) (6.00) (2.00) (2.00) | HI-MOUND MORSE KI HK708 HK702 HK706 HK707 MK704 MK705 RTTY-EQUPMENT | Squeeze Key, Chrome base EYS Straight key Deluxe version of above on Marble Base Straight key Straight key Squeeze paddle Squeeze paddle on Marble Base | 76.97 18.10 34.50 19.50 18.50 17.50 27.90 | (2.50) (3.00) (2.50) (2.50) (2.50) (2.50) (3.00) | GSRV HB9CV HB9CV Slim Jim 1-1 & 4-1 3.7 and 7.1MHz Dipole Copper wire CX140D | Half size 51" 2 metres 70cms 2 metre Baluns 1 raps (pair) Centrepieces 50M rolls hard drawn Masthead coaxial relay with control box (weatherproof) | 14.25 3.95 3.95 8.95 12.95 9.50 2.00 7.95 | (2.00 (2.50 (2.00 (2.00 (0.50 |
| IML432/30L IML432/50 IML432/100 IMT144/28 IMT144/28R IMT432/28S IMT432/28S IMG144/28 IMC144/28 IMC144/28 IMC144/28 IMC144/28 IMC144/28 IMC144/28 IMC144/28 IMC144/28 IMC144/28 | inc preamy (1/3w I/p) inc preamy (10w I/p) linear (10w I/p) linear (10w I/p) 2M linear (10w I/p) 2M linear transverter 10W output 2M linear transverter 2SW output 70cms linear transverter 4W output 2M converter 2M RF switched GASFET preamp 2m, 1W in, 100W out, preamp 2m, 10W in, 100W out, preamp 2m, 10W in, 100W out, preamp 2m, 10W in, 100W out, preamp 2m, 25W in, 160W out, preamp | 169.05 149.50 334.65 129.95 236.90 195.50 258.75 35.65 37.90 | (2.00) (2.50) (3.50) (3.50) (6.00) (2.00) (2.00) (2.50) (2.50) (2.50) (2.50) | HS-MOUND MORSE KI HK708 HK702 HK706 HK707 MK704 MK704 MK705 RTTY-EQUIPMENT PK64 HFM-64 | Squeeze Key, Chrome base EYS Straight key Deluxe version of above on Marble Base Straight key Straight key Squeeze paddle Squeeze paddle on Marble Base Padet AX-SS, Amtor, RTTY, CW and ASK Modem | 76.97 18.10 34.50 19.50 18.50 17.50 27.90 | (2.50) (3.00) (2.50) (2.50) (2.50) | GSRV HB9CV HB9CV Slim Jim 1-1 & 4-1 3.7 and 7.1MHz Dipole Copper wire | Half size 51" 2 metres 70cms 2 metre Baluns Traps (pair) Centrepieces 50M rolls hard drawn Masthead coaxial relay with control box (weatherproof) Tribander helical mobile HF antenna metres | 14.25 3.95 3.95 8.95 12.95 9.50 2.00 7.95 39.95 | (2.00 (2.50 (2.00 (0.50 (2.00 (3.00 |
| ML432/30L ML432/50 ML432/100 ML432/100 MT144/28 MT144/28 MT144/28 MC144/28 MC144/28 MC144/28 MC144/28 MC144/28 MC144/28 MC144/28 MC144/28 MC144/28 MC144/28 MC144/28 MC144/28 MC144/28 MC144/28 MC144/28 | inc preamp (1/3w I/p) inc preamp (10w I/p) linear (10w I/p) linear (10w I/p) 2M linear stansverier 10W output 2M linear transverier 10W output 23cms linear transverter 2W output 23cms linear transverter 2W output 23cms linear transverter 2W output 2M converter 2M RF switched GASFET preamp 2M, 3W in, 100W out, preamp 2M, 3W in, 100W out, preamp 2m, 25W in, 160W out, preamp 2m, 25W in, 160W out, preamp 2m, 25W in, 160W out, preamp 2m, 3W in, 180W out, preamp | 169.05 149.50 334.65 129.95 236.90 195.50 258.75 35.65 37.90 | (2.00) (2.50) (3.50) (3.50) (6.00) (2.00) (2.00) (2.50) (2.50) | H-MOUND MORSE KI HK708 HK702 HK707 MK704 MK705 RTTY-EQUPMENT PK64 HFM-54 AMT-2 | Squeeze Key, Chrome base EYS Straight key Deluxe version of above on Marble Base Straight key Straight key Straight key Squeeze paddle Squeeze paddle Squeeze paddle on Marble Base Packet AX-25, Amtor, RTTY, CW and ASC | 76.97 18.10 34.50 19.50 18.50 17.50 27.90 | (2.50) (3.00) (2.50) (2.50) (2.50) (2.50) (3.00) (4.00) (2.50) | GSRV HB9CV HB9CV Slim Jim 1-1 & 4-1 3.7 and 7.1MHz Dipole Copper wire CX140D | Half size 51* 2 metres 70cms 2 metre Baluns 1 raps (pair) Centrepieces 50M rolis hard drawn Masthead coaxial relay with control box (weatherproof) Tribander helical mobile HF antenna metres Coils for above for 40:80/160M Telescopic who for above coils | 14.25 3.95 8.95 12.95 9.50 2.00 7.95 39.95 10/15/20 45.50 8.40 5.50 | (2.00 (2.50 (2.00 (2.00 (0.50 (2.00 (3.00 (3.00 (1.50 (1.50 |
| IML432/30L MML432/100 IML432/100 IML432/100 IMM144/28 IM | inc preamp (1/3w I/p) inc preamp (10w I/p) linear (10w I/p) linear (10w I/p) 2M linear stansverier 10W output 2M linear transverier 10W output 23cms linear transverter 2W output 23cms linear transverter 2W output 2M converter 2M RF switched GASFET preamp 2M, 3W in, 100W out, preamp 2M, 3W in, 100W out, preamp 2m, 25W in, 160W out, preamp 2m, 25W in, 160W out, preamp 2m, 3W in, 180W out, preamp 2m, 10W in, 180W out, preamp 2m, 10W in, 180W out, preamp 2m, 3W in, 150W out, preamp 2m, 50W out, preamp 2M, 3W in, 50W out, preamp | 169.05 149.50 334.65 129.95 236.90 195.50 258.75 35.65 37.90 197.50 197.50 295.00 295.00 125.00 | (2.00) (2.50) (3.50) (3.50) (6.00) (2.00) (2.00) (2.50) (2.50) (2.50) (2.50) (2.50) | HS-MOUND MORSE KI HK708 HK702 HK706 HK707 MK704 MK704 MK705 RTTY-EQUIPMENT PK64 HFM-64 | Squeeze Key, Chrome base EYS Straight key Deluxe version of above on Marble Base Straight key Squeeze paddle Squeeze paddle Packet AX-25, Amtor, RTTY, CW and ASK Modem Terminal Unit RTTY/AMTOR/ASCII/ CW Software for the above for the | 76.97 18.10 34.50 19.50 18.50 17.50 27.90 Cil 239.00 100.00 245.00 | (2.50) (3.00) (2.50) (2.50) (2.50) (3.00) (4.00) (2.50) | GSRV HB9CV HB9CV Slim Jim 1-1 & 4-1 3.7 and 7.1MHz Dipole Copper wire CX140D | Half size 51" 2 metres 70cms 2 metre Baluns 1 raps (pair) Centrepieces 50M rolls hard drawn Masthead coaxial relay with control box (weatherproof) Tribander helical mobile HF antenna metres Colls for above for 40:80/160M Telescopic whip for above coils Basemount single hole fixing with 5M of | 14.25 3.95 8.95 12.95 9.50 2.00 7.95 39.95 10/15/20 45.50 8.40 5.60 Coax 8.25 | (2.00 (2.50 (2.00) (2.00) (0.50) (2.00) (3.00) (1.50) (1.50) (2.00) |
| IMI.432/301 IMI.432/100 IMI.432/100 IMI.432/100 IMI.432/285 IMI.1246/2 | inc preamp (1/3w I/p) inc preamp (10w I/p) linear (10w I/p) linear (10w I/p) 2M linear stansverier 10W output 2M linear stansverier 25W output 70cms linear stansverier 2W output 23cms linear stansverier 2M output 23cms linear stansverier 2M output 23cms linear stansveries 2M linear stan | 169.05 149.5 334.65 129.95 236.90 195.50 258.75 35.65 37.90 197.50 197.50 295.00 295.00 295.00 125.00 235.00 | (2.00) (2.50) (3.50) (3.50) (6.00) (2.00) (2.00) (2.50) (2.50) (2.50) (2.50) (2.50) | H-MOUND MORSE KI HK708 HK702 HK707 MK704 MK705 RTTY-EQUPMENT PK64 HFM-54 AMT-2 | Squeeze Key, Chrome base EYS Straight key Deluxe version of above on Marble Base Straight key Straight key Straight key Squeeze paddie Squeeze paddie on Marble Base Packet AX-25, Amtor, RTTY, CW and AS/ Modem Terminal Unit RTTY/AMTOR/ASCII/ CW Software for the above for the Commodore 64 Software for the above for the | 76.97 18.10 34.50 19.50 17.50 27.90 21.239.00 100.00 245.00 51.75 | (2.50) (3.00) (2.50) (2.50) (2.50) (3.00) (4.00) (2.50) (3.00) | GSRV HB9CV HB9CV Slim Jim 1-1 & 4-1 3.7 and 7.1MHz Dipole Copper wire CX140D | Half size 51* 2 metres 70cms 2 metre Baluns 1 raps (pair) Centrepieces 50M rolis hard drawn Masthead coaxial relay with control box (weatherproof) Tribander helical mobile HF antenna metres Colis for above for 40:80:160M Telescopic whip for above coils Basemount single hole fixing with 5M of Flexiwhip 10M antenna mobile | 14.25 3.95 8.95 12.95 9.50 7.95 39.95 10/15/20 45.50 8.40 5.60 Coax 8.25 25,25 | (2.00 (2.50 (2.00 (2.00 (0.50 (2.00 (3.00 (3.00 (1.50 (1.50 |
| IMI.432/301 IMI.432/100 IMI.432/100 IMI.432/100 IMI.432/285 IMI.1246/2 | inc preamy (1/3w I/p) inc preamy (10w I/p) linear (10w I/p) linear (10w I/p) 2M linear transverier 10W output 2M linear transverier 10W output 23cms linear transverier 2W output 23cms linear transverier 2W output 23cms linear transverier 2W output 2M converier 2M RF switched GASFET preamp 2M, 3W in, 100W out, preamp 2M, 3W in, 100W out, preamp 2m, 25W in, 160W out, preamp 2m, 25W in, 160W out, preamp 2m, 10W in, 160W out, preamp 2M, 3W in, 50W out, preamp 2M 10W in, preamp 2M 10W in, preamp 2M 10W in, preamp 70cm, 3W in, 50W out, preamp 70cm, 10w in, 50W out, preamp | 169.05 149.05 334.65 129.95 236.90 195.50 197.50 197.50 197.50 197.50 295.00 295.00 235.00 235.00 | (2.00) (2.50) (3.50) (3.50) (3.50) (6.00) (2.00) (2.50) (2 | HS-MOUND MORSE KI HK708 HK706 HK707 MK704 MK704 MK705 RTIT-COUPMENT PK64 HTM-64 AMT-2 AMT-2/CBM64 AMT-2/VIC20 AMT-2/BBC B | Squeeze Key, Chrome base EYS Straight key Deluxe version of above on Marble Base Straight key | 76.97 18.10 34.50 19.50 18.50 17.50 27.90 239.00 100.00 245.00 51.75 44.85 | (2.50) (3.00) (2.50) (2.50) (2.50) (3.00) (4.00) (2.50) (3.00) (2.50) | GSRV HB9CV HB9CV Slim Jim 1-1 & 4-1 3.7 and 7.1MHz Dipole Copper wire CX140D | Half size 51" 2 metres 70cms 2 metre Baluns 1 raps (pair) Centrepieces 50M rolls hard drawn Masthead coaxial relay with control box (weatherpoot) Tribander helical mobile HF antenna metres Colls for above for 40:80/160M Telescopic whip for above coils Basemount single hole fixing with 5M of Flexiwhip 10M antenna mobile Coils for above for 15:20M mobile auto antenna | 14.25 3.95 8.95 12.95 9.50 2.00 7.95 39.95 10/15/20 45.50 5.60 coax 8.25 8.40 5.56 coax 8.25 8.40 9.50 9.50 9.50 9.50 9.50 9.50 9.50 9.5 | (2.00 (2.50 (2.00 (0.50 (2.00 (3.00 (1.50 (1.50 (3.00 (1.50 (3.00 (3.00 (3.00 (3.00 (3.00 (3.00 |
| IM. 432/301 IM. 432/50 IM. 432/100 IM. 432/100 IM. 432/100 IM. 432/285 IM. 144/288 IM. 14 | inc preamp (1/3w I/p) inc preamp (10w I/p) linear (10w I/p) linear (10w I/p) 2M linear transverier 10W output 2M linear transverier 10W output 23cms linear transverier 2W output 23cms linear transverier 2W output 23cms linear transverier 2W output 2M converier 2M RF switched GASFET preamp 2m, 10W in, 100W out, preamp 2m, 10W in, 100W out, preamp 2m, 25W in, 160W out, preamp 2m, 25W in, 160W out, preamp 2m, 10W in, 160W out, preamp 2M 10W in, preamp 2M 10W in, preamp 2M 10W in, preamp 2M 10W in, 50W out, preamp 70cm, 11W in, 50W out, preamp 70cm, 13W in, 50W out, preamp 70cm, 10W in, 10W out, preamp | 169.05 149.50 334.85 129.95 236.90 195.50 258.75 33.65 37.90 197.50 197.50 295.00 295.00 125.00 125.00 125.00 335.00 335.00 | (2.00) (2.50) (3.50) (3.50) (6.00) (2.00) (2.00) (2.50) (2.50) (2.50) (2.50) (2.50) | H-MOUND MORSE KI HK708 HK708 HK706 HK706 HK707 MK704 MK704 MK705 RTTY-EQUIPMENT PK64 AMT-2 AMT-2/CBM64 AMT-2/VIC20 AMT-2/BBC B CWR 610E | Squeeze Key, Chrome base EYS Straight key Deluxe version of above on Marble Base Straight key Squeeze paddle Squeeze paddle on Marble Base Packet AX-25, Amtor, RTTY, CW and ASX Modem Terminal Unit RTTY/AMTOR/ASCII/ CW Software for the above for the Commodore 64 Software for the above for the Commodore 101: 20 Software for the above for the Software for the above for the Software for the above for the STTY/CW/ASCII Decoder STTY/CW/ASCII Decoder RTTY/CW/ASCII Decoder | 76.97 18.10 34.50 19.50 18.50 17.50 27.90 21.239.00 100.00 245.00 51.75 51.75 44.85 216.45 | (2.50) (3.00) (2.50) (2.50) (2.50) (3.00) (4.00) (2.50) (3.00) (2.50) (2.50) (2.50) (3.00) | GSRV HB9CV HB9CV Slim Jim 1-1 & 4-1 3.7 and 7.1MHz Dipole Copper wire CX140D | Half size 51" 2 metres 70cms 2 metre Baluns 1 raps (pair) Centrepieces 50M rolls hard drawn Masthead coaxial relay with control box (weatherproof) Tribander helical mobile HF antenna metres Colls for above for 40:80/160M Telescopic whip for above coils Basemount single hole faung with 5M of Pleximith 10M antenna mobile Multiselect 10 10:15/20M mobile aut antenna Coils for above for 40:80/160M | 14.25 3.95 8.95 12.95 9.50 2.00 7.95 39.95 10/15/20 45.50 8.40 5.25,25 25.25 25.25 38.00 0 selecting 38.00 | (2.00 (2.50 (2.00 (0.50 (2.00 (3.00 (1.50 (1.50 (3.00 (1.50 (3.00 (3.00 (3.00 (3.00 (3.00 (3.00 |
| ML432/30L ML432/100 ML432/100 ML432/100 ML144/28R MT144/28R MT142/28S MT1296144G MG144/28 MG144/49 MG144/49 MG144/28 MG144/40 MG144/28 MG144/10-100 PM 144-3-100 PM 144-3-101 PM 144-3-101 PM 144-3-101 PM 144-3-101 PM 144-3-101 PM 144-3-10-50 PM 143-3-3-50 PM 432-1-50 | inc preamp (1/3w I/p) inc preamp (10w I/p) linear (10w I/p) linear (10w I/p) 2M linear transverier 10W output 2M linear transverier 10W output 23cms linear transverier 2W output 23cms linear transverier 2W output 23cms linear transverier 2W output 2M converier 2M RF switched GASFET preamp 2m, 10W in, 100W out, preamp 2m, 10W in, 100W out, preamp 2m, 25W in, 160W out, preamp 2m, 25W in, 160W out, preamp 2m, 10W in, 160W out, preamp 2M 10W in, preamp 2M 10W in, preamp 2M 10W in, preamp 2M 10W in, 50W out, preamp 70cm, 11W in, 50W out, preamp 70cm, 13W in, 50W out, preamp 70cm, 10W in, 10W out, preamp | 169.05 149.50 334.85 129.95 236.90 195.50 258.75 33.65 37.90 197.50 197.50 295.00 295.00 125.00 125.00 125.00 335.00 335.00 | (2.00) (2.50) (3.50) (3.50) (3.50) (6.00) (2.00) (2.50) (2 | HS-MOUND MORSE KI HK708 HK706 HK707 MK704 MK704 MK705 RTTY-COUPMENT PK64 HTM-64 AMT-2/CBM64 AMT-2/CBM64 AMT-2/VIC20 AMT-2/BBC B CWR 610E | Squeeze Key, Chrome base EYS Straight key Deluxe version of above on Marble Base Straight key | 76.97 18.10 34.50 19.50 18.50 17.50 27.90 239.00 100.00 245.00 51.75 44.85 | (2.50) (3.00) (2.50) (2.50) (2.50) (3.00) (4.00) (2.50) (3.00) (2.50) | GSRV HB9CV HB9CV Slim Jim 1-1 & 4-1 3.7 and 7.1MHz Dipole Copper wire CX140D | Half size 51" 2 metres 70cms 2 metre Baluns 1 raps (pair) Centrepieces 50M rolls hard drawn Masthead coaxial relay with control box (weatherproof) Tribander helical mobile HF antenna metres Colls for above for 40:80/160M Telescopic whip for above coils Basemount single hole faung with 5M of Pleximitha 10M antenna mobile Multiselet 10 15/20M mobile aut antenna Coils for above for 40:80/160M Telescopic whip for above coils Coils for above for 40:80/160M Telescopic whip for above coils Extendand for fixed use with above | 14.25 3.35 8.95 12.95 9.50 2.00 7.95 39.95 10/15/20 45.50 8.40 5.60 25.25 25.25 8.40 0 selecting 38.00 8.40 0 selecting | (2.00 (2.50 (2.00 (0.50 (2.00 (3.00 (1.50 (3.00 (1.50 (1.50 (1.50 (1.50) |
| IML432/301 IML432/50 IML432/100 IML432/100 IML432/100 IML432/285 IMT1296/144G IMC144/28 IMT1296/144G IMC144/28 IMC144/28 IMC144/28 IMC144/28 IMC144/28 IMC144/3-100 PM 144-3-100 PM 144-3-180 PM 144-3-180 PM 144-10-180 PM 144-10-50 PM 432-1-50 PM 432-1-50 PM 432-10-50 PM 432-10-50 PM 432-10-100 | inc preamy (1/3w I/p) inc preamy (1/0w I/p) linear (10w I/p) linear (10w I/p) linear (10w I/p) 2M linear transverler 10W output 2M linear transverler 2W output 23cms linear transverter 2W output 23cms linear transverter 2W output 24 converter 2M RF switched GASFET preamp 2m, 10W in, 100W out, preamp 2m, 3W in, 100W out, preamp 2m, 25W in, 160W out, preamp 2m, 25W in, 160W out, preamp 2m, 10W in, 180W out, preamp 2M 10W in, preamp 2M 10W in, preamp 2M 10W in, preamp 2M 10W in, preamp 70cm, 10W in, 50W out, preamp 70cm, 3W in, 50W out, preamp 70cm, 10W in, 50W out, preamp | 169.05 149.50 34.65 129.95 236.95 195.50 258.75 35.65 37.90 197.50 197.50 197.50 295.00 295.00 295.00 235.00 335.00 | (2.00) (2.50) (3.50) (3.50) (3.50) (6.00) (2.00) (2.50) | HS-MOUND MORSE KI HK708 HK702 HK706 HK707 MK704 MK704 MK704 MK705 RTTY-EQUIPMENT PK64 HFM-64 AMT-2 AMT-2/CBM64 AMT-2/VIC20 AMT-2/BBC B CWR 610E CD660 Soon to be available KEYERS & ACCESSK | Squeeze Key, Chrome base EYS Straight key Deluxe version of above on Marble Base Straight key Squeeze paddle Squeeze paddle on Marble Base Packet AX-25, Armor, RTTY, CW and ASK Modem Terminal Unit RTTY/AMTOR/ASCII/ CW Software for the above for the Commodore 54 Software to the above for the Commodore VIC 20 Software to the above for the BBC B RTTY/CW/ASCII Decoder Amtor/RTTY/CW/ASCII decoder and Straight Square for the ABC B RTTY/CW/ASCII Decoder and Square for the ABC B RTTY/CW/ASCII Decoder ARMORE SQUARES | 76.97 18.10 34.50 19.50 19.50 17.50 27.90 201239.00 100.00 245.00 51.75 51.75 44.85 231.00 | (2.50) (3.00) (2.50) (2.50) (2.50) (3.00) (4.00) (2.50) (3.00) (2.50) (2.50) (2.50) (3.00) | GSRV HB9CV HB9CV Slim Jim 1-1 & 4-1 3.7 and 7.1MHz Dipole Copper wire CX140D | Half size 51° 2 metres 70cms 2 metre Baluns 1 raps (pair) Centrepieces 50M rolls hard drawn Masthead coaxial relay with control box (weatherproof) Tribander helical mobile HF antenna metres Colls for above for 40:80:160M Telescopic whip for above coils Basemount single hole faung with 5M of Plexinhip 10M antenna mobile Coils for above for 15:20:40:90:160M Mattender 56 10:15:20M mobile aut antender 50 10:15:20M mobile 10:15:20 | 14, 25 3, 35 1, 35 8, 35 12, 35 9, 50 2, 90 7, 95 39, 95 10/15/20 45, 50 8, 40 5, 25 25, 25 8, 40 0 selecting 38, 00 6 serials, 14, 55 14, 55 16, 56 16, 56 | (2.00 (2.50 (2.00) (0.50 (2.00) (3.00) (1.50) (1.50) (1.50) (1.50) (1.50) (1.50) (1.50) |
| MI.432/301 MI.432/50 MI.432/100 MI.432/100 MI.144/28H M | inc preamy (1/3w I/p) inc preamy (10w I/p) linear (10w I/p) linear (10w I/p) linear (10w I/p) 2M linear stransverier 10W output 2M linear stransverier 10W output 23cms linear stransverter 2W output 23cms linear stransverter 2W output 23cms linear stransverter 2W output 2M converter 2M RF switched GASFET preamp 2m, 10W in, 100W out, preamp 2m, 10W in, 100W out, preamp 2m, 10W in, 160W out, preamp 2m, 25W in, 160W out, preamp 2m, 10W in, 160W out, preamp 2M 10W in, preamp 2M 10W in, preamp 2M 10W in, preamp 70cm, 10W in, 50W out, preamp 70cm, | 169.05 149.50 34.65 129.95 236.95 195.50 258.75 35.65 37.90 197.50 197.50 197.50 295.00 295.00 295.00 235.00 335.00 | (2.00) (2.50) (3.50) (3.50) (3.50) (6.00) (2.00) (2.50) | H-MOUND MORSE KI HK708 HK706 HK706 HK706 HK704 MK704 MK704 MK705 RTTY-CURPMENT PK64 HFM-64 AMT-2/CBM64 AMT-2/VIC20 AMT-2/BBC B CWR 610E C0660 Soon to be available | Squeeze Key, Chrome base EYS Straight key Deluxe version of above on Marble Base Straight key Squeeze paddle Squeeze paddle Squeeze paddle on Marble Base Packet AX-25, Amtor, RTTY, CW and ASK Modem Terminal Unit RTTY/AMTOR/ASCII/ CW Software for the above for the Commodore 64 Software for the above for the Commodore VIC 2D Software for the above for the BBC B RTTY/CW/ASCII Decoder Amtor/RTTY/CW/ASCII decoder to software for the Above for the BBC B RTTY/CW/ASCII decoder to software for the Amstrad 644 series. BES Electronic Keyer Masterkey electronics CMOS memory Masterkey electronics CMOS memory | 76.97 18.10 34.50 19.50 19.50 17.50 27.90 201239.00 100.00 245.00 51.75 51.75 44.85 231.00 | (2.50) (3.00) (2.50) (2.50) (2.50) (3.00) (2.50) (3.00) (2.50) (2.50) (2.50) (2.50) (3.00) (3.00) (3.00) | GSRV HB9CV HB9CV Slim Jim 1-1 & 4-1 3.7 and 7.1MHz Dipole Copper wire CX140D | Half size 51° 2 metres 70cms 2 metre Baluns 1 raps (pair) Centrepieces 50M rolls hard drawn Masthead coaxial relay with control box (weatherproof) Tribander helical mobile HF antenna metres Colls for above for 40:80:160M Telescopic whip for above coils Basemount single hole faung with 5M of Plexinhip 10M antenna mobile Coils for above for 15:20:40:90:160M Mattenna above for 15:20:40:90:160M Telescopic whip for above coils Extendand for fixed use with simproves LF band performance PL259 base loaded single band mobile 10:15:20:40 PL259 base boaded single band mobile 10:15:20:40 | 14, 25 3, 95 1, 95 12, 95 12, 95 12, 95 2, 90 7, 95 39, 95 10/15/20 45, 50 8, 40 9, 50 10, 10, 10, 10, 10, 10, 10, 10, 10, 10, | (2.00) (2.50) (2.00) (3.00) (3.00) (1.50) (1.50) (1.50) (1.50) (1.50) (1.50) (2.00) (2.00) (2.00) |
| ML432/30L ML432/100 ML432/100 ML432/100 ML144/28R MT144/28R MT144/28R MT1296144G MC144/28 MG144V M.O.S. MR144-10-100 PM 144-3-100 PM 144-3-100 PM 144-3-100 PM 144-3-100 PM 144-3-100 PM 144-3-100 PM 144-3-100 PM 144-3-100 PM 144-3-100 PM 144-3-10-50 PM 1432-10-50 PM 432-10-50 PM 432-10-50 PM 432-10-100 | inc preamy (1/3w I/p) inc preamy (10w I/p) linear (10w I/p) linear (10w I/p) linear (10w I/p) 2M linear stransverier 10W output 2M linear stransverier 10W output 23cms linear stransverier 2W output 23cms linear 2m 10W lin, 100W out, preamp 2M, 10W lin, 100W out, preamp 2m, 10W lin, 160W out, preamp 2M 10W lin, 160W out, preamp 2M 10W lin, preamp 2M 10W lin, 50W out, preamp 70cm, 10W lin, 50W out, preamp 80cm, 10W lin, 50W out, preamp 90cm, 10W lin, 10W li | 169.05 149.50 334.55 129.95 236.90 195.50 258.75 35.65 37.90 197.50 197.50 197.50 295.00 295.00 295.00 295.00 295.00 335.00 335.00 335.00 355.00 355.00 355.00 | (2.00) (2.50) (3.50) (3.50) (3.50) (6.00) (2.00) (2.50) | H-MOUND MORSE KI HK708 HK707 HK706 HK707 MK704 MK704 MK704 MK705 RTTY-GOUPMENT PK64 HFM-64 AMT-2/CBM64 AMT-2/CBM64 AMT-2/VIC20 AMT-2/BBC B CWR 610E CD660 Soon to be available KEYERS & ACCESSC Star Master Key NEW Star TRX3 | Squeeze Key, Chrome base EYS Straight key Deluxe version of above on Marble Base Straight key Squeeze paddle Squeeze paddle Squeeze paddle on Marble Base Packet AX-25, Arntor, RTTY, CW and ASK Modem Terminal Unit RTTY/AMTOR/ASCII/ CW Software for the above for the Commodore 64 Software for the above for the Commodore VIC 2D Software for the above for the BBC B RTTY/CW/ASCII Decoder Arntor/RTTY/CW/ASCII decoder to software for the Amstrad 644 series. BES Electronic Keyer Masterkey electronics CMOS memory keyer Morse Oscillator | 76.97 18.10 34.50 19.50 17.50 17.50 27.90 245.00 51.75 51.75 44.85 231.00 54.70 95.00 | (2.50) (3.00) (2.50) (2.50) (2.50) (3.00) (4.00) (2.50) (2.50) (2.50) (2.50) (2.50) (2.50) (3.00) (3.00) (3.00) (3.00) | GSRV HB9CV HB9CV Slim Jim 1-1 & 4-1 3.7 and 7.1MHz Dipole Copper wire CX140D | Half size 51° 2 metres 70cms 2 metre Baluns 1 raps (pair) Centrepieces 50M rolls hard drawn Masthead coaxial relay with control box (weatherpoof) Tribander helical mobile HF antenna metres Colls for above for 40/80/160M Telescopic whip for above coils Basemount single hole fairing with SM of Flexiwhip 10M antenna mobile Coils for above for 15/20M mobile auti antenna Coils for above for 15/20M mobile auti antenna Coils for above for 16/80/160M Multiselect 36 10/15/20M mobile auti antenna Coils for above for 16/80/160M Telescopic whip for above coils Extendarod for fixed use with abov improves LF band performance PL259 base loaded single band mobile 10/15/20/40/PL259 base boaded single band mobile 80/160M | 14, 25 3, 35 5 1, 25 12, 35 12, 35 12, 35 12, 35 12, 35 10, 15, 20 45, 50 45, 50 45, 50 6, 40 10, 50 10, 50 | (2.00 (2.50 (2.00) (0.50 (2.00) (3.00) (1.50) (1.50) (1.50) (1.50) (1.50) (1.50) (1.50) |
| ML432/30L ML432/100 ML432/100 ML432/100 MT144/28R MT144/28R MT144/28R MT142/28S MT1296144G MT144/28 MG144/28 MG144/28 MG144/28 MG144/28 MG144/28 MG144/3-100 PM 144-3-100 PM 144-3-101 PM 144-3-101 PM 144-3-101 PM 144-10-100 PM 144-3-10-50 PM 1432-10-50 PM 432-10-50 PM 432-10-100 | inc preamp (1/3w I/p) inc preamp (10w I/p) linear (10w I/p) linear (10w I/p) linear (10w I/p) linear (10w I/p) 2M linear stansverter 10W output 2M linear stansverter 2SW output 70cms linear stansverter 2W output 23cms linear stansverter 2W output 23cms linear stansverter 2W output 23cms linear stansverter 2W output 2M converter 2M RF switched GASFET preamp 2M, 3W in, 100W out, preamp 2M, 3W in, 100W out, preamp 2M, 3W in, 100W out, preamp 2M, 3W in, 150W out, preamp 2M, 3W in, 50W out, preamp 70cm, 10W in, 160W out, preamp 70cm, 3W in, 50W out, preamp 70cm, 10W in, 10W out, preamp 80cm, 10W in, 10W in, 10W out, preamp 80cm, 10W | 169.05 149.50 334.55 129.95 236.90 195.50 258.75 35.65 37.90 197.50 197.50 197.50 197.50 295.00 255.00 225.00 235.00 235.00 335.00 335.00 359.95 199.95 71.00 | (2.00) (2.50) (3.50) (3.50) (3.50) (6.00) (2.00) (2.50) | H-MOUND MORSE KI HK708 HK706 HK706 HK706 HK706 HK704 MK704 MK704 MK705 RTTY-CULPMENT PK64 HFM-64 AMT-2/VIC20 AMT-2/BBC B CWR 610E CO660 Soon to be availabl KEYERS & ACCESS STar Master Key NEW Star | Squeeze Key, Chrome base ESS Straight key Deluxe version of above on Marble Base Straight key Modern Terminal Unit RTTY/AMTOR/ASCII/ CW Software for the above for the Commodore 64 Software for the above for the BBC B RTTY/CW/ASCII Decoder Amtor/RTTY/CW/ASCII decoder Electronic Keyer Masterkey electronics CMOS memory Keyer Morse Oscillator Morse Tutor Morse Tutor | 76.97 18.10 34.50 19.50 18.50 17.50 27.90 245.00 51.75 51.75 44.85 216.45 231.00 54.70 95.00 | (2.50) (3.00) (2.50) (2.50) (2.50) (3.00) (4.00) (2.50) (2.50) (2.50) (2.50) (3.00) (3.00) (3.00) (3.00) | GSRV HB9CV HB9CV Slim Jim 1-1 & 4-1 3.7 and 7.1MHz Dipole Copper wire CX140D | Half size 51" 2 metres 70cms 2 metre Baluns 1 raps (pair) Centrepieces 50M rolls hard drawn Masthead coaxial relay with control box (weatherpoot) Tribander helical mobile HF antenna metres Colls for above for 40:80/160M Telescopic whip for above coils Basemount single hole fixing with 5M of Flexiwhip 10M antenna mobile Coils for above for 15:20/40/960/160M Multiselect 86: 10/15/20M mobile autiantana Coils for above for 15:20/40/960/160M Telescopic whip for above coils Extendarod for fixed use with abov improves LF band performance PL259 base loaded single band mobile 10/15/20/40/ PL259 base loaded single band mobile 80/160M (Above PL259 aerials will fit on normal S mounts or S0/239 gutter mounts) | 14, 25 3, 95 1, 195 1, | (2.00) (2.50) (2.00) (3.00) (3.00) (1.50) (1.50) (1.50) (1.50) (1.50) (1.50) (2.00) (2.00) (2.00) |
| ML 432/301, ML 432/100 | inc preamp (1/3w I/p) inc preamp (10w I/p) linear (10w I/p) linear (10w I/p) linear (10w I/p) 2M linear stansverter 10W output 2M linear stansverter 2SW output 70cms linear stansverter 2W output 23cms linear 100W out, preamp 2M, 3W in, 100W out, preamp 70cm, 10W in, 100W out, preamp 70cm, 10W in, 50W out, preamp 70cm, 10W in, 50W out, preamp 70cm, 10W in, 50W out, preamp 70cm, 10W in, 10W out, preamp 80cm, 10W in, 10W out, preamp 80cm, 10W in, 10W out, preamp 80cm, 10W in, 10W out, preamp 10cm, 10W in, 10W in, 10W out, preamp 10cm, 10W in, 10W in, 10W out, preamp 10cm, 10W in, 10W out, preamp 10cm, 10W in, 10W out, preamp 10cm, 10W in, 10W | 169.05 149.50 334.55 129.95 236.90 195.50 197.50 197.50 197.50 197.50 197.50 197.50 197.50 195.00 255.00 255.00 235.00 125.00 235.00 195.00 335.00 195.00 195.00 195.00 195.00 195.00 195.00 195.00 | (2.00) (2.50) (3.50) (3.50) (3.50) (6.00) (2.00) (2.00) (2.50) (2 | H-MOUND MORSE KI HK708 HK706 HK707 MK704 MK704 MK705 RTTY-COUPMENT PK64 HFM-64 AMT-2/VIC20 AMT-2/BBC B CWR 6106 CD660 Soon to be availabl KEYERS & ACCESS STar Master Key NEW Star TRX3 Drae | Squeeze Key, Chrome base ETS Straight key Deluxe version of above on Marble Base Straight key Straight key Straight key Straight key Straight key Squeeze paddle Squeeze paddle Description on Marble Base Packet AX-25. Amtor, RTTY, CW and ASS Modem Terminal Unit RTTY/AMTOR/ASCII/ CW Software for the above for the Commodore 64 Software for the above for the Commodore WIC 20 Software for the above for the BCS BRTTY/CW/ASCII Decoder Amthor/RTTY/CW/ASCII decoder Te software for the Amstrad 644 series. DRES Electronic Keyer Masterkey electronics CMOS memory Keyer Morse Oscillator Morse Tutor YARESU | 76.97 18.10 34.50 19.50 18.50 18.50 17.50 27.90 100.00 245.00 51.75 51.75 44.85 231.00 54.70 95.00 11.70 52.00 | (2.50) (3.00) (2.50) (2.50) (2.50) (3.00) (4.00) (2.50) (2.50) (2.50) (2.50) (3.00) (3.00) (3.00) (3.00) (3.00) (3.00) | GSRV HB9CV HB9CV Slim Jim 1-1 & 4-1 3.7 and 7.1MHz Dipole Copper wire CX140D | Half size 51° 2 metres 70cms 2 metre Baluns 1 raps (pair) Centrepieces 50M rolls hard drawn Masthead coaxial relay with control box (weatherproof) Tribander helical mobile HF antenna metres Colls for above for 40:80:160M Telescopic whip for above coils Basemount sangle hole faung with 5M of Flexivhip 10M antenna mobile Coils for above for 15:204:08:01:60M Multiselect 66 1015:20M mobile aut antenna Coils for above for 40:80:160M Flexicopic whip for above coils Extendanod for fixed use with abov migroves LE band performance 10:15:20:40 loaded single band mobile 10:15:20:40 loaded single band mobile 80:150M (Above PL259 aerials will fit on normal 8 mounts or 50:239 gutter mounts) 68:10:08 band self-selecting Base Station G8:10:08 band self-selecting Base Station G8:10:08 band self-selecting Base Station | 14.25 3.95 3.95 5.95 12.95 9.50 7.85 39.95 10.15.20 45.50 8.40 0.50 25.25 25.2 | (2.00) (2.00) (2.00) (3.00) (3.00) (3.00) (3.00) (1.50) (3.00) (1.50) (2.00) (2.00) (2.00) (2.00) |
| ML432/30L ML432/100 ML432/100 ML432/100 ML432/100 ML442/8R MT1442/8R MT1296144G MG144/28 MG14/28 MG14/28 MG14/28 MG14/28 | inc preamy (1/3w I/p) inc preamy (1/0w I/p) innear (10w I/p) linear (10w I/p) 2M linear stansverier 10W output 2M linear stansverier 25W output 70cms linear stansverier 25W output 23cms linear stansverier 2W output 23cms linear stansverier 2W output 24M converier 2M RF switched GASET preamp 2m, 10W in, 100W out, preamp 2m, 3W in, 100W out, preamp 2m, 3W in, 160W out, preamp 70cm, 5W in, 160W out, preamp 70cm, 10W in, 50W out, preamp 70cm, 10W in, 10W out, preamp 70cm, 10W in, 10W out, preamp 70cm, 10W in, 15W out, preamp 80cm, 10W in, 15W out, preamp 10cm, 10W in, 10W out, pr | 169.05 149.50 334.55 129.95 236.90 195.50 258.75 35.65 37.90 197.50 197.50 197.50 295.00 | (2.00) (2.50) (3.50) (3.50) (3.50) (6.00) (2.00) (2.50) (2 | H-MOUND MORSE KI HK708 HK706 HK707 MK704 MK704 MK705 RTTY-COUPMENT PK64 HFM-64 AMT-2/VIC20 AMT-2/BBC B CWR 610E CD660 Soon to be availabl KEYERS & ACCESS STAY MASHER KEY NEW STAY TRX3 Drae | Squeeze Key, Chrome base ETS Straight key Deluxe version of above on Marble Base Straight key Straight key Straight key Straight key Straight key Squeeze paddle Squeeze paddle Ax-25. Amtor, RTTY, CW and ASK Modem Terminal Unit RTTY/AMTOR/ASCII/ CW Software for the above for the Commodore 64 Software for the above for the Commodore VII-20 Software for the above for the BBC B RTTY/CW/ASCII Decoder Ambor/RTTY/CW/ASCII decoder Le software for the Amstrad 644 series. BRES Electronic Keyer Masterkey electronics CMOS memory Keyer Morse Tutor YARESU HF Transceiver Auto A.T.U. HE Transceiver | 76.97 18.10 34.50 19.50 18.50 18.50 17.50 27.90 100.00 245.00 51.75 51.75 44.85 231.00 54.70 95.00 11.70 52.00 | (2.50) (3.00) (2.50) (2.50) (2.50) (3.00) (4.00) (2.50) (2.50) (2.50) (2.50) (2.50) (3.00) (3.00) (3.00) (3.00) (3.00) (3.00) (3.00) (3.00) (3.00) (3.00) | GSRV HB9CV HB9CV Slim Jim 1–1 & 4–1 3.7 and 7.1 MHz Dipole Copper wire CX1400 G-WHIP | Half size 51° 2 metres 70cms 2 metre Baluns 1 raps (pair) Centrepieces 50M rolls hard drawn Masthead coaxial relay with control box (weatherpoof) 1 ribander helical mobile HF antenna metres Colls for above for 40/80/160M Telescopic whip for above coils Basemount single hole faining with 5M of Flexivithip 10M antenna mobile Coils for above for 15/20M mobile auti- antenna Coils for above for 15/20M mobile auti- antenna Coils for above for 16/20/40/80/160M Hultiselect 86 10/15/20M mobile auti- antenna Coils for above for 40/80/160M Telescopic whip for above coils Extendarod for fixed use with abov improves LF band performance PL/259 base loaded single band mobile 10/15/20/40 PL/259 base loaded single band mobile 10/15/20/40 PL/259 base boaded single band mobile 30/160M (Above PL/259 aerials will fit on normal S mounts or 50/239 gutter mounts) G8/10/8 band self selecting Base Statio Ground mountains, complete with 1 radials. All bands 10-80/160M | 14.25 3.95 3.95 5.95 12.95 9.50 7.85 39.95 10.15.20 45.50 8.40 0.50 25.25 25.2 | (2.00) (2.00) (2.00) (3.00) (3.00) (3.00) (3.00) (1.50) (3.00) (1.50) (2.00) (2.00) (2.00) (2.00) |
| ML432/30L ML432/100 ML432/100 ML432/100 ML432/100 ML442/8R MT1442/8R MT1296144G MG144/28 MG14/28 MG14/28 MG14/28 MG14/28 | inc preamy (1/3w I/p) inc preamy (1/0w I/p) innear (10w I/p) linear (10w I/p) linear (10w I/p) linear transverter 10W output 2M linear transverter 2W output 70cms linear transverter 2W output 23cms linear transverter 2W output 24cms linear transverter 2W output 25cms linear transverter 2W output 27cm 10W in, 100W out, preamp 27cm, 10W in, 100W out, preamp 27cm, 10W in, 100W out, preamp 27cm, 10W in, 160W out, preamp 27cm, 10W in, 160W out, preamp 27cm, 10W in, 150W out, preamp 27cm, 10W in, 150W out, preamp 27cm, 10W in, 50W out, preamp 27c | 169.05 149.50 334.65 129.95 236.90 195.50 258.75 35.65 37.90 197.50 197.50 197.50 197.50 295.00 295.00 235.00 235.00 235.00 335.00 335.00 345.00 355.00 355.00 355.00 355.00 355.00 355.00 355.00 355.00 355.00 355.00 355.00 | (2.00) (2.50) (3.50) (3.50) (3.50) (6.00) (2.00) (2.00) (2.50) (2 | HS-MOUND MORSE KI HK708 HK707 HK706 HK707 MK704 MK704 MK705 RTTY-EQUIPMENT PK64 HFM-64 AMT-2/VIC20 AMT-2/BBC B CWR 610E CD660 Soon to be available KEYERS & ACCESSC Star Master Key NEW Star TRX3 Drae | Squeeze Key, Chrome base EYS Straight key Deluxe version of above on Marble Base Straight key Straight key Straight key Squeeze paddie on Marble Base Packet AX-25. Amfor, RITY, CW and ASK Modem Terminal Unit RITY/AMTOR/ASCII/ CW Software for the above for the Commodore 54 Software for the above for the Commodore VIC 20 Software for the above for the BRITY/CW/ASCII Decoder Amfor/RITY/CW/ASCII decoder Le software for the above for the BBC B RITY/CW/ASCII Decoder Amfor/RITY/CW/ASCII decoder Le software for the above for the BBC B RITY/CW/ASCII Decoder Morse Oscillator Morse Oscillator Morse Oscillator Morse Oscillator Morse Oscillator Morse Oscillator Morse Socillator Morse Oscillator | 76.97 18.10 34.50 19.50 18.50 18.50 17.50 27.90 100.00 245.00 51.75 51.75 44.85 216.45 231.00 54.70 95.00 51.70 52.00 | (2.50) (3.00) (2.50) (2.50) (2.50) (2.50) (2.50) (2.50) (2.50) (2.50) (2.50) (3.00) (3.00) (3.00) (3.00) (3.00) (3.00) (3.00) (3.00) (3.00) (3.00) (3.00) | GSRV HB9CV HB9CV Slim Jim 1-1 & 4-1 3.7 and 7.1MHz Dipole Copper wire CX140D | Half size 51° 2 metres 70cms 2 metre Baluns 1 raps (pair) Centrepieces 50M rolls hard drawn Masthead coaxial relay with control box (weatherproof) Tribander helical mobile HF antenna metres Colls for above for 40:80:160M Telescopic whip for above coils Basemount single hele faung with 5M of Plexivithp 10M antenna mobile Coils for above for 10:20-40:60:160M Multiscelect 66 10:15/20M mobile aut garden above for 10:20-40:60:160M Coils for above for 40:80:160M Coils for above for 40:80:160M Lelescopic whip for above coils Extendand for fixed use with abov improves LF band performance PL259 base loaded single band mobile 10:15:20:40 PL259 base boaded single band mobile 80:160M (Above PL259 aerials will fit on normal S mounts or 50:239 gutter mounts.) G8:10:08 band self-selecting Base Statio Ground mounting, complete with : radials. All bands 10:80:10 (NEW Edition) Contidential Frequency List (NEW | 14.25 3.95 3.95 5.95 12.95 9.50 7.85 39.95 10.15.20 45.50 8.40 0.50 25.25 25.2 | (2.00 (2.00 (2.00) (2.00) (3.00) (3.00) (1.50) (1.50) (2.00) (1.50) (2.00) (2.00) (2.00) (2.00) (5.00) |
| ML 432/301. ML 432/100 ML 432/100 ML 432/100 ML 432/100 ML 432/100 ML 442/88 MT144/288 MT142/285 MT142/285 MT142/285 MT142/285 MT142/285 MT142/285 MT144-1-100 MT144/2-180 MT1 | inc preamy (1/3w I/p) inc preamy (1/0w I/p) linear (10w I/p) linear (10w I/p) linear (10w I/p) linear transverter 10W output 2M linear transverter 2W output 70cms linear transverter 2W output 23cms linear transverter 2W output 24cms linear transverter 2W output 25cms linear transverter 2W output 27cm, 10W in, 100W out, preamp 27cm, 10W in, 100W out, preamp 27cm, 10W in, 100W out, preamp 27cm, 10W in, 160W out, preamp 27cm, 10W in, 160W out, preamp 27cm, 10W in, 150W out, preamp 27cm, 10W in, 150W out, preamp 27cm, 10W in, 150W out, preamp 27cm, 10W in, 50W out, preamp 2 | 169.05 149.50 334.65 129.95 236.90 195.50 258.75 35.65 37.90 197.50 197.50 197.50 197.50 295.00 295.00 235.00 235.00 235.00 335.00 335.00 335.00 335.00 335.00 335.00 335.00 335.00 335.00 335.00 335.00 335.00 335.00 335.00 | (2.00) (2.50) (3.50) (3.50) (3.50) (6.00) (2.00) (2.00) (2.50) (2 | HS-MOUND MORSE KI HK708 HK707 HK706 HK707 MK704 MK704 MK705 RTTY-COUPMENT PK64 HFM-64 AMT-2/VIC20 AMT-2/BBC B CWR 610E CD660 Soon to be available KEYERS & ACCESSO Star Master Key NEW Star TRX3 Drae FT757GX FC757 FP757HD FP757GX F1290 | Squeeze Key, Chrome base EYS Straight key Deluxe version of above on Marble Base Straight key Modem Packet AX-25. Amfor, RITY, CW and ASK Modem Terminal Unit RITY/AMTOR/ASCII/ CW Software for the above for the Commodore 54 Software for the above for the Commodore VIC 20 Software for the above for the BBC B RITY/CW/ASCII Decoder Amtor/RITY/CW/ASCII decoder Les oftware for the above for the BBC B RITY/CW/ASCII decoder Les oftware for the above for the BBC B RITY/CW/ASCII decoder Les oftware for the Amstrad 644 series. BEECTORIC Keyer Masterkey electronics CMOS memory keyer Morse Oscillator Morse Oscillator Morse Oscillator Morse Oscillator Morse Oscillator Morse Socillator Morse Oscillator HE Transceiver Auto A.T. U. Heavy Duty PSU Switched Mode PSU | 76.97 18.10 34.50 19.50 18.50 18.50 17.50 17.50 100.00 245.00 51.75 51.75 44.85 216.45 231.00 54.70 95.00 318.00 318.00 199.00 199.00 199.00 | (2.50) (2.50) (2.50) (2.50) (2.50) (2.50) (2.50) (2.50) (2.50) (2.50) (2.50) (2.50) (3.00) (3.00) (3.00) (3.00) (3.00) (3.00) (3.00) (3.00) (3.00) (3.00) | GSRV HB9CV HB9CV Slim Jim 1–1 & 4–1 3.7 and 7.1 MHz Dipole Copper wire CX1400 G-WHIP | Half size 51° 2 metres 70cms 2 metre Baluns 1 raps (pair) Centrepieces 50M rolls hard drawn Masthead coaxial relay with control box (weatherproof) Tribander helical mobile HF antenna metres Colls for above for 40:80:160M Telescopic whip for above coils Basemount single hele faung with 5M of Plexivith 10M antenna mobile Coils for above for 15:20:40:90:160M Multiscelect 66: 10:15:20M mobile aut and the state of the stat | 14, 25 3, 95 3, 95 12, 95 9, 50 2, 90 7, 95 39, 95 10/15/20 45, 50 8, 40 40, 50 40, 50 | (2.00 (2.00 (2.00) (2.00) (3.00) (3.00) (1.50) (1.50) (2.00) (1.50) (2.00) (2.00) (2.00) (2.00) (5.00) |
| MIL432/30L MIL432/50 MIL432/100 MIL432/100 MIL432/28S MIT144/28R MIT144/28R MIT144/28R MIT144/28R MIT1266144G MIT144/28R MIT1266144G MIT144/28R MIT1266144G MIT144/28R MIT144/28 | inc preamy (1/3w I/p) inc preamy (1/3w I/p) inc preamy (1/0w I/p) linear (10w I/p) ZM linear transverier 10W output ZM linear transverier 25W output ZG. The stransverier 10W output ZG. The sinear transverier 2W output ZG. The sinear ZG. The sinear ZG. The sinear ZG. ZG. The sinear ZG. The sinear ZG. The sinear ZG. ZG. The sinear ZG. The sinear ZG. The sinear ZG. ZG. The sinear ZG. The SG. Th | 169.05 149.50 334.65 129.95 236.90 195.50 258.75 35.65 37.90 197.50 197.50 197.50 197.50 295.00 295.00 235.00 235.00 235.00 335.00 335.00 345.00 355.00 355.00 355.00 355.00 355.00 355.00 355.00 355.00 355.00 355.00 355.00 | (2.00) (2.50) (3.50) (3.50) (3.50) (6.00) (2.00) (2.00) (2.50) (2 | HE-MOUND MORSE KI HK708 HK707 HK706 HK707 MK704 MK704 MK705 RTTY-EQUIPMENT PK64 HFM-64 AMT-2/VIC20 AMT-2/BBC B CWR 6106 CO660 Soon to be available KEYERS & ACCESS Star Master Key WEW Star TRX3 Drae FT757GX FC757 FP757HD FP757GX FT290 FT290 MMB11 | Squeeze Key, Chrome base EYS Straight key Deluxe version of above on Marble Base Straight key Straight key Straight key Squeeze paddie on Marble Base Packet AX-25. Amfor, RITY, CW and ASK Modem Terminal Unit RITY/AMTOR/ASCII/ CW Software for the above for the Commodore 54 Software for the above for the Commodore VIC 20 Software for the above for the BRITY/CW/ASCII Decoder Amfor/RITY/CW/ASCII decoder Le software for the above for the BBC BRITY/CW/ASCII Decoder Amfor/RITY/CW/ASCII Decoder Morse Oscillator Morse | 76.97 18.10 34.56 19.50 18.50 17.50 27.90 100.00 245.00 51.75 51.75 44.85 231.00 54.70 95.00 318.00 199.00 339.00 339.00 339.00 | (2.50) (3.00) (2.50) (2.50) (2.50) (2.50) (2.50) (2.50) (2.50) (2.50) (2.50) (3.00) (3.00) (3.00) (3.00) (3.00) (3.00) (3.00) (3.00) (3.00) (3.00) (3.00) (3.00) (3.00) (3.00) (3.00) | GSRV HB9CV HB9CV Slim Jim 1–1 & 4–1 3.7 and 7.1 MHz Dipole Copper wire CX1400 G-WHIP | Half size 51° 2 metres 70cms 2 metre Baluns 1 raps (pair) Centrepieces 50M rolls hard drawn Masthead coaxial relay with control box (weatherproof) Tribander helical mobile HF antenna metres Colls for above for 40:80:160M Telescopic whip for above coils Basemount single hele faung with 5M of Plexivith 10M antenna mobile Coils for above for 15:20:40:90:160M Multiscelect 66: 10:15:20M mobile aut and the state of the stat | 14, 25 3, 95 3, 95 12, 95 9, 50 2, 90 7, 95 39, 95 10/15/20 45, 50 8, 40 40, 50 40, 50 | (2.00) (2.00) (2.00) (2.00) (2.00) (3.00) (3.00) (1.50) (1.50) (1.50) (2.00) (2.00) (2.00) (5.00) (5.00) (6.75) (6.75) |
| MIL432/30L MIL432/50 MIL432/100 MIL432/100 MIL432/28S MIT144/28R MIT144/28R MIT144/28R MIT144/28R MIT1266144G MIT144/28R MIT1266144G MIT144/28R MIT1266144G MIT144/28R MIT144/28 | inc preamp (1/3w I/p) inc preamp (1/0w I/p) linear (10w I/p) linear (10w I/p) linear (10w I/p) linear transverter 10W output 2M linear transverter 25W output 70cms linear transverter 2W output 23cms linear transverter 2W output 23cms linear transverter 2W output 24C converter 2M RF switched GASFET preamp 2m, 10W in, 100W out, preamp 70cm, 10W in, 50W out, preamp 70cm, 10W in, 100W out, preamp 70cm, 10W in, 150W out, preamp 84 in 160W out, preamp 70cm, 10W in, 150W out, preamp 70cm, 10W in, 150W out, preamp 70cm, 10W in, 150W out, preamp 84 in, 150W in, 150W out, preamp 70cm, 10W in, 10W out, preamp 70c | 169,05 149,50 334,55 129,95 236,90 195,50 258,75 35,65 37,90 197,50 197,50 197,50 197,50 195,00 295,00 295,00 125,00 235,00 335,00 335,00 35,00 35,00 35,00 36,50 85,00 59,95 101 | (2.00) (2.50) (3.50) (3.50) (3.50) (3.50) (6.00) (2.00) (2.00) (2.50) (2 | H-MOUND MORSE KI HK708 HK706 HK707 MK704 MK705 RTTY-COUPMENT PK64 HFM-64 AMT-2/VIC20 AMT-2/CBM64 AMT-2/VIC20 AMT-2/BBC B CWR 6106 CO660 Soon to be available KEYERS & ACCESS Star Master Key NEW Star TRX3 Drae FT757GX FC757 FP757HD FP757GX F1290 MMB11 NC11 | Squeeze Key, Chrome base EST Straight key Deluxe version of above on Marble Base Straight key Straight key Straight key Straight key Straight key Squeeze paddle Ax-25. Amtor, RTTY, CW and ASS Modern Terminal Unit RTTY/AMTOR/ASCII/ CW Software for the above for the Commodore 64 Software for the above for the Commodore 64 Software for the above for the Software for the BBC B RTTY/CW/ASCII Decoder Amtor/RTTY/CW/ASCII Decoder Electronic Keyer Masterkey electronics CMOS memory Keyer Morse Tutor YARES HF Transceiver Morse Tutor YARES WHO Transceiver With Mutek front end fitted Mobile Bracket Charger | 76.97 18.10 34.50 19.50 18.50 18.50 17.50 27.90 100.00 245.00 51.75 51.75 44.85 231.00 54.70 95.00 11.70 879.00 318.00 199.00 339.00 339.00 339.00 339.00 339.00 339.00 | (2.50) (2.50) (2.50) (2.50) (2.50) (2.50) (2.50) (2.50) (2.50) (2.50) (2.50) (2.50) (3.00) | GSRV HB9CV HB9CV Slim Jim 1–1 & 4–1 3.7 and 7.1 MHz Dipole Copper wire CX1400 G-WHIP | Half size 51° 2 metres 70cms 2 metre Baluns 1 raps (pair) Centrepieces 50M rolls hard drawn Masthead coaxial relay with control box (weatherproof) Tribander helical mobile HF antenna metres Cosls for above for 40:80/160M Telescopic whip for above cosls Bassemount single hole faung with 5M of Flexivhip 10M antenna mobile Cosls for above for 15/20M mobile autrantana Cosls for above for 15/20M mobile autrantana Cosls for above for 16/20/40/60/160M Multiselect 86 10/15/20M mobile autrantana Cosls for above for 16/00M mobile autrantana Cosls for above for 40:80/160M Telescopic whip for above cosls Extendarod for fixed use with above improves LF band performance PL259 base loaded single band mobile 10/15/20/40/40/40/40/40/40/40/40/40/40/40/40/40 | 14, 25 3, 95 1, 95 1, 95 12, 95 9, 50 2, 90 2, 90 2, 95 39, 95 10/15/20 45, 50 8, 40 50 60 20 25, 25 25, 25 8, 40 50 25 25, 25 38, 40 50 25 25, 25 38, 40 50 25 25, 25 38, 40 50 25 25, 25 38, 40 50 25 25, 25 38, 40 50 25 25, 25 38, 40 50 25 25, 25 38, 40 50 25 25, 25 38, 40 50 25 25, 25 50 23 9 mag 17, 75 30 25 50 25 | (2.00) (2.00) (2.00) (2.00) (2.00) (3.00) (3.00) (1.50) (1.50) (1.50) (2.00) (2.00) (2.00) (5.00) (5.00) (6.75) (6.75) (6.75) |
| IMI.432/301 IMI.432/30 IMI.432/100 IMI.432/IMI | inc preamp (1/3w I/p) inc preamp (1/0w I/p) linear (10w I/p) linear (10w I/p) linear (10w I/p) linear transverter 10W output 2M linear transverter 25W output 70cms linear transverter 2W output 23cms linear transverter 2W output 23cms linear transverter 2W output 24C converter 2M RF switched GASFET preamp 2m, 10W in, 100W out, preamp 70cm, 10W in, 50W out, preamp 70cm, 10W in, 100W out, preamp 70cm, 10W in, 10W out, preamp 7 | 169.05 149.50 334.65 129.95 236.90 195.50 258.75 35.65 37.90 197.50 | (2.00) (2.50) (3.50) (3.50) (3.50) (6.00) (2.00) (2.00) (2.50) (2 | H-MOUND MORSE KI HK708 HK706 HK707 MK704 MK705 RTTY-COUPMENT PK64 HFM-64 AMT-2/CIBM64 AMT-2/CIBM64 AMT-2/CIBM64 AMT-2/CIBM64 AMT-2/CIBM64 AMT-2/CIBM64 AMT-2/FIBC B CWR 6106 CO660 Soon to be available KEYERS & ACCESS Star Master Key NEW Star TRX3 Drae FT757GX FC757 FP757HD FP757GX F1290 FT1290 MMB11 NC11 CSC1A YHA15 | Squeeze Key, Chrome base EST Straight key Deluxe version of above on Marble Base Straight key Base Packet AX-25. Amtor, RTTY, CW and ASK Modern Terminal Unit RTTY/AMTOR/ASCIII/ CW Software for the above for the Commodore 64 Software for the above for the Commodore Uf 20 Do Software for the BBC B RTTY/CW/ASCII Decoder Amtor/RTTY/CW/ASCII Decoder Fieldronic Keyer Masterkey electronics CMOS memory Keyer Morse Tutor YARES HF Transceiver Morse Tutor YARES WH Transceiver With Mutek front end fitted Mobile Bracket Charger Carrying Case 2m Kelical | 76.97 18.10 34.50 19.50 18.50 18.50 17.50 27.90 100.00 245.00 51.75 51.75 44.85 231.00 54.70 95.00 11.70 52.00 318.00 199.00 199.00 199.00 399.00 339.00 339.00 339.00 349.00 357.50 | (2.50) (2.50) (2.50) (2.50) (2.50) (2.50) (2.50) (2.50) (2.50) (2.50) (2.50) (2.50) (2.50) (2.50) (2.50) (2.50) (3.00) (3 | GSRV HB9CV HB9CV Slim Jim 1–1 & 4–1 3.7 and 7.1 MHz Dipole Copper wire CX1400 G-WHIP | Half size 51° 2 metres 70cms 2 metre Baluns 1 raps (pair) Centrepieces 50M rolls hard drawn Masthead coaxial relay with control box (weatherproof) Tribander helical mobile HF antenna metres Colls for above for 40:80/160M Telescopic whip for above coils Bassemount single hole faung with 5M of Flexivhip 10M antenna mobile Coils for above for 15/20M mobile autrantenna Coils for above for 15/20M mobile autrantenna Coils for above for 16/20/40/60/160M Multiselect 86 10/15/20M mobile autrantenna Coils for above for 40:80/160M Telescopic whip for above coils Extendarod for fixed use with above improves LF band performance PL259 base loaded single band mobile 10/15/20/40/60/160M (Above PL259 aerials will fit on normal S mounts or S0/239 gutter mounts) G8/10/8 band self selecting Base Statio Ground mounting, complete with radials. All bands 10-80M Contidential Frequency List 1 ne complete guide to VHF/UHF freque 2000MHz (NEW) The international VHF-FM guide SCANNERS (NEW Book) | 14, 25 3, 95 1, 95 1, 95 12, 95 9, 50 2, 90 7, 95 39, 95 10/15/20 45, 50 8, 40 5, 50 60 60 8, 40 10/15/20 11, 75 38, 95 3 | (2.00) (2.00) (2.00) (2.00) (2.00) (3.00) (1.50) (1.50) (1.50) (1.50) (1.50) (1.50) (1.50) (2.00) (2 |
| IMI.432/301 IMI.432/30 IMI.432/100 IMI.432/100 IMI.432/100 IMI.432/100 IMI.432/100 IMI.432/285 IMI.1126/144 IMI.1142/288 IMI.1126/144 IMI.1142/288 IMI.1126/144 IMI.1142/288 IMI.1126/144 IMI.1142/288 IMI.1126/144 IMI.1142/288 IMI.1126/144 IMI.1142/288 IMI.1142/288 IMI.1126/144 IMI.1142/288 IMI.1142/28 | inc preamp (1/3w I/p) inc preamp (1/0w I/p) innear (10w I/p) linear (10w I/p) linear (10w I/p) linear transverter 10W output 2M linear transverter 2W output 2M linear transverter 2W output 2Gums linear transverter 2W output 2Gums linear transverter 2W output 2M converter 2M RF switched GASFET preamp 2m, 1W in, 100W out, preamp 2M, 3W in, 100W out, preamp 2m, 10W in, 100W out, preamp 2m, 2W in, 16W out, preamp 2m, 3W in, 16W out, preamp 2m, 3W in, 16W out, preamp 2m, 3W in, 50W out, preamp 2M, 3W in, 50W out, preamp 70cm, 10W in, 50W out, pr | 169.05 149.50 334.65 129.95 236.90 195.50 258.75 35.65 37.90 197.50 197.50 197.50 197.50 197.50 197.50 195.00 295.00 295.00 195.00 335.00 295.00 195.00 35.00 295.00 195.00 35.00 295.00 195.00 35.00 | (2.00) (2.50) (3.50) (3.50) (3.50) (3.50) (3.50) (2.00) (2.00) (2.00) (2.50) (2.50) (2.50) (2.50) (2.50) (2.50) (2.50) (2.50) (2.50) (2.50) (2.50) (2.50) (1.50) (1.50) (1.50) (1.50) (1.50) (1.50) (1.50) (1.50) (1.50) (1.50) (1.50) (1.50) (1.50) (1.50) (2 | H-MOUND MORSE KI HK708 HK706 HK707 MK704 MK705 RTTY-COUPMENT PK64 HFM-64 AMT-2/VIC20 AMT-2/BBC B CWR 6106 CO660 Soon to be available KEYERS & ACCESS Star Master Key NEW Star TRX3 Drae FT757GX FC757 FP757HD FP757GX F1290 MMB11 NC11 CSC1A YHA15 YHA44D YM49 | Squeeze Key, Chrome base ETS Straight key Deluxe version of above on Marble Base Straight key Base Packet AX-25. Amtor, RTTY, CW and ASS Modern Terminal Unit RTTY/AMTOR/ASCIII/ CW Software for the above for the Commodore 64 Software for the above for the Commodore WIC 20 Software for the above for the BBC BRITY/CW/ASCIII decoder Amtor/RTTY/CW/ASCIII decoder Fectonic Keyer Masterkey electronics CMOS memory Keyer Morse Tutor YACSU HF Transceiver Auto A.T.U. Heavy Duty PSU 2m M/Mode SSU 2m Melical 70cm jwave Socaker Mike F1290.790 | 76.97 18.10 34.50 19.50 18.50 18.50 17.50 27.90 100.00 245.00 51.75 51.75 44.85 216.45 231.00 54.70 95.00 11.70 55.00 199.00 199.00 199.00 399.00 399.00 399.00 399.00 399.00 399.00 399.00 399.00 399.00 399.00 399.00 10.00 6.50 6.50 6.50 7.50 19.95 | (2.50) (2.50) (2.50) (2.50) (2.50) (2.50) (2.50) (2.50) (2.50) (2.50) (2.50) (2.50) (2.50) (3.00) (3 | GSRV HB9CV HB9CV Slam Jim 1-1 & 4-1 3,7 and 7.1MHz Dipole Copper wire CX140D G-WHIP | Half size 51° 2 metres 70cms 2 metre Baluns 1 raps (pair) Centrepieces 50M rolls hard drawn Masthead coaxial relay with control box (weatherproof) Tribander helical mobile HF antenna metres Colls for above for 40:80:160M Telescopic whip for above coils Basemount single hele faung with 5M of Plexivhip 10M antenna mobile Colls for above for 10:90:40:60m F6M Multiselect 66 10:15:20M mobile aut antenna above for 10:90:40:60m F6M Plescopic whip for above coils Extendand for fixed use with abov improves LF band performance PL259 base loaded single band mobile 10:15:20:40 PL259 base badeded single band mobile 10:15:20:40 Robove PL259 aerials will fit on normal S mounts or S02:39 gutter mounts) G8:10:08 band self-selecting Base Station Ground mounting, complete with : radials. All bands 10:80icting Base Station Ground mounting, complete with : radials. All bands 10:80icting Base Station Ground mounting, complete with : radials. All bands 10:80icting Base Station Confidential Frequency List (NEW Edition) Air Traftic Radio VHF/LHF airband frequency list The complete guide to VHF/LHF frequency CooMHz (NEW) The International VHF FM guide SCANNERS (NEW Book). | 14, 25 3, 95 3, 95 3, 95 12, 95 9, 50 2, 90 7, 95 39, 95 10/15/20 45, 50 8, 40 60 8, | (2.00) (2.00) (2.00) (2.00) (2.00) (3.00) (3.00) (1.50) (1.50) (1.50) (2.00) (2.00) (2.00) (5.00) (5.00) (6.75) (6.75) |
| MIL 432/30L MIL 432/100 MIL 43 | inc preamp (1/3w I/p) inc preamp (1/0w I/p) innear (10w I/p) linear (10w I/p) linear (10w I/p) linear transverter 10W output 2M linear transverter 2W output 2M linear transverter 2W output 2Gums linear transverter 2W output 2Gums linear transverter 2W output 2M converter 2M RF switched GASFET preamp 2m, 1W in, 100W out, preamp 2m, 3W in, 100W out, preamp 2m, 10W in, 100W out, preamp 2m, 2W in, 160W out, preamp 2m, 3W in, 160W out, preamp 2m, 3W in, 160W out, preamp 2m, 3W in, 50W out, preamp 2M, 3W in, 50W out, preamp 2M, 3W in, 50W out, preamp 70cm, 10W in, 50W in, 10W out, preamp 70cm, 10W in, 50W | 169.05 149.50 334.65 129.95 236.90 195.50 258.75 35.65 37.90 197.50 197.50 197.50 197.50 295.00 295.00 215.00 235.00 335.00 125.00 335.00 125.00 335.00 125.00 335.00 125.00 335.00 125.00 335.00 345.00 355. | (2.00) (2.50) (3.50) (3.50) (3.50) (3.50) (3.50) (2.00) (2.00) (2.00) (2.50) | HE-MOUND MORSE KI HK708 HK707 HK706 HK707 MK704 MK704 MK705 RTTY-EQUIPMENT PK64 HFM-64 AMT-2/VIC20 AMT-2/BBC B CWR 6106 CO660 Soon to be available KEYERS & ACCESS Star Master Key WEW Star TRX3 Drae FT757GX FC757 FP757HD FP757GX FT290 MMB11 NC11 CSC1A YHA15 YHA44D YM49 FT203R | Squeeze Key, Chrome base EYS Straight key Deluxe version of above on Marble Base Straight key Moden Packet AX-25, Amtor, RTTY, CW and ASI Moden Terminal Unit RTTY/AMTOR/ASCII/ Commodore S4 Software for the above for the Commodore S4 Software for the above for the Commodore VIC 20 Software for the above for the BBC B RTTY/CW/ASCII Decoder Antior/RTTY/CW/ASCII decoder Les oftware for the Amstrad 644 series. DES Electronic Keyer Masterikey electronics CMOS memory Keyer Morse Oscillator Morse Utor Yaesu HE Transceiver Auto A.T.U. Yaesu HE Transceiver With Mutek Iront end fitted Mobile Bracket Charger Carrying Case 20 Melical Weber Med ET290-790 MENDE Med PT290-790 MENDE Meland CMU FMR3 | 76.97 18.10 34.50 19.50 18.50 18.50 18.50 17.50 17.50 19.00 245.00 51.75 51.75 44.85 216.45 231.00 54.70 95.00 311.70 352.00 879.00 319.00 199.00 339.00 | (2.50) (2.50) (2.50) (2.50) (2.50) (2.50) (2.50) (2.50) (2.50) (2.50) (2.50) (2.50) (2.50) (3.00) (3 | GSRV HB9CV H | Half size 51° 2 metres 70cms 2 metre Baluns 1 raps (pair) Centrepieces 50M rolls hard drawn Masthead coaxial relay with control box (weatherproof) Tribander helical mobile HF antenna metres Colls for above for 40:80:160M Telescopic whip for above coils Basemount snigle hole fauning with 5M of Flexivhip 10M antenna mobile Coils for above for 15:20M mobile aut antenna Coils for above for 40:80:160M Multiselect 66 1015:20M mobile aut antenna Coils for above for 15:04:060M Telescopic whip for above coils Extendarod for fixed use with abov improves LF band performance PL259 base loaded single band mobile D1:52:040 FL259 base loaded single band mobile Class of the coil of the coil of the coil of the coil Above PL259 aerials will fit on normal (Above PL259) aerials will f | 14, 25 3, 95 1, 95 1, 95 12, 95 9, 50 2, 90 7, 95 39, 95 10/15/20 45, 50 8, 40 5, 50 60 60 8, 40 10/15/20 11, 75 38, 95 3 | (2.00) (2.00) (2.00) (2.00) (2.00) (3.00) (1.50) (1.50) (1.50) (1.50) (1.50) (1.50) (1.50) (2.00) (2 |
| LPM 144-10-10 P 144-350 P 144-350 P 144-10-50 P 144-10-50 P 144-10-50 P 1432-10-50 P 1432-10-100 VELZ P 100 P 100 P 102 P 102 P 102 P 102 P 102 P 103 | inc preamp (1/3w I/p) inc preamp (1/0w I/p) innear (10w I/p) linear (10w I/p) linear (10w I/p) linear transverter 10W output 2M linear transverter 2W output 2M linear transverter 2W output 2Gums linear transverter 2W output 2Gums linear transverter 2W output 2M converter 2M RF switched GASFET preamp 2m, 1W in, 100W out, preamp 2M, 3W in, 100W out, preamp 2m, 10W in, 100W out, preamp 2m, 2W in, 16W out, preamp 2m, 3W in, 16W out, preamp 2m, 3W in, 16W out, preamp 2m, 3W in, 50W out, preamp 2M, 3W in, 50W out, preamp 70cm, 10W in, 50W out, pr | 169.05 149.50 334.65 129.95 236.90 195.50 258.75 35.65 37.90 197.50 197.50 197.50 197.50 295.00 295.00 215.00 235.00 335.00 125.00 335.00 125.00 335.00 125.00 335.00 125.00 335.00 345.00 355. | (2.00) (2.50) (3.50) (3.50) (3.50) (3.50) (3.50) (2.00) (2.00) (2.00) (2.50) (2.50) (2.50) (2.50) (2.50) (2.50) (2.50) (2.50) (2.50) (2.50) (2.50) (2.50) (1.50) (1.50) (1.50) (1.50) (1.50) (1.50) (1.50) (1.50) (1.50) (1.50) (1.50) (1.50) (1.50) (1.50) (2 | H-MOUND MORSE KI HK708 HK706 HK707 MK704 MK705 RTTY-COUPMENT PK64 HFM-64 AMT-2/VIC20 AMT-2/BBC B CWR 6106 CO660 Soon to be available KEYERS & ACCESS Star Master Key NEW Star TRX3 Drae FT757GX FC757 FP757HD FP757GX F1290 MMB11 NC11 CSC1A YHA15 YHA44D YM49 | Squeeze Key, Chrome base ETS Straight key Deluxe version of above on Marble Base Straight key Base Packet AX-25. Amtor, RTTY, CW and ASS Modern Terminal Unit RTTY/AMTOR/ASCIII/ CW Software for the above for the Commodore 64 Software for the above for the Commodore WIC 20 Software for the above for the BBC BRITY/CW/ASCIII decoder Amtor/RTTY/CW/ASCIII decoder Fectonic Keyer Masterkey electronics CMOS memory Keyer Morse Tutor YACSU HF Transceiver Auto A.T.U. Heavy Duty PSU 2m M/Mode SSU 2m Melical 70cm jwave Socaker Mike F1290.790 | 76.97 18.10 34.50 19.50 18.50 18.50 17.50 27.90 100.00 245.00 51.75 51.75 44.85 216.45 231.00 54.70 95.00 11.70 55.00 199.00 199.00 199.00 399.00 399.00 399.00 399.00 399.00 399.00 399.00 399.00 399.00 399.00 399.00 10.00 6.50 6.50 6.50 7.50 19.95 | (2.50) (2.50) (2.50) (2.50) (2.50) (2.50) (2.50) (2.50) (2.50) (2.50) (2.50) (2.50) (2.50) (2.50) (2.50) (2.50) (3.00) (3 | GSRV HB9CV HB9CV Slam Jim 1-1 & 4-1 3,7 and 7.1MHz Dipole Copper wire CX140D G-WHIP | Half size 51° 2 metres 70cms 2 metre Baluns 1 raps (pair) Centrepieces 50M rolls hard drawn Masthead coaxial relay with control box (weatherproof) Tribander helical mobile HF antenna metres Colls for above for 40:80/160M Telescopic whip for above coils Bassemount single hole faung with 5M of Flexivhip 10M antenna mobile Coils for above for 15/20M mobile autrantenna Coils for above for 15/20M mobile autrantenna Coils for above for 16/20/40/60/160M Multiselect 86 10/15/20M mobile autrantenna Coils for above for 40:80/160M Telescopic whip for above coils Extendarod for fixed use with above improves LF band performance PL259 base loaded single band mobile 10/15/20/40/60/160M (Above PL259 aerials will fit on normal S mounts or S0/239 gutter mounts) G8/10/8 band self selecting Base Statio Ground mounting, complete with radials. All bands 10-80M Contidential Frequency List 1 ne complete guide to VHF/UHF freque 2000MHz (NEW) The international VHF-FM guide SCANNERS (NEW Book) | 14, 25 3, 95 1, 95 1, 95 12, 95 9, 50 2, 90 7, 95 39, 95 10/15/20 45, 50 8, 40 5, 50 60 60 8, 40 10/15/20 11, 75 38, 95 3 | (2.00) (2.00) (2.00) (2.00) (2.00) (3.00) (1.50) (1.50) (1.50) (1.50) (1.50) (1.50) (1.50) (2.00) (2 |

GOODS NORMALLY DESPATCHED WITHIN 24 HRS. - PRICES CORRECT AT TIME OF GOING TO PRESS-E&OE

SPEND UP TO £1,200 INSTANTLY WITH A PHOTO ACOUSTICS LTD. CREDIT CHARGE CARD—APPLY FOR DETAILS
PART EXCHANGE WELCOME, ASK FOR KERRY G6IZF OR ANDY G4YOW
Retail Showroom Open Monday-Friday 9.30-5.30 — Saturday 9.30-4.30

Carriage Free Nationwide Mail Order... from AMCOMM - ARE



| DECE | | 25 |
|------|---|----|
| DECE | V | 10 |



| PECEIVERS | n cov 150Khz-30Mhz large display, uning passband tuning/notch to 30Mhz passband tuning/notch | 540.00 | |
|---------------------------|---|--------|----|
| RECEIVE | n cov 150Khz-30Mhz large display, uning to 30Mhz passband tuning/notch rate rodule 118-179 for FRG 8800 verter module 118-179 and 800Mhz- | | |
| - con de | n cov 1501 | 729.00 | 20 |
| VAESU FRG 8800 S | uningpassbarro | 00 | |
| keyboard entry 100 Hz | to 30Mhz passband turning to 30Mhz passband turning to 30Mhz passband turning to 30Mhz rate werter module 118-179 for FRG 8800 werter module 118-179 for FRG 8800 were receiver all mode. | 90.00 | |
| ICOM IC RIP tuning | rate module 110 onoMhz- | 425.00 | |
| filter, variable 8800 con | verter and and accommo | 425.00 | |
| YAESU FRY | 25Mhz-550lv | 429.00 | |
| range exter UHF/VF | rate | 425. | |
| AOR LINE | EIVHP Source memories and | 849.00 | |
| 1300MITERG 9600 UT | 950MHZ000Mhz 99 III | 189.00 | |
| YAESU NOW UP TO | g rcvr 25-200 abannels | 159.00 | |
| 100 He B7000 Scall | 950MHz ng rcvr 25-2000Mhz 99 mem ng rcvr handheld 720 channels rcvr handheld rcvr z handheld rcvr recvr inc PSU | 598.00 | |
| ICOMa sirband | rcvr harold rcvr | | |
| -DY ATC 120 190Mh | Z Maria PSU | | |
| EDK RX 40 14 FIVHE | rcvr handheld 720 channels z handheld rcvr recvr inc PSU | | |
| IIL SX 400 UT | MATOR CIW 5" HIGH | POA | |
| VICW | ASCII and AMITO | | |
| RTTY/CW | TY AGE | k. | |
| TONO 5000L | TY ASCII and AMTOR c/w 5" high | | |
| res monitor | ment both YAESU and ICOM in stoc RANSCEIVERS | | |
| Range of 50Mhz equip | RANSCEIVERS port 2m all mode c/w nicads, chgr, ove with Mutek | 369.00 | |
| Range of Sall E TE | ANSCE I mode c/w nicaus, | 399.00 | |
| WHE MOBILE | port 2m all mos | 315.00 | |
| VIII ET 290R MODI | port 2m all mode c/w mee ove with Mutek M FM with fan | 359.00 | |
| YAESUT | ove with Mute | 449.00 | |
| Cascil FT 290h OFWE | M tan and full duple | 469.00 | |
| YAESU FT 270R 25W | FM With tow each band | 359.00 | |
| YALSUFT 270HILL 20 | n/70cms 2 | 399.00 | |
| VAESU FT 2700 Mall | mode | 449.00 | |
| COMIC 290DZS FM | M. with fan | 279.00 | |
| | | | |
| ICOM IC 27 2m all m | 1006 20 | 00 00 | |
| FDK M750X 2m FM 25 | W | 779.00 | |
| FDK M725A | IONS acavailable | 079.00 | |
| WHE BASE STA | rions 1726 options available le 25w 32 mem i mode 100w | 510 | |
| TOUET 726R/2Mai | e 25w 32 1100w | | |
| YAESO 271E multi moo | mode look | -0 | |
| ICOM COTTEH HILL | | 899.00 | |

YAESU FT 726 70cms multimode — all 726 options..... ggo no

CASH IN NOW, ON OUR HUGE BUYING POWER! ENORMOUS STOCKS WHERE A GOOD DEAL MORE COSTS A GOOD DEAL LESS!

● Plus a full range of MARINE/PMR Communication Equipment.

Carriage Free Nationwide Mail Order... AND TRADE-IN SERVICE

373 Uxbridge Road, London W3 9RN, Tel: 01-992 5765. Telex: 334312. Showroom and Shop opening hours 9.30-5.00pm — Closed Mondays





Carriage Free Nationwide Mail Order..

VHF LINEAR **AMPLIFIERS**



| - I INEA | 100 |
|--|--------|
| VHF LINEAU AMPLIFIERS | 239.00 |
| VI AND IFIER | 233.00 |
| AMPLI | 139.00 |
| P | 239.00 |
| TOKYO HL160V 2m 10w in 160w out HL82V 2m 10w in 10w out HL82V 2m 10w in 110w out HL 110V 2m 10w in 110w out HL 110V 2m 35 2m Gaasfet preamp 5.5 w in 35w out HL 35 2m Gaasfet preamp 2.5 3w in 20w out HL 30V 2m 5-3w in 20w out HL 30V 2m 5-3w in 20w out | 75.00 |
| TOK 10 100W out typ 100W out | 13.00 |
| 200 2m 10W 11 nom 85W, 19P | 54.00 |
| HL160 om 10W In 110W Out | _ |
| HL 82V 2011 10W In 110W mp 5-5W III | 120.00 |
| 11 110V 2m Total preamp. | 120.00 |
| HL 15 2m Gaasic 30w out | 215.00 |
| HL 35 20m 5-3W III 30W OUT 30W OUT | 299.00 |
| HL160V 2m 10W in nom 85W, typ HL82V 2m 10W in nom 85W, typ HL10V 2m 10W in 110W out HL 110V 2m 10W in 110W out HL 35 2m Gaasfet preamp 5.5W in 35W out HL 30V 2m .5-3W in 20W out HL 20U 70cms Gaasfet preamp 2W in 30W out HL 30U 70cms Gaasfet preamp 1.15W in 60W out HL 40U 70cms Gaasfet preamp 12W in 100W out HL 120U 70cms Gaasfet preamp 12W in 100W out HL120U 70cms Gaasfet preamp 12W in 10W out HL120U 70cms Gaasfet preamp, Gaasfet | 355_ |
| HL 30V 70cms .5-3W Freamp 1-15W in 60W out | |
| HL 200 70cms Gaasfet preamp 12w in 100w 000 HL 30U 70cms Gaasfet preamp 12w in 100w 000 HL 60U 70cms Gaasfet preamp, Gaasfet HL120U 70cms Gaasfet preamp, Gaasfet HRA 2 2m mast preamp, Gaasfet HRA 7 70cms mast preamp Mast Prea | _ |
| HL 300 70cms Gaas tet preamp | - |
| HI 600 Tooms Gaaster Gaastel | |
| 11120U 70CITIS preamp, or Gaastel | 0 |
| HLIZO 2m mast proteamp, or | 197.50 |
| HRA ZZOOMS Mast P | 175.00 |
| HRA7 /001110 | 197.50 |
| TO TW FOR TOOM OUT | 197.50 |
| NOS alw preamp 10w for 100 aut | 250.00 |
| BINO 2m C/V preamp to 100W out | 290.00 |
| HRA 2 2m mast preamp, Gade HRA 7 70cms mast preamp, Gade HRA 7 70cms mast preamp 1w for 100w out | 290.00 |
| 25W 1010 om c/w preamp 25W 101 onw out | 290.00 |
| LPM 3.100 211 c/w preamp aw for 180W outt | 125.00 |
| OM 1445 - 460 2m C/ Camp 3W Cor 180W Cor. | 10F 00 |

| HRA 7 /OCH | for 100w out | 197.50 |
|--|-------------------------|--------|
| BNOS LPM 144-1-100 2m c/w pream LPM 144-10-100 2m c/w pream LPM 144-3-100 2m c/w pream LPM 144-3-100 2m c/w pream LPM 144-25-160 2m c/w pream LPM 144-3-100 2m c/w pream LPM 144-3-100 2m c/w pream | 10 W for 100 W Out | 250.00 |
| BNOS LPM 144-1-100 2m c/w pream LPM 144-10-100 2m c/w pream LPM 144-3-100 2m c/w pream LPM 144-3-100 2m c/w pream LPM 144-3-180 2m c/w pream LPM 144-10-180 | p tor 100w out | 290.00 |
| PM 144-10-100 2m C/W preamp | 3W for 160W out | 290.00 |
| LPM 144-10-100 2m c/w preams LPM 144-3-100 2m c/w preams LPM 144-25-160 2m c/w preams LPM 144-3-180 2m c/w preams LPM 144-10-180 2m c/w preamp 3v LPM 144-10-50 2m c/w preamp 1 LP 144-3-50 2m c/w preamp 1 LP 144-10-50 2m c/w preamp 1 | 1P 25 V 180W OUT | 125.00 |
| PM 144-35-160 2m C/W ream! | 03W for 180W out | 125.00 |
| PM 144-3-100 2/m c/w pream PM 144-25-160 2m c/w pream PM 144-3-180 2m c/w pream PM 144-10-180 2m c/w preamp 3 LP 144-3-50 2m c/w preamp 1 LP 144-10-50 2m c/w pream LP 144-10-50 70cm c/w pream PM 432-3-50 70cm c/w pream | p 10w out | 230.00 |
| LPM 144-3-180 2m c/w preamp 3v LPM 144-10-180 2m c/w preamp 3v LP 144-3-50 2m c/w preamp 1 LP 144-10-50 2m c/w pream LPM 432-3-50 70cm c/w preamp 1 LPM 432-3-50 70cm c/w preamp 1 LPM 432-10-50 70cm c/w preamp 1 LPM 432-10- | w for 50w out | 235.00 |
| PM 144-10 2m c/w preamp1 | Ow for 50w out | 195.00 |
| P144-3-50 2m c/w pream | np 1W for 50W out | 229.00 |
| P144-10-50 70cm c/W prear | np 3W for 50W out | 323.0 |
| PM 432-1-50 70cm c/W prea | mp 10W for 100W out | for |
| PM 432-3-50 70cm C/W PICE | amp low is siable, call | 101 |
| LPM 44-3-50 2m c/w preamp 1 LP 144-10-50 2m c/w pream LP 144-10-50 70cm c/w pream LPM 432-1-50 70cm c/w pream LPM 432-10-50 70cm c/w pream LPM 432-10-100 70cm c/w pream | np 1w for 50w out | |
| LI | ande ui- | |

MICROWAVE MODULES range also available, call for details or literature on above.

| Octo | 1 |
|---------|----------|
| | COUPLERS |
| ANTENNA | Coo |



| -00 | 100W 8 | 9.00 |
|--|----------------------------|------|
| ANTENNA COUPLERS AMCOMM 9000 coax, random v | la ders 100W | ຊ 37 |
| TENNA COO. | tuned feeder 18 | 9.42 |
| AN IEIVI | vire, to | 3.09 |
| | | 2.18 |
| AMCOMM SOOC 1KW antenna | a couple | 2.10 |
| ANTENNA COUPLE. AMCOMM 9000 coax, random v CAPCO SPC 300C 1Kw antenna CAPCO SPC 3000C 3Kw antenna CAPCO SPC 3000C 3Kw andenna C | onlymeter 11 | 5.00 |
| COSPUSOM IKW IIIO adult | e only will power acter 19 | 9.00 |
| CAPCO SPC 3000M 3Kw modus CAPCO SPC 3000M 3Kw modus CAPCO HC 200 8 band 200w pel TOKYO HC 400 9 band 2Kw pel TOKYO HC 2000 9 band 2Kw pel TOKYO HC 2000 9 band 200w modus TOKYO HC 2000 9 band 200w modus | with Swippower meta 39 | 9.00 |
| CAPCO SPC 300011 200W PC | with Svvi up 8 | 5.00 |
| CAPUO HC 200 8 band 350W per | 34 | 5.00 |
| TOKTO HC 400 9 band 2KW per | 47 | 5.00 |
| TOKYO HC 2000 9 Dahy 200W | coupler31 | Q.00 |
| TOKYO 1383.5-30 Nitro antenna | coupler | 9.85 |
| CAPCO SPC 3000M 200W per CAPCO HC 200 8 band 350W per TOKYO HC 400 9 band 2KW per TOKYO HC 2000 9 band 2KW per TOKYO HC 2000 9 band 200W TOKYO HC 38 3.5-30 Mhz 200W WELZ AC 38 3.5-30 W auto antenna ICOM AT 500 500W auto antenna ICOM AT 500 500W auto antenna | - ounler | |
| ICOM AT 500 500W auto antenna | coupier | |
| TOKYO HC 400 9 band 2KW ber TOKYO HC 2000 9 band 200w WELZ AC 38 3.5-30Mhz 200w WELZ AC 100 100w auto antenna ICOM AT 500 500w auto antenna ICOM AT 577GX auto antenna VAESU FC 757GX auto antenna | coupler4 | - 6 |
| VAESUFUT 7700 receiver | - FAST | G |

| | 22.85 | |
|--|---------|--|
| POIES | 25.40 | |
| CESSORILO | 59.00 | |
| UEIL ACCEO | 29.00 | |
| This element toom SM5/0diod | 59.00 | |
| HEIL ACCESSORIES HEIL HC3 Mic element Yaesu/Trio | 65.00 | |
| HEIL HC3 Mic element Yaesu/Trio | 65.00 | |
| HEIL HM5 Designed Mic Wind comms spin | 65.0- | |
| HEIL HC3 Mic element Yaesur III HEIL HC5 Mic element Icom SM5/6 HEIL HC5 Mic element Icom SM5/6 HEIL HM5 Desk Mic (300Hx-3Khz) cardiod HEIL HM5 handheld Mic with HC3 HEIL MM5 handheld Mic with HC3 HEIL SS2 Speaker special comms spkr HEIL SS2 Speaker Special comms ic | | |
| HEIL HC3 Mic element Icom SM3/0 ardiod. HEIL HC5 Mic element Icom SM3/0 ardiod. HEIL HM5 Desk Mic (300Hx-3Khz) cardiod. HEIL HM5 handheld Mic with HC3. HEIL MM5 handheld Mic with HC3. HEIL SS2 Speaker special comms spkr. HEIL SS2 Speaker special comms mic. HEIL BM10 lightweight headset/boom mic. HEIL BM10 lightweight headset/boom mic. | | |
| HEIL EQ300 Who weight nead | 199.00 | |
| PLI BM10 IIght | 169.00 | |
| HEIL CIIPPLIES | 175.00 | |
| DOWER SUD 20A | 69.00 | |
| TSUEP 757HD 20A | 115.00 | |
| YAESU FP 757 GAZ | 169.00 | |
| TAL ED 700 20 | 340.00 | |
| YAESU FP 757HD 20A YAESU FP 757 GX 20A YAESU FP 700 20A YAESU FP 700 20A BNOS 12/6amp BNOS 12/12amp BNOS 12/25amp BNOS 12/25amp BNOS 12/40amp BNOS 12/40amp BNOS professional range also available on request BNOS professional range also available on request | POA | |
| BNOS 12/12amp | 182.00 | |
| BNOS 12/12amp BNOS 12/25amp BNOS 12/40amp BNOS 12/40amp BNOS professional range also available on request | 149.00 | |
| BNOS 12/40ampange also avan | 185.00 | |
| BNOS 1274 sofessional language | 349.00 | |
| BNOS Proc 35 SWITCH tornal | 106.00 | |
| ICOM IC P3 20amp extern | 14.95 | |
| BNOS 12/25amp BNOS 12/40amp BNOS 12/40amp BNOS professional range also available on BNOS professional range also a | 40.50 | |
| ICOM IC PS to match | 63.00 | |
| ICOM ICZ RES SWITCH INDEAK | 86.50 | |
| ICOM IC PS 55 20 amatch ICZRL ICOM IC2 KLPS to match ICZRL ICOM IC PS 25 switch mode. ICOM IC PS 55 20 amatch ICZRL ICOM IC PS 25 switch mode. ICOM IC PS 25 sw | 425.00 | |
| CMC RS124a | 125.00 | |
| DRAE4amp | | |
| DRAE6amp | | |
| 200 E 12 amp | | |
| ICOM IC PS 25 SWITCO ICOM IC PS 25 SWITCO SMC RS 12 4amp 5 amp peak DRAE 4 amp DRAE 6 amp DRAE 12 amp DRAE 24 amp | | |
| ICOM IC PS 25 SWITCOM IC PS 24 AMP PS 25 AMP PS 25 AMP PS 26 AMP PS | - 00 | |
| OBSE KEYS | 37.00 | |
| MORSE KEYS | 24.50 | |
| | 40 1111 | |

| DDG- | | |
|--|--------|--|
| HI-MOUND MORSE KEYS | 37.00 | |
| MORSE NET | | |
| TOUND MOITO | 24.50 | |
| ULMOUND | 19.00 | |
| marble base | 19.35 | |
| | 18.25 | |
| HI-MOUND MORSE KEYS HK 702 manual with marble base HK 704 manual HK 705 manual HK 706 manual HK 707 manual HK 707 manual HK 708 manual | 18.00 | |
| 704 manual | 87.50 | |
| HN TOE manual | 81.00 | |
| HK 706 manual | 84.00 | |
| HK 700 manual | 28.50 | |
| HK 704 manual HK 705 manual HK 705 manual HK 706 manual HK 707 manual HK 708 manual solid brass HK 802 manual solid brass HK 803 manual solid brass HK 803 manual solid brass HK 803 manual solid brass HK 701 single lever paddle. MK 701 single lever paddle. MK 702 single lever paddle. | 29.95 | |
| HK 707 manual solid brass HK 708 manual solid brass HK 802 manual solid brass HK 803 manual solid brass HK 803 manual solid brass HK 701 single lever paddle MK 702 single lever paddle squeeze heavy base MK 703 twin paddle squeeze marble base MK 703 twin paddle squeeze marble brase MK 703 twin paddle squeeze marble brase | 32.50 | |
| HK 708 manual solid brass HK 802 manual solid brass HK 803 manual solid brass HK 803 manual solid brass HK 701 single lever paddle MK 702 single lever paddle squeeze heavy base MK 703 twin paddle squeeze marble base MK 705 twin paddle squeeze paddle/Cmos keyer | 28.50 | |
| MX 903 manual supr paddle | 20.50 | |
| HK and single lever paddle baayy base | | |
| ANK TO | - 00 | |
| | | |
| HK 802 manual soll of HK 803 manual soll of HK 701 single lever paddle MK 702 single lever paddle MK 703 twin paddle squeeze marble base MK 703 twin paddle squeeze marble base MK 705 twin paddle squeeze paddle/Cmos keyer MK 705 twin paddle squeeze paddle/keyer multi memory | 00 | |
| 705 twill pas agueeze pademulti memory | 179.00 | |
| MIN 100 KP 100 Square Indialkeyer Illum | | |
| MK 702 single level MK 702 single level MK 703 twin paddle squeeze marble base. MK 703 twin paddle squeeze marble base. MK 705 twin paddle squeeze paddle/Cmos keyer MK 705 twin paddle squeeze paddle/cmos keyer MK 705 twin paddle squeeze paddle/keyer multi memory KENPRO KP 200 squeeze paddle/keyer multi memory KENPRO KP 200 squeeze paddle/keyer multi memory | | |
| 230v/13.8v. 200 squeez | | |
| MK 703 twin paddle squeeze MK 705 twin paddle squeeze paddle/Cmos key MK 705 twin paddle squeeze paddle/Cmos key KENPRO KP 100 squeeze paddle/keyer multi memory 230v/13.8v KENPRO KP 200 squeeze paddle/keyer multi memory | | |
| Neachit | | |

Telex: 334312.

FIND OUT WHY WE'RE FAST GAINING A REPUTATION FOR FIRST CLASS VALUE & TOP QUALITY SERVICE... Where service and courtesy comes naturally . . 373 Uxbridge Road, London W3 9RN, Tel: 01-992 5765

l enclose payment for: £) Access (Number Call Sign Barclaycard (Number D by □ Cheque PW 10/86 Address Name



Mobile Safety

Sir: Regarding the letter from G3KPO in the August issue of PW, readers may like to know that changes are being made to the Highway Code. A proposed new rule, 49A—Microphones and Car Telephones, advises:

"Do not use a hand held microphone or telephone handset while your vehicle is moving, except in an emergency. You should only speak into a fixed, neckslung, or clipped on microphone when it would not distract your attention

from the road. Do not stop on the hard shoulder of a motorway to answer or make a call, however urgent."

Personally, I would be more inclined to drop a £10 microphone than a £1000 telephone, as I think most drivers would be. Also with radio you can ask the station at the other end to wait, if you need both hands, at no cost, unlike a telephone at about 25p a minute. I hope this will help out, as regards the law on this matter.

P. J. Penycate BRS87468 Bracknell, Berks.

The Highway Code does not itself, of course, have the force of law, but failure to observe its provisions would count against a road-user involved in an accident. Also this amendment to the Highway Code is only proposed at the moment and could be changed still further before actually becoming

final.

The advice contained in this proposed rule is very sensible, and is similar to that which has appeared for many years in the RSGB Mobile Safety Recommendations. For those not familiar with the twelve recommendations from the RSGB, they can be found in the publication Amateur Radio Operating Manual—3rd Edition, by R. J. Eckersley G4FTJ.

The Good News...

Sir: Back in October 1982, I picked up a copy of *Practical Wireless* from a newsagent's stand. I had not read the magazine for many, many years and so I was pleasantly surprised to find that its contents related so much to amateur radio. I immediately placed an order with my newsagent and

have received it regularly ever since.

I like the "feel" of the magazine, I like its presentation and layout. It has eye appeal, but above all I like its contents. It caters for all levels, from the beginner to the amateur who knows it all (or thinks he does). I like its sense of humour-does our very technical hobby have to be so boringly stuffy as other journals would have it? Although radio technology is very much part of our game, behind every callsign is an individual who is different from the next.

After reading the August 1986 issue of PW, I congratulate Gordon King G4VFV on his strikingly graphic article about his confrontation with a.c. mains. Thank God he lived to write it. The Portrait Of An Old Timer—G6QN, by Tony Smith G4FAI warmed the

PW COMMENT

Freedom

WHAT THE LAW SAYS about the rights of an individual to listen to radio signals from stations other than broadcast and amateur varies considerably from country to country. In the UK, the Wireless Telegraphy Acts permit listening to "authorised broadcasting stations and licensed amateur stations" only, unless you have a licence for some other service. For the general public, the only licence freely available is the CB Licence, which you need even if you only intend to listen. Those who would like to see less restriction, and I am among them, often quote the USA as the shining example of the freeedom to listen. You might summarise the difference in attitude between the radio listening regulations of the two countries thus: In America, everything is permitted which is not forbidden; in Britain, everything is forbidden which is not permitted.

Now, from reports which have been appearing recently in the US magazine Ham Radio it seems that there is a grave risk that restrictive legislation similar to the UK Wireless Telegraphy Acts may soon be enacted in the USA. Over there, the present law, the Communications Act of 1934, does not seek to limit the freedom to listen, but instead provides severe penalties for anyone who misuses or divulges any private communication heard over the air, a far more sensible approach to radio eavesdropping. As Joseph Schroder W9JUV put it in his leader in the February 1986 HR, "In 1934, at least, the framers of the law were wise enough to realise that they could not stop casual radio listening without placing a 'Kilocycle Cop' in every household."

The new legislation proposed for the USA is in the Electronic Communications Privacy Act of 1986, which has the declared intent, according to its sponsors, of imposing severe sanctions on casual listening outside the amateur and broadcast bands. The US Justice Department has already said that it couldn't and wouldn't enforce the Act against casual listeners: they obviously have a far more realistic outlook on life than the members of the House of Representatives Sub-committee responsible for drafting the Act.

Why, after all these years, is it proposed to do a "U"-turn on the right to listen in the USA? The answer is intense lobbying by the cellular radio industry. As W8JUV puts it: "After all the time, money and technical genius they've invested in developing cellular technology, they've suddenly discovered it is possible for others to eavesdrop on what their customers are saying. So have they harnessed some of their technical genius to solve this terrible problem? Of course not. They've gone to the place where any and all problems are solved easily and at someone else's expense: Washington DC."

In the process of drafting the resulting legislation, it's been extended to cover the entire radio spectrum from d.c. to light. When you consider that there are an estimated 480 million broadcast receivers in use in the United States, a large proportion of which will tune outside the broadcast bands, it is pretty obvious that the new law will be unenforceable. And as I've said before in these pages, unenforceable law is bad law.

One thing on which I would agree with the members of that House of Representatives Sub-committee, is the right of everyone to privacy in their telephone conversations. The way to ensure that, though, is to use a little bit of modern technology. On this side of the Atlantic, a couple of UK companies have seen the need, realised the market potential and done something about it. Advanced Electronic Products (Merseyside) Limited have designed a unique low-cost scrambler i.c. intended for use in cordless and cellular telephones, mobile radios and security systems. The DVS 100 chip will be manufactured by Marconi Electronic Devices Limited, and will be used by equipment manufacturers under the "Supatel" brand label.

Manufactured in bulk c.m.o.s., the new device is a digital speech processor using time division multiplex (t.d.m.) encryption techniques to give effective security with excellent voice quality. The t.d.m. scrambling technique "slices" the speech waveform in the time domain and then transmits the slices in a different order. This breaks up the phonetic content of the waveform, and makes the transmitted signal unintelligible to the human ear. At the receiving end a similar circuit, synchronised with the transmitter processor, puts the slices back into the right order again. The DVS100 plus one 64K DRAM, can encrypt and decrypt two analogue speech channels in a full duplex system.

I wish the two companies responsible every success with this new product, both in the UK and overseas.

Geoff Arnold

heart. The feature by Nigel Cawthorne G3TXF on the Dayton Hamvention illustrated so well an aspect of the US amateur radio scene. Particularly praiseworthy is the article by David Iles G4XGA* on his portable contest experiences. Not only does it hold one's interest in reading it, but his literary style would do credit to a professional journalist. (Perhaps he is one!)

What a thought-provoking article John Feeley G4MRB has written-It Comes To Us All he said. Nothing to do with amateur radio you say? Well, the "Silent Key" For Sale adverts are pertinent evidence that it is relevant. Finally, the letter from Australian reader T. Mitchell about the PW FET Dip Oscillator by John Thornton Lawrence GW3JGA prompted me to look at it again and so I have promised myself I am going to build it.

Keep up this interesting mix of good technical articles with touches of humour and human interest and you will have me as a faithful reader until "It comes to me" also.

John V. Hoban G3EGC Bolton, Lancs.

*Our apologies to G4XGA for mis-spelling his surname in our August issue. Talking of John Thornton Lawrence, watch our pages for another useful item of test-equipment from his workbench in the very near future.—Ed.

. . . and the Bad!

Sir: What a "doom and gloom" issue was August PW—enough to drive one to 27MHz! Not one, but six pages on the delights of a demise via electric shocks, plus another page on how to dispose of your gear before you're dead.

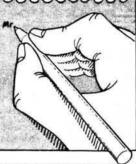
All we need now is a monthly obituary column, and adverts listing exgovernment coffins and slightly used urns. Blow mel—I know that amateur radio is supposed to be a forward-looking hobby, but need we look that far forward?

H. N. Kirk G3JDK Rotherham, Yorks.

The whole point of the articles was that safety should be borne in mind at all times. We never know when our time may come—it could be tomorrow, or even today—but there's no sense in hastening the day by our own carelessness!—Ed.

Send your letter to the Editorial Offices in Poole, the address is on our Contents page. Writer of the Star Letter each month will receive a voucher worth £10, to spend on items from our PCB or Book Services, or on PW back numbers, binders, regrints or computer program cassettes. And there's a £5 voucher for every other letter published.

Letters must be original, and not duplicated to other magazines. We reserve the right to edit or shorten any letter. Brief letters may be filed via our Prestel Mailbox number 202671191. The views expressed in letters are not necessarily those of Practical Wireless.



Interference

Sir: Your PW Comment, (June 1986 issue), on the trials and tribulations of some radio amateurs and their neighbours neatly focuses on the need to strike a balance between conflicting "rights". It is easy for administrators to sort out a conflict of "right" and "wrong"; much more difficult to deal with those cases where both sides demonstrably have rights and responsibilities in conflict.

The Department's attitude is therefore to try to bring together the two sides of the dispute and we shall continue this policy of discussion, negotiation, reconciliation and occasional table thumping which seems to be the lot of radio

regulators in all parts of the spectrum. Whilst the problem has been more prominent in some parts of the amateur press it is important to note that there are only a very few cases of difficulty. Unfortunately where they do occur what tends to suffer in the end is the good name that has so long been enjoyed by amateur radio.

As your comment column points out the problem is likely to get worse so the Department needs to consider both immediate problem cases and also to seek long term solutions with manufacturers and of course the RSGB.

M. V. Coolican Dept of Trade & Industry London SE1

OUR SERVICES

QUERIES

Although we will always try to help readers having difficulties with a *Practical Wireless* project, we cannot offer advice on modifications to our designs, nor on commercial radio, TV or electronic equipment. Please address your letters to the Editor, "Practical Wireless", Enefco House, The Quay, Poole, Dorset BH15 1PP, giving a clear description of the problem and enclosing a stamped self-addressed envelope. Only one project per letter please. We cannot deal with technical queries over the telephone.

COMPONENTS, KITS AND PCB'S

Components for our projects are usually available from advertisers. For more difficult items, a source will be suggested in the article. Kits for some of our more recent projects are available from CPL Electronics, 8 Southdean Close, Hemlington, Middlesbrough, Cleveland TS8 9HE. Tel: 0642 591157. The printed circuit boards are available from our new PCB SERVICE. For details see p27.

Practical Wireless, October 1986

CONSTRUCTION RATING

Each constructional project is given a rating, to guide readers as to its complexity:

Beginner

A project that can be tackled by a beginner who is able to identify components and handle a soldering iron fairly competently. **Intermediate**

A fair degree of experience in building electronic or radio projects is assumed, but only basic test equipment is needed to complete any tests and adjustments.

Advanced

A project likely to appeal to an experienced constructor, and often requiring access to workshop facilities and test equipment for construction, testing and alignment. Definitely not recommended for a beginner to tackle on his own.

INSURANCE

A special insurance scheme has been arranged for *PW* readers to cover your radio equipment. Details are available from *PW* Radio Users Insurance Scheme, B. A. Laymond & Partners, 562 North Circular Road, London NW2 7QZ. Tel: 01-452 6611.

BACK NUMBERS AND BINDERS

Limited stocks of some recent issues of *PW* are available at £1.25 each, including post and packing to addresses at home and overseas (by surface mail).

Binders are available (Price £5.50 to UK addresses, £5.75 overseas, including post and packing) each accommodating one volume of PW. Please state the year and volume number for which it is required.

Send your orders to Post Sales Department, "Practical Wireless", Enefco House, The Quay, Poole, Dorset BH15 1PP. All prices include VAT where appropriate.

Please make cheques, postal orders, etc., payable to Practical Wireless. Access, Mastercard, Eurocard and Visa accepted.

SUBSCRIPTIONS

Subscriptions are available at £13 per annum to UK addresses and £15 overseas, from "Practical Wireless" Subscription Department Competition House, Farndon Road, Market Harborough, Leicestershire LE16 9NR. Tel: (0858) 34567. Airmail rates for overseas subscriptions can be quoted on request.

Special Event Stations

GB2TV

The Borehamwood & Elstree ARS in association with the BBC at Elstree on September 20–21. It is to commemorate the 50th Anniversary of High Definition Television transmission in the world.

On 2 November 1936, the BBC started the first high definition television service in the world. Using hastily converted studios at Alexandra Palace in North London, the first programmes were transmitted using, alternately, a mechanical Baird system and an electronic EMI system. The latter quickly becoming the accepted standard from which all modern television has developed. The first programmes were seen by



BBB ELSTREE CENTRE

And
Borehamwood & Elatree
Amateur Radio Society
Commemorate

50 Years of High Definition Television

1936 «» 1986

on the 2nd November, 1936, the BBC started the first High Definition Television Service in the world. Using hastily converted studios at Alexandra Palace in North London, the first programmes were transmitted using, alternately, a mechanical Baird system and an electronic INI system, the latter quickly becoming the accepted standard from which all modern relevision has developed. The first programmes were seen by probably no more than 2,000 people, a figure which had grown to 50,000 by the start of the war in 1939 when transmissions abruptly cassed, in 1985, the audience for the BBC's relay of the "Live Aid" concert was estimated worldwide to be 1500 million, that is the measure of the 50 year growth of Television from those small beginnings in 1939. In half a century it has become the most powerful means of communication in the world. This Anniversary is a matter of pride to the BBC and to the whole Television Industry.

HF & VHF Communication's Equipment Kindly Loaned By "NORTH LONDON COMMUNICATIONS LTD"

probably no more than 2000 people, a figure which had grown to 50 000 by the start of the war in 1939 when transmissions abruptly ceased.

In 1985, the audience for the BBC's relay of the Live Aid concert was estimated worldwide to be 1500 million. That is the measure of the 50 year growth of television from those small beginnings in 1936. In half a century it has become the most powerful means of communication in the world. This anniversary is a matter of pride to the BBC and to the whole television industry.

The station will be using s.s.b., c.w. and possibly RTTY on 3-5, 7, 14, 21, 28 and 144MHz. The operating hours will be from 1200GMT on the 20th until 2000GMT on the 21st.

GB2WHC: September 14 from 10am until 5.30pm. The station will be active on h.f. and 144MHz from Welwyn Hatfield Water Carnival, Stanborough Lakes, Welwyn Garden City. QSL cards for all contacts. More details: GOAII QTHR.

GBOOLD: September 13/14. The station will be operating during the open days of Oldbury-on-Severn Nuclear Power Station. They will be using h.f., 144 and 430MHz bands. QSL cards will be issued.

GB800: September 20–28. The station is commemorating the Dumfries Octocentenary and will be operational from St. Michaels Church Hall. They will be using 3·5–28MHz bands and 144MHz. The 3·5 and 7MHz band antenna will be a "V" on the church spire at 61m.

Diary Dates

September 16

Rugby ATS are holding an auction of radio goodies. Also "on-site" will be trade stands and club stands. Both parking and entrance is free, and doors open at 7.30pm. All at the Cricket Pavilion, "B" Building Entrance, BTI Radio Station, A5 Trunk Road, Hillmorton, Rugby. For more details, contact Kevin Marriott G8TWH, on 0788 77986.

September 21

The 21st Peterborough R&ES mobile rally takes place at the Wirrina Sports Stadium, Bishops Road, Peterborough. Doors are open from 10.30am until 5pm, and there is free car parking. More details from Peter N. Wilson G4PNW, 221 Tyesdale, Bretton, Peterborough PE3 6XZ.

October 5

The Welsh Amateur Radio Convention will be held at Oakdale Community College, Blackwood, Gwent. Doors open at 10am and the official opening will be at 11am, performed by the president of the RSGB. All the usual trade stands, bring and buy and RSGB stand will be there, Morse tests by appointment and much more. Entrance is £1.50 on the door. More details from

R. B. Davies GW3KYA, 16 Vancouver Drive, Penmain, Blackwood NP2 OUQ.

THE PROPERTY OF THE

October 11

The RSGB Midlands
Convention is being held at
Madley Court Centre,
Telford. The main part of the
convention starts at 11am.
Lecture programme is:

1330–1345 Opening Address by Keith Fisher G3WSN. 1345–1455 Cellular Radio by Malcolm Appleby G3ZNU. 1455–1605 10GHz Amateur Television by Peter Blakeborough G3PYB. 1605–1715 Meteor Scatter—The Reliable Mode by Ken Willis G8VR.

1715–1900 VHF Forum with G3WSN, G3YGF, G3PFR, G4JLG. More details from J. P. H. Burden, 18 Langley Road,

Merry Hill, Wolverhampton. October 12

The Carmarthen ARS are holding their rally at St. Peters Hall, Carmarthen, from 10.30am to 5pm. Free parking, licensed bar and refreshments available. Details from GW3GUE on 0267 83460.

October 19

Hornsea ARC are holding Elohex '86 in the Floral Hall, Hornsea. It's called an amateur radio, computer and electronics exhibition. There will be local club and trade stands, raffles, junk and bring and buy stands, and refreshments are available. Doors open between 10am and 5pm. More details from Richard Guttridge G4YTV on 0401 62498.

October 24/25

51.00 10 15

The Leicester Amateur Radio Show is being held at the Granby Halls, Leicester. For more details, contact Frank G4PDZ on 0533 553293.

November 1

The sixth North Devon Radio Rally will be held in Bradworthy Memorial Hall (near Holsworthy). The doors open from 10.30am to 5pm. There will be bring and buy stands, etc. For further details, please contact G8MXI, Flexbury, Bradworthy, Holsworthy, Devon EX22 7TWQ.

November 9

Bridgend and District ARS are holding their rally at the Recreation and Leisure Centre, Angel Street, Bridgend. The doors open at 10.30am (10am for the disabled), and there is free parking, bring and buy, etc. More details from GW10UP on 0656 723508.

Can You Help

Murray Thompson VK3ZWU has just finished restoring a WWII Army Jeep, and is now restoring a WWII Number 19 transceiver to install in it. Has any reader had any experience in modifying these units (oscillator drift, etc). If so please contact Murray at, 6 Goodwin Street, Blackburn, 3130, Melbourne, Australia.

Mr V. Barrett is looking for a source of a BBC-B program called SatPic. The designers are Peter Clappison and Matthew Atkinson, but that's ali he knows. If you can help, please write to "Reefton", 40 West End, Breageside, Portleven, Helston, Cornwall.

80 Prefixes

To celebrate Botswana's 20th Anniversary of Independence, Botswana radio amateurs have been allowed to use, during the months of September and October only, the following Special Event Callsigns:

For full licence holders Prefix—802

For novice licence holders Prefix—800

Please note that BARS does not operate a running QSL bureau, incoming cards are distributed only to BARS members.

You Too Can Buy From RS Components

Electromail is a brand new way to buy from RS Components. In the past, when projects in Practical Wireless specified RS Components as the supplier in the construction notes, it was not always easy to obtain those bits and pieces. Now that has all changed. Electromail offers the full RS Components range of over 12 500 quality products—all industry proven. They range from capacitors to cabinets, batteries to books.

The 688-page catalogue gives complete product, price and ordering information, together with



photographs and detailed descriptions. Payment can be by cheque or credit card and fast dispatch is made from extensive stocks. The catalogue is also an invaluable technical

reference book.

To get your copy send £2.50 to *Electromail, PO Box 33, Corby, Northants NN17 9EL.* Or telephone (0536) 204555 with your Access or Visa number.

Islington: Islington Institute, Rising Hill Street, London WC2. The course starts on Monday 22 September, 1830–2130Z. Enrolment is on Monday 15 September from 1800Z. There is also a Morse course on Wednesday evenings from 1900 to 2100Z.

Leyland: Wellfield High School, Leyland. The course tutor will be David Duff G3VYV. Both enrolment and the start of the course is during September, local newspapers will have details or telephone Preston 600234.

Llwynypia: Rhondda
College of Further Education.
The college will be running a
course in September and the
enrolment period is the first
week in September.

Manchester: Pendlebury High School, Cromwell Road, Swinton. The course starts at the end of September on Monday evenings, 7.30pm. The lecturer will be P. Whatmough G4HYE.

Melton Mowbray: Melton Mowbray College of Further Education, Asfordby Road, Melton Mowbray. Enrolment for the RAE course is September 1/2. Further details are available from the College on MM 67431 or the course tutor (Ken Melton) on Sileby 3849.

Ormskirk: Crosshall High School, Ormskirk, Enrolment for this course is in September, see local press or telephone Preston 600234 for more details. Course tutor will be David Duff G3VYV.

Stockport: Avondale Evening Centre, Edgeley, Stockport. The course is on Tuesday evenings and starts 16 September ready for the May '87 exam. Further information from the Evening Centre Head at Avondale School, or the course tutor on 061-427 4730.

Stockport: Reddish Vale Evening Centre, Reddish Vale Road, Stockport SK5 7HD. Enrolment is on September 15, 16 and 18 between 7 and 9pm. The lectures are Monday evenings from 7 to 9pm. Further details from Dave Wood at the Centre on 061-477 3544 ext 235.

RAE Courses

Brighton: Brighton College of Technology, Pelham Street, Brighton. The college will be running the C & G 765 Radio Amateurs Course commencing in September. Enrolment is on September 8 and 9 between 1600 and 2000Z. More details from R. A. Bravery G3SKI, at the college.

Broadstairs: Adult Education Centre, Hilderstone House, St. Peter's, Broadstairs. The course starts on Friday Oct 3 at 7pm. The tutor is Dr Ken Smith G3JIX, who includes practical projects as part of the work. Hilderstone RS meets on the same night so Morse classes available, too.

Bristol: Brunel Technical College, Ashley Down Road, Bristol. A variety of courses on offer. Mondays—Radio Amateur Theory; Tuesdays—Radio Amateur Morse; Thursdays—Radio Amateur Practical. Enrolment is September 9 and 10. For more details contact course tutor Phil Brouder G3ZJH on 0272 41241 ext 64.

Derby: Derby College of Further Education, Wilmorton, Derby DE2 8UG. This college offers a selection of courses, all commencing in September. The C&G 765 RAE course-1 two hour session for 30 weeks. The Advanced Radio Amateurs Course-1 two hour session for 30 weeks. Enrolment is September 8 and 9. For further information, F. Whitehead G4MLL on Derby 73012 ext 52. Gosforth: Gosforth Adult Education Centre, Gosforth. The RAE course is on Tuesday evenings. Further details from The College or the course tutor, Mike

Stott G8BGU on 0661 32020.

Hailsham: Hailsham Leisure Centre, Vicarage Lane, Hailsham. The course starts on September 16 at 7.30pm, and is run by Southdown ARS. Halifax: Holmfield High School, Holdsworth Road,

School, Holdsworth Road, Holmfield, Halifax. The course starts on Thursday September 25 at 7pm and runs for 32 weeks. The course tutor will be *Rev. H. Makin G3FDC*.

Hendon: Hendon College of Further Education, The Burroughs, Hendon. Enrolment for this course is Wednesday September 10 from 2–8pm. More details can be obtained on 01-202 3811.

High Wycombe:

Amersham College. Radio Amateurs Exam course starts Tuesdays 7pm on September 16. Tutor is Mrs Shirley Hesketh G4HES. Morse Code classes Monday September 15 at 8pm. Tutor is Mr R. Ray G3NCL.

High Wycombe: Princes
Risborough Adult Education
Centre. Enrolment is
Tuesday September 9 and
Wednesday 10th for
Walters Ash Middle School.
RAE course starts Thursday
September 25 at 7.30pm.
Course tutor is Mr R. Ray
G3NCL. Morse classes start
Thursday September 25 at
7.30pm. Course tutor is Mr
Chris Norton G0AZV.

PW Insurance Scheme

As a result of continuing negotiations for a new and improved PW Radio Users' Insurance Scheme, it has been agreed with the present underwriters that all existing policies, including those which are renewed up to the end of July 1986, will be maintained. Unfortunately, no new business or renewals can be accepted from 1 August 1986, although alterations and additions can be made to existing policies whilst they remain in force.


Negotiations are continuing, and we will announce details of the new, improved scheme as soon as they are concluded. In the meantime, please be assured that cover under current policies is maintained.

Practical Wireless, October 1986

SMC Opening

Monday, July 7, saw the official opening of new headquarters for South Midlands Communications Limited, now in its 25th year of operation. The new building, which is located in Chandler's Ford, between Southampton and Winchester, gives SMC a total of some 400 000 square feet of showroom, office, storage and manufacturing space all under one roof. Besides carrying a wide range of equipment and antennas for radio amateurs, SMC is deeply involved in professional communications, including marine. Separate showrooms for professional and amateur customers are a feature of the new building, and there is a large car-park.

The opening ceremony was performed by Mr
Hasegawa, President of the Yaesu Musen Company of Tokyo and of Yaesu USA, who commented warmly upon the long and successful trading association between his company, celebrating its 30th Anniversary, and SMC.



After the formal cutting of the ribbon, Mr Hasegawa was joined by Barry Gardner, Managing Director of SMC, and the rest of the Board in painting in one eye of a Japanese "good luck" doll. Tradition has it that in the earliest days of a business, the doll must have both eyes open all the time to symbolise that everyone involved should always be alert, to ensure future prosperity and success. When a business has established itself, one eye can be painted in-it is safe to take a little nap. If ever both eyes are painted in, it is

said that the business will decline, for no-one can afford to go totally to sleep on the job.

To find SMC's new abode, leave the A33 at the Eastleigh turn-off. From the bottom of the slip-road follow the signs for Chandler's Ford until you reach a T-junction with traffic lights. Turn right, and within a few hundred metres take the turning on the left signposted to an industrial estate. Turn right at the end of that road, then immediately left again. SM House is on the left at the

Morse Courses

Manchester: Pendelbury High School, Cromwell Road, Swinton. The classes are Tuesday evenings, 7.30pm with the instructor being W. Stevenson G4KKI. More details from G4HYE on 061-794 3706 or from Swinton Adult Education Centre on 061-794 5798. Milton Keynes: The Meeting Place, Hodge Lea Lane, North Milton Keynes. Two classes are available: 1-for novices up to 12 w.p.m. for RSGB Morse test; 2—Advanced course for speeds up to 20 w.p.m. Both courses run for 20 weeks and are tutored by RSGB examiners. For more details contact Alan on Milton Keynes 78804 or Stuart on Bedford 767904. Stockport: Reddish Vale Evening Centre, Reddish Vale Road, Stockport. The course is 20 lessons for all levels of ability to about 17 w.p.m. Several tutors will be available to assist. The lessons are on Thursday evenings from 7-9pm.

Licence Fees Change

Regulations which revise the fees for Wireless
Telegraphy Act Licences have been announced. They came into effect on July 14.

Just about the only ones to remain unchanged are the amateur and citizen band radio licences.

All the changed fees can be found in the Statutory Instrument issued on July 2, ISBN 0 11 067039 6.

HF Convention ▶

The RSGB National HF
Convention is being held in
the Belfry Hotel, Milton
Common, Oxford, on
Sunday September 28.
Doors open at 10am and
admission is £2.

There is a full day's lecture programme scheduled:

1030-1130 h.f. antennas for small gardens

1145–1245 Q & A Forum with RSGB officials

1330-1415 Presentation of trophies

1430–1530 h.f. receivers 1545–1546 DX forum, with slides of DXpedition activity

1730 DX buffet
Those wishing to stay for
the buffet contact Roger
Brown G3LQP beforehand.
(The cost will be £5.50).


Other attractions during the day are 1-8MHz gettogether, car boot sale, ISWL stand, WAB stand, 12 w.p.m. Morse tests, RNARS QRQ runs, RSGB Bookstall and much more.

A40 to Woodstock, Banbury and Cheltenham Oxford A40 A40 A40 A40 M40 From LONDON... Bear left on A40 before reaching M40 A4142 to Cowley A4142 to Cowley A329 to Thame 4 miles A40 M40 M40 From LONDON... Leave M40 at Exit 7, turn right over bridge and then turn left after 300 yards A329 to Stadhampton 3 miles

Thames Valley & NFD

The Thames Valley ARTS conducted this year's contest from a luxury caravan in G30GP's farm. The photograph shows G3JIP and G3BPM using a Drake TR7 and a bank of five home-built a.t.u.s, switched for fast band changing and precise matching on all contest frequencies. The antenna was a 80-5m centre-fed dipole.

The club says that now they have optimised their system, which paid off with the improved score, it is all down to the skill of the operators!



Practical Wireless, October 1986

Gas Iron

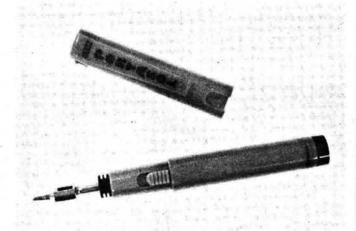
Those of you who regularly face the bleak prospects of toiling up to the top of a mountain to operate for a contest will appreciate the usefulness of this item.

The Oryx Portasol gas soldering iron allows you to make soldered joints anywhere.

Liquid gas is used as the heating source and is held in a reservoir inside the iron. A patented catalytic converter provides the actual heating of the tip and there is no flame during the process.

The conversion rate is adjustable and the tip can be set to a maximum temperature of 400 degrees Celsius. The iron is equivalent to a 60W electric iron and is therefore capable of man-sized jobs.

The internal gas supply



gives one hour of soldering and refilling takes just seconds and is identical to filling a gas cigarette lighter.

A protective cap includes the lighter to start the heating process and the iron can be carried in the pocket like a pen. Priced at £18.40 inc. VAT and postage, it is available from

Greenwood Electronics, Portman Road, Reading, Berks RG3 1NE. Tel: (0734) 595843. Access and Visa may be used to order.

Anti-slip Mats

Cobonic has the answer to all those slippery problems around the workshop or lab.

Called StopSlip, it has endless applications. Its inherent tackiness means that any item placed on its surface will stick there as if glued, but without leaving any traces either on the table or the object.

Made from hardwearing materials, it is claimed to be long-lasting and needs only an occasional wash with soapy water to remove accumulated dust and other debris and to restore its original tackiness.


Available in various sizes and 2 or 3mm thick, it can be cut to any shape or size with a pair of scissors.

Further information is available from: Cobonic Ltd., 32 Ludlow Road, Guildford, Surrey GU2 5NW. Tel: (0483) 505260.

Protection

The probability of shock or earth leakage currents having a d.c. content is particularly high in the radio shack.


Electronic circuits can modify the a.c. waveform resulting in a complex a.c./d.c. or pure d.c. leakage current. The recently introduced Safeline range of miniature circuit breakers/r.c.d.s and isolator/r.c.d.s have a unique principle of operation claimed by the makers, Dorman Smith Switchgear, to overcome the shortcomings of traditional r.c.d.s.



Although the need for the close shock protection afforded by r.c.d.s is widely appreciated many people are unaware that the majority of r.c.d.s are incapable of sensing shock currents having a d.c. content. Nor is it generally appreciated that many r.c.d.s become less sensitive, slow or even fail to operate if not periodically exercised using the test button.

Capable of sensing a.c., d.c. or complex a.c./d.c. shock or leakage currents as well as detecting overload currents in the case of the m.c.b./r.c.d. Safeline should prove a worthwile safety addition in the shack.

Details are available from Dorman Smith Switchgear Ltd., Blackpool Road, Preston, PR2 2DQ. Tel: (0772) 728271.



Precision Bits and Pieces

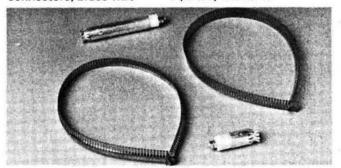
GHP—otherwise Gordon's High Precision—has an interesting range of such components together with stocks of such goodies as ptfe rod, tube and sheet. Just the job for those air outlets for the K2RIW or W2GN amplifiers—not to mention many other uses which need a good insulator at high temperatures.

Other products available include beryllium copper finger strips, cathode/heater connectors, brass wire

mesh, a range of exotic valves and microwave diodes, valve sockets and semi-rigid coaxial cable.

A range of ready-punched high-power linear amplifier chassis will be introduced shortly along with a range of ready finished parts and castings for very high power on 1296MHz.

For further details and a price list, contact: GHP, 19 Brampton Road, Poole, Dorset BH15 3RE. Tel: (0202) 683274.



Ken Michaelson G3RDG gives a user's view of the POCOMTOR AFR-2010 RTTY all-mode decoder.


This was a most interesting piece of equipment to review as it was Swiss made. It was the first time I have had a unit from Switzerland to look at, and I must say I was impressed with its appearance. It is made by a firm called Poly-Electronic of Basserdorf, Switzerland, and consists of a steel case in two halves, covered with black crinkle vinyl, and measuring approximately $220 \times 220 \times 70$ mm. The interior contains a main circuit board facing upwards and two smaller circuit boards facing downwards, one of which is the optional video board, all three are attached to a horizontal central platform. It can be seen from the photographs of the unit that the workmanship is of a very high quality.

Solid State Design

The design is entirely solid state and automatic in action, and the front panel gives all the information which might be required for operation.

Dealing with the front panel indicators and push buttons first, the righthand side is labelled SYSTEM MODE. Within an outlined square are four "push on/push off" buttons together with, on their lefthand side, four red l.e.d. indicators. The buttons are, from top to bottom, AUTO, ARQ/FEC, CW and BAUDOT/ASCII. Whenever one of these buttons is depressed "on", its associated red l.e.d. indicator is illuminated, and when the button is pressed for a second time to switch the facility off, the indicator is extinguished. On the lefthand side of the front panel is an outlined square of the same size as the righthand one, but in this case it encloses eleven l.e.d.s in two columns. The outlined square here is labelled DATA, starting with the lefthand column from top to bottom the information shown is as follows: PHASING green l.e.d., SYNCH green l.e.d., TRAFFIC green l.e.d. INVERT orange l.e.d., INPUT B orange l.e.d. and INPUT Y green l.e.d. The righthand column of this outline is from the top, ERROR red l.e.d., IDLE orange l.e.d., RQ orange l.e.d., OUTPUT A-SPACE orange l.e.d. and OUTPUT Z-MARK green l.e.d.

In the centre of the front panel is the "tuning bar", a horizontal opening measuring approximately 57×9 mm. This is in fact a series of red l.e.d.s, sixteen in all, each of which shows a



narrow vertical oblong. In the initial stage there is just one vertical l.e.d. alight in the centre, but as soon as a station is tuned in, or even as soon as any input is received, the rest of the l.e.d.s light up in a random fashion. As one tunes over the frequency and passes various types of transmission the tuning bar alters in brilliance and length. I will describe the appearance of the tuning bar for various types of signal later.

On the rear panel of the unit there are four sockets, two DIN types at the top middle together with one audio type 2-pin socket and one phono socket on the lower edge. The lefthand DIN socket is a 6-pin version which caters for the +12/14 volt supply and a connection for an external loudspeaker if required. The centre socket, a 5-pin type, covers RS232 input output, t.t.l. output and the d.t.r. (data terminal ready) for serial printer. The righthand audio type socket accepts, as its name implies, the audio input from the receiver/transceiver. The phono socket at the lower edge is the "composite" video output for a monitor equipped to receive composite signals. In my case, I used a Philips TV Computer Monitor which had inputs for both red/green/ blue and composite, and it gave a very readable display.

The unit will decode the following codes in the speeds as shown.

Baudot—45, 50, 57, 75 and 100 baud fully automatic, and in manual 150 and 200 baud.

ASCII—110, 150, 200 and 300 baud including 8-channel press services.

ARQ—as the CCIR recommendation 476-2 AMTOR and SITOR.

FEC-COL—Collective transmissions for all receivers.

FEC-SEL—Restrictive transmissions for only one receiver.

FEC-COL/SEL—Both following CCITT recommendation 476–2.

FEC-COL—In deviation from CCIR recommendation for secret services. CW—15-250 words per minute.

It has connections from the DIN socket at the rear, as I mentioned above, for t.t.l. out, RS232 in and out and data terminal ready for the serial printer. The logic for the printer (or video) is 1 start bit, 8 data bits and 2 stop bits, no parity. There is no "on/off" switch, the unit becoming operative as soon as the 12/14 volt supply is plugged into the rear DIN socket.

Fully Automatic

When I think back to the days of trying to receive RTTY on the old model 7E/RP and then the Creed 444 teleprinter with the ST5 terminal unit, this POCOMTOR is in a different world. As I mentioned before it is fully automatic in operation. All one has to do is to decide whether the signal is Baudot/ASCII, c.w. or ARQ/FEC, and the unit does the rest! One can manually choose the baud rate by continually pressing the BAUDOT/ASCII button at the bottom right of the front panel, and the various speeds are shown on the screen. For example, 45 baud normal, 45 baud invert, 50 baud normal, 50 baud invert etc. This, of course, rules out all the business of either fiddling with the normal/reverse switch of a standard demodulator or changing sidebands on the receiver to discover which way up the transmission is. If one decides to spin the dial and stop at any Baudot transmission it is only necessary to press the AUTO button in

Practical Wireless, October 1986

AS REVIEWED IN THIS ISSUE



PROBABLY THE BEST DECODER IN THE WORLD


In its standard form the **POCOM 2010** is extremely versatile and capable of decoding most signals, yet it costs just £781. However, specialist users may want to be able to decode some of the more unusual transmissions that are around, so for them a range of expansion boards are available. These just plug straight into the **2010** and turn it into what must be the most versatile decoder on the market (the boards marked YES are fitted as standard).

| | AFR-201 |
|---|----------------|
| RTTY Baudot CCITT No. 1 Standard 45/50/57/75/100/150/200 Baud | OPTION |
| RTTY Baudot CCITT No. 2 Standard 45/50/57/75/100/150/200 Baud | YES |
| RTTY Baudot CCITT No. 1 Variable 30-250 Baud, Accuracy 1/1000 Baud | OPTION |
| RTTY Baudot CCITT No. 2 Variable 30-250 Baud, Accuracy 1/1000 Baud | OPTION |
| RTTY Baudot CCITT No. 1 Bit-Inversion, Variable 30-250 Baud, Accuracy | 20 0000 |
| 1/1000 Baud | OPTION |
| RTTY Baudot CCITT No. 2 Bit-Inversion, Variable 30-250 Baud, Accuracy | |
| 1/1000 Baud | OPTION |
| RTTY 8 Channel 200 Baud Press Service (SID, KNA, etc.) | YES |
| NEW RTTY CODE 8 Channel 200 (300 Baud) Press Service (DPA, VWD, | 100 |
| etc.) | OPTION |
| RTTY ASCII CCITT No. 5 Standard 110/150/200/300 Baud | YES |
| RTTY ASCII CCITT No. 5 Variable 30-250 Baud, Accuracy 1/1000 Baud | OPTION |
| RTTY Baudot Synchron-Printer, Variable 30-250 Baud, Accuracy 1/1000 | OI HOIL |
| Baud | OPTION |
| RTTY Baudot Mode 32, Variable 30-250 Baud, Accuracy 1/1000 Baud | OPTION |
| RTTY Autospec, Variable 30-250 Baud, Accuracy 1/1000 Baud | OPTION |
| | YES |
| MORSE (CW) 15-250 Characters Per Minute (CPM) | 169 |
| TOR (SITOR/SPECTOR/AMTOR, ARQ-FEC according to CCIR 476-2), 100 | VEC |
| Baud | YES |
| | |

| ARQ Multi Channel (Time Div. Multiplex, Moore) 2 Sub-channels 86, 96, | OPTION |
|---|--------|
| 100 Baud | OPTION |
| ARQ Multi Channel (Time Div. Multiplex, Moore) 4 Sub-channels 172, | |
| 192, 200 Baud | OPTION |
| ARQ Multi Channel (TDM) Mode PLEX 2 Sub-channels 86, 96, 100 Baud ARQ Multi Channel (TDM) Mode PLEX 4 Sub-channels 172, 192, 200 | OPTION |
| Baud | OPTION |
| ARQ One Channel Standard 48, 64, 72, 85, 96 Baud | OPTION |
| EC System with 7 BIT Code according to CCITT No. 3, 96, 100, 192, 200 | |
| Baud | OPTION |
| EC System with 7 BIT Code Self Checking (Convulgenter Code) 30-250 | |
| Baud | OPTION |
| FEC System with 7 BIT Code according to CCITT No. 3, 30-250 Baud | OPTION |
| BIT ANALYSE (Analysis of received BIT format) | OPTION |
| AUTO SPEED-CHECK Baud Rate Indication 30-250 Baud with 1/1000 Baud | or non |
| Accuracy | YES |

The price of individual expansion units is available on request and a fully expanded AFR 2010, capable of decoding virtually any transmission in any mode, costs about £1500.

INTRODUCING THE REST OF THE POCOM FAMILY



POCOM decoders are manufactured in Switzerland by the Poly-Electronic company who are known throughout the world for the quality of their products. The 2010 is the flagship of their range and this is the one that we would recommend to professional and commercial users — it covers everything! The AFR 8000 is similar to the 2010 (it uses the same software) but it has the added feature of a built-in LCD display which makes it ideal for mobile or marine use where a video monitor is not really practicable, although a video option available. The AFR 2000 is again similar to the 2010 but in its standard form it is supplied without CW capability. A CW expansion board is available as an option. The AFR 1000 is a budget priced ASCII, ARQ/FEC (SITOR/SPECTOR/AMTOR) and CW decoder which has many of the features of the 2010 but which is not upgradeable. Although it is not a decoder, it is worth mentioning that we can also supply the POCOM PFC 100, a versatile frequency controller for radios such as the NRD 515 and the ICOM R70/71.

Whether you are a professional user or a dedicated listener there is a **POCOM** decoder for you and, although the top of the range model costs about £1500, prices start from as little as £395. They may not be the cheapest on the market, but they are certainly the best! For more details send s.a.e. (at least $8'' \times 6''$) for a free booklet which gives the full specifications of the entire **POCOM** range of decoders.

This ad cannot really do justice to these marvellous pieces of equipment, so next time you are in the area, come in and try them for yourself – you will be convinced.

FULL RANGE OF TRIO PRODUCTS STOCKED

We are also stockists of DAIWA—MET ANTENNAS—MUTEK—WOOD & DOUGLAS—TASCO TELEREADERS—
MICROWAVE MODULES—ICS AMTOR—AEA PRODUCTS—DRAE

Dewsbury Electronics, 176 Lower High Street, Stourbridge, West Midlands. Telephone: Stourbridge (0384) 390063/371228.

Telex: 337675 TELPES G

Instant finance available subject to status. Written details on request.

VISA

addition to the BAUDOT/ASCII one and behold, the unit samples the incoming code and within 4 to 6 seconds displays the incoming traffic on the screen or, in my case, on both the screen and printer. It is necessary to hold the tuning position for this period of time to allow the unit to sample the signal and decide what speed and shift it is, and also which way up. The orange l.e.d. on the lefthand side display shows you the sense of the signal but it makes no difference to the result. You print the traffic just the same!

Operation of the POCOMTOR AFR-2010

In use, it is essential to have a stable receiver otherwise the unit is unable to sample and resolve signals. I myself used the Yaesu FRG-8800 general coverage receiver, which gave a good account of itself during the review, and I will now discuss the actual operation of the unit under normal listening conditions. As I remarked previously, the ease with which I could tune in and print most of the Baudot signals really had to be experienced to be believed. For correct tuning for Baudot one turns the receiver tuning control until the two endmost l.e.d.s are lit. In fact, there are two remaining l.e.d.s at each end of the display, which are not wired up, and therefore do not operate. So there is a gap of approximately 6mm at either end. When the two l.e.d.s are lit (switching on and off in sympathy with the signal), the receiver is correctly tuned. The remaining l.e.d.s between the two outer ones also glow, giving the appearance of a faint bar with two bright ends. If one is not sure of the transmitting speed (in bauds), then all one has to do is to press the AUTO button, wait for the required four to six seconds for the unit to sample the speed and correct sense, and the copy duly appears on the screen and/or printer. There is another way in which one can tune in Baudot signals, and this by means of a completely new facility, the "speedcheck mode". This prints out the actual speed of the transmission to three places of decimals, so that by pressing the BAUDOT/ ASCII button again and again, one can arrive at the correct speed and sense of the transmission.

Sometimes it was found that although the code sounded like Baudot, it must have been some special version of it as the unit would not produce traffic. By and large, there was hardly any which could not be resolved provided that care was taken in the tuning of the signal.

When tuning for ARQ/FEC the appearance of the tuning bar is slightly different in that when the receiver is correctly tuned it appears that the bar is opening to the full width from the centre and also displaying a bright centre l.e.d. All these three alter in brightness in sympathy with the re-

ceived signal. I found that I had to be more careful in tuning ARQ/FEC than was necessary with Baudot, but it was not difficult to get into resonance. One can also use the "auto" facility in this mode, which means that the unit will copy either ARQ or FEC. If it is desired, then the "manual" mode can be used, which means that the "auto" is switched off and you have to decide whether you want either ARQ (AMTOR) or FEC. I found it a simple matter to tune to the calling frequency for AMTOR on 3-588MHz to listen to various amateurs who transmit and receive in this mode.

Morse Decoding

The last form of transmission which this "magic box" can decode is c.w. (Morse). The specification states that the unit will decode c.w. at from 15 to 250 w.p.m. I have no means of checking the accuracy of this statement but I have no reasons to doubt it. Every transmission that I attempted to decode at whatever the speed, was presented on the screen. The display again is of a different format to the other two modes in that when the c.w. mode is selected, a l.e.d. will illuminate at the far left of the tuning bar. As the signal is tuned in, this l.e.d. will be driven to the far right of the display and both ends will fluctuate in time with the Morse transmission, one end off the other end on and so on. Again, there was no trouble in copying whatever I thought I would. I just turned the receiver dial and the traffic appeared.

One Small Problem

Only one little trouble occurred, and I describe it for the benefit of readers who might meet up with the same situation. The output from the unit is in serial form (RS232), and my printer—an Epson RX-80F/T—has a parallel input. After enquiries with Epson, I found that I could get a serial interface board which was designed to fit over the main board on pillars already in place. This was duly obtained, but since the RS232 output logic from the AFR-2010 was 1 start bit, 8 data bits, 2

stop bits and no parity, certain alterations had to be made to the serial interface switches. Having overcome these, I then discovered that the unit sent out its own "carriage return/line feed" characteristics, and as my printer also did the same thing, I had two line feeds with every line. In order to overcome this and also enable me to continue to use the printer in the normal way with parallel input, a double-pole changeover switch had to be attached to the back of the printer, one way being "line feed off" and "serial on" and the other way being "line feed on" and "parallel on". So all I have to do now to go from using the AFR-2010 output in serial form to the normal parallel input from the computer is to move the switch and change the input leads. So in the end, all was well.

Conclusion

In conclusion, I would say that to anyone who might want to experience an added facet in radio, particularly a shortwave listener, the POCOMTOR AFR-2010 would provide a lifetime of interest. There are a number of variations in the Pocom range starting from the AFR-1000 right up to the AFR-8000, so the unit I have reviewed is in the middle. I liked it and during the time I had it, I copied a number of very interesting transmissions. The unit can, in fact, be used with any computer having RS232 or t.t.l. interfaces, but I did not try this as I used both the video and printed output direct from the AFR-2010. The price of the AFR-2010 without the video option is £533.84, and with the video option £640.61. Carriage is extra and is £4.50 by insured parcel post or £10.00 by Datapost. Thanks are due to Dewsbury Electronics, 170 Lower High Street, Stourbridge, West Midlands, Tel: 0384 390063 for the loan of the AFR-2010 for the purpose of this review. PW

For more details see the Dewsbury Electronics Advertisement on Page 23



Practical Wireless, October 1986

Ten Metres-Our Most Versatile Band

In these times when there is much enthusiasm for the new 50MHz (6m) band allocation, A. J. Nailer T.Eng, FSERT, G4CFY started to wonder what this new band had to offer. The more he looked, the more it became obvious to him that 28MHz (10m) will do all that 50MHz can and more.

The 28MHz band is the largest of the h.f. amateur bands yet, except at sunspot maximum, it is largely neglected. The potential of the band is enormous including all the popular modes of both h.f. and v.h.f. bands—c.w., s.s.b., f.m., RTTY, SSTV-together with the added features of international beacons, satellite downlink and repeaters. In addition, what other band regularly enjoys all the propagation modes of ground wave, tropospheric scatter, tropospheric ducting, aurora and skywave by E, F1 and F2 layer reflection. These facts add up to a versatility ranging from short range ground wave mobile operation up to working Australia on QRP phone during sunspot maximum.

On the border between h.f. and v.h.f., it has similarities with both in respect of construction techniques and antennas. Unfortunately the older valve transceivers in general use up to and including the last sunspot maximum of about 1979 were often poor performers on 28MHz especially regarding receive sensitivity and noise figure. Furthermore the majority had no more than three 50kHz sections on 28MHz. On transmit the versions using a 5 to 5.5MHz v.f.o. and band crystals would often produce a partially amplitude and frequency modulated spurii about 1MHz above the main s.s.b. signal at an amplitude only 20dB down. This was a mix of the v.f.o. directly with the band crystal falling within the passband of the output stages and modulated by supply line variations-see Table 1.

Equipment

Modern synthesised h.f. transceivers are probably excellent for output signal purity, and using solid state technology are probably as good on 28MHz as any other band. Unfortunately they are extremely expensive. On the other hand the purpose built illegal multimode CB rigs are ideal as 28MHz monoband transceivers when converted, especially the ones with the VXO± 5kHz coarse tune which together with the 10kHz step channel change gives complete coverage.

The converted rigs have a dual purpose, as 28MHz transceivers and as Practical Wireless, October 1986

lable

The 9MHz i.f. is mixed with a 24·4MHz band crystal to give 33·4MHz, this is then mixed with the v.f.o. to give 27·9MHz–28·4MHz. This is the wanted frequency.

Additionally the 24-4MHz feeds through the first mixer to add directly with the v.f.o. to give 29-4—29-9MHz.

transverter drivers, and a lot safer than using a 180W amateur h.f. rig for the job. I'm sure many a transverter has been "life tested" by a forgetful operator tuning up for a bit of DX work on the 28MHz band.

Stability of the converted rigs is superb and power consumption is low on receive which makes them ideally suited to the monitoring of beacons and calling frequencies. As monoband rigs, even when converted, maximum sensitivity on receive and efficiency on transmit are easily achieved. Purity on transmit is excellent in most cases due to the many stages of filtering, often more than in amateur multiband rigs. Signal punch is better than all but the latest and most expensive amateur rigs due to almost universal use of onboard audio compression.

Table 2

| Freq (MHz) | Use |
|---------------|--------------------|
| 28-00-28-20 | c.w. |
| 28.05-28.15 | RTTY |
| 28.06 | QRP c.w. calling |
| 28-105 | Local c.w. |
| | working |
| 28-20-28-30 | Beacons |
| 28-305 | Local s.s.b. |
| | calling |
| 28-30-29-70 | c.w. and phone |
| 28.50 | DX s.s.b. calling |
| 28-675-28-685 | SSTV |
| 28.885 | QRP s.s.b. calling |
| 29.31-29.40 | f.m. working |
| 29.40-29.55 | Satellite downlink |
| 29.55-29.70 | f.m. working |
| 29.60 | f.m. calling |

Where to find what on the 28MHz band

Operating a Converted Multimode CB

Operation in the c.w., beacons and s.s.b. DX portions of 28MHz is tiresome needing alternate use of channel switch and coarse tune for a full search. On the f.m. portion it is ideal as everyone is near enough on the same frequencies and the policy of moving up or down in 10kHz or 20kHz steps is well suited to the rig. The channel readout rather than frequency is terrible, especially with rigs which have not had the American channel sequence altered. Even with a straight step sequence of channels it is often easier to refer to a channel-to-frequency cross reference chart rather than try to work it out as you go. The best rigs in this respect are the WKS 1001 and the Midland 7001 which have frequency readouts which can be modified during conversion to give direct readout on 28MHz. Other good rigs are the Superstar 2000 series with four 50 channel bands which readily convert to give four 500kHz sections on 28MHz and are consequently easy

Repeater shift, I believe, is a lot of nonsense on 28MHz as there are no 28MHz repeaters in the UK and no need for them either with the saturation coverage supplied by 144MHz and 430MHz band repeaters. I believe the nearest 28MHz one is in the Cape Verde Islands. Of course there are plenty in the USA but from Britain if you can access them with low power you can probably work the world anyway using simplex.

QRP enthusiasts will find the converted multimode is almost custom made as it is a simple matter to turn the rig down to less then 5W input. The dedicated QRPer could even fit a power output control to the pre-driver stage as shown in Fig. 1.

Modifying these sets to drive transceive converters entails removing the supply from the driver and power amplifier stages and taking an output to a phono socket from the pre-driver. A p.t.t. switching signal can also be coupled through from the microphone socket to the often unused p.a. socket.

Transverting to 144MHz, 70MHz or 50MHz using kit or home-brew converters together with the converted CB as an exciter can provide an effective low cost station for the newcomer or similarly for the established amateur who wants to be operational on a new band-see Fig. 2.

28MHz Band FM

Activity on 29.6MHz f.m. is on the increase due to large numbers of easily convertible rigs such as the LCL, DNT, JWR and Icom being available at reasonable prices. The majority of rigs can now be converted over by a number of firms with prices ranging from £27.50 inc. p&p to over £40 by others. These are best if the readout channel 1 is made to equal 29-31 and 40 equal to 29.70MHz, thereby giving a fairly easy to follow readout. In many areas there is more activity on 28MHz band f.m. than on 144MHz simplex. Of course, the converted CB makes an ideal mobile rig.

The performance of many of the legal 40 channel f.m. rigs is poor due to lack of adjacent channel selectivity and overload problems, especially the ones containing the MC3357 mixer i.f. amplifier and discriminator i.c. Fitting a 2-pole crystal filter and matching circuit board does much to reduce these effects.

Homebase Antennas

Antennas developed for CB provide high efficiency on 28MHz both for the mobile and base station. Base fed verticals such as the halfwave, five eighths wave and three quarter wave Sigma 4 antennas are excellent if you are able to put them up without upsetting your neigbours. The Thunderpole type of shortened quarterwave vertical with three full quarterwave ground radials has a low angle of radiation and due to its method of mounting often lets it out perform a vertically mounted centre-fed dipole. Modification of the shortened base loaded radiating element of the Thunderpole into a full quarterwave element gives a worthwhile increase in performance-see Fig. 3.

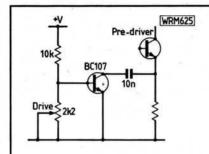


Fig. 1: Power output control on the pre-driver stage

Mobile Antennas

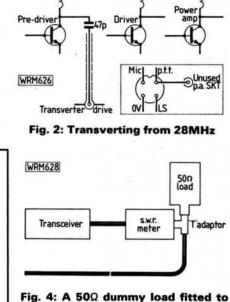
Top loaded mobile antennas are the most efficient but tend to be fragile or unsightly and the marginally less efficient but more robust and professional looking centre fed antennas are to be preferred. Mounting is best done on the roof by means of a stud mount and sited where the antenna will see 2.5m of metalwork in at least one direction. Magnetic mounting of top loaded and centre loaded antennas is risky and if stud mounting is unacceptable then gutter mounting should be used.

Bonnet and boot mounting is less efficient but may be more practical for garaging the vehicle and using multistorey car parks. DV27 mounts with adapters are useful both for swivelling the whips down to clear low overhead structures as well as being easy to remove by the owner if the vehicle is to be left in a high-theft-risk area.

Finally bumper mounting of antennas should only be done as a last resort due to the shielding effect of your and others cars.

Antenna SWR Adjustments

Before attempting to set up an antenna, first check your meter by applying a 50Ω resistive load to check 1:1 and secondly use a 100Ω resistive load to check the 2:1 calibration point. Many meters sold for CB and amateur purposes will fail this test but they can be calibrated by equally adjusting the internal line matching resistors. Quite a number of meters sold by CB dealers actually read 1:1 during both tests.



+٧

In order to get the s.w.r. of the antenna correct you must use coaxial cable cut for a multiple of a halfwave at the operating frequency during initial setting up. This is because at each electrical halfwave the impedance will be the same as at the end of the cable. Halfwave-lengths of the RG58 or RG8 are 3.5m at 28.5MHz, 3.45m at 29MHz and 3-39m at 29-5MHz.

check the s.w.r.

The method for finding the correct length is to connect the meter to the rig with a short patch lead, less than 0.45m, and connect a coaxial "tee" piece to the antenna end of the meter. Measure the required length of coaxial cable and round up to the nearest halfwave length and add a further 50mm for every halfwave of cable. Terminate the end with the appropriate connector and fit to one port of the "tee" piece. Fit a 50Ω dummy load to the other port and check the s.w.r. at the required operating centre frequency, Fig. 4. Unless the reading is 1:1 (unlikely) start cropping the cable to length using the rule that the higher the s.w.r. the longer the length to be cropped and the lower the s.w.r. the smaller the length be cropped. When the cable is right it can be connected to the antenna and the antenna adjusted for an equal minimum s.w.r. at the operating band edges. Once the antenna has been matched in this way the cable can be cropped to the exact length required although I would recommend keeping the cable length the same to enable periodic antenna s.w.r. tests to be made or in case in the future you may decide to experiment with different antennas.

During cable cropping and antenna s.w.r. adjustments do not coil the cable up as this affects its electrical length. Excess cable can be folded backwards and forwards on itself without effect due to the cancellation of the magnetic

fields. After the antenna system is Practical Wireless, October 1986

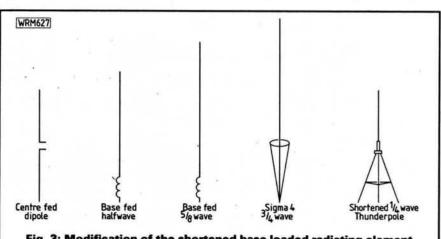


Fig. 3: Modification of the shortened base loaded radiating element

tuned the excess cable may be coiled as the electrical length is no longer of any concern and if heavier coaxial cable such as RG8 or RG213 is being used this is the only practical way.

Propagation

Propagation is by all modes but dependant upon distance, time of day, time of year, and period within the eleven year sunspot cycle.

Typically at present most contacts are mobile to mobile or mobile to base using 5W f.m. and omnidirectional antennas. Distance up to 30km is achieved over non-optical paths with better coverage into shielded areas than possible with the same e.r.p. on the 144MHz band. Tropospheric ducting and auroral mode contacts are common during the hot summer months with distances up to 500km again using 5W and omnidirectional antennas. Tropospheric scatter over ranges 100 to 400km are possible with 25W e.r.p. from a 3-element Yagi even during sunspot minimum.

Skywave communications, using 10W s.s.b. to an omnidirectional antenna, are possible when sunspot

activity allows as I proved in September 1983 when I called in on a QSO between an Australian YL and an American. The Australian was running 30W to a 6-element quad, that is 480W e.r.p. and the equivalent of a 12dB preamp on receive. My report to her was R5 and S5 and I received R5 and S1.

Disadvantages

Although when open the band gives more km per watt, it is usually the last band to become operational as sunspot maximum approaches and the first to drop out after sunspot maximum.

Where antenna systems have been set up for h.f. multiband use it is often forgotten that 30-5m of RG58 loses 50 per cent of the transmit power and adds 3dB to the receive system noise figure. I uncovered this fact in 1982 and promptly moved my vertical antenna closer to the shack and switched to RG213, my signal went up 4 S-points in New York.

A disadvantage of the 28MHz band compared with the 144MHz band is the size of the antennas and with ever increasing pressure on the visual aspect of domestic antennas together

with the size of our gardens and the ever watchful eye of the Council planning department, lucky is the amateur who can put up a 4-element 28MHz Yagi measuring 5m span and 6m boom length. This means to achieve the same e.r.p. and consequently the same ground wave coverage and troposcatter results as a 144MHz station the 28MHz station would have to run much more power to a lower gain antenna.

Conclusion

The illegal 26/27MHz s.s.b. pirates demonstrated to us all that skywave propagation was possible more often than normally assumed. Furthermore the large imports of multimode CB's have provided the amateur with a supply of relatively cheap transceivers, a situation which has not existed since the Second World War surplus equipment was made available.

Then as now was an unusual situation which is to our advantage. The enormous numbers of both multimode and f.m. only CB radios now unused, with conversions available for most of them, gives us the means of putting 28MHz to good use.

0202 678558

Practical Wireless

0202 678558

PCB SERVICE

Printed circuit boards for recent *PW* constructional projects are now available from the PW PCB SERVICE. The boards are fabricated in 1-5mm glass-fibre, and are fully drilled and roller tinned. All prices include VAT and postage and packing for UK orders. Add £2.00 per order for despatch to overseas addresses.

Orders and remittances should be sent to: PCB Service, Practical Wireless, Enefco House, The Quay, Poole, Dorset BH15 1PP. Cheques should be crossed and made payable to Practical Wireless.

When ordering, please state the Project Title and Issue Month as well as the Order Code. Please print your name and address clearly in block capitals, and do not send any other correspondence with your order. You may phone your order using Access or Visa.

Please allow 28 days for delivery. Always check the latest issue of PW for the current details of price and availability. Please enquire for earlier p.c.b.s.

| PROJECT TITLE (Issue | e) ORDER CODE | PRICE |
|---|-------------------------------|--------------------------|
| PW Marchwood (7/83) | WR161 | £3.32 |
| Bug Key with Memory (10/84) PW Teme—TX (11/84) PW Teme—VFO/Double (12/84) | WR189/WR192 WR196 WA001 | £10.35 £4.83 £3.76 |
| PW Teme—RX (1/85) PW Triambic Keyer (2/85) FRG-7 BFO Mod (2/85) | WA002 WAD280* WAD249 | £5.46 £4.26 £4.00 |

| PROJECT TITLE (Issue) | ORDER CODE | PRICE |
|----------------------------|------------|-------|
| PW Coine (4/85) | A004 | £4.14 |
| | A005 | £4.08 |
| PW Colne (5/85) | WR198 | £5.01 |
| PW Colne (6/85) | WR197 | £4.97 |
| Battery Charge Control | | |
| (6/85) | WAD302 | £3.94 |
| Crystal Tester (7/85) | WR200 | £3.43 |
| Add-on BFO (8/85) | WR201 | £3.42 |
| UHF Prescaler (9/85) | WR202 | £4.76 |
| PW Meon 50MHz | | |
| Transverter (10/85) | WR199 | £8.28 |
| Capacitance Meter (10/85) | WR203 | £3.74 |
| WQ MW Loop (11/85) | WR204 | £3.45 |
| RTTY/Morse Modem | WR205 | £6.73 |
| (1/86) | WR206 | £3.78 |
| Crystal Calibrator (1/86) | WR207 | £2.90 |
| Simple Audio Oscillator | | A |
| (3/86) | WR209 | £5.50 |
| RF Speech Processor (3/86) | WR208 | £5.21 |
| PW Meon Filter (4/86) | WR211 | £4.04 |
| PW Arun Parametric Filter | | |
| (5/86) | WR210 | £9.87 |
| FRG-7 CIO Mod (6/86) | WR213 | £3.61 |
| Simple 50MHz Converter | | |
| (9/86) | WR215 | £4.86 |
| NiCad Charger (10/86) | WR217 | £3.30 |

Next Month: Receiver Special

Watertight Connections!

Have you ever removed the antenna connector from your prized transceiver to find to your horror that water is dripping from it, the chassis around the socket corroded and metres of coaxial cable ruined? Yes—then this article, by Dave Harrington G3LUL, is for you, so read on!


Most radio amateurs and electronics enthusiasts are faced from time to time with the problem of joining or terminating cables in adverse outdoor environmental conditions, often completely exposed to direct driving rains which creep into the joint with time causing damage or leading to potential electric shock hazards.

Traditionally the jointing of say two coaxial or multicore cables is carried out using whatever suitable standard connectors are to hand (usually plug and socket in back to back configurations or terminal blocks) which are then weather proofed by binding with pvc tape, or, if available, self-amalgamating rubber tape.

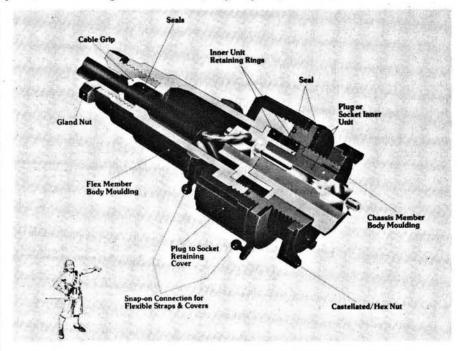
Unfortunately, the traditional methods are often found to be far from satisfactory for a number of reasons and even more unfortunately their failure is often only evident once irreparable deterioration has occurred.

The most obvious difficulty with the "embalming" process is that it can not readily be checked for soundness and in any event with the passage of time an initially sound job may fail due to deterioration of jointing tape or adhesive particularly when exposed to the ravages of sunshine (uv light) and frost.

If one accepts that a reasonable joint might be made using the traditional techniques, it is still essential to refurbish the joint periodically to ensure reliability with the passage of time and in hazardous locations—the coaxial feeder cable connection to baluns or matching units on a beam antenna at the top of the mast or tower being



A wall or bulkhead mounting version of a Buccaneer waterproof connector from Bulgin



classic examples. The weather-proofing of the connection becomes extremely difficult to carry out in situ and future maintenance a chore which one never seems to get around to until failure actually occurs.

In view of the problems of waterproofing joints many of us shy away from having to make them in the first place but if a sure method were available by which we could quickly break into the coaxial cable at a convenient point at the base of a tower for v.s.w.r. measurements, or break the run of multicored cables to the rotator for ease of maintenance, then life would be so much easier and a better installation would result.

A Wide Range

Professional standard waterproof coaxial and multipin connectors are of course listed in the glossy brochures of manufacturers which are specifically designed for such applications—regretably at prices most of us could not afford even if we could purchase on a one-off basis!

This fact was recognised some time ago by a British company who identified a need in the market place for a range of reasonably priced waterproof connectors which could be used in the general electrical and electronics fields

A cut-away view of a Buccaneer waterproof connector manufactured by A. F. Bulgin & Co PLC

by enthusiasts and professionals alike, with wide ranging interests, where connections must be made in hostile environmental conditions.

Marketed under the trade name Buccaneer, these connectors are produced in a range of multipin and coaxial variants which meet the needs of users in the d.i.y., amateur electronic, marine and indeed even the gardening scene (pool pumps and electrically powered tools).

The basic connector and associated family of panel, flange, bulkhead mounting and in-line socket configurations are all moulded in a glass filled nylon material which adds up to a very tough, durable and, most importantly, corrosion proof product able to withstand considerable abuse and give guaranteed long life repeatable performance.

Water and dustproofing of the connectors is achieved through the clever use of Neoprene "O" rings, compression sealing grommets and washers.


To suit varying user needs, the connector inserts are available with optional screw-down or crimp-pin terminals of high quality materials to ensure reliable contacts with excellent corrosion resistant properties.

Practical Wireless, October 1986




A chassis mounting socket and free plug Buccaneer connector assembly

The manufacturer's data sheets for Buccaneer show that they have been made and tested for BS specifications IP66/67, that is that they provide dustproof and watertight protection from heavy seas or water projected in powerful jets which must not penetrate in harmful quantities. IP67 provides for the added protection of being tested for watertightness under defined conditions of immersion and time. Selected by the Design Council and carrying the approval of Lloyds Register of Shipping this range of connectors certainly meets the most stringent needs of the average amateur user.



Typical amateur radio station lattice tower with 3-element tri-band h.f. beam plus v.h.f. arrays mounted above. Suitable Buccaneer applications on this installation are a balun connection to 50Ω coaxial cable and rotator control cables



A coaxial version of Buccaneer waterproof connector

Coaxial variants employ 50 or 75Ω BNC style inserts, cleverly located within the main body mouldings, to give a truly waterproof joint with assured impedance matching properties.

A unique feature of the design is that the sealing caps, essential if one is to dismate the connector from time to time, and which protect it from ingress of water, have a castellated side which is used as the insert assembly tool.

Inserts are available for 2, 3, 4, 6, 7 and 9 pole in addition to the BNC styles, with ratings from 3A/150V to 10A/250V providing true versatility. Incidentally, all inserts can be interchanged by the user to provide reverse male/female functions to both plugs and sockets and any selection of variants available, all within common housings.

To complete the range of accessories, 3 cable gland nuts are available to accommodate diameters 6-8mm, 5-7mm and 7-9mm. Coaxial cables RG58/CU, URM43/76 and URM70 are all acceptable sizes. Where cable stress is likely to be encountered, e.g. on portable power tools, etc., a cable support sleeve is also available.

Buccaneer provides the complete answer to outdoor connection of antenna feeders, interswitching of phased antenna matching units, remote control of antenna tuner units, mains supplies to outdoor shacks and of course a host of hazardous environment uses such as power tools, garden tools, etc.

When one considers that the cost is no more than a few packets of cigarettes or a few metres of coaxial cable this device rates high on my list of "musts".

Information supplied by the manufacturer clearly sets out the panel cutout sizes, methods of terminating coaxial cable and general assembly instructions.

The complete Buccaneer range can be obtained, in one-off quantities, from a number of regular advertisers in the popular range of amateur electronics journals.




The end caps double as assembly tools on Buccaneer waterproof connectors

BENNY









Practical Wireless, October 1986

R. WITHERS COMMUNICATIONS LTD

Manufacturers, importers and suppliers of world famous communications products 584 HAGLEY ROAD WEST OLDBURY, WARLEY, BIRMINGHAM B68 0BS 021-421 8201/2/3. CELLNET 0860 323056. PRESTEL MBX 214218216 FAX 0215614074 Amateur Radio. Business Radio. Radio Telephones. Sales. Service Accessories and antenna systems.





YAESU





THE TECHNICALLY ORIENTATED RADIO COMMUNICATIONS SPECIALISTS.

R.W.C. "PRICE BUSTERS" \star \star \star \star ARE HERE \star \star \star FT 2700RH 2M & 70CM. 25 WATT **DUAL BAND TRANSCEIVER**



FULL DUPLEX BASE STATION PACKAGING COMPRISING OF

| FT2700RH RAYCOM 12amp BASE PSU | £499 £49 |
|---------------------------------------|-------------|
| HOXIN 70N2V DUAL BAND BASE ANTENNA | £39 |
| HOXIN HS770 DUPLEXER UNIT | £19.95 |
| 10 METERS OF H100 LOW LOSS CO-AX | €8.50 |
| 2 × PL259S: 1 × N plug connector | £3.50 |

NORMAL PRICE £619.45

OUR COMPLETE PACKAGE CASH PRICE JUST £499 + £10 p&p only 25 available YOU SAVE £120.45



| FULL | DUPL | EX M | OBILE | |
|------|-------|------|--------|------|
| DACK | ACE I | COM | MISIGO | 2 05 |

| FT 2700RH | €499 |
|--|-----------------|
| HOXIN 70N2M DUAL BAND MOBILE ANTENNA | £20.95 |
| HOXIN HS770 DUPLEXER | £19.95 |
| SUN SO239 GUTTER MOUNT | £9.95 |
| MOBILE LOUD SPEAKERS 1 × N PLUG CONNECTOR | £12.50 £2.00 |
| | |

NORMAL PRICE £563.90

CASH PRICE JUST £469 + £10 p&p only 20 available YOU SAVE £94.90

PRICE BUSTERS...PRICE BUSTERS.





COMPLETE BASE STATION

| ACKAGE COMPHISING OF | |
|--|----------------|
| T270RH RAYCOM 12amp BASE PSU SUN TRIPLE % BASE | £399 £49 |
| ANTENNA 0 METERS OF H100 LOW | £39 |
| LOSS COAX × PL259s | £8.50 £1.50 |
| NODMAL DDICE CA | 27.00 |

OUR COMPLETE PACKAGE CASH PRICE JUST £399 + £15 p&p only 25 available YOU SAVE £98.00

COMPLETE MOBILE STATION

| PACKAGE COMPRISING | OF |
|--|-----------------|
| FT270RH | £399 |
| SUN 7/8 MOBILE ANTENNA | £14.50 |
| SUN GUTTER MOUNT MOBILE LOUDSPEAKER | £9.50 £12.50 |
| NORMAL PRICE | £435 50 |

OUR COMPLETE PACKAGE CASH PRICE JUST £379 + £10 p&p only 20 available YOU SAVE £56.50

THIS TREMENDOUS "PRICE BUSTERS" OFFER IS ONLY AVAILABLE BECAUSE OF OUR BULK BUYING POWER. PLEASE NOTE WE CAN ONLY OFFER THESE PRICES WHILST PRESENT STOCKS LAST. THIS OFFER IS THEREFORE SUBJECT TO AVAILABILITY. WE ADVISE YOU TO PLACE YOUR ORDER NOW. USUAL FINANCE FACILITIES APPLY, APPLY NOW FOR YOUR RWC CHARGE CARD. PLEASE SEND LARGE SAE FOR BROCHURES ON ICOM AND YAESU, OR OUR USED LIST, OR ENCLOSE £1.00 FOR RACOM CATALOGUE (refundable).

Tel: 021 421 8201 (24hr answerphone)

Telex: 334303 G TXAGWM







£37.87(a)







THE SCANNER SPECIALISTS

Just a small advertisement this month to let you know that we are still very much in business.

See our previous ad. for details of our products.

MEET US AT THE FOLLOWING MOBILE RALLIES FOR SPECIAL STORES CLEARANCE BARGAINS AND REGULAR LINES AT POST-FREE PRICES: Lincoln 7th Sept: Harlow 21st Sept.

MAIN DISTRIBUTOR OF REVCO PRODUCTS PRICES INCLUDE UK P&P and 15% VAT



Phone 0296 668684. Callers by appointment only

We are pleased to introduce a new range of antennas shown thus (N). The dipoles have been redesigned and now include a fully sealed 'N' socket supplied complete with 'N' plug for coaxial cable. Absolutely NO matching or tuning required. Also a new 1296MHz 55 element yagi. Send for details.

50MHz

5 element 144MHz

4 element (N) 4 element crossed (N) 9 element fixed (N) 9 element portable (N)

element crossed (N)

13 element portable (N) 17 element fixed (N)

£24.84 (a) £31.46 (a) £27.78 (a) £29.81 (a) £52.07 (a) £41.40 (a) £55.38 (a) PLEASE ADD CARRIAGE AS SHOWN (a) £4.00. (b) £2.20. ALL PRICES INCLUDE VAT AT 15%

ANTENNES TONNA (P9FT)

| 9 element (N) | £25.76 (a |
|--|-----------|
| 19 element (N) | £30.91 (a |
| 19 element crossed | £36.01 (a |
| 21 element 432MHz (N) | £40.11 (a |
| 21 element ATV (N) | £40.11 (a |
| translation to the first of the | |

144/435MHz 9 & 19 element Oscar £36.01 (a) 1296MHz or 1269MHz Oscar Uplin 23 element 4 × 23 element – power £27.72 (b)

- stacking frame £150.00 (a) £44.75 (a) 55 element POWER SPLITTERS - STACKING FRAMES PORTABLE ALUMINIUM TELESCOPIC MASTS

S – VISA – Just telephone your card number for immediate despatch. FOR FULL SPECIFICATIONS SEND 40p FOR CATALOGUE ACCESS - VISA

Callers welcome, but by telephone appointment only please.
Goods by return.

RANDAM ELECTRONICS (P)
12 Conduit Road, Abingdon, Oxon 0X14 IDB. 7st: (0225) 23080 (24 hours)



Thanet Electronics/Retail.

Everything you need for your shack is available from Thanet Electronics' retail shop. Andy G6MRI is on hand with new and secondhand stock from ICOM plus Yaesu, Trio, MET, Tono, Jaybeam, Welz, Drae, BNOS and many more. RSGB publications also available, if Andy can't help, you've got a problem. Why not call in, we are on the corner of Stanley Road and Kings Road, Herne Bay, Kent and open 9 - 5.30 mon-sat, lunch is 1-2.15, 1/2-day closing thursday afternoons open 9-1.00. BCNU.


Credit facilities available, plus VISA & ACCESS accepted.





Thanet Electronics Ltd. The World System 2 Stanley Road, Herne Bay, Kent CT6 6SH. Tel: 0227 369464.

Kit Construction— It's Easy (Boxing it up)



Some of the more popular enclosures used by the hobbyist

Turning a home-brew project into a piece of equipment to be proud of isn't really difficult. What it does take is patience and careful planning says Elaine Richards G4LFM.

This article isn't intended to be the "be-all and end-all" of how to box your project, it's a few hints and ideas I've discovered that really work. If I have to sit in the radio room and look at a piece of kit I do like to see it neat and properly finished, otherwise it tends to be confined to the cupboard, out-of-sight and never used.

Patience is a virtue—or so the old saying goes. That is certainly true when trying to design and complete the finishing touches for your latest pride and joy. But the first step is planning.

Planning

The first thing is to collect together all the components that need to be mounted on the front and rear panels—switches, variable capacitors, sockets, pots, l.e.d.s, etc. Deciding which go on the front panel and which go on the back is quite important. There's no point in having a socket on the back panel that needs to be connected and disconnected each time you use the unit.


Sit down with a piece of paper and


determine the best position for all of the controls, i.e. the most frequently used on the right for a right-handed person and vice versa for a left-hander. Something to bear in mind if you're building a project for someone else. Don't be tempted to put items too close together, it won't work.

Having made a plan on paper you need to see if it's practical. Assemble all your controls, etc., on the bench as per your paper plan, things like BluTak stops them falling over. Then re-arrange them so that everything will fit, remembering that you have to make connections to these components. If you can't reach the tags on the back you can't solder any connections to them. You should now have a good idea of the minimum front and rear panel sizes needed. Assuming that your project uses a p.c.b. for the main part, you can easily determine the minimum size of the enclosure for your project.

What Type of Enclosure


There is a very large range of cases on the market today. Which you choose depends on what type of circuit needs boxing, will it be on show and how much do you want to spend, amongst other things. If the unit needs good r.f. screening then the best choice is an aluminium die-cast box, second choice would be one of the new ABS boxes with a special conductive coating. If total r.f. screening is not required then there is a large range of low cost folded aluminium boxes available in all shapes and sizes. If you have spent a lot of money on a project and





This is how we boxed the C.M. Howes receiver, a diecast box inside a Verobox

Practical Wireless, October 1986




feel you want a more professional case then such firms as West Hyde and Newrad can probably help. Their addresses appear at the end of this article. Some of the cases they stock have been used as illustrations for this article and are definitely worth looking at.

Probably the most common type of enclosure on the hobbyist market is the plastics Verobox, these are available in a wide range of sizes from small portable units complete with built-in battery box to the larger instrument cases. Their quality can be gauged from the amount of commercial equipment which uses these enclosures.

One of the big advantages of the plastics case range is the continuity of colour scheme which enables one to construct a range of items for the shack in matching enclosures. Most plastics enclosures come complete with aluminium front panels which makes for simple and strong mounting of the controls, etc.

As die-cast boxes are not usually very attractive, one solution to improving the appearance of the project is to mount the die-cast box inside a smart modern plastics case. Another, more messy but cheaper, method is to use a tin of spray paint to put a nice coloured finish on the box, not forgetting to prime it first, of course.

So when planning to box the C. M. Howes 3-5MHz receiver and Wood and Douglas pre-amp we decided to use a die-cast box for the receiver and an ABS box for the pre-amp. The information given in the rest of this article is basically what was done to box the two projects, although slight



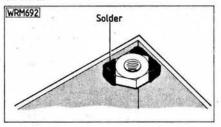
IP65 waterproof die-cast boxes with internal p.c.b. slots. Four sizes available from 40 x 52 x 75mm to 80 x 120 x 220mm, incorporating a gasket



modifications were done to suit each project. No two items will ever be the same to house, so a


little common sense and imagination is always needed.

You could build your own case if you wanted, and there are many "chassis bashers" who would agree. But with the high cost of aluminium and the low cost of ready-made folded boxes, it's not really worth the time and effort. One form of box construction, which is simple and cheap, is the p.c.b. enclosure. This type is very useful for screening sections of a p.c.b. or project. It is simply pieces of double-sided p.c.b. soldered together in the form of a box. The lid can be made removable by soldering brass nuts into the top corners.



Now To Work!

You've decided on the box, got all the extra bits together and are ready to start putting it all together. Assuming you only have simple d.i.y. tools at your disposal you should collect together the following tools.



Bimboxes and Bimcases in both ABS and metal, ideal for housing instruments, keyboards, sub-assemblies, etc. Available Boss Industrial Mouldings Ltd



Selection of screwdrivers
Drill set 1.5 to 9.5mm ($\frac{1}{16}$ to $\frac{3}{8}$ in)
Tapered hand reamer
Hand or electric drill
Centre punch
Small round and flat files.
Countersink bit

After you have built a few projects you'll collect together other items to help speed up the jobs, but those mentioned above will get you started.

Rule No. 1—THINK BEFORE YOU DRILL! It's very difficult to correct a wrongly placed hole!

There are many proprietary types of plastics p.c.b. mounting clips on the market, some merely push fit in a hole in the p.c.b. and the enclosure base, others are stuck to the base and clip over the edge of the p.c.b. One word of caution with plastics clips is that the manufacturer's instructions regarding hole spacing and diameter must be followed exactly to achieve a mechanically sound fixing.

An alternative to plastics clips is screws and spacers. Tapped spacers are easier to use than plain spacers, but of course they also cost more. I would recommend that you stick with one screw size where possible, 6BA or




These cases have a 24° sloping display panel, bezel and PP3 battery compartment, useful for instrument cases. Available Boss Industrial Mouldings Ltd

Practical Wireless, October 1986



The Newrad Instrument Cases Ltd range NM40, which has optional top, base covers and side panels finished in stoved optical matt-black epoxy if required



The Newrad Instrument Cases Ltd range of NM30 instrument cases

metric M2.5 is a very convenient size and the clearance holes for these are $\frac{1}{8}$ in and 3mm respectively.

If you are using a plastics Verobox (or similar type of enclosure) then you will find raised pillars in the lid and base which are designed for p.c.b./chassis mounting. Of course your p.c.b. won't align with these holes! So you need a spare piece of material, p.c.b. or aluminium, etc., which you can use as a sub-chassis. Cut the sub-chassis large enough to cover all the raised pillars and drill holes to enable it to be screwed to the base (or lid). The pillars are usually designed to accept self-tapping screws, which are often supplied with the enclosure. Having constructed the sub-chassis you can mount the p.c.b., using whichever method suits your purposes best. A look through a few component catalogues should help make up your mind. A tip here is to check the fit of each item at every stage of construction.

Front and Rear Panels

Gather together your layout plan and all the controls, etc. Make a final check that you are happy with the layout and that you haven't left anything out! Mark the position of all the holes lightly in pencil, double check your marks. Now mark all the hole centres with a centre punch, you can then start drilling. The panel must be securely clamped in a vice with a block of wood behind the panel and some wood or plastics packing pieces to protect the panel from being scratched by the vice jaws.

When clearing the swarf away from the holes, either blow it away or brush it away gently with a soft brush, a camera lens brush is ideal. Don't be tempted to brush it away with your hand as you inevitably end up scratching the panel! Holes up to about 10 mm ($\frac{2}{8}$ in) can be tackled with a conventional drill, holes larger than this in a thin panel can be a little difficult.

Processor Annual Control of the Cont

Our home-brew RTTY and AMTOR station

The best solution is to use a chassis punch set but an alternative is the tapered hand reamer which allows you to open a hole up to any size within its range. Alternatively you could use a rasp drill. This is like a conventional drill except that the mid-range of the shaft is constructed as a round file and hence it can cut in all directions. This drill is only suitable for use in a powered drill and to achieve a good result the hole size should be clearly marked out on the panel.

If you need to cut an odd-shaped hole, the simplest method is to drill a hole near the edge of the shape you need and use an Abrafile to cut the hole. Otherwise you can drill very small holes (about 1.5mm (\frac{1}{8}in) diameter) just inside your pencil marks all round the hole. When you have drilled these holes the waste material can be removed using a pair of pliers or cutters, then the hole edges can be cleaned up using a small file.

Having drilled all the holes it is important to ensure there are no burrs, especially on the exposed side of the panel. They can be removed with a countersink bit for round holes and either a special de-burring tool or a sharp knife (exercising extreme caution) for any odd shaped holes.

If you are using a pre-finished panel and it has survived your drilling you can now move on to panel marking. For the rest of us, who either have an unfinished panel or have made a mess of our finished panel, there is more to


There are basically two options for aluminium panel finishing—paint it or create an attractive metal finish. If you decide to paint the panel the process is straightforward. Using 240 grade paper, key the surface and remove any scratches that may be present.

WARNING When using aerosols pay careful attention to the manufacturer's instructions. A face-mask is highly recommended and is usually available from motoring or d.i.y shops, very cheaply. Don't spray in the shack as the fine spray will end up on everthing.

Thoroughly clean the panel and when completely dry spray 2 coats of primer. When the primer is dry you can build up the final colour. If you are not used to spraying you will find it quite difficult to obtain a super smooth (coachwork) finish, the best answer is not to try. One paint finish which is quite attractive on front panels is a slight hammer or orange peel finish. This is obtained by spraying many light coats from a distance greater than the manufacturer recommends. When the panel is competely dried you can move on to panel marking.

If you decide on a metallic finish (my personal favourite), it's not such a messy process. If the panel is badly scratched it will have to be rubbed down with 240 grade wet and dry. When rubbing down the panel it is vitally important to rub the panel in one direction only and to lubricate the paper with water. When all the scratches have been removed you should change to a 400 grade paper and continue rubbing in the same direction.

When this stage is finished the panel





Some of the more unusual enclosures by BICC-Vero Electronics

should have a fairly coarse brushed finish. If you require a finer finish the next stage is to continue rubbing using wire wool, soap and water. When complete the panel should be rinsed and left to dry.

Panel Marking

Panel marking nowadays is comparatively easy, thanks to the availability of rub-down lettering. You will need your plan again to enable you to decide what markings you need. Panel markings look much nicer if you use two types of markings, a simple and plain lettering for the bulk of the marking and a more elaborate larger style for the project title. The rub down lettering is very widely available in a variety of styles from most stationers and artists' supply shops.

If the panels are metal finish as opposed to painted, the first job after cleaning the panel is to apply two coats of lacquer (such as Spectra, available from many component suppliers). This is required as the lettering is very reluctant to stick to bare aluminium.

More scrap paper is needed at this stage, write down all the words to be used on the panel. The aim of this exercise is to establish the centre of each word or group of words so that they appear centrally under the correct control knob. When more than one word is going to be used count each space as one letter, i.e.:

FINE FRAEQUENCY


The † shows the centre of the marking. Most makes of lettering have horizontal lines printed on the sheet to help you apply the lettering in a straight line. But do read the instructions with the lettering very carefully.

When applying the letters make sure one of the horizontal guide lines is in line with either the top or bottom edge of the panel and start in the middle of the word or group and work outwards. If you haven't written the words down beforehand you can get in a terrible mess trying to spell the word as you go. When rubbing down use the minimum force necessary to deposit the letter on the panel, as you finish each word or group check that all is well before rubbing down with the backing sheet.

One point worth mentioning here is where to place the lettering, above or below the controls? If the unit is to be used on the bench, below your eye line than panel markings above the controls will be more useful, and vice versa if the project is at eye level or above. It's all in the planning.

When all the lettering is complete the final coats of lacquer can be applied. Let the lacquer dry fully before wiring the connection on the front and rear panels. Follow the instructions for wiring with the kit or, if it is your own design, keep the wires neat and not too long.

Hopefully you should be left with a project to be proud of, why not enter for the next radio society construction trophy?



The New Intercom range of 19in enclosures from West Hyde Developments Ltd



Examples from the wide range of cases and accessories sold by West Hyde Developments Ltd

Availability of Boxes

One of the biggest questions is, where can I get a box from? Just about every component retailer sells enclosures, but some companies specialise more than others. In the course of preparing this article I came across some catalogues and information sheets of some more unusual enclosures.

Boss Industrial Mouldings Ltd., James Carter Road, Mildenhall, Suffolk IP28 7DE, can supply a catalogue to readers interested in their range. They have many different types of enclosures available such as the waterproof die-cast boxes, Bimboxes and Bimcases and the 2-piece hand-held cases illustrated.

Newrad Instrument Cases Ltd., Unit 19, Wick Industrial Estate, Gore Road, New Milton, Hants BH25 6SJ deal mainly in much larger cases. You can see from the photographs that they are much stronger than the average hobby enclosure, but very useful for the much larger projects like linear amplifiers and the like.

West Hyde Developments Ltd, 9-10 Park Street Industrial Estate, Aylesbury, Bucks HP20 1ET, their catalogue can be obtained by sending a £2 cheque or PO, for which you get two £1 vouchers for their products. Many new products are included and each is illustrated with photographs and a dimensioned drawing. The wide range of products can be seen from the photographs in this article, including 19in instrument cases, plastics, steel or aluminium hobby enclosures with many having the option of wall mounting or free standing.

* Special Offer



RAB RTTY SYS7

The advent of home computers and their increasing use in the shack has opened up the world of RTTY to many. This month we offer our readers the chance to buy a Scarab RTTY system comprising the MPTU 1 Terminal Unit, NITE 2 RTTY Filter Unit and the RTTY software appropriate to your computer. We have arranged the packaging of the offer to give the maximum versatility—you can order a t.u. or the filter, in kit form or built-up, with or without software. The RTTY programs are among the most advanced available—offering a host of useful features both for transmit and receive—and have proved to be very popular. Our offer is for the cassette versions only. To find out how the MPTU 1 and NITE 2 units perform turn to page 42 of this issue

The MPTU I terminal unit is a self-contained tone decoder and encoder for use with all 5V logic systems. It combines an advanced design concept featuring phase locked loop circuitry, this provides a very stable decoder which is able to quickly lock into incoming signals. The MPTU I is also capable of demodulating AMTOR and ASCII signals. The encoder uses well known technology and provides a clean sinewave output. Features include: NAR-ROW/WIDE switching, NORMAL/REVERSE logic output, I.ed. Mark/Space indication, adjustable output level from encoder, internal power supply, input protection, supplied input and output connectors.

protection, supplied input and output connectors.

Specifications:

Minimum audio signal required from rig 10mV, decoded output 0—5V logic compatible, maximum input to tone encoder 5V, output nominally 100mV variable, acceptable Baud rate in excess of 250, bandwidth WIDE—450Hz NARROW—250Hz, power requirements 240V 50Hz.

The NITE 2 is a filter designed for users of existing terminal units as well as the ever growing number of computer operators who are using a software-only

approach to decoding RTTY. The software-only approach proves that computers are indeed very versatile but as most existing users are aware, they can be somewhat deaf, requiring large amounts of audio to drive the computer and also a signal rather better than 559 for perfect copy. The NITE 2 however is designed to provide a high-level, filtered output from a much lower and noisier signal than the computer is capable of decoding. Perfect as a front end to existing terminal units by providing that extra bit of amplification/filtering. It is easy to use and the controls have been kept to a minimum. Requires an external power source of between +9V and +13-8V d.c.

| | BUILT | KIT |
|--------------------------------------|-------|-----|
| MPTU I | £60 | £42 |
| NITE 2 Filter | £30 | £25 |
| MPTU 1 + RTTY software (cassette) | £68 | £50 |

HOW TO ORDER

Select the units you want and complete the coupon below in ink, giving your name and address clearly in block capitals and indicate for which computer you want the software. Send it with your cheque for the total amount to: Practical Wireless, Scarab Offer, Enefco House, The Quay, Poole, Dorset BH15 1PP. If you wish to pay by credit card (Access/Mastercard/Eurocard or Visa only), please fill in your card number and sign the coupon where indicated. Prices include Recorded Delivery and and VAT where applicable.

Available to readers of *PW* in England, Scotland, Wales and N. Ireland. Not available in the Channel Islands, Eire or overseas. Orders are normally despatched within 28 days but please allow time for carriage. The closing date for this offer is 30 November 1986.

| To: PRACTICAL WIRELESS Scarab offer, Enefco House, The Quay, Poole, Dorset BH15 1PP | I enclose P.O./Cheque No |
|--|--|
| Please send meMPTU-1 Built £60.00MPTU-1 Kit £42.00NITE-2 Built £30.00NITE-2 Kit £25.00NITE-2 Kit £25.00RTTY (cassette only) £8.00 POSTAGE 2.00 | Please charge my credit card account with Signature |
| Please indicate: Total inc. carriage & VAT £ BBC-B AMSTRAD C64 CUT ROUND DOTTED LINE f you do not wish to cut your copy of PW you must send the Practical Wireless, October 1986 | Tel. No. (Home or Work) |

Automatic NiCad Charger

Don't waste any time in changing NiCads with this automatic charger from

James A. Brett G6EBR

Most manufacturers of Nickel Cadmium batteries recommend a charging current at the so-called 10 hour rate. This means, for example, a 500mAh battery requires charging at 50mA for

In practice, because NiCad charging is an inefficient operation, it is recommended that a further 40 per cent is added to the charging time. Therefore, a fully discharged battery should ideally be charged at the 10 hour rate for 14 hours, to ensure it is completely charged.

If some of the cells have not been fully discharged then an excess charge will result. However, at the 10 hour rate no harm is done. In fact this ensures that if any of the cells in the set have been discharged by a different amount they will all finish fully and


correctly discharged.

Circuit

The circuit is capable of charging all the battery types listed in Table 1. Because of the true constant current charge mode, up to ten cells of the

Table 1

| Cell type | Normal capacity (Ah) | Charging current (mA) |
|--------------|----------------------|-----------------------------|
| AA | 0.45 | 45 |
| C | 2 | 200 |
| D | 4 | 400 |
| 9V(PP3) | 0-11 | 11 |



same size, connected in series, may be charged at any one time.

A smooth d.c. voltage is developed across the reservoir capacitor C1, this along with T1 and D1 forms the power supply for the charger. The unit's charging current is controlled by transistors Tr2 and Tr3 in the following manner. The charging current flows through Tr2 which is forward biased by R5, on the return path from the battery the current passes through a sensing resistor R9 connected in series with the negative line. The effective value of this resistor can be reduced by adding one of the resistors R6-8 in parallel with it by means of switch S2.

There will be a voltage developed across the resistor in proportion to the current flowing through it. Once the voltage drop across the sensing resistor exceeds approximately 0.6V, Tr3 starts to conduct, thus diverting some of the forward bias current of the series regulator transistor Tr2. This will result in a drop in charging current and also a drop in the voltage developed across the sensing resistor. As you can see this forms a feedback loop that controls the charging current.

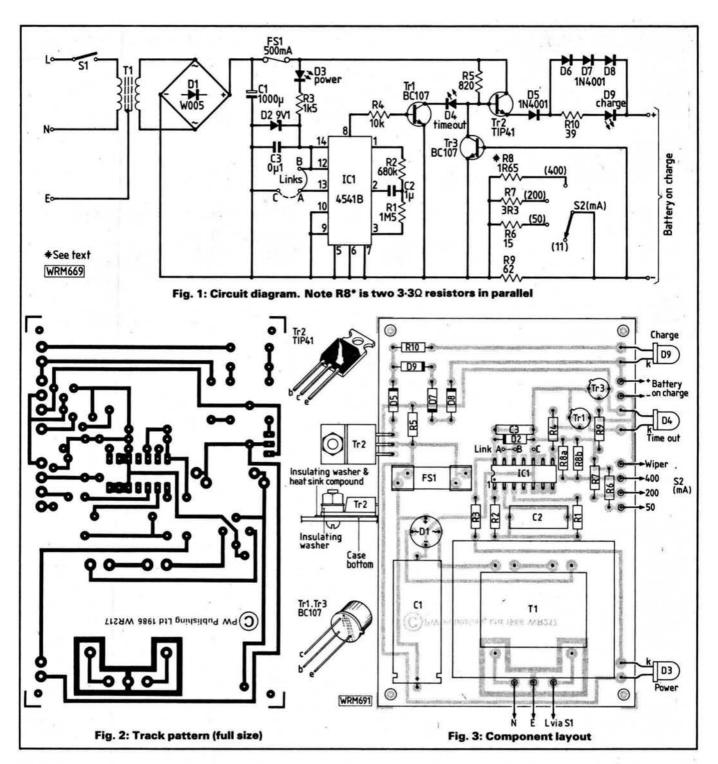
An integrated circuit timer cuts off the charging current 14 hours after switch on. In addition to the mains power indicator D3, there are two other l.e.d.s, one (D9) shows that charging current is flowing, and the other (D4) shows when the charging cycle is completed. Diode D9 is illuminated by the voltage dropped across D6, 7 and 8 giving approximately 2-1V as long as there is current flowing.

The programmable timer consists of a 16-stage binary counter and oscillator, IC1. Timing is achieved by counting a selected number of oscillator cycles. The oscillator's frequency is set by R2, R1 and C2.

The 16-stage counter is programmed by soldering a link between points A and B on the p.c.b. This connection will cause the counter to count 216, i.e.,

Practical Wireless, October 1986

65 536. This means that for 14 hours the oscillator has to run at 1.3Hz. This Interior of completed NiCad charger. For added safety a small strip of insulating material should be glued on



counting action starts at switch on. When the count is complete, 14 hours later, the output on IC1 pin 8 goes positive, switching on Tr1. At this point Tr1 diverts the base current from Tr2 through D4, to 0 volts, thus turning off the charge current and illuminating the TIME OUT l.e.d. The diode D5 prevents the l.e.d. D9 and the emitter of Tr2 being subjected to reverse voltage from the batteries when Tr2 turns off at the end of the charging cycle.

To enable a quick test of the timing cycle, remove the link between A and B and replace it with a link between A and C. This will cause the counter to give a count of 28, i.e., 256 before turning on Tr1. A time for this shorter count of 3½ minutes proves that approximately 14 hours would elapse for the full count of 216.

Practical Wireless, October 1986

Construction

The unit can be built into a suitable aluminium box which will serve as a heatsink for Tr2. The internal layout is not critical, with the exception of Tr2. This should be sited near the case side, so that the transistor can be mounted on the case wall. The p.c.b. must be mounted on four small pillars high enough to stop the component tails shorting out on the case. Transistor Tr2 being a plastics power device, needs only one hole to be drilled in the box, for its mounting. An insulating kit to suit a TIP41 device is necessary to keep the collector of Tr2 isolated from the metalwork of the case.

The p.c.b. layout is shown in Fig. 3. Installation of Veropins at A, B and C is recommended to make them more easily accessible. Veropins are also


used where the external wiring is connected to the p.c.b. As to fixing the cells under charge, single cell batteries can be held in battery holders with flying leads. They are available in several sizes capable of accommodating up to ten cells connected in series.

Testing

After carefully checking all the wiring and solder joints, connect a d.c. voltmeter across the output terminals of the charger and switch on the supply, a voltage of approximately 16 volts should be present irrespective of the position of S2. Check that the l.e.d. indicating the power is illuminated. Then switch off and remove the voltmeter.

Next connect an ammeter, set to a suitable range, across the output terminals of the charger and switch on. Check that the l.e.d. indicating charge current is illuminated. At this point you can check the output current of the charger against each position of S2. They should be 11, 50, 200 and 400mA respectively, although these may differ up to ±10 per cent due to meter and resistor tolerances. It should be noted that S2 must be a type having breakbefore-make contacts, this is necessary to avoid switching in two current ranges at once, thus bringing about a very high current which would damage the cells being charged. Connect several NiCads, if possible ten, in series with the ammeter and check that the current remains substantially the same as when measured with just the ammeter. This proves that the constant current feature of the circuit is working.

Switch off and check that the timer link is connected between points A and C. Connect the ammeter across the output terminals of the charger. Switch on and note the time. After approximately 31 minutes the TIME OUT indicator should light and the CHARGING indica-



Front panel of completed NiCad charger.

.8

tor should go out. If necessary the charging time may be adjusted by changing the value of R2 in proportion to the time required. Increasing the value of R2 gives a longer time.

Finally change the link wire from the A to C position to the A to B position. The charger is now ready to be put to work charging all your NiCads safely. Caution: This project has a mains voltage connection and every effort must

be made to insulate all live joints on the mains switch and primary of the transformer by means of sleeving. It is also recommended that the mains plug be fitted with a 2A fuse.

Resistors 0-25W 5% carbon film 150 **R6** 39Q **R10** 62Ω R9 1.5kΩ **R3** 10kΩ R4 680kΩ R2 1-5MΩ R1 0-6W 1% metal film 3.3Ω R7 2 3.3Ω R8* 1 820Ω R5

Capacitors Min polyester film

1000uF

0-1uF

1uF Electrolytic 25V

Semiconductors Dindes

| Diodes | | |
|------------------|------|--------|
| BZY88C9V1 | 1 | D2 |
| W005 | 1 | D1 |
| 1N4001 | 4 | D5,6,7 |
| Green | 1 | D4 |
| l.e.d. 0-2in | | |
| Red I.e.d. | 1 | D9 |
| 0-2in | | |
| Yellow | 1 | D3 |
| I.e.d. 0-2in | | |
| Transistors | | |
| BC107 | 2 | Tr1,3 |
| TIP41 | 1 | Tr2 |
| Integrated circu | iits | |
| 4541B | 1 | IC1 |

Miscellaneous

Aluminium box 76 x 114 x152mm (1); 12 (0-6V/0-6V) 6VA per secondary YJ52G* transformer (1); transistor mounting kit (1); 20mm 500mA fuse (1); 20mm p.c.b. mounting fuse clips (2); s.p.s.t. 250V toggle switch (1); single pole 4-way rotary switch

(break-before-make) (1) see text; pointer type knob (1); insulated terminal red (1); insulated terminal black (1) and plugs to suit; p.c.b.; stand-off pillars (4); Veropins; cable strain relief bush (1).

*Maplin number.



This project has been designed in accordance with UK practice and safety standards at the time of publication. Overseas readers contemplating construction must ensure that they make any modifications necessary to comply with their local and/or national regulations and conditions.

SWAP SPOT

Have 10GHz klystrons, 25mW output, 2 off. Would exchange for 2 legal CB handhelds, 2-channel PP3 battery type preferred. G4FFO. Tel: Cambridge 860150.

C3

C2

C1

Have marine handheld transceiver SS6000 with speaker/mic, NiCads, charger etc. Crystalled for coastguard use Ch. 0, 73, 10, 6, 67 and 16, with helical and 1/4 wave antenna. Would exchange for scanning receiver or Datong auto d.f. unit. Nigel G4PJJ. Tel: 0452 75542.

Have Electron computer plus Electron data recorder, as new. Also books and tapes. Would exchange for general coverage RX, FRG-7, R100 etc. Tel: 0703 898675.

Have Wayne-Kerr a.f. signal generator, type S121, 10Hz-120kHz. Would exchange for h.f. receiver with s.s.b. or good airband receiver.

Got a camera, want a receiver? Got a v.h.f. rig, want some h.f. gear to go with your new G-zero? In fact, have you got anything to trade radio-wise?

If so, why not advertise it FREE here. Send details, including what equipment you're looking for, to "SWAP SPOT", Practical Wireless, Enefco House, The Quay, Poole, Dorset BH15 1PP, for inclusion in the first evailable issues of the magazine.


letters; it must be not more than 40 words long including no items for sale—and one of the items MUST be radio re

The appropriate licence must be held by anyone installing or operating a radio transmitter

Jones, 12a London Road, Shenley Church End, Milton Keynes MK5

Have complete f.m. legal CB base station, Murphy CBH1500 rig, modulator Saturn base antenna, 7m coaxial cable, Bremi 3A p.s.u., s.w.r./power meter. Would exchange for Plus 4 printer or disc drive. Graham Johnson, 95a Coventry Road, Nuneaton, Warwicks CV10 7AA. Tel: 341368.

THE WORLD O



FOR ONLY £2.50

ELECTROMAIL-A BRAND NEW WAY TO BUY RS PRODUCTS. ECTROMAL

Over 12,000 products from a single source.

The quality range – proven by industry.

Excellent stock availability.

24 hour ordering.

688 page catalogue.

Write or phone today for your copy of the new Electromail catalogue.

It's an invaluable technical reference packed with photographs and detailed descriptions of the complete product range.

Send £2.50 or, if phoning, quote your Access/Visa number.

The Electromail service is only available to UK customers

Dept. 400, PO Box 33, Corby, Northants. NN17 9EL

TELEPHONE:

0536 204555 ≌



ORDER YOUR CATALOGUE

TODAY!

Batteries Cables and accessories

Conduit and trunking systems

Connectors

Control and switchgear

Drafting aids Emergency/safety lighting

Enclosures and accessories

Fasteners

Fuses & circuit breakers

Instruments

Integrated circuits

Optoelectronics/indicators

Power supplies

Printed circuit boards & fabrication

Relays, solenoids and sensors

Resistors and capacitors

Security & safety products

Semiconductors

Service aids

Soldering and desoldering

Speakers & microphones

Suppressors & filters

Switches

Technical books and videos

Timers, counters, controllers

Tools & production aids

Transformers and wound components Wiring accessories

Workshop equipment

E.R.P. Calculations and 50MHz Part 2

What use will this band be with the present restrictions imposed by the DTI? F. C. Judd concludes his look at 50MHz

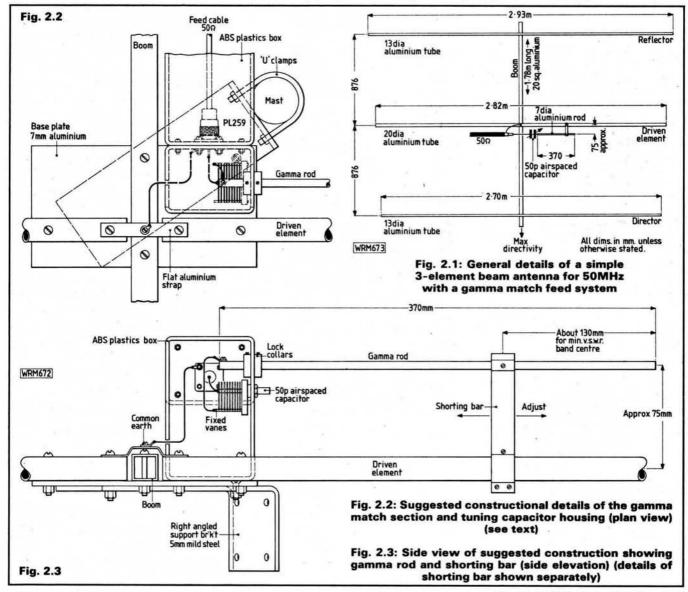
Even though it has been officially allocated to UK Class A licence holders, the answer from the DTI is in Amateur Radio Information Sheet No. 2 "At 50MHz on an experimental basis, 100 permits were issued to interested amateurs while the final allocation was being decided. Those experiments have shown some very interesting characteristics on sunspot activity, E and F layer reflections (and presumably refraction), temperature inversions and meteor scatter work."

I think that we should respectfully remind the DTI that radio amateurs were well aware of all this way back in 1946! At that time British TV signals were being picked up in the USA on 45MHz and signals from there were being heard in Europe on frequencies as high as 47MHz. Towards the end of 1946 and on mornings when conditions were favourable, American radio amateurs were transmitting on 50MHz towards Europe and listening for replies on 28MHz. There was no allocation for 50MHz at that time on this side of the Atlantic.

24 November 1946

A test transmission (50MHz) by W1HDQ, West Hartford, Conn. produced a reply by Denis Heightman G6DH of Clacton-on-Sea in Essex, "I'm hearing you on 50MHz" and the first "amateur" v.h.f. transmission across the Atlantic was confirmed. The following year, and with special permission from the licensing authority at that time (the Post Office), G6DH was the first British station to achieve a two-way transatlantic QSO on 50MHz. This was also confirmed by G5BY, near Plymouth, who joined the QSO shortly after. The list of 50MHz "DX" firsts goes on.

Shortly after noon on the same day two American stations made the first USA transcontinental QSO via the "F" region. In January 1947 KH6DD






Fig. 2.4: Photograph of the prototype 50MHz 3-element beam. The item beneath the antenna is a wind direction indicator

spanned the Pacific during a QSO with J9AAK Okinawa, extending the 50MHz DX record to 7400km. Eventually this was exceeded by W7ACS/KH6 to VK5KL, setting a new record of 8530km! It must be admitted that this was during a solar cycle peak period but here a reminder that our next one is on the way.

Propagation on 50MHz

No radio amateur band occupies a better place in the spectrum of frequency allocations than 50MHz from the point of view of variation in propagation modes. This band is uniquely placed between the h.f. "DX" bands and the higher v.h.f. region, normally considered as mainly for local working but with occasional "tropo" and possible propagation DX as a bonus. The 50MHz band allows much more than this. Consistent coverage over a range of 160km is the norm but tropospheric conditions alone can extend this by two or three times.

Sporadic-E (Es) offers DX in the region of 650 to 1950km and multihops may at times extend this to up to 4025km or more. Auroral propagation is quite common in the higher latitudes covering distances of 1600km or so and DX via the F region is possible during a solar cycle peak period (mentioned previously) over distances of well over a 3200km. Then there is F region "back scatter" and scatter from meteor trails making it possible to operate over distances of 970 to 1930km quite regularly, it would take a small book to cover in detail the various propagation modes possible on 50MHz, hence references to further information are included at the end of this article.

Antennas for 50MHz

One of the DTI regulations is that antennas for 50MHz must be horizontally polarised and at a height not exceeding 20m above ground. Portable operation is not allowed. Radiated power allowed is in terms of e.r.p., that is power radiated from the antenna Practical Wireless, October 1986

and which was dealt with in Part 1. Commercially made antennas are available, including 5-element beams with considerable forward gain. On the other hand there are transceivers available with enough r.f. power output to exceed the e.r.p. power restriction using only a single half-wave antenna. The r.f. power output of most, if not all, such transceivers is controllable.

With a maximum transmitter mean power of 100 watts (20dBW) available the antenna need be only a half-wave dipole (assuming s.s.b. transmission only). On the other hand a rotatable uni-directional antenna is desirable since this would reduce radiation toward Europe whilst allowing directivity over a 180° arc from 360° due North to due South. It is, of course, up to the operator to choose a combination consisting of a beam antenna with fairly high gain (an advantage during reception) and adjust transmitter power accordingly, or go for a simple low gain beam antenna plus sufficient transmitter power to attain the allowed e.r.p.

A Simple Three-Element Beam for 50MHz

The general details and dimensions are given in Fig. 2.1, the antenna consisting of a gamma matched dipole for a 50Ω feed plus a reflector and director. Maximum forward gain will be in the region of 7 to 8dBd and the horizontal radiation pattern as in Fig. 2.6. If desired the dipole alone can be used, as the gamma match will cater for a direct 50Ω feed.

This antenna uses relatively close spacing between elements (0·15λ). The active or driven element is made from 20mm diameter aluminium tube and the reflector and director from 13mm diameter tube. The boom is about 1.78m long and is of 20mm square aluminium tube. A photograph of the prototype is shown in Fig. 2.4 and suggested constructional details of the gamma match and feed point assembly are illustrated in Figs. 2.2 and 2.3. The tuning capacitor (50pF miniature airspaced) is housed in an ABS plastics box about $100 \times 62 \times 35$ mm with a lid to keep out water. Attached to the back of this is another plastics box with a cutaway in one end for entry of the

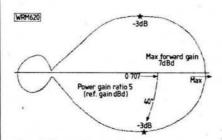


Fig. 2.6: Polar radiation pattern of the 3-element beam in horizontal mode




Fig. 2.5: Close up photograph of the gamma match assembly, capacitor housing and feed cable connection

 50Ω coaxial feed cable (preferably UR67 or similar) to a PL259 or BNC type socket mounted on the outside of the capacitor housing box. The object of the second box, mounted upside down and without the lid, is to prevent water getting onto the coaxial connector. A close-up of this assembly is shown in Fig. 2.5.

The only dimensions to adhere to are those of the three elements, the spacing between them and the gamma match rod. Construction of the capacitor housing may be varied to suit available materials but the gamma rod must be 370mm long.

"Shorting Bar" Details

Details of the "shorting bar" (gamma rod to driven element) are shown separately in Fig. 2.3. Again construction may be varied but the spacing between the gamma rod and the driven element should be approximately 75mm as indicated.

Element lengths are suitable for the band 50 to 50-5MHz and it remains only to adjust the gamma shorting bar together with the 50pF capacitor to obtain a v.s.w.r. of virtually 1:1 across the band.

As already mentioned, the driven element can be used by itself as a dipole or, it may be used with just the reflector. In either case, the gamma match will adjust v.s.w.r. for a 50Ω coaxial feed cable. Gain with a reflector only will be in the region of 3 to 4dBd.

References

VHF/UHF Manual by G. R. Jessop. Published by RSGB.

ARRL Antenna Handbook. Available from RSGB Books Dept.

The Beam Antenna Handbook by W. I. Orr W6SAI. Radio Publications Inc. USA.

The Radio Amateurs VHF Manual. ARRL. Available RSGB Books Dept.

Elaine Richards G4LFM looks at this month's special offer.

We managed to get our hands on the Scarab "Special Offer Package" about six weeks ago, which gave us the chance to see just what it was like. The "package" consisted of an MPTU 1 kit and a ready-built NITE 2.

The MPTU 1 Kit

The kit arrived through the post, well packaged and therefore undamaged. All the components were supplied inside the main case (A Verobox), which had been protected by polystyrene. The front and rear panels of the box come ready drilled and marked so the need for careful packing is most noticeable here.

When you purchase a kit, it usually doesn't stop there, it seems you always need one or two other bits before you can get going. Not with this kit, everything is supplied, including connecting wire, tinned wire for links and even some 22 s.w.g. solder—the only thing missing was the soldering iron! Other unexpected parts supplied with the kit were things like mains lead, retaining grommets and even sleeving to protect the exposed connections on the mains fuse and power switch.

All resistors were good quality, five per cent or better, the capacitors were also of good quality. To help with capacitors identification the components list identifies them as, for example, 0-022µF (223K).

The p.c.b. is made from high quality glassfibre, silk screen printed and lacquered. The hole sizes and spacing were all correct, but some leads did need dressing—not an arduous task.

It should be noted that all components supplied for the kits are identical to those used in the "ready-built" units. So, assuming you follow the instructions carefully, there is no reason that a home-built version shouldn't measure-up to the ready-built type.

Construction

The instructions supplied with the kit are very detailed, and each step is explained well enough for a beginner to be able to successfully build the project. One point to make here is that the unit is mains powered and so anyone not confident to work on such a kit should be very wary. Although, some help may be needed on the setting up side of the instructions, but what are radio clubs and other radio amateur



friends for? All construction details, notes and setting-up instructions are in an A5 size booklet, bound and stapled.

To unpack and check the components and p.c.b., then fit the resistors took one hour. The p.c.b. was completed in a total of two hours. These times are for an experienced constructor who had thoroughly read the instructions beforehand, so you can adjust that as necessary for each constructor.

Nothing untoward came to light when building the MPTU 1, all the instructions were easily followed and only a few components needed dressing. When it came to the interconnection wiring of the project, the instructions in the booklet are very precise-like none I've ever come across before. You are told the lead lengths you will need and the colour if it is important, there are also written location details and an interconnection diagram. Hence it would be very difficult to make a mistake unless the constructor was determined to do so, or very careless.

The front and rear panels of the case were given an extra coat of lacquer to protect the markings. Spectra lacquer appeared to cause no ill-effects and has been used with much success on many other home-brew projects.

If you do this, don't forget to allow plenty of drying time otherwise the fingermarks will be there forever, which spoils an otherwise good front panel.

Alignment

As the unit uses a phase locked loop system, the terminal unit alignment is very simple. It requires the adjustment of only one pre-set resistor to complete the receive alignment. For the transmit direction, it requires two pre-set resistors to be aligned to set the mark and space frequencies of the f.s.k. oscillator.

It is recommended that a frequency counter is used for the alignment, but an accurately aligned Toni Tuner could be used instead. This part of building the kit is very important, it's difficult to get people to talk to you if you are off frequency or using the wrong shift!

If you are not sure about setting up the kit, ask at your radio club if anyone can help. There is usually someone there who is a RTTY buff and willing to lend a hand. For best results the unit should be lined up within 10Hz.

Other checks can be done if you have a signal generator, like checking the mark and space l.e.d.s brilliance. If you have an oscilloscope you can check the output of the comparator for a square wave of equal mark to space ratio.



FOR THE PROFESSIONAL

WE STOCK AND DEMONSTRATE THE LATEST IN COMMUNICATION RECEIVERS

NRD 525 - ICR71 - FRG8800 - KENWOOD TR2000 - AIRBAND - MARINE. RECEIVERS + TRANSCEIVERS - VHF + UHF SCANNERS - HF TRANSCEIVERS

ARE COMMUNICATIONS, 6 ROYAL PARADE, HANGER LANE, EALING, LONDON W5A 1ET, ENGLAND **TELEPHONE: 01-997 4476**

ITE-2

RTTY FILTER/AMPLIFIER

NITE-2 RTTY filter/amplifier from SCARAB SYSTEMS is a must for anyone using popular no interface computer programs.

The NITE-2 provides the very much needed filtering and signal amplifications that these program only systems are unable to offer.

The NITE-2 features a switchable filter response that will enable you to enhance the most popular frequency shifts used, the filtered signal is then passed to an amplifier which boosts the signal to a comfortable level for the computer to operate at.

The NITE-2 is also suitable for use with any conventional terminal unit to provide that extra bit of performance.

The NITE-2 is available fully assembled and boxed at £34.95 + £1 P&P or as a basic kit, consisting of the pcb and all on-board components at £14.95 + 50p P&P.



The NITE-2 is available from .





39 Stafford Street, Gillingham, Kent ME7 5EN

Tel: (0634) 570441

MAIL ORDER CO. Langrex Supplies Ltd. Climax House, 159 Fallsbrook Road,

SPECIAL EXPRESS MAIL ORDER SERVICE

| 1000-00-00 | £p | EM81 | 2.50 | PL509 | 6.00 | 6AK5 | 5.99 | 6KD6 | 8.00 |
|------------|-------|----------------|---------|----------|-------|--------|------------|----------|-------|
| AZ31 | 2.75 | EM87 | 2.50 | PL519 | 6.00 | 6AL5 | 1.50 | 6L6G | 3.00 |
| CL33 | 4.00 | EN91 | 6.50 | PL802 | 6.00 | 6AM6 | 6.02 | 6L6GC | 5.75 |
| DY86/7 | 1.50 | EY51 | 2.75 | PY33 | 2.50 | 6AN5 | 4.75 | 6L7 | 2.50 |
| DY802 | 1.50 | EY86 | 1.75 | PY81 | 1.50 | 6AN8A | 3.50 | 6LQ6 | 7.50 |
| E88CC | 10.33 | EY88 | 1.75 | PY82 | 1.50 | 6AQ5 | 3.25 | 607 | 3.75 |
| E180F | 12.05 | EY500A | 3.00 | PY83 | 1.25 | 6AR5 | 25.00 | 6RHH8/6K | N8 |
| E810F | 35.48 | | | PY88 | 2.00 | 6AS6 | 8.66 | | 10.00 |
| EABC80 | 1.25 | EZ80 | 1.50 | PY500A | 4.00 | 6AS7G | 8.75 | 6SA7 | 3.00 |
| EB91 | 1.50 | EZ81 | 1.50 | PY800 | 1.50 | 6AT6 | 1.25 | 6SC7 | 2.75 |
| EBF80 | 1.50 | GY501 | 300 | PY801 | 1.50 | 6AU5GT | 5.00 | 6SJ7 | 3.25 |
| EBF89 | 1.50 | GZ32 | 4.00 | QQV02-6 | 38.00 | 6AU6 | 2.50 | 6SK7 | 3.50 |
| EC91 | 8.00 | GZ33 | 4.75 | QQV03-10 | | 6AW8A | 3.75 | 6SL7GT | 3.00 |
| ECC33 | 4.50 | GZ34 | 4.00 | QQV03-20 | | 687 | 3.25 | 6SN7GT | 3.00 |
| ECC35 | 4.50 | GZ37 | 4.75 | advos zo | 48.38 | 688 | 3.25 | 6SS7 | 2.75 |
| ECC81 | 1.75 | KT61 | 5.00 | QQV06-40 | | 6BA6 | 1.50 | 6SG7M | 2.50 |
| ECC82 | 1.75 | KT66 | 15.00 | 44400-40 | 46.00 | 6BA7 | 5.00 | 6U8A | 2.25 |
| ECC83 | 1.75 | | | QV03-12 | 6.80 | 68E6 | 1.50 | 6V6GT | 4.25 |
| ECC85 | 1.75 | KT77 GOI | | R18 | 3.00 | 6BH6 | 2.50 | 6X4 | 3.00 |
| ECC88 | 3.50 | KT88 LIO | N 20.00 | R19 | 9.24 | 6BJ6 | 2.25 | 6X5GT | 1.75 |
| ECC91 | 8.93 | N78 | 15.00 | SP41 | 6.00 | 6BN6 | 2.00 | 12AX7 | 1.75 |
| ECF80 | 1.50 | OA2 | 3.25 | SP61 | 4.00 | 6BQ7A | 3.50 | 12BA6 | 2.50 |
| ECH35 | 3.00 | OB2 | 4.35 | U19 | 13.75 | 6BR7 | 6.00 | 12BE6 | 2.50 |
| ECH42 | 3.50 | OC3 | 2.50 | U25 | 2.50 | 6BR8A | 3.50 | 12BY7A | 3.00 |
| ECH81 | 3.00 | OD3 | 2.50 | U26 | 2.50 | 6BS7 | 6.00 | 12E1 | 20.00 |
| ECL80 | 1.50 | PC86 | 2.50 | U37 | 12.00 | 68W6 | 6.00 | 12HG7 | 4.50 |
| ECL82 | 1.50 | PC88 | 2.50 | UABC80 | 1.25 | 6BW7 | 1.50 | 30FL1/2 | 1.38 |
| ECL83 | 3.00 | PC92 | 1.75 | UBF89 | 1.50 | 68Z6 | 2.75 | 30P4 | 2.50 |
| ECL86 | 1.75 | PC97 | 1.75 | UCH42 | 2.50 | 6C4 | 1.25 | 30P19 | 2.50 |
| EF37A | 5.00 | PC900 | 1.75 | UCH81 | 2.50 | 606 | 3.50 | 30PL13 | 1.80 |
| EF39 | 2.75 | PCF80 | 2.00 | UCL82 | 1.75 | 6CB6A | 2.50 | 30PL14 | 1.80 |
| EF41 | 3.50 | PCF82 | 1.50 | UCL83 | 2.75 | 6CD6GA | 5.00 | 572B | 55.00 |
| EF42 | 4.50 | PCF86 | 2.50 | UF89 | 2.00 | 6CL6 | 3.75 | 805 | 45.00 |
| EF50 | 2.50 | PCF801 | 2.50 | UL41 | 5.00 | 6CH6 | 13.00 | 807 | 3.75 |
| EF54 | 5.00 | PCF802 | 2.50 | UL84 | 1.75 | 6CW4 | 8.00 | 811A | 18.33 |
| EF55 | 3.50 | PCF805 | 1.70 | UY41 | 2.25 | 6D6 | 3.50 | 812A | 42.00 |
| EF80 | 1.75 | PCF808 | 1.70 | UY85 | 2.25 | 6DQ5 | 6.50 | 813 | 65.00 |
| EF86 | 3.50 | PCH200 | 3.00 | VR105/30 | 2.50 | 6DQ6B | 4.75 | 866A | 35.00 |
| EF91 | 2.95 | PCL82 | 2.00 | VR150/30 | 2.50 | 6EA8 | 3.00 | 872A | 20.00 |
| EF92 | 6.37 | PCL83 | 3.00 | Z759 | 25.00 | 6EH5 | 1.85 | 931A | 18.50 |
| EF183 | 2.00 | PCL84 | 2.00 | Z803U | 25.00 | 6F6 | 3.00 | 2050 | 7.50 |
| EF184 | 2.00 | PCL85 | 2.50 | 2D21 | 3.25 | 6Gk6 | 2.75 | 5763 | 4.50 |
| EH90 | 1.75 | PCL86 | 2.50 | 3B28 | 50.00 | 6H6 | 3.00 | 5814A | 4.00 |
| EL32 | 2.50 | PCL805 | 2.50 | 4CX250B | 58.00 | 6HS6 | 3.77 | 5842 | 12.00 |
| EL33 | 4.00 | PD500 | 6.00 | 5R4GY | 5.50 | 6J5 | 4.50 | 6080 | 14.00 |
| EL34 | 4.00 | PFL200 | 2.50 | | | | 8.93 | 6146A | 12.00 |
| EL36 | 2.50 | PL36 | 2.50 | 5U4G | 3.00 | 6.16 | 4.75 | 6146B | 12.00 |
| ELL80 | 19.00 | PL81 | 1.75 | 5V4G | 2.50 | 6.17 | 4.75 | 6550 | 8.00 |
| EL81 | 5.25 | PL82 | 1.50 | 5Y3GT | 2.50 | 6JB6A | 6.50 | 6883B | 12.50 |
| EL84 | 2.25 | PL83 | 2.50 | 5Z3 | 4.00 | 6JE6C | 7.50 | 6973 | 7.50 |
| EL86 | 2.75 | PL84 | 2.00 | 5Z4GT | 2.50 | 6JS6C | 6.00 | 7025 | 3.00 |
| EL91 | 7.39 | PL504 | 2.50 | 6/30L2 | 1.75 | 6K6GT | 2.75 | 7027A | 8.00 |
| EL95 | 2.00 | PL504 PL508 | 5.50 | 6AB7 | 3.00 | 6K7 | 3.00 | 7360 | 10.00 |
| EL360 | 8.50 | PL508 | 5.50 | 6AH6 | 5.00 | 6K8 | 3.00 | 7586 | 15.00 |
| | | | | | | | 311/2/07/1 | 7587 | 23.00 |

Open daily to cauers: Mon-rri 9 a.m.-gam.
Valves, Tubes and Transistors – Closed Saturday
Terms C.W.O. only, allow 7 days for delivery. Tel. 01-677 24247,
workulding Ouotations for any types not listed S.A.E.
Post and packing 50p per order

9

TEI.

QUARTZ CRYSTALS

QuartSLab MARKETING LTD

P.O. Box 19 Erith Kent DA8 1LH

Telephone: 01-318 4419 24Hr Ansafone: Dartford (0322) 330830 Telex: 8813271 GECOMS-G (Attention QUARTSLAB)

ALL PRICES ARE EX VAT PLEASE ADD 15% An SAE with all enquiries please

STOCK CRYSTALS

CRYSTALS FOR 2 METRES HC25 C2.15 FOR ONE CRYSTAL, E1.96 WHEN 2 OR MORE PURCHASED HC6 E2.15 FOR ONE CRYSTAL, E2.05 WHEN 2 OR MORE PURCHASED

IN STOCK S11, S20-S23

Full list available on request, please send SAE

MADE TO ORDER CRYSTALS

| FUNDAMENTAL | LS | OVERTONES | |
|--|------------------------------------|--|-----------------------|
| FREQUENCY RANGE 5 TO 50kHz 50 TO 150kHz 150 TO 500kHz | PRICE £21.00 £11.00 £7.80 | FREQUENCY RANGE 3rd OVT 21.00 TO 65.00MHz 5th OVT 60.00 TO 110.0MHz | PRICE £4.5 £5.1 |
| 160 TO 999kHz 1 TO 1.5MHz | £11.90 £10.75 | 5th OVT 110.00 TO 125.0MHz 7th OVT 125.00 TO 175.0MHz DELIVERY | £7.4 |
| 1.5 TO 2.0 MHz 2.0 TO 6.0MHz 6 TO 21MHz 21 TO 25MHz | £5.10 £4.75 £4.56 £6.50 | 2.0 TO 175.0MHz 2 to 3 w 5 TO 999.9kHz 6 to 8 week 1 TO 1.499MHz 3 to 4 week | CS. |

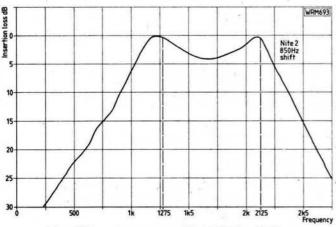
Unless otherwise requested fundamentals will be supplied for 30pf load capacitance and overnones for series resonant operation.

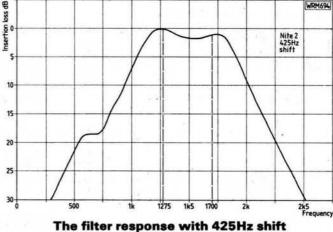
HOLDERS:—PELBASE SPECITY WHEN ORDERING—else HC25/U supplied for XTLS above 3MHz
HC13/U 8-200Mz HC6/U & HC33/U 170kHz-175MHz HC18/U & HC25/U

RC13/U 9-2004RE PROFES OF Application for 10 + units to same frequency/spec, or bulk DISCOUNTS, Price on application for 10 + units to same frequency/spec, or bulk DISCOUNTS, mixed frequencies. We supply FREE stalls for use in UK repeaters. COMMERCIAL CRYSTALS, available on fast delivery and at competitive prices. Please send for list stating interests. But the profession of the professi

TYSTALS SOCKETS HC25 £0.20 ea. HC6 £0.25 ea. MINIMUM ORDER CHARGE

) unless ordered with crystals. VS: Cash with order post inc. to UK & Ireland. Cheques & PO's to QSL LTD





The filter response with 850Hz shift

If all else fails and you find you really can't set the unit up, it can be returned to Scarab for checking and setting up. The charge for this service is £7.50, and that includes fault finding, component checking and/or replacement and return postage.

The NITE 2

The NITE 2 filter is provided with a small booklet which gives some background reasons for using a filter, a circuit description and construction

The constructional details in the booklet are rather sparse and aimed at the experienced constructor. Although, if you applied the same construction principles as described in the booklet for the MPTU 1, there should be no real problems. Also the NITE is 12V powered and not mains.

Once again the p.c.b. was good quality glassfibre with tinned track. We know this as, although the unit was ready-built when it arrived, we dismantled it to have a look! All the components were very good quality and the case matched the MPTU 1.

The mechanical construction of the filter was very simple, the p.c.b. was mounted using stick-on clips. This type of p.c.b. mounting makes fault finding (when and if necessary) and servicing much easier. All indicators, controls and sockets are mounted on the front and rear panels which are very well marked, like the MPTU 1. Once again they were given an extra coat of lacquer to further protect the marking. This was necessary in this case as the units have been transported between the home QTH and the office on numerous occasions for photography and the like-with no ill effects, too.

If you have an MPTU 1, there is a further option for housing the filter. It can be removed from the Verobox and mounted inside the MPTU 1 case. The instructions for this modification are included in the NITE 2 instruction booklet, and don't seem very difficult. The NITE 2 mounts inside the lid of the MPTU I and the filter shift switch replaces the original NRW/WIDE switch on the MPTU 1, this function is therefore lost when opting for this method.

WRM695 loss Nite 2 170Hz Inser 20

The filter response with 170Hz shift

Alignment

The alignment of the filter is very simple (although the ready-built version arrived aligned) but you do need a variable frequency audio oscillator and either an oscilloscope or an a.c. voltmeter.

Test Results

The response graph in Fig. 1 shows how useful the filter is. Each graph shows that the filter response is well controlled, with minimum passband ripple, and it has good out of band attenuation. The unit performed well providing useful gain and effective suppression of out of band noise, giving the terminal unit a good chance to resolve weak stations. All in all it seems like a very useful addition to just about any RTTY station. Most of all, to those who are using "terminal-less software".

On Air Testing

As mentioned previously, we got hold of the MPTU 1 and NITE 2 about six weeks ago. All the subsequent onair-tests were carried out on the h.f. bands as they are the most demanding for a RTTY terminal, i.e. high QRM, QSB and multi-path!

By using a change-over switch, the output of the Scarab terminal unit and the reference terminal unit were both connected to the computer, enabling some direct comparisons to be made. The MPTU 1 and NITE 2 fared very

well, equalling the filter terminal unit on all but the noisiest of signals, and most of those weren't worth the effort.

The first evening's operation resulted in RTTY contacts with C31ON in Andorra, IOGIA in Perugia and DL3IR in Passau. The station was also used successfully for AMTOR QSOs, in conjunction with an AMTOR Mk 2 board. This goes to show that the unit is suitable for 100 baud transmissions.

AMTOR

Since then the unit has been used extensively for the past few weeks for RTTY and AMTOR activity on all the h.f. bands-including DL1SQ on 10MHz-yes really 10MHz! A quick look at the RTTY column in On the Air this month will show how much work was done using the MPTU 1. We don't do much on the air unless its RTTY, AMTOR or c.w. at the home QTH.

The on-air test set-up comprises:

Antenna-halfwave dipole on all bands 3.5-28MHz

Rig-Icom IC-720A (modified for AMTOR)

AMTOR-AMTOR Mk2 board (home-brew)

Computer-Vic 20.

My thanks to Scarab Systems, 39 Stafford Street, Gillingham, Kent ME8 5EN, for the special offer package. You can find details and the coupon on page 35.



AERAD - Europe & Middle East Lists all airports and the VHF frequencies used RADIOTELETYPE PRESS BROADCASTS. A comprehensive book on the worlds Press Agencies inclutheir services, Frequencies and immes of transmission CLANDESTINE CONFIDENTIAL Rebel stations.

Two or more books Post & Packing FREE (UK and Eire only). Ask for our free catalogue of all books. Delivery normally from stock within 14 days.

INTERBOOKS, PWD15, Stanley, Perth PH1 4QQ, Scotland. Tel: (0738) 828575

FOR ALL AMATEUR AND PROFESSIONAL EQUIPMENT

WE STOCK AND DEMONSTRATE THE LATEST IN AMATEUR EQUIPMENT

NRD 525 - ICR71 - FRG8800 - KENWOOD TR2000 - AIRBAND - MARINE.
RECEIVERS + TRANSCEIVERS - VHF + UHF SCANNERS - HF TRANSCEIVERS

ARE COMMUNICATIONS, 38 BRIDGE ST, EARLESTOWN, NEWTON-LE-WILLOWS, MERSEYSIDE, WA12 9BA TELEPHONE: 09252 29881 Now open 6 days a week - Monday-Saturday - 10am-5pm.

RADIO & RTTY BOOKS MARITIME RADIO HANDBOOK Tune into the World's Shipping Twenty-four hours a day, 355 days a year the world's shipping are transmitting on shortwave. Listen in to hear what's going on. A great variety of information is transmitted from emergency distress calls to weather reports. The second edition of "Mantime Radio Handbook" (180 pages) is now available, which contains twice as much information as the first, it gives hundreds of stations transmitting between 4 and 26 MHz. It lists the regular transmissions or coastal stations giving to transmission, callsign, name of stations, country abbreviation, mode of transmission, type of transmission, that is service announcements, or navigation, frequencies and other information. This edition has an additional section giving a listing of transmissions country and station order, to assist the shortwave listener to tune into the station of his or her choice more easily. Prices (1125 + 55 post 8 packing in UK and Eirc. Overseas £1.10 se amail, £2.50 airmail. GUIDE TO UTILITY STATIONS 1996 Now lists 15,083 SW frequencies. Aero, CW, Fixed, Commercial, RTTY, FAX, etc. stations, plus callsigns and much more. The most comprehensive frequency book available. £15,00 + £1.45 pd.59 SCANNERS. A VHF/UHF Listener's Guide with frequency lists £15,00 + £1.45 pd.59 Parts 2 and 3 Parts 2 and 3 together RADIO BEACON HANDBOOK Worldwide listing of 8,500 Long and MW Beacons by callsign, frequency, station and £2.55 pd.59 £2.55 pd.59 pd.58



North London Communications



NEW! STANDARD C120 2m/5 Watt Handheld ONLY £229.50 inc. VAT (P&P £2,50)

SPECIFICATIONS:

Frequency Range RX/TX: 144-146MHz Current Drain:

£5.85 + 65p p&p ding full details or £11.85 + 65p p&p £5.25 + 60p p&p

TX Hi: 750mA @ 2.5 Watt 950mA @ 5.00 Watt

TX Lo: 350mA

Operation Voltage: 5.5V-16VDC

Transmitter:

RF Output: Hi: 5 Watt with CNB120 4 Watt with CNB111

Receiver:

Sensitivity: 0.158uV (20dB QS) Threshold Squelch Sensitivity: 0.1µV

Special Features

Squelch override button – Channel selection either **Rotary Switch or Keypad** – Signal Meter – 20 channel memory – 5 scanning functions – Porgrammable steps

ACCESSORIES

| | SOUNIES |
|-----------|--|
| CMP111 | Speaker/Microphone |
| CHP111 | Headset/Boom Mic with PTT£27.50 inc VAT |
| CWC120 | Plug in Trickle Charger CNB120 £9.50 inc VAT |
| C10/230-1 | Plug in Trickle Charger CNB111 |
| CSA111E | Desk Top Rapid Charger CNB120 + CNB111 £49.95 inc VAT |
| CAW120 | Mobile Adaptor |
| CAD111 | Charging Adaptor for Nicad Alone £8.50 inc VAT |
| CNB120 | Rechargeable Nicad - 5 Watt £47.50 inc VAT |
| CNB111 | Rechargeable Nicad – 4 Watt £37.50 inc VAT |
| CTD120 | Touch Tone Unit for use with Remote Control £20.00 inc VAT |
| CMB111 | Mobile Mount Clip |
| CLC120 | Carrying Case for C120 + CNB111 £7.00 inc VAT |
| CLC121 | Carrying Case for C120 + CNB120 |
| | |

211 WEST HENDON BROADWAY, LONDON NW9 7DE

TEL. 01-202 3638

TELEX 298765 UNIQUE G

(FORMERLY LEE ELECTRONICS)

400 EDGWARE ROAD, LONDON W2 TEL. 01-723 5521 TELEX 298765 UNIQUE G





Normally 24hr despatch but please allow 7 days for delivery

Mail Order + Retail
All prices are inclusive of VAT and are correct at time of going to press

Northern Agents: Joe Bell G4PMY Unit 3, Thomas St., Crewe Tel. 0270 582849

Getting Started... The Practical Way

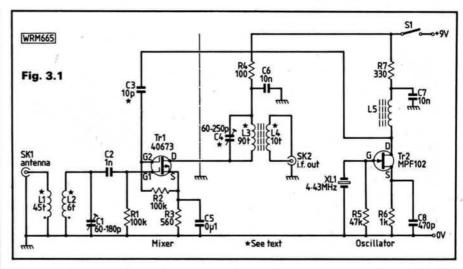
In Part 3 of this series Rob Mannion GM3XFD describes how to build a simple low-cost converter to enable you to listen to the 3.5MHz amateur band on a Medium Wave broadcast receiver.

The circuit diagram of the converter is shown in Fig. 3.1 and I claim no originality for it. There is nothing difficult about the circuit as it is a very basic "mixer" with a separate "crystal controlled oscillator". Both the mixer and oscillator transistors are cheap and by choosing a widely available quartz crystal the price of this item can also be kept low. The recommended crystal is normally employed in generating the 4-43MHz sub-carrier for colour television decoding. Of course, you might already have a suitable crystal removed from that "retired" colour TV which you have managed to collect.

Crystal Oscillator

First-time builders are strongly encouraged to build the converter using the crystal oscillator, as by so doing you will probably save much time and frustration. Aligning a variable frequency oscillator (v.f.o.) to produce the correct intermediate frequency (i.f.) output can be difficult, and the crystal oscillator shown will give the correct i.f. first time.

With this circuit and a 4.43MHz crystal the oscillator voltage injected into the mixer, via Tr1 gate 2, heterodynes with the incoming 3.8MHz sig-



nal to produce the i.f. signal.

Most modern superhet receivers have a fixed i.f. with the wanted transmissions being selected by adusting the local oscillator frequency in step with the tuning control. This keeps the i.f. constant, no matter what the frequency of the incoming signal.

However, we are going to fix the receiving end and tune the i.f.—in our case the car radio. Because of the conversion process the tuning of this combination will be inverted. Simply

stated, this means that with a 4-43MHz crystal you will have to tune the car radio to 930kHz to receive 3-5MHz and 630kHz to receive 3-8MHz. In other words, you will be tuning UP the 3-5MHz band by tuning the receiver DOWN the medium waveband! In practice, it will not be very noticeable and is a small price to pay for being able to take advantage of readily available crystals. Using a crystal lower in frequency than 3-5MHz would give conventional tuning but will probably cost

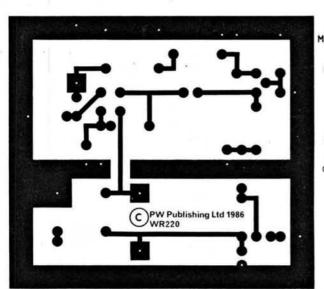
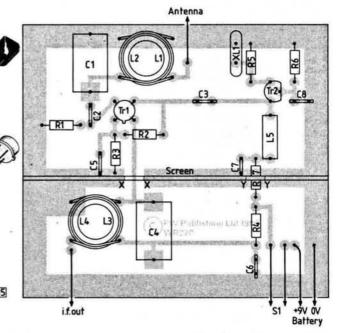


Fig. 3.2: Layout of p.c.b. with the components on the copper track side of the board



Practical Wireless, October 1986

a lot more and be more difficult to obtain.

The incoming 3.5MHz signal is tuned and transferred from the antenna by the coil and trimmer capacitor combination L1/L2/C1. By using your g.d.o. a coil may be wound and tuned for resonance on approximately 3.6MHz. A fully variable capacitor is not a necessity here as we will be covering a relatively narrow band of frequencies-L1/L2 being sufficient for this coverage. As a guide to winding the coil using a 12.5mm diameter former without a core, some 45 close wound turns in a single layer sufficed for L2 while L1 needs around 6 turns over L2 in the same direction. Virtually any wire from 22 to 34 s.w.g. can be used. The g.d.o. will allow you to experiment and resonate the coil to exactly the right frequency.

Do not wind L1 over L2 until resonance is approximately correct, as unwinding both coils can be a nuisance! To ensure that you can identify the antenna input end, solder the earthy end of L1 to the corresponding end of L2. It is good practice to adjust the coil so that resonance is obtained with the trimmer set to mid-range as this allows the circuit to be "peaked" after installation in its metal box.

Along with other mixing products, our wanted i.f. appears in the drain circuit of Tr2 where the combination of L3 and L4, being broadly resonant over the part of the medium waveband we are interested in, extracts the energy we are after.

With a local oscillator frequency of 4-43MHz giving an i.f. of 930 to 630kHz, L3 will require approximately 90 to 100 turns of 28 s.w.g. wire with a trimmer capacitor of 250pF. If you cannot find a 250pF trimmer in your box try soldering a "padder" capacitor across a smaller trimmer to make up 250pF—e.g. 68pF + 180pF = 248pF. Once resonance has been achieved, using the f.e.t. dipper, of course, L4 can be wound over L3. Six to ten turns should prove adequate to couple the i.f. into the coaxial feed to the car radio.

Reliable Starter

The local oscillator is a very reliable starter and works well with many crystals. It should be pointed out here that crystals often show a marked reluctance to work! Bearing in mind that they actually vibrate mechanically—in our case at around 4 430 000 times per second—to generate the r.f. energy it is not that surprising! This is something that you have to bear in mind, for no two crystals, even from the same batch, show the same output when used in an oscillator circuit. An old crystal, especially a surplus one, may well be a sticky job!

For this reason we must be prepared to vary the value of the coupling capacitor C3 to ensure that there is enough oscillator injection.

The 4-43MHz r.f. voltage appearing Practical Wireless, October 1986 at the drain of Tr2, when faced with the high impedance of L5, follows the easier path via C3 to the Gate 2 input of Tr1. L5 offers a very low resistance d.c. path for the 9V powering the oscillator.

To prevent possible feedback oscillation between the output of the mixer device and its input, a screen, made from a piece of unetched p.c.b. material 95 × 45mm with two small slots cut to clear the gap in the track at XX and R7 at YY, is soldered to the p.c.b., shielding L3/L4 from L1/L2. This feedback process is simple to understand, as you will almost certainly have met it before with public address amplifiers.

If the microphone is placed too close to the speakers, the familiar howlaround develops. This is caused by amplified sound from the speakers reentering the system via the microphone, so repeating the cycle. The rate or frequency of the howl is governed by many factors. Exactly the same process occurs in radio frequency circuits.

Sometimes feedback is necessary, as in r.f. or a.f. oscillators, and controlled feedback can be very useful—but often it isn't, and is very troublesome to cure. The screen greatly reduces the risk of this effect as the coils cannot "see" each other directly. The grounded copper board virtually eliminates any radiation from L3/L4 to the input.

Printed Circuit Board

The recommended p.c.b. technique is unusual but very straightforward. The track pattern is drawn with an etch-resist Dalo pen and, after the ink has dried, etched in a ferric chloride solution, made up exactly as per the manufacturer's instructions. A small plastics photographic developing dish is ideal for etching this board. Rocking the dish carefully in a "see-saw fashion over a pencil helps to speed up the etching process. After all of the unprotected copper has been removed by the ferric chloride the board can be washed in clean running water-but not in a glazed sink which will be permanently stained brown!

Instead of drilling the board the components will be soldered directly onto the copper pads. For many applications this is a useful aid for the inexperienced. It allows the circuit to be followed in a much easier fashion, and does not need accurate placing of

drill holes. In this instance it also helps to secure the copper laminate screen to the foil on the main board.

There are disadvantages in the system, but by taking precautions they can be minimised. Possibly the main problem could be caused by leverage of the components, lifting the thin foil with the heat of soldering. This does not happen with the leads passing through the holes in the board. However, by increasing the mounting area of copper and laying component leads as close to the copper as possible by pre-forming the ends this trouble is unlikely to occur.

Boxes

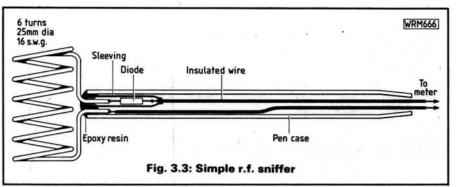
Various cases have been used, diecast aluminium boxes, such as the Eddystone ones, being a favourite. Small baking tins, tea caddies, etc., are all workable alternatives. I have also used copper-clad p.c.b. material to construct a small box in the past.

Switching on the unit, the local oscillator signal will be found, either on its fundamental frequency, or harmonics, on a short wave radio and the oscillator should be heard clearly as a loud rushing sound. As it produces an unmodulated carrier it should be easily identifiable. Once you have found it at nearly 8-9MHz, removing the power supply from the unit should prove the point. A dipper with the power off will detect the r.f. energy from the oscillator. Using the dipper in this way it becomes an absorption wavemeter.

Sniffer

Alternatively, you can construct a sniffer and keep it for further use in your tool box. A sniffer is simplicity itself. Take one length of stiff, insulated wire of, say, 12 to 16 s.w.g., and wind a large coil of about six turns around a broom handle. Leave about 100mm of wire at the ends of the coil and to one end solder a small diode. Solder a length of insulated wire to the other end of the diode to form one meter lead and cover the diode and its soldered joints with insulated sleeving. Another length of insulated wire soldered to the other end of the sniffing coil forms the other meter lead. The whole assembly is fitted into a discarded felt-tip pen case. (Fig. 3.3)

With the two leads connected to your multimeter you can use the sniffer as a wand to "sniff out" r.f. without



having to actually touch any part of the circuit.

Start with the meter on the 12V d.c. range and switch down ranges until a suitable reading is obtained. Radio frequency energy is picked up by the coil, rectified by the diode and indicated by the meter. The polarity of the diode is immaterial as you can easily swop the leads over at the meter. Placing the sniffer coil near the oscillator transistor and L5 will give some indication of the relative level of its output.

Tuning across the lower part of the medium waveband, the "bleeps and burps" of RTTY (radioteletype) signals on 3.5MHz should be heard. An antenna resonant at 3.5MHz is highly recommended to help with reception while minimising breakthrough from the many powerful broadcasting stations on m.w.

Using a non-magnetic screw-driver—try a filed-down plastics knitting needle—adjust C1 for maximum signal. After peaking the input in this fashion, do the same for C4. This is best done in the evening when there are far more transmissions to be heard. The converter has been found to have adequate sensitivity, but an add-on r.f. amplifier will help and one will be described later in the series.

Experiment

The separate b.f.o. works on the first i.f. (the medium waveband) and is coupled via the tobacco tin interface shown in Part 2 of this series. The dipper can also be used in this fashion by employing the m.w. coil. Carefully tune the dipper over the m.w. until a beat note is heard. This is produced by the heterodyne effect between the two signals. By experimenting it should be possible to find the best input frequency for the dipper. There will be a number of frequencies where a beat is heard and you should choose one where the b.f.o. or dipper does not obliterate the wanted signal. If the b.f.o. signal is too strong the car radio will respond by adjusting its sensitivity. This it does using its automatic



Resistors

| W 5% Carb | on Film | 7 |
|-----------|---------|------|
| 100Ω | 1 | R4 |
| 330Ω | 1 | R7 |
| 560Ω | 1 | R3 |
| 1kΩ | 1 | R6 |
| 47kΩ | 1 | R5 |
| 100kQ | 2 | R1.2 |

Capacitors

| Ceramic Plate | 9 | |
|---------------|---|---------------|
| 10pF | 1 | C3 (see text) |
| 470pF | 1 | C8 |
| 1nF | 1 | C2 |
| 10nF | 2 | C6,7 |
| 0-1µF | 1 | C5 |

Compression Trimmers

60-180pF 1 C1 100-250pF 1 C4 (see text)

Semiconductors

Transistors
MPF102 1 Tr2
40673 1 Tr1

Miscellaneous

4-43MHz crystal (see text); Printed circuit board (see text); RF. choke 1nH; Coil formers (2) (see text); Wire; Metal box (see text); Sockets (2); Toggle switch s.p.s.t.



gain control (a.g.c.), and in a well-designed radio is very effective.

To defeat the a.g.c. we have to tread carefully! For clarity of speech reproduction with s.s.b. a relatively strong b.f.o. signal is required, but remember the a.g.c. action! For this reason the input on medium wave will perhaps provide better results. As the converter provides some gain, the strong b.f.o. signal could result in the a.g.c. operating to our disadvantage.

Fun

Have fun building the unit, and hopefully you will be tempted to experiment and build others for different bands. The 4.43MHz crystal can be used to advantage on the 14MHz band

by using the third harmonic of the fundamental crystal frequency and producing a medium wave i.f. with its 13-29MHz output frequency. Here the oscillator is below the incoming wanted signal. The 21MHz band can be treated in the same fashion by using the fifth harmonic (22-15MHz). Again the oscillator is above the wanted signal frequency.

Once you have a little experience, and using your trusty dipper, you will be able to build oscillators giving coverage of whatever band you choose, with the i.f. of your choice.

In Part 4 we will discuss an add-on r.f. amplifier, frequency calibrators and modifying the older short wave broadcast receivers—start looking at the local jumble sales!

SWAP SPOT

Have Avo Mk8. Would exchange for Morse tutor, Datong or similar. Tel: 0483 223112. B624

Have Bolex H16 RXVS without instruction book, also Nizo Integral Ten 8mm sound cine, c/w editor, splicer, accessories, etc. Would exchange for Yaesu FT-290 or Standard C58 multimode, w.h.y.? Fred. Tel: 0673 843127.

Have BBC B computer, disc drive, 48K sideways RAM, speech chips, disc doctor, lots of mags, software and ROMs on disc and books. Would exchange for FRG-7700 or other receiver. Steven, 331 Loraine Walk, Newton Aycliffe, Co. Durham DL2 7NU. B675

Have Icom 260E 144MHz multimode. Would exchange for DG5 and TV502, both to suit TS-520S series or someone to fix my existing DG5. Tel: 0743 241191 between 0900 and 1800.

B693

Have Sony ICF-2001 RX, Leader dipmeter 1·5-250MHz, SEM auto h.f. pre-amp, FT-200 crystal filter, FT-101Z fan, all v.g.c. Would exchange for Heathkit RA-1 receiver. N. Cameron, 16 St. Mary's Cresent, Westport, Co. Mayo, Eire.

Have SX400 scanner (new). Would exchange for good video recorder or Yaesu FRG-9600 scanner RX. Tel: Aberystwyth 615446. B696

Have 10GHz wavemeter, professional micrometer type in WG16. Would exchange for 2 CB handhelds, 2-channel PP3 battery type preferred. G4FFO. Tel: Cambridge 860150.

Have Realistic DX302 receiver. Would exchange for Vega Selena or similar, or a small communications receiver. J. S. Wood, "Sylvania," Enzie, Buckie, Banffshire, Scotland AB5 2BN.

8714

Have Yaesu FT-207R handheld with pouch and two batteries, YM-24C speaker mic, NC-2 charger. Would exchange for 144MHz mobile. Cradley Heath 64745.

County Antrim

Lagen Valley ARS: Jim Jackson GI4TCS (Hillsborough 682474). Meets 2nd Mondays, 7.30pm in Rathvarna Teachers Centre, Antrim Road, Lisburn.

Avon

Bath & District ARC: L. Lear G3FIH (Bath 837539). Meets alternate Wednesdays, -7.45pm in the Englishcombe Inn, Englishcombe Lane, Bath. Next meetings Sept 17 & Oct 1. Bristol ARC: D. Gully G4YOC (Bitton 4116). Meets Tuesdays, 7.30pm in the YMCA, 6

Park Road, Kingswood, Bristol.

City of Bristol RSGB Group: Colin Hollister G4SQQ (Bristol 508451). Meets 4th Mondays, 7.30pm in the small lecture theatre,

Queens Buildings, UoB, Clifton.

North Bristol ARC: Alan Booth G4YQQ (Bristol 690404). Meets Fridays, 7pm in the Self-Help Enterprise Centre, 7 Braemar Crescent, Northville. Sept 12-Bring and Buy; 19th-Talk and Films on GWR by Ron Gardner; 26th-QSL Card Display; Oct 3 —Microwave Modules.

Bristol (Shirehampton) ARC: Ron Ford G4GTD (Bristol 770504). Meets Fridays, 7.30pm in Twyford House, Lower High Street,

Shirehampton.

South Bristol ARC: Len Baker G4RZY (Whitchurch 834282). Meets Wednesdays, 7.30pm in Whitchurch Folkhouse, East Dundry Road, Whitchurch. Sept 17-Computer Bring & Buy and Activity Evening; 24th-Preparations for the Bristol Rally; Oct 8-Packet Radio Activity Evening.

Bedfordshire

Bedford & District ARC: Chris Lenn G4VHF (Bedford 751763). Meets 1st and 3rd Thursdays, 8pm in the Allens Club, Hurst Grove, Queens Park, Bedford.

Dunstable Down RC: Philip Morris G6EES (Dunstable 607623). Meets Fridays, 8pm in Room 3, Chews House, 77 High Street South, Dunstable. Sept 21—National AR Car Boot Sale.

Buckinghamshire

Chesham & District ARS: John Alldridge G4UXA, 95 Rose Drive, Chesham. Meets Wednesdays, 8pm at Bury Farm, Pednor Road, Chesham.

Milton Keynes & District ARS: Dave White G3ZPA (Milton Keynes 501310). Meets 2nd Mondays, 7.30pm in the Meeting Place, Hodge Lea, North Milton Keynes. Oct 13-AGM.

Cambridgeshire

Cambridge & District ARC: Brian Davy G4TRO (Cambridge 353664). Meets Fridays, 7.30pm in the Visual Aids Room, Coleridge CC, Radegund Road, Cambridge. Sept 12—Medical Electronics by G6KND; 13th—Club Demo station at Coleridge CC; 19th—Informal; 26th—Maritime Mobile in a Narrow Boat by G8VCN; 27th—Club Demo Station at County Scout Rally; Oct 3-Informal; 10th-Junk Sale.

Greater Peterborough ARC: Frank Brisley G4NRJ (Peterborough 231848). Meets 4th Thursdays, 7.30pm in Southfields Junior School, Stanground, Peterborough. Sept 25-Space Shuttle Video.

Central

Falkirk & District ARC: Brian Waddell GM4XQJ (Falkirk 31258). Meets 1st and 3rd Wednesdays, 7.30pm in the Grange Centre, Redding Road, Brightons-by-Falkirk.

Practical Wireless, October 1986

CLUB SECRETARIES. PLEASE NOTE

Future editions of Club News will be compiled in our Poole Editorial offices. Please send details of forthcoming events to Elaine Richards G4LFM, Practical Wireless, Enefco House, The Quay, Poole, Dorset BH15 1PP. (Please mark "Club News").

Our thanks go to Eric Dowdes-well G4AR for his help in launching and developing the Club News feature over recent years.



Cheshire

South Cheshire ARS: Chris Wiseman G1PUV (Kidsgrove 73185). Meets 2nd and 4th Mondays, 8pm in the Crewe LMR Sports Club, Goddard Street, Crewe. Oct 13-AGM. Chester & District ARS: Dave Hicks G6IFA (Ches-

ter 336639). Meets 2nd, 3rd, 4th and 5th Tuesdays, 8pm in the Chester RUFC, Hare Lane, Vicars Cross, Chester. Sept 16 -Satellite Comms Video and Packet Radio by Ian Wade; 23rd-How an IBA Local Radio Station Works by Julie Hallam of Marcher Sound; 30th—Visit by Lowe Electronics.

Warrington ARC: Paul Forster GOCBN (Warrington 814005). Meets Tuesdays, 7.30pm in the Grappenhall CC, Bellhouse Lane, Warrington. Sept 16—Home-brew Test Equipment by GOCNH.

Conwy Valley ARC: J. N. Wright GW4KGI (Abergele 823674). Meets 2nd and 4th Thursdays, 8pm in the Green Lawns Hotel, Bay View Road, Colwyn Bay. Sept 11-A Club

Rhyl & District ARC: Melfyn Allington GW1AKT (Nantglyn 469). Meets 1st and 3rd Mondays, 7.30pm in the Mona Hotel, Market Street, Rhyl. Sept 15-Programme Planning; Oct 6-Activity Night.

Cornwall

Cornish RAC: Tony Bevington G4ZUI (Stithians 860572). Meets 1st Thursdays, 7.30pm in the Church Hall, Treleigh. Computer Section meets following Mondays and Constructors Workshop on 3rd Mondays.

Cumbria

Carlisle & District ARS: Tony Leach G4WOQ (Scotby 500). Meets 1st and 2nd Mondays, 7.30pm in Upperby Parish Hall, Upperby Road, Carlisle.

Eden Valley RS: Alison Telford G4XPO, 2 Station Road, Culgaith, Penrith. Meets 3rd Thursdays, 7.30pm in the Ulswater Centre, Penrith. Sept 18—Simple Receivers by G4AFU. South Lakeland ARS: Dave Warburton G6LKB (Barrow-in-Furness 54982). Meets 1st and 3rd

Thursdays, 8pm in the Norweb S&SC, Ormsgill Hotel, Barrow-in-Furness. Oct 2 -AGM.

Westmorland RS: Gordon Chapman G1IIE, 61 Rusland Park, Kendal. Meets 2nd Tuesdays, 8pm in the Strickland Arms, Sizergh, nr Kendal.

Derbyshire

Bolsover ARS: David Fleetwood G1GNC (Chesterfield 824061). Meets Wednesdays, 7.30pm in the Black Bull, Bolsover.

Buxton ARS: Tony Briggs G8YHZ (Buxton 6800). Meets alternate Wednesdays, 8pm in the Haddon Hall Hotel, London Road, Buxton and the High Peak College of FE, Harpur Hill, Buxton. Sept 17-Hadden Hall; Oct 1 —High Peak College.

Derby & District ARS: Jack Anthony G3KQF (Derby 772361). Meets Wednesdays, 7.30pm at 119 Green Lane, Derby.

Glossop & District RG: Geoff Sims G4GNQ, 85 Surrey Street, Glossop. Meets last Thursdays, 8pm in the Nags Head, Charlestown Road, Glossop. Sept 25-Visit by Lowe Electronics.

Nunsfield House CA ARG: John Robson G4PZY (Derby 767994). Meets Fridays, 7.45pm in Room 7, Nunsfield House, Boulton Lane, Alvaston.

Tor ARA: Clive W. Rawlings G1SDY (Matlock 3503). Meets alternative Tuesdays, 7.30pm at the Jackson Tor House, Matlock. Sept 16-Secret War by G4MHB: 30th-Clandestine Radio by G3BA.

Devon

Axe Vale ARC: Bob Newland G3VW (Lyme Regis 5282). Meets 1st Fridays, 7.30pm in the Cavalier Inn, West Street, Axminster. Oct 3-AGM.

Exmouth ARC: Hugh Edwards G4RUT (Exmouth 273157). Meets alternate Wednesdays, 7.30pm in the 6th Exmouth Scout Hut, Marpool Hill, Exmouth. Sept 24-Relays in Amateur Radio by G3GC; Oct 8-Visit to Royal Observer Corps.

Plymouth Polytechnic ARS: D. C. Derham, Students Union, Plymouth Polytechnic, Drake Circus, Plymouth. Meets Wednesday afternoons in the Science Block, top floor. Oct 26-DF Hunt, 10am at Students Union.

Torbay ARS: Brian Wall G1EUA (Teignmouth 78554). Meets alternate Thursdays and Fridays plus last Saturdays, 7.30pm in the ECCSC, Ringslade Road, Highweek, Newton Abbot. Sept 20-Film Show.

Dorset

Flight Refuelling ARS: Ashley Hulme (Bournemouth 872503). Meets Sundays, 7.30pm at the FR S&SC, Merley, Wimborne. Sept 28-Pairs of Stars by Colin Pither.

Plessey Christchurch ARC: C. E. Compton, K Block, Plessey Christchurch, Grange Road, Christchurch. Meets 1st Thursdays, 7pm at Plessey, Christchurch.

Poole RAS: Phil Dykes G4XYX, 68 Egmont Road, Poole. Meets last Fridays, 7.30pm in Commander House, Constitution Hill Road, Poole. Sept 26—Amateur Radio in Australia.

County Down

Mid-Ulster ARC: Sam White (Craigavon 22855). Meets 2nd Sundays, 3pm in the Guide Hall, Castle Hill, Gilford.

Dumfries & Galloway

Maxwelltown ARC: Trig Rodgers GM4NNC, 5
Elder Avenue, Lincluden, Dumfries. Meets 1st
and 3rd Wednesdays, 8pm in the Tam
O'Shanter Inn, Dumfries. Sept 17—Final
Arrangements for GB800; 20–28th
—GB800 for Dumfries Octocentenary;
Oct 1—Committee Meeting and Social;
Oct 15—AGM.

Dyfed

Aberporth RAC: Frank Thomas GW6RDR (Cardigan 87274). Meets Thursdays, 7pm in Building 17, Royal Aircraft Establishment, Aberporth.

Carmarthen ARS: A. F. Dowling GW3GUE (Carmarthen 883460). Meets 2nd and 4th Fridays, 7.30pm in the Carmarthen Boat Club, The Quay, Carmarthen.

Pembrokeshire RS: Paul Delaney, Rosedale, Studdolph, Steynton, Milford Haven, Dyfed SA73 3UN. Meets Thursdays in the FE Centre, Tower Hill. Haverfordwest.

Essex

Braintree & District ARS: Dave Willicombe G0DEC (Braintree 45058). Meets 1st and 3rd Mondays, 7.30pm in the Braintree CC, Victoria Street, Braintree. Sept 15—Arrow Electronics G3LST; Oct 6—Consumer and Public Protection.

Havering & District RC: D. St J. Gray G0B0I (Hornchurch 41532). Meets Wednesdays, 8pm in Fairkytes, Billet Lane, Hornchurch. Sept 17—Informal; 24th—Radio Communication by The Editor.

Loughton & District ARS: Dave Thorpe G4FKI, 44 Townfield Road, Flitwick. Meets alternate Fridays, 7pm in Loughton Hall, Rectory Lane, Loughton.

Stanford-le-Hope & District ARC: J. Allan G4LTH, 13 Vincent Close, Corringham, Stanford-le-Hope. Meets Mondays, 8pm in St Joseph's Parish Rooms, Scratton Road, S-I-H.

Fife

Dunfermline RS: Donald Ingram GM10IN (Inverkeithing 414283). Meets Thursdays, 7.30pm at Outh Wireless Station, Knockhill. Lifts from Dunfermline can be arranged.

Glenrothes & District ARC: Anne Edmondson GM4TCW (Glenrothes 744449). Meets Wednesdays and 3rd Sundays, 7.30pm in Provosts Land, Leslie.

Glamorgan

Barry College of FE RS: John Cooper GW0ACH (Wick 710). Meets Thursdays, 7.30pm in the Annex, Weycoch Cross, Barry.

Bridgend & District ARC: Trevor Morgan GW4SML, 4 Rhiw Tremaen, Brackla, Bridgend. Meets 1st and 3rd Fridays, 7.30pm in the YMCA, Angel Street, Bridgend.

Rhondda ARS: John Howells GW4BUZ (Tony-pandy 432542). Meets Thursdays, 7.30pm in the NUM Club, Tonypandy. Sept 18—Worked All USA Counties Award by GW3CDH; Oct 16—SWR and All That by John Case.

Gloucestershire

Cheltenham ARA: Tim Kirby G4VXE (Cheltenham 36723). Meets 1st and 3rd Fridays, 7.30pm in the Stanton Room, Charlton Kings Library, Cheltenham.

Cirencester & District ARC: G. R. Hayter GOAZD (Cirencester 5015). Meets alternate Thursdays, 8pm in the Phoenix Centre, Cirencester. Next meetings are Sept 11; 25; Oct 9.

Stroud ARS: P. R. Gainey GODZM, Prencott, Harley Wood, Nailsworth, Stroud. Meets in Nelson School, Stratford Lodge, Stroud. Next meetings Sept 17; Oct 1.

Greater Manchester

South Manchester RC: D. Barber (061-873 0395). Meets Mondays and Fridays, 8pm in the Sale Moor CC, Norris Road, Sale. Sept 12—TV Sound on OBs by G4MYB; 19th—Using and Abusing 4CX250Bs by G4FRX; 26th—Junk Sale; Oct 3—Video Lecture by WOORE; 10th—Six Metre Update 2 by G4HON.

Stockport RS: Mel Betts G4FFW (061-224 7880). Meets 2nd and 4th Wednesdays, 8pm in the Magnet Inn, Wellington Road, Stockport. Sept 17—Natter Night; 24—Frequency Meters by G8CZW; Oct 8—Logic Circuitry by G8OHM.

Trafford ARC: Graham Chadwick Oldfield (061-748 9804). Meets Thursdays, 7.30pm in the Stretford & Urmston Sea Cadets HQ, Bradshaw Lane, Stretford.

Gwent

Abergavenny & Nevill Hall ARC: J. B. Davies GW4XQH (Abergavenny 4655). Meets Thursdays, 7.30pm in Pen-Y-Fal Hospital, above Male Ward 2. Sept 16—Visit to Satellite Earth Station at Madley.

Gwynedd

Holyhead & District ARS: Mrs B. Anziani, 12 Beach Close, Morawelon, Holyhead. Meets alternate Sundays, 7.30pm in the Forresters Arms, Kingsland Road, Holyhead.

Merion ARS: Brian Viney GW4KDP, 10 Heol Meirion, Barmouth. Meets 1st Thursdays, 7.30pm in the Dolserau Hall Hotel, Dolgellau. Oct 2—Japanese Morse.

Hampshire

Andover RAC: Mike Adams 60AM0 (Andover 51593). Meets 1st and 3rd Wednesdays, 8pm in the Wolversdene Club, Love Lane, Andover. Sept 21—Club Barbecue; Oct 1—A Night of Conversation.

Basingstoke ARC: Dave Burleigh G4WIZ (Tadley 5185). Meets 1st Mondays, 7.30pm in the Forest Rings CC, Sycamore Way, Winklebury, Basingstoke. Sept 13—Bishops Chandler School Fete Demo station; Oct 6—AGM.

Binstead ARS: A. F. Knight G4RTT (IOW 295951). Meets Wednesdays, 7.30pm in the 1st Ryde/1st Binstead Scout HQ, Binstead.

Fareham & District ARC: Alan Chester (Fareham 288139). Meets Wednesdays, 7.30pm in the Porchester CC, Westlands Grove, Porchester. Sept 17—Natter Nite; 24th—Home-brewing the legal limit on 144MHz by G4XZL; Oct 1—Natter Nite; 8th—Packet Radio by G4JCO.

Farnborough & District RS: Peter Taylor G4MBZ, 12 Dunbar Road, Paddock Hill, Frimley, Camberley. Meets 2nd and 4th Wednesdays, 7.30pm in the Railway Enthusiasts Club, Access Road, Hawley Lane, Farnborough. Horndean & District ARC: Dan Bernard G4RLE, 36 Guildford Road, Fratton, Portsmouth. Meets 1st Thursdays, 8pm in Marchiston Hall, London Road, Horndean. Oct 2—AGM.

Itchen Valley RC: M. E. Cheeseman G1IPQ (Southampton 736783). Meets alternate Fridays, 7.30pm in The Scout Hut, Brickfield Lane, Chandler's Ford, Eastleigh. Sept 12—Propagation by G3LTP; 26th—QRP by G4BUE; Oct 10—The repeater Group by Dave Chater-Lea.

Three Counties ARC: Keith Tupman G0BTU (Petersfield 66489). Meets alternate Wednesdays, 8pm in The Railway Hotel, Liphook. Sept 17—Amateur Television by G8LES; Oct 1—HF Antennas and Feeders by G5RV.

Winchester ARC: Gordon Crittell G4ZNO (Southampton 772191). Meets 3rd Saturdays, 7.30pm in The Log Cabin, Stockbridge Road, Winchester. Sept 19—Talk by McKnight Crystals.

Hereford & Worcester

Bromsgrove ARS: Alan Kelly G4LVK (021-455 2088). Meets 2nd and 4th Tuesdays, 8pm in the Aston Field WMC, Stoke Road, Bromsgrove.

Bromsgrove & District ARC: Norman Westwood G4NYH (Bromsgrove 73847). Meets 2nd and 4th Fridays, 8pm in The Avoncraft Art Centre, Bromsgrove. Morse classes Thursdays, 7–9pm. Sept 12—Junk Sale; Oct 10—Marine Radio by Mic McConville. Droitwich ARC: Gordon Taylor G4HFP (Stourporton-Severn 3818). Meets 2nd Mondays, 8pm in the Club Shack, 17 Ombersley Street West and 4th Mondays, 8pm in the Scout HQ, Union Lane, Droitwich.

Hereford ARS: F. E. G. Cox, 35 Thompson Place, Hereford. Meets 1st and 3rd Fridays, 8pm in the County Council CD HQ, Gaol Street, Hereford. Oct 3—Antenna Radiation Patterns by G3PGQ.

Kidderminster & District ARS: Tony Hartland G8W0X (Kidderminster 751584). Meets 1st and 3rd Tuesdays, 8pm in the Harrier FC, Hoo Road, Kidderminster. Sept 16—VHF Propagation by G8BKL; 30th—An Evening with G3PGQ.

Vale of Evesham RAC: M. J. Butler G4UXC, 16 Clevedon Green, South Littleton, Evesham. Meets 1st Thursdays in the Round of Gras, Badsey and 3rd Thursdays at The Anchor.

Hertfordshire

Borehamwood & Elstree ARS: Tony G0DDJ (01-207 3809). Meets 2nd Mondays, 7.30pm in The Organ Hall Club, Bairstow Close, off Theobald Street, Borehamwood.

Cheshunt & District ARC: John Watkins G4VMR (Dane End 250). Meets Wednesdays, 8pm in the Church Room, Church Lane, Wormley. Harpenden ARC: Peter Simons G1BJC (Harpenden 2455). Meets 2nd and 4th Tuesdays, 8pm in The Silver Cup, St Albans Road, Harpenden. Sept 23—Natter Night.

Welwyn Hatfield ARC: Dave Fairbanks G0All (Welwyn Garden 326138). Meets 1st and 3rd Mondays, 8pm in Knightsfield Scout HQ, Welwyn Garden City. Sept 15—Special Event Station Analysis and Informal Night; Oct 6—The Work of the RSGB by G4FRX.

Humberside

Grimsby ARS: George Smith G4EBK (Grimsby 887720). Meets Thursdays, 7pm in the Cromwell SC, Cromwell Road, Grimsby. Sept 18—Weather satellites by G4KAL; 26/28th—Hobbies For All; Oct 2—AGM and Awards Night.

Hornsea ARC: Richard Gutteridge G4YTV (Skirlaugh 62498). Meets Wednesdays, 7.30pm in The Mill, Mill House, Atwick Road, Hornsea. Oct 19—ELOHEX 86.

Hull & District RS: David Potter GODMP, 102 Normandy Avenue, Beverley. Meets Fridays, 8pm in the West Park RC, Walton Street, Hull. Oct 10 and 17—No meeting.

Biggin Hill ARC: Bob Senft GOAMP (Downe 57848). Meets 3rd Tuesdays, 7.30pm in Downe Village Hall, High Street, Downe. Sept 16-The Work of the RIS.

Bredhurst R&TS: Kelvin Fay GOAMZ (Medway 376991). Meets Thursdays, 8.15pm in Parkwood CC, Parkwood Green, Rainham. Sept 11-Construction/Natter Night; 25th—Construction/Natter Night.

Cray Valley RS: B. Rowe G4WYG, 19 Maderia Park, Tunbridge Wells. Meets 2nd and 3rd Thursdays in The Christchurch Hall,

Darenth Valley RS: L. F. W. Thomas (Swanley 63368). Meets last Wednesdays, 8pm in the Crockenhill Village Hall, Swanley. Sept 24-Talk by Editor and Staff of HRT; Oct 8-Disposal Sale.

Edenbridge ARS: J. Grevatt (East Grinstead 24748). Meets 2nd Wednesdays in the Scout Hut, High Street, Edenbridge. Oct 8-AGM and Judging the Construction Contest.

Hilderstone RS: Annette Penfold GOBEX (Canterbury 812723). Meets Fridays, 7.30pm in the Hilderstone AEC, St Peters, Broadstairs. S.E. Kent YMCA ARC: John Dobson (Dover 211638). Meets Wednesdays, 7.45pm in the Dover YMCA, Godwynehurst, Leyburne Road, Dover. Sept 17—Natter Nite; 24th-Scarab; Oct 1-Natter Nite; 8th—Fire Service Communications.

Maidstone ARS: Peter Pickering G30RP (Maidstone 29462). Meets Fridays, 7.30pm in the YMCA Sports Centre, Melrose Close, Cripple Street, Maidstone. Oct 3-Mobile Rally Briefing; 10th-Natter Nite and RAE.

Lancashire

Bury RS: Miss C. J. Ashworth G1PKO (061-764 5018). Meets Tuesdays, 8pm in the Mosses Y&CC, Cecil Street, Bury. Oct 14 -Construction Competition.

Fylde ARS: H. Fenton G8GG (Lytham St Annes 725717). Meets 1st and 3rd Tuesdays, 7.30pm in the Kite Club, Blackpool Airport. Sept 16-Informal Meeting with Morse Class.

East Lancs ARC: Stuart Westall G6LXU (Accrington 887385). Meets 1st and last Tuesdays, 7.30pm in the Conservative Club, Cliffe Street, Rushton.

Rossendale RC: Bernard Murray G4VVK (Rossendale 229026). Meets Wednesdays, 8pm in the Huntsman, Loveclough, on the A56. Wigan & District ARC: Jim Cooke G6YTB (Wigan 214969). Meets Wednesdays, 7.30pm in St Judes Club, Poolstock Lane, Wigan. Wigan-Douglas Valley ARS: Dave Snape G4GWG (Wigan 211397). Meets 1st and 3rd Thursdays, 8pm at 30 Culcross Avenue, Highfield, Wigan. Sept 18-Joddrell Bank

Visit; Oct 2-Club Hot Pot.

Lincolnshire

Bourne Amateur Radio Society: A. T. Johnson G4RQK (078 087 326). Meets 1st and 3rd Tuesdays in Edenham Village Hall, Edenham, Bourne.

Lincoln SW Club: Pam Rose G4STO, c/o Club Address. Meets 3rd Wednesdays, 8pm in The City Engineers Club, Central Depot, Waterside South, Lincoln.

Louth & District ARC: Frank Smith G1IZB (Marshchapel 595). Meets 1st and 3rd Wednesdays, 8pm in the Charterhouse Club, Manby, Near Louth.

Sleaford & District ARC: Dave Beilby G2HHK (Sleaford 304454). Meets 3rd Sundays, 7.45pm in Hale Magna Village Hall, Great Magna. Sept 21-Talk by G4EFO of Microwave Modules.

Practical Wireless, October 1986

London

Acton, Brentford & Chiswick ARC: W. G. Dyer G3GEH, 188 Gunnersbury Avenue, Acton, London. Meets 3rd Tuesdays, 7.30pm in the Chiswick Town Hall, High Road, Chiswick, London W4. Sept 16—Home Construc-

tion Techniques by G4GD.
Ealing & District ARS: Anton Berg G4SCR (01-997
1416). Meets Tuesdays, 7.30pm in Northfields CC, 71a Northcroft Road, London W13. Shack now refurbished, antennas overhauled and a new RTTY set up ready for members and visitors.

Grafton RS: John Kaine G4RPK (01-267 1000). Meets 2nd and 4th Fridays, 8pm in the Haringey Sea Cadet Corp, Training Ship Wizard, White Hart Lane, Wood Lane, London N22. Sept 12-SSB Post Mortem;

26th—Open Evening.
Southgate ARC: D. C. Elson G4YLL (Waltham Cross 30051). Meets 2nd and 4th Thursdays, 7.45pm in the Holy Trinity Church Hall, Green Lanes, Winchmore Hill N21. Sept 11—The Quick and Painless Way to Learn CW by G3ZVW; 25th-Informal

Wimbledon & District ARS: George Cripps G3DWW (01-540 2180). Meets 2nd and last Fridays, 7.30pm in the St John Ambulance HQ, 124 Kingston Road, London SW19.

Lothian

Leith Nautical College AR&EC: Susan Beech GM4SGB, c/o Club Address. Meets Tuesdays, 5-7pm in T2-4 Electronics Lab, Leith Nautical College, 24 Milton Road East, Edinburgh.

Merseyside

Wirral ARS: R. E. Bridson G3VEB, 14 Zig Zag Road, Wallasey. Meets 1st and 3rd Wednesdays, 8pm in the Club HQ, Ivy Farm, Arrowe Park Road, Birkenhead. Sept 17 -Protection in the Electrical Generating Industry by G8RIX; Oct 1-AGM.

Middlesex

Echelford ARS: Peter Coleson G4VAZ (Sunbury 783823). Meets 2nd Mondays and last Thursdays, 7.30pm in The Hall, St Martins Court, Kingston Crescent, Ashford.

Edgware & District RS: John Cobley G4RMD (Hatfield 64342). Meets 2nd and 4th Thursdays, 8pm in the Watling CC, 145 Orange Hill Road, Burnt Oak, Edgware. Sept 25—Floating QTH Construction by GOCAJ; Oct 9—Syntony by G4HFL.

RS of Harrow: Tony Armstrong GODIN (01-861 0419). Meets Fridays, 8pm in the Harrow AC, High Road, Harrow Weald.

Northamptonshire

Nene Valley RC: M. P. Bayles G6UWS (Wellingborough 71189). Meets Wednesdays, 8pm in the Prince of Wales, Well Street, Finedon. Oct 8-Nuclear Energy by Dr Graham CEGB.

Northumberland

Borders ARS: Matty Bottomley GM1IRN, 4 Home Farm Cottages, Ladykirk, Berwick-on-Tweed. Meets 1st and 3rd Fridays, 8pm in the Tweed View Hotel, Berwick-on-Tweed. Sept 19—Top Band Working by GM3KMR and G3YOG.

Nottinghamshire

ARC of Nottingham: Jim Towle G4PJZ (Nottingham 624764). Meets Thursdays, 7.30pm in the Sherwood CC, Woodthorpe House, Mansfield Road, Nottingham. Sept 11-CW Best Thing Since Sliced Bread by

G4NZU; 18th—Talk on Narrow Band TV; 25th-Activity Night; Nov 2-Activity Night; 9th—23cm Night.

Worksop ARS: Carole Gee G4ZUN (Worksop 486614). Meets 2nd and 4th Tuesdays, 7.30pm in the Sub-Aqua Club, The Maltkins, Gateford Road, Worksop. Sept 26 -Visit to Maltby for Quiz Night; Oct 7 -Maltby visit for Return Quiz!

Shropshire

Salop ARS: Simon Price GOEIY (Shrewsbury 67799). Meets Thursdays, 8pm in the Olde Bucks Head, Frankwell, Shrewsbury. Sept 11-Fox Hunt; 18th-Natter Night; 25th-Slow Scan TV by G4IUT; Oct 2 Club Station on Air; 9th-AGM.

South Shropshire RC: G. Cowan BRS 87564 (Telford 581130). Meets Tuesdays, 8pm in

the Broseley SC, Broseley.
Telford & District ARS: Tom Crosbie G6PZZ (Telford 597506). Meets Wednesdays, 8pm in the Dawley Bank CC, Bank Road, Dawley. Sept 17 — HF Propagation by G3USF; 24th — Home-brew Testing and Measuring by GOCZD; 25th — Morse Tests; Oct 1 - Natternight and Committee Meeting.

Street & District ARS: Colin Webber G4SCD (Street 45145). Meets 1st Tuesdays, 7pm in the Toc H Hut, Brutach Terrace, Street. Yeovil ARC: Eric Godfrey G3GC (Yeovil 75533). Meets Thursdays, 7.30pm in the Recreation Centre, Chilton Grove, Yeovil. Sept 18—Inductance by G3MYM; 25th—Natter Nite; Oct 2—Amateur Radio Quiz chaired by G3MYM.

Staffordshire

Cannock Chase ARS: B. Robinson GOFEC (Cannock 70053). Meets Thursdays, 8pm in the Bridgetown War Memorial Club, Union Street, Bridgetown.

North Staffs ARC: David Morgan G6MLI (Stokeon-Trent 332657). Meets Mondays, 8pm in the Harold Clowes CC, Dawlish Drive, Bentilee, Stoke-on-Trent.

Stoke-on-Trent ARS: Dave Barber (Stoke 47962). Meets Thursdays, 8pm at 2A Racecourse Road, Oakhill, Stoke.

Strathclyde

Helensburgh ARC: Dave Reid GMOBZF (Cardross 841452). Meets Thursdays, 7.30pm Cairndhu Nursing Home, Old Cairndhu Hotel, Rhu Road, Helensburgh.

Kilmarnock & Loudoun ARC: John Walker GMODJG (Irvine 72762). Meets alternate Tuesdays, 7.30pm at the Gelnfield Social Club, Queens Drive, Kilmarnock, Sept 23 —Home-brew Equipment by GM6JIC.

West of Scotland ARS: Des Canaway GM0DZP (041-776 2814). Meets Fridays, 7.30pm at 154 Ingram Street, Glasgow.

Suffolk

Felixstowe & District ARS: Paul Whiting G4YQC (Ipswich 642595). Meets alternate Mondays, 8pm in the Feathers, Walton High Street, Felixstowe. Sept 22-Talk by G3NYK; Oct 6-Social.

Ipswich RC: Jack Tootill G4IFF (Ipswich 44047). Meets 2nd and last Wednesdays, 8pm in the Rose & Crown Club Room, 77 Norwich Road, Ipswich. Oct 8-Planning for JOTA.

Surrey

308 Radio Club: Bob G1JRR (01-391 0788). Meets Tuesdays, 8pm in The Coach House, St Marks Church, Church Hill Road, Surbiton. Oct 7-AGM.

Coulsdon ATS: Alan Bartle (01-684 0610).
Meets 2nd Mondays and last Thursdays,
7.45pm in St Swithuns Church Hall, Grove,
lands Road, Purley, Surrey

lands Road, Purley, Surrey.

Dorking & District RS: J. Greenwell G3AEZ
(Newdigate 77236). Meets 2nd Tuesdays,
8pm in the Star & Garter Hotel, Dorking
and 4th Tuesdays, 8pm at Ashcombe
School. Sept 23—RAYNET; Oct 14
—Informal.

Surrey Radio Contact Club: J. L. Simpkins (01-657 0454). Meets 1st and 3rd Mondays, 8pm in The Waldrons, TS Terra Nova, South Croydon.

Sutton & Cheam RS: Geoff G4FKA (Epsom 21349). Meets 3rd Fridays, 7.30pm in the Downs LT Club, Holland Avenue, Cheam. Sept 19—Visit to Guildford Police Station; Oct 6—Natter Night in Downs Bar; 17th —Junk Sale.

Thames Valley ARTS: John Pegler G3ENI (East Horsley 4279). Meets 1st Tuesdays, 8pm in the Thames Ditton Library, Watts Road, Giggshill, Thames Ditton.

Sussex

Brighton & District ARS: Peter Turner G4IIL (Brighton 607737). Meets 1st and 3rd Wednesdays, 8pm in the Seven Furlong Bar, Brighton Racecourse.

Crawley ARC: David Hill G4IQM (Crawley 882641). Meets 2nd and 4th Wednesdays, 8pm in the United Reform Church, Ifield Drive, Ifield. Sept 24—RSGB by G4VEC.

Hastings E&RC: Dave Shirley G4NVQ (Hastings 420608). Meets 3rd Wednesdays, 7.45pm in the West Hill CC, Croft Road, Hastings, and on Fridays, 8pm in the Club House, Downey Close, St. Leonards-on-Sea. Sept 17—Talk from G4KYQ.

Southdown ARS: R. Wilson G1BAB (Eastbourne 890234). Meets 1st Monday, 7.30pm in Chaseley Home, Southcliff, Eastbourne, and Tuesdays and Fridays in the Wealdon Council Offices, Vicarage Field. Hailsham. Sept 20—Activity Weekend GB2SAR; Oct 6—Surplus Equipment Sale.

Worthing & District ARC: Roy Jones G4SWH, POB 599, Worthing. Meets Wednesdays, 7.30pm in Lancing Parish Hall, South Street, Lancing. Sept 17—Ragchew Evening.

Warwickshire

Atherstone ARC: Roy Fuller G6YQU (Nuneaton 370600). Meets 2nd and 4th Mondays, 7.30pm in the Physics Lab, Atherstone Upper School, Long Street, Atherstone. Stratford upon Avon & District ARC: David Boocock G80VC (S-u-A 750584). Meets 2nd and 4th Mondays, 7.30pm in the Baptist

Church, Payton Street, S-u-A. Sept 22
—Introduction to RAYNET; Oct 13
—How Safe is Your Shack?

Mid-Warwicks ARS: Stan Hobbs G6XRI (Kenilworth 53099). Meets 2nd and 4th Tuesdays, 8pm at 61 Emscote Road, Warwick. Sept 23—A Night with Norman by G8CXL.

West Midlands

South Birmingham RS: Matthew Twyman G6K0A (021-458 1941). Meets 1st Wednesdays, 7.45pm in West Heath CC, Hamstead House, Fairfax Road, West Heath.

Coventry ARS: Robin Tew G4JD0 (Coventry 73999). Meets Fridays, 8pm in Baden Powell House, 121 St Nicholas Street, Radford, Coventry. Sept 12—Treasure Hunt and Barbecue; 19th—Night on the Air; 26th—A Visit; Oct 3—AGM.

Dudley ARC: John Tisdale G4NRA (Kingswinford 278300). Meets 1st, 2nd and 4th Mondays, 7.45pm in the Allied Centre, Greenman Alley, off Tower Street, Dudley.

Midland ARS: Tom Brady G8GAZ (021-357 1924). Meets every week night in Unit 5, Henstead House, Henstead Street, Birmingham 5. Sept 16—Junk Sale.

Mirfield RC: Mrs. K. F. Field, c/o Club Address. Meets every week night, 7.30pm in the Mirfield CC, Yockleton Road, Lea Village, Birmingham.

Stourbridge & District ARS: Malcolm Davies G8JTL (Lye 4019). Meets 1st and 3rd Mondays, 8pm in the Robin Woods Centre, School Street, Stourbridge.

West Bromwich Central RC: G. Kitson G4ZAD (Bilston 48263). Meets Sundays, 8pm in the Victoria, Lyng Lane, West Bromwich.

Willenhall & District ARS: John Phillips G4UPF (Wombourne 782076). Meets Wednesdays, 8pm in the Cross Keys, Prouds Lane, Willenhall.

Wolverhampton ARS: Keith Jenkinson G10IA (Wolverhampton 24870). Meets Tuesdays, 8pm in the Wolverhampton Electricity S&SC, St Marks Road, Chapel Ash, Wolverhampton. Sept 23—Antennas and Feeders by G8MWR; 28th—DF Hunt; 30th—Night on the Air and Discussion Groups; Oct 7—AGM.

Wiltshire

Blackmore Vale ARS: Bill Bailey G1GRG, 11 Brines Orchard, Templecombe. Meets 2nd and

| Cover Date | Deadline | For events after |
|---------------|----------|------------------|
| December | Sept 5 | Nov 13 |
| Jan '87 | Oct 3 | Dec 11 |
| Feb '87 | Nov 28 | Jan 8 |

4th Tuesdays in The Old Coachhouse, Bell and Crown, Zeals.

Devizes & District ARS: Peter Greed G3MQD, 18 Nursteed Park, Devizes. Meets Fridays, 8pm in the Devizes Football SC, Devizes.

Swindon & District ARC: Francis Neufville, 1 Bungalow Park, Bradenstoke, Chippenham. Meets Thursdays, 7.30pm in Oakfield School, Marlowe Avenue, Swindon. Sept 11—Radio & TV Broadcasting in the USA by G4YQZ; 25—Antennas by G4RZF.

Yorkshire

Halifax & District ARS: D. L. Moss GODLM (Halifax 202306). Meets 3rd Tuesdays, 7.30pm in the Running Man, Pellon Lane, Halifax. Sept 16—AGM.

Keighley ARS: Kathy Conlon G1IGH (Bradford 496222). Meets last Tuesdays, 8pm in the Victoria Hotel, Keighley. Sept 30—Talk by Senior Transmitter Area Manager BBC.

Maltby ARS: Ian Able G3ZHI (Rotherham 814911). Meets Fridays, 7pm in the Church Building, Church Lane, Maltby. Sept 12—Quiz by G1PQW; 19th—Repairing Computers by G0EPX; 26th—Visit from Worksop Radio Club; Oct 3—Activity Night; 10th—Ex-War Receivers and Aligning Them by G1GAQ.

Pontefract & District ARS: Colin Mills G0AAO (Pontefract 43101). Meets Thursdays, 8pm in the Carleton CC, Pontefract. Sept 11—North Wakefield RC Junk Sale; 20th—RAYNET Exercise; 25th—RAYNET Talk by G3PSM.


Sheffield ARS: Peter Cardwell (Sheffield 581766). Meets 1st and 2nd Mondays, Firth Park Pavilion. Sept 17—RAE and RAYNET; 24th—Committee Meeting; Oct 6—QRP Techniques by G3RJV; 13th—AGM.

Todmorden & District ARS: Val Mitchell G1GZB (Todmorden 7572). Meets 1st and 3rd Mondays, 8pm in the Queen Hotel, Todmorden. Sept 15—Chat Night; Oct 6—Surplus Equipment Sale.

Wakefield & District RS: Walter Parkin G8PBE (Wakefield 378727). Meets alternate Tuesdays, 8pm in the Ossett CC, Prospect Road, Osset. Sept 30—Demo for Muscular Dystrophy.

North Wakefield RC: S. Thompson G4RCH (Morley 536633). Meets Thursdays, 8pm in the White Horse, East Ardsley. Sept 11—Junk Sale; 18th—Contest Operating by G3ZXZ, G4IAU and G4RCG; Oct 9—On the Air Night.

White Rose ARS: Kevin Cleary G4ATZ (Boston Spa 842790). Meets Wednesdays, 8pm in the Moortown RUFC, Moss Valley, King Lane, Leeds. Sept 17—Natter Nite; 24th—Satellite Communications Video.



ON THE MR

MANTUR BANDI

I am very sorry to report that this is my last contribution to "On the Air—Amateur Bands", from next month John Fell GOAPI (lately Technical Editor of PW) will take over the feature.

I have enjoyed writing for you over the years and want to thank all those who have written in, enabling me to keep the feature going. It is also gratifying to know that quite a few readers who wrote to me, wanting to know what amateur radio is all about, have finished up with a transmitting

In spite of the fact that we are at the bottom of the sunspot cycle readers have persevered with bad conditions and continued to send in monthly reports of DX heard or worked. They will get their reward in a few years time when we reach the peak of the sunspot cycle and the 28MHz band will be chock-a-block with DX from all over the world instead of being virtually dead as at present.

Some readers have expressed doubts about going to the trouble of getting a transmitting licence because of the eventual cost of getting on the air. I have always pointed out that something around £25 is sufficient to buy a simple transceiver kit for low power c.w. work and which can give quite remarkable results with a simple wire antenna. Regular correspondents like Phil Dykes G4XYX, Mike Willgoss G4XRR and Brian Fields G4XDJ all using QRP have sent in logs of DX worked every month in spite of the present poor conditions, so expense is no excuse for not getting on the air.

Many clubs and technical institutes run courses for the Radio Amateurs' Examination and those seeking a licence should enrol for one of these courses rather than trying to study at home. A previous knowledge of electronics is not a requirement although obviously it will help. Candidates from schoolboys to senior citizens pass the RAE so age is no barrier.

Finally, make every effort to join a radio club where help and advice on every aspect of amateur radio will be found and willingly given. For the newcomer the 'surplus equipment sales" are a lovely source of radio gear at very low prices.

· General

An unusual happening is reported by Allan Jones GW4VPX of Pencader, Dyfed, who was looking across the 21MHz band when he heard a CQ on 21-210MHz from VK6GX/AM who was flying at 10 000m over the Atlantic. Captain of the 747 jumbo jet was lan Shepherd G4LJF and as can be seen from his QSL card has accumulated a number of callsigns in his travels. The resultant QSO was 59 both ways with VK6GX/AM using 400W to a suppressed antenna on the aircraft, probably in the leading edge of the tail fin.

An appeal from Tom Hillier of 23 Palace Avenue, Paignton, Devon, for a copy of Practical Wireless, October 1986

the manual for the vintage Hallicrafters 130 SW receiver, or help in replacing the drive cord of the bandspread

by Eric Dox tuning control.

Otherwise, he says, the receiver is working o.k. Any advice or help direct to Tom please.

John Allen GODET of Sheffield was surprised to find out what he could do with his 2½W of f.m. from his FT-29OR transceiver on 144MHz. The Barnsley repeater GB3NA was off the air and other Gs were working German and Dutch stations through the Oldenburg repeater near Bremen. John managed a QSO with DC1LN in Kiel. The lift conditions lasted until the early hours of the following morning when a G1 was worked in Kent. John's antenna is a Slim Jim made from car brake piping located inside in the apex of the roof space.



Phil Dykes G4XYX continues to find the 28MHz band full of surprises with the band opening up as early as 0800Z with signals from such as IT9 and EA8. South Americans appeared after 1500Z but mostly subject to very heavy fading going from S9 to S1 in 30 seconds. Reflection of signals from aircraft is not uncommon on v.h.f. and u.h.f. but Phil had an example of it on 28MHz when he was working G4WEY/M who was only about 25km away behind some hills but quite weak. The signal suddenly peaked to S9 for a few seconds and then fell away again. Half a minute later an aircraft appeared from the direction of the mobile station which Phil thinks confirmed his observation.

Phil runs a modified CB rig with 10W p.e.p. into a two-element quad or dipole. In his log I found C30BBP/P and C30CYA/P both QSL via PA3BMJ, CE3HFI (POB 13630, Santiago), CN2AQ, (QSL POB 6705, Casablanca), EA8AMT, IOSNY/ZB2, OD5PL (QSL POB



The Stratford-upon-Avon & District ARC went along to a demonstration of satellite communications given by the Royal Signals. The manpack satellite receiver on the table delivers 2W of r.f. at approximately 7GHz Photo by GOCHO

Commencing with our November 1986 issue, Amateur Bands will be compiled each month by John M. Fell GOAPI. Future reports for incorporation into the column should be sent to John at 14 Rectory Avenue, Corfe Mullen, Wimborne, Dorset BH21 3EZ.

Our thanks go to Eric Dowdeswell G4AR for his work on the column in recent years. You'll still be seeing his name in the pages of PW though, as he's planning to contribute the occasional article from time to time.



George Dorling was chairman of the South London Mobile Club. The G3PGA trophy in his memory was recently presented to the chairman of the Wimbledon & District ARS, Jim Todd G4XLM, right, by RSGB Region 7 rep Robin Sykes G3NFV, left. The trophy will be awarded to the winner of the club's annual construction contest

90726, Beirut), OHOMD/OJO, ZB2IH (QSL POB 292, Gibraltar) and 4U1ITU and QSL via DL4DNC. Phil's gotaways included PY, LU, YV, 8R, HK, VE1, W2, 3, 4 plus 3CO.

Angela Sitton BRS88639 of Stevenage has been busy decorating (haven't we all!) so her log is a bit thin. She and the OM BRS88837 have an HR106 receiver and dipole for 14, 21 and 28MHz plus long wires for 3.5/7. On 28MHz she logged EA3CUD and DK1FW, with V44KQ on St Kitts, and J87CD with cards to POB 975, Kingston, St Vincent.

Mike Willgoss G4XRR is in his new QTH, still in Weymouth, Dorset. For the moment he is using a vertical dipole for 28MHz, where his FT-902DM transceiver



Operators Phil G4XVG, left, David G1ADW, and Dave G4SYT, right, ran special event station GB2TDR (Thames Ditton Railway) to celebrate the 50th anniversary of the Malden & District Society of Model Engineers



Chesham & District ARS ran special event station GB2SCC (School of Chesham Carnival) with well over 100 contacts being made in the afternoon. Visitors included Che-sham Town Mayor Clir Mrs Jo Franks, ITN reporter Jeremy Hands, with the op here being Chris Dunn **G8KVI**

Photo by G4UXA

worked, on s.s.b., DH9NAK, IV3KUP, UZ6AXJ, EA5ELC, IOSNY/ZB2, CT4NZ, WB3FDU, LX1NJ/EA, C30C plus CT1DIA on f.m. A mobile jaunt using a converted Cobra CB rig running at 10W p.e.p. produced DL4LU, EA3FGR, UA2FX, YU2QS, IOSNY/ZB2, LX1NN/EA, C30C, and surprise, surprise G4SKJ/MM while Mike was sitting in the car at Fleet service area on the M3.

Seems 28MHz was pretty lively over the weekend of the HF NFD with the Bredhurst RTS in Kent working PZ1DV for a rare one, from their station GOBRC/P.

A welcome first log from Les Robertson G4WTL of Brighton but unfortunately he didn't supply any info on his rig. Worked on 14MHz s.s.b. were VQ9RN, TU1BQ, 6W1TMG/ST, ON7IP/ST2, ZK1RE, A4XZF, AL5BL, 3COA, V31PE, Z21BA, VK6RV, VK7LG, 5Z4BP, EL2CE, ZP5CF, PP5DC, ZS5VF and ZS6RF plus the World Cup station 6F10T in Mexico

Elaine G4LFM of PWs staff at Poole plus husband Mike G4WNC run an IC-720A transceiver running up to 100W into dipoles for the h.f. bands 3.5 to 28MHz with a dipole for Top Band due up soon. Activity tends to be concentrated on c.w., RTTY and AMTOR operation. Stuff worked on the 28MHz band on c.w. included OZ1CRT, IK5GUE, OE6WTD, YU1WDY, SM6LKT, EA10J, HB9CTH, Y23CO, UA2FBD.

A lot of stations operating portable in the c.w. HF NFD in June will lose points for working what many thought was GOAOL/P on 3-5MHz. The actual call was GOAOL/PA/A but it was obvious that many G ops got it wrong!

George Hitchins BRS88435 in Frimley, caught a rare one in JV4HRR in Mongolia on 14MHz with his Panasonic RF3100LBE driven by a 40m-long wire antenna plus FRT-7700 antenna tuning unit. QSLs received recently included TI2ANL, VE2PAB4U on the Golan Heights, CP5LE and VK5BVJ. Calls logged on 21MHz included HK5AZA, LU6KS and ZP5LOY all showing the characteristic propagation path to S. America at this time. On to 14MHz and YI1BGD (QSL POB 24093, Baghdad), A4XYQ in Oman, C30BBP in Andorra, JV4HRR, 4U1VIC UN station in Vienna, 4X8T in Israel, and 9L3WO. Only catches of note on 3-5MHz were S79BV and 7X2VMK.

Arthur Greenwood up in Rochdale uses a Trio R600 receiver with a long wire of unspecified length and, I hope, an a.t.u.?



QSL card received from VK6GX/AM by GW4VPX, see text

Not much on 28MHz except EA1EAO and OZ4LP, and similarly on 21MHz just PY7ZZ and 9L1NS. The 14MHz produced AP9GI and S79CW with just YBOWR for a good one on 3.5MHz.

Other titbits from here and there include C30C, QSL F8RV, on 21MHz and 6W1AD, BV2B, and ZK1XP all on 14MHz, plus VQ9GB on Diego Garcia, and TA1A on 14MHz c.w. around 1530Z.

Good luck and good DX on the h.f. bands.



Find out how you can obtain help or how you can help others by sending a sae to the hon secretary, Mrs Cathy Clark G1GQJ, 9 Conigre, Chinnor, Oxford OX9 4JY.

orts: as for VHF Bands, but please keep separate

Over the past decade, the British Amateur Radio Teleprinter Group have gone from strength to strength and in my view, their quarterly journal-DATACOM-should adorn any data enthusiasts bookshelf. The magazine contains all types of articles of interest to members from FAX to Packet Radio and news to members ads.

Membership of BARTG is open to all licensed amateurs and s.w.l.s. The Group have recently introduced a special progressive award for inter-membership communications. The basic requirement for the Members Award certificate, Fig. 1, is the submission of proof of having worked or heard a minimum of 25 different BARTG members using RTTY. Contacts may be made on any mixture of amateur bands, although the award can be endorsed for one band if requested. More details available by sending an s.a.e. to Ted Double G8CDW, 89 Linden Gardens, Enfield, Middx EN1 4DX.

'My first introduction to RTTY was 20 years ago when I acquired an old Creed machine which, along with a Yaesu FRD-400 receiver, a Spacemark tuning unit completed my RTTY receiving station, wrote Roy Aitken G4VCT from Morecambe. Recently Roy purchased a Spectrum computer and software and enjoys working RTTY with local stations on 144MHz. "I am very pleased with the Technical Software program which I use for receive only on the h.f. bands and have logged some good stations," said Roy. He

also finds the c.w. section of the program excellent

Mike and **Elaine Richards** (G4WNC

and G4LFM respectively) from Ringwood use an IC-720A, Vic 20, the Scarab "Special Offer Package", BMK software and dipole antennas for each h.f. band. Between June 15 and July 14 they worked five countries ranging from Europe to South America on AMTOR and 5 Europeans using RTTY. One worthwhile contact was DL1SQ on 10MHz RTTY-a shock to both sides of the QSO! Countries heard during this period were five on 3.5MHz, two on 7MHz and 10 on 14MHz

by Ron Ham BRS1574



Fig. 1: BARTG Members' Award

| | Bar | Band (MHz) | | | | | |
|--|-----|------------|------|----|--|--|--|
| Country (Prefix) | 3-5 | 7 | 14 | 21 | | | |
| Andorra (C3) Argentina (LU) Brazil (PP, PY) Bulgaria (LZ) Canada (VE) | | | XXXX | | | | |
| Canary Is (EA8) Ceuta & Melilla (EA9) Denmark (OZ) Egypt (SU) Eire (EI) | x | X | XXX | | | | |
| England (G) Finland (OH) France (F) Germany (DF,DJ,DK,DL) Greenland (OX) | x | x | XXXX | | | | |
| Indonesia (YB) Italy (I,IK,IT) Kuwait (9K) Netherlands (PA) Nigeria (5N) | | | XXXX | | | | |
| Northern Ireland (GI) Oman (A4X) Portugal (CT) Scotland (GM) Spain (EA) | | | XXXX | | | | |
| Sudan (ST) Sweden (SM) Switzerland (HB) USA (K,W) Wales (GW) | x | x | XXX | x | | | |

Fig. 2: The AMTOR chart

using AMTOR, then using RTTY it was two countries on 3.5 and 7MHz and 34 on 14MHz showing almost worldwide coverage. The station usually runs home-brew AMTOR and RTTY terminals.

On 28MHz I copied both sides of a RTTY QSO between EA4CPM (using QRP) and IK8HCM at 1945 on July 8 and an EA, plus

two DLs calling CQ around 1935 on the 9th.

"Data mode loggings, although spanning the world, have not been so prolific as the past two months," writes Len Fennelow G4ODH from Wisbech. However, he did copy AMTOR signals from Germany on 3-5MHz; Denmark, Germany and Switzerland on 7MHz; 22 countries on 14MHz and the USA on 21MHz. Then using RTTY he logged Germany on 3-5MHz; France and Germany on 7MHz; 39 countries on 14MHz and Chile, Finland, Hungary, Italy and Spain on 21MHz. While the RTTY section of 14MHz was extra good during the evening of July 4, Len added Korea and Nigeria to his score.

RTTY on 14MHz was also very active at 0059 on June 18 and within a few minutes I had KA2ZAL, KW2P Wake Island—a first for me—W2JGR and WB2GOK in the log.



| | Band (MHz) | | | | | | |
|---|------------|---|----|------------------|--------|----|--|
| Country (Prefix) | 3-5 | 7 | 10 | 14 | 21 | 28 | |
| Aaland Is (OHO) Andorra (C3) Annobon (3C0) Argentina (LU) Ascension Is (ZD8) | | | | XXXX | | | |
| Austria (OE) Balearic Is (EA6) Belgium (ON) Brazil (PP,PT,PY) Bulgaria (LZ) | x | X | | XXXX | | | |
| Burundi (9U) Canary Is (EA8) Central Africa Rep (TL) Ceuta & Melilla (EA9) Chile (CE) | | | | XXXX | x | | |
| Czechoslovakia (OK) Denmark (OZ) Dominican Rep (HI) East Germany (Y2-Y9) Eire (EI) | | | | XXXX | | | |
| England (G) Equatorial Guinea (3C) Finland (0H) France (F) Germany (DF,DJ,DL) | x | X | x | X X X X | x x | x | |
| Gozo & Comino (9H4) Greece (SV) Hungary (HA) | | | | X X | x | | |

Under similar circumstances at 0850 on July 6 I copied RTTY from Aaland Is, Austria and the Canary Is.

My thanks to all those who sent in detailed logs which enabled me to compile Figs. 2 and 3.

Don't forget to look for DX during the RTTY section of the European DX-Con-

| | | В | and | (M | Hz) | |
|---|-----|--------|-----|------|-----|----|
| Country (Prefix) | 3-5 | 7 | 10 | 14 | 21 | 28 |
| Israel (4X) Italy (I,IK,IT) | | x | | X | x | x |
| Ivory Coast (TU) Japan (JA) Korea (HL) Malta (9H) Martinique (FM) | | | | XXXX | | |
| Namibia (ZS3) Netherlands (PA) Nigeria (5N) Northern Ireland (GI) Norway (LA) | | x x | | XXX | x | |
| Paraguay (ZP) Poland (SP) Portugal (CT) Rumania (YO, YP) Scotland (GM) | x | x | | XXXX | 41 | |
| Sicily (IT9) Spain (EA) Sweden (SM) Switzerland (HB) Turkey (TA) | | | | XXXX | X | x |
| USA (K,W) USSR (UA,UB,UZ) Wake Is (KW) Wales (GW) Windward Is (VP2) | х | | | XXX | х | |
| Yugoslavia (YU) | | Г | | X | | |

Fig. 3: The RTTY chart

test, which takes place from 0000GMT on November 8 to 2400GMT on the 9th. Further details for this annual event are available from the organisers; The Deutscher Amateur radio club, WAEDC Committee, Postbox 1328 D-8950 Kaufbeuren, W. Germany.

MACE & MATELLITE

Reports to: Pat Gowen G3IOR, 17 Heath Crescent, Hellesdon, Norwich, Norfolk NR6 6XD.

OSCAR-10 Troubles

At the time of writing, the commanders and programmers of OSCAR-10 are fighting hard to keep the satellite alive. In addition to the radiation damage effecting the memory of the IHU, an additional possibility has been theorised, in that a charge may have accumulated in the memory or circuitry that is holding up a digital "1" charge that will not disappear and permit a return to "0". The answer to this may be to deliberately discharge all the battery cells, and then to allow them to recharge (or bring in the spare battery) followed by an attempted reload of the program. This cure is not without risk, and will not be undertaken lightly.

As the satellite, without any magnetorquer orientation control, will automatically come into a 90 degree sun-angle (meaning no solar power available) around 19 September this year it is quite possible that the transponder may self-decide to come on again. The command via the IHU program would be unable to switch it off, undoubtedly with alligator users seizing the opportunity presented. By the end of October or early November, when the sun-angle improves, it could just be that we shall have a fully operational OSCAR-10 once again.

It would most certainly be an amazing occurrence to have AMSAT appeal for users to employ maximum power whenever possible in order to help the satellite keep alive!

As for the IHU amnesia, Karl Meinzer DJ4ZC stated at the recent University of Surrey Satellite Symposium that he is quite

optimistic for the OSCAR-10 future. Having run much diagnostic software through the system, a "memory map"

is being shown that would indicate that a sufficiency of RAM may still remain to perform the basic needs of the system, including attitude control and programming. Some casualties, such as the c.w. and RTTY bulletins may result.

Salyut, MIR and Soyuz

During the last days of June and early July the UK was blessed with clear skies and a sun not too far below the late night horizon, which resulted in some spectacular sightings of the MIR and Salyut-7 orbiting space stations as they passed overhead. The onboard cosmonauts Leonid Kizim and Vladimir Solovyov chose this period to make the return trip from Salyut-7 back to MIR via the Soyuz T-15, and all three vehicles could be clearly observed from earth at magnitude +1 to +2, as well as excellent reception of the 143-420 and 143-625MHz communications frequencies.

As it is understood the engines of Salyut-7 are now in poor condition, so it may be necessary to utilise the engines of the attached Cosmos (that gives us the excellent 19-955MHz tracking signal) in order to provide the de-orbiting thrust to take the total large complex to a planned burn-out. So the re-entry of such a mass

would certainly provide some spectacular meteor shower type displays if this is the intention. As it is only quite recently that considerable efforts were made to refurbish the space station, it would be rather surprising to burn it up at this time.

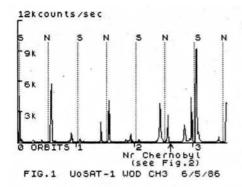
UoSAT WOD & Radiation

Due to prior unreliability caused by voltage supply problems, the OSCAR-9 radiation detector, channel 3 on the WOD (Whole Orbit Data) was unfortunately switched off during the week following the Chernobyl nuclear power station accident, and thus no topical readings were possible over the most critical period.

During the following week, however, the experiment was on again, and on 6 May, very high readings were observed at some parts of the orbit.

As a result of this, the University of Surrey substituted WOD for the usual week-end bulletin, and invited reports of any unusual radiation readings. Unfortunately the Gieger-Muller tube detector experiment ceased operation again after only four days of function, but Harold Meerza did not lose the opportunity that was presented, and sends in some interesting data from his work.

Our Fig. 1 shows the high readings, as counts per second levels graphed against time that were taken on 6 May 1986. To produce the graph, Harold used G4IDE's Spectrum program mentioned under "DIY WOD" in our July column. He added markings to show that in fact three orbits were covered, and also indicated the most Northerly (N) and Southerly (S) points of the satellite orbit where, as normally expected, the greatest levels of activity occurred where the solar particles travelled down the earth's field lines. The point at which the satellite was nearest to the



Chernobyl plant is also marked. As can be seen, no additional activity was seen here but, well to the North of this point, our expected normal peak can be seen.

An extensive area around Chernobyl with dated tracks that correspond with those passes that explored the area over the four days of function is shown in Fig. 2. It can be seen that the active pass on 6 May was when it was closest to the potential source. Harold related the pass to accurate predictions, and found that there was virtually no activity to be seen in the area during any of the passes, as readings everywhere were 001 except for one only of 002, indicated by the asterisk. High activity was found at latitudes North of the region as usual, as earlier evidenced by Fig. 1.

In the same time period as the Chernobyl accident an unspecified "event" occurred at Sellafield and a nuclear test took place at FO8. This latter potential source was coincident with other problems associated with the loss of memory of i.c.s on both OSCAR-9 and 10. It makes one wonder if e.m.p., or direct hard Gamma radiation might have been responsible, and if the OSCAR-9 radiation detection experiment would be able to serve its purpose in a nuclear test ban treaty, to permit open and unbiased evaluation.

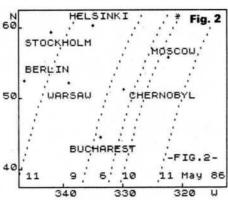
The RS Series

The RS-5 and 7 pair are, as expected, regularly switching themselves off to maintain precious battery charge when they enter the eclipse. They are running on a very limited transponder operational schedule, activity is thus rather sparse, and there is little to report this month. As the first week of August would have brought the pair back into full sunlight again, we shall have lots of activity to relate in future issues, on the proviso that they continue to survive the rigours of cold, depletion, radiation, and very tired aging batteries.

No further news is to hand regarding the forthcoming RS-9 and 10, nor ISKRA-4, so we shall dispense with the usual wide ranging topics, and concentrate on that which is new and expected to be active when you read this column. Thus, JAS-1 will be the main focus of this month's content.

Getting Started . . . on JAS-1

As Phase Illc is now delayed, and JAS-1 is current, we will temporarily suspend our series of starting off on the high elliptical orbiters, and concentrate this time on that which is highly topical as, if the plan goes according to schedule, the brand-new spacecraft should be operational by the time that this column reaches you. Already we have covered the basics of JAS-1 in previous issues, so there now follows sufficient further information to bring you



up to date enough to start operating right

Our thanks to Larry NF6S and his XYL, who spent four hours each night for a month in translating much of the folowing information from the Japanese JARL JAS-1 handbook, and to Ross Forbes WB6GFJ, AMSAT Co-ordinator for California, a valued reader and contributor who sent the copy for our column. Ross can be seen in his shack in Fig. 3. The complete handbook (in English) which runs to some forty pages of comprehensive information will be available by the time you read this column. Send \$10 to JAS-1 Handbook, Project OSCAR Inc., P.O. Box 1136, Los Altos, CA 94023, USA.

JAS-1 was scheduled for launch at 2030UTC on 7 August 1986, and the beacon should have come alive immediately following orbit injection from the H-1 carrier rocket, on the "JA" Mode 435-795MHz frequency as analog c.w. (Later on, alternatively the "JD" Digital Mode 435-910MHz frequency may be employed. Up to some ten days may elapse before a transponder is placed on, to allow for de-gassing and stabilisation.) Thus, the telemetry can be read from the start, either as p.s.k. (phase shift keying) or as c.w. at 100w.p.m. The latter form can be copied by ear by many experienced operators, but is rather too fast to write down by hand, so a c.w. reader or an adjustable speed tape recorder is recommended for tabling the figures sent down.






Fig. 3: Ross Forbes WB6GFJ, the second photograph shows his antenna ready for JAS-1. There is a twin KLM for h.f./v.h.f. and a single KLM for h.f./u.h.f., both with azimuth and elevation capability

The analogue telemetry has the following channel format:

| ing one | | | | | |
|---------|----|----|----|----|----|
| Hi | Hi | 1A | 1B | 1C | 1D |
| | | 2A | 2B | 2C | 2D |
| | | 3A | 3B | 3C | 3D |
| | | 4A | 4B | 4C | 4D |
| 20 | | 5A | 5B | 5C | 5D |

The 1A, 2A and 3A lines are in the form of analogue telemetry data, whilst 4A and 5A are systems status data. After each of the 1A through 5D prefixes a three digit number is sent, which can be used for the decoding chart Fig. 4. The 4A and 5D lines are system status data, and the beacon sends a three digit number after 4A through 5D, for example 423. The first number (4) is ignored in the calculation, but the next two numbers "2" and "3" are evolved as follows:

The systems status is shown below; Items 1–5 is 4A, 6–10 4B, 11–15 4C, 16–20 4D, 21–24 5A, 25–30 5B, whilst 31–33 is 5C. For example, if the TLM beacon send us "423" then we ignore the "4", and use the "2" and the "3". The means system status table items 1–5 follows:

| Systems Status Item 4A | | | Number | from |
|------------------------------|---|-----|---------|----------|
| | | | 1 | 0 |
| 1 | 1 | JTA | ON 1 | OFF 0 |
| 2 | • | IDT | ON | OFF |

1 JTA ON OFF 1 0 2 O JDT ON OFF 3 O Blank 4 1 Blank 5 1 Beacon PSK CW

Remember that you use only the last two digits from the encoding, i.e. instead of 0 1 0 for (2), use only 1 0, and then for the digit three use the full encoded figure, 0 1 1, thus giving the total read as 1 0 0 1 1 for items 1–5 in block 4A.

You will notice a very rapid and severe Doppler shift of frequency on the beacon frequencies, especially at the time of closest approach on the nearest to overhead passes, but your own uplink will not drift so much on the downlink, as the transponder inverts, i.e. the uplink and downlink changes do not add, but subtract. This also means that in order to have u.s.b. on the downlink, you must transmit l.s.b. on the uplink.

Those of you like GM4IHJ, G3IOR and many other keen Mode "J" fans of OSCAR-8 will know the mode well, and need no further instruction, as JAS-1 on analogue Mode "JA" will have almost identical requirements. Those of you active on OSCAR-10 will only need to change your downlinks and uplinks to and from your existing TX and RX, and marginally change your frequencies.

If you are new to the Mode, and need something simple and cheap to start with, then ten watts to a crossed dipole (such as that described on Page 56 of the April Practical Wireless) and a similar one scaled down for 435MHz for the downlink will work well for high angle passes. For the horizon hugging DX passes, then normal beams will work well (preferably for all angles with azimuth and elevation command, if you wish to cover a full pass from horizon to horizon, but not essential for very low angle passes of the satellite only, or if you complement the system with the crossed dipoles). Ensure that no more than 100 watts e.i.r.p. of c.w. or l.s.b. p.e.p. is used for the uplink, with no f.m. or a.m.

C. M. HOWES COMMUNICATIONS EASY TO BUILD KITS BY MAIL ORDER



139 HIGHVIEW. VIGO, MEOPHAM, KENT DA13 OUT, ENGLAND. TEL: FAIRSEAT (0732) 823129

M RADIO DOES NOT HAVE TO BE EXP

HOWES QRP equipment offers you the chance to enjoy amateur radio without the need to spend a fortune! Take our DCRx DIRECT CONVERSION COMMUNICATIONS RECEIVER for example: This is an easy to build, single band receiver for CW and SSB reception. It will work from a 12 to 14V DC supply and gives up to 1W of audio output to drive a loudspeaker or headphones. For a simple receiver, the performance is quite amazing. Compare one against an expensive radio, you will be surprised! Versions are available for 160, 80, 40, 30 or 20M bands. The DcRx kit costs £14.80, or as an assembled PCB module, £19.90. With ready wound coils, and little alignment, this makes an excellent project for both the newcomer and the experienced operator building a QRP station. A case and a couple of tuning capacitors are the only major items to add to finish your receiver. We have suitable capacitors for all but the 160M version at £1.50 each. You can read a review of this super little kit in the July 1986 issue of

HOWES QRP TRANSMITTERS. We have three QRP CW transmitters in our range at the noment. The CTX transmitters are available for 40 or 80M bands, and the MTX20 is for 20M. All three feature adjustable outpur power, up to about 5W on 80, 3W on 40 and 10W on 20M. sinking for the output stage is onboard, and one crystal is included. There is space for two more crystals on the PCB, and provision is made for connecting a VFO. The CVF VFOs are available for 40 and 80M at the moment, the 20M version is under development. The VFOs have dual buffered outputs, so that not only will they drive the transmitter, they can also drive the DcRx receiver as well, for full transceive operation. Voltage regulation, and IRT (clarifier) facilities are included.

CTX80 80M Transmitter Kit £12.95 CTX40 40M Transmitter Kit £12.95 MTX20 20M Transmitter Kit £19.90 CVF40 or CVF80 VFOs: Kit £ 9.30

Assembled PCB Module £18.95 Assembled PCB Module £18.95 Assembled PCB Module £26.95 Assembled PCB Module £14.90

HOWES 2M to HF TRANSVERTERS

If you have a 2M SSB/CW transceiver (an FT290 for example) you can get on to 20 or 80M without having to spend a fortune on an HF transceiver. These transverters also make HF Mobile operation much more practical, as a small 2M rig is all that has to be mounted within reach of the operator. These units deliver about 10W output from mismatch proof transistors, and do not require any fancy test equipment to set them up. A high proportion of fixed value filter components keeps alignment simple, and the output spectrum clean.

HC220 20M Kit £48.90 HC280 80M Kit £48.90 Assembled PCB Module £79.90 Assembled PCB Module £79.90

The CTU30 is a "T" match type ATU for use with receivers and transmitters of up to 30W output on all bands from 1.8 to 30MHz. It uses two air-spaced capacitors, and 12 switched inductance settings. An unusual feature in a small ATU is the provision of a balun for feeding balanced antennas in addition to the more common unbalanced types. All the parts are PCB mounted in this novel design. Simply add a case and connectors to fit in with your station, even the knobs are included in this kit!

HOWES CTU30 Kit £24.90

Assembled PCB Module £29.90

HOWES TRF3 SHORTWAVE BROADCAST RECEIVER

The TRF principle was developed 80 years ago. Here it is brought up to date with modern silicon devices. The receiver tunes from about 5.7 to 12.8MHz in three bands, if you wind the ed in the instructions, although you can easily experiment with the coverage if you wish. The TRF3 has switchable input impedance and attenuator, so it can be used with large or small antennas. This is an excellent educational project for the "junior op", as well as providing a bit of fun for the old timer as well! You should be able to read all about building it in the September issue of Ham Radio Today.

A suitable tuning capacitor is available at £1.50

HOWES TRF3 Kit £13.90

Assembled PCB Module £18.90

All HOWES kits come with a good quality PCB which has the parts locations screen printed on it for easy. accurate assembly. Full, clear instruc tions are provided, as are all board mounted components. We think you will like the quality of our products If you would like further information on any item, simply drop us a line, en-closing an SAE. We have a free information sheet on each product and a general catalogue.

Please add 80p P&P to your total order value. Export prices are the same as above, but add £2.00 per kit for airmail delivery outside Europe.

UK delivery is normally within 7 days.

73 from Dave G4KQH



SOUTH MIDLANDS COMMUNICATIONS



POLARPHASER II



70cms **VERSION** AVAILABLE (£65.00)

Have you ever wanted to control the polarisation of your xy crossed Yagi from RH-LH, CIRCULAR, VERTICAL or HORIZONTAL, even whilst transmitting? Then this revolutionary

product is what you have been waiting for!
The SMC POLARPHASER enables you to alter the polarisation of your aerials continuously through the full 360°.

For satellite users the benefits to be obtained from instantaneous shack control of polarisation are obvious, enabling effective utilization of receive capabilities and power resources along with the ability to reduce or even totally eliminate co-channel interference for terrestial use.

VSWR Frequency 150 Watts. Connectors

2 metre 70cms less than 1.5:1. less than 1.3:1 144-146MHz. 430-440 MHz SO239 or 'N' (please specify). 'N' type

£49.00 inc VAT (SO239) £54.00 inc VAT (N)

£65

UK Patent No. 2157894A. Manufactured by S.M.C. Design by G2HCG

VISA SEND LARGE SAE FOR DETAILS

SM HOUSE, SCHOOL CLOSE, CHANDLERS FORD
INDUSTRIAL ESTATE, EASTLEIGH, HANTS SO5 3BY.
Tel (04215) 55111. Telex 477351 SMCOMM G. Fax: (04215) 63507 SMC FX

AUDIO FILTERS MODELS FL2, FL3, FL2/A

Model FL3 represents the ultimate in audio filters for SSB and CW. Connected in series with the loudspeaker, it gives variable extra selectivity better than a whole bank of expensive crystal filters. In addition it contains an automatic notch filter which can remove a "tuner-upper" all by itself. Model FL2 is exactly the same but without the auto-notch. Any existing or new FL2 can be up-graded to an FL3 by adding Model FL2/A conversion kit, which is a standalone auto-notch unit. Datong filters frequently allow continued copy when otherwise a QSO would have to be abandoned.

Prices: FL2 £89.70, FL3 £129.37, FL2/A £39.67

ACTIVE RECEIVING ANTENNAS

Datong active antennas are ideal fo modern broadband communications receivers - especially where space is limited.

Ceiver — especially where space is limited.

Highly sensitive (comparable to full-size dipoles).

Broadhand coverage (below 200 kHz to over 30 MHz), needs no tuning, matching or other adjustments, two versions AD270 for indoor mounting or AD370 (illustrated) for outdoor use very compact, only 3 metres overall length.

or professional performance standards

Prices: Mod-l AD270 (indoor use only) £51.75 Both prices include mains power unit. Model AD370 (for outdoor use) £69.00

MORSE TUTOR

The uniquely effective method of improving and maintaining Morse Code proficiency. Effectiveness proven by thousands of users world-wide.

Practise anywhere, anything and anything any

proven by thousands of users world-wide.

Practise anywhere, anytime at your convenience.

Generates a random stream of perfect Morse in five character groups.

D70's unique "DELAY" control allows you to learn each character with its correct high speed sound. Start with a long delay between each character and as you improve reduce the delay. The speed within each character always remains as set on the independent "SPEED" control.

Features: long life battery operation, compact size, built-in loudspeaker plus personal earpiece.

Our full catalogue plus further details of any product are available free on request.

All prices include VAT and postage and packing.
Goods normally despatched within 3 days subject



Barclaycard, Access Orders Tel: (0532) 55246



write to dept. P.W. **Clayton Wood Close** CTRONICSWest Park
LEEDS LS16 6QE Tel: (0532) 744822 (2 lines)

| No | Description | Analogue System | Digital System | Value Range | Decode Factor |
|----------------------------|---|----------------------------|-------------------|--|---|
| 1 2 3 4 5 | Solar Cell Current Battery Current Battery Voltage Battery Voltage BUS Voltage | 1A 1B 1C 1D 2A | 0 0 0 0 | 0-2-0A -2-0-+2-0A 0-20V 0-10V 0-20V | I = N 1 = -(1-N) × 2 V = N × 11 V = N × 4-92 V = N × 10-08 |
| 6 7 8 9 10 | +5V Regulated -5V Regulated +10V Regulated JTA Output Power JTD Output Power | 2B 2C | 0 0 0 0 | 0-+7·5V 07·5V 0-+15V 0-3W 0-1·5W | V = N × 3·004 V = -N × 3·004 V = N × 6·110 P = N ^{1·6·18} × 1·101 P = N ^{1·5·25} × 1·504 |
| 11 12 13 14 15 | Battery Cell Temp JTD Temp Body Temp 1 Body Temp 2 Body Temp 3 | 3A 3B 3C 3D | 0 0 0 0 | -50-70°C -50-70°C -50-70°C -50-70°C | $T = (1\cdot3-N) \times 73$ |
| 16 17 18 19 20 | Body Temp 4 SC Panel Temp 1 SC Panel Temp 2 SC Panel Temp 3 SC Panel Temp 4 | | 0 0 0 0 | -59-70°C -150-150°C -150-150°C -150-150°C -150-150°C | T = (1·3–N) × 73 |
| 21 22 23 24 25 | SC Panel Temp 5 -1 -2 Offset Voltage -1 Offset Voltage -2 | 2D | 0 0 0 | -150-150°C 0-2V 0-2V 0-2V 0-2V | V = N V = N V = N V = N |
| 26 27 28 29 30 | Offset Voltage -3 Offset Voltage -4 Temp Reg Voltage -1 Temp Reg Voltage -2 Temp Reg Voltage -3 | | 0 0 0 0 | 0-2V 0-2V 0-2V 0-2V 0-2V | V = N V = N V = N V = N V = N |

| 1.00 | Range | Decode Value |
|--|---|--|
| 1A = Solar Cell Current 1B = Battery Charge Current 1C = Battery Voltage 1D = L. Battery Voltage 2A = BUS Voltage | 0-2·0A -2·0-+2·0A 0-20·0V 0-10·0V 0-20V | I = N (A) I = -(1-N) × 2 (A) V = N × 11 (V) V = N × 4.92 (V) V = N × 10.08 (V) |
| 2B = +5V Regulated 2C = JTA Power Output 3A = Battery Cell Temp 3B = Body Temp -1 3C = Body Temp -2 2D = ??????? -1 | 0-+7·5V 0-3W -50-70°C -50-70°C -50-70°C | $V = N \times 3.004 (V)$ $P = N^{1.618} \times 1.101$ $T = (1.3-N) \times 73$ $T = (1.3-N) \times 73$ $T = (1.3-N) \times 73$ V = N |

Fig. 4(a) ▲

◀ Fig. 4(b)

The matching uplink and downlink frequencies are given in Fig. 5. The "magic number" is 581-800, and to find your equivalent relationship, this can be used to find your given uplink on the downlink, or where to place your transmitter frequency for a given downlink. For example, if you have placed your receiver on 435-890MHz as a clear frequency, or intend to answer a "CQ" on that downlink frequency, then merely subtract 435-890 from 581-800. and you get your uplink at 145-910MHz. In reverse, if you wish to find where, say, your 145-950MHz uplink would bring you, then 581-800-145-950 = 435-850MHz on the downlink. (But don't transmit without monitoring first!) Note that these are zero Doppler corrected translation frequencies, only correct at "TCA" (Time of Closest Approach) and it will be necessary to finally zero in to overcome the introduced shift when the satellite is approaching or receding.

The band-plan for JAS-1 is shown in Fig. 6, similar to that of all satellites. Modes other than c.w. and s.s.b. may be employed, such as Slow-Scan TV, RTTY, FAX, and these should slot into the appropriate points of the mixed mode section. Modes like f.m. and a.m. are strongly discouraged, as they have poor communication efficiency, take far too much battery power, and are far too wide for a limited transponder passband.

You may find that due to the possible presence of your own strong third harmonic close to the downlink passband, and the proximity of your transmit field to your receive antennas, your front end may be blocked. This is easily cured by a suitable filter at the transmitter feeder, or better by a cavity filter at the receiver antenna input, such as that described in section 3.2 of the VHF/UHF Manual.

Tracking the Satellite

A tracker can be made for JAS-1 like that earlier described for "RS", but for a 50 degree inclination, and with the new orbital period. The same map can be used as on page 56 of the January PW, but the tracker, which may still be kept as a 60 minute divider (until the exact period is known), now forms a curve that will match the line drawn to meet the three points between 0 degrees at the ascending equator, the 50 degree North latitude line to the right of the pole, and 195 degrees West at the opposite equator descending.

A Plotting Table is also feasible, but as the final parameters are as yet unknown, this will have to keep for a future issue. A home computer program is the best way, and GM4IHJ has produced just this, called "jsat". It is available from SARUG (G4INP QTHR) whose profits go toward providing free programs to those who cannot pur-

| Uplink (MHz) | Downlink (MHz) |
|--------------|----------------|
| 146-000 | 435-800 |
| 145-995 | 435-805 |
| 145-990 | 435-810 |
| 145.985 | 435-815 |
| 145-980 | 435-820 |
| 145-975 | 435-825 |
| 145-970 | 435-830 |
| 145-965 | 435-835 |
| 145-960 | 435-840 |
| 145-955 | 435-845 |
| 145-950 | 435-850 |
| 145-945 | 435-855 |
| 145-940 | 435-860 |
| 145-935 | 435-865 |
| 145-930 | 435-870 |
| 145-925 | 435-875 |
| 145-920 | 435-880 |
| 145-915 | 435-885 |
| 145-910 | 435-890 |
| 145-905 | 435-895 |
| 145-900 | 435-900 |

Fig. 5

chase, and the RAIBC.

In addition to the Azimuth and Elevation Tracking table which gives 2 minute intervals whilst in range, 5 minutes when subhorizon, and 15 minute steps whilst well out of range, it adds the main call areas also with access, as seen on Fig. 7. A full world Mercator map is used to give the satellite position, and Continental Maps are also supplied. It has some features that are quite new, such as Menu 4, Fig. 8, which lists all Acquisition of Signal times for the UTC day. For the Packeteer, Data dump opportunities are listed (Fig. 9) which shows the fly-over areas where your stored packet can be downloaded as stars (*) against all main call areas in time, or, alternatively, when you can receive packets uploaded when the satellite was known to be overflying another area.

More information follows on the Storeand-Forward Packet Radio Mode of JAS-1, which has the four uplink channels on FM, as:

Uplink Channel 1: 145-850MHz non-Doppler shift corrected.

Uplink Channel 2: 145-870MHz non-Doppler shift corrected.

Uplink Channel 3: 145-890MHz non-Doppler shift corrected.

Uplink Channel 4: 145-910MHz non-Doppler shift corrected.

It has only the one downlink channel, as 435-910MHz when not shifted to you by the Doppler effect. The downlink uses Phase-Shift keying to optimise power efficiency, with 1200 bauds, HDLC AX.25 level 2, version 2.

If you wish to use one of your existing computer programs for JAS-1, here are the provisional Keplerian elements if all goes according to plan. These should be updated as soon as the updated actually measured parameters are issued on the nets following precise RADAR readings.

Reference Epoch Year:86

Reference Epoch Day: 219-8730UTC

Inclination: 50-004°

Right Ascension of
Ascending Node: 244-3507*
Eccentricity: 0-0001407
Argument of Perigee: 2-155*
Mean Anomaly: 330-246*
Mean Motion: 12-412719 revs.

per day

Decay: 0 revs. per day/day Epoch Rev. or Orbit

Number: 0
Semi-Mahor Axis: 787

Semi-Mahor Axis: 7879-56km Beacon Frequency: 435-795MHz +/- Doppler.

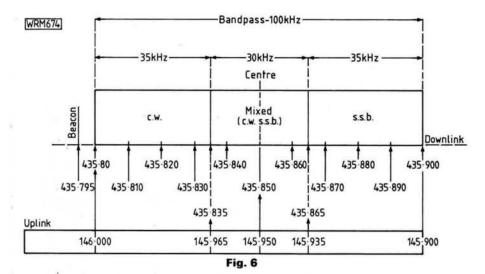




Fig. 7

| 4 | OHO | Til | 314 7 | 6/0/00 |
|------|-------|-----|-------|--------|
| AOS | 0005 | HZ | 289 | |
| AOS. | 1.328 | HZ | 1.67 | , |
| A0.5 | 1528 | AZ | 211 | |
| HUS. | 1732 | HZ | 246 | > |
| | 1936 | HZ | 278 | |
| A05 | | HZ | 500 | |
| ROS | 2346 | AZ | 556 | , |
| END | | | | |

Fig. 8

| 3 (16) | 14178 | 12.64 | KLILI | LILI | 40 | 14 | | G | 15 |
|------------|---|---|---|---|-----------------|-----------------------|--|----|--|
| 2 HI | | | | | | | | | |
| 200 63 | | 4 | | 4.4 | | | Т | | |
| (3) by 150 | 1. 12 | 4.54 | | | | | | 3 | -20 |
| 21 1 1 | W. C3 | 4.13 | | * * | 3.5 | | 0 | 3 | |
| 2.4 | | 10.1 | | - 2 | - 1 | | • | ٥. | 39 |
| | | | | | | • | * | • | |
| | 4 44 | 7.4 | | | | | • | • | • |
| | | | | | : 1 | | • | • | • |
| | | | | | 2.2 | | | | |
| 99 45 | 4 1 | 2000 | | | 2.5 | | * | | |
| 55 55 | 3.7 | 353 | | | * * | | | | |
| 22 22 | 54 | 340 | | | * * | * | | | |
| 47 13 | 30 | | | | ** | * | | | |
| 42 5 | 25 | | | | * * | * | | | |
| 39 0 | 21 | | | | * * | * | | | |
| 37 -5 | 1.7 | 330 | | | * . | * | | | |
| 35 -10 | 12 | 326 | | | # . | * | | | |
| 34 -15 | 2017 | 323 | | | * . | 14 | | | |
| 31 -25 | -4 | 314 | 0.00 | | | * | | | |
| 28 -54 | -16 | 305 | | | | | | | |
| | | 111.467 | 1000 | T | | - | | | - |
| | | | | | | | | | |
| | 00144450000 51100 0014450000 51100 1110000000000000000000000000 | 10000001128 40 10000001128 40 100011414040000 1128 40 10001141404000 1128 100 100011410000100 1128 100 10001141000010001000000000000000000 | EL LM 107 490 490 490 490 490 490 490 490 490 490 | Z EL LHI LON LEO 65 6 449 49 65 6 449 49 64 11 50 40 64 11 45 14 65 41 45 14 65 12 41 6 65 12 41 6 65 12 41 6 65 12 41 6 65 12 41 6 65 12 41 6 65 12 41 6 65 12 41 6 65 12 41 6 65 12 41 6 65 12 41 6 65 12 41 6 65 12 41 6 65 12 41 6 65 12 41 6 65 12 41 6 65 12 41 6 65 12 41 6 65 12 61 61 61 61 61 61 61 61 61 61 61 61 61 | ## LON LEGGA ## | EL LMI LON LEGGA XX A | Z-EL LM LON LEGGAXAA 25 0 45 57 564 25 1 1 50 45 45 45 25 1 1 50 45 45 26 1 1 1 50 45 27 1 1 40 22 28 1 1 1 50 45 28 1 1 1 50 45 28 1 1 1 50 45 28 1 1 1 50 45 28 1 1 1 50 45 28 1 1 1 50 45 28 1 1 1 50 56 28 1 1 1 50 56 28 1 1 1 50 56 28 1 1 1 50 56 28 1 1 1 50 56 28 1 1 1 50 56 28 1 1 1 50 56 28 1 1 1 50 56 28 1 1 1 50 56 28 1 50 5 | Z | Z-EL LM LON LEGGENAL AND LEGGEN |

Fig. 9

Finally, a word of warning from those who wish either to track JAS-1 using visual observation of the passive reflector geodetic satellite previously referred to that is to be launched with JAS-1, or who wish to try bouncing off the metal sphere using JAS-1 tracking to locate the reflector. The large volume of the reflector satellite will produce a much greater drag factor than the amateur-satellite, and it will soon drop below and increasingly come up well before the smaller and heavier JAS-1.

The Satellite Antennas

The antennas on the new satellite consist of a 145MHz band receiving antenna for the ground stations uplink, and two transmitting antennas for the 435MHz band, one for the analogue transmitter downlink, and one for the digital downlink.

The receiving antenna consists of a nearly isotropic radiator using the satellite body to form a slanted ground plane, and thus is a little off axis in the "Z" plane, as can be seen in Fig. 10 (a). It has a gain of -4dB, but is nevertheless more than adequate for continuous communications.

The other two antennas used for the 435MHz downlinks have four elements each fed via a Wilson Antenna Power Divider, forming effective slanted turnstiles that give very low power losses and high efficiency. The gain of each antenna is +3dBi when the polarisation circularity is matched. The radiation pattern for the

"JD" digital mode and the "JA" analogue mode are shown in Fig. 10 (b) and (c) respectively. In any case, a steadier signal, both up and down, will be aided by the use of the correct sense of circular polarisation, and this will help to overcome Faraday rotation also. It is important to note that the "JA" linear mode gives left-hand circular polarisation, but that the "JD" packet type mode supplies right-hand circular. Although a monopole is used at the satellite for its signal reception, the station uplink would be aided by the employment of circular polarisation to help maintain a steadier QSB free signal.

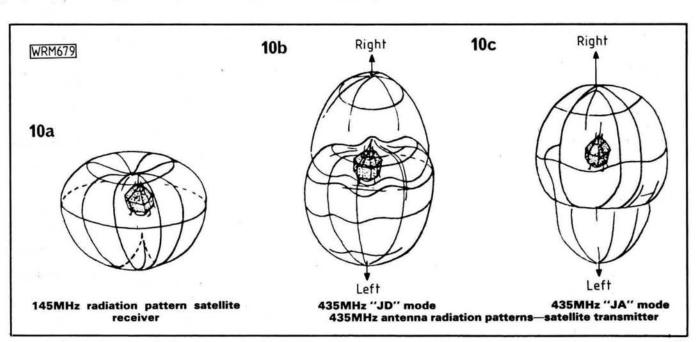
Operational Schedule

JAS-1 has a negative power co-efficient, i.e. the solar power produced is insufficient to run the system with the transponder(s) on continuously. This means that the satellite's transponders will be off from time to time to permit the batteries to re-charge (probably Wednesdays by convention), beacon only periods, and there will be "QRP" only days (probably Mondays). Days for digital and analogue use will probably alternate according to findings made of the mode employment, and will rarely be on simultaneously due to the very heavy battery drain imposed.

The exact operational period will depend upon the eclipse regime, and the use of the satellite (alligators are apt to discharge the batteries fast, and thus unscheduled "off" periods to permit re-charge may need to be implemented). We also hear rumours that if overload is detected by the onboard computer, then a mode switch will promptly occur!



c/o G3AAJ, 94 Herongate Road, Wanstead Park, London E12 5EQ. Please enclose an s.a.e. with all enquiries.



VITE BAND

Reports to: Ron Ham BRS15744, Faraday, Grayfriars, Storrington, West Sussax RH20 4HE.

Solar

"What a flat month June has been," writes Bob Anderson from Johannesburg, with an empty sunspot log. "I almost despair of ever seeing a sunspot again," said Patrick Moore in Selsey, having found the sun's disc blank during his observations between June 17 and July 6. "Not much happening at all, some noctilucent clouds but no recent confirmed aurorae or storms of note," reports Ron Livesey, Glasgow. He is the auroral coordinator for the British Astronomical Association.

However, something did happen during the last few days of June. Lawrence Morgan GMOATQ in Greenock told me, "I heard a very brief aurora on June 27. Two GM stations were in direct QSO on 144MHz and their signals were 100 per cent tone-A with me. No one else heard it, perhaps I should see a doctor, hi." No need to do that Lawrence unless your medic is involved with amateur radio or astronomy, because the following evidence suggests that you were right. "My magnetometer suggested that the magnetosphere was activated on June 27 and 28 and Carl Lewis confirms that his recording fluxgate magnetometer picked up a possible magnetic storm on the 28th," writes Ron in a late news item.

Although generally very quiet, I recorded small bursts of radio noise from the sun, around 138MHz, on June 18 and 27. "These events could well be the 27 day repetitions of the activity recorded on May 31/June 1," added Ron. Once more this proves the value of logging unusual conditions, however unimportant they may seem at the time. There is little doubt that the few small bursts of solar radio noise which I recorded on July 7 and 8 were due to the sunspot drawn by Patrick Moore at 1445 on the 7th, Fig. 1. In Bristol, Ted Waring observed 5 sunspots on the 8th and 2 on the 13th.

Sporadic-E

During an intense Sporadic-E disturbance recently some of the signals received in the UK, from eastern-European f.m. broadcast stations, between 66 and 73MHz have exceptional strength. Harold Brodribb in St. Leonards-on-Sea and I both use ex-military receivers, the RL85 and R216 respectively, for f.m. broadcast stations. We logged these signals, at various times, on June 16, 19, 24, 26 and 29 and July 1, 2, 8, 10 and 11. "Amazing reception at 1825 on July 8, I counted 67 stations and 43 of these were fully closing the magic eye and the i.f. gain control was turned hard down," writes Harold. Depending on the magnitude of the opening the average number of stations received during these events is between 15 and 25; however, Harold found 59 at 1650 on July 1 and over 40 at 1615 on the 2nd and 1815 on the 10th.

The 50MHz Band

Signals from 50MHz beacons in Anglesey GB3SIX, Cyprus 5B4CY, Gibraltar ZB2VHF and Potters Bar GB3NHQ, as indicated in Fig. 2, were received by Elaine G4LFM and Mike Richards G4WNC in

Ringwood, Norman Hyde G2AIH, Epsom Downs, Gordon Pheasant G4RBY in Walsall and I. Norman copied GB3SIX by

meteor trail reflection early in the mornings and ZB2VHF, by the same mode, up to about 0700 on June 16, 18, 21, 22, 23 and 25. On the other days listed, he logged ZB2VHF later in the day via sporadic-E. Around 1815 on July 13, Ted Waring copied, "ZB2VHF-INFO 4M BEACON NOW OPERATIONAL". He heard it again, with a rough tone, at 2050.

The 28MHz Band

"Over the last couple of months the 28MHz band has constantly opened giving good signals from France, Germany, etc.," writes **Douglas Maxwell GMOELP** from Hamilton on July 2. Since April 25 Douglas, using a TS130V and a converted vertical CB antenna, has worked 27 countries.

During June and July 28MHz gave us a nice selection of signals, as you can see from the Amateur Bands section this month.

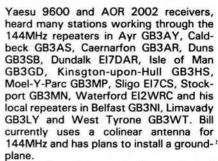
Propagation Beacons

In Belfast, Bill Kelly reports hearing many Italian stations in QSOs via the Marconi Robot, IY4M, at 0900 on June 15. He remarks, "June was good on average, the higher bands being open most of the time, even though the skip was centred generally around Europe. Although Gordon Pheasant feels that the South American activity was not so good this time, he did log signals from LU1UG, PY2AMI and PY2GOB, on most of the days between June 15 and July 5 indicated in Fig. 3. "EA3RES, Barcelona, repeated his signal like a beacon on July 3, but only on the one day," writes Ted Owen, Maldon. In Storrington, Fred Pallant G3RNM heard "TEST PAOETE" on 28-310MHz at 1625 on June 29. My thanks to Chris van den Berg, The Hague, Bob Hearn GOBTY in High Wycombe, Don Hodgkinson GOEZL in Hanworth, Norman Hyde, Bill Kelly, Lawrence Morgan, Ted Owen, Elaine and Mike Richards and Ted Waring for their 28MHz beacon logs which, as usual, made Fig. 3 possible.

Don Hodgkinson received signals from the 144MHz beacons in Angus; GB3ANG on 144-975MHz, on June 20, 21, 22, 23, 24, 27 and 29 and Cornwall GB3CTC on 144-915MHz, France FXOTHF on 144-895MHz and Wrotham GB3VHF on 144-925MHz almost daily from June 14 to July 11 inclusive. Chris van den Berg added the German beacon, DLOPR, 144-910MHz to the list.

Tropospheric

Among the stations that Douglas Maxwell worked on 144MHz during the good conditions between June 19 and 21, were 5 PAOs and GM1JAY/A on the Island of Skye. He also heard signals from DL, ON and SP, but could not raise them. Between June 15 and 29 Bill Kelly, equipped with



I noted an increase in the number of repeaters audible on each channel on June 15, 21 and 27. "The big event on v.h.f. was the tropo lift into PA and DL around June 21," writes Lawrence Morgan GMOATO. He worked 14 Dutch and 7 German stations on the 20th and LA8OJ on the 22nd. "The German beacon DLOPR on 144·910MHz was audible all weekend but at its best, peaking 599, on the 21st," said Lawrence. He added, "Although I am restricted to 144MHz, I heard that the 432MHz band was also good during the lift."

Simon Hamer reports that during the evening of the 21st he met a group of radio amateurs from Surrey who were working stations on 144MHz in Belgium, Denmark, Germany, Holland and Sweden.

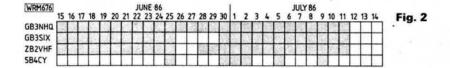
Apart from June 23 and July 6, the atmospheric pressure between June 15 and July 14 remained where all v.h.f. operators like to see it, at 30-0 inches (1015mb) or above. The pressure readings in Fig. 4 are slightly rounded and were recorded at noon and midnight on a Short and Mason barograph installed at my QTH. As usual, tropospheric openings occurred shortly before the positive falls in pressure on June 22 and July 5.


"There have been several very good openings on 144MHz including one on July 10, perhaps the best, when the band was still open to northern Europe and Scandinavia at midnight," writes Don Hodgkinson. He added, "I have worked into GM several times, plus EI, GD, GI and PA, as well as Cornwall and the Isle of Wight in G-land." Don is still looking for QSOs on 144MHz in GJ, GW, GU, ON, LX and northern France.

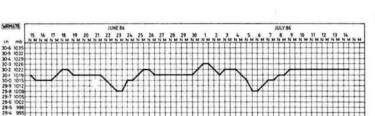
Chris van den Berg heard signals through the 144MHz repeaters in Belgium—ONOAN and ONOOV; Holland—PI3AMR and PI3BMA; Norfolk—GB3NB on July 1 and the Norfolk and Belgian repeaters consistently until the 8th. "GB3WR on RO and GB3BB on R4, were well up around 0900 on June 29, "said Phil Englehard.



Fig. 1: The sunspot drawing from Patrick Moore







Band II

Throughout the period of June 15 to July 14 the now well occupied domestic broadcast band, 88 to 104MHz, was subject to both sporadic-E and troposheric openings. The former bringing DX signals for short periods from Italy and Spain and the latter for longer periods from many continental countries

In Bangor, John Holmes added a masthead pre-amplifier to his 6-element rotatable Yagi and writes, "On June 25, the pre-amp was fitted and things really started to happen. BBC Radios 1 from Oxford and 3 from Divis made a rather

startling appearance overpowering a lot of the more local stations". During the improved conditions on the 26th, John logged BBC Radios Cleveland, Derby, Devon and Newcastle, ILRs Beacon, Chiltern, Hereward and Wyvern and about 10 French stations between 95 and 104MHz.

Fig. 4

On June 22, Chris Wood in Durham, using a DX-360 receiver and chimney mounted dipole, received Radios Cleveland, Hallam, Humberside, Tees and Penine Radio. Stewart Russell in Angus, using a Panasonic RX-C39DL, heard programmes from Radio Cleveland in stereo on 96-6MHz on the 21st and a German station around the same frequency.

Stewart was among those DXers who logged the Spanish stations in Band II earlier in June. Early in July, Chris counted 11 French stations in the band. I received strong French signals at the home QTH between 96 and 100MHz on June 21 and 24. While using my Plustron TVR5D, with its rod antenna, in Mitchelham Priory car park on July 1, I heard these signals again.

'The best time for v.h.f. broadcast reports is between 0500 and 0900GMT," writes Bill Kelly. He received signals from BBC Radios Cymru, Lancashire and Merseyside, ILRs City, Clyde, Piccadilly and Redrose and RTE-2 and Sunshine Radio from Dublin and transmissions from Radio Na Gaeltachta, especially for the Irish-

speaking communities.

On June 20, Harold Brodribb added a Sanyo music centre to the broadcast listening section of his station thus gaining him more sensitivity and an extended frequency range. Harold logged a wide variety of French stations, sometimes in good stereo, from June 22 to 29 inclusive and on July 1, 4, 9 and 10. He also identified BRT's Programme 11, 98-6MHz on June 22 and Programmes 11 and 111, 90-4MHz, on July 9.

Broadcast listener, lan Smith in Paisley, using a Grundig Satellit 1400SL receiver and a Datong AD370 active dipole, received Programmes 1 and 11 from Norway during the late afternoon of June 20 and 21; E. Germany BR3 at 1618 on the 29th; France-Inter at 1705 on July 1 and a variety of programmes from Austria, Czechoslovakia, East and West Germany and Yugoslavia, between 1858 and 2044 on the 8th. "I counted many more stations, but could not identify them," said lan, although his impressive log includes such idents as Beograd, BR3 and 5, Hvezda, RIAS 2 and SWF-1. In Macclesfield, Phil Englehard GODNB received the Les Platons BBC R3 and 4, BBC Radios Devon, Jersey R4 and ILR Piccadilly Radio around 2200 on June 26, BBC Radios Ulster, Divis, and RTE-2, early on the 29th and Radio 4 from Sandale and Radio Cymru, Wenvoe at 0520 on July 2.

A glance at Fig. 1 shows that readers made the most of the Sporadic-E openings on Band I, 48-68MHz.

Band I

David Meredith in Dudley saw pictures from Austria, East Germany and Portugal for the first time. He also sent in photographs of the Hungarian clock caption, Fig. 2, and an interviewer from Spanish TV, Fig. 3.

Neal Smythe in Penyrheol uses a JVC CX500GB and an "X" antenna for Band I. He made a good start this year with a test card from Iceland (Fig. 4), RUV Island, and pictures from Italy, Rumania and Scandinavia.

Edwina and Tony Mancini in Belper photographed signals from E. Germany, the DDR ident (Fig. 4), the Portugese RTP ident (Fig. 6) and a news caption from Poland (Fig. 7).

Arabic captions were reported by the Mancinis on June 5 and Simon Hamer in New Radnor on July 1. Ian Smith saw an Arabic caption for a few seconds around Ch. E4 at 1852 on June 5, he says this was

followed by a young lady singing in Arabic, A Portugese test card, RTP LISB1, on Ch. E3 was reported

Post reports to arrive by September 26

by the Mancinis and Harold Brodribb in St. Leonards-on-Sea.

The following clock captions have been reported; DR-YLE-Finland; Denmark: MTV—Hungary; RUV—Iceland; NRK-Norway; TVP-Poland; RTP-Portugal; JRT-Yugoslavia. There are also regional idents; Bratislava-Czechoslovakia; Grunten and Saarland -Germany; Bagn, Bremager, Gamlem, Kongsberg, Melhus, Steigen-Norway; Aitana-

David Meredith saw the news caption Tagesschau from Germany and Sumario from Spain. The Mancinis reported Televisni Noviny from Czechoslovakia. Most people saw dt from



-Harold Brodribb

-Ron Ham

-Simon Hamer

-Tony & Edwina Mancini

-David Meredith

-Lawrence Morgan

-Gordon Pheasant

8--lan Smith

-Neal Smythe

10—Keith Chaplin

11—lan Davidson

12-Frank Brisley

| Country | 1 | 2 | 3 | 4 | 5 | 6 | 7 | 8 | 9 | 10 | 11 | 12 |
|---|--------|-----|-------------|------------------|--------|-----|---|-------------|-------------|-------------|--------|--------|
| Albania Austria Czechoslovakia Denmark East Germany | x | | X X | X | X X | | x | x | X X X | X X | X X | |
| Finland Hungary Iceland Italy Norway | x | XXX | X X X | X X X X | x x | X | | X X X | X | X X X | X X | X |
| Poland Portugal Rumania Spain Switzerland | X X | X | X X | X X X | X | x | | X X X | X X X | X | x x | x x |
| Sweden USSR West Germany Yugoslavia | x | X | X X | X X X | X X | XXX | х | X X | x | X X X | X | |



Poland, BPEMR and HOBOCTN from the

USSR.

lan Smith in Paisley uses a Realistic Portavision, with switchable French system, and a Datong AD370 active dipole. He sent in an interesting log which included Kosice TV—Czechoslovakia, Hiradastehnika—E. Germany, Hemnes and Steigen—Norway, Aragon—Spain, Estonia—USSR, Ljubljana—Yugoslavia.

For Frank Brisley in Peterborough the most consistent pictures have been from Spain. He logged a test card and teletext from TVE-2 amongst other things on July 11 and RTP LISB1 and RTP Porto on the 14th.

Tropospheric

"Bands IV and V have been pretty active recently," wrote **John Holmes** from Bangor on June 30. He logged pictures from Border Television at Caldbeck, Central at Waltham, Granada at Doncaster, Tyne Tees at Bilsdale and Pontop Pike and Yorkshire at Emly Moor.

I observed co-channel interference on several u.h.f. channels during the evenings of June 21 and 26 and received test cards from Belgium RTBF-1 in Band III on June 23, 28, 29 and July 2. At 0842 on the 1st I received a German caption on Ch. E9, ARD/ZDF Beginn 9.45 Uhr, followed by their programme schedule.

I took my Plustron TVR5D out portable in East Sussex, and using its own rod antenna I logged strong, negative image pictures from France on Chs. F5 and 9.

During the afternoon of June 21, the Mancinis watched teletext from RTBF-1 on Ch. E8 (Belgium) and on days 20, 22 and 30 they watched programmes from Denmark on Chs. E5, 7, 9 and 10. TDF Canal Plus was received on June 17, 21, 22, 26 and 20 and then Radio Telefis Eirean was seen around midday on the 20th, 21st and fairly constantly during the morning of the 22nd.

Between 1400 and 1640 on the 20th they received a test card from Norway NRK

Bjerkreim on Ch. E6. Around midnight they saw the next day's programme schedule with DR in large letters at the top of the screen and the word Radioavisen underneath, this was followed by the DR Danmark test card.

At 2052 on the 21st I saw a Dutch quiz programme in full colour followed by adverts and a film called *The Greek Tycoon*, on Ch. 54

"There was a good tropo opening on June 20/21" wrote **Gordon Pheasant** from Walsall. He watched Dutch TV in colour on Ch. E4 at 1945 on the 20th, then on the 21st at 0830 he saw their test card +PTT NED 1 on Chs. E4, 6 and 7, the programme Bayern Vorn in colour from the German ARD on Ch. E9 at 1958 and very strong Dutch TV on Ch. E4 in colour at 2100

Also on the 21st Simon Hamer received pictures from Belgium-BRT-1 Niews on Ch. E10 and RTBF-1 Journal Tele-jt on Ch. E8; Denmark-world cup football with Danish commentary, a sub-titled German film on Chs E5, 6, 7, 8 and 10; E. Germany—DFF on Ch. E11; Holland—NED-1 on Chs. E4, 5, 6, 7 and 39 and NED-2 on Chs. E27, 31, 45 and 54; W. Germany-a John Wayne film and logo from ARD-1 on Chs. E8, 9, 10 and 11, world cup football from ZDF on Chs. E34, 35 and 37, film awards with German commentary from ARD/WDR-3 on Chs. E48 and 49. On the 26th, Simon again logged pictures from Belgium; France—TDF Canal Plus; Ireland-RTE-1 on Chs H and F and RTE-2 on Chs. I and J: Holland in Band III and France in the u.h.f. band. While looking for BBC-1 Scotland he found +PTT/TS1 a Swiss/ Italian political programme came up with a corner Swiss ident at 2120 on Ch. E34. In addition he received Band III signals from Belgium and France again on the 29th.

At 1610 on June 17 Harold Brodribb watched from Belgium—Wavre—on Ch. E8 and a test card, marked 1100, from Luxembourg—RTL Plus—on Ch, E7 at 0900 on the 18th. He received signals

from Belgium on Ch. E8 again on June 28, 29 and July 2 and 10. When tropo conditions are right, Harold usually has a good haul of pictures from France in Bands III, IV and V. this time he logged French stations, on several channels in each Band, on June 15, 18, 26 to 29 inclusive and July 1.

During the good conditions on June 20, 21 and 23, **Keith Chaplin** in Barrow-on-Soar received pictures from Dutch transmitters at Ijsselstein, Roermond, Smilde and Markelo on Chs. E4, 5, 6 and 7 respectively and Ijsselstein and Goes on Chs. E27 and 29. He also logged captions or test cards from Belgium—BRT-1 Journaal and RTBF; Denmark—DR on Ch. E7; France—Canal Plus on Ch. E5; Germany—ARD-1 on Chs. E7, 9 and 10 and ZDF and WDR on Chs. E35 and 45. In Carmarthen, **Ian Davidson** received negative pictures from France on Chs. 21, 24 and 27 at 2040 on July 10.

News from India

"Our sporadic-E season started on May 3 and as I write this report I have a very clear picture of a Russian test card on Ch.2. It is an absolutely clear and sustained picture for the last 20 minutes. Yesterday I watched the world cup football between France and Russia, on Ch.3 from the USSR," wrote Major Rana Roy, from India on June 12. Rana received pictures from Dubai TV on May 3, 11 and 13 and the USSR on May 3, 9, 10, 11 and 12. At 1405 on the 3rd Rana saw an Arabic film on Dubai TV interrupted for prayers and the caption seen in Fig. 8. Soon after a YL presenter made an announcement in Arabic and then the film continued.

A Dubai presenter, Fig. 9, was seen again at 1824 on the 11th between a film about wild life on the Sulawesi Islands, dubbed in Arabic, a musical programme and a feature film called *The Amazing Cinema Era*. With a bit of fine tuning around Ch.3 at 1900, Rana found another Arabic station showing an American feature film with Arabic sub-titles and at 1910 one of

NEW CONTINENTAL STANDARD TV!



YOKO MODEL F1

VHF/UHF SYSTEM B/G/I Operation

£89.95

NEW FROM AERIAL TECHNIQUES -

the YOKO MODEL F1 5" mono multiband TV for full Band 1, Band 3 and UHF TV/DXing coverage or for Continental travelling. This high gain chassis features System B/G/I (5.5/6MHz) sound spacings for UK and Continental usage, switching is automatic between the various systems and with an exclusive sound muting (squelch) facility (cuts out the 'shash' in no signal conditions). The front panel includes a clear slide rule tuning scale, band change and other essential user controls with unique 'Band in use' different colour indicator LEDs. The integral telescopic whip or external aerial input jack feed into the low noise tuner via an internal 'booster' wideband amplifier to ensure optimum gain, signal/noise over the wide tuning range.

Sound output is from an internal 3" speaker or external 3.5mm jack for earpiece or extension 160hm speaker.

Sound output is from an internal 3" speaker or external 3.5mm jack for earpiece or extension 16ohm speaker.

Three way power options from an internal dry or rechargeable battery pack, an external 12v source (lead supplied) or via the supplied AC mains PSU. The attractively styled grey cabinet features a carrying handle doubling as a stand, weighs just 2kg and is a compact 4.6(w) × 7.6(h) × 10(deep) inches. We're the SOLE UK IMPORTER for this high quality KOREAN made TV – further technology innovation by AERIAL TECHNIQUES.

YOKO model F1 multiband VHF/UHF 5" screen TV (System B/G/I) £89.95 Carriage UK – £4.95; elsewhere POA.

We are the specialist aerial company for all installations – domestic, fringe, distribution or DX. Our Catalogue at 65p tells you all, please include SAE with enquiries. TVRO satellite systems for 11GHz supplied at very competitive prices; we are appointed dealers for SALORA and LUXOR Multi-standard TV's. For catalogue send large stamped (22p) addressed envelope.

All prices inclusive of VAT

Delivery 7-10 days. ACCESS & VISA Mail and Telephone orders welc



AERIAL TECHNIQUES (PW) BARGUAYCARD

11, Kent Road, Parkstone,

Poole, Dorset, BH12 2EH. Tel: 0202 738232.



ANTENNA TUNER

For outside or INDOOR antennas, end-fed LONG WIRES or dipoles, BOOST DX and reduce interference 100KHz-30MHz in 6 overlapping ranges, IDEAL for FRG7700 etc or 10W tx, BANDPASS design (not just usual high pass) with pre-wound high Q coils and expensive air dielectric capacitor only £28.20, also adapts to WAVEMETER, field strength meter etc, get MORE DX.


RARE DX UNDER QRM? DIG it OUT with a Tunable Audio Notch Filter, between receiver and extension speaker, BOOST your DX/QRM ratio, 40dB notch, £19.90, hear WEAK DX.

Each fun-to-build kit (ready-made to order) includes ALL parts, pcbs are fibre glass, instructions, CASE, by-return postage, (Europe same, Giro 21.923.4000), and list of other kits.

CAMBRIDGE KITS

45 (PK) Old School Lane, Milton, Cambridge.

J. BIRKETT



RADIO COMPONENT SUPPLIERS

25 The Strait Lincoln, Tel. 20767 (LN2 1JF)
Partners J.H.Birkett.
J.L.Birkett.
J.L.Birkett.
J.L.Birkett.
J.L.Birkett.
TOYO CRYSTAL FILTER 10.7Metz BW± 7.5kHz @ £1.95.
TRANSMIT-RECEIVE PIN DIODES VHF 5 for 60p, UHF 5 for 75p.
ITT CRYSTAL FILTER 17po PNPH.71T 455kHz @ £1.95.
TOKO MECHANICAL FILTERS Type NPH.71T 455kHz @ £1.95.
TOKO MECHANICAL FILTERS Type NPH.71T 455kHz @ £1.95.
CRYSTALS HC18U 5.998MHz, 15.9744MHz, 36MHz, 66.986MHz, HC25U 6.075 MHz, 26.583MHz, 53.675MHz @ £1.00 each.

CHYSTALS HC16U 35500m2.

© £1.00 each.

CARBON MIKE INSERTS 25p each. 5 for £1, 100 for £15.

CARBON MIKE INSERTS 25p each. 5 for £1, 100 for £15.

SIDE BAND FILTERS 10 7MHz 2 4KHz @ £5.95 each.

POWER MOSFETS VN1 0KM @ 50p, WM211 @ 40p, VN1 0LM @ 40p,

ARI SPACED VARIABLES Small 500-5000.1 @ £1.95, Medium Size 500+500p.1. @ £1.80, Large

500+500p.1 @ £1.95, 10p.1 @ £1.50, 100+200p.1 @ £1.80, 200+300p.1 @ £1.60, 250+250+20+20+20p.1 @ £1.60,

250+500p.1 @ £1.95, 10p.1 @ £1.50, 100+200p.1 @ £1.60, 200+300p.1. @ £1.60, 250+250+20+20p.1 @ £1.60,

AVX MULTILAYER CERAMIC AXIAL CAPACITORS Sub-Min 1000p.1. 100-w 25p Doz.

*4 DNI DIL OP-AMPS 710, 741, 747 All @ 20p each.

AVX MULTILAYER CERAMIC AXIAL CAPACITORS Sub-Min 1000p.f. 100/w 25p Doz. 14 PM Dil. OP-AMPS 710, 741, 747 Ali v 20p each. PLASTIC POWER TRANSISTORS NPN 2SC1096 10 watt 60MHz, 2SC1226 10 watt 70MHz, PNP 2SA899 10 watt 70MHz, Ali w 45p. 1000 MULLAND CR25 RESISTORS Assorted for £2.50. 10 WATT ZENER DIODES 18, 22, 33, 56, 68, 100 volt. Ali w 50p each. 6 VOLT SPCO REED SWITCHES w 20p, 6 Volt Polarised SPCO Reed Switches (w 20p. WIRE ENDED 0.1UF 400VW CAPACITORS (w 10p each. 10 VOLT SPCO) FOR SWITCHES (SCR3) 600 Pv 25 Amp (w £1.50 each. 10 VOLT SPCO) FOR SWITCH S

NEW FROM SONY AIR-7 MONITOR AM 150KHz-2194KHz AM 108-136MHz WFM 76-108MHz NFM 144-174MHz

WHM 76-108MHz NFM 144-174MHz

The new Sony Air-7 is a superb new monitor having features so far unmatched in a single hand-held monitor by any other manufacturer. Its frequency coverage makes it ideal for airband, public service or marine band monitoring, plus normal domestic use. Highly sensitive, this receiver does everything you could ever desire in one package. The LCD digital display means clear frequency display even under bright illumination and the PLL circuity ensures drift free reception. Frequency is selected by key-add entry or electronic tuning and there is provision for disabling the keyboard. 10 memories are provided for each of the 4 main ranges (40 in total) and comprehensive scanning is provided in the bands 108-174mHz. Either full band or memory scanning is provided in the bands 108-174mHz. Either full band or memory scanning is provided in the bands 108-174mHz. Either full band or memory scanning is provided in the bands 108-174mHz. Either full band or memory scanning is possible at a rapid rate. Additionally, delays may be programmed into each memory channel. Cartain channels only may be scanned and any channel can be designated the "priority" channel. Accessories include BNC helical, battery cartridge shoulder strap etc. Options available: "echargeable battery cartridge shoulder strap etc."

PLEASE NOTE, unlike some versions on the market, these are not "grey imports" and therefore have both the full frequency coverage and the backing of SONY UK. No other amateur radio dealer in the UK can offer you this guarantee. Be warned!

SONY 2001D + AIRBAND OPTION & AC PSU!



Angus Mckenzie in Amateur Radio Magazine says "probably represents the best portable radio that one can get" and "far superior to anything that I have fried". We can only agree with his comments. It is a truly superb communications receiver that is completely portable covering 0-15-30mHz, 76-108mHz/WFMI plus 1161-38mHz. AM airband. We can only touch on the features here such as Synchronous detector and for reduced interference; Switchable USB/LSB with separate fifter; S5mHz first IF for good image response; both electronic and manual tuning he latter with dual speed; signal metering; RF gain cortrol; 32 programmable memories with scanning, search facility, 4 event timer; 24/15 pour clock; LCD readouts; mains power supply included; etc. etc. We have used this radio extensively on the office desk and it is a delight to be able to listen to the DX on Henltz; the natters on 35mHz and the latest news from Radio Australia. For home use an external aerial socket is provided and under these conditions it compares well with even the most exotic receivers. In stock now!

ALSO IN STOCK A.N-1 ACTIVE AERIAL KIT £49.00 CARRIAGE ON ALL ABOVE £2.50



JUST PUBLISHED 26-2250MHz No-Gaps!

THE COMPLETE VHF/UHF FREQUENCY GUIDE

★ MARINE CHANNELS
★ CIVIL & MILITARY AIR
★ POLICE, FIRE, AMBULANCE
★ SPACE VEHICLES
★ HAM RADIO REPEATERS

UHF TV CHANNELS

* FULL DUPLEX DETAILS

★ PMR



THE COMPLETE

£4.95 p&p 70p

★ PMR
★ RADIOPHONES

At last the only "COMPLETE" vhf/uhf frequency guide available to the UK radio enthusiast. Not just a collection of random frequencies put together in haphazard fashion but a professionally prepared and printed guide based on the very latest information available. 64 pages packed with a mass of information about this fascinating part of the frequency range. Whatever you want to know, if its between 26 and 2250mHz this guide will quickly take you to it. In fact it would be difficult to imagine any enthusiast not having a copy of this beside him! The book very clearly lays out comprehensive details of all the services that use this part of the radio spectrum with their allocations and where applicable the separate mobile and base station frequencies. It would be impossible to list everything that this publication covers but it includes the following: All UK marine frequencies with coast station listings; civil airport and ATC frequencies; Military air including air to air and air to ground including Red Arrows; Police; Fire and Ambulance mobiles and base with duplex cross references; NASA voice channels; Russian Space spot frequencies; Weather satellites, PMR; Outside broadcast channels BBC/ITA; 2m and 70cm repeater listings; UHF TV channels; BT radiophones; now band 3 PMR allocations and much more. There is no gaps (like some publications that have attempted to copy us and then got it wrong!); every part of the spectrum is accounted for. No radio shack is complete without this invaluable guide. Send or phone today for your copy.

■ OTHER TITLES

- Other titles –

— UIHEN IIILES —
WHF/UHF AIRBAND FREQUENCY LIST
OCEANIC HF AIRBAND SUPPLEMENT
WORLD RADIO TELETYPE HF FREQUENCY LIST
AIR TRAFFIC CONTROL
AIRBAND RADIO HANDBOOK
WORLD RADIO AND TV HANDBOOK
SHORTWAVE BROADCASTING GUIDE (times & frequencies)

RETAIL & MAIL ORDER: - 18-20, Main Road, Hockley, Essex SS5 4QS.

Tel: (0702) 206835, 204965 RETAIL ONLY:- 12, North Street, Hornchurch, Essex RM11 1QX.

Tel: (04024) 204965

Visa and Access by telephone. 24 hour securicor £6.50 extra.

£3.95 £2.95 £3.95

£4.99 £17.95


£4 95

their announcers, Fig. 10, appeared. "Both Dubai TV and this Arabic TV were in strong colour," said Rana. At 1915 he photographed yet another Arabic presenter, Fig. 11.

During the afternoon of the 13th, Rana logged a children's programme and adverts from the Arabic station on Ch.3, then, on switching to Ch.2 at 1455, he found strong colour pictures from Dubai and to his delight saw a station ident caption, Fig. 12, complete with date, time and channel number.

"The programme presenter, Fig. 13, came up at 1500 preceded by a clock showing 1400 and followed by a religious programme," said Rana. He continued, "The signals on both channels faded away at 1530."

We all worry about the safety of our antennas during spells of bad weather, but what about this lot that Rana experienced on May 26?, "The wind velocity throughout the day was between 50 to 60k.p.h., but at 2030 it suddenly became calm and within a few minutes came the sand storm with wind speeds up to 110k.p.h. Instead of rain, it was sand falling from the sky and it lasted for about 6 hours. There was a power failure, the water supply stopped and many trees, telephone poles and power lines came down. This time I had ensured that I had a double strand of stay wire on my antenna and hence it was saved. In the morning we found a two feet high heap of sand against our walls and our house was full of sand which came in under the doors and windows.



D. Lawton, "Grenehurst", Pinewood Road, High Wycombe, Bucks HP12 4DD.

MW BROADCAST BAND DX

Reports to: Brian Oddy G3FEX, Three Corners, Merryfield Way, Storrington, W. Sussex RH20 4NS

The construction of loop antennas in readiness for the winter DX season seems to be a popular activity with many *PW* readers just now! Listeners who have previously been using fixed wire, ferrite rod or whip antennas on the l.w. or m.w. bands will be in for a whole new experience when DXing, because a really good loop antenna will enable a weak station to be separated from a stronger one on or close to a

particular frequency.

Many interesting and varied designs are being built and tested just now and certainly the most ingenious idea this month comes from Alan Jarvis of Cardiff who has hit upon the idea of using a child's "Hula Hoop" as the basis for his design! Costing a mere 35p from a local toyshop, the Hula hoop is a little under one metre in diameter and makes an ideal former through which Alan fed several lengths of 8 core cable and wired each conductor in series with the next at the starting point, to form effectively the main coil of the loop and a single 26s.w.g. conductor was then passed inside the hoop to form a secondary coupling coil to complete the loop construction

In view of the relatively large diameter of this "Hula Loop" antenna, the details of its performance will no doubt interest many DXers and I will report on these as soon as they are available from Alan.

DX Report

Note: All frequencies in kHz: Time in UTC = GMT)

Transatlantic DX: The winter DX season will soon be here again, for the hours of darkness are gradually increasing. Newcomers to m.w. transatlantic DXing should bear in mind that the most consistent signals received throughout the year in the UK are from CJYQ on 930, located in St. Johns, Newfoundland-which make a good pointer to band conditions! Signals from this station, which broadcasts a good deal of pop music, arrive in the UK gradually earlier as we move into the winter period. Bill Kelly has been hearing CJYQ in Belfast around 0125 recently, but during the longest nights it may well be heard as early as 2300!

Another Newfoundland station worth looking for is CKYQ, located in Grand Bank on 610—Bill has been listening to baseball games recently via this station at 0230. Graham Powell also logged it while monitoring the band with his Trio R2000

receiver in Pontypridd. Two other Canadian stations were noted in his log at 0300, namely


CFRB 1010 and CHUM

1050—both in Toronto. One of the most frequently heard stations in the USA just now is WMRE located in Boston, which broadcasts memories and music from the past, hence its name "The Memory Station", look for this one on 1510 around 0115.

by Brian Oddy G3FEX

There are many stations in the Caribbean and in South America which can be received in the UK during the night, if you can stay awakel Signals from The Caribbean Beacon, Anguilla, are often excellent on this side of the Atlantic, Bill listened to an Evangelical programme at 0005 on 1610. Graham heard several interesting stations from South America between the hours of 0000 and 0330, including Radio Globo in Rio, Brazil, on 1220. This DX station also seems to be a very consistent signal in the UK and can often be heard as early as 0015. Radio Capital on 1040 and Radio Globo on 1100, both located in Sao Paulo, Brazil, were logged by Graham around 0100, but signals from stations in Venezuela seem to become audible rather later. Radio Mundial 1020, Radio Coro 1210 in Coro and Radio Vibracion 1470 in Caraparo were received around 0300.

Other DX: A very impressive log of European DX by anyone's standard, has been sent along by young David Jones of Walton, Liverpool. Checking the band from dusk with his ITT Golf 330 receiver and whip antenna he received successfully between 2011 and 0059 Erfurt, E. Germany 1170; AFN Stuttgart, W. 'Germany 1143; Zagreb, Yugoslavia 1134; La Louviere, Belgium 1125; BBC WS' Viá Orford-



ILR County Sound QSL card

ness 1296; Neumunster, W. Germany 1269; BRT Beltem, Belgium 1512; Brest, France 1071; Kalundborg, Denmark 1062; Hamburg, W. Germany 972; Toulouse, France 945; Stargard, Poland 1503; Marnach, Luxembourg 1440; Radio Tirana, Luxembourg 1440; Radio Tirana, Luxembourg 1458; TWR Monte Carlo, Monaco 1467; Radio Bremen, W. Germany 936; Madrid, Spain 918; RAI Milano, Italy 900; Wien-Bisamberg, Austria 1476; Langenberg, W. Germany 1593; Alger, Algeria 891; DDR Burg, E. Germany 783; RAIS Berlin, W. Germany 855; Munchenlsmaning, W. Germany 801; DLF Braunschweig, W. Germany 756; Flevoland, Holland 747; Lille, France 1377; Bodensee, W. Germany 666 and Marseille, France 675.

Once again ILR Capital Radio has been heard in distant places, it's Dendermonde, Belgium, this time and Maurice Andries has received a QSL for his reception of their signal at 0012 on 1548. Alan Williams of Helston, Cornwall, has had a QSL from Vatican Radio which he heard on a new Philips D-7254 Cassette Radio at 2030 on 1530. Alan has been listening on 1368 to Manx Radio, Isle of Man, in the evenings at 2100. Bill Kelly sent along to me some interesting notes about the unique history of this station, which started broadcasting in June 1964, long before commercial radio became part of everyday life in Britain.

Listen out for Manx Radio at dusk and send them along a detailed report—if you would like to know more about this station, ask them for their leaflet on the station history.

Sheila Hughes of Morden has been enjoying the special programmes for DXers broadcast by BRT Belgium 1512 at 2100. She intends to write off for more details of their Club. Wyn Mainwaring G8AWT of Cowes, a regular listener to this programme, says the signal there has been suffering from deep fades recently, which make reception difficult.

The I.w. band has been attracting the attention of Tony Bernascone and Tim Shirley following the changes which took place last February below 200kHz. At his listening post in North Ormesby, Tony uses a diamond shaped loop antenna with 0.5m sides in conjunction with a Panasonic DR48 receiver and has established that DLF Doneback (Germany), Brasov (Rumania) and Ufa (USSR) share 153; Allouis (France) is on 162; five locations in USSR plus Nador (Morocco) use 171; Stimme Der DDR Oranienburg (E. Germany) is on 177; Europe No. 1 Saarlouis (W. Germany) is on 183 and Motala (Sweden) is on 189.

Tim has been using his new Trio R600 receiver in Bristol to check the band and

| Freq (MHz) | Station | | 1 | 2 | 3 | 4 | 5 | 6 | 7 | 8 | 9 | 10 | 11 |
|------------------------------|--|---------------------------------|---|---|-----|---|---|---|---|---|---|----|----|
| 603 | Invicta Sound | ILR | | | X | Т | Г | X | | | X | x | |
| | Radio Cornwall Radio Bedfordshire | BBC BBC | | | X | x | | x | x | X | x | | |
| 657 | Radio Cornwall | BBC | | | | | Т | X | | x | | | |
| 666 666 | Devonair Radio Radio York | ILR BBC | | | x | x | | X | | x | X | x | x |
| 756 | Radio Cumbria | BBC | | | X | | Г | | | x | | | x |
| | Radio Kent Radio Leeds Severn Sound | BBC BBC ILR | | | x | x | | | x | x | X | х | x |
| 792 | Chiltern Radio | ILR | | | | | | | X | | X | X | |
| 801 | Radio Devon | BBC | | | X | | | X | | | X | | |
| 828 828 828 | 2CR Radio Aire Chilton Radio | ILR ILR ILR | | | x | x | | X | | | x | x | |
| 837 | Radio Leicester | BBC | | | X | X | х | | | | Х | Х | |
| 855 | Radio Norfolk | BBC | | | | X | | | | | X | X | X |
| 873 | Radio Norfolk | BBC | | | | X | Г | | Г | | X | Х | |
| 954 | Radio Wyvern | ILR | | | X | | Г | | х | | | | |
| 990 990 990 | Radio Devon Beacon Radio Hallam Radio | BBC ILR ILR | | | X | x | | | | | X | x | |
| 999 999 999 | Radio Solent Red Rose Radio Radio Trent | BBC ILR ILR | | | XXX | X | | | | x | X | | |
| | Downtown Radio Radio Cambridgeshire | ILR BBC | | | X | x | X | | | | x | x | |
| 1035 1035 1035 1035 | Radio Sheffield Radio Kent Northsound Radio West Sound | BBC BBC ILR ILR | x | | X | X | | | | x | x | x | x |
| 1107 1107 | Moray Firth Radio Radio Northampton | ILR BBC | X | | X | x | | | | | x | x | X |
| 1116 1116 | Radio Derby Radio Guernsey | BBC BBC | | x | X | X | | x | | | X | | |
| 1152 1152 1152 | LBC Radio Clyde Metro Radio BRMB Plymouth Sound Piccadilly Radio | ILR ILR ILR ILR ILR | | | XXX | | | x | X | | X | | x |
| 1161 | Radio Broadland Radio Sussex Radio Tay Viking Radio | IBA BBC ILR ILR | | | X | x | * | x | X | | x | x | х |
| 1170 1170 1170 1170 | Swansea Sound Radio Tees Radio Orwell Radio Victory | ILR ILR ILR ILR | | | XXX | | | x | X | | x | | |

| Freq (kHz) | Station | | 1 | 2 | 3 | 4 | 5 | 6 | 7 | 8 | 9 | 10 | 11 |
|----------------------|--|---------------------------------|---|---|------|---|---|---|---|---|---|--------|----|
| 1242 | Invicta Sound | ILR | | | X | Г | | | | | X | \Box | |
| 1251 | Saxon Radio | ILR | | Г | X | Г | | | | | X | X | |
| 1260 1260 | GWR Marcher Sound Leicester Sound Radio York | ILR ILR ILR BBC | | | x | | x | X | | | x | x | |
| 1278 | Pennine Radio | ILR | | | X | X | | | X | | | | |
| | Red Dragon Radio Hallam | ILR ILR | | | X | x | | X | X | | X | | |
| | Radio Bristol Southern Sound | BBC ILR | | X | | | | x | | | x | | |
| 1332 | Hereward Radio | ILR | | | | X | | | X | | X | X | |
| 1359 1359 | Essex Radio Radio Solent Red Dragon Mercia Sound | ILR BBC ILR ILR | | | X | | | x | x | x | X | | |
| | Radio Lincolnshire Radio Sussex | BBC BBC | | | | X | | | | | x | X | |
| | Essex Radio Radio 210 | ILR ILR | | | x | | | x | x | | X | | |
| 1449 | Radio Cambridgeshire | BBC | | | | | | | | | X | | |
| 1458 1458 1458 | Radio London Radio WM Radio Manchester Radio Newcastle Radio Cumbria | BBC BBC BBC BBC BBC | | | x | X | x | X | X | x | | x | X |
| 1476 | County Sound | ILR | | | Х | | | х | | | Х | | |
| 1485 | Radio Merseyside Radio Humberside Radio Sussex | BBC BBC BBC | | | X | x | | | | X | x | x | |
| 1503 | Radio Stoke-on-Trent | BBC | | | X | | | | X | X | X | | |
| 1521 | Radio Mercury | ILR | | | X | | | X | | | X | | |
| | Pennine Radio Radio Wyvern | ILR ILR | | | X | | | x | | x | x | | |
| 1548 1548 1548 | Capital Radio Radio Bristol Radio Forth Radio City Radio Cleveland | ILR BBC ILR ILR BBC | | | XXXX | X | | X | | x | x | | X |
| | Hereward Radio Radio Lancashire | ILR BBC | | | X | | | | | X | X | | |
| 1584 | Radio Nottingham Radio Shropshire Radio Tay | BBC BBC ILR | x | | X | X | 4 | | | | X | | X |
| 1602 | Radio Kent | BBC | | | | Г | | | | | Х | | |

heard Brasov (Roumania) 153; Maykop (USSR) 173; Kiev (Ukraine) 209; Kichinev (USSR) 236 and received their QSL & Pennant; also Burg (E. Germany) 263. On: the band Tim logged Beli Kriz (Yugoslavia) 549 at 2300; Abu-Zaabel (Egypt) 558 at 0200; Murmansk (USSR) 657 at 2200; Aachen-Stolberg (W. Germany) 702 at 0100; Posnan (Poland) 738 at 2030 and Abis (Egypt) 774 at 0200.

The signals from RTE Radio 1 on 567 and 729 and from RTE Radio 2 on 612 and 1278 can be received in some areas of the UK at night via the skywave from S. Ireland. Shane Pope of Freshwater, I.O.W, who has been DXing for about a year now, logged them for the first time recently using a Hallicrafters SX28 receiver with a 10m wire antenna tuned by a home-made a.t.u. It is not often, however, that they are received during the daylight hours, but Michael Hill has been receiving RTE Radio 1 on 567 from Tullamore, S. Ireland, in Stockton-on-Tees at 1230! Another station to look for from S. Ireland, mentioned by Brian Buckley of Dungannon, N. Ireland, is Radio Na Gaeltachta which broadcasts on 540, 828 and 963 in Gaelic-of special interest if you are making language identification recordings.

News From Down Under

Writing from Southport, Australia John Ratcliffe says that he has been building a I.w. version of the little Reflex receiver to see if he could hear the I.w. BBC Droitwich signal on 200kHz around 4am local time on their shortest day-June 21! He found it necessary to add an antenna coil to the circuit so that he could couple in his outside wire antenna and also provide a wavetrap to eliminate 4GG-a local m.w. station which swamps the set! Tests so far indicate that a signal is present on 200kHz at 4am, but too weak to identify! Two points mentioned by John which will interest other builders—(1) NiCad cells are far less noisy than dry batteries, (2) use high impedance (2000Ω) headphones with the basic design, if not available, add an emitter-follower stage to match into low impedance headphones.

- Stewart Russell, Forfar
- -Alan Williams, Helston
- Brian Buckley, Dungannon
- Bob Fields, Immingham David Jones, Walton
- Shane Pope, Freshwater
- -Francis Hearne, Bristol
- 8—Bill Kelly, Belfast
- 9—George Morley, Redhill 10—G. Bedwell, Weybourne
- 11—David Middlemiss

Local Radio DX

One of the joys of this branch of our hobby seems to be that the best time to listen is often during daylight hours! There has been plenty of activity again this time and many of the stations have been received over considerable distances! Writing from Bristol Francis Hearne used a Sharp GFA3 stereo receiver with a whip antenna to compile his impressive list for the chart.

'Radio London, Radio Bristol and Red Rose Radio were the difficult ones' Bob Fields who uses a Vega 215 receiver in Immingham. David Middlemiss has obtained a Yaesu FRG-7 receiver with Timestep digital readout and has been putting it to good use to check out the local radio DX scene in Eyemouth, Berwick. "I

have found the BBC stations to be good verifiers in general, with the IBA being rather poor, many not replying at all!" says Brian Buckley.

Many of the PW readers who saw my note about the Red Dragon DX programme from Cardiff in the July issue have been trying to track down the Red Dragon in their area. George Morley of Redhill says "It can be received here on 1305 during daylight, but is only just intelligible, while on 1359 Chelmsford rules, OK!" John Parry G4AKX of Northwich, Cheshire, says "No go here I'm afraid, as on 1305 there is a pirate and on 1359 I heard ILR from Coventry". Alan Curry of Stockton-

on-Tees says, "I have tried to pick up Red Dragon Radio but no success—it's possibly too far away from my QTH".

The Red Dragon can be heard in Belfast on 1359. "... very nice of Red Dragon to do a DX programme", writes Bill Kelly. Ron Pearce of Bungay says, "I listened out ... but only got a French station on 1305 and hadro assex on 1359. Writing from Macclesfield Philip Rambaut says, "After dark, several stations were heard on both frequencies, but I did manage to identify the same tune being broadcast on both frequencies at the same time—this would certainly emanate from Red Dragon".

I am preparing a chart of the areas covered by Red Dragon Radio during daylight and darkness, so your help to look for it would be appreciated and a couple of clues might enable you to track it down—it was last heard on 1305 and 1359kHz!

QSL addresses

BBC Radio Nottingham, York House, Mansfield Road, Nottingham NN1 2BE.

BBC Radio Stoke-on-Trent Conway House, Hanley, Stoke-on-Trent, Staffs ST1 1JJ.

RTE Radio 1, Donneybrook, Dublin 4, S. Ireland.

IN BROADCAST BANDS

Reports: as for Medium Wave DX, but please keep separate

For the Newcomer SWL

Since the early days of radio, numerous types of antenna have been evolved and many of these may well have common features, but certain characteristics will make one particular design different from another and perhaps better too. In order that these differences can be readily appreciated it is necessary to have a standard or reference antenna against which all other designs can be compared. The concept of a point source radiator, or isotropic radiator may at first seem a sensible choice, since such a radiator will, in theory, radiate equally well in all directions and receive signals with uniform efficiency. In practice however, it is virtually impossible to introduce energy into such a radiator without altering its radiation pattern. Because of this and other technical considerations, it is a purely theoretical idea with no practical counterpart whatever. A simple easily reproduced standard is what is required and the basic halfwave dipole antenna is accepted as the universal practical standard - halfwave antennas were discussed in last month's Newcomer SWL.

When comparing an antenna system with a basic reference dipole, certain measurements have to be made in order to evaluate its performance and the results of these measurements have to be recorded in the form of common terms. One term is used more than any other when discussing antenna systems and this is the decibel, spoken of as "dee bee" and written as dB. So, what then is a dB, and where did it come from?

The bel, devised by Alexander Graham Bell, was used as a means of specifying changes in sound power levels. It was rather a large unit for general use, so one tenth of a bel, called a decibel, was adopted in most practical applications.

Decibels difference = 10 log P2/P1

where P2 is the power out and P1 the power in.

The decibel then is associated with ratios of quantities based on a logarithmic scale. So it can be used to describe gains or losses in a system or provide a comparison of one level of power to another. This concept may at first appear to be confusing or difficult for most of us to understand, since we are used to thinking in terms of the actual value of a particular item based on a linear scale.

So using the formula you can see that when P2 is 10 times as great as P1, their difference is 1 bel, since the log of 10 is 1, this represents a change of 1 watt to 10 watts, or 100 watts to a kilowatt.

by Brian Oddy G3FEX

Another useful formula you can come across is

 $dB = 20 \log V2/V1$

When calculating decibel differences it is usual to place a minus sign ahead of the answer in decibels if there is a loss or attenuation in the system (i.e. output less than input) or a plus sign ahead of the answer in decibels if there is a gain in the system (i.e. output greater than input).

The greatest advantage of the decibel system, is that gains or losses in a system can be simply added or subtracted to arrive at an overall figure and in terms of antenna systems this can provide a most useful means of making comparisons as we shall see in future articles!

DX Heard

(Note: Frequencies in MHz. Time in UTC = GMT).

Conditions on the 21 and 25MHz bands: The 26MHz (11m) band can best be described as dead in the UK! Writing from Johannesburg, S. Africa, Simon Illingworth says: "The 11m band is still dead, with not a glimmer of a signal". In view of our present position in the 11 year Solar cycle, it is going to stay that way for some time to come!

The conditions have been generally poor on the 21MHz (13m) band, too, but at least there have been some signals present! The BBC World Service can be heard on 21-470 and 21-770 for a couple of hours a day at best in Johannesburg, according to Simon. The only other signals present there are from RFI France; UAE Radio Dubai; AFRTS and Radio Bucharest—well, things are a little better than that here!

George Morley received signals from UAE Radio Dubai on 21·700 at good strength in Redhill at 0640. They beam towards Europe from 0615 until 1500 with programmes mainly in Arabic, although there are a few items in English. Other stations in his log include Radio Nederlands via their relay in Madagascar on 21·475 at 0720; Radio Japan beaming to Europe via their relay in Moyabi, Gabon, on 21·625 at 1520 and WYFR on 21·525 which broadcasts to Africa from Okeechobee, Florida, USA, from 1600.

Alan Williams received signals from UAE Radio Dubai on 21-605 when testing his new Philips Cassette/Radio Model D-7254 in Helston; transmissions to Europe on this frequency commence at 1030. Alan also listened to Radio RSA from Johannesburg, S. Africa, on 21-590 at 1437. Up in Buckie, Scotland, **Julian Wood** has been hearing weak signals from Radio DW Cologne, Germany, on 21-600; this transmission is intended for Africa and may be heard in English from 1000 until 1030 when programmes change to Swahili.

The 15 and 17MHz bands: Despite the unreliable conditions just now, many interesting signals are to be found here. In the early morning, Radio Australia can sometimes be heard in the UK on the 17MHz (16m) band via the "long path". The long path is round the world via the Pacific Ocean, Central America and the Atlantic Ocean. As mainly sea path is involved, attenuation of the multiple reflections between the ionosphere and the earth along the route are lower than via the 'short path", which is mainly over land. Their 17-795 signal tends to be weak and is intended for other areas, so careful listening is necessary. Using a Vega receiver, Alan Hollingworth picked up their signal at 0505 in Southsea for the first time. and noted it in his log as SINPO 22222. George Morley has been hearing their transmission on 17-715 at 0730, but rated it as S1. Other signals noted by George in the morning include Radio Beijing, China, with songs and music in Chinese on 17-605 at 0755; Radio DW Cologne, Germany, on 17-815 with a transmission to the Middle East in Pushto/Dari at 0835 (this could be of interest to those s.w.l.s making language identification recordings); Radio Pakistan, Islamabad, beaming to Europe on 17-660 at 0900 and Radio Afghanistan, Kabul, via the USSR on 17-655, beaming to Asia at 0915.

Alan Curry of Stockton-on-Tees and Chris Wood of Washington, Co. Durham, have both mentioned the excellent signals from UAE Radio Dubai, which can be found on 17-775 from 0615 and on 17-865 from 1000, with News in English at 1330. Radio Cairo, Egypt, noted by Alan on 17-675, broadcasts to Asia in Arabic at 1300. Radio Algiers, logged by Chris on 17-745, has an English transmission at 2000.

Tim Shirley of Bristol is a regular listener to The Voice of the Andes, Radio HCJB which can be found on 17-790 in the evenings beaming to Europe and Africa from Quito, Ecuador, at 1900, their signal has often been very good recently at this time. Tim has also been listening to the Voice of Free China with some interesting programmes in English, including a series of lessons on learning the Chinese languagel These programmes are in fact relayed to Europe by a station in Okeechobee, Florida, at 2100 on 17-845 and the signal is usually good.

| Freq (MHz) | Station | Country | 1 | 2 | 3 | 4 | 5 | 6 | 7 | 8 | 9 | 10 | 11 |
|---|---|--|----------------------|------|----------------------|--------------|------------------------------|------------------------------|------------------------------|------|------|------------------------------|--------------|
| 3-215 3-230 3-270 3-366 3-915 | Radio Orion (RSA) Radio RSA SWABC 1 GBC Radio 2 BBC Kranji | S. Africa S. Africa Namibia Ghana Singapore | | | 2232 2218 2240 | | 0325 0345 2225 | 2307 2150 2157 2200 | | 2100 | | 0055 | 031! 2200 |
| 3-990 4-682 4-733 4-735 4-739 | BBC Radio Paititi Radio San Juan de Carez Xinjiang Radio Manore | Cyprus Bolivia China | | 11 | | | | 2205 | | | | | 0100 0100 |
| 4-740 4-749 4-760 4-770 4-790 | TWR Radio Santaana Yacuma ELWA Monrovia FRCN, Kaduna Radio Atlantida | Swaziland Liberia Nigeria Peru | 2012 | | 1955 | 0200 | 2215 | | 0320 | | | | 2130 |
| 4-795 4-805 4-810 4-815 4-820 | Radio Douala Radio Diff Do Amazonas SABC Radio Diff TV Burkina Radio Botswana | Cameroon Brazil S. Africa Ouagadougou Botswana | 2010 2113 2040 | | 2045 | 2230 | 2205 0135 2145 2140 | 2210 | | | | | |
| 4-820 4-830 4-830 4-832 4-835 | La Voz Evangelica Africa No. 1 Radio Tachira Radio Reloj RTM Bamako | Honduras Gabon Venezuela Costa Rica Mali | 2012 | 100 | 2103 | 0153 2329 | 0125 | 2210 | 0157 2207 0149 0409 | | | 0330 2230 0315 0430 | |
| 4-845 4-845 4-850 4-850 4-870 | Nouakchott Radio Nacional, Manus Radio Yaounde Radio Capital, Caracas Radio Cotonou | Mauritania Brazil Cameroon Venezuela Benin | 2019 | | | 0215 | 2150 2215 2205 | 2215 | 0126 0458 | | | 0220 | |
| 4-890 4-910 4-915 4-915 4-920 | ORTS, Dakar Radio Zambia Accra Radio Nacional, Macapa Moyabi | Senegal Zambia Ghana Brazil Gabon | 2120 2048 | | 2218 2204 | | | | | | | 0335 2230 0410 | |
| 4-920 4-920 4-926 4-940 4-975 | Radio Quito VLM4 Brisbane Radio Nacional, Bata Yakutsk 4VEH | Ecuador Australia Eq. Guinea USSR Haiti | 2027 | | | 0353 | | | | | | 0205 | 2040 |
| 4-980 4-985 4-990 4-990 4-995 | Ecos del Torbes Radio Brazil Central FRCN, Lagos Radio RSA Radio Andina | Venezuela Brazil Nigeria S. Africa Peru | 9 | 2144 | 2315 | 2325 0146 | 2245 0040 2155 | 2145 | | | | 2310 0200 2300 0330 | |
| 5-004 5-006 5-035 5-045 5-047 | Radio Nacional, Bata Radio Zaire Bangui Central Radio Cultura do Para Toglekope | Eq. Guinea Zaire African Rep. Brazil Togo | 2035 | 2215 | 2255 | * | 2145 0055 2205 | 2320 | | | 2330 | | |
| 5-055 5-057 5-095 | Faro del Caribe Gjirokaster Radio Sutatenza, Bogota | Costa Rica Albania Colombia | | 2140 | | 0428 | 2310 | | | | | | |

An interesting 16m station to look for at 1730 was mentioned by **Darren Taplin** of Tunbridge Wells. Radio Surinam in Paramaribo on 17-755 is a good example of the confusion which relay stations can cause on the bands for the unwary newcomer, see June 1986 *PW*, page 66. Their transmission in Dutch, with some items in English, is in fact coming from a Radio Brasilia transmitter located many hundreds of kilometres to the south of Paramaribo—in Brazil!

Apparently the BBC World Service signal from Ascension island on 17·790 is so strong in Johannesburg during the day that the S meter of Simon Illingworth's receiver is hard on the end stopl He says their 17·885 signal from Cyprus is very good, too. The signal from RCI Montreal, Canada, on 17·820, however, is non-existent in the evening there. This is certainly not the case in the UK and George Morley referred to their broadcast in English on 17·875 at 2000 as good in his log and Alan Williams mentioned that their transmission in French and English from

1430 on 17-820 is often a very good signal.

The 15MHz (19m) band is the hub of DXing activity for many s.w.l.s. John Parry G4AKX of Northwich, Cheshire, has been enjoying some morning listening tuning to the BBC's Ascension Island, S. Atlantic, relay station, 15-105 at 0730 and to the broadcast in Afrikaans to Europe from Radio RSA in Johannesburg, S. Africa, at 0830 on 15-220.

Some of the other early morning 19m signals to look out for include Radio Australia, which can be received via the "long path". Alan Hollingworth found their signal to be SINPO 32323 at 0530 on 15-320. Radio Japan, which is relayed to Europe via Moyabi, Gabon, from 0700 on 15-230, was noted by Allan Curry as SINPO 54444. KYOI, the "Super Rock" station in Saipan, N. Mariana Islands, on 15-190, has been heard by **Neil Dove** at 0920 with SINPO 35443 up in Lockerby, Scotland.

Bob Fields has been monitoring this band on his Vega 215 receiver during the day in Immingham and sent along an —Fred Pallant, Storrington —Philip Rambaut, Macclesfield —George Morley, Redhill

3—George Morley, Redhill 4—Graham Powell, Pontypridd

5—Neil Dove, Lockerby 6—Simon Hamer, New Radnor

7—John Sheridan, Mapperley 8—John Parry, Northwich

9—Maurice Andries, Dendermonde 10—Bill Kelly, Belfast 11—Tim Shirley, Bristol

interesting list which included Radio Finland, Helsinki, on 15-265 from 0830; VOIRI Tehran, Iran, 15-084 with a programme for Europe in Fasi at 1430; Radio HCJB Quito, Ecuador, beaming to Europe and Africa at 1900 on 15.270; AFRTS via Bethany, USA, on 15-345 at 2000 and WRNO New Orleans, USA, on 15-420 at 2000.

Ron Pearce has been checking out the 19m performance of his one valve homemade receiver in Bungay and was delighted to hear UAE Radio Dubai coming in well on 15-320 with a broadcast to Europe at 1600! Later, he picked up REE Madrid, Spain, on 15-375 with a programme of pop music at 1909 and listened to the News from VOFC Taipei, Taiwan, on 15-440, via their relay in Florida, USA, at 2109. At 2135 he tuned into Quito, Ecuador, direct and listened to the s.w.l. DX Party Line programme from HCJB! Ron has been listening to the News from Canada on his little set, too, via RCI in Montreal on 15-325 at 2158.

Some idea of the band occupancy by Radio Moscow in the early afternoon can be ascertained from a log sent along by Albert Fisher G4VBH of Heston. Between 1430 and 1515 he noted Radio Moscow on 15-350; 15-440; 15-455; 15-465 shared with Monte-Carlo; 15-475; 15-490; 15-520; 15-535; 15-570 shared with SRI Berne, Switzerland, and 15-585 also shared with SRI. Other stations heard were Radio DW Cologne, Germany, 15-135; AFRTS on 15-425; The Voice of Israel, 15-485; Radio Kuwait on 15-495 and 15-505 in Arabic; very weak signals from Radio Nederlands Flevo, Nederlands, on 15-560; Radio Pakistan on 15-595, broadcasting to the Middle East in Urdu. VOA use a good many frequencies on this band, too! Peter Vlietinck of London has received a QSL for his reception of their signals on his Vega 206 receiver using the built-in whip antenna.

During the late afternoon and early evening signals from other areas can be heard, such as RAE Buenos Aires, Argentina, which directs its transmission to Europe at 1800 on 15-345. Sheila Hughes of Morden, Surrey, has been listening to their programme of News, Music and more News, but finds the signal is very much in the noise by 1825 on her Vega receiver. A relay in Taipei, Taiwan, on 15.090 was heard broadcasting programmes from WYFR in Oakland, California, in Russian by Philip Rambaut of Macclesfield, Cheshire, at 1600. His interesting log included two stations with programmes intended for Africa, namely, WHRI from South Bend, USA, on 15-105, with a programme in English from 1500 and Africa No. 1 in Gabon, on 15-200 at 1607. Fred Pallant G3RNM of Storrington is a regular listener to Africa No. 1, Gabon, on 15-475 between 2000 and 2105 and says the signals are often like a local station!

The 13MHz band: Although Radio Moscow uses many frequencies on the 13MHz (22m) band, some other countries are active here, too. One example is Radio



QSL card from VOA

Prague, it uses this band to provide a service in Czech to Asia, logged by Darren Taplin at 1400 on 13·715 and broadcasts to Africa on 13·605 at 1600 in Arabic, English and French. The Voice of Israel beams transmissions to Europe on 13·725 in many languages between the hours of 0300 and 2200. A programme in Russian and Yiddish was noted by Philip Rambaut at 1640 and other languages include English, French, Spanish, Farsi, Georgian, Hebrew and Hungarian, this may be an ideal spot to make language identification recordings!

The 11, 9, 7 and 6MHz bands: Reception conditions have been fairly reliable on these bands and there are plenty of interesting stations to be found here both during the day and at night! Many of the stations suffer from some form of interfer-

ence, however, which is either due to cochannel problems or swamp from a station on an adjacent channel due to the overcrowded situation. Worse still is the deliberate illegal jamming which still continues from mainly Eastern bloc countries.

In the early morning, Radio Australia broadcasts to the Pacific area on the 11MHz (25m) band, with programmes in English, and these can sometimes be received in the UK, too! **Graham Powell** has been hearing these signals in Pontypridd at 0515 on 11-910. While monitoring the band during the early evening with his Trio R2000 receiver, he picked up a transmission from FEBA in the Seychelles on 11-805, which was directed to the UK at 1900 for test purposes.

Graham has also been monitoring the 9MHz (31m) band during the early mornings and listened to the signal from Radio HCJB in Quito, Ecuador, at 0715 on 9-845—Sheila Hughes is a regular listener to their Happiness Is programme, broadcast on this frequency. Another regular spot on the dial to which Sheila tunes her Vega B212 in the mornings at 0800 is 9-880, to hear News and the Mailbag programme broadcast by BRT Brussels, Belgium. Using a Sharp GFA3 receiver in Bristol, Francis Hearne listens to programmes in English from Radio Bucharest, Rumania, on 9-690 at 2100 and has heard Radio Japan on 9.675 at 2300. David

Jones uses an ITT Golf 330 with whip antenna in Walton, Liverpool, to pick up Radio Polonia, Warsaw, on 9-540 at 1606; UAE Radio Dubai on 9-550 at 1628 and the Voice of Israel on 9-435 at 2200. He logged Radio Vilnius Lithuania, USSR, on 9-685 at 2200, but the signal was fading badly.

When DXing on the 7MHz (41m) band, Carl Ratcliffe uses either a Vega 206 or a Trio 9R59D receiver and his log includes TWR Monte-Carlo, Monaco, on 7-105 at 0700; Radio Kiev Ukraine, USSR, on 7-330 at 1800 and the Voice of Israel, Jerusalem, on 7.410 from 2300. Maurice Andries of Dendermonde, Belgium, has been hearing a programme from Radio Earth Int. USA, broadcast via Radio Milano, Italy, on 7-295 at 0800. On the 6MHz (49m) band Michael Hill of Stockton-on-Tees, Cleveland, heard IBRA Radio, which broadcasts via Radio Mediterran, Malta, on 6-110 from 2015 and has now received their QSL. It's not often mentioned by s.w.l.s, but this station welcomes reports.

The 5, 4, 3 and 2MHz bands: Once again there has been plenty of activity on these bands as can be seen from the chart, which gets larger each month.

Station Addresses

All India Radio, Director of External Services, P.O. Box 500, New Delhi 110001, India.

Radio Algiers, Radio TV Algerienne, 21 Boulevard des Martyrs, Alger, Algeria.

Radio Damascus, Director of Public Relations, Place des Ommayades, Syrian Arab Republic.



Post reports to arrive by September 26

Paper pennant from RAE Argentina

BOOKSHELF

... available from book stockists

A FIRST CLASS JOB! The Biography of Frank Murphy by Joan Long Published by Mrs Joan Long, 5c Weybourne Road, Sheringham, Norfolk NR26 8HF 210 pages, 145 × 205mm Price £5.95 inc. P&P

Frank Murphy's place in British radio history is assured. The firm that he founded in 1929 flourished for over 30 years and presented listeners-and later viewers—with some of the most individualistic receivers ever seen in this country. Murphy Radio's advertising, handled by an agency co-founded by Frank Murphy, broke new ground in its plain speaking and made a national figure of Murphy himself—"The Man with the Pipe", as he became known. But this was only part of the story. Murphy Radio, Ltd., established a radically new manufacturer/dealer

relationship, whilst on the production side working conditions were probably the best in the industry by the mid-30s. At last we can read the full story of an outstanding personality, thanks to Joan Long's absorbing portrait of her father.

She takes us from his childhood in the London of the 1890s, through his early training as an electrical engineer, his war service with the Royal Flying Corps, and on to his numerous business ventures.

"Value for money" was the principle that guided Frank Murphy to success in advertising and then radio production. Refined and expanded to what he called his "New Concept of Business", it should have taken him to new heights, but this was not to be. His essay into furniture production (after leaving Murphy Radio) foundered in 1940, as did two other attempts, which included radio as well, after the war, here in Britain, and yet another in Canada, whence he had emigrated in 1947.

Later he again attempted to re-enter the radio business in Canada, but without success. Although dogged by failure in later life, he can never be robbed of the respect and admiration



that he earned from customers, dealers and workers alike during his days with Murphy Radio.

Joan Long's book has derived its title from a phrase much used by her father when commending a piece of work well done. One feels that he would have said that this book is truly "A First Class Job".

C.E.M

UNION MILLS, ISLE OF MAN Tel: MAROWN (0624) 851277

NEW. S.E.M. QRM ELIMINATOR. Do you suffer from local QRM. Motors, power lines, TVs, local station? We can stop it, with this entirely new concept developed by us. Phase out interference using a small indoor pick up aerial. 1.8-30MHz. £85. If you don't believe its true, try one for 10 days, if it doesn't solve your problem, we'll refund, less £5 to cover costs.

NEW S.E.M. TRANZMATCH. Now has a switch to select DIRECT to aerial, BALANCED or UNBALANCED or DUMMY LOAD. The matching unit retains its tremendous versatility capable of matching virtually any aerial to 50 ohms at up to 1kW. The link coupled output isolates the aerial from the rig, which can cure TVI both ways. We are constantly hearing from people who have bought other ATUs and then had to use one of ours to match their aerials, and their robust construction is proved by the ones in daily use for 15 years. 1.8-30MHz £110. Ezitune built in £35 (see below). Built in dummy last £8.90 Exercted. load £8.90 Ex-stock

S.E.M. 2 metre Transmatch £32.00 Ex-stock.

EZITUNE. The concept of this unit is unique and its users constantly praise its performance. Produces S 9 + noise in your RX. Adjust your A.T.U. controls for a sharp dip in the noise and you are matched up to 50 Ohms. Compare the old fashioned alternative of transmitting a carrier and watching the wildly ranging SWR meter movements as the output from your TX changes with the changing impedance and the P.A. output varying and you can see the tremendous advantages. £39.50 boxed or fixing bits and instructions to fit in any A.T.U. £35.00. Ex-stock.

VERY WIDE BAND PRE-AMPLIFIERS

They cover from 3-40MHz or 20-500MHz with a noise figure of 1.5dB and an unprecedented +30dB 3rd order 1P at the INPUT. This means that they are quite exceptional in handling very strong signals, very important on wideband pre-amps. Gain is 9dB.

We make each in three types. Straight pre-amp, this has a signal loss if you switch it off, £32.00. One which switches to "straight through" when switched OFF, can be used for transmitting through (100W) if supplied with 12V on receive and 0 on TX, costs £35.00. An R.F. switched unit is £45.00.

12V on receive and 0 on 1A, costs £35.00. All N.F. Switched districts 2.4.1 Ex-stock.

We are continuing to make our highly acclaimed dedicated 2 Metre preamps with adjustable 0-20dB gain and 1dB N.F. Receive only £21.90. R.F. switched £34.00 and with 240V P.S.U. £39.00. Ex-stock.



CONVERTERS Our new H.F. C CONVERTERS

Our new H.F. CONVERTER opens new horizons for receivers, use with the new all mode V.H.F., U.H.F. receivers FRG9600 and ICR7000, extends their coverage down to 100KHz, giving you LF, MF, HF, VHF and UHF. You tune your RX from 100MHz up, e.g. 103.500 is 3.5MHz. It has two aerial sockets, one for H.F. into the converter and one for V/UHF switches straight through into your RX when you switch the converter OFF, i.e. No plugs to change. All this for £45.00. Ex-stock.

R.F. NOISE BRIDGE. If you are experimenting with aerials you need one of these units. Tells you the resonant frequency and impedance of your aerials and also invaluable for measuring 1/4, 1/2, etc., wavelength of feeders, etc. £39.50. Ex-stock.

WAVEMETER. A pretty little absorption wavemeter, to satisfy the licence conditions. 1.5-30MHz with a meter indication. £39.50. Ex-stock.

IAMBIC KEYER. We use the world famous CURTIS chip which eliminates the little idiosyncracies common in other keyers. Opto-isolators from the chip ensure that R.F. can't get in, a common problem with multi-chip keyers. **£45.00**. An excellent twin paddle key often mistaken for ones costing several times more at **£19.50**. Ex-stock.

2 METER LINEAR POWER AMP/PRE-AMP. People are constantly telling us that comparing different makes our Pre-amp is best. (See Pre-amps for spec.) Three models. Sentinel 35 12× power gain e.g. 3W IN-36W OUT. Ideal for FT290 £70.00. Sentinel 50, 10W IN-50W OUT £86.00. Sentinel 100 10W IN-100W OUT £135.00. All Ex-stock.

AUDIO MULTIFILTER. Has fully adjustable BAND PASS, HIGH PASS, LOW PASS and 2 NOTCH filters. From 2.5KHz to 20Hz. Making the most versatile filter available. **£69.50.** Ex-stock.

T.V.I. Our Braid Breaker/High Pass Filter cures T.V.I. by plugging into the TV aerial socket. £6.95. Ex-stock.

S.E.M. SWITCH. 3 way ant. switch + 4th position to earth. 1kW. S0239S D.C.-150MHz. £23.00. Ex-stock.

12 MONTHS COMPLETE GUARANTEE INCLUDING ALL TRANSISTORS.

Prices include VAT and delivery, C.W.D. or phone your CREDITCARD No. Ring or write for further data. Orders or information requests can be put on our Ansaphone at cheap rate



STAMFORD ELECTRONICS

TRANSISTORS

BF199 – **14**p. BF245, BF256 – **23**p. BFR90 – **80**p. BFR91 – **95**p. MRF476 **75**p. BLW60 – **£6.00**.

MOSFETS 2N1595 Voltage regulators BF960, BF961, BF963 - 68p. BF966 - 72p. 3SK88 - 68p.

TRANSFORMERS

SPEAKERS VARIABLE P.S.U. COMPONENT KITS

BF960, BF961, BF963 – **68p**. BF966 – **72p**. 3SK88 – **68p**. 50v 1A Thyristor – 10 for **40p**. 7805, 7808, 7802, 7812, 7815, 7818 – **40p** ea. 78L05, 78L08, 78L12 – **30p** ea. 240v PRI. 10-0-10v SEC Approx. 800mA – **50p**. 440v PRI. 10-0-10v SEC Approx. 800mA – **30p**. 134" dia. 15 OHM 100mW – **32p**. LM317 Adj. Reg. 6-22v 1Amp. with data – £3.95 (p&p £1.50). Carbon Film Resistors – ¼w 5%, 10 ea. £12 values 1 OHM—10M (850 pieces) – £5.95. Metal Oxide Resistors – ¼w 1%. 10 ea. £12 values 10 OHM—1M (510 pieces) – £9.50. Zener Diodes 400mW E24 series 2.7v–12v (85 pieces) – £3.00.

STOCKISTS OF -

Resistors, Capacitors, Diodes, Integrated Circuits, Transistors, Wire, Connectors, Switches, Keyboards, Relays, Indicators, Solder & Irons, Transformers, Hardware, Boxes, Books.

Please add 75p p&p unless otherwise stated.

Access and Barclaycard accepted.

STAMFORD ELECTRONICS

219-221 Old Street, Ashton-U-Lyne, Lancs. OL6 7SR. Tel. 061-344 0517

COMMUNICATION CENTRE OF THE NORTH

The largest range of communications equipment available in the North. Full range of receivers, transceivers, antennas, power supplies, meters. Ali tubing - wall brackets - rotators - insulators.

We are the original amateur radio suppliers in the North West with 20 years experience in all types of equipment.

Wide range of Base, Mobile, Antennas for all applications. Full range of equipment on display. Guaranteed after

Stockists also for Tonna, Welz, TET, G.Whips, Jaybeam, RSGB Publications, Diawa, Microwave Modules.

RECEIVERS

TRIO R2000 Solid State Receiver
Wide Band Scanning Receiver AR2002,
25-550 MHz AM-FM + 800 to 1300 MHz £518.73 £435.00 £209.76

R532 Airband Receiver **RS37S Hand Held Airband Receiver**

NRD525 Solid State General Coverage Receiver

£1,098.00 AT1000 SWL Antenna Tuning Unit £53.00 YAESU FRG9600 Scanning Receiver £465.00 Please send SAE for full information and up-to-date prices as these fluctuate to change in sterling rates. For the caller a wide range of Aluminium Tubing, Clamps, etc. at competitive prices, i.e. 12' × 2" Ali Tubing £9.00.

Full range of RSGB and ARRL publications in stock.

Part Exchanges welcome. Second hand lists daily. Send S.A.E. for details of any equipment. HP terms. Access/Barclaycard facilities. Open 6 days a week. 24 Hour Mail Order Service.

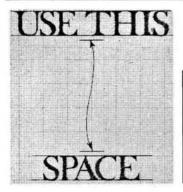
Goods normally despatched by return of post.

Phone 0942-676790.

STEPHENS JAMES LTD. 47 WARRINGTON ROAD,

LEIGH, LANCS. WN7 3EA

£64.89



SMALL ADS

(minimum 12 words), box number 60p extra. Semi-display setting £13.24 per single column centimetre (minimum 2.5 cm). Please add 15% VAT to total. All cheques, postal orders etc., to be made payable to Practical Wireless. Treasury notes should always be sent registered post. Advertisements, together with remittance should be sent to the Classified Advertisement Dept., Practical Wireless, Enefco House, The Quay, Poole, Dorset BH15 1PP. Telephone (0202) 678558.

Whilst prices of goods shown in advertisements are correct at the time of closing for press, readers are advised to check with the advertiser both prices and availability of goods before ordering from non-current issues of the magazine.

Receivers and Components

COILS AND CHOKES PREVIOUSLY MADE BY DENCO S.A.E. PRICE LIST 8 BRUNEL UNITS, BRUNEL ROAD, GORSE LANE IND. ESTATE, CLACTON, ESSEX CO15 4LU. TEL: (0255) 424152

IMPROVE YOUR DX'ING with our comm Preselector £39, Band-Pass Filter £29, Crystal Calibrator £19. SAE for free informative lists. THEASBY ELECTRONICS 31 Middleton, Cowling, Keighley, North Yorkshire BD22

ELECTRONIC COMPONENTS

- **FULL RANGE OF COMPONENTS**
- MOTORS & SERVOS
- ROBOT ARMS & INTERFACES
- VELLEMAN ELECTRONIC KITS

Send for new catalogue

60p inc. P&P

13a Station Road, Cullercoats, North Shields, Tyne & Wear NE30 4PQ 091 251 4363

RADIO CANADA, Peking, Australia, Voice of America. A Vega 206 (6× SW/MW/LW) pulls these and dozens more. £24.95. "Good buy" Practical Wireless. Year's guarantee. Return despatch. CORRIGAN-RADIOWATCH, Building 109, Prestwick Airport, KA9 2RT.

CRYSTALS Made to order for any purpose and large stocks of standard frequencies for computers, modems, etc. Amateur CW (QRP) freqs£4.00 and CB conversion crystals at£4.50. PROGRAMMABLE OSCILLATORS (PXO) for baud rates. MPU. nd freq markers£12.50.

FILTERS Crystal, monolithic, mechanical and ceramic for all standard IF's. Special 10.695MHz for big improvement to most CB rigs at £4.50 each.

S.A.E. FOR LISTS. PRICES INCLUDE VAT AND POST

P. R. GOLLEDGE ELECTRONICS G3EDW, Merriott, Somerset, TA16 5NS Tel. 0460 73718

DECCAFAX VIEWDATA PLINTH VP1

Includes 1200/75 Modem, CPU, PSU, Numeric Key-pad and Monitor Turntable. Printer, Keyboard and Cassette Sockets. Colour monitor output TTL 75 ohm.

 New, in Makers original packing.
 £19.95

 or VP3 (RS232 version)
 £15.95

M.E.M., 166 Maney Hill Road, Sutton Coldfield, W. Midlands B72 IJW.

021-354 7375

Veteran & Vintage

NOW AVAILABLE – Bumper Catalogue – 170 pages – For collectors of Vintage Radio. Audio & T/V Equipment. Price: £2.00 post paid U.K., £3.00 post paid overseas. VINTAGE WIRELESS CO. LTD., Cossham Street, Mangotsfield, Bristol BS17 3EN. Phone 0272 565472.

Books and Publications

EUROPEAN & BRITISH broadcast stations clearly listed in DIAL-SEARCH: MW, LW and selections SW, VHF: 46pp + 2 maps. "Excellent" (PW); "Good value" (Radio Nederland Booklist), £3.30 including postage (abroad £3.50 or 15 IRCs). – WILCOX (PW2), 9 Thurrock Close, Eastbourne BN20 9NF.

Software

RADIO SOFTWARE 48K SPECTRUM & SPECTRUM 128

RTTY — QSO review, printer dump, type ahead, memories Both require filter. TRANSCEIVE \$8 RECEIVE ONLY £6.00

CW — Self tracking 8/30 wpm, type ahead, memories, etc.

TRANSCEIVE \$8.50

RECEIVE ONLY \$6.00

SCAN TV — Save to printer, brightness, contrast & Inverse Is, tuning aid, etc. RECEIVE ONLY £7.00 | FILTERS — Unboxed RTTY only | 25.00 C.W. only | 27.00 Boxed RTTYC.W. Switchable | \$11.50 Ditto with Tuning LED | \$13.50

J. & P. ELECTRONICS LTD. New Road Complex, New Road, Kidderminster, DY10 1AL Tel: (0562) 753893

COMMODORE COMPUTERS (+4, C16, 64, 128). "MI-CROCOM" cw/rtty tx/rx with superb morse tutor. "TURBO LOG" ultimate high speed station log. "MICROCOM IN-TERFACE" ready built. S.A.E. to: Moray Micro Comput-ing, Enzie Slackhead, Buckie, Moray, AB5 2BR. Tel. 0542 7384.

BBC MORSE TUTOR, cassette £3.50, disk £7.00. Morse RX/ TX program, full interface details, cassette £4.00, disk £7.50. (Specify 40/80T). Ready built interfaces available. More software, components, interfaces etc. SAE catalogue: Mr C. J. DUFFY, 105 Cranbrook Street, Oldham, Lancs OL4 1QH.

For Sale

VALVES FOR SALE. S.A.E. with enquiry. 32, Cefn-y-Bryn, Llandudno, LL30 1NH.

FT101ZD FC102 ATU ICOM 2M TR 3 band vertical aerial, make me an offer I can't refuse. G4XHD, Charles. 0535 606244

MANUFACTURERS SURPLUS STOCKS

Electronic Components, Test Gear, Radiotelephones, Computers, Photographic and Video Equipment. All at knockout prices. Catalogues Available from:

B. BAMBER ELECTRONICS, 5 STATION ROAD, LITTLEPORT, CAMBS. Phone: ELY (0353) 860185.

| | | P.O. for £s should be made | | CAT. | ess forheading | |
|--------------|-----------------|----------------------------|----------------|-------------------|--|------|
| (Cneques and | 1 Postal Orders | s snould be made | payable to Pra | ctical vvireless) | | |
| | | | | | | _ |
| | 57 | | 2 | | | |
| 1 | | | | | | |
| | #17 | 3 | | | | |
| | | | | | | |
| NAME | | | | | PRACTICAL WIRELESS Classified Advertisement Department Energy Processing Proc | ent. |
| IAVIAIT | | | | | | |

Service Sheets

TECHNICAL INFO SERVICES

76 Church St - Larkhall - Lanarks
FULL SIZE SERVICE SHEETS
Any radio, audio £2.50 + I.s.a.e.
CTVs/MusC £3.50 + I.s.a.e. complete set

SERVICE SHEETS World largest collection service manuals 30's - date from £4.50-£35 each.

Comprehensive T.V. Repair Course Complete Radio Service & Repair Course ONLY £9.50 EACH

Unique comprehensive repair data & circuits for almost every TV & video in stock.

S.a.e. brings any quotation FREE 50p mag. inc. service sheet! Pricelists unique elect. publications

FOR FAST QUOTES RING 0698 884584 before 5pm 0698 883334 after 4pm

SERVICE MANUALS, Television, Audio, Video, Vintage, Test etc. LSAE enquiries: MAURITRON (PW), 8 Cherrytree Road, Chinnor, Oxfordshire, OX9 4QY.

Educational

COURSE FOR CITY & GUILDS, Radio Amateurs Examination. Pass this important examination and obtain your licence, with an RRC Home Study Course. For details of this and other courses (GCE, Career and professional examinations, etc.) write or phone: THE RAPID RESULTS COLLEGE, Dept JX19, Tuition House, London, SW19 4DS. Tel. 01-947 7272 (9am-5pm) or use our 24hr Recordacall Service: 01-946 1102 quoting Dept. JX19.

Aerials

ANTI-TVI AERIALS, Trap Dipoles, Traps for beams, verti-cals or wire aerials. Baluns. Data sheets 24p SAE. Aerial guide £1. (03986) 215. G2DYM, Uplowman, Devon EX16 7PH.

Miscellaneous

MORSE CODE PREPARATION

e A: 1-12 wpm for armateur.

e A: 1-12 wpm for armateur.

seetle is type Top professional examination preparation.

seetle is type Coluding booklets) £3.95.

key with separate battery (PP3) — driven solid-state oscillator not transducer produces clear tone for sending practice. Price of electronic unit £8.95.

Price includes postage etc. Europe only.

nlectronic unit £8.95.
Price includes postage etc. Europe only.
MH ELECTRONICS (Dept PW)
12 Longshore Way, Milton, Portsmouth PO4 8LS

HEATHKIT U.K. Spares and Service Centre. CEDAR ELECTRONICS, Unit 12 Station Drive, Bredon, Tewkesbury, Glos. Tel. (0684) 73127.

WAVEGUIDE, FLANGES & DISHES, All standard sizes & alloys (new material only) from stock. Special sizes to order. Call: EARTH STATION 01-228 7876. 22 Howie Street, London SW11 4AR.

CASES 19° rack and free standing from £12.00. NEWRAD Wick Ind. Est., New Milton, Hants. Tel. 621195.

CARDS. Gloss or tinted cards. SAE for samples to: TWROG PRESS, Dept. PW, Penybont, Gellilydan, Blaenau Ffestiniog, Gwynedd.

G2VF D.I.Y. H.F. Long and Medium Wave loop antennas. SAE for details: F. RYLANDS, 39 Parkside Avenue. Millbrook, Southampton.

* BAKER *

150 watt Output, 4 input Mixer pre-amp. Illustrated
150 watt Output, Slave 500 mv. Input 3 Speaker Outputs
150 + 150 watt Stereo, 300 watt Mono Slave 500 mv. Inputs 4
150 watt P.A. Vocal, 8 inputs. High/Low Mixer Echo Socket 6
00 watt Mobile 240v AC and 12v DC. 48-16 ohm-100v line
Compact PA amp 20+20 Stereo or 40 watts Mono
30 watt Gutst/PA Amplifier, 2 inputs
30 Watt COMBI, 12in. Speaker, Treble, Bass etc. 255 PP CS.
FAMOUS LOUDSPPAKERS

FAMOUS LOUDSPEAKERS
Make Model
GOODMANS HIFAX 71/2
GOODMANS HB WOOFER Size 71/2×41/4in Price E34 £14 £18 £25 £25 £26 £26 £49.50 £74 £81 BAKER BAKER BAKER GOODMANS BAKER

DISCO CONSOLE Twin Decks, mixer pre amp £149. Carr £10. Ditto Powered 120 watt £199; or Complete Disco £295. Carr £30. DISCO CONSOLE Twin Decks, mixer pre amp £149. Carr £10. Ditto Powered 120 wat £195; or Complete Disco £295. Carr £30. Ditto Powered 120 wat £195; or Complete Disco £295. Carr £30. Ditto Powered 120 wat £195; or Complete Disco £295. Carr £30. Ditto Powered \$1,000 Pt. \$1,000 P

HIGH VOLTAGE ELECTROLYTICS 20/500V 75p 220/400V £2 32+32/500V 32/350V 45p 8+8/450V 85p 32+32/350V 47/350V 75p 20+20/350V 75p 80+40+20/350V

GEARED TWIN GANGS 365 + 365 + 25 + 25pf £2.00.
REVERSE VERNIER cord drive 90p. Spindle Extender £1.50.
VERNIER DIALS, 0:100, 36mm, £2.50, 50mm, £3.00.

RADIO COMPONENT SPECIALISTS

337 WHITEHORSE ROAD, CROYDON

ACCESS SURREY, U.K. Tel: 01-684 1665 VISA
Post 65p Minimum. Callers Welcome.
List, Large S.A.E. Closed Wednesd

TAPE RECORDERS. Ferrograph type series 3, mono, valve unit for 240v mains 7½/3¾, 600 ohm or high imp l/P, £55. Also Ferro Ser. 7 mono, transi unit mains, Mill version, £75. Note both these recorders sold as complete but have been held in M.O.D. stores for some time and may require attention, circ & book supplied. MORSE KEYS. Medium size Army key on die cast base ass adjustable, £6.50. DISH AERIAL. Airborne Radar X band dish aerials 32" dia 5" deep, some perforations, new, £24.50. OPTICAL SIGHT. Monacular angle sight 5×25, £7.50. TAPE. Audio recording tape ½" on 8½" dia HD ali spools 1800/2400ft, 4 mixed for £11.50. AERIAL KIT. Army 30ft mast or aerial kit in 10 3ft screw sections, 1" dia with guys, base, stakes, etc, in carrying bag, new cond, £34. HAND GENY Army hand geny nom O/P 12v DC regulated at 1 amp intended for charging but would power equipment direct. Supplied with stand, strap, cable, etc, new cond, £34.50. SNAIL BLOWERS. Medium size blower single ended for 115v 50/60c two phase with int conds, outlet size 2×2½/" inlet 3½" dia, overall size 6½/x6½/x5", new American surplus, £14.50 (240/115v trans if req £3.50). POWER RELAY UNIT for 240v as smoothed DC O/P of 24 at 500 Ma, also relay panel ass with relay 50v rect, transis, etc, in neat wall or free standing box, size 6×5×3", new cond, £6.50. L.T. TRANS. for 200/250v sec 6.2 at 5a & 6.2v at 3a, size 3×234×3½", new, £6.50. PRE SELECTORS. HF tunable 2/29Mc/s in 4 bands, can also be swt out of circ direct cal with 10.1 slow motion dial, each band as two high Q colls tuned by either 2 or 4 acceptors of 4 caps pends intended for 75 bbm. 6.50. PRE SELECTORS. HF tunable 2/29Mc/s in 4 bands, can also be swt out of circ direct cal with 10.1 slow motion dial, each band as two high Q coils tuned by either 2 or 4 sections of 4 gang conds intended for 75 ohm VP & O/P, all coils adjustable of LF/HF, very well made unit on 19" panel used with older type Rx will reduce image & cross mod iterference, no power req, £24.50. INTRUDER ALARM UNITS. Light activated as photo diode SCR swt unit control unit with mains p.u. and 6v nic cad batt, 12v ext two tone siren, modern style unit in neat case, new, £19.50. POWER SIG GENS. For 240v provides approx 20 watts of RF variable 1.5 to 12Mc/s in 3 bands 75 ohm O/P RF O/P can be adjusted by int variac meters for Ma & RF O/P, in Army style case with circ, £65. PANEL METERS. Misc types 2/3" dia, mostly new, 4 different for £7.50 or 8 for 12. SIG GENS. Marconi TF144H general purpose 10Kc to 70Mc/s var O/P etc, metered, tested, with book, £115. Also TF1370 wide range Osc 10c/s to 10Kc sine & sq tested, with book, £85. HANDSETS. Old style GPO type with carbon mike & press to talk swt, £6.50. VOLTAGE REGULATORS. Nom O/P 220v at 30 amps I/P range 193/247v variac type transis, tested, £85. COAX LEADS. All 50 ohm RG58 1.5mts BNC/BNC £3.50, BNC/UHF £3.20, UHF/UHF £2.60, UHF/N £3.70, BNC/N £4.50, N/N £5.70. Test Leads 1.2mts BNC or UHF to insul crocs, £2.65. BNC & UHF also available in 75 ohm, interseries adaptors also available, see list. ohm, interseries adaptors also available, see list.

Above prices include Carr/Postage & VAT, goods ex-equipment unless stated new. Allow 14 days for delivery. SAE with enquiry or 2×17p stamps for List 38.

A.H. SUPPLIES

122 Handsworth Road, Sheffield S9 4AE. Telephone: (0742) 444278.

| | | VE | | QUA | | | | e phone f | | 85A2 | 27.6 |
|----------------|-------|--------------|------|--------------|------|--------|------|----------------|-------|-------|------|
| IA3 | 2.75 | 6AK5 | 6.50 | 6CX8 6CX5 | | 6KD6 | 4.60 | 12AU7 12AX7 | 0.75 | 85AZ* | 2.9 |
| L4 | 0.80 | | 0.85 | 606 | 2.50 | SLEGC | 4.20 | 12BA6 | | 807 | 2.2 |
| RS | 0.80 | 6ALSW | 6.50 | SF6G | | 6L6GT | 1.95 | 12866 | 125 | 807* | 14 |
| S4 | 0.65 | 6AM6 | 150 | SF6G8 | | 61.18 | 0.70 | 128H7 | | 812A | 413 |
| S5 | 0.65 | 6ANRA | 2.50 | SF7 | | 6LD20 | 0.70 | 12E1 | | 813 | 28.5 |
| T4 | | 6AOS | 1.75 | 6F8G | 0.85 | 61.06 | 5.90 | 12J56T | | 813* | 68.5 |
| IU4 | 0.90 | | 2.30 | 6F12 | | 6Q7G | 130 | 12K7GT | | 8298 | 16.0 |
| XZA. | 2.50 | 6A05W | 1.15 | 6F14 | 1.15 | 6SA7 | 1.80 | 12K8GT | | 8298* | 24.0 |
| A4 | 0.70 | 6AS6 | 4.95 | 6F15 | 1.15 | 6S67 | 1.80 | 12076T | 0.75 | 866A | 5.0 |
| IAT2 | 3.40 | 6AS76 | | 6F17 | 3.20 | 6SU7 | 1.80 | 12SC7 | 0.80 | SEEE. | 31 |
| 828 | 12.00 | 5AU6 | 0.90 | | | 6SX7 | 1.35 | 12SH7 | | 931A | 13.5 |
| 828* | 19.50 | 5AX4GT | 1.30 | 6F23 6F24 | 1.75 | 6SL7GT | 0.85 | 12SJ7 | | 931A* | 19,1 |
| 106 | 0.60 | 6AX5GT | | 6F33 | | 6SN7GT | 1.60 | 12SK7 | 1.45 | 954 | 1.2 |
| E29 | 19.00 | 684G 68A6 | 7.40 | 88433 | | 6S07 | 0.95 | 12S076T | 0.85 | 965 | 13 |
| IS4 | 0.70 | 68A6* | 1.50 | | 1.95 | 6SR7 | 4.60 | 1274 | 0.70 | 956 | i |
| 832 | 18.25 | 5BF6 | 0.65 | 6GH8A | 1.95 | 6V6G | 1.50 | 1303 | 2.80 | 5763 | 5 |
| RAGY | 3.35 | 68E6* | | SH6 | | 6V6GT | 1.30 | 1306 | 0.90 | 5060 | î. |
| U4G | 1.85 | 6BG6G | 1.50 | 6.14 | | 6X4 | 1.50 | 19AQ5 | | 6080 | ż |
| V46 | 0.75 | 68J6 | 1.30 | | | 6X5GT | 0.65 | 1963 | | 6136 | 13 |
| Y36T | 2.80 | 6807A | 0.85 | | 2.30 | 6Y6G | 0.80 | 1966 | | 61468 | 10. |
| Z3 Z46 | 1.25 | 6807A | 4.80 | | 0.90 | 674 | 0.70 | 1966 | 38.00 | 8068 | 12 |
| 5Z4GT | | 68W6 | 6.20 | | 0.85 | 724 | | 2001 | | 9001 | 'a |
| | 1.15 | 68W7 | 1.90 | | 7.80 | 906 | | 20E1 | 1.30 | | ì |
| 5/30L2 5AB7 | 0.90 | 6C4 | | SJE6C | 5.90 | 11E2 | | 2001 | 0.65 | 9003 | ì |
| | 1.15 | 6CH6 | | | 5.40 | 12A6 | | 25LEGT | 1.50 | | |
| BAC7 | | | | 6106 | 5.85 | 12AT6 | | 25246 | 0.75 | | |
| BAGS BAKS | 0.60 | 6CL6 6CW4 | | 6K7 | | | | 3SW4 | 2.80 | 1 | |

COLOMOR (ELECTRONICS LTD.) 170 Goldhawk Rd, London W12 Tel: 01-743 0899 or 01-749 3934. Open Monday to Friday 9 a.m.-5.30 p.m.

MAKE YOUR INTERESTS PAY!

More than 8 million students throughout the world have found it worth their while! An ICS home-study course can help you get a better job, make more money and have more fun out of life! ICS has over 90 years experience in home-study courses and is the largest correspondence school in the world. You learn at your own pace, when and where you want under the guidance of expert 'personal' tutors. Find out how we can help YOU. Post or phone today for your FREE INFORMATION PACK on the course of your choice. If ICK one box only!

| Electronics | | Radio, Audio and TV Servicing | |
|---|-------|---|--|
| Basic Electronic Engineering (City & Guilds) | | Radio Amateur Licence Exam (City & Guilds) | |
| Electrical Engineering | | Car Mechanics | |
| Electrical Contracting/ Installation | | Computer Programming | |
| GCE over 40 'O' and 'A' le | vel s | ubjects | |



P. Code International Correspondence Schools Dept EESA6, 312/314 High St., Sutton, Surrey SM1 1PR. Tel: 01-643 9568 or 041-221 2926 (24hrs).

YOUR LOCAL DEALERS

LONDON

AMCOMM/ARE

Approved dealer for Yaesu and Icom

373 Uxbridge Road, London W3 9RN Tel: 01-992 5765

(Mail order a speciality)

LONDON

Dressler (UK) Ltd.

A large selection always in stock - all makes

191 Francis Road, Leyton, LONDON, E10 Tel: 01-558 0854

(Mon-Sat 9am-5.30pm)

WORCESTERSHIRE

A. Kelly Electronics and **Communications Equipment**

RSGB Publications, Mutek, DRAE, Microwave Modules, Starmaster Keys, TAL Aerials, ALINCO. We buy and sell second hand equipment

3 Stoke Road, Aston Fields, Bromsgrove, Worcs. B60 3EQ. Tel: 0527 71165

6 days a week, ever

Selectronic

The UK's leading suppliers of 934MHz personal radio equipment

203 High Street, Canvey Island, Essex Tel: 0268 691481

(Open Mon-Sat 9-5.30) Amateur radio equipment also in stock

HERNE BAY

Thanet Electronics

The Official Icom importer 2 Stanley Road

Herne Bay, Kent CT6 5SH Tel: 0227 369464

(Open Mon-Sat 9-5.30, except Thurs 9-1)

SOUTHAMPTON

South Midlands **Communications**

Official Yaesu Importer

S.M. House, School Close, Chandlers Ford Industrial Estate, Eastleigh Hants SO5 3BY. Tel: 04215 55111

PORTSMOUTH

Telecomms

Importers of the Nevada range of 934MHz equipment

189, London Road, North End, Portsmouth, Hants, PO2 9AE Tel: 0705 662145

DEVON

Reg. Ward & Co. Ltd.

The South-West's largest amateur radio stockist. Approved dealer for Trio, Yaesu and Icom

1 Western Parade, West Street, Axminster, Devon, EX13 5NY Tel: 0297 34918

(Closed 1:00-2:00 and all day Monday)

BUCKINGHAMSHIRE

Photo-Acoustics Ltd.

Approved Trio, Yaesu and Icom dealer (part exchange always welcome)

58 High Street, Newport Pagnell, Buckinghamshire MK16 8AQ Tel: 0908 610625

(Mon-Fri 9:30-5:30, Sat 9:30-4:30)

WEST MIDLANDS

Dewsbury Electronics

Approved Trio, Yaesu and Icom dealer

> 176 Lower High Street, Stourbridge, West Midlands Tel: 0384 390063

(Open Mon-Sat 9.30-5.15)

MERSEYSIDE

A.R.E. Communications

For all your amateur radio needs - most models in stock. 38 Bridge St., Earlestown, Newton-Le-Willows,

Merseyside Tel: 09252 29881 For commercial enquiries ring Bernie or Brenda on 01-992 9142 or 01-993 8367) DERBYSHIRE

Lowe Electronics

The official importer of the TRIO range of equipment (See main ad. for the full list of all our shops)

Chesterfield Road, Matlock, Derbyshire, DE4 5LE Tel: 0629 2817/2430/4057

INDEX TO **ADVERTISERS**

| A.R.E. Communications | 43 | . 4 |
|-------------------------|----|-----|
| Aerial Techniques | | 6 |
| Allweld Engineering | | 1 |
| Amcomm-ARE | 14 | . 1 |
| B.N.O.S. Electronics | | 1 |
| Bamber, B., Electronics | | 7 |
| Birkett, J. | | 6 |
| Bredhurst Electronics | | 1 |
| C.P.L. Electronics | | 1 |
| Cambridge Kits | | 6 |
| Colomor Electronic | | 7 |

| Datong Electronics | 57 23 | |
|--|----------------|--|
| Electromail Elliott Electronics. ESR Electronic Components | 39 45 70 | |
| Garex Electronics | 30 70 | |
| Henry's Howes C.M. Communications | 11 57 | |
| I.C.S. Intertext | | |

| J.&.P. Electronics | 70 |
|--|----------------------------|
| Lowe Electronics | . 12 |
| M.E.M. Maplin Electronic Supplies Cov Maxi-0 MH Electronics | 70 er 4 70 71 |
| North London Communications | 45 |
| Photo Acoustics | 13 |
| QuartSlab Marketing | 43 |
| R.A.S. (Nottingham) Radio Components Specialists Radio Shack Ltd. Randam Electronics RST Valve | 12 71 72 30 43 |

| | S.E.M | 69 |
|---|-------------------------------------|------|
| | Scarab Systems | 43 |
| | Selectronic | 72 |
| | South Midlands Communications 4, 5, | .57 |
| | Spectrum Communications | 11 |
| | Stamford Electronics | 69 |
| | Stephens James | 69 |
| | Technical Info Services | 71 |
| | Technical Software | 10 |
| | Telecomms Cov | er 3 |
| | Tyneside A.R.S. | 10 |
| | Ward, Reg & Co | er 2 |
| | Waters & Stanton | 63 |
| | West Hyde Developments | 10 |
| | Withers, R. Communications | 30 |
| 1 | | |

RADIO SHACK EVERYTHING

FOR

AMATEUR RADIO

JUST A SMALL SAMPLE FROM OUR EXTENSIVE RANGE

| 2m HANDHELD TRANSCEIVERS YAESU FT-203PF-NB3 Nicads 2.7W YAESU FT-203PF-NB3 Nicads 2.7W YAESU FT-203PF-NB4 Nicads 3.7W YAESU FT-209PF-NB3 Nicads 2.7W YAESU FT-209PF-NB3 Nicads 2.7W YAESU FT-209PF-NB3 Nicads 2.7W YAESU FT-209PF-NB4 Nicads 3.7W YAESU FT-209PF-NB4 Nicads 2.7W YAESU FT-209PF-NB4 Nicads 5.7W YAESU FT-209PH-YNB4 Nicads 5.W ICOM IC-2E 1.5W ICOM IC-2E 1.5W ICOM IC-2E Keypad, LCD TRIO TH-21E Micro transceiver TRIO TR-2500 Keypad, LCD TRIO TR-2500 Keypad, LCD TRIO TR-2500 Keypad, LCD TRIO TR-2500 Keypad, LCD |
|---|
| HF RECEIVERS ICOM IC R71E General Coverage, Keypad JRC NRD-525 General Coverage TRIO R-2000 Digital, memories TRIO VC-10 VHF Module for above YAESU FRG-8800 General Coverage, Keypad YAESU FRV-8800 VHF Module for above DRAKE RR-3 Deluxe Rx, all filters & Blanker |
| |

70cm HANDHELD TRANSCEIVERS YAESU FT-703R/FNB3 Nicads 2.5W YAESU FT-709R/FNB3 Nicads 3W

YALSU F1-7094PNBS Nicads 3W Other variations of these models avail ICOM IC-4E thumbwheel 1.5W ICOM IC-04E keypad, LCD TRIO TH-41E micro transceiver TRIO TR-3500 Keypad, LCD TRIO TR-3500E as above with DCS

VHF & UHF SCANNERS BEARCAT BC-200FB 16 Channel (NEW LOW PRICE) AOR 2002 16 Channel, wide coverage YAESU FRG6000 100 Channel, wide coverage ICOM IC R7000 25-2000MHz 99 Memories

Check with us for the availability of our new 200 & 300 channel wide coverage scanners

HYGAIN — AVANTI — ASP — TELEX — BEARCAT — AMSTRAD — DAIWA — KENPRO — DRAKE — COLLINS We are also stockists of products by: TANDY — JAYBEAM — MET — HUSTLER REALISTIC — ARCHER — CAPCO TUNERS — G4MH — AKD — DRAE — G WHIP



RADIO SHACK LTD

188 BROADHURST GARDENS, **LONDON NW6 3AY**

(Just around the corner from West Hampstead Station on the Jubilee Line) Giro Account No. 588 7151 Telephone: 01-624 7174 Telex: 23718



245.00 275.00

275.00 289.00 220.95 270.00

Published on the first Thursday of each month by PW Publishing Limited, Enefco House, The Quay, Poole, Dorset BH15 IPP. Printed in England by Benham & Co Limited, Colchester, Essex, Distributed by COMAG, Tavistock Road, West Drayton, Middlesex UB7 7QE, telephone West Drayton 444055, Telex 8813787. Sole Agents for Australia and New Zealand – Gordon and Gotch (Asia) Ltd.; South Africa – Central News Agency Ltd. Subscriptions INLAND £13 and OVERSEAS (by surface mail) £15, payable to PRACTICAL WIRELESS, Subscription Department, Competition House, Farndon Road, Market Harborough, Leicestershire LE16 9NR. PRACTICAL WIRELESS is sold subject to the following conditions, namely that it shall not, without the written consent of the Publishers first having been given, be lent, resold, hired out or otherwise disposed of by way of Trade at more than the recommended selling price shown on the cover, and that it shall not be lent, resold, hired out or otherwise disposed of in a mutilated condition or in any unauthorised cover by way of Trade, or affixed to or as part of any publication or advertising, literary or pictorial matter whatsoever.

ECOMMS DISTRIBUTORS OF AMATEUR AND PERSONAL RADIO EQUIPMENT.

SEND £1 FOR OUR FULL CATALOGUE AND RECEIVE A £2 YOUCHER

£43

100



| 20 Channel TCVR WIScan & Memory NEVADA HRA 900 M/Head G a As F.E.T. Amp. | £355 £139.95 £125 |
|--|-------------------------|
| NEVADA HRA 934L IN line ProgUAD 18 dBi | 062 28.95 |
| NEVADA HPS 900 SWIPPER 7 dBi | 266 259.95 |
| NEVADA PA7-E Base Control NEVADA HAS-1 'N' Type Co-axial Switch NEVADA P593A Power Divider (for 2 ants) NEVADA P593A POWER DIVIDED (ATTALOGUE) | £24.50 |

All amplifiers except broadband models are tuned All amplifiers except proappand models are time for 29.6MHz centre freq. Should you require a lower freq. i.e. 28.5MHz please state when ordering. Export models available for 26-30MHz.

MOBILE AMPLIFIERS C.T.E. MOD 767

11

76 Watts FM INPUT:- 05-10 Watts SWITCHABLE:- Class AB, Class C SUPPLY:- 138 Volt REMOTE CONTROL FACILITY



MAINS OPERATED AMPLIF ERS

£148.50 £99.12 £99.12 CT.E. DC9 Solid State 150W FM (Broadband) ZETAGI BV 131 150W FM (Valve) (26-30MHz) ZETAGI B132 150W FM Solid State (Broadband

2 MTR HANDHELD

NEW MOD. CTE. CT1600

A superbly sensitive new handheld covering 142-149MHz

Repeater shift
Highliow power 15/05 Watt
Thumbwheel selector

VHF MOBILE AMPLIFIERS

CTE B110 144MHz 110 Watt WiPre Amp. CTE B42 144MHz 40 Watt ZETAGI LA0S435 144MHz 45 Watt

C.T.E. B42 MOBILE AMP

40 Watt output 10 Watt input 259.58 259.58

ALINCO 2 MTR PRODUCTS

ALR-206E 25 Watt FM Mobile

SPECIAL OFFER

ALM-203E H/held with 30 Watt Amp

F911
10 AMP MAX. 13.8V DC 249.41 CTE F1820 20 Amp Supply CTE F911 10 Amp Supply ZETAGI 1210S 12 Amp Supply ZETAGI 1210H 10 Amp Supply ZETAGI 1220H 25 Amp Supply ZETAGI 1220H 25 Amp WiMde ZETAGI 1220S 25 Amp WiMde ZETAGI 1240S 40 Amp WiMde £89.70 £68.83 £123.92 £199.95

£129

CTE FD 1350 1.3 GHz FREQ. COUNTER

For the technically minded this counter is ideal for bo 27MHz and 934MHz use.

12 Volts Operation



NEVADA TC52 1/2 WAVE

This top class British made half wave uses high grade aluminium and a low loss coil handling up to 1 KW. WIND RESISTANCE: 75 MPH

NEVADA TC58 5/8 WAVE

British made using high grade aluminium and a low loss coil complete with small radials this antenna is our most popular amongst the 29MHz traternity. POWER: INW GAIN: 35 dB FREQ: 28-30MHz LENGTH: 6.6 MTRS

SALIUT 3/4 WAVE

Using a unique base hoop this antenna offers exceptional ground wave coverage on 10 FM POWER: 2kW QAIN: 45 dB FREO: 28-30MHz LENGTH: 9.1 MTRS



HIGH QUALITY BRITISH MADE 29MHz FM PRODUCTS

NEVADA TC35

RF POWER AM.
INPUT: 1-4 Watts FM
OUTPUT: 25-30 Watts FM
SUPPLY: 138V DC
FREQ: 26-30MHz
5223





NEVADA TC27 RX RECEIVER PRE-AMP FOR 26-30MHz

w noise pre-amplifier A superior low noise pre-amplifier for 29MHz FM operation. Variable gain -6dB's to +18dB's suitable for use with transceivers up to 25 Watts output.



NEVADA TC27 RXM

MOBILE PRE-AMPLIFIER FOR 29MHz FM

An F.E.T. low noise pre-amplifier variable gain. Designed to improve reception on even the best transc GAIN: - 5 to +2048's





NEVADA TM27 ANTENNA MATCHER

Ideal for both home and mobil use this matcher really works allowing full coverage of the 10 MTR band and handling \$10.95 X

2 WAY ANTENNA SWITCH

A robust unit with unique double screening handling up to 200 We exceptionally low insertion loss.
FREQ: 1-100MHz 1098 W/V/V

NEVADA PLP 1

LOW PASS TV1 FILTER

THE SO STATE OF THE PARTY OF TH Ensures your transceiver has 'clear output cutting off just over 30MHz Low cost 'peace of mind'

NEVADA PSDL

PROFESSIONAL DUMMY LOAD

FREQ: OC to 3GHz
A must for the HF. VHF and UHF
operator. This dummy load at last
ofters wide freq. coverage
at an affordable price.



LOW PASS FRIER

HOTLINE 0705 662145

TELEX 869107 TELCOM G

189 LONDON ROAD, PORTSMOUTH, HANTS, PO2 9AE,

USE YOUR CREDIT CARD (AMERICAN EXPRESS. ACCESS OR VISA) FOR IMMEDIATE DESPATCH.

Lowest possible prices? Top quality components? Fast reliable service? Large range?




Just the ticket.

| Pick up a copy of our new 1986 catalogue from most |
|--|
| branches* of W.H. Smith for just £1.45. |
| Or post this coupon now, to receive your copy by post for just |
| £1.45 + 40p p & p. If you live outside the U.K. send £2.50 or |
| 11 International Reply Coupons. I enclose £1.85. |

| Name | |
|---------|--|
| Address | |
| | |
|) | |

*Some branches are now out of stock.

PW/10/86



MAPLIN ELECTRONIC SUPPLIES LTD.

Mail Order: P.O. Box 3, Rayleigh, Essex SS6 8LR. Telephone: Southend (0702) 554161

SHOPS

- BIRMINGHAM Lynton Square, Perry Barr, Tel: 021-356 7292.
- LONDON 159-161 King Street, Hammersmith, W6. Telephone: 01-748 0926.
- MANCHESTER 8 Oxford Road, Tel: 061-236 0281.
- SOUTHAMPTON 46-48 Bevois Valley Road, Tel: 0703 225831.
- SOUTHEND 282-284 London Rd, Westcliff-on-Sea, Essex, Telephone: 0702-554000
 Shops closed all day Monday.