
PRACTICAL

ELECTRONICS

SEPTEMBER 1976

35n



ALSO INSIDE ...

GAS/SMOKE DETECTOR · CAR LIGHT-UP ALARM

RADIO EXCHANGE LTD.

ALL PRICES INCLUDE VAT

▲ 3

NEW EDU-KIT MAJOR COMPLETELY SOLDERLESS ELECTRONIC CONSTRUCTION KIT

COMPLETELY SOLDERLESS

BUILD THESE PROJECTS WITHOUT SOLDERING IRON OR SOLDER



- Transistor Earpiece
- Signal Tracer
- Signal Injector
- Transistor Tester NPN
- 4 Transistor Push Pull Amplifier
- 5 Transistor Push Pull Amplifier
 7 Transistor Loudspeaker Radio MW/LW.
 5 Transistor Short Wave Radio
 Electronic Metronome
 Electronic Noise Generator

- Batteryless Crystal Radio
 One Transistor Radio One Transistor Radio
 2 Transistor Regenera-2 Transis tive Radio Transistor Regenera-
- 3 Transistor Regenerative Radio
 Audible Continui Tester
 Sensitive Pre-Amplifier. Continuity

24 Resistors © 21 Capacitors © 10 Transistors © 3½ Loudspeaker © Earpiece © Mica Baseboard © 312-way Connectors © 2 Volume Controls © 2 Silder Switches © 1 Tuning Condenser © 3 Knobs Ready Wound MyL/W/SW Coils © Ferrite Rod © 6½ yards of wire © 1 yard of sleeving, etc. Complete kit of parts including construction plans

Total building costs £9.00 P.P. and Ins. 850

V.H.F. AIR **CONVERTER KIT**

Build this converter kit and receive the aircraft band by placing it by the side of a radio tuned to medium wave or the long wave band and operating as shown in the instructions supplied free with all parts.

Uses a retractable chrome plated telescopic aerial, gain V.H.F. tuning control capacitor, transistor, etc.

All parts including case £3.95 P.P. & Ins.



Now with 3in Loudeneaker Now with 3in Loudspeaker
3 tunable wavebands. MW, LW
and trawher band.
7 stages, 5 transistors and 2 diodes,
supersensitive ferrite rod
aerial, attractive black and
gold case. Size 5 in × 1 in. × 31 in approx.

Complete kit of parts including construction plans. Total Building Costs: £3-60 P.P. and Ins. 60p



MULTIBAND V.H.F. AND A.M. 13 TRANSISTORS AND FIVE DIODES. QUALITY 5" × 3" LOUDSPEAKERS. WITH Multiband V.H.F. section covering Mobiles. Air TV Sound Local V.H.F. Stations, etc. And


NEW ROAMER TEN

MODEL R.K. 3

Multihand A.M. section with Airspaced Slow Motion Drive Tuning Capacitor for easier and accurate tuning, covering M.W.1, M.W.2, L.W. Three Short Wave Bands S.W.1, S.W.2, S.W.3 and Trawler Rand, Ruilt-in Ferrite Rod Aerial for Medium Wave, Long Wave and Trawler Band, etc. Chrome Plated 7 section Telescopic Aerial, angled and rotatable for peak Short Wave and V.H.F. reception. Push Pull output using 600mW Transistors. Gain, Wave-Change and tone Controls. Plus two Slider Switches Negative Feedback circuit and SPECIAL POWER BOOSTER SOCKET AND RESISTOR, to virtually double gain if required. Powered by P. P. 9.9 volt Battery

Complete kit of parts including carrying strap, Building Instructions and £ 13.99 operating Manuals.

P. & P. 83p. Case enclosure kit (if required), £1 80 inc. P.P. and Inc.



NEW Everyday Series

Build this exciting new series

E V 5 5 Transistors and

2 diodes. MW/LW. Powered by 4½V battery. Ferrite rod aerial, tuning condenser, volume control, and now with 3in. loudspeaker. Attractive case with red speaker grille. Size 9in. × 51in. × 21in. approx. All parts including Case and Plans.

Total Building costs **24-30** P. & P. + Ins. 500

E.V.6. Case and looks as above. 6 Transistors 3 diodes. Powered by 9V battery. Ferrite rod aerial, 3in. loudspeaker, etc. MW/LW coverage. Push/Pull

All parts including Case and Plans

Total Building costs **£4-95** P. & P. + Ins. 55p

E.V.7. Case and looks as above, 7 Transistors and 3 diodes. Six wavebands, MW/LW, Trawler Band SW1, SW2, SW3, powered by 9V battery. Push pull output. Telescopic aerial for short waves. 3in. Loudspeaker. All parts including Case and Plans

Total Building Costs 26-95 P. & P. + Ins. 55p

E.C.K. 2 Self Contained Multi-Band
Y.H.F. Receiver Kit.
8 transistors and 3 diodes. Push pull output.
3in loudspeaker, gain control, superb 9 section
served ratchet and retractable chrome plated telescopic aerial, V.H.F. tuning capacitor, resistors,
capacitors, transistors, etc. Will receive T.V.
sound, public service band, aircraft, V.H.F. local
stations, etc. Operates from a 9 volt P.F. 7
battery (not supplied with kit).

Including Construction Plans

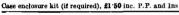
Complete kit of parts £7.95 P.P. and Ins. 70p

7 Transistors, 6 tuneable wavehands, MW, LW, Trawler Band, 3 Short Wave Bands. Receiver Kit.
With 5in x 3in loudspeaker. Push pull output stage, gain control, and rotary switch. 7 transistors and 4 diodes. 6 section chrome-plated telescopic aerial. 8 in sensitive ready wound terrife rod aerial, tuning capacitor, resistors, capacitors, etc. Operates from a 9 volt P.P. 7 battery (not

Complete kit of parts £7-25 P.P. and Ins. 70p



cluding Construction Plans



EDU-KIT JUNIOR

Completely Solderless Electronic Construction Kit. Build these projects without Soldering Iron or Solder.

- ★ Crystal Radio Medium Wave Coverage—No Battery
- Crystal Radio Medium Wave Coverage—No Battery necessary
 One Transistor Radio
 2 Transistor Regenerative Radio
 3 Transistor Earniece Radio Medium Wave Coverage
 4 Transistor Medium Wave Loudspeaker Radio
 Electronic Noise Generator
- Electronic Metronor
- * Electronic Metronome
 At Transistor Push/Pull Amplifier
 All parts including loudspeaker, earpiece, MW ferrite rod aerial,
 capacitors, resistors, transistors, etc.
 Complete kit of parts
 including construction plans

 46-55
 P. & P.
 Ins. 60p



To: RADIO EXCHANGE LTD. 61A High Street **Bedford MK40 1SA**

Tel.: 0234 52867, REG NO. 788872

Callers side entrance "Lavells" Shop. Open 10-1, 2.30-4.30 Mon. Fri. 9-12 Sat

ELECTRONICS

VOLUME 12 No. 9 SEPTEMBER 1976

CONSTRUCTIONAL PROJECTS	
CROSS-HATCH GENERATOR by A. A. Birch A self-contained instrument providing a u.h.f. signal for TV fault finding and adjustment	708
RADIO CONTROL SYSTEM by J. D. Whiteley Full constructional details for a multi-channel on/off system based on tone coding	716
GAS/SMOKE DETECTOR by M. D. Page Invaluable fire alarm/smoke and gas detector for the house, boat or caravan	728
P.E. DIGISCOPE—3 by R. W. Coles & B. Cullen Lower deck circuitry and constructional details	736
LIGHT-UP ALARM by M. Plant Don't be a danger to yourself and others on the road: make sure you "light up" at the right time with this simple alarm	742
GENERAL FEATURES	
SEMICONDUCTOR UPDATE by R. W. Coles A look at some recently released devices	723
CITIZENS' BAND by Pat Hawker The pros and cons of radio communications for the man in the street (and his family)	731
INGENUITY UNLIMITED Heads/Tails Indicator—Square Wave Converter—Simple Servo—Sound-to-Light Converter—Improved Phaser Control—Light Pipe Controller—Sidelight Alarm—Rear Windscreen Wiper Controller—Seat-Belt Alarm—Car Cassette Power Supply	746
NEWS AND COMMENT	
EDITORIAL—Tapping the Glass	707
SPACEWATCH by Frank W. Hyde Space Seeds—Salyut Research	720
HEDA SHOW REPORT by G. C. Arnold An impression of the Home Electronics section	724
PATENTS REVIEW Thought provoking ideas on file at the British Patents Office	727
POINTS ARISING Shoot—Digital Frequency Meter—P.E. Digi-Probe	730
NEWS BRIEFS VAT Leaflet—Fog Bound—Microprocessor Symposium—Courses—Sonax Electronics	733
INDUSTRY NOTEBOOK by Nexus What's happening inside industry	734
Our October issue will be published on Friday, September 10, 1976 (for details of contents and special announcement, see page 735)	

© IPC Magazines Limited 1976. Copyright in all drawings, photographs and articles published in PRACTICAL ELECTRONICS is fully protected, and reproduction or imitations in whole or part are expressly forbidden. All reasonable precautions are taken by PRACTICAL ELECTRONICS to ensure that the advice and data given to readers are reliable. We cannot, however, guarantee it, and we cannot accept legal responsibility for it. Prices quoted are those current as we go to press.

Capacity discharge electronic ignition kit



- * Smoother running
- * Instant all-weather starting* Continual peak performance
- * Longer coil/battery/plug life
- * Improved acceleration/top speeds
- * Up to 20% better fuel consumption

Sparkrite Mk. 2 is a high performance, high quality capacitive discharge, electronic ignition system in kit form. Tried, tested, proven, reliable and complete. It can be assembled in two or three hours and fitted in 15/30 mins.

Because of the superb design of the Sparkrite circuit it completely eliminates problems of the contact breaker. There is no misfire due to contact breaker bounce which is eliminated electronically by a pulse suppression circuit which prevents the unit firing if the points bounce open at high R.P.M. Contact breaker burn is eliminated by reducing the current to about 1/50th of the norm. It will perform equally well with new, old, or even badly pitted points and is not dependent upon the dwell, time of the contact breakers for recharging the system. Sparkrite incorporates a short circuit protected inverter which eliminates the problems of SCR lock on and, therefore, eliminates the possibility of blowing the transistors or the SCR. (Most capacitive discharge ignitions are not completely foolproof in this respect). All kits fit vehicles with coil/distributor ignition up to 8 cylinders.

THE KIT COMPRISES EVERYTHING NEEDED

Ready drilled pressed steel case coated in matt black epoxy resin, ready drilled base and heat-sink, top quality 5 year guaranteed transformer and components, cables, coil connectors, printed circuit board, nuts, botts, silicon grease, full instructions to make the kit negative or positive earth, and 10 page installation instructions.

OPTIONAL EXTRAS

Electronic/conventional ignition switch.
Gives instant changeover from "Sparkrite" ignition to conventional ignition for performance comparisons, static timing etc., and will also switch the ignition off completely as a security device, includes switch connectors, mounting bracket and instructions. Cables excluded. Also available RPM limiting control for dashboard mounting (fitted in case on ready built unit).

CALLERS WELCOME. For Crypton tuning and fitting service – phone (0922) 33008.

PRICES INCLUDE VAT, POST AND PACKING.

Improve performance & economy NOW



Quick installation
No engine modification
required

Electronics Design Associates, Dept. PE9, 82 Bath Street, Walsall, WS1 3DE. Phone: (0922) 33652

Address I enclose cheque/PO's

Mk. 2 Pleady Built Negative Earth @ £14.97

Mk. 2 Ready Built Negative Earth @ £14.97

Cheque No.

Ignition Changeover switches @ £4.30

R.P.M. Limit systems in above units @ £2.42

Send SAE if brochure only required.

H.B. ELECTRONICS

Semiconductors

AA119	10p	BF194/5/6/7	10p*	TIP32A	55p
AC126/7/8	16p	BF198/9	12p*	TIP41A	70p
AC176/187/8	19p	BF200	30p	TIP42A	85p
AD149/161/2	50p	BFX29/30	28p	TIS43	30p
AF114/5/6/7	25p	BFX86/88	25p	ZTX107/8/9	10p
AF118	45p	BFY50/1/2	18p	ZTX300/500	20p
BA145/8/154	16p	BFY90	75p	IN4148	4p
BC107/8/9	10p	BA101	30p	IN4001/2	4p
BC147/8/9	10p*	BRY39	40p	IN4003/4/5	5p
BC157/8/9	10p*	BY127	15p	IN4006/7	6p
BC177/8/9	18p	E300	55p	2N1613	20p
BC182/3/4L	12p*	MJE340	50p*	2N2646	45p
BC212/3/4L	12p*	MJE341	80p*	2N2926 (BROYG)	10p*
BC237/8/337/8	16p*	MJE2955	120p	2N3053	16p
BC547/8/9	12p*	MJE3055	75p	2N3054	45p
BCY70/1/2	15p*	MPF102	30p	2N3055	50p
BD131/2	40p	TIP31A	50p	2N3819	20p

Bulk offers

		_		
switch £1-50/10	1441	79p	74196	134P
DPST slide	7447			
	7445	71p	74177	100p
	7442	55p	74174	83p
Push to make	7441	62p	74145	58p
IN4148 30p/10	7432	25p	74141	63p
LED 0-21n £1-50/10	7413	31p	74122	28p
Yellow/Green/Amber				
Red LED 0-2in £1/10	7410	13p	74121	28p
Digiscope £8.50/80	7408	15p	74100	89p
	7406	30 p	7493	40p
0-125in LED for P.E.	7405	15p	7492	45p
NE555 £1-70/4	7404	12p	7491	55p
741 8 dil £2 · 10/10	7403	12p	7490	40p
BC107/8/9 85p/10	7402	12p	7486	26p
IN4006/7 50p/10				
IN4003/4/5 45p/10	7401	12p	7483	75p
IN4001/2 30p/10	7400	12p	7476	26p
	1 1 1 1		7474	26p

Other components

Zener diode 400mW 3-3V to 47V E12, 12p; Resistors, carbon film μW 5' E12. 2p; Veroboard 0-fin and 0-15in, 2½in×Sin. 40p; Sub. min vertical preset, fit 0'1in board, 8p; Resistors WW 2-5W 0-52 to 10 ohm E24, 20p; Clock chlo special MM5316, £5-50.

VAT: add high rate to * items, standard rate to all others.

POST: free on orders over £5 otherwise please add 30p.

DISCOUNT: 10% discount on orders over £15 (excluding bulk offers)

54 Montagu Street, Kettering, Northants.

Tel. Kettering 83922

Shop open daily. PAYMENT: C.W.O., Access and Barclaycard for 'phone orders, GUARANTEE: All devices are brand new and full spec. Any faulty item returned unused within 7 days refunded or exchanged.

*

W:K:F ELECTRONICS



THE P.C.B. SPECIALISTS

PRACTICAL ELECTRONICS "PRINTED CIRCUIT BOARDS" NOW AVAILABLE

TYPE 'A': Made in 1.6mm Epoxy/Glass-fibre, supplied Roll-tinned & drilled.

TYPE 'B': Made in 1.6mm S.R.B.P., supplied Roll-tinned & drilled.

All units available Ex. Stock by return, All prices INCLUDE Post—Pack, and V.A.T TERMS: Cash with order. Cheques & P.O.s payable to W.K.F. Electronics.

ISSUE	PROJECT	QTY of P.C.B.s	TYPE 'A'	TYPE 'B'
Sept. 1974	Gas & Smoke Detector	ij	_	1.75
JAN. 1975	ORION STEREO 20W AMPLIFIER	1	3.60	2.20
May 1975	I.C. Pulse Generator	1	_	1 40
DECJAN. 1976	50 + 50W GUITAR AMPLIFIER	3	3.25	2.00
JUNE 1976	DIGITAL FREQUENCY MÊTER	4	4.25	3.50
June 1976	Audio Millivolt Meter	2	_	1.60
HINE-ALIG 1976	RADIO CONTROL SYSTEM	8	5.70	4.30

PRODUCTION SPACE ALWAYS AVAILABLE FOR:

P.C.B. PRODUCTION—ELECTROPLATING—SCREEN PRINTING—TINNING CONTRACT DRILLING—ANY PHOTOGRAPHIC ART PROCESS

SERVICE FOR:

P.C.B. MASTER PREPARATION + ANY GRAPHIC ARTS PROCESS

FROM

ROUGH COPIES—EXISTING UNITS—CIRCUIT DIAGRAM
EVEN FELT TIP PEN ON OLD FISH & CHIP PAPER!!

QUOTATIONS FREE OF CHARGE BY RETURN

Large discounts given for long runs. Run-on's and repeat orders. Also call-off orders accepted

FOR OUTLINE QUOTATIONS PHONE: WHITWELL (DERBY'S) 695 (STD 090974)



ALL ORDERS & MAIL TO: W.K.F. Electronics, Welbeck Street, Whitwell, Near Worksop, Notts.

Superb Viscount IV unit in teak-finished cabinet. Black fascia with aluminium rotary controls and pushbuttons, red mains indicator and stereo jack socket. Function switch for mic, magnetic and crystal pick-ups, tape, tuner, and auxiliary. Rear panel features two mains outlets, DIN speaker and input sockets

plus fuse. 20+20 watts rms, 40+40 watts peak

For only £80, you get the 20+20 watt Viscount IV amplifier; a pair of our 12-wattrms Duo Type IIb matched speakers; a BSR MP 60 type deck complete ESUOO with magnetic cartridge. de luxe plinth and cover. + 0 & 0.96 50

Comprising our 20+20 watt Viscount IV amplifier; a pair of our large Duo Type III matching speakers which handle 20 watts rms each; and a BSR MP 60 type deck with magnetic cartridge. £9200 de luxe plinth and cover. Carriage surcharge to Scotland: System 1b £2.50, System 2 £5

+ p & p. £7.60

SPEAKERS Two models- Duo lib. teak veneer, 12 watts rms, 24 watts peak, 18½" x 13½" x 7½" approx. 24 per PAIR

Duo III, 20 watts rms, 40 watts peak 27"×13"×11%"

+ 0 8 0 £48 + p& p PER PAIR

Popular BSR MP TURNTABLE 60 type, complete with magnetic cartridge, diamond stylus, and de luxe plinth and cover.

p & p. £3.50





Specially designed by RT-VC for the experience constructor, this kit comes complete in every detail. Same facilities as Viscount IV amplifier. Chassis is ready punched, drilled and formed. Cabinet is finished in teak veneer. Black fascia and easy-to-handle aluminium knobs.

£2900 Output 30 + 30 watts rms, 60+60 peak. + p & p. £2 10

Again, this kit is specially designed for the experienced constructor mounting into his own cabinet Features include solenoid-assisted AUTO-STOP, 3-digit counter. record/replay PC board, mains transformer and input and output controls. AC BIAS AND ERASE. £3250 + p & p. £1.50



COMPLETE WITH SPEAKERS

Here's real value in DIY! Comprises ready-built amplifier module, 3-speed Garrard auto-return deck, and teak-veneer simulate £2695 cabinets with clear plastic top. Easily built by hobbyists.

Big value from RT-VC! Two units COMPLETE

WITH PLINTHS. First, the popular MP 60 type semi-professional deck. £1750 + p & p. £2.50

Second, the lower-cost C141 automatic unit, fitted with a stereo ceramic cartridge. £1195 + p & p. Both units have plinths finished in superb teak veneer, Either way, you're on to a pargain from RT-VC

Build up a 4-watts rms per channel stereo amplifier with Unisound MK2 modules. For only £9.95

you get pre-amp, power amp, and all the control panel parts. Features include IC power chips for low distortion. For the experienced constructor only

£995 £1 55

ISCO EOUIPMENT



35-WATT DISCO AMP

Here's the mono unit you need to start off with. Gives you a good solid 35 watts rms, 70 watts peak output. Big features include two disc inputs, both for ceramic cartridges, tape input and microphone input. Level mixing controls fitted with integral push-pull switches. Independent bass and treble £2750 controls and master volume. + p & p. £1.50

100-WATT DISCO AMP

All the big features as on the 70-watt disco amplifier, but with a massive 100 watts rms. 200 watts peak £6500 output nower p & p. £4.00 Not illustrated

PORTABLE DISCO CONSOLE with built-in pre-amplifiers

Here's the big-value portable disco console from RT-VC! It features a pair of BSR MP 60 type auto-return. single-play professional series record decks. Plus all the controls and features you need to give fabulous disco £5500 performances. Simply connects into your existing slave or external amplifier.

70-WATT DISCO AMP Not illustrated

Brilliantly styled for easy disco performance! Sloping fascia, so that you can use the controls without fuss or bother. Brushed aluminium fascia and rotary controls. Five smooth-acting, vertically mounted slide controls - master volume, tape level, mic level, deck level, PLUS INTER-DECK FADER for perfect graduated change from record deck No. 1 to No. 2, or vice-versa. Pre-fade level control (PFL) lets YOU hear next disc before fading it in. VU meter monitors output level 70 £4900 watts rms, 140 watts peak output. + p & p. £3.00

EASY-TO-BUILD, WITH ENCLOSURE

Specially designed by RT-VC for cost-conscious hi-fi enthusiasts, these kits incorporate two teak-simulate enclosures, two EMI 13" × 8" (approx.) woofers, two 31/4" (approx.) tweeters and a pair of matching crossovers. Easily constructed, using a few basic tools. Supplied complete with an easy-to-follow circuit diagram, and crossover components. Input 15 watts rms, 30 watts peak, each unit. Cabinet size £2550 + p & p. $20'' \times 11'' \times 9^{1/2}''$ (approx). YOU CAN'T

IN CHASSIS FORM DO BETTER DOILY need

When you are looking for a good speaker, why not build your own from this kit. It's the unit which we supply with the above enclosures. Size 13" × 8" (approx.) EMI woofer, 31/4" (approx.) tweeter, and matching crossover. £750 + p & p. Power handling capacity 15 watts rms, 30 watts peak. PER SET

'COMPACT FOR TOP VALUE

How about this for incredible bookshelf value from RT-VC! A pair of high efficiency units for only £7.50 — just what yo - just what you need for low-power amplifiers. These infinite baffle enclosures come to you ready mitred and professionally finished. Each cabinet measures 12" × 9" × 5" (approx.) deep, and is finished in simulated teak. Complete with two 8" (approx.) speakers £750 for max. power handling of 7 watts. p&p £1.70

20-WATT HI-FI KIT IN CHASSIS FORM

For extra power, choose this super RT-VC kitl EMI $13'' \times 8''$ (approx.) triple-laminate-coned woofer with massive 5'' (approx.) magnet, plus 5'' (approx.) mid-range unit with concentric 2" parasitic tweeter and 23/4" (approx.) magnet.



Minimum order on Access and Barclaycards £15

ALL PRICES INC. AT CURRENT RATES

All items subject to availability. Price correct at 1st July 1976 and subject to change without notice.

DO NOT SEND CARD Just write your order giving your credit card number stamped addressed envelope



NO GOODS ESPATCHED OUTSIDE U.K.

per pair

21D HIGH STREET, ACTON, LONDON W3 6NG 323 EDGWARE ROAD, LONDON W2

Personal Shoppers EDGWARE ROAD: 9 a.m.—5.30p.m. Half day Thurs. ACTON: 9.30a.m.—5p.m. Closed all day Wed.

TIMEKEEPING KITS-CMOS-DISPLAYS-MEMORY-BOOKS

GUARANTEE: Telephoned orders received by 4-30 p.m. (Mon.-Frl.) guaranteed dispatched the same day. First Class Post, The same applies to written orders. Telephone Orders: Private customers (min. tel. order £5) quote Access or Barclaycard no. Official orders, no minimum telephone order value.



GREEN CLOCK KIT

Four digit 12 or 24 hr. mantel-piece electronic clock with 0-5in GREEN displays in a white slim-line case.

Easy to build. Order as "GCK" £12-90

CRYSTAL CONTROL and BATTERY BACK-UP can be added to this clock. If mains power is disconnected (through a power cut, accidental switching off or moving clock) the clock will keep perfect time. Order as "GCK + XTK + GBBK" £19-85 CCK: Crystal-Controlled, 6. Digit, Car Clock Kit with Independent Journey Timer (P.E. Feb. '76)

Runs off 12V (car) battery—protected against low voltage drop-out—internal battery back-up allows temporary disconnection—6 digit timer times journeys up to 24 hours in hours, minutes and seconde—automatic intensity control—uses 0-5in Red LED digits. Complete kill including case. Order as "CCK" 139-50

ATTRACTIVE 6-BigIT ALARM CLOCK KIT.
With optional CRIYSTAL CONTROL for high accurage
and battery back-up-bleep alarm, snooze, sutomatic
intensity control—uses Red 0-5in LEDs—optional "touchswitch" for snooze (extra)—complete kit including case.
Complete kit as above, due crystal control—as "ACK" 128-80

Order as "ACK" £26-80 Complete kit as above, plus crystal control and battery back-up. Accurate to within a few seconds a month—no need to reset your clock each time power is disconnected—alarm operational while clock is on back-up. Order as "ACK + XTK + BBK" £33-58

"ACK + XTK + BBK" £33-58
50Hz Crystal Timebase Kit: provides an extremely stable output of one pulse yeary 20 masc. Uses: Improving accuracy of digital clocks © It used with battery every 20 masc. Uses: Improving accuracy of digital clocks © It used with battery back-up stso makes clocks power-out or switch-off proof © Replacing 50Hz signal on battery-powered equipment © Providing film synchronisation © Monitoring or improving turntable speed. Complete kit. Order as "XTK" 15-28
50Hz Crystal Timebase Module: as above. but butlit and tested and with output preset to within ±5 p.p.m. Order as "671-50" £3-80
100Hz Crystal Timebase Module. Use as a pulse generator for any system counting in 1/100th sec. units. High stability, low current consumption (5mA typical)—Easily interfaced to TTL (requires I translator)—5 to 14V operation (typical)—Butlit and tested and output preset to within ±5 p.p.m. Order as "82-100" £12-10

ADD VAT at 8%—25p P. & P. on all orders

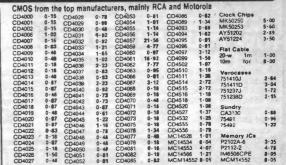
Access and Barclaycard orders welcomed, by post or phone (see above)

Price List sent with orders or free on the property of the pr

SINTEL 53b ASTON STREET, OXFORD, TEL. 0865 49791







CD4027 0-48 CD4052 0-81 CD4055 0-82 MCM140528-05 MCM15 New 1976 RCA CMOS and Linear IC combined Databook New 1976 RCA Power and Microwave Totatbook Motorole McMOS Databook (Vol. 5 Series A), c. 500 pages 1976 National Semiconductor 7400 series 4TL Databook, c. 200 pages TTL Pin-Out card index. Set of cards with pin-outs (top and bottom views) of T.4. TTL range and many other T. I. Co. Intel Memory Design Handbook, c. 280 pages MEMORY IC from Intel: P2102A-6 (new version of 2102-2) 16 pin, TTL compatible, 1024 × 1 bit Static RAM (Data supplied with IC) \$23.85 eway BOSS Switch: 8 ultra-miniature toggle switches (n 16 pin DIL £2-60 32-788kHz Min. Watch Quartz Crystal £4-50. \$-12MHz Quartz Crystal £3-60

LOW COST IC SOCKETS Soldercon IC SOLVETION are the ideal low cost method of providing sockets for TTL. CMOS, IC's, Displays. Simply cut off the lengths you need, solder Into board and snap off the connecting carrier.

Strip of 100 pins for 50p. 1,000 pins for £4. 3,000 pins for £10.50.

XAN654

7 Segment Displays Red C.C. LED Red C.C. LED Red C.A. LED Green C.A. LED Green C.C. LED Red C.C. LED FND500 TIL322 TIL321 XAN652 XAN654 MAN3M 0-5in 0-6in £1-30 £1-75 £1-75 0 · 6in 0-13in 48p 4 x 0-5in £5-80 Green Ph Diode 51 TO1

Official Orders Welcomed. Terms: 30 days for written or phoned orders from Companies, Govt. Depts., Nat. Industries, Univs, Polys, etc. Fast delivery for R. & D.

You can rely on a CROFTON KIT

Whether professional, student, teacher or amateur, the field of electronics can open up a new world for you.







SPECIAL OFFER

COMPLETE Camera Kit with lens and tube £90 (including VAT and P. & P.).

This offer is open for 30 days from publication of this magazine.

Delivery.--We would expect to be 3/4 weeks from receipt of order, but should demand exceed our expectations we could not guarantee such delivery.

All orders will be dealt with strictly in date order, and customers will be advised.

NOTE PCBs for most published projects available to order

CROFTON ELECTRONICS LTD

Dept. E. 35 Grosvenor Road, Twickenham, Middx. 01-891 1923/



6" x 4" sheet only 39p inct. VAT with types A and as previously advertised

PLAIN P.A.K. STRIP

Make your own p/c boards without etching

PLAIN P.A.K. STRIP is a very thin copper-coated P/C board with a self-adhesive backing. Cut any shape you want with scissors and just stick down. Butt solders per-

fectly. Use on plain drilled matrix board and you can prick holes in

TIP OF THE MONTH. How to turn a plastic box into a screened boxline it with PLAIN P.A.K. STRIP.

PRINT-A-KIT **ELECTRONIC SUPPLIES**

408 Sharrow Vale Road, Sheffield S11 82P

OVER 2,000 ELECTRONIC COMPONENTS IN A

Please send me

the 100 page Tandy catalogue

100 PAGE CATALOGUE



Address.

PE Tandy Corporation (Branch UK), Bilston Road, Wednesbury, W. Midlands WS10 7JN.

Nationwide supermarket of sound!

WATTS!

HY5 Preamplifier

The HY5 is a mono hybrid amplifier ideally suited for all applications. All common input functions (mag Cartridge, tuner, etc.) are catered for internally, the desired function is achieved either by a multi-way switch or direct connection to the appropiate pins. The internal volume and tone circuits merely require connecting to external potentiometers (not included). The HY5 is compatible with all I.L.P. power amplifiers and power supplies. To ease construction and mounting a P.C. connector is supplied with each pre-amplifier.

FEATURES: complete pre-amplifier in single pack; multi-function equalisation; low noise; low distortion, high overload; two simply combined for stereo. APPLICATIONS: ht-fit: mixers; disco; guitar and organ; public address.

APPLICATIONS: Instr. mixers, cisco, guitar and organ; point adultos.

SPECIFICATION: Inputs-magnetic pick-up 3mV; ceramic pick-up 3mV; tuner 100mV; microphone 10mV; auxiliary 3-100mV; input impedance 47kΩ at 1kHz. Outputs—tape 100mV; main output 500mV R.M.S. Active Tone Controls—trable ±12dB at 10kHz; bass ±12dB at 100Hz. Distortion—0.1% B.M.S. Active Tone Controls—trable ± 12dB at 10kHz; bass ±12dB at 100Hz. Distortion—0:1% at 1kHz; signal/noise ratio 68dB. Overload—38dB on magnetic pick-up. Supply Voltage—±16-50V.

Price £4.75 + 59p VAT. P. & P. free

HY5 mounting board B.1. 48p + 6p VAT. P. & P. free

HY30 15W into 8Ω

The HY30 is an exciting New kit from I.L.P. It features a virtually indestructible I.C. with short circuit and thermal protection. The kit consists of: I.C., heatsink, P.C. board, 4 resistors, 6 capacitors, mounting kit, together with easy to follow construction and operating instructions. This amplifier is ideally suited to the beginner in audio who wishes to use the most up to date technology available.

FEATURES: complete kit; low distortion; short, open and thermal protection; seay to build. APPLICATIONS: updating audio equipment; guitar practice amplifier; test amplifier; audio oscillator. SPECIFICATION: Output Power—15W R.M.S. Into 8Ω. Distortion—0-1% at 15W. Input Sensitivity—500mV. Frequency Response—10Hz-16kHz.—3dB.

Price £4.75 + 59p VAT. P. & P. free

HY50 25W into 8Ω

The HY50 leads I.L.P.'s total integration approach to power amplifier design. The amplifier features an integral heatsink together with the simplicity of no external components. During the past three years the amplifier has been refined to the extent that it must be one of the most reliable and robust High Fidelity modules in the World. FEATURES: low distortion; Integral heatsink; only five connections; 7 amp output translators; no

external components.
APPLICATIONS: medium power hi-fi systems; low power disco; guitar amplifier.
SPECIFICATION: Input Sensitivity—500mV. Output Power—25W R.M.S. Into 80. Load Impedance—4-160. Distortion—0-04% at 25W at IAHZ. Signal/Noise Ratio—75dB. Frequency Response—10Hz-45kHz -3dB. Supply Voltage—±25V. Size—105 x 50 x 25mm.

Price £6·20 + 77p VAT. P. & P. free

HY120

The HY120 is the baby of I.L.P.'s new high power range, designed to meet the most exacting requirements including load line and thermal protection this amplifier sets a new standard in modular design. 60W into 8Ω

TEATURES: very low distortion; integral heatsink; load line protection; thermal protection; five connections; no external components.

APPLICATIONS: hi-fi, high quality disco; public address; monitor amplifler; guitar and organ.

SPECIFICATION: Input Sensitivity—500mV. Output Power—60W R.M.S. Into 80. Load Impedance—4-160. Distortion—0-049% at 50W at INHZ. Signal/Noise Ratio—90dB. Frequency Response—10Hz-45kHz—3dB. Supply Voltage—±35V. Size—114 x 50 x 85mm.

Price £14.40 + £1.16 VAT. P. & P. free

HY200

120W into 8Ω

The HY200 (now improved to give an output of 120 watts) has been designed to stand the most rugged conditions such as disco or group while still retaining true hi-fi performance

FEATURES: thermal shutdown; very low distortion; load line protection; integral heatsink; no external:

components.
APPLICATIONS: hi-fi; disco; monitor: power slave; industrial; public address.
APPLICATIONS: hi-fi; disco; monitor: power slave; industrial; public address.
SPECIFICATION: Input Sensitivity—500mV. Output Power—120W R.M.S. Into 8Ω. Load Impedance—4-16Ω. Distortion—0:05% at 100W at 1kHz. Signal/Noise Ratio—96dB. Frequency Response—10Hz-45kHz -3dB. Supply Voltage— ±45V. Size—114 × 100 × 85mm

Price £21-20 + £1-70 VAT. P. & P. free

HY400 240W into 40

The HY400 is I.L.P.'s "Big Daddy" of the range producing 240W into $4\Omega!$ It has been designed for high power disco or public address applications. If the amplifier is to be used at continuous high power levels a cooling fan is recommended. The amplifier includes all the qualities of the rest of the family to lead the market as a true high power hi-fidelity power module.

power miniterity power module.

FEATURES: thermal shutdown; very low distortion; load line protection; no external components, APPLICATIONS; public address; disco; power slave; industrial.

SPECIFICATION: Output Power—240W R.M.S. Into 4Ω. Load Impedance—4-16Ω. Distortion—0·1% at 240W at 1kHz. Signal/Noise Ratio—94dB, Frequency Response—10Hz-45kHz—3dB. Supply Voltage—±45V. Input Sensitivity—500mV, Size—114 x-100 x 85mm.


Price £29-25 + £2-34 VAT. P. & P. free

POWER SUPPLIES: PSU36—suitable for two HY30s £4·75 + 59p VAT. P. & P. free. PSU30—suitable for two HY50s £6·20 + 77p VAT. P. & P. free. PSU30—suitable for two HY120s:£12·50 + £1·00 VAT. P. & P. free. PSU30—suitable for one HY200 £11·50 + 92p VAT. P. & P. free. PSU30—suitable for two HY200s or one HY400 £21 + £1·68 VAT. P. & P. free.



AVAILABLE **JUNE 1976**







TWO YEARS' GUARANTEE ON ALL OUR PRODUCTS

I.L.P. Electronics Ltd. Crossland House, Nackington, Canterbury Kent CT4 7AD Tel (0227) 63218

Please supply

Please debit my Access account ☐ Barclaycard account ☐

Name and Address

Registered office No. 1032630

Signature....



HERE'S JUST A FEW OF THE MANY NEW AND INTERESTING KITS AVAILABLE

★ ELECTRONIC IGNITION £9-95+S

CASSETTE POWER SUPPLY £3-20+S

DARKROOM EXPOSURE METER £4-75+S

6V ACCUMULATOR CHARGER £9-95+H

S = 8% V.A.T. H = 12%% V.A.T. ★ 60W GUITAR AMP. £29-95+H

★ SOIL MOISTURE METER £1-99 +S ★ INERNATIONAL 25 AMP, £29-95 +H

MOTORISTS DWELL METER £5-50+S

FULL BUILDING INSTRUCTION DETAILS OF KITS IS AVAILABLE ON REQUEST PRICE 25p EACH REFUNDABLE IF KIT SPECIFICALLY APPLIED FOR IS PURCHASED

Doram

A PROFESSIONAL DEAL FOR AMATEURS

Over 50,000 customers REGULARLY SERVICED

LOOK WHAT'S IN IT FOR YOU

THE SEMI CONDUCTORS & CAPACITORS & IC'S MINI CERAMICS & RESISTORS POTENTIOMETERS & THERMISTORS & BRIDGE RECTIFIERS & REGULATORS RADIO MODULES & AUDIO AMPS & TIMERS & CABLE & TRANSFORMERS & PET'S SUPPRESSION FILTERS & CRYSTALS & RELAYS & CONNECTORS & PLUGS & SOCKETS & CASES & KNOBS & DIALS & HEAT SINKS & SCREWS, NUTS, TAGS, GROMMETS & ADHESIVES & CLEANERS & DIODES & INDICATORS & PANEL METERS & BULBS & ILLUM PUSH-BUTTON, TOGGLE, ROCKER & PROXIMITY SWITCHES & SOLOERING IRONS & N1 CADS & DRILLS & REPLACEMENT STYLE & SPEAKERS & BLANK CASSETTES & MICROPHONES & CABINETS & MULTIMETERS & LOGIC PROBES

CATALOGUE
Edition 3

DORAM'S NEW CATALOGUE HAS BEEN SPECIFICALLY DESIGNED FOR THE AMATEUR RADIO, ELECTRONICS & HIS FI ENTHUSIAST.

DORAMS SERVICE ALSO INCLUDES -

- MANY PRICE REDUCTIONS —
 QUANTITY DISCOUNTS ON
 CAPACITOR, RESISTOR OR SEMICONDUCTOR ORDERS
- FREE UP-DATE PRODUCT INFORMATION SERVICE DURING LIFE SPAN OF CATALOGUE
- # ALL ORDERS SENT BY RETURN-OF-
- NO-QUIBBLE REPLACEMENT PART
- POST & PACKING FREE FOR ORDERS OVER £1 (Only applies for Great Britain N. Ireland and B. F. P.O. Nos. Overseas orders F.O.B.)

SEND FOR YOUR NEW CATALOGUE AND/OR KIT BROCHURE NOW!



If catalogue ordered (priced 60p) you will receive a refund voucher of 25p.

If catalogue and kit brochure ordered together, price 70p plus 2 x 25p refund vouchers.

DORAM ELECTRONICS LTD. P.O. Box TR8, Leeds, LS12 2UF.

I enclose Please send me by return my new catalogue and/or kit brochure. (Over seas orders except for N. Ireland please add 30p for post and packing surface only. PLEASE PRINT BLOCK CAPITALS

ADDRESS:

----- POST CODE

An Electrocomponents Group Company.

TRAMPINES ETCL. WINDSO

58 60 GROVE RD. WINDSOR, BERKS, SU THS

ADD 8% VAT TO PRICES MARKED *
ADD 124% VAT TO ALL OTHER PRICES
SEND C.W.O. (EXCEPT GOVT' DEPTS)
POST & PACKING 20p FOR THE UK

HEW FAST SERVICE, LOW PRICES.
MONEY RACE IF NOT SATISFIED.
ALL BRAND WER TOW GRADE FULL
SPEC DEVICES, CALLERS VELCOUP
HEW CATALOGUE LAST FRAME MAK.
BANCLATCARD & ACCURS BY POST
OR TELEPROME OR 25 MINISH.

FAST SERVICE



ALL FULL SPEC, DL707 COM, ANODE & DL704 COM, CATHODE -0.3" 0-9DP 89p.ea * 747 JUMBO 0.6" CA LED DISPLAY £1.75* 3015F 0-9DP £1.25 *

3015F 0-9DP £1.25 •
DISCO etc STROBE
ZENON TUBE £5 08, •

LEDS red 120°, 20° STYLE OR 0.2" NO CLIP 11p° TIL209 or 0.2"RED a CLIP 13p° GREEN LARGE/SWALL a CLIP 22p° ORANGE LARGE/SWALL a CLIP 22p° ORP12 57p° 2N5777 33p° TEC12 50p°.

ORANCE LARGE/SMALL & CLIP 22p*
ORP12 57p* 2N5777 33p* TEC12 50
DIGITAL CLOCKS NM5316 f5*
MM5314 f3.39* NM5311 f5*
AT51224 f3.49*.PCB f1*

CAPACITORS

CERAMIC 22pf-0,1uf 50v 5p.

ELECTROLYTIC:10/50/100 uf 10 or
25v 7p. 50v 9p. 2uf/10v 6p.
1000uf 25v 18p.200/500uf 9p.

POTENTIOMETERS LIN/LOG 16p ea
PRESETS 6p. RESISTORS 1 P ea

HEATSINKS TO5/18 7p.TO3 15p. switches: SpST 19p.DPDT 24p. s DIN PLUGS ALL 12p. SOCKETS 9p. ALI CASES: A35/AB7 50p AB13 65p TRANSFORMERS .100mA 89p ea* 4/1A 6/12 or12/24 £2 each.

TRAMPUS FULL SPEC PAKS ALL £1 ea PAK A 10 %ED LEDS our choice fi* PAK B 5 741C OP AMP 8 PIN fi* PAK E 6 741C OP AMP 8 PIN fi* PAK E 10 80182 fi. P. 11 280704 12 PAK G 8 BPY51 fi*, H 9 203819ef1 PAK J 9 20305 fi*, K 40 10914 fi

IC'S LOW PRICES

703 RF/IF 26p	MC1303 £1.47	
709 TO99 22p*	MC1310 £2.09	
709 DIL 14 28p*	MC1312 SQ £1.50	
710 DIL 14 31p*	MC1318 £2.50	
723 Regul'r 45p*	MC1318 £2,50 MC1330 75p	
741 DIL 8 20p*	MC1339 £1.49	
741 DIL 14 31p*	MC1350/1/2 75p	
741 TO99 31p*	MC1466 /9 13	
747 2x741 67p*	MPC4000 W 591	,
748 DIL 8 27p*	NE536 PETOPA £2	Þ
7805 5V £1.39*	NE540 £1,10	þ
7812 12V f1.39*	NE550 2VR' £1	×
7815 15V £1,39*	NESSS TIMER 41p	k
7900 Series £3 *	NE556 2x" 84p	
76013 6W AF 75p	NE560 PLL £4.00	
CA3046 59p	NE561 PLL £4.00	
CA3048 £2,20	NE562 PLL £4.00	
CA3046 59p CA3048 £2,20 CA3054 £2 ICL8038 £2.69* LM300 £1,50*	NE563 £2,25 NE565 £2,50 NE566 £1,55 NE567 £2,20	
ICL8038 £2.69*	NE565 £2.50	
LM300 £1.50*	NE566 £1.55	
LM301 OPA 41p*	NE567 £2.20	
LM304 0-40V £3*	SN72741 741 20p	*
LM308 H1 Bo 95p*	SN76660 IP 75p	
LM309K 5V £1.75*	SN76611 IF £1	
LM372 IF £2.00		
LM377 2x2W £3		
LM380 60745 89p	TBA810 7WAF 80p	
LW381 £2	TBA820 £1.49	
LM3900 40PA 63p*	ZN414 RX 99p	

747 TTL FULL SPEC. 5% off 100MIX 9p* 7474 27p*

7400	9p*	6272	n.b.	
7401	10p*	7476	27p*	
7402/3	11p*	7490	37p*	
		7491	60p*	
7404	13p*	7492/93	43p*	
7405/6/7	25p*	7494	43p*	
7408/9/1		7496	68p*	
7413	26p*	74100	£1	
7420/30	12p*			
7440	12p*	74121	26p*	
7441	64p*	74123	58p*	
7447	67p*	74141	64p*	
7470	25p*	74174	£1 #	
7472	22p*	74175	95p*	
7472	26p#	74196	€1 *	

TRANSISTORS

			-120
PRICE BACH: -		MATCHING	20p*
AC127 & 128	10p*	INS. BUSH SE	
AC176	15p*	TIP29 & 30	43p*
AC187 & 188	18p*	TIP31 & 32	54p*
AD149	45p*	TIP41	63p*
AD161 & 162	33p*	TIP42	67p*
BC107	8p*	TIP2955	99p*
BC107B	12p*	TIP3055	67p*
BC108	7p*	TIS43 UJCT'	26p*
BC108B	12p*	ZTX107/8/9	11p
BC109	8p*	ZTX300 &304	20p
BC109C	12p*	2TX500 &504	42p
BC147/8/9	9p	2N706 % 708	11p*
BC157/8/9	12p	2N2646 UJT	38p*
BC167/8/9	12p	2N2904 & 5	20p*
BC177/8/9	18p .	2N2926broyg	9p
BC182/3/4A41	10p	2N3053	16p*
BC212/3/4A41	12p	2N3054	42p*
BCY70/1/2	16p*	2N3055 115W	37p*
BD131 & 132	39p*	2N3055 RCA	60p*
BFR88 250V	35p	2N3702/3/4/	
BFY50	14p*	2N3706/7/8/	
BFY51	14p*	2N3710 & 11	8p
BFY52 & 53	14p*	2N3819E FET	12p
BSX19/20/21	16p*	2N3820 FET	40p
MJ 2955 TO3	75p*	2N3823E FET	
MJE2955	89p*	2N3904/5/6	15p
MJE3055	64p*	2N4289 mini	31p
MPU131 PUT	49p	2N5457 FET	45p
	-		

cmos Logic

NEW HOTO	ROLA	CD14533	62 35*
NEW HOLO	IIO LIA	002 1000	-4.00
CD4000	15p*	CD4028	73p*
CD4001	16p*	CD4046	£1 *
CD4002	16p*	CD4047	73p*
CD4009	45p*	CD4049	45p*
CD4011	17p*	CD4054	.94p*
CD4013	45p*	CD4055	£1 *
CD4016	45p*	CD4060	90p*
CD4017	82p*	CD4071	17p*
CD4018	82p*	CD4081	17p*
CD4022	77p*	CD4510	£1.19*
CD4023	16p*	CD4511	£1.90*
CD4024	63p*	CD4528	\$1.10*
CD4024	45p*	CD4558	£2 35*

TELEPHONE 54525

DIODES
OAS1 GERMANIUM 5p.
1N4001 1A50V & 1N4002 5p*
1N4004 6p* 1N4007 9p*
1N4148 & 1N914 SILICON 4p.
ZENERS BZY88 400mW 9p.
ZENERS 1 1 17p. ZIJnotef1
BRIDGE RECTIFIER 1A50 18p
1A400V 25p. 4A100V 45p

SCR's TRIACS
SCR's TAG1/400 14400V 50p*
1A50V 38p* 1A 600V 70p*
C108D 4A400V SCR ONLY 47p*
TRIAC SC146D 10A400V f1*
TRIAC DISCO 168400V f1*
DIACS:ST2 20p.BR100 25p

36PINS 28p*FACE CUTTER49p*
COPPERCIAD 0.1 PITCH VERO
24'x5" 32p* 24'x34' 29p*
34'x5" 37p* 34'x34' 32p*
34'x17" £1,70*
34'x17" PLAIN 0.1"£1.06*
DIL BREABBOARD 6x4" £2*

DALO GOP Pen

DALO ETCH RESIST PEN 69p*
PEC ETCH PAK 500gm 89p*
6x4" COPPER BOARD 50p*
PCB KIT 3 ITEMS 12*

CASSETTE MECHANISM 19 & AS112 TGS GAS DETECTORS 308etc12*

OIL sockets

TOP QUALITY NYLON SOCKETS SPIN 12p* 14PIN 12p+16PIN 12p SOLDERCON PINS: 100 65p*1000 £3.50*

5

THE ELECTRONIC MUSICAL INSTRUMENT MANUAL

by A. Douglas

Price £8.00

ELECTRONICS POCKET BOOK by P. J. McGoldrick. Price 64'25

TRANSISTOR ELECTRONIC ORGANS FOR THE AMATEUR by A. Douglas. Price £4.80

DESIGNING WITH TTL INTEGRATED CIRCUITS by Texas Instruments. Price 47'60

TRANSISTOR POCKET BOOK by R. G. Hibberd Price. Price 44:20 RAPID SERVICING OF TRANSISTOR EQUIPMENT by G. J. King. Price 42:80

IC OP-AMP COOKBOOK by W. G. Jung.
Price £8:75

COLOUR T.V. WITH PARTICULAR REFERENCE TO THE PAL SYSTEM by G. N. Patchett. Price 45-40

G. N. Patchett. Price 45:40

SOLID STATE COLOUR T.V. CIRCUITS
by G. R. Wilding. Price 46:25

WORKING WITH THE OSCILLOSCOPE by A, C, W. Saunders. Price £1:85

RADIO VALVE AND SEMI-CONDUCTOR DATA by A. M. Ball. Price £2:50

* PRICES INCLUDES POSTAGE *

THE MODERN BOOK CO.

BRITAIN'S LARGEST STOCKIST
of British and American Technical Books

19-21 PRAED STREET LONDON W2 INP

Phone 01-723 4185 Closed Saturday I p.m.

4 STATION INTERCOM

£16.95 + VAT £1.36

Solve your communicadistantion Transistor Intercon system (1 master and
3 Subs), in robust plastic cabinets for desk or wail
mounting. Califtalk/listen from Master to Subs and
subs to Master. Ideally suitable for Business, Surgery, Schools, Hospitals, Office and Home. Operates
on one 9V battery. On/off switch. Volume control
Complete with 3 connecting wires each 66ft and
other accessories. P. & P. 85p.

MAINS INTERCOM NEW MODEL.

No batteries—no wires. Just plug in the mains
for instant two-way, loud and clear communication.

On off switch and volume control. Price 259-24
per pair. P. & P. 859.





Latest transistorised Trispanone Amplifier with detached plug-in speaker. Placing the receiver on to the cradle activates on/off switch for immediate two-way conversation without holding the handest two-way conversation without holding the handest hany people can listen at a time. Increase efficiency in office, shop, workshop. Perfect for "conference calls: leaves the user's hands free to make notes, consuit flies. No long waiting, saves time with long-distance calls. Volume. Direct tape recording model at \$13.95 + VAT \$1.12 P. & P. 75p. 10-day price refund guarantee.

WEST LONDON DIRECT SUPPLIES (PES)
169 KENSINGTON HIGH STREET, LONDON, W.8

N-T-E R L-O C-K-I-N G PLASTIC STORAGE DRAWERS

Newest, neatest system ever devised for storing small

parts and components: resistors, capacitors, diodes, transistors, etc. Rigid plastic units interlock together in vertical and horizontal combinations. Transparent plastic drawers have label slots. 1D and 2D have space di

As supplied to Post Office, Industry and Government Depts.

SINGLE UNITS (1D) (5in × 2\frac{1}{2}in × 2\frac{1}{2}in). C2-50 DOZEN.

DOUBLE UNITS (2D) (5in × 4\frac{1}{2}in). £4-40 DOZEN.

TREBLE (3D) £4-20 for 8.

DOUBLE TREBLE 2 drawers, in one outer case (6D2), £6.50 for 8.

EXTRA LARGE SIZE (6D1) £5-50 for 8.
PLUS QUANTITY DISCOUNTS

PLUS QUANTITY DISCOUNT Orders over £20, less 5%. Orders over £60, less 7½%.

Orders over £60, less 7½%.

PACKING/POSTAGE/CARRIAGE: Add 75p to all orders under £10. Orders £10 and over,

please add 10% carriage.

QUOTATIONS FOR LARGER QUANTITIES
Please add \$8 V.A.T. to total remittance
All prices correct at time of going to press

FLAIRLINE SUPPLIES

(Dept. PE9) 24 Cricklewood Broadway, London NW2 Tel. 01-450 4844

RETURN OF POST MAIL ORDER SERVICE

R.C.S. 10 WATT AMPLIFIER KIT



This kit is suitable for record players, tape play back, guitars, electronic instruments or small P.A. systems. Two versions are available. A mono kit or a stere kit. The mono kit uses 13 semiconductors. The stree hit uses 22 semiconductors with printed front stree hit uses 22 semiconductors with printed front panel and volume, bass and treble controls. Spec. 10W output into 8 ohms, 7W into 15 ohms. Res-ponse 20c/s to 30kc/s, input 100M.V. high imp. Size 9im. 3 lm < 2lm.

Mono £11.25 Stereo £18 post Easy to build. Full instructions supplied.



ELAC 10 inch

Dual cone plasticised roll sur-round. Large ceramic magnet. 50-16,000 c/s. Bass resonance 55 c/s. 8 ohm impedance. 10W. 9 x 5in. model £3 25. £4.95

MAINS TRANSFORMERS ALL POST | TAIN3 | IKANSFORMERS | ALL POST | 500 each. | 260-0-2504 8 dom., 6:3, 2.A | 28.95 | 250-0-250 8 dom., 6:33, 3:6A, 6:34 1A or 67 2.A 45-80 350-0-350 8 dom., 6:33 3:5A, 6:34 1A or 67 2.A 45-80 300-0-301 2 dom., 6:34 4A C.T., 6:34 2A 2A | 21.04 | 21.04 | 21.04 | 21.04 | 21.04 | 21.04 | 21.04 | 21.04 | 21.04 | 21.04 | 21.04 | 21.04 | 21.04 | 21.04 | 21.04 | 21.04 | 21.04 | 21.04 | 21.04 | 21.04 | 21.04 | 21.04 | 21.04 | 21.04 | 21.04 | 21.04 | 21.04 | 21.04 | 21.04 | 21.04 | 21.04 | 21.04 | 21.04 | 21.04 | 21.04 | 21.04 | 21.04 | 21.04 | 21.04 | 21.04 | 21.04 | 21.04 | 21.04 | 21.04 | 21.04 | 21.04 | 21.04 | 21.04 | 21.04 | 21.04 | 21.04 | 21.04 | 21.04 | 21.04 | 21.04 | 21.04 | 21.04 | 21.04 | 21.04 | 21.04 | 21.04 | 21.04 | 21.04 | 21.04 | 21.04 | 21.04 | 21.04 | 21.04 | 21.04 | 21.04 | 21.04 | 21.04 | 21.04 | 21.04 | 21.04 | 21.04 | 21.04 | 21.04 | 21.04 | 21.04 | 21.04 | 21.04 | 21.04 | 21.04 | 21.04 | 21.04 | 21.04 | 21.04 | 21.04 | 21.04 | 21.04 | 21.04 | 21.04 | 21.04 | 21.04 | 21.04 | 21.04 | 21.04 | 21.04 | 21.04 | 21.04 | 21.04 | 21.04 | 21.04 | 21.04 | 21.04 | 21.04 | 21.04 | 21.04 | 21.04 | 21.04 | 21.04 | 21.04 | 21.04 | 21.04 | 21.04 | 21.04 | 21.04 | 21.04 | 21.04 | 21.04 | 21.04 | 21.04 | 21.04 | 21.04 | 21.04 | 21.04 | 21.04 | 21.04 | 21.04 | 21.04 | 21.04 | 21.04 | 21.04 | 21.04 | 21.04 | 21.04 | 21.04 | 21.04 | 21.04 | 21.04 | 21.04 | 21.04 | 21.04 | 21.04 | 21.04 | 21.04 | 21.04 | 21.04 | 21.04 | 21.04 | 21.04 | 21.04 | 21.04 | 21.04 | 21.04 | 21.04 | 21.04 | 21.04 | 21.04 | 21.04 | 21.04 | 21.04 | 21.04 | 21.04 | 21.04 | 21.04 | 21.04 | 21.04 | 21.04 | 21.04 | 21.04 | 21.04 | 21.04 | 21.04 | 21.04 | 21.04 | 21.04 | 21.04 | 21.04 | 21.04 | 21.04 | 21.04 | 21.04 | 21.04 | 21.04 | 21.04 | 21.04 | 21.04 | 21.04 | 21.04 | 21.04 | 21.04 | 21.04 | 21.04 | 21.04 | 21.04 | 21.04 | 21.04 | 21.04 | 21.04 | 21.04 | 21.04 | 21.04 | 21.04 | 21.04 | 21.04 | 21.04 | 21.04 | 21.04 | 21.04 | 21.04 | 21.04 | 21.04 | 21.04 | 21.04 | 21.04 | 21.04 | 21.04 | 21.04 | 21.04 | 21.04 | 21.04 | 21.04 | 21.04 | 21.04 |

Tapped outputs at 2A 3, 4, 5, 6, 8, 9, 10, 12, 15, 24 and 30V Tapped outputs at '24 3, 4, 5, 6, 8, 9, 10, 12, 15, 18, 24 and 30'.

14 6, 8, 10, 12, 16, 18, 20, 24, 30, 36, 40, 48, 60 \$4.60
14.6, 8, 10, 12, 16, 18, 20, 24, 30, 36, 40, 48, 60 \$4.60
24.6, 6, 12, 12, 16, 18, 20, 24, 30, 36, 40, 48, 60 \$4.60
34.6, 8, 10, 12, 16, 18, 20, 24, 30, 36, 40, 48, 60 \$8.70
54.6, 8, 10, 12, 16, 18, 20, 24, 30, 36, 40, 48, 60 \$8.70
54.6, 8, 10, 16V \(\frac{1}{4}\)\(\frac{2}{2}\)\(\frac{2}\)\(\frac{2}{2}\)\(\frac{2}{2}\)\(\frac{2}{2}\)\(\frac{2}{2}\)\(\frac{2}{2}\)\(\frac{2}{2}\)\(\frac{2}{2}\)\(\frac{2}{2}\)\(\frac{2}{2}\)\(\frac{2}{2}\)\(\frac{2}{2}\)\(\frac{2}{2}\)\(\frac{2}\)\(\frac{2}{2}\)\(\frac{2}{2}\)\(\frac{2}{2}\)\(\frac{2}{2}\)\

R.C.S. STABILISED POWER PACK KIT

Ali parts including printed circuit and instructions to build this unit. Voltages available: 6V, 75V, 9V, 12V. Up to 100mA output. Please state voltage required. £2.95 Post

R.C.S. STEREO FM TUNER



This completely cased mains powered Hi-Fi 227-50 Tuner with brushed aluminium facia is British 227-50 made using the latest circuitry. Bargain. Post 45p Stereo Tuner/Amplifier Chassis. Brand new 238-50.

BARGAIN 3W AMPLIFIER. 4 Transistor Push-Pull Ready built with volume, treble and base controls. 18 volt battery operated.

WAFER HEATING ELEMENTS

Size 104×84× hin. Operating voltage 200/250V a.c. 250W approx. Suitable for Heating Pads, Food Warmers, Convector Heaters, etc. Must be clamped between two sheets of metal or asbestos.

ONLY 40p EACH (FOUR FOR £1.50) ALL POST PAID-Discounts for quantity.

E.M.I. $13\frac{1}{2} \times 8in$ SPEAKER SALE!

With tweeter. And crossover. 10W. 8tate 3 or 8 ohm. As illustrated. Post 45p

£7.95 15W model

8 or 15 ohms. Post 50p 20W model £8-95 Post 50p

8 or 15 ohms.

Minimum post 30p.



BAKER MAJOR 12 £10-35



30-14,500 c/s. 12in double cone, woofer and tweeter cone together with a BAKER ceramic magnet assembly having a flux density of 14,000 gauss and a total flux of 145,000 Maxwells. Bass resonance 40 c/s. Rated 25W. NOTE: 3 or 8 or 15 ohms must be stated.

Module kit, 30-17,000 c/s with tweeter, crossover, by and instructions.

Piease state 3 or 8 or 15 ohms. Post 80p

"BIG SOUND" BAKER SPEAKERS

Robustiy constructed to stand up to long periods of electronic power. As used by leading groups and discos Useful response 30-13,000 c/s. GROUP "25" £8.95

12in 30W 3, 8 or 15 ohms. **GROUP "35"**

12in 40W 3, 8 or 15 ohms.

Post 40p £10·50

GROUP 50/12in £14.50 60W 8 or 15 ohms with aluminium presence dome.

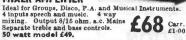
GROUP "50" 15in 75W 8 or 15 ohms.

Post 80p

1

Disco, Group + PA Cabinets in stock Send for Leaflet.

BAKER 150 WATT **ALL PURPOSE** TRANSISTOR **MIXER AMPLIFIER**



NEW 'DISCO 100 WATT'

Carr. £1

ALL TRANSISTOR AMPLIFIER CHASSIS
2 inputs. 4 outputs separate volume treble
and bass controls. Ideal disco or slave amplifier chassis
WOOD CABINET AVAILABLE 49.

PW SOUND TO LIGHT DISPLAY

Complete kit of parts with R.C.S. printed circuit. Three 1,000W channels. As featured in December Practical Wireless. £12.50 CABINET extra £3.

GOODMANS CONE TWEETER 18,000 c/s. 25W 8 ohm. Price £3.25

R.C.S. 100 WATT VALVE AMPLIFIER CHASSIS



Professional model. Four inputs. Treble, Daso,ter Volume Controls. Ideal disco, F.A. or groups. S.A.E. for details. 5 speaker outputs. 3 or 8 or 15 ohm. 100V line to order. Suitable carrying case 216-50.

E.M.I. GRAM MOTOR 120V or 240V a.c. 2,400 r.p.m. 2-poie 70mA. Size $2\frac{7}{8} \times 2\frac{1}{4} \times 2\frac{1}{8}$ in.

E.M.I. TAPE MOTOR 4 pole, 240V 185 mA 1,400 r.p.m. Spindle &in dia. 120V version £1. (Illustrated). Size 3½ × 2½ × 2½in.



€2.00 Post 30p

£1-25

NEW BSR HI-FI AUTOCHANGER

Plays 12ln, 10ln or 7in records Auto or Manual. A high quality unit backed by BSR reliability with 12 months' guarantee. A.c. 200/250V. Size 13\(^1\) 11\(^1\) in. Above motor board 3\(^1\) in. Below motor board 5\(^1\) in. With STEREO/MONO CARTRIDEO.

£10.95

CARTRIDGE.
Single Player version £15.50.
GARRARD AUTOCHANGER Model 6300 £14.95.

PORTABLE PLAYER CABINET £4.50

Modern design. Size 16in x 15in x 7in rexine covered. Large front grille. Hinged iid. Chrome fittings. Motor board cut for Garrard or B8R deck.



R.C.S. DISCO DECK SINGLE RECORD PLAYER

Fitted with auto stop, stereo/compat. cartridge. Baseplate. Size 1lin×8iin. Turntable. Size 7in diameter. A.c. mains. 220/250V.

3 speeds plays all size records. £6.25 Post Two for £12. Post 75p. £6.45p

HEAVY METAL PLINTHS

With P.V.C. Cover. Cut out for most B.S.R. or Garrard decks. Silver grey

Model "A". Size 12\frac{1}{2} \times 14\frac{1}{4} \times 7\frac{1}{2}\in. Model "B". Size 16 \times 13\frac{2}{4} \times 7\frac{1}{2}\in. \frac{1}{2}\times 7\frac{1}{2}\in. \frac{1}{2}\times

TINTED PLASTIC COVERS ONLY | Sizes: 'A'-14in 12in 44in, \$2.50. 'B'-20in N | 12in \times 4in, \$3. 'C'-17in \times 13in \times 3in, \$3.95. 'D'-16in \times 14in \times 4in, \$3.50. |
| Gleaf for record decks, tape decks, etc. | Post 75p.

BAKER HI-FI SPEAKERS HIGH QUALITY-BRITISH MADE SUPERB

12in 25 watts

A high quality loudepaker, its remarkable low cone resonance ensures clear reproduction of the deepest bass. Fitted with a special copper drive and concentric tweeter cone resulting in full range reproduction with remarkable efficiency in the upper register.

Bass Resonance 25 c/s.

Flux Density 16.500 gauss.

Plux Density 16,500 gauss Useful response 20-17,000 c/s 8 or 15 ohms models.

£16.30 Poet 80p.

AUDITORIUM 12in 35 watts

A full range reproducer for high power. Electric Guitars, public address, multi-speaker systems, electric organs. Ideal for Hi-Fi and Disco-

Idea: 10r Al-F1 and Disco-theques.

Bass Resonance 35 c/s
Flux Density 15,000 gauss
Useful response 25-16,000 c/s
8 or 15 ohms models.

£15.50 Post 80p.
15in model 45 watts £19.50. Post 90p.


BLANK ALUMINIUM CHASSIS, 18 s.w.g. 2 in sides, 6in x 4in, 70p; 8in x 6in, 90p; 10in x 7in, £1-15; 14in x 9in, £1-50; 16in x 6in, £1-45; 12in x 3in, 87p; 16in x 10in, £1-70.

ALUMINIUM PANELS, 18 s.w.g. $6 \ln \times 4 \ln 15 p$; $8 \ln \times 6 \ln 25 p$; $10 \ln \times 7 \ln 30 p$; $12 \ln \times 5 \ln 30 p$; $12 \ln \times 8 \ln 40 p$; $16 \ln \times 6 \ln 45 p$; $14 \ln \times 9 \ln 50 p$; $12 \ln \times 12 \ln 55 p$; $16 \ln \times 10 \ln 75 p$. ALUMINIUM ANGLE BRACKET, 6in × in × in, 20p.

Access and Barclaycard Welcome.

337 WHITEHORSE ROAD, CROYDON

Open 9-6 Wed. 9-1 Sat. 9-5 (Closed for lunch 1.15-2.30) Radio Books and Components Lists 10p. Rail Selhurst. Tel. 01-684 1665



TRANSISTOR UNIVERSAL AMPLIFICATION CO. LTD. PHONE 01-672 3137-672 9080

MONO DISCO MIXER WITH AUTO FADE

Designed for the discerning D.J. of professional standard. Offering a vast variety of functions. Controls: Mic Vol; Tone, over-ride depth, auto/manual sw; Tape Vol; L & R Dack Faders; Dack Volume; Treble and Bass; H. Phon Vol Selector; Master Vol On/Off sw. Max output

Syedification: Deck Inputs—50mV into $1M\Omega$; Deck Tone Controls—treble total range 36dB at 15kHz—Bass total range 36dB at 50Hz. Mic Input—200 ohms upwards 2mV into 22k. Mic Tone Control—Total range 40dB at 15kHz. Tape Input—100mV into 200 ohms. Power requirements 20-50 volts d.c. at 50mA. R.I.A.A. comp mag inputs available 75p extra.

PANEL SIZE 18 x 41in. DEPTH 3in.

£39.75

TUAC AMPLIFICATION

4	Loline 125 watt with sustain	£81
	Loline 60-watt with sustain	£65
	Combo twin 60 reverb	
	Combo 30	£75
	4 × 12 200-watt cabs	£135
	2 × 12 100-watt cabs	082
	Mini PA Bin	£125
	Disco Reflex Cab	295

STOCKISTS-CALLERS ONLY

Geo Mathews, 85/87 Hurst Street, Birmingham (Tel. 021-622 1941) Arthur Sallis Ltd., 28 Gardner Street (Tel. Brighton 65806) Bristol Disco Centre, 26 The Promenade, Gloucester Road (Tel.

Bristol Disco Centre, 65 The Fromenade, Gloucester Rose (16).
Bristol 41666)
Socodi, 9 The Friars (Tel. Centerbury 60946)
H.B. Electronics, 54 Montagu Street (Tel. Kettering 83922)
Leighton Electronics Centre, 59 North Street (Tel. Leighton
Buzzerd 2316)

Buzzard 2316)
A1 Music Centre, 88 Oxford Street, Manchester (Tel. 061-236 0340)
Damon Electronics, 99 Carrington Street (Tel. Nottingham 53880)
Electra Centre, 58 Lancaster Road (Tel. Preston 58488)
Luton Disco Centre, 88 Wellington Street, Luton (Tel. Luton 411733)
Mitchell Electronics, 64 Winchester Street (Tel. Salisbury 23689)
TUAC Sound Centre, 163 Mitcham Road, Tooting (Tel. 01-672 3413)
Mon-Sat. 9.30 a.m.-5.30 p.m.
Half day Wed. 9.30 a.m.-1 p.m.

Our Technical and **Production** facilities are available for special projects to clients' requirements

PRE AMPLIFIERS

VAO8

Designed for use with TUAC power amplifier modules. Extensive research has gone into various wide range tone control circuits to produce superb sound quality. Thousands are already in use in high

quality professional amplification systems.

VAOS Vol. Treb, Mid and Bass controls, HI. IMP. FET. I/P suitable
Mid. Gultar, Radio, Crystal/Ceramic P.U. Sensitivity 4mV. Treble
+35dB at 16kHz. Mid +20 - 15dB at 14kHz. Bass +20 - 10dB at 14Hz.

28.50

£23 · 25

VAO6 Vol, Treb, and Bass controls. Sensitivity 8mV. Treb + 28 - 15dB at 12kHz, Bass ± 18dB at 40 Hz. £7.50

SVAO8 STEREO PRE AMP Vol. Treb, Mid and Bass controls, I/P suitable, Gultar, Radio, Crystal/Ceramic P.U. Sensitivity 4mV. Treble +35dB at 16kHz. Mid +20 -15dB at 4kHz. Bass +20 -10dB at 40Hz Plus Full Balance Control. Full I/C operation supply voltage ±15V DC. £15.00 £15.00

AMPLIFIER MODULES

TL30 D.C. COUPLED POWER AMPLIFIER MODULE.

Output power 30 water R.M.S. continuous sine wave into 8 ohms
T.H.D. at full power 0 -5%
Signal to noise set la-85d8
input sensitive 60mV into 50k ohms
Prequency response 25tz-50kHz
S transitions, 4 diodes £12.50

11 TL60* 5×5×3in

 60 watts R.M.S. continuous sine wave output
 2 R.C.A. 110 watt 15 amp transistors £16 · 75

TL100* 5×5×3in

 100 watts R.M.S. continuous sine wave output
 2 R.C.A. 150 watt 15 amp translators £18:75

TL125* 7×64×3in 125 watts R.M.S. continuous sine wave output
 4 R.C.A. 150 watt 15 amp output translators

Specification on * power modules:

Rugged layer wound driver transformer
Short—Open—and Thermal overload protection
Only 6 connections


All output power ratings ±0.5dB; Output Impedance 8-15 ohms; THD at full power 2% typically 1%; Input sensitivity 60mV into 10kΩ; Frequency response 20Hz-20kHz ±2dB; Hum and noise better than − 70dB.

N.A.D.J. 'DISCO 76' EXHIBITION Bloomsbury Centre Hotel, Coram Street, Russell Square, London

ALL PRICES INCLUDE V.A.T. POSTAGE AND PACKING FREE

TECHNICAL INFORMATION: TEL. 01-672 3137

TRADE AND EXPORT ENQUIRIES: TEL. 01-672 9080



POWER 5

SUPPLIES

Vacuum varnish Impregnated, Transformers with supply board incorporating pre-amp supply:

PS 250 for supplying 2 TP125s 28 - 00 PS 60/60 for supplying 2 TL60s £25 · 50 PS 125 ± 45 volts for TP125 £16 . 75 PS 100 ± 43 volts for TL100 £15.50 PS 60 ± 38 volts for TL60 £14 · 50 PS 30 +25 volts for TI 30 £9.75 PSU 2 for supplying disc mixer 26 - 50

4 CHANNEL SOUND TO LIGHT SEQUENCE CHASER— 4LSMI

- RCA 8A Triacs
 1000W per channel
 Fully suppressed and fused
 Switched master control for sound operation from #W to 125W
 Speed control for fixed rate sequence from 8 per minute to 50 per second
 Full logic Integrated circuitry with optical isolation for amplifier protection
 Full wave control
 13 easy connections

Patents applied for £18 - 75

Model 501 500W per channel as above without sound triggering £12 · 25

10)

3 CHANNEL LIGHT MODULATOR-SILMB

- RCA 8A Triacs
 1000W per channel
 Each channel fully suppressed and fused
 Master control to operate from 1W to 100W
- Full wave control
 12 easy connections

(Single Channel Version 1500 Watts £9.50)

ADD SEQUENCE CHASING AND DIMMING **EFFECTS TO YOUR TUAC 3 CHANNEL LIGHT** MODULATOR

- Speed Control 3 per min. to 10 per sec.
 Full logic integrated circultry
 Dimmer control to each channel
 9 easy connections

3

Sequence Dimmer Module—3SDMI

£13.00

£18 · 00

See you on STAND 39

We will be demonstrating our full range daily Sept. 6-7-8 noon to 9 p.m.

FUZZ LIGHTS

RED GREEN BLUE

RED GREEN BLUE AMBER 240 voit a.c. Long Life Candle Bulb, Revolv-ing Reflector, adds new dimension to disco lighting effects.



£19.50

STEREO DISCO MIXER 12

With touch sensitive switching and auto fade

INPUTS: Four identical stereo inputs available with any equalisation. Two magnetic and two flat supplied as standard. High quality slider control on each channel. Volume, treble and bass controls for each pair of aliders. Sensitivity mag. 5mV (R.I.A.A. comp.). Flat 50mV at 1kHz. Bass controls ±18dB at 50Hz. Treble controls ±18dB at 15kHz. OUTPUT: Up to 3 volts (+12dB) available. Attenuated output for TUAC Power Modules. Rotary master and balance controls. Band width 15Hz-25kHz +14B.

P.F.L.: Output 250mV into 8 ohms. Rotary volume control., Monitoring facility for all 4 channels. Selection via touch sensitive Illuminated switches. Switched visual

Miscellaneous Facilities: Two illuminated deck on/off switches. Mains illuminated on/off switch. Auto fade illuminated on/off switch. Mains powered with integral screen and back cover. Complete with full instructions.

Size: 25in long x 6in high x 3in deep

FRONT PANELS FOR LIGHTING EFFECT MODULES

complete with switches, neons and knobs as illustrated







Size: 9" × 44"



Size: 61" x 41"

For 4LSM1

£5.50

For SILMB combined with 3SDM1

£7 · 50

fully tested and guaranteed TO ORDER BY POST

Make cheques/P.O.s payable to TUAC LTD. (PE9) or quote Access/Barclay-card No. and post to TUAC LTD. (PE9), 119 Charlmont Road, London, SW17 9AB. We accept phone orders from Access/Barclaycard' Holders. Phone: 01-672 3137/9080.

Suppliers to H.M. Govt. Depts. Manu-

factured and assembled in Gt. Britain

Send large stamped addressed envelope with all enquiries for fully illustrated 12 page catalogue

SYNTHESISERS, SOUND EFFECTS AND



COMPONENTS SETS include all necessary resistors, capacitors, semi-conductors, potentiometers and trans-formers, Hardware such as cases, sockets, knobs, etc. are not included but most of these may be bought separately. Fuller details of kits, PCBs and parts are shown

GRAMS are supplied free with all PCBs designed by Phonosonics.

PHOTOCOPIES of the P.E. texts for most of the kits are available—prices in our lists.

MAIL ORDER SUPPLIERS OF QUALITY PRINTED CIRCUIT BOARDS, KITS AND COMPONENTS TO WORLD-WIDE MARKET.

P.E. SYNTHESISER

P.E. SYNTHESISER (P.E. Feb. 74)
The well acclaimed and highly versatile large-scale mains-operated Sound Synthesiser complete with keyboard circuits. All function circuits may be used independently, or interconnected. The greater the number of circuits, the greater the twenty of the circuits in our lists may be used with the Synthesiser to good advantage (notably P.E. Minisonic, Phasing Unit, Wind and Rain, Rhythm Generator, Sound Bender, Voltage Controlled Filter, Guitar Effects Pedal).

THE MAIN SYNTHESISER	
Stabilised power supply	£12-05
Two Linear Voltage Controlled Oscillators	
and one Inverter-all 3 circuits	£16.38
PCB (2 are required) each	61-48
Two Ramp Generators and Two Input	2, 10
Amplifiers	
all 4 circuits	45-62
PCB (holds all 4 circuits)	€1.38
Sample-Hold and Noise Generator	€6.64
PCB (holds both circuits)	€1.70
Tone Control	€2.43
PCB	80 p
Reverberation Amplifier	€6.36
Sprine Line unit for Reverb. Amp.	£4.95
Ring Modulator	43.93
Peak Level Meter Circuit	£1-50
100µA Panel Meter	€3.75
PCB to hold Reverb, Ring Mod and Meter	F2.12
Circuits	€1.94
Envelope Shaper	65-35
PCB	61-46
Voltage Controlled Amplifier and Differential	E1-40
Amplifier	€6-86
PCB (holds both circuits)	£1.32
PCB (noids both circuits)	21.37
THE SYNTHESISER KEYBOARD CIRCUITS	

(Can be used without the Main Synthesiser to make an independent musical instrument)
Two Logarithmic Voltage Controlled
Oscillators

Oscillators
Component set
PCB (holds both circuits)
Divider, 2 Hold Circuits, 2 Modulation
Amplifiers, Mixer and 2 Envelope Shapers
PCB (holds the first 6 circuits)
PCB (of both Envelope Shapers
Keyboard Stabilised Power Supply
Printed Circuit Board
94p

GUITAR EFFECTS PEDAL (P.E. July 75)

Will modify an audio signal not only from a guitar but from any audio source, producing 8 different switchable effects that can be further modified by manual controls. Possibly the most interesting of all the low-priced sound

rossibly the most interesting of all the low-priced effects units in our range.
Component Set with special foot operated switches Alternative component set with panel mounting witches Printed Circuit Board

SOUND BENDER (P.E. May 74)

A multi-purpose sound controller, the functions of which include envelope shaper, tremolo, voice-operated fader, automatic fader and frequency-doubler.

Component Set for above functions (excl. SWs)

4.58

Component Set Ion above functions (exc., SWS) 60-38 Printed circuit board Optional extra—additional Audio Modulator, the use of which, in conjunction with the above component set, can produce "jungle-drum" rhythms.
Component Set (incl. PCB) 42-55

PHASING UNIT (P.E. Sept. 73)
A simple but effective manually controlled unit for introducing the "phasing" sound into live or recorded music. Component Set (incl. PCB)

POST AND HANDLING

PHASING CONTROL UNIT (P.E. Oct. 74)
For use with the above Phasing Unit to automatically control the rate of phasing.
Component Set (incl. PCB)

43.75

WAH-WAH UNIT (P.E. Apr. 76)
The Wah-wah effect produced by this unit can be controlled manually or by the integral automatic controller. Component Set incl. PCB 42.99

U.K. orders—under £15 add 25p plus VAT, over £15 add 50p plus VAT.
Optional Insurance for compensation against loss or 5Up plus VAT.
Optional Insurance for compensation against loss or damage in post, add 35p in addition to above post and

handling. Eire, C.I., B.F.P.O., and other countries are subject to

P.E. JOANNA (P.E. May/Sept. 75) P.E. JOANNA (P.E. May/Sept. 75)
A five-octave electronic piano that has switchable alternative voicing of Honky-Tonk piano, ordinary piano, harpichord, or a mixture of any of the three, together with facilities including fat and slow tremolo, loud and soft pedal switching, and sustain pedal switching. The power amplifier typically delivers 24 watts into 8 ohms. The PCBs have been redesigned by ourselves making improved use of the space available.

Main Power Supply 19.41 Tone Generator and Top C Envelope 40.07 PCB for Main PSU, Tone Gen & Top C E.S. Envelope Shapers for all notes (except Top C) £32-16 Set of PCBs for Envelope Shapers (except Top C) Voicing and Pre-Amp Circuits
PCB for Voicing and Pre-amp 48.37 Power Amplifier (incl. separate Power Supply) £14-50 PCB for Power Amp and PSU 950 RHYTHM GENERATOR (P.E. Mar./Apr. 74)
Programmable for 64,000 rhythm patterns from 8 effects circuits (high and low bongos, bass and snare drums, long and short brushes, blocks and soft cymbal), and with variable time signatures and rhythm rates. Really fascinating and useful.

Tempo, Timing and Logic circuits
PCB for above circuits (double-sided)
Component set for all 8 effects circuits
£10.49
PCB for all 8 effects
£3:60
Simple mixer (our design) incl. PCB
Alternative mixer with external volume controls, incl. PCB
POWER Supply for T. T and L and Effects. incl.

REVERBERATION UNIT (P.W. Nov./Dec. 72)

Power Supply for T, T and L, and Effects, incl. (See our list for Power Supplies for Mixers)

A high quality unit having microphone and line input pre-amps, and providing full control over reverberation level.

Component Set (excl. spring unit)

Printed Circuit Board

9 in. Spring Unit

44.95

Panel Meter (50µA) (optional)

WIND AND RAIN UNIT

A manually controlled unit for producing the above-named sounds.

Component set incl. PCB £2.83

P.E. MINIMIX 6 (P.E. Nov./Dec. 75)
Each of the 6 input channels has its own gain, volume and panning controls. The volume of the twin channel outputs are fully manually controllable, as are the headphone and pre-fade monitoring facilities. Twin VU meters provide visual display of channel audio levels. Ideal for use with effects and synthesiser kits.

8-INFUL MIACH
A simple mixer having 8 inputs each of which has a preset
level control and which are combined into one output
channel having a preset over-all level control and a
master output volume control. Designed for intercoupling our various sound effects and synthesiser kits.
Component set incl. PCB
23-70

25 WATT MONO AMPLIFIER (P.E. Sept. 75)

45 wall must afficient (r.c. 3ept. /3)

A good general purpose integrated circuit power amplifier typically delivering 25 watts into 8 ohms. Power bandwidth 20Hz to 20kHz, 3dB, Input impedance 20km. Distortion 0.2%. Suitable for use with any of our sound producing kits.

Component Set incl. power supply 414-50 Printed Circuit Board 95p

For stereo use two sets and PCBs are required,

TREBLE BOOST UNIT (P.E. Apr. 76) Gives a much shriller quality to audio signals fed through it. The depth of boost is manually adjustable.
Component Set incl. PCB £2-15

Add 12½% (or current rate if changed) to full total of goods, post and handling. (Does not apply to export orders).

P.F. MINISONIC MK I

P.E. MINISONIC MK I
(P.E. Nov. 1974 to March 1975)
A portable, battery or mains operated, miniature sound synthesiser, with keyboard circuits. Although having slightly fewer facilities than the large P.E. Synthesiser, the functions offered by this design give it great scope and versatility. Like the large Synthesiser it too may be advantageously used with other circuits in our lists.

46.33

Two Voltage Controlled Oscillators Voltage Controlled Filter and Voltage Reference Circuit 43.41 Two Envelope Shapers and Two Voltage Controlled Amplifiers 67.25 Keyboard Controller and Hold Circuits Keyboard Divider Resistors (select type to suit keyboard used) (all are 2% tolerance): 2 Octave £1: 3 Octave £1:48: 4 Octave £1:96; 5 Octave £2:44. H.F. Oscillator and Detector £1:66 Ring Modulator, Noise Generator and Envelope 45.45 Two Power Amplifiers and Two Mixers Battery Eliminator 65.88 Battery Eliminator
Temperature Stabiliser
PCB to hold 2 VCOs, VCF and V-Ref
PCB to hold 2 ESs, 2 VCAs, 2 Mixers, Ring Mod,
Keyboard Control and Hold 61.47 PCB to hold 2 Power Amps., Noise Gen., Envelope-Inverter, H.F. Osc and Detector £1.45 PCB to hold Battery Eliminator and Temperature Stabiliser 61.35 PE MINISONIC MK 2

Conversion kits and PCBs for updating the MK I version are now available. Details in our list.

ENVELOPE SHAPERS

Both of the kits below have manual control over their Attack, Decay, Sustain and Release functions. Both kits include PCB (VCA means Voltage Controlled Amplifier) Envelope Shaper and VCA (P.E. Apr. 76) 65-43 Envelope Shaper (without VCA) (P.E. Oct. 75) 64-11

VOICE OPERATED FADER (P.E. Dec. 73)
For automatically reducing music volume during "s over"—particularly useful for Disco work or for hc movie shows.

Component Set incl. PCB €3.05

VOLTAGE CONTROLLED FILTER (P.E. Oct. 74)
An independently designed VCF that can be used with
the P.E. Synthesiser. Component Set 41-25

P.E. TUNING FORK (P.E. Nov. 75)

Printed Circuit Board

r.c. summu ruffik (F.E. Nov. 75)
Produces 84 switch-selected frequency-accurate tones.
An LED monitor clearly displays all beat note adjustments, Ideal for tuning acoustic and electronic musical instruments alike.

£14-22 Main Component Set incl. PCB Power Supply set incl. PCB 66.57

P.E. SYNCHRONOME (P.E. Mar. 76)

r.e. 3/N-MROVITE (r.E. 1747. 70)
An accented-beat electronic metronome, providing duple, triple and quadruple times with full control over the beat rate. Can also be used as a simple drum-beat rhythm generator. Includes power supply. Component Set incl. loudspeaker Printed Circuit Board £10-20

PEAK LEVEL INDICATOR (P.E. Mar. 76)
A twin-channel visual display unit for monitoring the peak level of audio signals. Well suited for use when inter-coupling our many sound producing kits to help avoid signal over-loading.
Component Set incl. PCB (as published)
43-26

EXPORT ORDERS are welcome, though we advise that a current copy of our list should be obtained before ordering as it also shows Export postage rates. All payments must be cash-with-order, in Sterling and preferably by International Money Order or through an English Bank. To obtain list for Europe send 20p, for other countries send 40p.

Export postage rates. MAIL ORDER AND C.W.O. ONLY PHONOSONICS • DEPT. PE47 • 22 HIGH STREET • SIDCUP • KENT DAI4 6EH

OTHER PROJECTS

PHOTOGRAPHS in this advertisement show two of our units containing some of the P.E. projects built from our kits and PCBs. The cases were built by ourselves and are not for sale, though a small selection of other cases is available.

LIST-Send Stamped Addressed Envelope with all U.K. requests for free list giving fuller details of PCBs, kits, and

OVERSEAS enquiries for list: Europesend 20p; Other Countries-send 40p.



AC128 AC176 BC107 BC108 BC109 BC108 BC108 BC147 BC148 BC159 BC159 BC158 BC184 BC184 BC184 BC209C BC2123 BC213 BC213 BC213

BD132 BFY50 BFY51 BFY52 BSY95A

BS Y95A MJE2955 OC71 OC72 OCB4 ORP12 ZTX107 ZTX501 ZTX503 ZTX503 ZTX531 2N706 2N914 2N1304

2N914 2N1304 2N2219 2N2905 2N2905A 2N2907 2N3053 2N3054 2N3055 2N3702 2N3703 2N3704 2N3819

2N3819 2N3820 2N3823E 2N4060 2N4871

2N5245 2N5777

KEYBOARDS AND CONTACTS

KEYBOARDS AND CONTACTS

Kimber-Allen Keyboards as required for many published circuits, including the
P.E. Joanna, P.E. Minisonic, and P.E. Synthesiser. The manufacturers claim that
these are the finest moulded plastic keyboards available. Allocaves are C to C. The
keys are plastic, spring-loaded and mounted on as isometimes. The manufacturers of
3 Octave (37 notes) £40-50. 4 Oct (49 notes) £43-50. 5 Oct (61 notes) £7.
Contact Assemblies for use with above keyboards: Single-pole change-over (type
DP) as for P.E. Joanna and P.E. Minisonic. Two-pole normally open-make-break (type
DP) as for P.E. Synthesiser. Specific ontacts assembly (type 4PS) having 4 poles, 3 of
which are normally-open make-break contacts and the fourth is a change-over contact
—this special assembly enables THE SAME KEYBOARD to be used with the P.E.
Synthesiser, P.E. Minisonic and the P.E. Joanna simultaneously thus avoiding the cost
of more than one keyboard.

Contact

Contact	Each 3	Octave Set	4 Octave Ser	5 Octave Set
2P	24p	£8-83	£11.76	£14-64
4PS	48p	£17.76	€23-52	£29-28

PRINTED CIRCUIT BOARDS for use with the above contacts and thus eliminating most of the inter-wiring required, are available. Details in our lists.

SOUND-TO-LIGHT (P.E. Apr./Aug. 71) The ever-popular Aurora—4 or 8 channels ea	
to a different sound frequency and controlling	its own light.
Can be used with most audio systems and lan A MUST for any Disco, and a fascinating visual	op intensities.
home.	aisplay for the
4 Channel Component Set (excl. thyristors)	€13-05
8 Channel Component Set (excl. thyristors)	€22-56

4 Channel Component Set (excl. thyristors)	€13.05
8 Channel Component Set (excl. thyristors)	£22-56
Power Supply Component Set	£4.96
PCB for 4 frequency channels	€3-32
PCB for power supply and 8 lamp drivers	£1.56
IA 400V thyristors (1 per chan, req.) each	75p
Panel meter (IµA) (optional)	£3.75

3-CHANNEL SOUND-TO-LIGHT (P.E. Apr. 76)
A simple but effective sound-to-light controller capable of operating 3 lamps each of approximately 700 watts. Includes power supply, thyristors, and by-pass switches.
Component Set incl. PCB £11-36

BIOLOGICAL AMPLIFIER (P.E. Jan./Feb. 73)

Multi-function circuits that, with the use of other external equipment, can serve as lie-detector, alphaphone, cardio-

Pre-Amp Module Component Set incl. PCB	€3.71
Basic Output Circuits-combined component set	
with PCBs, for alphaphone, cardiophone, frequency	
meter and visual feed-back lamp-driver circuits	25.38
Audio Amplifier Module Type PC7	44.78

TAPE NOISE LIMITER

TAPE NOISE LIMITER
Very effective circuit for reducing the hiss found in most gape recordings. All kits include PCBs.
Standard Tolerance Set of Components 43-22
Regulated Power Supply (will drive 2 sets) 43-98

SINE AND SQUARE WAVE GENERATOR (P.E. July 75)
Suitable for audio, digital, or general purpose. Controllable
through 4 decade ganges 10Hz to 100kHz, switched attenuation through 10 ranges from 10V to 1mV peak-to-peak. Component Set
PCB for above components
Power Supply
PCB for Power Supply £8-88 £1-60 £5-70 96p

NEW GUITAR EFFECTS UNIT

Practical Electronics, August, 1976

Details in list

SEMI CONDUCTOR TESTER (P.E. Oct. 73)

Essential test equipment for the enterprising home construc-tor. While stocks last.

Set of resistors, capacitors, semiconductors, potentiometers, makaswitches and PCB Panel meter (500µA)

PHOTOPRINT PROCESS CONTROL (P.E. Jan./Feb. 72)

For colour and B & W, and indispensible dark-room unit for finding exposure, controlling enlarger timing, and stabilising mains voltage. While stocks last.

Component Set (excl. meter)
Printed Circuit Board
Panel Meter (ImA)

TREMELO inc. P.C.B. €2.85 FUZZ UNIT inc. P.C.B. €1.80 PRICES ARE CORRECT AT TIME OF PRESS. E. & O.E. DELIVERY SUBJECT TO AVAILABILITY.

INTEGRATED CII 709 T05 709 T05 709 8-pin DIL 723 T05 741 8-pin DIL 748 T05 748 8-pin DIL µA7805 T0220 I µA7812 T0220 I µA7812 T0220 I µA7818 T0220 I µA7818 T0220 I µA7816 T0220 I

INTEGRATED CIRTS.

PHONOSONICS

Join the Digital Revolution

Understand the latest developments in calculators. computers, watches, telephones,

television, automotive instrumentation. . .

Each of the 6 volumes of this self-instruction course measures $11\frac{1}{2}$ " \times $8\frac{1}{4}$ " and contains 60, pages packed with information. diagrams and questions designed to lead you step-by-step through number systems and Boolean algebra, to memories, counters and simple arithmetic circuits, and on to a complete understanding of the design and operation of calculators and computers. Design of Digital Systems.



 $£6 \cdot 20$

plus 80p packing and surface post anywhere in

Payments may be made in foreign currencies

Quantity discounts available

VAT zero rated

Also available-a more elementary course assuming no prior knowledge except simple arithmetic Digital Computer Logic and Electronics

In 4 volumes:

- 1. Basic Computer Logic
- 2. Logical Circuit Elements
- Designing Circuits to Carry Out Logical Functions
- 4. Flipflops and Registers

£4 · 20

Offer Order both courses for the bargain price £9.70, plus 80p P. & P.

Designer Manager **Enthusiast** Scientist Engineer Student

These courses were written so that you could teach yourself the theory and application of digital logic. Learning by self instruction has the advantages of being quicker and more thorough than classroom learning. You work at your own speed and must respond by answering questions on each new piece of information before proceeding to the next.

Guarantee—no risk to you

If you are not entirely satisfied with Design of Digital Systems or Digital Computer Logic and Electronics, you may return them to us and your money will be refunded in full, no questions asked.

To: Cambridge Learning Enterprises (Dept. ENG) FREEPOST, St. Ives, Huntingdon, Cambs. PE17 4BR
*Please send meset(s) of Design of Digital Systems at £7.00 each, p & p included
*orset(s) of Digital Computer Logic and Electronics at £5:00 each, p & p included
*orcombined set(s) at £10-50 each, p & p included
Name
Address
*delete as applicable No need to use a stamp—just print FREEPOST on the envelope. PES



Handy size Reels & Dispensers

OF THE WORLD'S FINEST CORED SOLDER TO DO
A PROFESSIONAL JOB AT HOME

Ersin Multicore Solder contains 5 cores of non-corrosive flux that instantly cleans heavily oxidised surfaces and makes fast, reliable soldering easy. No extra flux is required.



Contains 2.3 metres approx. of 1.22 mm Ersin Multicore Savbit Solder. Savbit increases life of copper bits by 10 times. Size 5 39p

For soldering fine joints

Two more dispensers to simplify those smaller jobs. PC 115 provides 6.4 metres approx. of 0.71 mm solder for fine wires, small components and printed circuits.

PC115 50 p
Or size 19A for kit wiring or radio and TV repairs.
2.1 metres approx. of
1.22 mm solder.
Size 19A 43p

handy size reels of SAVBIT,
40/60, 60/40 &
ALU-SOL solder
alloys

These latest Multicore solder reels are ideal for the toolbox. Popular specifications electrical applications, plus a major advance

cover all general and electrical applications, plus a major advance in soldering aluminium. Ask for a free copy of 'Hints on Soldering' containing clear instructions to make every job easy.

Ref.	Alloy	Diam. mm	Length metres approx.	Use	Price
Size 3	40/60 Tin/Lead	1.6	10.0.	For economical general purpose repairs and electrical joints.	£1.49
Size 4	ALU-SOL	1.6	8.5	For aluminium repairs. Also solders aluminium to copper, bras's etc.	£1.99
Size 10	60/40 Tin/Lead	0.7	39.6	For fine wires, small components and printed circuits.	£1.49
Size 12	SAVBIT	1.2	13.7	For radio, TV and similar work. Increases copper-bit life tenfold.	£1.49



Fitted with unique 8-gauge selector and handle locking device. Sprung for automatic opening. Strips flex

and cable in seconds. Model 8B 86p

SOLDER-WICK Absorbs solder

Absorbs solder instantly from tags, printed circuits etc. Only needs 40-50 Watt soldering iron, Quick and easy to use. Non-corrosive.

Size18 9.7 p

Sole U.K. Sales Concessionaires:

Bib Hi-Fi Accessories Limited,

Kelsey House, Wood Lane End. Hemel Hempstead, Herts. HP2 4RQ.

Prices shown are recommended retail, inc. VAT From Electrical and Hardware Shops. In difficulty send direct, plus 15p P&P. Prices and specifications subject to change without notice.



BURNLEY. LANCS. Tel-Burnley 20940



DISCOUNTS

THESE DISCOUNTS APPLY TO TOTAL OF ORDER - SPECIALS INCLUDED

10% OFF ON ORDERS OVER £15 15% OFF ON ORDERS OVER £50

LARGE QUANTITY PRICING AVAILABLE ON REQUEST PLEASE SPECIFY ITEM AND QUANTITY

Anti			-			-					
7400	£0- 10p	7451	£0-13	74154	1:06	CMOS -	21	4018A	89	4066A	72
7401	11	7453	13	74155	75	4001A	21	4020A	1-22	4068A	36
7402	11	7454	10	74156	71	4002A 4006A 1	21	4021A	1-13	4069A	36
7403	- 11	7460	11	74157	71	4007A	-10	4022A 4023A	90	4071A 4072A	22 29
7404	13	7464	21	74161	95	4008A 1-	-46	4024A	72	4073A	32
7405 7406	13	7465	21	74163	90	4009A	47	4025A	21	4075A	32
7407	22	7472 7473	22 26	74164	1-10 1-25	4010A 4011A	22	4027 A 4028A	48 81	4078A 4082A	32 29
7408	14	7474	26	74165 74166	1-15	4012A	21	4030A	37	4518A	1-69
7409	14	7475	37	74173	95	4013A	37	4035A	1-04	4528A	1-31
7410	10	7476	23;	74175	95		-22	4040A 4042A	1-21	4585A	1-71
7411	16	7483	70	74176	95	4016A	46	4049A	48	4901A	31
7413	29	7485	80	74177	85	4017A	98	4050A	48 1		
7416	22	7486	24	74180	80	74C00	24		-		
7417	22	7489	1-50	74181	2-50	74002	35	74C74 74C76	72 1-07	74C162	
7420 7422	11 22	7490	40 71	74182	80	74C04	47	74C 107	94	74C164	
7423	22	7491 7492	44	74184	1-55	74C08 74C10	47	74C151	1-83	74C173	1-83
7425	22	7493	,39	74185 74190	95	74C28	41	74C154 74C157	1-38	74C195 80C95	5 1-90 94
7426	23	7494	45	74191	95	74C42 .1	-36	74C160	2-05	80C97	94
7427	22	7495	49	74192	90	74C73	9.8	74C161	2-05		
7430	12	7496	55	74193	85	CALCU	LATO	OR CHI	- 8		-
7432	22	74100		74194	95	CT5002			nction fi	xed	
7437	25	74105	60	74195	72	North Control	deci	mai - b	attery of		
7438	21	74107	27 28	74196	1-00	C7500%	40 p		nction p	dies	£1-99
7440 7441	60	74121	-	74197	75	2,340	men	nory, fix	ed decim	al	
7441	55	74122 74123		74198 74199	1-70	2.1	28 p	in		-	2-06
7443	55	74125		74199	3-90	MM5725		git, 4 fur			1 22
7444	60	74126	50		94	MM5736	6 die	ing deci	mal 28 p ection, 91	V	1-37
7445	75	74141	68	74132	50		batte	ery oper	ation 18	pin	2-78
7446	85	74145	75		100	MM5738	8 dig	git, 5 fun	ction pl	US	
7447	73	74150	59		100	1000		nory and ling deci	mal. 9V	11	
7448	80	74151	60					ery oper			
7450	12	74153	561		- 1		24 p	in			2-78
741.00	ED-16	24151	***	*****		MM5739	9 dig	git, 4 fur	ation, 91	Din	2-78
74L00	16	74L51 74L55	£0-16 18	75L90 74L91	€0-93 80	MEMOR		ery oper	ation 22	piri	2-76
74L03	16	74L71	18	74L93	89	MEMOR 1101		6 hit BA	M MOS		
74L04	18	74L72	27	74L95	89			pin			£1-09
74L06 74L10	18	74L73 74L74	38	74L98 74L164	1-53	1103	10	24 bit R	AM MO	5	
74L 20	16	74L78	44	74L 165	1-53	1702A	18	pin	atic PRO	184	1-97
74L30	16	74L85	85			17.02.4			UV e		
74L42	89	74L86	36.			2102	24	pin			10-50
74L500	E-23	74L532		74L595	4.00	(2602)	10	TL/TTL	omp. 1	4 ms	
74L502	23	74LS40		74LS107	1-20		16	pin			2-00
74L504	23	74LS42		74L5164	1-20	2103-1			101 exce		2-25
74L506 74L510	25 23	74LS74		74L5193		5203			atic PRO		
74L520	23	74L590 74L593		74LS197	1-20		24	pin			7-55
						5260			mamic B	IAM	
	SPEED					5261	10	OS 16 p	in ynamic 8	MA	1-35
74H00, 74H01	16	74H22 74H30	18	74H61 74H62	20-25	300.	M	OS 16 p	in		1-35
74H04	16	74H40	16	74H74	32	5262	20	H8 bit d	ynamic A	MAI	-
74H08	16	74H50	16	7411101	35	7489		OS 22 p	in M TTL 16	nin	1-55
74H10 74H11	16	74H52 74H53	18	74H102 74H103	35	82523			OM SCH		
74H20	16	74H55	20	74H103	40	1.00	16	pin			2-75
74H21	16	74H60	21	74H108	40	F93410	25	6 bit RA	M bi-po	lar	1 50
SCHO	TTKY					74187	10	pin 124 bit R	ом П		1-50
74500	23	74508	30	74522	23		16	pin			4-00
74502 74503	30	74510	23	74532 74574	35	74200		6 bit RA	M tri-sta	ite	4-39
74504	30	74520	43	/ 43/4	23	******			17000		,,
100						SOLID-E	UM I	ED + 20	HIORS		
	(NATIO	8214	£0-93	40.1-	£0-38 s	.1 mid	35V	1Sp	10 mfd	16V	21p
8092	33	8220	93	8811 8812	60 1	.33 mid	35V	15p	10 mid	25V	22p
8095	76	8230	1-42	8822	1-42 +	1 mid 2.2 mid	35V 20V	15p 15p	15 mld 22 mld		22p 22p
8121 8123	49 88	8520	71	8830	1-42 1	2.2 mid	35V	15p	33 mid		
8130	1-20	8551 8552	91 1-37	8831 8836	1-42 s 27 s	4.7 mfd	16V	18p	47 mld	6V	25p
8200	1-42	8554	1-37	8880	73 0	6.8 mid	6V	18p	56 mid	64	25p
	1-92	8810	44			0.9 mid	50V	Zlp			
	SIGNE					SHIFT P			_ ,		
8263	3-79	8267	1-79			MM5013	1024 8 pir	bit accu	ım. dyn.		£1-20
9000	24	8344			40	MM5016	500/	512 bit d	lyn.		
9301	24 72	9309 9312	56 56	9601 9602	62 56	61.5 4025	8 pir	2			1-10 95
		7312		7002	=	SL5-4025 2504	1024	d 25 bit bit mul	iplexed	dyn	
10.00		ow pro	file				& pie				3-40
IC SO	L fillet - i		24 pin		£-25 -36	UNIVERSA				August 1	-
Setder 8 pin	r tant - t	€-11	20 1			Educa plated		e observie			
Solder 8 pin 14 pin	r tant - t	-12 -13	28 pin			Silver plated	1/14"	2	board		े छि
Setder 8 pin	r (pi) - 1	-12	28 pin 40 pin		-42	3-3/16" x 5- holes for Di	1/16". IP IC'	2 rows	of 27		
Solder 8 pin 14 pin 16 pin 18 pin		-12 -13 -19	28 pin			3-3/16" x 5- holes for Di transistors, re	1/16". IP IC'	2 rows	of 27		
Solder 8 pin 14 pin 16 pin 18 pin wire w	rap - gol	-12 -13 -19 d plate,	28 pin			3-3/16" x 5- holes for Di transistors, re Versatile and	1/16". IP IC' esistor d simp	2 rows s + spa s & capa ple for i	of 27		
Solder 8 pin 14 pin 16 pin 18 pin		-12 -13 -19	28 pin			3-3/16" x 5- holes for Di transistors, re	1/16". IP IC' esistor d simp	2 rows s + spa s & capa ple for i	of 27	£1	

SHIPMENT MADE VIA AIR-POSTAGE PAID 3 DAYS FROM RECEIPT OF ORDER

SEPTEMBER SPECIALS

MEMORIES LINEAR	TTL
1103 £ 61 301	£.13 7432 £.17
1702 5-75 311	.45 7437 .19
5203 6-00 309K	.61 7438 .16
5260 72 340T+5v	.82 7446 .60
5261 72 340T+15v	.82 7474 .20
5262 84 741	13
F93410 97 3900	16
CALCULATOR CHIPS 9602	37 /4121 .10
5002 72 75491	37
5005 84 1310	1.36
5738 1-21	
DISPLAYS	
MAN1 72 JUMBO LED	DVM CHIP 4% DIGIT
NICKINGS Red 7 P	MM 5338 — P channel device provides
NSN74 S6 Green 7	all logic for 4½ digit volt meter. 16 pin
MAN8 1-08 Yellow 7	Dir with data

digit multiplexed — five function —
 chain operation 2 key memory — floaring
 decimal — independent constant —
 interfaces with led with only digit driver
 9 V batt, oper, 24 pin

MES	SC D	EVICES		
		FM gain block 34d8 mDIP FM gain block 48d8 mDIP	£1-03	
		66 x 8 x 5 character generator	7-00	
CA	3046	Transistor array 14 pin DIP	55	-

8038 FUNCTION GENERATOR Voltage controlled oscillator sine, square, triangular output 16 pin DIP with data £2-50

CLOCK CHIPS

MM5311	6 digit multiplexed BCD,	
	7 seg 12-24 Hr,	
	50-60 Hz 28 pin	€3-07
MM5312	4 digit multiplexed BCD,	
	7 seg 1 pps. 12-23 Hr,	
	50-60 Hz 24 pin	2-23
MM5313	6 digit multiplexed BCD,	
	7 seg 1 pps, 12-24 Hr,	
	50-60 Hz 28 pin	3-07
MM5314	6 digit multiplexed 12-24 Hr,	
	50-60Hz 24 pin	3-07
MM5316	4 digit, 12-24 Hr, 50-60 Hz,	
	alarm 40 pin	2-78
CT7801	6 digit, 12-24 Hr, 50-60 Hz,	
	alarm, timer and	
	date circuits 28 pin	4-80

LED'S		
ME4	Infra-red TO-18	29p
MV50	Mini LED red emitting - axial	10p
NSL 100	Mini red LED - point	10p
NSL102	Mini red LED - diffused	10p
XC 209-R	Mini red LED - diffused	120
MV 5020	Jumbo red - diffused	120
MV5020	Jumbo green - diffused	15p
MV5020	lumbo clear	12p
MV5020	jumbo amber	12p

LED DI	SPLAYS	150
MAN1	Red .27" CA	£1-50
MAN2	Red 5x7 dot matrix .35"	2-95
MAN3A	Red .127" CC	-15
MAN5	Green .27" CA	2-03
MAN6	Red .6" CA	2-93
MAN7	Red _27" CA	-97
MANS	Yellow .27" CA	2-03
MAN66	Red .6" CA spaced seg	2-03
DL 10A	Red .26" CA	2-08
NSN71L	Red .27" CA	-89
FND70	Red .25" CC	-49
MULTIP	LE DISPLAYS	- 10
NSN33	3 digit .12" red LED	£ -89
HP5082-	5 digit .11 red LED	1-80
7405		
HP5082-	4 digit .11 red LED	1-70
2444		

7414 SP-425-09	9 digit .25 gas disch.	1-50	
	els on request. Add 20p riced below 50p each.	ea. i	

LINEAR	CIRCUITS

300	Pos V Reg (super 723) TO-5	£ 49
301	HI Peri Op Amp mDIP TO-5	21
302	Volt follower JO-5	49
304	Neg V Reg TO-5	56
305	Pos V Reg TO-5	60
307	Op AMP (super 741) mDIP TO-5	44
306	Meiro Pwr Op Amp mDIP TO-5	69
309K	5V 1A regulator FO-3	1-25
310	V Follower Op Amp mDIF.	75
311	Hi perl V Comp mDtP TO-5	67
319	Hi Speed Dual Comp DIP	82
320T	Neg Reg 5, 12, TO-220	1-12
320K	Neg Reg 5.2, 12 TO-3	1-32
322	Precision Timer DIP	69
324	Quad Op Amp DIP	1-23
339	Quad Comparator DIP	1-06
340K	Pos V reg (SV, 6V, 8V, 12V, 15V, 18V, 24V) TO-3	1-48
340T	Pos V reg (5V, 6V, 8V, 12V,	1
,,,,,	15V, 18V, 24V) TO-220	1-23
370	AGC/Squelch AMPL DIP	92
372	AF-IF Strip detector DIP	51
373	AM/FM/SSB Strip TO-5	35
376	Pos V Reg mDIP	38
380	2w Audio Amp DIP	. 93
300-0	.6w Audio Amp mDIP	1-02
381	Lo Noise Dual preamp DIP	1-13
382	Lo Noise Dual preamp DIP	1-13
531	High Slew rate Op Amp	2-07
540	Power driver TO-5	1-38
550	Frec V Reg DIF	62
555	Timer mDIP	44
556A	Dual SSS Timer DIP	1-02
560	Phase Locked Loop DIP	2-23
562	Phase Locked Loop DIP	2-23
565	Phase Locked Loop DIP TO-5	1-38
566	Function Gen mDIP TO-5	1-38
567	Tone Decoder mDIP	1-30
709	Operational AMP TO-5 or DIP	31
710	Hi Speed Volt Comp DIP	24
711	Dual Difference Compar DIP	51
723	V Reg DtP	44
733	Diff. video AMPL TO-5	63
739	Dual Hi Fert Op Amp DIP	75
741	Comp Op Amp mDIP TO-5	29
747	741 Dual Op Amp DIP or TO-5	S.I
748 -	Freq Adj 741 mDIP	31
1304	FAI Mulps Stereo Demod DIP	75
1307	FM Mulps Stereo Demod DIP	52
1456	Op Amp mDtf	91
1458	Dual Comp Op Amp mDIP	44
1800	Stereo multiplexer DtP	1-73
3900	Quad Amplitier DIF	38
7524	Dual core memory sense Amp	1-20
7525	Dual core memory sense Amp	92
9038	Voltage contr. osc. DIF	3-68
1864	9 DIG Led Cath Dry DIP	1-58
5150	Dual Line Driver DIP	1-27
5451	Dual Perepheral Driver on Diff	24
5452	Dual Peripheral Driver mDIP	24
5453	(351) Dual Periph Driver mDIP	24
5491	Quad Seq Driver for LED DIP	58
5492	Hex Digit driver DtP	63
		-

MASTERCHARGE CHARGEX

Satisfaction guaranteed. Shipment will be made postage prepaid within 5 days from receipt of order. Payment may be made with personal check, charge card (include number and exp. date), international money order (include receipt) or bank cheque made payable in U.S. §

Add 50p to cover shipping and handling if order is less than '£5.

The above prices do not include any taxes leviable by a purchasers country of residence.

INTERNATIONAL ELECTRONICS UNLIMITED

P.O. BOX 3036 / MONTEREY, CA. 93940 USA PHONE (408) 659-3171

BRAND NEW FULLY GUARANTEED

Type Price	Type	Price	Type Price	Type	Price	Type	Price	Type Price	Type Price
AC117K *0-30	AF178	*0 - 51	BC169 0-10	BC440	*0-31	BF117	*0-46	BFY53 *0-13	OC75 *0-10
AC126 *0-18	AF179	*0-51	BC169C .0 10	BC460	*0.37	BF118	*8-71	BSY19 *8-16	OC76 *0-11
AC126 *0-14	AF180	*0 - 51	BC170 8-89	BD115	*0-63	BF119	*0-71	BSX20 *0-16	OC77 *0-21
AC127 *0-11	AF181	*0-51	BC171 0-09	BD116	*0-81	BF152	0 - 56	BSY25 *0-16	OC81 *0-16
AC128 *0-11	AF186	*0.51	BC172 0-09	BD121	*0-61	BF153	0 - 46	BSY26 *0-16	OC81D *0-10
AC128K *0-26	AF239	*0 - 38	BC173 0:00	BD123	*0-67	BF154	0 - 46	BSY27 *8-16	OC82 *0-16
AC141 *0-10	AL102	.0.75	BC174 0-15	BD124	*0.78	BF155	*0.71	BSY28 *0-16	OC82D *0-11
AC141K *0-80	AL103	*0.75	BC175 *0-22	BD131	*0 - 36	BF156	*0 - 49	BSY29 *0-16	OC83 *0-26
AC142 *0-19	BC107	98 - 89	BC177 *8-16	BD132	*0 - 40	BF157	*0.56	BSY38 *0-19	OC139 *0-26
AC142K *0-28	BC108	*0 - 68	BC178 *0-16	BD133	*0-67	BF158	0.56	BSY39 *0-19	OC140 *0-23
A C153K *0-24	BC109	*0-08	BC179 *0-16	BD135	0 - 41	BF159	0.61	BSY40 *0-29	OC169 *0-26
AC176 *8-11	BC113	0 10	BC180 *0-25	BD136	0:41	BF173	*0-15	BSY41 *0-29	OC170 *0-20
AC176K *0-26	BC114	0-16	BC181 0-25	BD137	0-46	BF176	0.36	BSY95 *0-13	OC171 *8-21
AC180 *0-20	BC115	0.15	BC182 0-09	BD138	0 - 51	BF179	*0-31	BSY95A *0-13	OC200 *0-20
AC180K *8-38	BC116	0-16	BC182L 0-09	BD139	0.56	BF180	*0 - 31	BU105 *1-90	OC201 *8 · 21
AC181 *0-20	BC117	D-19	BC183 0:09	BD140	0-61	BF181	*0 - 31	MJE521 *0:56	OC202 *0 · 21
AC181K *0-30	BC118	8-09	BC183L 0-09	BD155	*0-81	BF194	8-10	MJE2955 *0 - 88	OC203 *0 - 26
AC187 *0-17	BC119	*0-31	BC184 0-09	BD175	-10-61	BF195	8-10	MJE3055 *0 - 57	OC204 *8-26
AC187K *0-23	BC120	*0-81	BC184L 0-00	BD176	*0 - 61	BF196	0.92	MJE3440 *0 - 51	OC205 *0-38
AC188 *0-19	BC137	0-16	BC186 *0-20	BD177	*0-67	BF197	0.12	MPF102 *8 -28	OCP71 *0-44
AC188K *0-23	BC139	*0 - 41	BC187 *8-29	BD178	*0-67	BF198	0.12	MPF104 *0 - 28	ORP12/
AD140 *0-49	BC140	*0 - 31	BC207 0-11	BD179	*8-71	BF199	0-12	MPF105 *8-28	NSL4931 *0-46
AD142 *0-55	BC141	*0-31	BC208 0-11	BD180	*0.71	BF257	*6 - 28	OC19 *0-36	ORP60 *8-41
AD143 *6:48	BC142	40-31	BC209 8-12	BD185	*0-67	BF258	*0-36	OC20 *8-88	ORP61 *0-41
AD149 *8-45	BC143	*8-31	BC212 0-10	BD186	*0-67	BF259	*0 - 46	OC22 *0-47	TIP29 *0 -44
AD150 *8-65	BC145	8 - 45	BC212L 0-10	BD187	*8-71	BF262	8-56	OC23 *0-49	TIP30 *0 - 45
AD161 *0-36	BC147	8 - 89	BC213 6-16	BD188	°8 · 71	BF263	0 - 56	OC24 *8 · 57	TIP31A *0-52
AD162 *0-36	BC148	8 - 89	BC213L 8-18	BD189	*0.77	BF270	*0.36	OC25 *0-39	TIP32A *8-66
AD161 &	BC149	8 - 89	BC214 8-18	BD190	*0.77	BF271	*0 - 31	OC26 *8-38	TIP41 A *0-85
AD162(MF)	BC150	0-19	BC214L 8-18	BD195	*8-87	BF272	*0 - 81	OC28 *0.60	TIP42A *8-72
*0 -89	BC151	8 - 28	BC225 6-26	BD196	*0-87	BF273	0 - 36	OC29 *0-60	TIS43 *0-25
AF114 *6-22	BC152	8-18	BC226 8-36	BD197	*0.92	BF274	9-36	OC35 *0-45	UT46 *8 20
AF115 *8-22	BC153	8 - 28	BC251 0-10	BD198	*8 - 92	BFX29	*0.25	OC36 *0-51	ZTX107 0-07
AF116 *8-22	BC154	8 - 28	BC301 °0 28	BD199	*0.98	BFX84	*0-19	OC41 *0-28	ZTX108 8-87
AF117 *0-22	BC157	8-11	BC302 *8.25	BD200	.0.32	BFX85	*0 . 25	OC42 *0-25	ZTX109 0-07
AF118 *0-32	BC158	0.11	BC303 *0.31	BD205	*8-81	BFX86	*0-22	OC44 18-16	ZTX300 0-07
AF124 *8-28	BC159	0.11	BC304 *8:37	BD206	*6-81	BFX87	*0-22	OC45 *8-13	ZTX500 0.09
AF125 *8-28	BC160	*8-46	BC327 0-12	BD207	*8-96	BFX88	*0 - 22	OC70 *0-10	2N696 *0-10
AF126 *8-26	BC161	*0 - 51	BC328 0-12	BD208	*8-98	BFY50	*0-13	OC71 *0 10	2N697 *0·11
AF127 *8-28	BC167	8-16	BC337 0-12	BDY20	*1 02	BFY51	*0-13	OC72 *8-15	2N698 *0 · 20
AF139 *0-31	BC168	0-10	BC338 8-12	BF115	*0-15	BFY52	*0-13	OC74 *0-15	2N699 *0-36

Type OA91 OA95 OA200 OA202 1N914 1N916 1N4148

10A TO48 16A TO48 TO48

Price *0.07 *0.07 *0.07 *0.07 *0.06 *0.06

Type	Price	Type Price	Type	Pric*
2N706	*0 - 08	2N2646 *8-34	2N3703	0-09
2N706A	*8-89	2N2904 *8-14	2N3704	0-88
2N708	*0-11	2N2904A *6-18	2N3705	0-88
2N914	*0 - 15	2N2905 *8-18	2N3706	0-68
2M918	*0-18	2N2905A *6-18	2N3707	0-08
2N1131	*0-18	2N2906 *0·12	2N3708	9-88
2N1132	*0-18	2N2906A *0-14	2N3709	9-68
2N1302	*0-15	2N2907 *0-15	2N3710	0-09
2N1303	*A-15	2N2907A *0-16	2N3711	8-89
2N1304	90-18	2N2923 0-15	2N3819	*0-14
2N1305	*0-18	2N2924 0-15	2N3820	*8-40
2N1306	*0-21	2N2925 0-15	2N3823	*0-16
2N1307	*8-21	2N2926G 8-09	2N3903	0-12
2N1308	*0-24	2N2926Y 8-09	2N3904	0-12
2N1309	*8-24	2N2926O 0-86	2M3905	0-14
-2N1613	*0-16	2N2926R 0-87	2N3906	0-14
2N1711	*0-16	2N2926B 0-07	2N4287	0-18
2N2147	*0.73	2N3053 *0-15	2N4288	0-18
2N2148	*0.58	2N3054 *0 40	2N4289	0-18
2N2218	*0-18	2N3055 *0-40	2N4290	8-18
2N2218A	*0-19	2N3402 *0-21	2144291	9-18
2N2219	*0-18	2N3403 *0-21	2N4292	0 - 18
2N2219A	*0-19	2N3404 *0-29	2N4293	8-18
2N2220	*0.22	2N3405 *8-43	25/5172	8-12
2N2221	*0-18	2N3614 *8-69	2N5457	*e-28
2N2222	*0-18	2N3615 *0.76	2008455	*6·28
2N2368	*0-18	2N3616 *0.76	2 N5459	*0-28
2N2369	*0-12	2N3646 0:09	40361	*0-30
2N2369A	0-12	2N3702 9-09	40362	*0.35

Please add 8% to prices marked Remainder add 1220. Do not add VAT to prices marked †

SUPER (UNTESTED PAKS

Pak P	lo. Description	Price
U 1	120 Glass Sub-min. General purpose Germ. diodes	0.60
U 4	30 Germanium transistors like OC81, AC128	*0.60
U 5	60 200mA sub-min. silicon diodes	*0 - 60
U11	20 PNP Sil. planar trans. TO-5 like 2N1132, 2N2904	*0-60
U15	20 NPN Sil. planar trans. TO-5 like 2N696, 2N697	*0 - 60
U19	20 Silicon NPN transistors like BC108	*0.60
U26	30 Fast switching silicon diodes like IN914 Micro-Min.	0-60
U29	10 1 Amp SCR's TO-5 can, up to 600 CRS/25-600	*£1-20
U32	25 Zener diodes 400mW DO-7 case 3-36 volts mixed	0-60
U36	20 Silicon planar NPN transistors TO-5 BFY50 51/52	*0 - 60
U45	7 3A SCR. TO66 up to 600 PIV	*£1 · 20
U46	20 Unijunction transistors similar to TIS43	*0-60
U48	9 NPN Sil. power transistors like 2N3055	*£1 - 20
	No's mentioned above are given as a guide to the Pak. The devices themselves are normally unmarked.	type of device

Price *0-15 *0-16 *0-16 *0-16 *0-51 *0-43

Price *0·10 *0·21 *0·22 *0·15 *0·12 *0·14 *0·15

*0-19 *0-22 *0-25

Type BB104 BY100

BY126 BY127 BY128 BY164 BYX38/30

0.8A 1A TO92 TO5 *0.15 — 0.13 — *0.22 *0.20 *0.30 *0.25 *0.38 — *0.44 *0.25 *0.30

*0 · 25 *0 · 30 *0 · 39 *0 · 58 *0·30 *0·39 *0·48 *0·65 *0.50 *0.55 *0.69 *0.81 *0·50 *0·57 *0·69 *0·81 *0·57 *0·62 *0·78 *0·92 *0·62 *0·71 *0·89 *1·22 *0.62 *0.77 *0.90 *1.39 *1-63 *1-79

Type BA100 BA116 BA126 BA148 BA154 BA156 BA173

7ype OA10 OA47 OA70 OA79 OA81 OA85 OA90

Price *0.14 *0.07 *0.07 *0.07 *0.07 *0.09 *0.07

*0-25 *0-36 *0-36 *0-48 *0-51 *0-54 *1-18 *0-25 *0-48 *0-48 *0-51 *0-57 *0-58 *1-43

SIL.G.P. DIODES

300mW 400 PIV (min) SUB-MIN FULLY TESTED Ideal for Organ builders 30 for *50p, 100 for *£1.50, 500 for *£5, 1.000 for *£9.

2 Amp 6 Amp 10 Amp	Case TO5 TO66 TO48	100V *0·31 *0·51 *0·77	200V *0·51 *0·61 *0·92	400V *0·71 *0·77 *1·12
тетнир				

GP300

115 WATT SILICON TO3 METAL CASE
Vcbo 100V. Vceo 66V, IC 15A, Hfe, 20-100 suitable replacement for 2N3055. BDY11 or BDY20.
1-04 for 2N3055. BDY11 or BDY20.
100+
150p 448p 446p

Switching

TO18 SIM. TO 2N706/8 BSY27/28/95A All usable devices. No open and shorts. ALSO AVAIL-ABLE IN PNP similar to 2N/2906, BCV70. 20 for "50, 50 for "£1, 100 for "£1-80, 500 for "£8, 1,000 for "£14.

WORLD SCOOP!!

JUMBO SEMICONDUCTOR PAK Transistors-Germ. and Silicon.
Rectifiers-Diodes Triacs-Thyristors-I.C.'s and Zeners
ALL NEW AND CODED Approx. 100 pieces only *£1-85p

ENER DIODES

FULL RANGE IN STOCK, 2-33 Volts 400mW *8p 1.5W *17p 10W *30p

TRANSISTOR DATA BOOK DTE 1 227 Pages packed with information on European Transistors. Full specification

including outlines.

including outlines. Price †12-95 each TRANSISTOR EQUIVALENT BOOK BPE 75-256 Pages of cross references and equivalents for European, American and Japanese Translstors. This is the most comprehensive equivalents book on the market today and has an introduction in 3 languages.

today and has an introduction in 13 languages.

Price ft2-68 each

DIODE EQUIVALENT BOOK

DE 74 144 Pages of cross references and
equivalents for European, American and
Japanese diodes, Zeners, Thyristors, Triacs,
Diacs and L.E.D.'s.

Diacs and L.E.D.'s.

THE WORLD'S BROADCASTING STATIONS
WBS 75 An up to the minute guide for those interested in DX-ing. Contains all the world's broadcasters on SW. MW and LW. as well as European FM/TV stations.

TTL DATA BOOK
DIC 75 Now complete Data book of 74 series
TTL (7400-74132). Covering 13 main manufacturers in the U.S.A. and Europe, this book
gives full date as well as equivalents.
Price †13 74 each
Fooks available on Price £3-58 each

A full range of technical books available on request.

P&P

Postage and Packing add 25p unless othershown. Add for extra airmail. £1 minimum order.

THYRISTORS

3A 5A 5A TO66 TO66 TO64

PIV	300mA (DO 7)	750mA (SO 16)	1 Ar		1-5 Amp (SO 16)	3 Amp (SO 10)	10 Amp (SO 10)	30 Amp (TO 48)
50	0.05*	0.06*	IN4001	0.05*	0.07*	0.14"	0.19*	0.56*
100 200	0.06*	0.09*	IN4002 IN4003	0.06*	0.09*	0 · 16*	0.21*	0.69*
400 600	0.07*	0.14*	IN4004 IN4005	0.08*	0.14*	0.28*	0.35*	1 25 *
800	0.11*	0.18*	IN4006	0.10*	0 - 18*	0.35*	0.51*	1.94*
1000	0.13*	0.28*	IN4007	0.11*	0-23*	0.44*	0 60*	2.31°

P.O. BOX 6, WARE · HERTS

SEMI-COMDUCTO

Linear IC's

Type	Qua	ntities		Type
	1	25	100+	
72702	0-46	0.44	0.42	SL701 C
72709	0-23	0 - 21	0-19	SL702C
72709P	0.19	0.18	0-17	TAA263
72710	0-32	0-31	0.28	TAA293
72741	0-28	0127	0 - 26	TAA350
72741C	0 - 26	0-25	0 - 24	#A703C
72741P	0-28	0.27	0-26	µA709€
72747	0.79	0.74	0.61	4A711C
72748P	0-35	0.33	0.31	#A712C
SL201 C	0 - 46	0.42	0.37	μA723C

BI-PAK STILL LOWEST IN

8-15 14

9-13 9-80 6-23 6-26 6-26 22 25 26 27

7427 7428

95 400-

0-00 0-08 0-09

- 85

Type

7448 7450 7451

7453

7482 7483

		-	
Type	Qua	ntities	
	- 1		100+
SL701 C	0-46	0.42	0.37
SL702C	0 - 46	0-42	0.37
TAA263	0.74	0.65	0-50
TAA293	0.93	0.88	0.83
TAA350			
µA703€	0-26	0-24	0.22
µA709C	0-19	0-18	0.17
μA711C	0-32	0.31	0.28
μA712C	0.32	0-31	0 - 28
μA723C	0-45	0-43	0 - 40

74 Series TTL IC's

25 100-

9-76 0-10 0-10 0-10 0-10 0-23 0-22 0-23 0-44 0-98 8-79 0-94 0-86 £1-15 0-22

0-43 0-43 0-70 0-88

0-68 £1-06 0-40 0-40 0-38 0-56 0-83 0-90 £1-25 0-26

7				
	Type	Qu	antitie:	
		1	25	100+
	76003	£1.39	£1-34	£1 - 30
	76023	£1-39	£1:34	£1-30
	76660	0.88	0-88	0-83
	LM380	0-93	0-96	0-88
	*NE555	0.45	0-43	0-40
	*NE556	0.88	0-86	0-83
	TBA800	£1-39	£1-34	£1-30
	ZN414	£1-11	-	-

GUARANTEED ALL

25 100+

Untested LIN Paks

Manufacturers "Fall Outs" which include Functional and part Functional Units. These are classified as 'Out-of-spec' from the makers, very rigid specifications, but are ideal for learning about I.C.'s and experimental work.

Pak No.	-	Con	te	nts	Pri	ce
ULIC709	-	10	×	709	0.	61
ULIC710	=	7	×	710	0.	60
ULIC741	=	7	×	741	0.	60
ULIC747	=	5	×	747	0 -	60
ULIC748	-	7	×	748	0 -	60

Untested Audio Paks Comprising 5, i.C.'a:— 76003/76023 series ONLY £1 per Pak Complete with data FM Stereo Decoder FM Stereo Decoder Pak Comprising 5, I.C's:— Ilke MC1307 and SN 76110 ONLY £1-50 per Pak Complete with data

APPROX. 200 PIECES
Assorted fall-out integrated circuits, including:
Logic. 74 series, Linear, Audio and D.T.L
Many coded devices but some unmarked—you
to identify,
OUR SPECIAL PRICE £1-20*



Postage and Packing add 25p unless otherwise shown. Add extra for airmall. Minimum order £1.

Indicators

3015F Minitron 7 Segment Indicator £1:11

L.E.D. DISPLAYS

DL767 Common anode 0.3" 85p. DL767 Jumbo common anode 0.6" £1.70. DL727 Double digit display, common anode 0.5" £2.00

L.E.D.'s

=Pak No. Contents

=UIC00= 12 × 7400 0.60 =UIC01= 12 x 7401 0.60 =UIC02= 12 × 7402 0 · 60

=UIC03= 12 x 7403 0.60

UICO2= 12 x 7403 0 · 60

UICO3= 12 x 7407 0 · 60

UICO4= 12 x 7407 0 · 60

UICO6= 8 x 7406 0 · 60

UICO6= 8 x 7406 0 · 60

UICO7= 8 x 7407 0 · 60

UICO12 2 x 7410 0 · 60

UICO2= 12 x 7410 0 · 60

UICO2= 12 x 7420 0 · 60

UICO3= 12 x 7430 0 · 60

UICO3= 12 x 7440 0 · 60

UICO3= 12 x 7440 0 · 60

UICO3= 12 x 7441 0 · 60

UICCO3= 12 x 7441 0 · 60

UICCO3= 5 x 7441 0 · 60

UICCO3= 5 x 7441 0 · 60

UICCO3= 5 x 7445 0 · 60

UICCO3= 5 x 7445 0 · 60

UICCO3= 12 x 7450 0 · 60

UICCO3= 12 x 7450 0 · 60

UICCO3= 12 x 7450 0 · 60

UICCO3= 12 x 7451 0 · 60

UICSO= 12 x 7450 0 · 60

Available in 0.125" and 0.2" dia lenses RED 1ep. GREEN 17p. YELLOW 17p. Mounting clips 2p. each

NIXI TUBE ITT 5870S. Character height 13.46mm. SPECIAL OFFER 5 for £2

Price

★ Untested TTL Paks

Pak No.

UIC XI 25 Assorted

Contents Price

DTL 930 Series

Devices may be mixed to qualify for quantity price. (1 TL 74 series only). Data is available for the above series of I.C.'s in bookiet form, PRICE 35p.

0-35 0-58 0-42 0-42 0-68 0-98 0-38 0-38 0-34 0-54 0-81 0-81 0-82 0-26 0-33 0-56 0-41 0-41 0-06 0-36 0-36 0-32 0-52 0-79 0-86 E1-15

Type	Quant	titles		Type	Qua	ntities	
	1	25	100+		1	25	100-
BP930	0-14 0	13	0.13	BP944	0-15		
BP932	0-15 0	1-94	0.13	BP945	0-28	0.26	
BP933	0-15 0	-94	0.13	BP946	0-14		
BP935	0-15 4		0-13	BP948	0.28		
BP936	0-15 0		0-13	BP951		0.60	

Type	Qua	ntities	5
	1	25	100+
BP962	0-14	0-13	0.12
BP9083	0-42	0-40	0.38
BP9094	0-42	0-40	0-38
BP9097	0.42	0-40	0.38
8P9099	0-42	0-40	0-38

* DIL Sockets

BPS8 8 pin type (low cost) BPS14 14 pin type (low cost) BPS16 16 pin type (low cost) BPS24 24 pin type (low cost) 0-14 0-15 0-16 0-35



PLEASE ADD 8% TO ITEMS MARKED * REMAINDER ADD 123%

Voltage Regulators

TO.3 Plastic Encapsulation μΑ. /805/L129 5V (equiv. to MVR5V) £1-25 μΑ.781/L130 12V (equiv. to MVR12V) £1-25 (equiv. to MVR12V) £1-25 (equiv. to MVR15V) £1-25 μΑ.7818 18V

(equiv. to MVR18V) £1-25

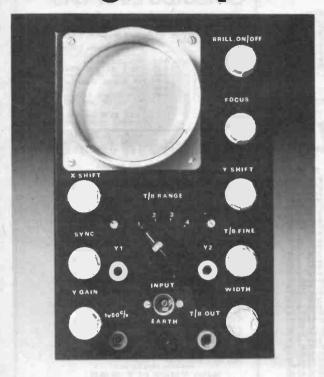
R.C.A. 2N5295 NPN to 3 Plastic Power VCE 50v. VCB 60v. P 36w. Ic 4A hFE 30-120 ONLY £1.50*

for 10





Bring 'scope' to your interest.




There's only one way to master electronics... to see what is going on and learn by doing.

This new style course will enable anyone to have a real understanding of electronics by a modern, practical and visual method. No previous knowledge is required, no maths, and an absolute minimum of theory.

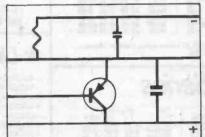
You learn the practical way in easy steps mastering all the essentials of your hobby or to further your career in electronics or as a self-employed electronics engineer.

All the training can be carried out in the comfort of your own home and at your own pace. A tutor is available to whom you can write, at any time, for advice or help during your work. A Certificate is given at the end of every course.




Build an oscilloscope.

As the first stage of your training, you actually build your own Cathode ray oscilloscope! This is no toy, but a test instrument that you will need not only for the course's practical experiments, but also later if you decide to develop your knowledge and enter the profession. It remains your property and represents a very large saving over buying a similar piece of essential equipment.



2 Read, draw and understand circuit diagrams.

In a short time you will be able to read and draw circuit diagrams, understand the very fundamentals of television, radio, computors and countless other electronic devices and their servicing procedures.



3 Carry out over 40 experiments on basic circuits.

We show you how to conduct experiments on a wide variety of different circuits and turn the information gained into a working knowledge of testing, servicing and maintaining all types of electronic equipment, radio, t.v. etc.



All students enrolling in our courses receive a free circuit board originating from a computer and containing many different components that can be used in experiments and provide an excellent example of current electronic practice.

To find out more about how to learn electronics in a new, exciting and absorbing way, just clip the coupon for a free colour brochure and full details of enrolment.
Write to:- British National Radio & Electronics School, P.O. Box 156, Jersey, Channel Islands.
NAME



TAPPING THE GLASS

NE of the earliest indications of a positive recovery trend in economic affairs should be a resurgence in business amongst the makers of electronic capital equipment. In general, any re-equipping and modernising of factories implies extensive use of electronic products, whether in the form of computers, machine tool and process control systems, or multifarious instruments and devices for equally multifarious uses. Investment in such capital equipment is an essential prelude to the economic miracle we all fervently await.

Thus the fortunes of a sector of the electronics industry are. in a sense, a barometer of the national economic condition. The current reading based largely on comment heard at some trade exhibitions earlier this year is set "Fair". Probably nothing more definite can be interpreted at this stage in our affairs, but this is a reasonably happy state and, in comparison with 12 months

ago, gives cause for hope.

But it will take time for any recovery to work its way through to all strata of the economy. In the electronics consumer area for example, home entertainment products are still in the doldrums and may remain there for some time to come. The reduction in the rate of VAT has done little, it appears, to alleviate the general shortage of cash in the pocket. The long hot summer has aggravated the situation, of course.

When the consumer market revives this will be taken as a sure sign of national recovery. Yet it may not herald a full and complete recovery in the U.K. electronics industry, for it cannot be assumed that the home industry will reap most of this trade. On present form, overseas competitors, especially those in the Far East, are set to capture a large and it is feared ever increasing

share of the radio, television and audio market.

The real threat to the future of our own electronics industry must not be ignored. Already we have seen the colour tube manufacturing capacity of the U.K. drastically cut, with the resultant loss of self-sufficiency and of jobs, because of the great influx of Japanese television sets. This could extend to other types of components. Our component industry exists essentially to supply the needs of our set and equipment makers. If the latter are hit by increasing imports, our component makers likewise suffer. Any diminution in range or quantity of components made could in turn seriously affect all other parts of our electronics industry including the makers of capital goods. Naturally, any weakening here would give greater opportunities for overseas competitors to get a foothold in that most valuable sector of U.K. electronics which has an eminent position, often leading the field worldwide.

The home constructor's personal interest in the components situation is self-evident.

What is the answer—higher tariffs or some form of limitation of imports by quotas? The latter course has been strongly advocated by Jack Akerman, Managing Director of Mullards, the largest electronic component manufacturers in Britain. It has to be faced that the average person will not take kindly to any restriction on his access to cheaper goods, no matter that they could mean in the long term the death knell for the British electronics industry. Such defensive action by the Government thus seems unlikely. But something so basic to modern life as the electronics industry must somehow be protected so that it can perform its rightful role in the vanguard of our economic affairs and be widely recognised as a genuine barometer of national prosperity. F.E.B.

Editor F. E. BENNETT

G. C. ARNOLD Assistant Editor D. BARRINGTON Production Editor G. GODBOLD Technical Editor R. W. LAWRENCE, B.Sc.

Art Dept. J. D. POUNTNEY Art Editor D. J. GOODING R. J. GOODMAN K. A. WOODRUFF

Editorial Offices: Fleetway House, Farrington St. London EC4A 4AD Phone: 01-634 4452

Advertisement Managei D. W. B. TILLEARD Phone: 01-261 5148

P. J. MEW Phone: 01-261 5190

C. R. BROWN Classified Phone: 01-261 5762

Advertising Offices: King's Reach Tower, Stamford St. London SE1 9LS



THE cross-hatch generator is primarily intended for use when correcting colour television receiver convergence errors. However, the generator's usefulness extends to geometry correction of both colour and black and white 625-line receivers. In the design to be described, the squares of the cross-hatch pattern have a height to width error of less than 1 per cent.

BLOCK DIAGRAM

Referring to Fig. 1a, the heart of the cross-hatch generator is a master oscillator, the output of which is applied to a series of dividers shown in more detail in Fig. 1b. Four frequencies are derived which correspond to the vertical and horizontal components of the cross-hatch video, and also line and field sync. The

mark-space ratios of each of these four waveforms are set by means of timing circuits consisting of C/R differentiators and integrators. Further timing circuits derive line and field blanking pulses which along with the four waveforms previously mentioned are applied to a system of gates. The resulting two waveforms, "mixed and blanked video" and "mixed sync", are themselves mixed in the video/sync mixer. Finally, the composite video waveform thus produced is used to modulate a u.h.f. carrier.

CIRCUIT OPERATION (Fig. 2)

The master oscillator is formed using two of the six inverting amplifiers in the CD4069 package, IC4a and IC4b. The frequency of this oscillator is adjusted by

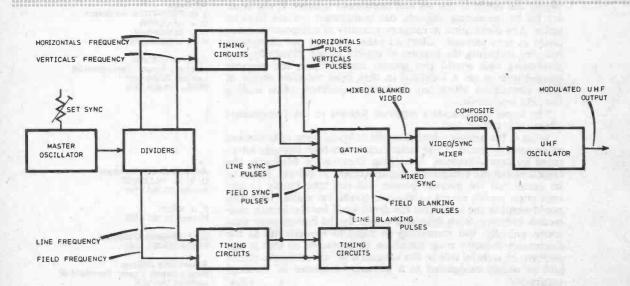



Fig. 1a, Block diagram of the cross-hatch generator



View of the completed crosshatch generator. Note that the tags of the switch and coaxial socket must be cut back to 4mm to clear the battery case

means of VR1, SET SYNC, and is normally 625·0kHz. The rounded square wave at pin 10 of IC4b is applied to the input of a seven-stage binary counter (only the first five stages are used). The first stage acts as a buffer, providing a more square waveform at half master oscillator frequency at the output Q1. The differentiator formed by C4, R8 and IC6a converts the 312·5kHz, one-to-one mark space square wave to narrow positive-going pulses of approximately 400ns in duration. These define the width of the vertical lines in the cross-hatch pattern. The 2nd, 3rd, 4th and 5th stages in IC1 are arranged to divide by ten. D1, D2 and R2 form an AND gate which detects the binary number 1010 (decimal 10). At this instant the logical 1 is buffered by IC5a and used to reset the counter to

zero. The logical 1 falls to zero as the counter resets, and a fast positive pulse results. These pulses occur every $32\mu s$, the duration of each pulse is equal to the sum of the propagation delays in the loop circuit.

MONOSTABLE

Inverters IC4c and IC4d plus associated components form a monostable with a time constant of approximately 48µs, i.e. 1½ times the input pulse rate. The monostable thus acts as a divide-by-two stage, the output frequency being 15 625kHz. This is applied to the differentiator formed by C5, R11 and IC4e. The resulting compressed pulses are 4µs in duration at line frequency. These are line sync pulses. The 15 625kHz waveform is also applied to the input of the counter IC2, again only the first five stages of this binary counter are used. The counter is arranged to divide by 21 by the detection of the binary number 10101 which initiates reset pulses in the same way as IC1.

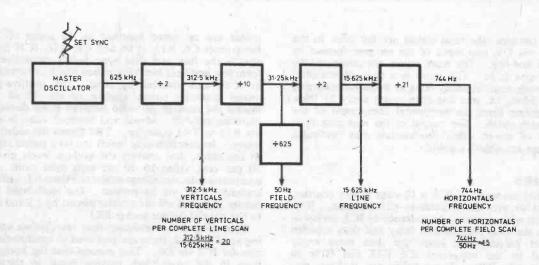


Fig. 1b. Basic arrangement of the frequency divider chain

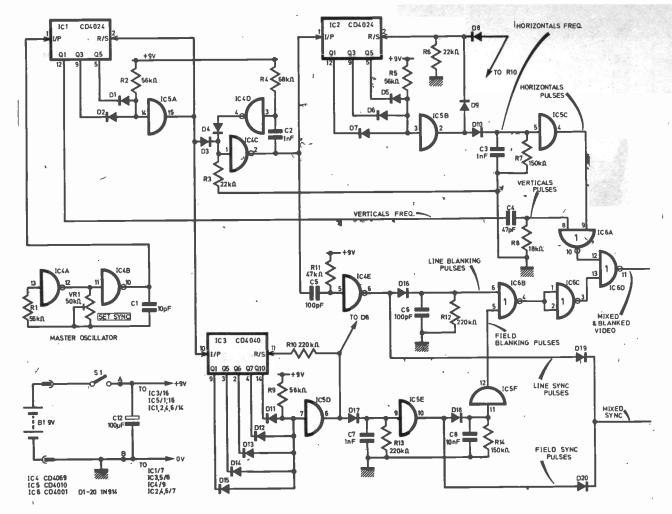


Fig. 2. Circuit diagram of the complete cross-hatch generator

In this instance, the reset pulses are fed back to the counter via D9, one input of the OR gate formed by D8, D9 and R6. The reset pulses are integrated by C3, R7 and IC5c. The result is a train of stretched pulses, each approximately 60µs in duration occurring every 1.34ms, i.e. one line scan width every 21 lines. These pulses form the horizontal component of the cross-hatch video. The output of the NOR gate IC6a consists of mixed video (horizontals plus verticals), the pulses are negative-going.

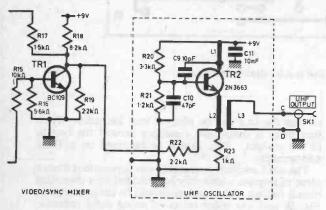
DIVIDERS

The first ten stages of IC3, a 12-stage binary counter, are used to provide a divide-by-625 function. R10, combined with the input capacitance of IC3, serves to increase the loop propagation delay and thus broaden the reset pulses. The latter are thus more easily stretched by the integrator C7, R13 and IC5e to approximately 300µs. These pulses are at 20ms rate and are the field sync pulses. Line and field sync

pulses are OR gated together at the input of TR1. Integrators C6, R12, IC6b and C8, R14, IC5f further stretch the line and field sync pulses respectively to form line and field blanking pulses which are combined in IC6b and inverted by IC6c. The positive-going mixed blanking pulses applied to pin 13 of IC6d inhibit the passage of video through IC6d during the blanking periods. Mixed and blanked video is taken via R17 to TR1 collector. TR1 forms the video/sync mixer. Its function is to invert the sync pulses relative to the video, and convert the voltage levels giving a 70 per cent video to 30 per cent sync ratio. This composite video waveform modulates the u.h.f. oscillator transistor TR2 via its emitter. The modulated u.h.f. carrier is picked off the emitter circuit by L3 and taken to the coaxial output socket SK1.

Returning to the field-frequency reset pulses appearing at IC5d pin 6, these are also used to synchronise the counter IC2 via D8. This ensures that the horizontal lines in the cross-hatch pattern occur in the same relative position in every field.





CONSTRUCTION

A printed circuit board (see Fig. 3) is necessary for this project as the u.h.f. oscillator can most easily be fabricated in this form. The oscillator components are soldered directly to the copper areas on the under side of the p.c.b., see Fig. 4b. No holes are required to be drilled in this area. A screening can is mounted over the u.h.f. oscillator components. A double-sided p.c.b. is required not only to help produce a more condensed and tidy unit, but also to provide an unetched area of copper to complete the screening for the u.h.f. oscillator. This copper screening on the top side of the board also prevents any movement of the battery from detuning the oscillator. Layout of the remaining parts of the board is not excessively critical, therefore deviation from the p.c.b. design or specified components is most likely to result in mechanical rather than electrical difficulties.

Having produced the p.c.b., assembly should start with the 46 through connections; these are represented

COMPONENTS . . .

Resist	ors		
R1	56k Ω	R13	220kΩ
R2	56k Ω	R14	150k Ω
R3	22kΩ	R15	10kΩ
R4	68kΩ	R16	5.6k Ω
R5	56kΩ	R17	1.5kΩ
R6	22kΩ	R18	8-2kΩ
R7	150kΩ	R19	2.2kΩ
R8	18kΩ	R20	3-3kΩ
R9	56k Ω	R21	1.2kΩ
R10	220kΩ	R22	2.2kΩ
R11	47kΩ	R23	1.0kΩ
R12	220kΩ		
All IW	5% carbor	film	

Potentiometer

VR1 50kΩ linear 3/4 in multiturn cermet (RS Components)

Capacitors

-apac	16013
C1	10pF 63V sub. min. plate ceramic
C2	1nF 250V MKM polycarbonate
C3	1nF 250V MKM polycarbonate
C4	47pF 63V sub min. plate ceramic
C5	100pF 63V sub min. plate ceramic
C6	100pF 63V sub min, plate ceramic
C7	1nF 250V MKM polycarbonate
C8	10nF 250V MKM polycarbonate
C9	10pF 63V sub min. plate ceramic
C10	47pF 63V sub min. plate ceramic
C11	10nF 100V Wee-C ceramic
C12	100μF 10V bead tantalum elect

Note: MKM polycarbonate capacitors are available from Electrovalue Ltd. Remainder from RS Components (access through Doram)

Semiconductors

D1-D20	1N914 (20 off
TR1	BC109
TR2	2N3663
IC1	CD4024AE
IC2	CD4024AE
IC3	CD4040AE
IC4	CD4069BE
IC5	CD4010AE
IC6	CD4001 A F

Miscellaneous

Plastic instrument case, $150\times80\times50$ mm (RS Components, Inst. Case Code 509-591—or available with transparent top from Vero Electronics Ltd. Code 90-30-081)

Double sided copper clad fibreglass laminate, $142 \times 72 \text{mm}$ (5.6 × 2.85in)

Slide switch d.p.d.t. (RS Components)

Coaxial socket, flush mounting (RS Components)
Battery connector, size PP3/PP6. 4 spacers,
6BA × 10mm (0.375in) (Electrovalue). 6 Soldercon
i.c. pins (optional 88 extra pins, see text). Tinplate
and battery bracket plus sponge rubber, see Fig. 5.
TO18 transistor mounting pad. 4 printed circuit
terminal pins. 1 solder tag, 6BA, screws, wire,
solder etc.

L1, L2 and L3 are formed by adjacent copper tracks

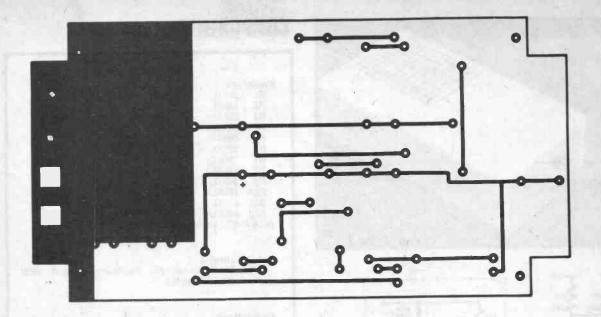


Fig. 3a. Upper side pattern of the p.c.b., drawn full size

by dots in Fig. 4a. All components should be mounted in profile order, that is, starting with the lowest profile components and working up, with the exception of the i.c.s which should be left until last. Reference should be made to Figs. 4a and 4b and the photographs when mounting p.c.b. components. The usual precautions should be taken when handling the CMOS i.c.s to eliminate possible damage caused by static electricity. A properly earthed soldering iron must be used. If the constructor prefers, Soldercon i.c. pins may be used

so that the i.c.s can be plugged into the p.c.b. Note that there is insufficient clearance around the i.c.s to fit full sockets. TR1 should be mounted on a TO18 pad/spreader.

The u.h.f. oscillator screening can is produced from a piece of tinplate which may be provided by a discarded biscuit tin, etc. The tinplate should be cut as shown in Fig. 5a and any paint taken off using paint remover. The four sides are bent at right angles. The screening can is held in place on the p.c.b. using six modified

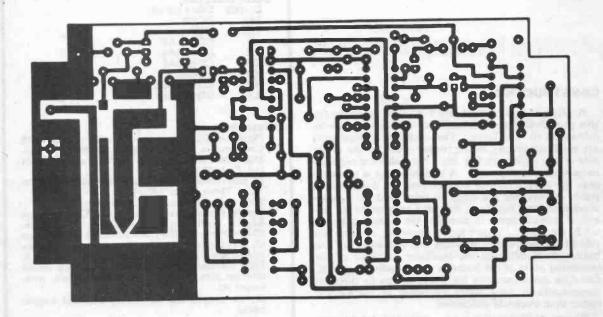


Fig. 3b. Under side pattern of the p.c.b., drawn full size

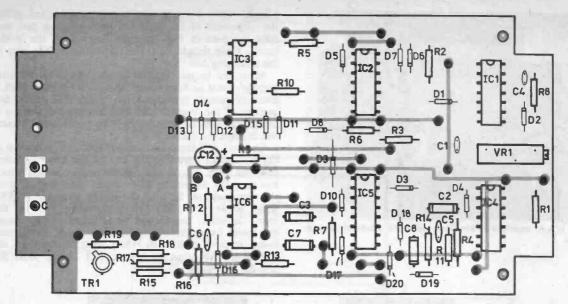


Fig. 4a. Component layout of the p.c.b. (upper side). Note that the print pattern shown here is that on the upper side of the board. The blobs represent through connections to the underside print pattern (Fig. 3b)

Soldercon i.c. pins. This method of mounting allows rapid access to the oscillator components for any future frequency trimming, and also the screening can edges are raised from the surface of the p.c.b. sufficiently to prevent short circuiting copper tracks. Referring to Fig. 4b, break the two side pieces and the tail off six i.c. pins. Mark the six mounting positions on the p.c.b. as shown, and very lightly tin them with solder. Also tin the bases of the six pins and push them onto the edges of the screening can in the appropriate



View of the u.h.f. oscillator section

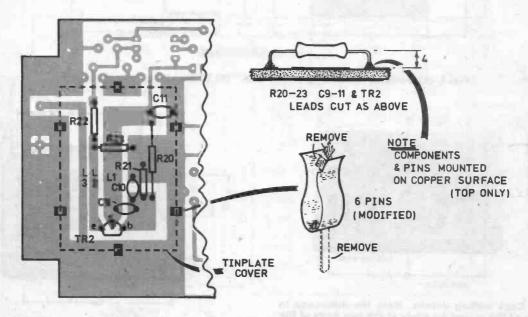



Fig. 4b. Component layout and mounting details for the u.h.f. oscillator (p.c.b. underside)



The u.h.f. oscillator section with its screening can fitted

places. Offer the screening can up to the board, check the alignment of the pins and the screening can, and heat the pins in turn at their bases until the solder runs. Care should be taken not to solder the pins to the screening can.

Make the battery bracket as shown in Fig. 5b from springy metal such as rolled phosphor bronze. Stick a piece of sponge rubber on the under side of the top section of the bracket and also a piece on the p.c.b. in the area where the battery will be positioned. Mount

the bracket on the p.c.b.

Cut and drill the ends of the plastic case as shown in Fig. 6. Make sure that the end of the case that will bear the slide switch and coaxial socket is that which has its p.c.b. mounting studs closest together. Cut all the terminals on SI and the centre terminal of SKI down to 4mm (0·15in) before mounting them in the case. A solder tag should be attached to SKI using the lower fixing screw. Mount the p.c.b. in the case using spacers 10mm (0·375in) long; note that the four screws required are metric, M3 15mm. Wire SI, and SKI as shown in Fig. 2.

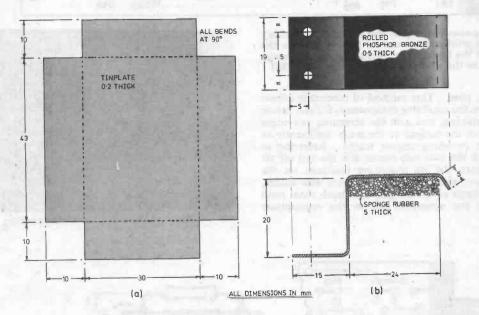


Fig. 5. (a) Oscillator screening can details. (b) Battery bracket dimensions

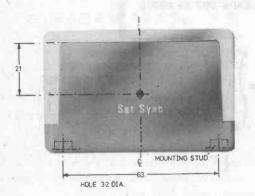
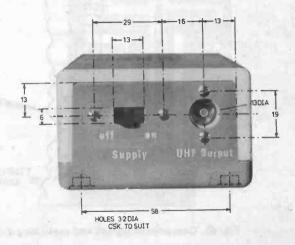
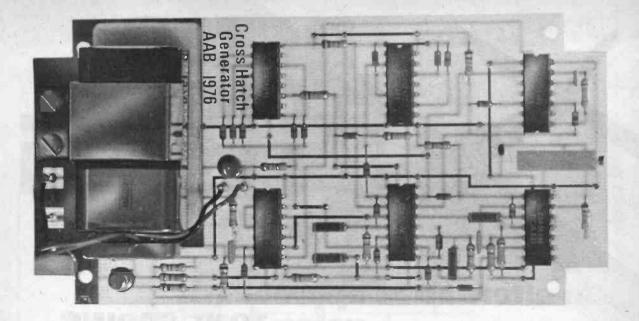


Fig. 6. Case drilling details. Note the difference in spacing of the mounting studs at the two ends of the case





The completed p.c.b. lit from behind to show the relationship of the two track patterns

TESTING AND ADJUSTMENTS

Install a PP3 battery and bridge the contacts of SI with a milliammeter. If all is well, a reading of approximately 12mA should be observed. Connect the output of the cross-hatch generator to the aerial socket of a 625-line television receiver and tune the receiver to approximately channel 50, where the signal should be located. If more than one signal is present, the strongest of these should be selected. If the pattern is not locked, adjust VR1, but do not disturb the hold controls of the receiver. Tune the receiver to give optimum definition, a reduction in brightness setting may be necessary.

The CMOS gates used have a spread in input transfer voltage of up to 33 per cent of supply voltage. It may thus be found necessary to trim one or two of the timing circuits in the cross-hatch generator. The following list may be used to identify and correct any observed pattern malformations.

pattern manormations.

 Verticals too marrow, or too wide in comparison to the horizontals.
 Remedy—increase or reduce respectively the value

of R8.

- Horizontals not present at right-hand side of screen, or double thickness at left-hand side of screen.
 Remedy—increase or reduce respectively the value of R7.
- Field flyback lines showing, or no video present at top of screen.
 Remedy—increase or reduce respectively the value
- of R14.4. Line flyback lines/striations showing, or no video present at left-hand side of screen.

Remedy—increase or reduce respectively the value of R12.

Having established a satisfactory cross-hatch pattern, VR1 should be given a final accurate trimming. Most modern television receivers will lock to the output of the cross-hatch generator over a wide range of sync frequency. Care should be taken to set the sync as

near as possible to the correct frequency to minimise possible pattern distortion caused by the generator. For those constructors not having access to an oscilloscope, the following procedure should be carried out. Making bodily contact with a metal object such as a small screwdriver blade, bring the latter into contact with pin 5 of IC5c. This causes the length of the displayed horizontals to be modulated at mains frequency. The observed beat frequency should be reduced to zero by adjusting VR1. This adjustment should be checked periodically, but it will be found that the master oscillator is quite stable under changing conditions of temperature and supply voltage. To improve supply voltage stability and thus prolong optimum performance, a Mallory Duracell battery type MN1604 may be fitted which will give approximately six times the life of the standard battery.

Finally if it is required to alter the frequency of the u.h.f. oscillator, C9 should be changed in value.

P.E. STAFF VACANCY

There is a vacancy for a technical sub-editor on the staff of PRACTICAL ELECTRONICS. An interesting and satisfying job for an electronics enthusiast. Sound technical knowledge and practical experience more important than journalistic experience.

Write with brief personal details to The Editor, Practical Electronics, Fleetway House, Farringdon Street, London EC4A 4AD.

RADIO CONTROL SYSTEM By J. D. WHITELEY


An alternative approach... using TONE CODING

The recent Radio Control series (*Practical Electronics*: June-August) has met with such popularity that we have decided to continue it and publish details of an alternative system which can be used with the same transmitter and receiver, and which provides multi-channel switched output rather than the fully proportional capability of the original system.

This section therefore, is aimed at the constructor who requires a switched output system (e.g. for use with escapement type actuators commonly used in the

control of model gliders and light aircraft).

System operation depends on the transmission of tones of different frequencies (one for each channel) which are decoded at the receiver and used to provide on/off control for each channel. The tone generator at the transmitter uses a 566 function generator, and at the receiver decoding is performed by a 567 tone



Tone Generator Board

decoder i.c. The 567 is basically a phase locked loop with additional circuitry to detect the "locked" condition.

THE TONE GENERATOR

The circuit diagram of the tone generator is shown in Fig. 1. The NE566 (IC1) is a voltage controlled function generator producing a square and triangle wave output from pins 3 and 4 respectively. The oscillator frequency can be adjusted over a 10 to 1 range by selecting the appropriate resistance using the same value of capacitance. The frequency can also be adjusted by altering the voltage to the control terminal pin 5; this is the method adopted in this case.

The triangle wave output is used in preference to the square wave due to the problem of harmonics being generated in the receiver at the frequencies

selected.

The frequency can be determined from the following formula:

$$f_0 \simeq \frac{2}{R C_1} \left[\frac{V_{cc} - V_c}{V_{cc}} \right] Hz$$

where V_{ce} is the supply voltage V_c is the voltage at the control terminal R is the total resistance (between $2k\Omega$ and $20k\Omega$).

Adjusting VR1 will correct all three frequencies if three channels are selected, thus making alignment a simple process.

CONNECTION TO THE TRANSMITTER

At this stage it is worth referring to the circuit diagram of the transmitter which was published in the June issue of *Practical Electronics*, page 488. The tone generator is connected to the modulator input (R22 on the transmitter board). Capacitor C2 on the generator board isolates the output d.c.-wise, and resistors R3 and R4 set the bias of the modulator stage TR7 and TR6 (also on the transmitter board).

TONE GENERATOR

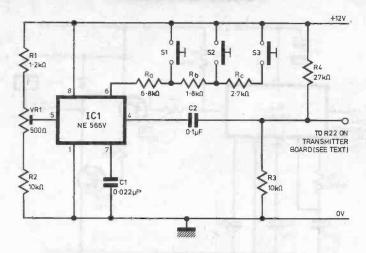


Fig. 1. Circuit diagram of the tone generator

COMPONENTS

TONE GENERATOR

Resistors

R1 1.2kΩ 10kΩ R2

R3 $10k\Omega$ $27k\Omega$ R4

*Ra $6.8k\Omega$ 2 % All resistors $\frac{1}{8}W$ 5% carbon, unless otherwise stated

Potentiometer

VR1 500 Ω min. preset (0·1in. matrix)

Semiconductors IC1 NE566V function generator Miscellaneous

Capacitors

Single sided p.c.b. 55mm × 45mm

P.c.b. pins

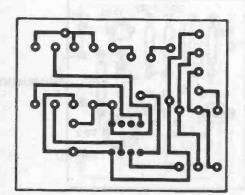
8 pin d.i.l. i.c. socket

C1 0.022 µF plastic

C2 0·1μF plastic

S1-3 Single pole switches (push to make, release to break)

*Given for channel A only (1,860Hz). See Table 1 for values for other channels.



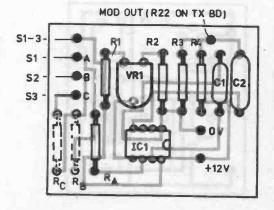


Fig. 2. Tone generator p.c.b. master and component layout

TONE DECODER

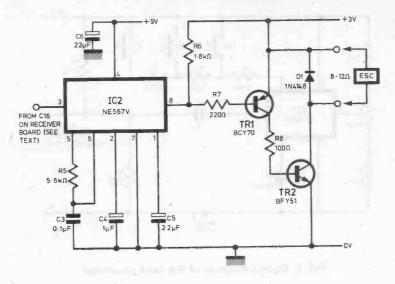


Fig. 3. Circuit of the tone decoder

COMPONENTS

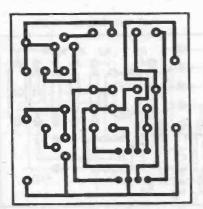
TONE DECODER

Resistors

*R5 5.6kΩ R6 1.8kΩ R7 220Ω R8 100Ω

All resistors &W 5% carbon

Capacitors C3 0·1μF plastic C4 1µF 16V tantalum C5 2.2 uF 16V tantalum C6 22µF 16V tantalum



Semiconductors

NE567V p.l.l tone decoder IC2

TR1 BCY70 TR2 BFY51 D1 1N4148

Miscellaneous

Single sided p.c.b. 48mm × 48mm

P.c.b. pins

8 pin d.i.l. i.c. socket *Given for channel A only (1,860Hz). See Table 1

for values for other channels.

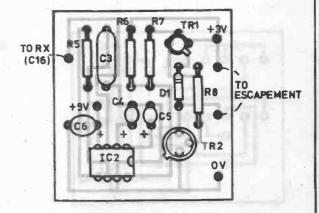


Fig. 4. Tone decoder p.c.b. master and component layout

Table 1

Channel operation frequencies and resistor values for generator and decoder circuits. The values in brackets indicate how the resistance given is made from standard resistors

Channel	fo (Hz)	Tone generator resistor Ra, b, c	Decoder resistor R5
A	1860	6·8kΩ	5·7kΩ (3·9kΩ + 1·8kΩ)
В	1438	$8.6k\Omega$ $(6.8k\Omega + 1.8k\Omega)$	7·6kΩ (6·2kΩ + 1·5kΩ)
С	1109	$ \begin{array}{l} 11 \cdot 3k\Omega \ (6 \cdot 8k\Omega \\ + 1 \cdot 8k\Omega + \\ 2 \cdot 7k\Omega) \end{array} $	10kΩ

THE DECODER

The decoder circuit diagram is shown in Fig. 3, and as can be seen, is built around a NE567 tone decoder. The decoder receives its drive from the output of the receiver (C16 on the receiver circuit diagram shown

on page 569 of the July issue).

The 567 is a highly stable phase locked loop which contains additional circuitry to detect when the loop is in a locked condition. When a phase locked loop is locked to an incoming signal, the p.l.l. v.c.o. is in phase quadrature with the input signal, and therefore the locked condition can be detected by a quadrature phase detector monitoring both the v.c.o. output and the input signal. The detector causes pin 8 of the 567 to go low when the loop is locked.

The capture range (bandwidth) of the p.l.l. can be independently controlled and the detection frequency is set by means of an external resistor and capacitor. The maximum voltages which can be applied are 10V to pin 4 and +15V to the resistor connected to the open collector output at pin 8 (I_c max 100mA).

CIRCUIT DESCRIPTION

The phase-locked-loop free running frequency f_0 is set by R5 and C3 using the formula $f_0 = 1.1/\text{R5}$ C3.

The bandwidth for inputs greater than 200mV is a function of f_0 (Hz) and C4 (μ F) and in this case will be about 14 per cent. This can, however, be reduced to



Tone Decoder Board

around 7 per cent by increasing C4 to 2.2μ F. The capacitor C5 (whose value is not critical) is used to prevent chatter at the output (pin 8).

As stated above when the selected frequency is present pin 8 is driven low. This causes TR1 to be switched on which in turn switches on TR2. It will be noted that the supply rail voltage for the output stage is 3 volts and this should not be exceeded otherwise TR1, TR2 may be damaged, since typical escapements have winding resistances of between 8 and 12 ohms. The diode D1 is included for protection of TR2.

Further tone decoders may be connected simply by connecting the inputs in parallel as shown in Fig. 5.

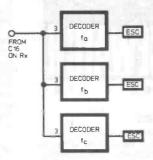


Fig. 5. Method of connecting three tone decoders. If further channels are required, they should be connected similarly

CONSTRUCTION

The circuit boards are etched to the pattern given in Fig. 2 and Fig. 4 and the components soldered in the positions shown. As before, pins are used for wire take-off points. It was felt best to use i.c. sockets on these printed circuit boards since the i.c.s are rather costly and if found to be faulty probably could not be replaced if they have been soldered.

TESTING AND SETTING UP

The circuits can be tested independently of the transmitter and receiver by connecting the boards together via a $0.1\mu F$ capacitor and a $27k\Omega$ resistor in series. The selected tone is generated by operating a switch, and with an ammeter in the tone decoder supply (0-100mA) a current rise from 10mA to about 18mA should indicate the presence of a tone when VR1 is adjusted. By rotating the pot about the "operate" position, the centre of the capture range of the p.l.l. can be located. From Table 1 the values of R5 for the other boards can be determined.

-LICENCE-

We would like to warn constructors that a licence is required to operate any Radio Control system. This licence may be obtained from: The Home Office, Radio Regulatory Department, Waterloo Bridge House, Waterloo Road, London SE1 8UA. (A licence for 5 years costs £2.40)





SPACE SEEDS

Seeds of Canadian spruce brought back from space have been sown in the botanical gardens of the Academy of Sciences in Moscow. These seeds were part of the exchange made between the U.S.S.R. cosmonauts and the American astronauts during the joint link up of the Soyuz-Apollo mission.

The Americans handed over Canadian spruce seeds and the Russians handed over seeds of pine from the Volga region, larch from Tuva, balsam fir from the north Caucasus and cedar from the banks of the Yenesei river in Siberia.

It was decided that the two crews should on their return home sow the seeds as a commemoration of the first joint Space Flight. The members of the crews were Alexei Leonov and Valeri Kubasov from Russia and Tom Stafford, Vance Brand and Donald Slayton from the USA.

Academician Tsitsin, director of the botanical gardens, said he hoped the Soviet seeds would thrive on American soil. Every seed sent to space was checked with the help of X-rays and the best ones were selected for the flight.

INTERCOSMOS

The space vehicle Intercosmos 15 was launched by the Soviet Union on June 19. Its purpose is to conduct large scale scientific research in the field of flight conditions, testing new systems of operation, including telemetry.

A number of countries associated with the U.S.S.R., East Germany, Hungary, Poland, and Czechoslovakia took part in the development and manufacture of the telemetry system. Specialists from the participating countries prepared the

equipment for launching and are controlling its operation. The single system of telemetry will be in action for the first time.

The principal ground stations which are receiving signals are in East Germany, Hungary and the U.S.S.R. This will also extend to Czechoslovakia. Previously only the Soviet ground stations collected the data and processed it, now other countries are participating.

It is seven years since the first Intercosmos was launched and a great deal had been learned during that time: When the whole network is complete there will be nine par-ticipants which will include Bulgaria and Cuba.

The scientific research is mainly in the communication field, and space physics. These include meteorology, biology, medicine and allied subjects. During the past experiments new data had been acquired regarding the mechanism of solar terrestrial links and the Earth's atmosphere. The study of radiation round the Earth is enabling the medical researchers to predict more accurately the safe periods for manned flight.

The Satellite orbital period is 94.6min, perigee 487km, apogee 521km and the orbital inclination 74.0 degrees.

VENUS PROBES

A year has passed since the launching of the Venus 10 automatic station and eight months since it went into orbit round Venus. A great deal of scientific information has been received from the station during this time. The on-board systems and equipment are operating normally.

The Venus 9 and Venus 10 automatic stations fulfilled the main flight programme by March 22 this year, after which each continued their studies under additional individual programmes. Venus 9 completed the additional programme and has now ceased functioning. Venus 10, which is now at a distance of 260 million km from the earth, is continuing its research work.

From the point of view of an observer on Earth the planet is now passing behind the sun. This opens up a rare opportunity to carry out a radio trans-illumination of near-solar space with the aim of studying the solar corona. On June 16, a radio beam sent to earth by Venus 10 passed within 11 million km from the surface of the sun.

An analysis of the parameters of radio signals coming from Venus 10 shows that the streams of near-solar plasma are very heterogeneous and subjected to rapid changes in time.

Subsequent processing of this data will produce quantitative characteristics of these conditions. Also studied during the radio sessions was the possibility of receiving information and controlling spacecraft which depends on the radio beam condition during its passage near the sun.

SALYUT RESEARCH

The speed of plasma reaches 50km/sec in the active regions of the sun. This observation, says cosmonaut Dr Konstantin Feoktistov, is among the most interesting results of investigation carried out in the Salyut orbital station. The solar telescope installed has helped to obtain hundreds of spectrograms of such active regions on the sun as flares, prominences and floculli.

The data collected by two expeditions aboard the Soviet station last year are still being processed. The irregularities of radiation have been measured from well-known X-ray sources such as those in the constellations of Scorpius, Cygnus

and Virgo.

CHECK UP ON EINSTEIN

A test of the general theory of relativity has been carried out by the use of a probe launched from Wallops Island, Virginia.

It was named GP-A (Gravity The sensitivity of this Probe-A). experiment will be some 500 times more sensitive than any method so far used. The test will be of the principle of gravitational and inertial

equivalence.

The principle states that within small regions of space the effect of accelerating a body cannot be distinguished from the effect of a gravitational field on the body. This could be put another way by saying that if an observer is enclosed in a vehicle he has no way to determine whether he is stationary in a gravitational field or is accelerating in the absence of a gravitational field.

The observer in one system observes the changes such as length or time in the other. Checks are made of these parameters and both length and time can be referred to clocks. Such changes, however, are minute and very difficult to measure.

Now a hydrogen maser clock has been devised with a stability of one part in 1015. This means it could gain or lose not more than about 2 seconds in a hundred million years.

It is planned to use the clock developed by the Smithsonian Astrophysical Observatory in this experiment. The clock will fly in a two hour elliptical trajectory over the Atlantic and the readings compared with a similar clock on the ground. The probe borne clock will, because of the weaker gravity field, appear to run faster than the earth based clock.

The accuracy of the synchronisation is about 5 thousandths of one per cent. The cost of the experiment is of the order of 6 million dollars.

TECHNOLOGICAL PRECISION PRODUCTS

SR7919D (Illus.) 8-digit or 5-digit
 + 2 exp. Full trig
and log functions Sq. root
 Reciprocals
 Y^x,
 X², π
 Register exchange Memory
plus Store recall
Sign change Algebraic logic.



£12 · 63*

SR4190R, 10-digit, 2 Exp. 90 function pre-programmed, metric con-versions. Extra functions to the SR4148R—Perms and com-binations. Gamma. Poisson and Binomial distributions, factorial complex numbers, hyperbolic funcfactorial. tions, linear regression and intergration of Y = f(x). (R) £30 · 78(R)

796D—8-digits, % and store £5-83 897R—Rechargeable % and full memory. £11-58(R) 4181R-10-digits, 2 exponents. Full log and trig functions. X2, Reciproco-ordinates. 2-store memory. Rechargeable. Mean and Standard deviation. \$30.78(R)

sinclair

NEW SCIENTIFIConly 4\frac{1}{2} in x 2\frac{1}{16} in yet has 8-digits 5+2 exponents. Using the NEW chip, it has full algebraic logic and many more functions. Algebraic logic is constant on four arithmetic functions. Functions: C & CE



£13 - 48*

key • sin • cos • tan • arcsin • arccos and tan reciprocal E to the X natural log antilog memory memory memory exchange ● memory cancel ● EE exponent ● change notation PLUS a degree radian switch! ONLY £11.38 switch! OXFORD 300-Larger version of

CAMBRIDGE £6 · 97* CAMBRIDGE MEMORY £8 - 74* OXFORD 150 £6 -97

DECIMO

VATMAN SCIENTIFIC (IIIust.)— Large green. 8-diglts. 2 expo-sents, 4 trig log 10 %. radian degrees, exchange. memory, π, reciprocal. X², etc. Single function keyboard. 20 hr battery life. £25 · 38*



MINI-VATMAN-Green smaller and slimmer than Vatman 8-digits, % key, √. • 67.45* £7 · 45* MINI-VATMAN M-As above but with % and full-function memory. £11.34*

VATMAN (Illus.)-8-digit, % key. green display. £8-10

SUPER-VATMAN-Similar to above but with full-function memory, X² reciprocal, π, V. £12-42* £12-42*

ROCKWELL

63R—8-digit, 2 exponent, 10**, memory, 2-level parentheses, all trig and log functions, degree radian, factorial, reciprocal. #. V, etc. Rechargeable. £25-86(R)

44RD (Illus.)-9-digit or 5-digit and 2 exp. Green display. Store. Similar to the 63R less factorial £18 · 95*



8-digits.

64RD-12-digit or 8-digit + 2 exp. Additional to 44RD: polar rec., co-ordinates, log, rad or

£23.97* grad. 61R-Green display, trig. and log functions £21,95(R)

8R-8-digits, % key. £6 · 95 * 20R (Illus.)-8-digits, % key, fullfunction memory.

£9 · 95 31R-√. memory memory memory exchange, reciprocal, X2. Rechargeable.



£14-65(R) 24RD-Green display, V. 8-digit. £13.75*

24K (lilus.)-Stainless-steel slimline, green display, beau-tiful leatherette wallet to note-pad (all (all included) and credit cards. Full memory, buttons. chargeable.



£21-06(R)

CASIO

FX-20 (Illus.)—Full trig and log func-tions; 8-digit man-6-digit tissa or tissa or b-digit mantissa and 2-digit exponents; 10³⁹ to 10⁻³⁹; bright green display; full sin, cos, tan, inverse cos. tan, inverse sin, inverse cos. inverse tan; log X and Inx, e , X , V; reciprocal degree radian converse.



degree radian conversion; memory and exponent key.

FX-20 ONLY £15-90*

FX-15—As above but larger and including a larger display, X^2 key, π key, reciprocal key. ONLY :£9-99*

FX-101—De Luxe model with similar functions to the FX-15 but 8-digits +2 exponents 10** to 10**. OUR PRICE £25-38*

8R-Memory, % key. £8 · 95* POCKET 8s-% key. £7 · 02. POCKET MINI-MEMORY-% key, bright green display. £9-95*

ALL ITEMS CARRY A FULL YEAR'S GUARANTEE Free B.S.I. adaptor. (R) Free re-charger. ALL PRICES INCLUDE VAT. Please add 55p P. & P.

NOVUS

4525-8-digit, 2 exp. step programmable, R.P.N. Full log and trig functions. X-Y exchange, exponent key, change sign. exponent memory, 4 roll stack, skip, delete, access-able additional programmes within the 100 step. £45.95(R)



4520-Non-programmable £22 · 90(R) of the 4525. 4510-8-digits, 3 level stack, all trig and log function, V, π, reciprocal, memory, etc. £14.90* 4515-100-step programmable £37 · 90(R) version

6020-Financier. £17 · 95* 6025—Financier 100-step programmable. Rechargeable. £45 - 90(R)

2030—Statistician. £17 . 80 6035-100-step progr Statistician, Rechargeable. programmable (inc. recharger) £45 . 90(R)

THE THINNEST .E.D. ELECTRONIC WATCH IN THE WORLD! quartztron KL10

To functions:
Hours Mins
Secs Date
in letters Month
and Date In letters
Day of weed
4-yr calendar A.M./
P.M. SeVIndicate Unit
S/Steel bracelet 1 yr

£29 · 97 P. & P. quartztron KL3

Liquid Crystal Display. showing hours, minutes and pulsat-ing seconds. Stainless steel finish with strap.

£16.95 With stainless steel strap add £1-50.



TEXAS

SR50A (Illus.)-10digit, 2 exponential and log hyperbolic, X to the root of Y, radian and degree, factorial, etc. Rememory chargable.



£32 · 34(R)

SR51A—As above but independent memories, mean. linear regression. mean, variance, standard deviation, permutation, random number generation plus 20 basic conversions and their inverse. Rechargeable.

£47-41(R)

T1200 (Illus.)-8-digit. % key £8 · 95*

T1250-As above with memory. £9.95*



NEW FROM TEXAS

SR56 (Ilius.) - 100 step programmable. digit, 2 exp. 10 independent memories. all log, trig and statis-tical functions. Can be programmed for mathematics, mathematics, elec-tronic engineering, statistical, financial and navigation.



£70 · 09(R)

SR52—224 programme steps. 20 independent memories 9 level parentheses. Card programmable Supplied with 20 blank magnetic cards and programme manual. FREE any one of the following pre-programme manuals. (1) Statistics. (2) Electrical Engile Texts. tics: (2) Electrical Enginee (3) Mathematics: (4) Finance. Each worth £25 £224 · 99(R) (2) Electrical Engineering:

DECIMO DIGITAL CLOCK/RADIO

£33.90 OUR PRICE inci. VAT plus £1 p. & p.



This is the most unique clock/radio in the country today having a soft 1-in high orange-glow digital readout which is completely silent and non-pulsating. In a beautiful teak style cabinet with up-to-date VHF/MV radio. You can awake to soft music or alarm—and if you want up to 10 minutes more—just press the "Drowse" button. Automatic 80 minute "sleep" button in case you drop off while the radio's on.

LARGE DIGITAL READOUT

RDER FORM

PHONE CALLS AND PERSONAL CALLERS WELCOME MI BETWEEN 2 & 5 p.m. 01-458 4755. SUNDAYS 10 a.m. to 1 p.	ONS m.	to	THURS
To: BARCLAY ELECTRONICS Dept. PE9B,			
1115 FINCHLEY ROAD, TEMPLE FORTUNE, LONDON N.W.	11		

Please send me	
with/without optional mains adapto	r. I enclose cheque/money order total
value £	including 55p to cover P. & P

ADDRESS

Semiconductors from LYNX ELECTRONICS

50 0 100 0 200 0	-8A 1A O92) 3TO5 -20* 0-25 -25* 0-25 -27* 0-31 -30* 0-44 	0-35 0-40 0-45 0-50	0-32 0-37 0-40 0-45	6A 8A (TO220) (TO2: 0-41 0-4 0-58 0-6 0-87 0-8 1-09 1-1	2 0·47 8 0·54 0 0·68 8 0·98	15A (TO220) 0.96 1.02 1.14 1.40 1.80	74 Series T Less 5% to Less 10% to 7400 7401 7402 7403 7404	0·14 0·14 0·14 0·15 0·16
100V 0- 200V 0- 400V 0- 600V 0-	4A (a) (b) 60 0-60 64 0-64 -77 0-78 -96 0-99	6-5A (a) (b) 0-70 0-70 0-75 0-75 0-80 0-83 0-87 1-01 rigger diac are pri	8-5A (a) 0-78 0 0-87 0 0-97 1 1-21 1	(b) (a) -76 0-83 -87 0-87 -01 1-13 -26 1-42	0A (b) (a 0-83 1-0 0-87 1-1 1-19 1-7 1-50 2-1 is with internal	1 1·01 7 1·17 0 1·74 1 2·17	7408 7409 7410 7413 7417 7417 7420 7427 7430 7432 7432 7437	0·16 0·16 0·16 0·29 0·27 0·16 0·27 0·16 0·27 0·27 0·75
201A 301A 307 308 381 555 565 566 567 709	8 Pin Dil 14 Pin Dil 14 Pin Dil 8 Pin Dil 8 Pin Dil 8 Pin Dil 8 Pin Dil 8/14 Pin D	0 - 28		INX	Red M\ 8 Axia	LED V54 I lead	7442 7445 7447 7448 7447A 7470 7472 7473 7474 7475 7476 7482 7485	0.65 0.85 0.81 0.75 0.95 0.30 0.25 0.30 0.32 0.47 0.32 0.75
748 3900 CA3045 CA3046 CA3089E CA3090Q CA3130 MC1304P MC1307P MC1310P	8 Pin Dil 14 Pin Dil	0-35 0-70* 0-85* 0-50* 2-14* 3-22* 0-79 1-63* 1-17*	Displ 704 707 727 728 747 750	0 · 80 0 · 0 · 0 · 0 · 0 · 0 · 0 · 0 · 0	scretes 125 Red (TIL2 2 Red 2 Green 2 Yellow 2 Clear	09) 0-12 0-13 0-14 0-14 0-14	7486 7489 7490 7491 7492 7493 7495 74100 74107 74121	0·32 2·92 0·49 0·65 0·57 0·45 0·67 1·08 0·35
MC1351P MC1352P MC1458P MC1496L SN75324 SN75451 SN75452 TAA263 TAA300		0.91* 0.91* 0.77 1.10 2.55 0.89* 0.89* 0.95*	MMSC (Basili Socki MMSC (Soph Socki	c clock chip et 316 histlcated de et for MM5316	giving 6 dig vice includir	£5·25 ng alarm) 0·80	74122 74141 74145 74154 74174 74180 74181 74192 74193	0·47 0·78 0·68 1·62 1·00 1·06 3·20 1·35
TAA310A TAA350A TAA550 TAA611B12 TAA861 TAD100 TBA480O TBA530 TBA530O TBA540		1·10* 1·95* 0·45* 1·25* 0·65 1·95* 1·30* 1·85* 1·90*	REGI 723	0 · 45 p Plastic 1 · 50 1 · 50	7818 LM340-5 LM340-1 LM340-1	2 1·35 3 1·35	TO3 HARDW INC.	ARE
TBA540 TBA550Q TBA550Q TBA560 TBA570 TCA270Q		2·20* 3·05* 2·80* 3·05* 0·98 1·95*	IC S 8 Pi 14 Pi 16 Pi	n 0-13	40 Pin	0 · 45 0 · 80	Solder 2 Nuts/E Wash 100 for	TA6 Boits ers
TRANSISTC AC128 0-12 AC128 0-13 AC128 0-13 AC128 0-13 AC128 0-13 AC128 0-12 AC141 0-12 AC141 0-12 AC141 0-12 AC142 0-12 AC142 0-12 AC146 0-12 AC146 0-12 AC146 0-12 AC147 0-11 AC147 0-12 AC188 0-12 AC188 0-12 AC188 0-12 AC188 0-12 AC188 0-12 AC188 0-13 AC188 0-14 A	BC117 BC128 BC128 BC128 BC128 BC141 BC149 BC149 BC153 BC160 BC153 BC160 BC153 BC15	18* BC323 0-60 20* BC327 0-18 28 BC328 0-16 23 BC337 0-17 23 BC338 0-11	BDV61 0 BDV62 0 BDV62 0 BF178 0 BF179 0 BF179 0 BF197 0 BF197 0 BF197 0 BF197 0 BF197 0 BF244 1 BF257 0 BF258 0 BF248 0 BF248 0 BF248 0 BF248 0 BF248 0 BF248 0 BF258	.65 BT116 .55 BU105 .28 BU105 .28 BU105 .30 BU126 .110 BU204 .110 BU204 .112 BY205 .112 BY206 .112 BY206 .117 BY206 .117 BY207 .0 -137 500 .0 -137 900 .0 -13 BYX38- .0 -26 .50 600 .0 -21 900 .0 -21 900 .0 -22 120 .0 -22 120 .0 -23 120 .0 -24 120 .0 -25	1.00 CRS3-10 1.00 CRS3-20 1.00 CRS3-20 1.80 CRS3-80 1.80 CRS3-80 1.60 MJ481 1.60 MJ481 1.60 MJ481 0.15 MJ481 0.15 MJ481 0.12 MJ4830 0.13 OA91 0.15 OC44 0.15 OC45 0.15 OC45 0.15 OC46 0.15 OC72 0.15 OC72 0.15 OC72 0.15 OC73 0.15 OC7	0-45 TIP32A 0-50 TIP34 T	0-16 2N390- 0-20 2N390 0-20 2N412- 1 0-18 2N429 2 0-44 2N434 0-14 2N487	0.556 1.20 0.50 0.50 0.80 0.10 0.10 0.10 0.10 0.10 0.10 0.1

P. & P. 20p per order—overseas 80p. Matching 20p per pair. VAT 8% except for items * which are 12‡%. No VAT on overseas

0-20

1-00

BFY39 BSX19

BSX20

BSX21 0-20

BSY95A BT106 BT107 BT108

0.92 0.97 0.60°

0-48° 0-55° 0-60° **BD233**

1-20 0-80 0-60

LYNX ELECTRONICS (LONDON) LTD

C106A C106B C106D C106F CRS1/05 CRS1/10 CRS1 20 CRS1 40 CRS1/60

CRS3-05 0-34

0-11 0-40 0-45 0-50

0-35 0-25 0-25 SC418

0-35 ST2

0.65

0.85 0.60 0.20 0.44

SC40A SC40B SC40D

SC40F

SC41A 0-65 2N2646

T1P29A

2N1711 2N2102 2N2369 2N2369A 2N2484

2N2905 2N2905A 2N2926R 2N29260

2N2926Y

2N2926G


0-14

0-18 2N4922

0 · 22 0 · 10 0 · 09 2N4923 2N5060

Higham Mead, Chesham, Bucks

Telephone (02405) 75154. Telex 837571



SPECIAL CAPACITOR KITS SPECIAL CAPACITOR KITS

C280 Kit—PC Mounting polyester 250V 5 of each value 0.01, 0.022, 0.047, 0.1, 0.22µF, 2 of 0.47, 1µF, E1-81 net.

C296 Kit—Tubular polyester, 400V, 5 of each value 0.01, 0.02, 0.047, 0.1, 0.22µF, 2 of 0.47µF, E2-43 net.

Ceramic Kit—square plaque, 50V 5 of each value, 22, 33, 47, 100, 220, 330, 470, 1000pF, 220, 4700pF, 0.01µF, C1-71 net.

SPECIAL RESISTOR KITS (CARBON FILM5%) (Prices include post 8 packing) 10E12 ½W or ½W KIT: 10 of each E12 value, 22 ohms—1M, a total of 570 E5-04 net 25E12 ½W or ½W KIT: 25 of each E12 value, 22ohms—1M, a total of 1425 £11-70 net

B. H. COMPONENT FACTORS LTD.

22 Ranges plus AF/F Oscilla-tor 20,0001/Voll. Vdc—0.5—10001 Vdc—0·5—1000V in 7 ranges Vac—2·5—1000V in 6 ranges Idc—0·05—500mA in 5 ranges Resistance—5Ω—1MΩ in 4 ranges.
Accuracy—5% of F.S.D.
OSCILLATOR—1KHz and
465KHz (A.M.) at approx. 1 Volt.
Size—160. × 97 x 40mm.
Supplied complete with carrying
case, test leads and battery.
PRIČE £9-95 net P. & P. 75p ranges. U4323 MULTIMETER U4324

MULTIMETER U4324

34 Ranges, High sensitivity,
20,0007:Volt.
Vdc—0-6—1200V in 9 ranges.
Vdc—3—900V in 8 ranges.
idc—0:6—3A in 6 ranges.
idc—0:6—3A in 5 ranges.
Resistance—25∩—5MΩ in 5 ranges.
Resistance—25∩—5MΩ in 5 ranges.
Accuracy—6c and R-2½ to f F.S.D.
Size—167 x 98 x 63mm
Supplied complete with storage case.
test leads, spare diode and battery
PRICE t11·72 net P. & P. 75p

MULTIMETER U4341
27 Ranges plus Translator Tester.
16,700.1/v0lt.
Vdc.—0.3—900V in 8 ranges.
Vac.—1.5—750V in 6 ranges.
Idc.—0.9—600m A in 5 ranges.
Idc.—0.9—600m A in 4 ranges.
Resistance—2K∩—2M∩ in
4 ranges. Accuracy—d—2}%.
ac—4% of F.S.D.
ife—10—350 in 2 ranges.
Size—115 x 215 x 90mm.
Complete with carrying Complete with carrying case, test leads, and battery. PRICE £12-10 net P. & P. 75p

2N4348 2N4870 2N4871 2N4919 2N4920 1.20

0.35* 0-35* 0-70* 0-50* 0-58* 0-46* 0-20* 0-25*

MULTIMETER U4313
33 ranges. Knife edge with mirror scale.
20,000°1/Volit. High accuracy, mVdc—75mV.
Vdc—1 5-600V in 9 ranges.
Vdc—1 5-600V in 9 ranges.
Idc—60-120 microamps in 2.
Idc—0-6-1500mA in 6 ranges.
Idc—0-6-1500mA in 6 ranges.
Resistance—IK(\(\Omega_1\) = 1700mA in 6 ranges.
Accuracy—dc—13%. ac—23%.
Size—115 x 215 x 90mm.
Complete with carrying case, test leads, and battery.
PRICE \$16-09 net P. & P. 75p



114341

(P.E.), LEIGHTON ELECTRONICS CENTRE, 59 NORTH STREET, LEIGHTON BUZZARD, LU7 7EG. Tel.: Leighton Buzzard 2318 (Std. Code 05253)

0·50 0·35 AF118

0 · 37 0 · 09 0 · 09 0 · 09 BC213L BC214 BC214L BC237 0-12° 0-14° 0-14° 0-16° 0-16°

BC184L BC207B BC212 0-11° 0-12° 0-11° 0-11° BD139 BD181 0.58 BFY64 BFY90 BR100 0.35 Zeners C106A

BC212L

BC213 0-12" BD232

BC238 BC300

BD237

BD238 BD184 BDY20

AF139

BC107B

BC108 BC109

SEMICONDUCTOR IPPORTE By R.W. COLES

ICM7205 A7800 SN76008N SN76018

DOING THE SPLITS

Sports fans will be electrified by the new ICM7205 from Intersil, because it crams into a 24-pin plastic package all the electronic springwork of a sophisticated two function stopwatch. Not just a modified clock-chip this, but a set of circuit functions optimised for use in the demanding sporting environment, designed to provide accurate interval timing over periods of up to one hour with hundredths-of-a-second precision.

The chip uses CMOS technology for low power battery operation, and will drive a small six digit l.e.d. display without the need for interface components. The internal oscillator is synchronised by an external 3.2768MHz crystal for high accuracy, control inputs are provided for great versatility of timing circuit and display operation, and the thoughtful designers have even added a "low battery" indication output which can drive the display decimal points or a discrete l.e.d.

Two timing modes can be switch selected, "Taylor" or "Split". In the Taylor mode the clock can be reset to zero and will commence counting when the START/STOP switch is pressed; when the START/STOP switch is next pressed the display indicates the time so far,

but the counter is reset to zero and then continues counting. On subsequent presses the display changes to indicate the new "lap" time, but not an overall total.

In the split mode the "lap" times are accumulated and the display updated at each press of the START/STOP switch so that a running total of lap times are recorded. In both modes the display Is stationary between presses of the START/STOP switch unless the "DISPLAY UNLOCK" is pressed to allow the display to catch up with the counter, and "RESET" can be activated at any time to restart the process.

To sports fans the promise of this new chip will be obvious but I wouldn't mind betting that a lot more applications will be found for this exciting device.

FAMILY REGULATOR

Fixed voltage, three terminal, positive regulator integrated circuits have been around for a few years now, and I for one have certainly not stopped appreciating them! When I think of the trouble I had to go to to get a really stable output voltage in the face of varying loads and line voltages before these devices came along, I offer up a silent prayer of thanks.

"Well O.K." I can hear you saying "they're very good, but what's new?" The Signetics micro A7800 series is new, that's what, and it is not just a single regulator i.c. but a whole family of regulators for different output currents and different voltages.

The 7800 family must cover 90% of regulator requirements; if you want a voltage of 2.6V, 5.0V, 6.0V, 8.0V, 12.0V, 15.0V, 18.0V or 24.0V—no problem, they're all standard. A 1A current rating? no problem either. How about that audio preamplifier though, you only need 20mA at 12V for that, it wouldn't seem right to have to use a TO3 can regulator, would it?

Well, why not use the μ A78L12S which comes in the little TO-92 plastic small-signal-transistor package and offers a 100mA current rating. You don't like plastic packages? Then use the A78L12DB, which also has a 100mA rating but comes in a little TO39 metal can.

This plastic/metal can choice is not limited to the 100mA tiddlers either; the 1A versions can be had in the traditional TO3 metal pack, or the TO220 power-tab plastic pack.

POWER PAK

A couple of new audio amplifier circuits have been introduced by Texas Instruments, and as befits the easy-to-use electronic design, a new easy-to-use plastic package, called Power Pak, has been designed to house them.

The Power Pak package is a simple 5-pin plastic power transistor arrangement which can be easily heat-sunk with a single, central, nut and bolt without the problems associated with the more usual d.i.l. designs.

The new devices are the SN76008N and the SN76018, each of which will deliver a creditable 10W of audio power at full output. The difference between the two lies in the design load impedance and supply voltage, the SN76008N delivering 10W to a 4 ohm load while the SN76018N will deliver the same to an 8 ohm load at a higher supply voltage.

These devices are not in the hi-fi class, and the T.H.D. starts to climb rapidly after about 8W, but at less than £3 apiece, what can you expect?

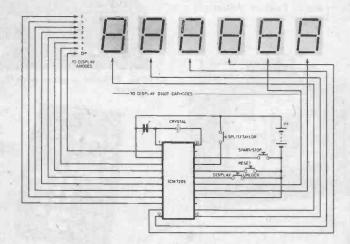


Fig. 1. The ICM7205 as a full-function stopwatch



HEDA—the International Home Electronics and Domestic Appliances Exhibition—was the second big electronics and electricals show to be staged at the new Birmingham National Exhibition Centre. It was open to trade visitors only from May 23–27, but the home electronics section carried on under the name Sound and Vision '76, open to the public from May 28–31.

TELEVISION

Developments in television were principally in two fields, remote control and teletext reception. Cordless, ultrasonic remote-controlled receivers were displayed by amongst others Rank Radio International (Bush), Thorn Consumer Electronics (Ferguson), Tandberg, Roberts Video, Telefunken and ITT. All of these provide channel selection and most also allow sound muting or volume control from the comfort of your armchair.

Also on some ITT sets is a button called Ideal Colour—otherwise known as a "Granny Button". When pressed, this returns the display to predetermined levels of colour and contrast, regardless of control settings—very helpful for those who are baffled by the multiplicity of controls on a colour TV receiver. On ITT's latest models, this feature is extended even further by the addition of a photo-electric cell which adjusts the Ideal Colour levels to compensate for changes in room brightness.

TELETEXT

On the teletext front, several manufacturers were showing experimental receivers, and there were also comprehensive exhibits on the BBC and IBA stands. The question mark which has been poised over the future of the teletext services has to a large extent been removed by the recent BBC decision to make a continuing financial provision for the Ceefax service. In fact, a second service, providing a second magazine, was inaugurated on BBC 2 on the HEDA Exhibition opening day.

Two manufacturers have demonstrated their faith in the future of teletext by announcing launch dates for production models of a complete teletext receiver and an add-on adaptor. The receiver, to be sold under the Bush marque, is due to go into production at Rank's Plymouth factory during August. Price for a 22 inch model with full cordless remote control will be about £1.100.

The add-on adaptor comes from Labgear, part of the Pye group, and provides all normal teletext facilities without need of any internal connections or modifications to the TV receiver. The adaptor, which makes use of TIFAX l.s.i. decoder circuits from Texas Instruments, fits into the lead between the aerial and any standard 625-line set, colour or monochrome. The unit is expected to be on sale in 1977 at a price in the region of £200.

VIEWDATA

Viewdata, the Post Office system for displaying information on TV receivers, was being shown on several setmakers' stands and also on the Post Office two Viewdata terminals were on view, one based on a domestic television receiver and the other a prototype specially designed for office use and known as "Viewdataphone". The Viewdata system is now undergoing pilot trials, a full public trial period is planned to commence in the autumn of 1977.


SOUND

In the hi-fi department there seemed to be little that was really new; generally it was a case of "bigger, better and more features". Telefunken were introducing their TRX2000 AM/FM 4-channel receiver. A digital read-out is included which displays tuned frequency on radio, or otherwise operates as a 24-hour clock. Providing 50W r.m.s. per channel, and with enough knobs and dials to satisfy the most demanding, the TRX2000 incorporates an SQ-matrix decoder. Price is yet to be announced.

From Bib Hi-Fi Accessories Limited comes a natty little instrument called a Cassette Opener. Made of tempered steel and spring operated, this opens welded cassettes safely in seconds. Price including VAT is 48p.

FIGURES

Coming finally to calculators, CBM Business Machines Limited announced the first of their new range of third generation scientific calculators. This one, the Commodore Statistician, offers a wide range of pre-programmed functions for the statistician, plus all the usual mathematical and trig functions. The display handles a ten digit mantissa and two digit exponent and signs for each. Price is £99.95 including mains adaptor/charger.







The TRX2000 receiver from Telefunken



The CBM Statistician calculator

Get a great deal from

Call in and see us 9-5.30 Mon-Fri 9-5.00 Sat

A Marshall (London) Ltd Dept: PE 40/42 Cricklewood Broadway London NW2 3ET Tel: 01-452 0161/2 Telex: 21492 & 85 West Regent St Glasgow G2 2QD Tel: 041-332 4133

& 1 Straits Parade Fishponds Bristol BS16 2LX Tel: 0272-654201/2

& 27 Rue Danton Issy Les Moulineaux Parls 92

Catalogue price 40p (30p to callers)

		EMICO						ARGE	ST R	ANGE	IN 1	THE U.I	K.	NE561 NE565A	4 - 48
All de	vice	s manu	Ifac	turers	bran	ided s	tock					CA3130	0.88	OC28	2.00
		•				1000 3	toon	BC183	0.11	BF152	0 - 25	LM301A	0-47	OC35	1 - 50
2N456	1 - 40	2N2926		Laurean	0.05			BC183L	0 - 14	BF153	0 - 25	LM308N	1 - 32	OC42	0.50
2N456A	1-54	Green	0.13	2N4922 2N4923	0.65	AD161 }	PR 1-70	BC184	0 - 12	BF154	0 - 25	LM309K	1.80	OC45	0.75
2N457A	1.70	Yellow	0.13			AD162 5		BC184L		BF159	0.35	LOOSTI	1-80	OC71	0 - 45
2N490	4-60	Orange		2N5190	0.70	AF106	0.45	BC207	0.11	BF160	0 - 30	LM380	0.98	OC72	0 - 45
2N491	5.00	2N3053	0-13	2N5191 2N5192	0.80	AF114	0.65	BC208	0 - 10	BF161	0.60	LM381AN	2.07	OC81	0.75
2N492	5.75	2N3054	0.50		1-00	AF115	0.65	BC212	0.14	BF166	0 - 40	LM702C	0.75	OC83	0-50
2N493	5-98		0.65	2N5195 2N5245	0 - 29	AF116 AF117	0.65	BC212L	0-14	BF167	0.33	LM709		ORP12	0-60
2N696	0 - 25	2N3390	0.37	2N5294	0.35	AF118	0.65	BC214L	0-17	BF173	0.33	TO99	0 - 40	R53	1.80
2N697	0 - 16	2N3391	0.34	2N5295	0-40	AF124	0.65	BC237 BC238	0.12	BF177	0 - 38	8DIL	0 - 40	SL414A	2 - 35
2N698	0-82	2N3392	0.14	2N5296	0.36	AF125	0.65	BC239	0.16	BF178 BF179	0-45	14DIL	0 - 40	SL610C	2.35
2N699	0.55	2N3393	0.15	2N5298	0-40	AF126	0.65	BC251	0-15	BF180	0.36	LM710	0 - 45	SL611C	2 - 35
2N706	0 - 12	2N3394	0.15	2N5457	0.29	AF127	0.65	BC253	0.22	BF181	0.36	LM723C	0-60	SL612C	2.35
2N706A	0 - 12	2N3402	0-30	2N5458	0.26	AF139	0.69	BC257	0-17	BF182	0.35	TO99	0.38	SL620C	3 - 50
2N708	0-21	2N3414	0.15	2N5459	0 - 29	AF186	0-50	BC258	0-17	BF183	0.35	8DIL	0.35	SL621C SL623	3 - 50
2N709	0 - 50	2N3415	0-17	2N5492	0.42	AF200	0.70	BC259	0.18	BF184	0.35	14DIL	0.40	SL640C	4.00
2N711	0.55	2N3416	0.23	2N5494	0-45	AF239	0.74	BC261	0.21	BF185	0.30	LM747CN		SL641C	4-00
2N718	0.22	2N3417	0.27	2N5496	0 - 50	AF240	0-90	BC262	0.19	BF194	0.12	LM748	0.76	SN76003N	
2N718A	0.40	2N3440	0.57	2N5777	0 - 45	AF279	0.80	BC263	0.30	BF195	0.11	8DIL	0-44	SN76013N	
2N720	0.69	2N3441	0.78	2N6027	0.45	AF280	0.85	BC300	0.45	BF196	0 13	14DIL	0 - 41	SN76023N	
2N914	0.22	2N3442	1 - 20	3N128	0-80	AL102	1 - 50	BC301	0 - 45	BF197	0-14	LM3900N	0 - 55	SN76033N	
2N916	0.43	2N3638	0 - 16	3N139	1.45	AL103	1-50	BC302	0 - 40	BF198	0 - 15	LM7805P	1.99	ST2	0.20
2N918	0.34	2N3638A	0-16	3N140	0.85	BC107	0 - 14	BC303	0.60	BF200	0.29	LM7812P	1.99	TAA263	1-25
2N929	0 - 25	2N3639	0 - 30	3N141	0.85	BC108	0-12	BC307	0.20	BF225J	0.25	LM7815P	1.99	TAA300	2.67
2N930	0 - 26	2N3641	0.20	3N200	2-60	BC109	0 - 15	BC308A	0 - 18	BF244	0.35	LM7824P	1.99	TAA350	2-48
2N1302	0 - 37	2N3702	0 - 17	40361	0 - 48	BC113	0 - 17	BC309C	0 - 25	BF245	0.34	MC1303	1.44	TAA550	0.60
2N1303	0 - 45	2N3703	0 - 15	40362	0-48	BC115	0.19	BC317	0-14	BF246	0.75	MC1310	1.91	TAA611C	2 - 25
2N1304	0 - 40	2N3784	0 - 15	40363	1.00	BC116	0.19	BC318	0.13	BF254	0.20	MC1330P	0.75	TAA621	2-15
2N1305	0 - 40	2N3705	0 - 15	40389	0.60	BC116A	0.20	BC337	0.19	BF255	0.20	MC1351P	0.87	TAA661B	1-32
2N1306	0 - 31	2N3706	0.14	40394	1 - 20	BC117	0.22	BC338	0 - 21	BF257	0.37	MC1352P	0-47	TBA641B	2.50
2N1307	0:30	2N3707	0 - 18	40395	0 - 48	BC118	0 - 16	BC547	0.12	BF258	0.49	MC1466L	3.95	TBA651	1-80
2N1308	0.30	2N3708	0-14	40406	0 - 48	BC119	0.30	BC548	0.10	BF259	0 - 49	MC1469R	2.50	TBA800	1-19
2N1309 2N1671	1-80	2N3709	0.15	40407	0 - 38	BC121	0 - 45	BC549	0.13	BFR39	0 - 24	MEO402	0.20	TBA810	1-28
2N1671A	1.92	2N3710	0-14	40408	0-50	BC125	0-18	BCY30	1.03	BFR79	0.24	MEO404	0.15	TBA820	1.02
2N1671B	2.12	2N3711	0.15	40409	0.55	BC126	0 - 25	BCY31	1.06	BFS21A	2-60	MEO412	0.20	TBA920	2-90
2N1711	0.27	2N3712	1.20	40410	0.55	BC132	0 · 30	BCY32	1 - 18	BFS28	1-04	ME4102	0.10	TIL209	0.30
2N1907	5.50	2N3713	2 - 30	40411	2 · 30	BC134	0 - 15	BCY33	0.90	BF\$61	0 - 30	ME4104	0 - 10	TIP29A	0-50
2N2102	0.60	2N3714 2N3715	2 - 45	40594	0.75	BC135	0.15	BCY34	0.98	BFS98	0 - 27	MJ480	1.05	TIP29C	0.75
2N2147	1.40	2N3716	2-60	40595	0.85	BC136	0.19	BCY38	2.00	BFX29	0 - 36	MJ481	1.65	TIP30A	0.60
2N2148	1-65	2N3771	1.60	40601	0.70	BC137	0-14	BCY42	0.60	BFX30	0 - 38	MJ490	1-05	TIP30C	0.85
2N2160	1.10	2N3772	1.70	40602 40603	0.50	BC140	0.60	BCY58	0.55	BFX84	0 - 38	MJ491	1.55	TIP31A	0.62
2N2218A	0 - 47	2N3773	2.65	40604	0.60	BC141	0.65	BCY59	0 - 32	BFX85	0-41	MJ2955	1-00	TIP31C	0.85
2N2219	0.42	2N3789	2.60	40636	1 - 15	BC142 BC143	0 - 30	BCY70	0 · 25	BFX87	0.35	MJE340	0.58	TIP32A	0.75
2N2219A	0.52	2N3790	2.75	40673	0.73		0.10	BCY71	0-26	BFX88	0.32	MJE2955	1.25	TIP32C	1.00
2N2220	0.35	2N3791	2.75	AC126	0.37	BC147 BC148	0.10	BCY72	0-24	BFX89	0.95	MJE3055	0.75	TIP33A	1-00
2N2221	0.22	2N3792	2-90	AC127	0.44	BC149	0.13	BD115 BD116	1 - 20	BFY50	0.30	MJE370	0.68	TIP33C	1 - 45
2N2221A	0.26	2N3794	0.26	AC128	0-37	BC153	0.27	BD121	1.20	BFY51	0 - 38	MJE371	0.81	TIP34A	1 - 50
2N2222	0 - 25	2N3819	0-26	AC151V	0.35	BC154	0.27	BD121	2.00	BFY52	0 - 36	MJE520	0.65	TIP34C	1-70
2N2222A	0 - 25	2N3820	0-29	AC152V	0.50	BC157	0.12	BD124	2.00	BFY53	0 - 34	MJE521	0.75	TIP35A	1 - 50
2N2368	0 - 17	2N3823	0.81	AC153	0.40	BC158	0-11	BD131	0.51	BFY90	1 - 27	MP8111	0.35	TIP36A	3.35
2N2369	0 - 25	2N3904	0-21	AC153K	0.42	BC160	0.78	BD132	0.54	BRY39	0.50	MP8112	0 - 40	TIP41A	0-70
2N2369A	0 - 21	2N3906	0.22	AC154	0-45	BC167B	0.12	BD135	0-34	BSX20 BSX21	0 - 31	MP8113	0 - 45	TIP41C	1.00
2N2646	0-55	2N4036	0.67	AC176	0.40	BC168B	0.12	BD136	0-36	BU105	3.05	MPF102	0.30	TIP42A	0.90
2N2647	1.10	2N4037	0.55	AC176K	0 - 45	BC168C	0.12	BD137	0-36	BU205	2 . 40	MPSA05 MPSA06	0.20	TIP42C	1.80
2N2904	0 - 36	2N4058	0.20	AC187K	0.40	BC169B	0.12	BD138	0.39	C106D	0.65		0.20	TIP2955	1.00
2N2904A	0 - 37	2N4059	0.15	AC188K	0.45	BC169C	0.12	BD139	0-42	CA3020A	1.80	MPSA12 MPSA55	0.20	TIP3055	0.50
2N2905	0.37	2N4060	0.20	AC187	0.45	BC178A	0-16	BD140	0 - 46	CA3028A	0.85	MPSA56	0.20	TIS43 ZTX300	0 - 30
2N2905A	0.35	2N4061	0 - 17	AC188 }	0-42	BC171	0-14	BD529	0.35	CA3035	0.80	MPSU05	0.40		
2N2906	0.28	2N4062	0-18	AD142	0.65	BC172	0-12	BD530	0.38	CA3046	0.73	MPSU06	0.40	ZTX301 ZTX302	0.15
2N2906A	0 - 25	2N4126	0-17	AD143	0.75	BC177	0 - 19	BDY20	1.13	CA3048	2.15	MPSU55	0.45	ZTX500	0-20
2N2907	0.21	2N4289	0.30	AD149	0.74	BC178	0.18	BF115	0.38	CA3052	1-62	MPSU56	0.45	ZTX501	0.15
2N2907A	0.22	2N4919	0.85	AD150	1 - 20	BC179	0.21	BF117	0.70	CA3080A	1 - 10	NE555V	0.48	ZTX502	0.18
2N2924	0 - 15	2N4920	0.90	AD161	0.75	BC182	0-11	BF121	0-55	CA3089E	2.00	NE556	1-30	ZTX530	0.23
2N2925	0-17	2N4921	0.60	AD162	0-75	BC182L	0-14	BF123	0.55	CA3090Q	4-25	NE5600	4-48	ZTX531	0.22
	_		_		_				_						

NEW RANGE	TOOLS—HIGH	QUALITY
MINIATURE	ELECTRONIC	PLIERS
NSULATED H	ANDLES	

Round nose box Joint 4in	
long Diagonal cutters box joint	£2·50
4in long	22-80
Flat nose box joint 4in long Snipe nose box joint 4in long	£2 · 40
Desoldering tool	25-00

P.C. MARKER PEN DALO 33PC. 87p. ZENER DIODES 400MW 11p, 1W 17p, 2-5W 35n IC SOCKETS 8 DIL 14p, 14 DIL 15p, 16 DIL

RESISTORS ‡W 2p (100 per value £1·30); ‡W 3p (100 per value £2·00) SCORPIO CAR IGNITION KIT £12·95.

JUMBO 7 SEGMENT DISPLAYS E2. DL 707 £1-75. MINITRON £1-50.

LEDs Red, green and yellow, 0-2in dla. 24p.

SEE MARSHALL'S FOR CMOS

CD4000	0.20	CD4018			0.83
CD4001	0 - 20	CD4019	0.57	CD4043	0.91
CD4002		CD4020	1 - 12	CD4044	0-85
CD4006		CD4021	1.01	CD4045	1 - 30
CD4007	0 - 20	CD4022	0.97	CD4046	1-20
CD4008	0.97	CD4023	0 - 20	CD4047	
CD4009	0.57	CD4024	0.79	CD4049	
CD4010	0.57	CD4025	0 - 20		0.54
CD4011	0.20	CD4027		CD4510	
CD4012	0.20		0.91		
CD4013	0.59			CD4511	
CD4013		CD4029		CD4516	1 - 54
	1.01	CD4030	0.57	CD4518	1 - 38
	1.01	CD4031	2 - 26	CD4520	1 - 30
CD4016	0 - 56	CD4037	0.97	CD4553	4.07
CD4017	1.01	CD4041	0.83	004000	4.01

Veroboard

101000	7414			
	Copper		Plain	
	0-1	0 - 15	0.1	0.15
2.5 × 34in	36p	29p	22p	17p
2.5 x 5in	44p	40p		19p
34 × 34 in	44p	40p	_	-
34 × 5in	49p	54p	32p	32p
3} × 17in	£1-73	21-44	21-00	£1-92
PINS Y 36	30n	30 m		

× 200 £1·16 £1·16 Trade and Retail Supplied

				011		SN74		SN7493	0-43	SN74145	0.74		1-06
SN7400 SN7401 SN7402 SN7403 SN7404 SN7405 SN7406 SN7407 SN7408 SN7409	0·16 0·16 0·16 0·16 0·18 0·18 0·51 0·18 0·18	SN7410 SN7412 SN7413 SN7416 SN7417 SN7420 SN7423 SN7423 SN7425 SN7427 SN7430	0·16 0·25 0·40 0·43 0·43 0·16 0·26 0·27 0·27 0·16	SN7432 SN7437 SN7438 SN7440 SN7441 SN7442 SN7445 SN7446 SN7447	0·27 SN7448 0·35 SN7450 0·35 SN7451 0·16 SN7454 0·55 SN7460 0·94 SN7470 0·86 SN7472 0·81 SN7473	0.85 SN74 0.16 SN74 0.16 SN74 0.16 SN74 0.16 SN74 0.16 SN74 0.32 SN74 0.32 SN74 0.30 SN74	76 0.36 80 0.45 81 1.10 82 0.67 83 0.92 84 0.85 85 1.25 86 0.29 90 0.43 91 0.68	SN7494 SN7495 SN7496 SN74100 SN74107 SN74118 SN74119 SN74121 SN74122 SN74123	0·74 0·59 0·78 1·15 0·30 0·90 1·80 0·34	SN74150 SN74151 SN74153 SN74154 SN74155 SN74157 SN74160 SN74161 SN74162	1.20 0.77 0.73 1.29 1.20 0.68 1.20 1.20 1.20	SN74175 SN74176 SN74180 SN74181 SN74190	1-06 0-94 0-86 1-23 2-58 1-33 1-13 1-13 1-13 1-81 1-81
					5% DISCO	JUNI FU)R 100	MIX		CAITAGE	0.02	SN74100	2.04

Potentiometers

Linear or Log	Single	Double
Rotary Pots	25p	75p
Rotary Switched Sliders	55p 45p	75p

Full range of capacitors stocked. See catalogue for details

Presets-Horizontal or Vertical 0.3W 8p

DIN PLUGS— 14p DIN CHASSIS SOCKETS—10p 3-pin, 4-pin, 5-pin 180°, 5-pin 240°, 6-pin Spkr., 7-pin

LINE SOCKETS-14p each 3 pln, 5 pln 180° and spkr.

PHONO PLUGS (screw top)
Red, white, black, green or yellow 10p LINE PLUGS (same colour) 10p PHONO CHASSIS, sockets single 7p, double 10p, 3-way 12p, 6-way 25p, 8-way 35p

JACK PLUGS AND SOCKETS in mono plastic plug 15p in mono chrome plug 22p in chrome line socket 15p #in plastic switch socket 18p #in plastic switch socket 18p #in stereo plastic plug 20p #in stereo chrome plug 30p #in stereo plastic line socket 20p #in stereo chrome line socket 35p in stereo plastic switched socket 25p 3-5mm plug 10p; 3-5mm socket 10p; 3-5mm line socket 10p; 2-5mm plug 10p; 2-5mm socket 10p

SN7474 0-30 SN7492 0-43 SN74141 0-72 SN74167 3-70

ALL PRODUCTS FULLY GUARANTEED TO MANUFACTURERS SPECIFICATIONS

SEND FOR OUR NEW 180 PAGE CATALOGUE—CRAMMED WITH NEW PRODUCTS, TECHNICAL INFORMATION AND ALL BACKED BY THE USUAL SUPERLATIVE MARSHALL'S SERVICE—FOR ONLY 40P POST-PAID OR 30p TO PERSONAL CALLERS. PLEASE ADD VAT TO YOUR ORDER. POSTAGE AND PACKING 30p.

INVERTORS



240v-50Hz from your 12v car battery

•

300 watt (24v)-£26 · 45 25 watt-£4 - 75 40 watt-£8 · 27 75 watt-£12 · 03 400 watt (12v)-E39 · 05 75 watt—£12-03 500 watt (24v)—£48-18 150 watt—£21-27 1kW (50v)—£127-00 300 watt (12v)—£33-03 1-5kW (110v)—£140-80 All above invertors are in kit form but may be purchased built up in metal case & ready for use. Price list sent on receipt of s.a.e Prices include post & packing.

P.W. AUTOMATIC EMERGENCY SUPPLY 240v-50Hz-150 watt invertor with built in battery charger. In event of power failure switches over automatically from battery charging to invertor operation. Cct. as appeared in Dec. 72 P.W. Complete kit of parts (excluding meter) £24-50 + £1-70p. & p.

£5.80 + 52p p. & p. TRANSFORMERS & COILS

Both high volume & small order capacity Special offer. Miniature mains transformer 6-0-6v-6V.A.--85p plus 10p p. & p

TRADE & EXPORT ENQUIRIES WELCOMED

P.E. ORION STEREO **AMPLIFIER**

...............



20 + 20 Watts r.m.s. into 8 ohm load. Distortion less than 0.01% 100Hz-10kHz. Frequency response ± 1dB 20 Hz to 20 kHz. Hum level virtually nil with volume full on.

This is a power amplifier of superb quality incorporating the very latest design features. Professional hi-fi enthusiasts have classed it as fantastic and real value for money. The CCT incorporates a low flux transformer and inputs for disc. tape, tuner, etc.

Complete kit of parts including slim line bookend case, silk screened front banel & knobs. £47.30 incl. VAT & p. & p.

The bookend case, I.C.s & semiconductors, P.C. board, Transformer, etc. may be purchased separately if desired. Send S.A.E. for further information

INSTRUMENT CASES

Bookend Amplifier and attractive styled Instrument Cases available. Send S. and A. envelope for Price

ASTRO IGNIT



ASTRO IGNITION SYSTEM

Complete kit of parts for this proven and tested system £10.45 incl. VAT. Ready built with only two connections to alter £13.75 incl. VAT. Thousands have used this system both home and abroad. Consider these advantages more power, faster acceleration, fuel economy, excellent cold starting. smoother running, no contact breaker burning. Also because of the high energy spark, the fuel mixture can be made weaker giving further economy and fewer plug problems. Fitting time when built 5 minutes approx. Please state whether positive or negative earth. Trade and export enquiries welcomed.

ASTRO ELECTRONICS Spring Bank Road, West Park Chesterfield.

PRECISION PETITE

119a HIGH STREET, TEDDINGTON, MIDDX.

TEL. 01-977 0878

Now with the

NEW Mk. II

10,000 r.p.m., 120 cmg.

"MORE POWER-MORE TORQUE"

12v.-14v. DC


DRILL ONLY £8.00 (P.P. 35p)

STAND £4.00

(P.P. 35p) Including VAT

(Together 50p P.P.)

S.A.E. for illustrated leaflet and order form





MA1002F Alarm 12 Hour or

MA1002H Alarm 24 Hour With transformer and Vero case

£12.50

inclusive.

Only switches and earpiece for tone alarm required to make a four digit alarm clock.

68 Ebberns Road. Hemel Hempstead, Herts HP3 9QRA

VAT: All prices exclude VAT (8%) P/P: 15p

TEL: 0442 62757

PATENTS BEVIEW...

COLLARED

A dog collar which emits a signal when the dog has been away from the owner for greater than a preset length of time, and is thus regarded as being lost, is described in a patent (BP 1 418 680) taken out by Herbert, Enid and Mary Corbin together with Mary, Nicholas.

The circuit, built in a small box mounted on the collar (Fig. 1), includes a field effect transistor with source and drain electrodes connected, via R2, across the supply and the gate connected to VR1 and S1b. The drain is also connected to a Darlington pair, TR2 and 3, which switches the multivibrator, TR4 and 5, and causes the lamp LP1 to flash. The timing of the multivibrator is determined by C2 and R5.

Before the start of a dog walk the owner closes S2 and S1 to charge C7. The gate and source electrodes of TR1 settle at the same potential, the Darlington conducts and power is supplied to the multivibrator and LP1 flashes on and off.

As the walk commences S1 is switched back to the position in Fig. 1 and C1 begins to discharge, applying a voltage between the f.e.t. gate and source causing it to cease conduction and LP1 to be extinguished. After a predetermined time, set by VR1, the

capacitor C1 has discharged to such a value that the voltage across the gate and source of TR1 is reduced sufficiently to allow conduction to commence again. TR2 and 3 again become conductive and LP1 begins to flash.

The lamp will generally be arranged behind a translucent panel carrying the legend "I am Lost" or similar wording.

VOICE BOX

There have recently been granted several patents for gadgetry to help would be singers join in with a record in their own homes. In BP 1.427 607, the Sony Corporation, of Tokyo, Japan, patents a sophisticated system of artificially improving the quality of the amateur singer's voice, to make it resemble the sound of a voice recorded in a professional studio.

As shown in Fig. 1, the stereo record player feeds left and right signals through a conventional audio train to left and right loudspeakers. The singer "sings along" into the microphone, Mic. 1, and the signal is amplified and fed direct into a mixer to blend with the left-hand channel sound. But the signal is also fed to an "effects circuit, which adds delay and vibrato to the voice before blending it in the right channel mixer.

MIXER MIXER MIXER MIXER MIXER MIXER MIXER

BP 1 427 607

Fig. 1.

The effects circuit includes variable delay, in which the microphone signal is delayed and frequency modulated. This is achieved by using a bucketbrigade device (BBD) in which a series of f.e.t.s are provided with capacitors connected between their source and gate electrodes.

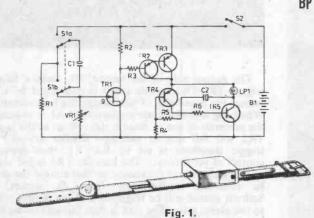
The gate electrodes of the oddnumbered f.e.t.s are connected to a first clock pulse input terminal, and the gate electrodes of the even numbered f.e.t.s are connected to a second clock pulse input terminal. The clock oscillator produces first and second clock pulses which are shifted in phase by 180° relative to each other and applied to the terminals.

The resultant alternate switching of the f.e.t.s causes the charge stored in the first capacitor to be shifted through the capacitor chain. As a result, delayed signals are delivered at the output terminal. The order of delay time envisaged is a few tens of milliseconds, this time being made variable by making the oscillator an astable multivibrator.

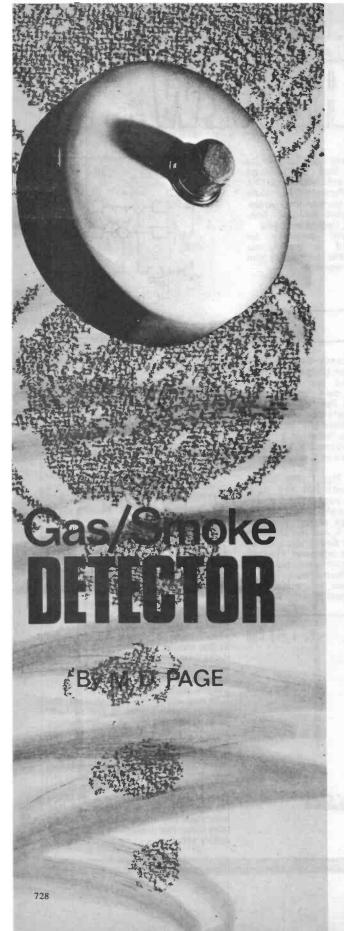
In one alternative embodiment, the delayed voice signal is fed to both stereo channels. A further interesting suggestion is a matrix differencing circuit used to eliminate the centrefront (in-phase, equal amplitude) content of the professionally recorded stereo pair and permit its replacement by the injected delay signal.

Most professional recordings place the lead singer centre-front, so this technique enables the amateur singer to replace the professional at sound centre stage.

BP 1 418 680



Copies of Patents can be obtained from the Patent Office Sales, St. Mary Cray, Orpington, Kent - Price 75p each




His unit is designed to monitor the level of gas or smoke concentration in an enclosed space, and to operate an external warning device (e.g. lamp or syren) when a predetermined threshold is exceeded. The sensing device is a thermal gas sensor, whose operation was described in detail in Practical Electronics, September 1973 (back copies are not available). Briefly, it consists of two electrodes encapsulated in a bead of doped semiconductor material, one of the electrodes acting as a heater. In the presence of oxygen, a high resistance of some 10-50kΩ exists between the electrodes. In contact with a deoxidising gas or vapour, ionic action increases the number of free electrons in the material, and the interelectrode resistance falls to about $1k\Omega$. A flash-proof wire mesh shield surrounds the device, also helping to reduce the cooling effects of draughts.

The particular sensor used in this design is the TG\$105 made by Figaro Engineering. This was chosen for its fast warm-up time of 1½ minutes, fast response and fast decontamination. It does not respond to steam or dust. Connections are by four pins which are arranged so that the sensor may be mounted in a B7G valve base.

CIRCUIT DESCRIPTION

The thermal gas sensor requires a heater supply of I volt at 600mA which is supplied by a high efficiency sine-wave inverter TR1/T1 (see Fig. 1). Transistor TR1 and C1 have to withstand a voltage several times that of the supply line due to the inductive effects of transformer T1. Therefore C1 should be a good quality, high voltage capacitor, and TR1 the quoted specially chosen high voltage device, though these are less critical for the 12V version. Base bias for TR1 is provided by R1, R2 and decoupled by C2.



The output side of the sensor, X1, feeds a Schmitt trigger TR2/TR3, whose input is decoupled by C3 to reduce the possibility of false triggering by noise spikes. When the interelectrode resistance of X1 is reduced in the presence of gas or smoke, the voltage at the base of TR2 will fall due to potential divider action. The trigger threshold is set by R4/VR1, thus providing control of sensitivity. The bias for TR2 is fed via the output electrode of the sensor, so that should the sensor be removed inadvertently from its socket, the Schmitt circuit will be triggered and the output will go to the alarm state. The unit is thus fail-safe under these conditions, though TR1 may be damaged as a result of the oscillator output being unloaded.

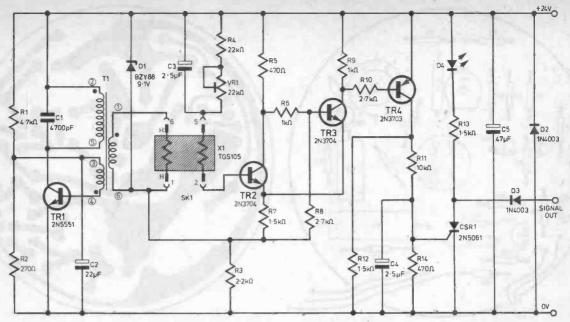
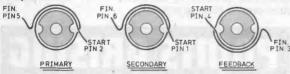


Fig. 1. Circuit diagram for the Gas/Smoke detector.

See components list for changes in 12V version

The output of the Schmitt trigger is taken to TR4 which acts as a driver stage for a miniature thyristor CSR1. The network R11, R14, C4 is for decoupling. When fired, CSR1 completes the circuit to the 0V rail for the external load (which will normally be a relay) and also for the local l.e.d. indicator, D4 with its associated dropping resistor R13. The l.e.d. is included so that when several units are used in an installation, the particular unit which has triggered may be identified. The diode D3 is to isolate the output when units are paralleled.



WINDING	24V	12 V	GAUGE		S
PRI	25 ¹ / ₂ T	11 ¹ / ₂ T	30 SWG	FIN. START	PR
SEC.	11/2 T	1 ¹ / ₂ T	26 SWG	SIARI	
F.B.	11/2 T	1 ¹ / ₂ T	30 SWG.	FIN.	START

Fig. 2. Winding details for T1

The supply lines are decoupled by C5, and the circuit protected from damage due to supply polarity reversal by D2. The Schmitt trigger is provided with its own stabilised nine volt supply by D1 and R3, again to provide immunity to supply line fluctuations.

COMPONENTS

As mentioned above, several of the components around the sine-wave inverter are rather critical, and the types specified in the components list should be adhered to. Winding details for T1 are given in Fig. 2 and the associated table. The printed board layout is shown in Fig. 3.

COMPONENTS . . .

Res	104	

†R1	4.7kΩ	R5	470 Ω	R9	1kΩ	R13	1.5kΩ	
†R2	270Ω	R6	1kΩ	R10	2.7kΩ	R14	470Ω	
†R3	2.2kΩ	R7	1.5kΩ	R11	10kΩ			
R4	22kΩ	R8	2.7kΩ	R12	1.5k Ω			
All	resistor	s 5%	‡W					

All resistors 5% 4W

†For 12V version, R1 1.5k Ω , R2 120 Ω , R3 330 Ω

Potentiometer

VR1 . 22kΩ miniature horizontal preset

Capacitors

C1 4,700pF 100V d.c. ceramic C2 22μF 10V elect. C3, C4 2.5μF 16V elect. (2 off)

C5, C4 2-5µF 16V elect. (2 61)

Semiconductors

*TR1 2N5551 (Motorola) or ZTX341/342

(Ferranti) TR2. TR3 ' 2N3704 (2 off)

TR4 2N3703 D1 BZX83 or BZY88 9.1V Zener

D1 BZX83 or BZY88 9-D2, D3 1N4003 (2 off) D4 Min I.e.d. ($\frac{1}{6}$ in) CSR1 2N5061

Inductor

T1 Pot core transformer using Siemens components:

Coil former, 2-section Polyacetal GV B65542-A0000-H002

Pot core, 14 × 8 Siemens Matl. N28 B65541-K025-A028

P.C.B. mounting assembly (6-pin) B65545-A0010-X000

For winding details see Fig. 2

Miscellaneous

*X1 Sensor, Figaro TGS105

SK1 B7G valveholder (pins 3, 4 and 7 removed)

P.C.B. and housing.

* These items are available from P.H. Electronics Ltd., Sandwich Industrial Estate, Sandwich, Kent.

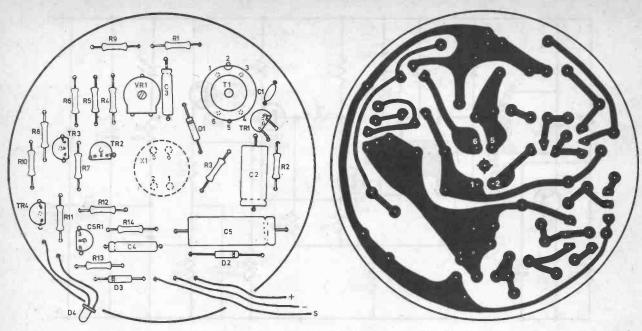


Fig. 3. Component layout and printed circuit board master

APPLICATIONS

The unit has only three external connections and thus lends itself to an installation using standard three-core mains lead for the wiring. Many units can be wired in parallel. The thyristor specified has a maximum rating of 800mA, and is capable of driving a low power 24V or 12V lamp, or a relay to control higher powered or mains voltage equipment. Care should be taken not to short the output lead to the positive supply rail as this will result in a blown thyristor.

Intending constructors should note that the 24V version has proved to be more reliable in operation,

and is to be preferred where a choice of supplies is available. The total quiescent current consumption is only 45mA on 24V and 90mA on 12V. A cable size of 16/0.2mm (14/0.0076in) should be adequate for runs up to 30m (100ft) on 24V or half this distance on 12V. For reliable operation, the power supply voltage should be maintained within $\pm 10\%$ of the nominal value.

The unit will find uses in the home, boat or caravan as a fire alarm, gas detector, and also as a carbon monoxide detector in the boiler house of oil or gas fired central heating systems.



Copper side of board showing mounting of the B7G (SK1) valveholder base

POINTS ARISING

SHOOT (April 1976)

Several readers have reported that their game produces a circulating chain of illuminated l.e.d.s, instead of the pattern described in the article. This would appear to be due to the track break under the top end of R14 (Fig. 2, p. 320) having been missed, so applying a permanent +5.5V to pin 8 of IC3 and thus to one input of IC4a.

DIGITAL FREQUENCY METER (May 1976)

In the circuit diagram on page 378, the pin connections for IC1 pins 1 and 14 should be transposed (i.e. pin 14 should be connected to GND line).

P.E. DIGI-PROBE (April 1976)

In Fig. 7, page 292, the component below R3 should be annotated D1. Also, diode D3 anode should be connected to the junction of R3 and D2 (i.e. strip above)

nected to the junction of R3 and D2 (i.e. strip above). There should be a link from IC2/P11 to IC3/P3. The link from pin 7 to 8 of IC3 should be moved at the right-hand end to allow a break between IC3/P8 and C1 negative (and IC3/P7 via above link).

There should be a link from the negative end of C1 to TR3 emitter

CITIZENS' BAND...



The Pros and Cons By P. HAWKER

A NYONE who has crossed the Atlantic recently can confirm the tremendous upsurge in the use being made of the 27MHz Citizens' Band two-way radio in the United States and the corresponding "General Radio Service" in Canada. Or again, in some countries in Europe, including the Federal German Republic, CB operation Is legally established; in others it is, in effect, tolerated.

It would be contrary to our curious Wireless Telegraphy Acts for me to describe what anyone in the U.K. can hear on 27MHz whenever "Sporadic E" conditions prevail, since none of those many, many stations are either "authorised broadcasting stations for general reception" or "Ilcensed

amateur stations"

Six million U.S. citizens—including innumerable long-distance lorry drivers and ordinary motorists—have two-way radios in their vehicles as an interactive traffic information service; others have "base" units in their homes or offices to talk to the drivers or to one another. Countless others use compact two-way hand-held transceivers which, if the output power is less than 100mW, do not even require registering.

New Language

A whole new communications industry has been created; a new colourful jargon of CB slang has emerged and one finds, among many other publications for the CBers, "slanguage" dictionaries running into hundreds of pages. The radio shops, department stores, discount houses and auto-suppliers feature CB equipment under the brand names of Regency, Lafayette, Johnson, Panasonic, Sony, Craig, Pace, Radio Shack, Hallicrafters, Cobra, etc. Many equipments are for single-sideband (s.s.b.) operation with synthesiser systems for channel switching, fully as modern in concept and design as current professional and amateur radio equipment, often costing several hundred dollars.

Some of the equipment is made in the United States where even television factories are being converted for CB production; much of it comes from Japan. Amateur radio enthusiasts complain of the shortage of crystals and components diverted to CB; a new outlet for technicians—servicing CB radio—is blossoming. CB pop songs have made the hit parade. Everyone seems to want a CB radio; some of them are even prepared to acquire a licence to operate!

Is it all a transient craze that, like the yo-yo and the hula hoop, erupts across a nation for a few months or a few years, only to fade away? Or is the present popularity a genuine reflection of the pent-up demand for, and usefulness of, a low-cost (or relatively low-cost) communications facility of an inherently different nature to the orthodox "business radio" service and the long-established amateur radio service?

Then again there is the possibility that the frequencies assigned to CBers will become so congested that effective communications, even at short range, may become virtually impossible so that the whole system could collapse under its own

popularity.

There is no provision for authorised CB operation in the United Kingdom. Indeed, under Section 7 of the Wireless Telegraphy Act, 1968, the licensing authority (nowadays this is the Radio Regulatory Division of the Home Office) has specifically prohibited the import or manufacture of such equipment.

Until that Act was passed, CB equipment was widely offered for sale in the U.K. and possibly up to almost 100,000 small hand-held units, mostly from Japan, were sold. Many still exist, and recently such units seem to be reappearing in the shops; certainly they can be bought over the counter in many European countries. But few of the more elaborate base and vehicle s.s.b. units have been seen here.

How CB developed

Why has CB boomed in some countries while severely frowned upon and harassed in others? Should two-way radio communication be freely available to the ordinary citizen without formality?

To examine such questions it is necessary to go back almost 30 years to the beginnings of the "Citizens' Radio Service", inaugurated in the U.S.A. in 1947 to provide two-way radio for the private citizen in the conduct of his personal affairs or business activities. The FCC authorised this service to use frequencies from 460 to 470MHz, at powers up to 50W. At that time 460MHz was a virtually unexploited band, at least for such applications as land mobile communications.

There was no early rush to take advantage of this new service, and very few firms marketed suitable u.h.f. equipment. Indeed interest remained very slight, and firmly within the United States, until 1958 when a new Class D system was established, using frequencles around 27MHz (currently 23 channels between 26.965 and 27.255MHz).

This new Class D facility quickly registered an appeal to a type of user for which the service was not originally intended, the "hobby" enthusiast; many with a largely frustrated interest in radio communication but who, for various reasons, were not prepared to study for and sit the technical and Morse examinations needed to obtain an "amateur" licence. The CB regulations were intended to discourage hobby operation, by limiting the power to 5W, restricting the height of aerials, prohibiting inter-State operation.

CB Permit

But even with communication officially limited to around 15 miles, the CB permit seemed a far softer option than the amateur licence. Furthermore, as the American licensing authority (the Federal Communications Commission) quickly found out: it is one thing to try to tell the citizen what he should and should not do with his two-way radio; quite another matter to enforce such regulations.

It would have needed an army of inspectors, equipped with every type of surveillance equipment, to have traced the most flagrant offenders or to limit the amount of interference caused to television in urban centres.

At times of high sunspot activity 27MHz signals are effectively reflected by the F-layer of the ionosphere and bounce down at good strength hundreds and thousands of miles away. At many other times unpredictable "Sporadic E" conditions may allow communication over hundreds of miles.

Soon the number of CB permits had passed the quarter-million mark. From around 50,000 in 1959 to around a million in 1971-72. It was the energy crisis of late 1973 and the subsequent 55 m.p.h. speed limit n the U.S.A. that proved a further urning point: American long-distance truckers began using CB to help colleagues locate petrol supplies and to avoid speed traps.

Unofficial Service

In no time an unofficial traffic information service was attracting the attention of millions of motorists. Not all the lorry drivers bothered with the formality of a licence. In 1974 a check of 36,000 vehicles revealed that 7,000 were carrying CB equipment, more than half of them unlicensed and many exceeding the power regulations.

CBers and Radio Amateurs

The Class D Citizens' Band system fell foul of the American amateur radio movement from the outset. The 27MHz frequencies, although not internationally allocated to amateurs, had for some years been made available to them in a number of countries, including the United States. So they felt that CB had deprived them of valuable frequencies. Further, any transgressions by CBers (and there were many) were usually written up in the press as being due to "amateur" or "ham" operators, particularly when it was a matter of interference to television reception.

There was also undoubtedly a strong feeling that CBers had obtained their privileges without personal effort or training, whereas the amateur licence involves months of study. The amateurs soon noted that the so-called "5-watt" CB stations were often running at powers up to 1kW, using beam antennas and operating under virtually the same conditions as the amateurs.

It was also soon obvious that, following the introduction of Class D CB, the growth of amateur radio in the United States slowed down and for many years remained static. CB was clearly absorbing many hobby enthusiasts who might otherwise have persevered and obtained an amateur licence.

A further blow came in 1974 when the FCC proposed a new Class E CB service using frequencies in the 220MHz region that were part of an American amateur band. Again it

looked as though amateur radio would lose frequencies to CB, but strong opposition has apparently caused the FCC to think again, and Class E is at present on the shelf.

More recently the FCC has formally decreed that CB can legally be used "as a hobby or diversion", with interstate contacts and with Channel 11 designated as a national calling frequency.

Very few American amateurs can find a good word to say in favour of CB and the resentment still runs deep, despite recent attempts to patch up the quarrel.

The International Scene

The international situation of CB was equally fraught with problems. Almost all countries throughout the world are members of the International Telecommunications Union, ITU (an agency of the United Nations), and have agreed that in assigning radio frequencies they will be bound by the "Radio Regulations"—a very formidable treaty document that carefully assigns radio frequencies to specific uses and defines the various services that may use them.

The amateur service is formally defined as "a service of self-training, intercommunication and technical investigations carried on by amateurs, that is, by duly authorised persons interested in radio technique solely with a personal aim and without pecuniary interest".

But nowhere in the current Radio Regulations is there any mention of or any definition of anything resembling a Citizens' Radio Service. What has become numerically the largest of all radio-communication services is entirely ignored, both in the Atlantic City (1947) and the Geneva (1959) Radio Regulations.

If it does not exist officially how can it be assigned any frequencies? The answer is to be found in footnotes to the ITU frequency table. Certain spot frequencies, with an agreed tolerance, have been assigned to "industrial, scientific and medical" (i.s.m.) purposes, including 27,120kHz±0.6%. The Radio Regulations make no attempt to define precisely what it meant by i.s.m. equipment—a low-priority communications service can presumably be regarded as an industrial use of the

Then again, there is nothing to prevent any country from allocating any frequency for any purpose it chooses if this is deemed incapable of causing interference to the services of other countries. For example, FCC could, within the terms of the Radio Regulations, allocate 220MHz to CB, but would have to ensure either that no such stations were located within range of the Canadian border or alternatively to secure the agreement of the Canadians to this variation of the ITU allocations.

The FCC are now proposing to shift the very low power hand-held transceivers to the frequency band 49-82 to 49-90MHz. It could equally decide to put CB around 40-68MHz, another of the i.s.m. spot frequencies.

There is thus still a lot of power invested in national administrations to set up CB should they wish to do so, even when bound by the Radio Regulations that appear not to recognise such a service.

CB and the U.K.

So why no CB in the U.K.? The standard reply is that the 27MHz i.s.m. allocation is already in use for radio-paging and by many thousands of radio-control modellers—and that both these services would be seriously jeopardised by CB operation. If anyone attempted to shift CB operation into the amateur 28MHz band it would not only incur the wrath of radio amateurs throughout the world but under Radio Regulations the licensing authority would be obliged to ensure that no harmful interference could be caused to amateurs in any country outside the U.K.—a virtual impossibility with "Sporadic E" and F-layer propagation.

But it would be naive, as the American experience shows, for the Home Office to claim that no frequencies could possibly be found for CB or even for radio-controlled garage door openers. For example, large blocks of frequencies in the U.K. were reserved for military communications at a time when channel-widths were much wider than are now necessary, and when British military commitments were very different from today.

But the will would have to be there. And everything in the history of radio in the U.K. shows the reluctance of the licensing authorities, whether the Post Office or the Home Office, to extend the use of radio by the public unless gradually worn down by external pressures.

In the early 1920s they hesitated long before allowing the man-in-the-street to have "oscillating detector" receivers and delayed the start of broadcasting. In 1925 they attempted to stifle all communication overseas by radio amateurs...the list is a long one.

The Home Office is of course well aware that even low-power CB transmitters can be used for odd purposes or may cause an embarrassing amount of interference. The escape of the Russian doubleagent, George Blake, from prison was facilitated by the use of illegal CB equipment. The Baker Street bank robbers of September 1971 used CB radio to their look-out man, unaware that their messages were being intercepted. Some of the smaller CB units can be used as radio "buds".

Amateur Opposition

The Radio Society of Great Britain as the body representing British radio amateurs, goes along with the Home Office in opposing the extension of CB to the U.K. saying: "No support can be given to the establishment of a communications band in this part of the spectrum. Reports of CB activities in the U.S.A. show gross violations of the regulations, leading in some cases to heavy fines and prison sentences. The Society has no desire to see the spread of these practices to the U.K.

The author, holder of an amateur licence for 40 years, finds it difficult to support fully this view, though recognising that amateurs have very real reasons to fear and resent some aspects of CB operation. It is easy to imagine how those with a Class B amateur licence, who have had to pass the Radio Amateurs' Examination to use frequencies above 144MHz, would resent the issue of lower-frequency CB licences on request. There is plenty of evidence that licences that are obtained without personal effort are but little respected by the hobbyist.

Friendly Service

Yet the American Radio Relay League, the national society of American and Canadian amateurs, is currently striving to reduce tensions

between amateurs and CBers, pointing in glowing terms to some of the more socially useful aspects of CB operation and carefully distinguishing between the hobby users of CB (who the League feels should be encouraged to become amateurs) and those who simply want lowpriority communications.

Even the much-publicised "Smokey Bear" warnings of police speed traps are now often tolerated and made use of rather than opposed by the American law enforcement agencies. A Channel 9 emergency service "REACT"-exists in many areas and has been credited with useful services rendered to the public.

Sailing and power-boat enthusiasts often use CB equipment as a safety measure in circumstances where normal marine radio would be far too costly. Mountain rescue teams have made good use of CB radio.

Much of the argument for CB is philosophical. Two-way radio has been developed to the stage where it can be used by the public with only a small element of risk to others. Are we then right to deny such a service to the citizen on the grounds that it would inevitably be abused by a small minority? We do not try to deny the public access to the telephone service because a few people use it to make obscene calls.

If six million transmitters in the U.S. can be accommodated in only 23 channels and yet the public still find

it worthwhile acquiring more CB units, is there not an obligation on the U.K. licensing authorities to find some space for such a service?

The radio spectrum is a national resource but not one that is diminished by use. It is a wasting asset only if it is not well managed and fully utilised for the public good. We need to weigh the pros and cons carefully, not to argue from our prejudices.

Good Citizen

In brief, the Home Office Radio Regulatory Division should surely be encouraged to explore how modern two-way radio systems could be extended to the public domain for such purposes as traffic information and "companionship", and for the original concept of assisting the private citizen in the conduct of his personal affairs or business activities. On the other hand there is a strong argument for firmly channelling the hobbyist into amateur radio, where, he belongs, with its self-training and technical investigations, possibly by provision of temporary novice or beginner licences, but with a built-in incentive to progress to the standard

Short-range two-way radio has reached the stage where the public at large can benefit by the facilities it provides—is it not time that the U.K. licensing authorities recognise this?

NEWS BRIEFS

New VAT Leaflet

A VAT Leaflet No. 8/76/VLA, "Higher Rate of VAT: Electrical and Electronic Components" is due to be published at the end of August. This lists recent alterations of rate and changes of interpretation as they affect components. Traders not in receipt of regular VAT bulletins can obtain a copy from their local Customs and Excise

Fog Bound

HE Royal Aircraft Establishment is to research the vertical structure of fog using a new visual range monitoring equipment, MET-1, developed by Marconi Radar Systems Ltd.

Two MET-1 (Marconi Environmental Transmissometer Mk 1) equipments are to be supplied for use by RAE at Bedford and Cardington, for joint Civil Aviation Authority and Ministry of Defence experiments.

The system was developed by Marconi Radar Systems Ltd as a visual range measuring system for use on airfields, motorways, ships and in ports, industrial areas, tunnels and underpasses and in any situation where accurate measurement of visibility is required in the presence of fog. dust, rain, snow, smoke or other pollutants in the atmosphere.

Microprocessor Symposium

THE Society of Electronic and Radio Technicians is holding a residential symposium on microprocessors and their applications at Sussex University from 26-29 September 1976. Associated with the symposium is a competition for an application of MPUs by the home constructor which is simple, economic, original and useful

or entertaining. First prize is £150.

Details from the MPU Secretariat, SERT, 8-10 Charing

Cross Road, London, WC2H 0HP.

Lourses

HE Bury Radio Society will be running a RAE course in the 1976/77 session:

Enrol: Tuesday Aug 31 and Sept 7, time, 8.00 p.m. at the Mosses Youth and Community Centre, Cecil Street, Bury.

The Shelburne Radio Club are starting a new RAE course aimed at the December 1977 exams to allow time for practical experience.


Comm.: Monday Sept 6 at the Shelburne Radio Club, White Lion Street School, London, N.1.

A course for the RAE City & Guilds No. 765 giving tuition in theory, Morse and practical work is being run by the Walsall College of Technology.

Enrol: Wednesday September 8, time, 6.30 p.m. at the Walsall College of Technology, Walsall, WS1 1XN.

SONAX ELECTRONICS

We are advised that Sonax Electronics are now in liquidation and that all claims outstanding against this company are being handled by the Official Receiver at Atlantic House, Holborn Viaduct, London, EC1N 2HD.



INVESTMENT/ EXPANSION

Far too much is heard from the groaners about lack of investment in British industry. Investment, of course, is one of those things you can't have too much of but investment doesn't come out of thin air.

The tax-payer foots the bill, like it or not, for nationalised industries, at least for the unprofitable ones which means most. For private enterprise, new investment must come out of profits, which are hard to come by, or from investors who, these days, are more timid than they used to be having suffered from dividend restraint and then being taxed to the hilt on the dividends they get.

Far from grumbling about how little is invested I find it astonishing that, in all the circumstances,

there is so much.

Take Mullard, part of the Philips international group. The new clean room facility for the production of N-MOS memory circuits has cost £3 million as a first instalment. Only one third of it is in current use and by the time it is full up the grand total invested will be more like £6 million.

The Mullard semiconductor plant at Southampton is being turned into the main European manufacturing centre for MOS circuits. The products will be marketed as Signetics, the Californian based company which Philips acquired last year and the first product line is to be the Signetics 4k RAM.

The decision to build the new facility was taken, however, before the acquisition of Signetics, taken in fact at the very depth or nearly

so of the recession.

Ploughing in a steady £400,000 a year into new plant and machinery is Marconi Instruments. British Physical Laboratories (Racal Electronics Group) has just opened an extension to its factory at Radlett, part of a £100,000 expansion scheme. Racal Communications has also just moved receiver production to a larger factory—it needed more space.

Flushed with success from world-wide demand for EMI-Scanner X-ray equipment, EMI has had to find new premises for what is virtually a brand new business. The Medical Electronics Group has acquired a £2 million 40,000sq ft. office complex at Slough. By the end of the year some 200 staff will have moved in, increasing to 260 during 1977. The staff will be mainly administration and sales with some engineering support. Building the EMI-Scanner takes half a dozen manufacturing centres, all of which have needed investment in equipment and people.

This, in turn, has caused another spin-off in investment. SE Labs (EMI) Ltd. has increased turnover by £5 million in the past year, some of it coming from the supply of instrumentation to EMI's medical group. So SE Labs has had to expand, too, and has taken over the 40,000sq ft. factory at Frimley previously occupied by Shandon Southern Instruments, who themselves have moved on to Ash Vale.

SE Labs' Frimley plant is additional to SE's existing plants. It's a nice acquisition for SE Labs because they have taken over a number of skilled people already employed on the site who didn't want to move and will be recruiting another 150 people over the next year.

PLENTY OF ACTION

If you just look at worn-out industries, sure you won't see much movement. Look at electronics where there is a big future and there's still plenty of action.

Trade figures are looking better the while. ICL, once the slumbering giant of the computer industry, had a record six months to the end of March. Turnover up 23 per cent to £136 million, operating profit up 35 per cent to £10.5 million over the comparable period in 1975. STC, the British end of ITT, reports turnover up 15 per cent at £383 million with exports up 20 per cent from £57 million to £68 million. Net income, however, was down £4 million but, on the other hand, over £4 million extra was spent on R and D.

Order books are firm with some nice single contracts like a £1.25 million flight simulator from Redifon destined for Brazil, and a colour TV broadcast contract worth £5 million for EMI from Nigeria. Of course there is still anxiety and uncertainty in some quarters of the industry, particularly over the general economic situation, but there is still plenty of business to be had for those who are prepared to go and get it. But the consumer market is still in the doldrums. A rumour that the CTV licence fee is going up to £27 is discouraging buyers and has already nullified the hoped-for boost from the VAT reduction recently made.

COMMUNICATIONS

I was one of the crowd of 14,000 sweltering in the heatwave which coincided with the Communications '76 Conference and Exhibition at Brighton. Both the conference and the exhibition were a triumph for organiser Tony Davies. There were 160 companies and organisain the show and the conference attracted 659 delegates from 32 countries. The British Overseas Trade Board did a great job in organising a sponsored tour of British manufacturers for buyers from over 40 countries.

I hope to discuss some of the commercial implications of the communications business in future issues but here are a few statistics to be getting on with. Today's U.K. population of mobile two-way radios, excluding the military, is some 200,000 installations with an anticipated increase to 500,000 by

1985.

London's Post Office public radio paging system, due to open in a few weeks, will eventually cater for 100,000 users although only 20,000 are being allowed for in the first period of operation. A central solid state 100W transmitter is situated atop the Post Office Tower and a ring of at least nine supplementary transmitters will give coverage over the whole of the capital. A user can be paged from anywhere in the U.K. automatically through STD.

But these figures are small fry in comparison to those postulated for Citizens Band radio for the U.K., if it comes, and there is plenty of commercial pressure to make CB come (see special article elsewhere in this issue—Ed.). Expect an announcement shortly.

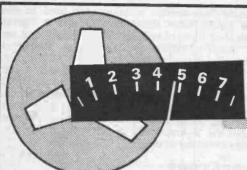
If we look to the United States for the pattern we find over six million CB licences already issued and the authorities now grappling with half a million licence applications a month. Scale down to the U.K. population size and we could have a 1.5 million CB radios in action in a few years. Chaos! But nice revenue for the Government and a bonanza for set manufacturers.

FFREE WITH NEXT MONTH'S ISSUE UNITED BENDING

WIRE B GAUGE


A useful workshop aid for the home constructor. Suitable for horizontally or vertically mounted components, with graduated spacing for 0.1 and 0.15 inch matrix layouts

PLUS THESE SOUND DESIGNS



DIGITAL PPM

This I.e.d. Peak Programme Meter possesses the same characteristics as the standard p.p.m. (attack and decay times, etc.), but uses two columns of 16 l.e.d.s for the display rather than the expensive stereo meter movements normally used. An added benefit of the system is that it allows a greater dynamic range to be displayed.



CINE/TAPE SYNCHRONISER

This circuit uses digital techniques to count and compare trains of pulses coming from the cine projector and the associated tape recorder, which may be either stereo or mono. The article describes how to use the resulting signals to control the speed of various types of projector motor in common use. Automatic starting of the projector is also provided

PRICE INCREASE—As from the October issue, the cover price of Practical Electronics will be 40p.


This increase is regretted, but rising production costs make this unavoidable

ELECTRONICS

PLEASE NOTE:

It is in your interest to place a firm order with your newsagent—in advance. Back numbers are not available, so make sure of your copy now!

OUR OCTOBER ISSUE WILL BE PUBLISHED ON FRIDAY, SEPTEMBER 10, 1976



DIGISCOPE

By R.W. Coles and B. Cullen PART 3

The lower deck of Digiscope is based on a piece of strip board identical to that used for the upper deck and it carries the circuitry which makes up the Reference Generator, Comparators, Row Decoder, Blanking Gates, Row Drivers, Trigger Generator, Trigger Latch and Sweep Generator.

You may remember from Part I that the output of the Y-Amplifier is "digitised" with the aid of a series of comparator circuits each connected to a unique reference voltage differing from its neighbours by about

800mV

REFERENCE GENERATOR

The reference voltages required by the Comparators are generated by the Reference Generator circuit which is made up of a series string of forward biased silicon diodes so that the basic reference increment is the V_t

of the diodes or about 800mV.

The choice of reference voltage increment is fundamental to the design of Digiscope since it sets the gain required of the Y-Amplifier and determines the d.c. trace shift error with time and temperature. Using Zener diodes in the Reference Generator could make each increment more precise and increase stability against temperature fluctuations but would require the use of larger voltage increments because Zener diodes start at about 3V and are not much good up to about 5V. Even using 3V devices the voltage required at the Y-Amplifier output would be excessive and difficult to achieve in practice without resort to expensive types of op-amps. Reducing the reference increment below 800mV would be possible if suitable, dependable, reference diodes were available although large reductions would not be possible anyway, because the d.c. drift at the output of the Y-Amplifier would cause a significant shift in trace position with time and temperature. A resistor chain could be used to set these reference increments but the supplies to the chain would have to be floating with respect to other Digiscope supplies because Y-shift is achieved by connecting an appropriate point on the reference chain to 0V via an eight way switch.

In practice the 800mV reference provided by forward biased diodes works very well and gives a cheap and easy to implement system with repeatable results.

Transistor base-emitter junctions are used as the reference diodes since these tend to give a tighter spread on their forward voltage characteristics, and are also in easier-to-handle packages. The Reference Generator circuit can be seen to the left of Fig. 3.1. R42 and R43 set the diode current to between 4 and 7mA depending on the setting of S3. C14 and C15 decouple any h.f. noise which could cause jitter at the Comparator outputs, and S3 is, of course, the Y-shift control. Using S3 to control the reference chain zero means that the Y-Amplifier can run without any d.c. offset and so is easier to design.

COMPARATORS

The Comparators are required to give a logic-type output indication of whether their common input is above or below their particular reference voltage. 741-type op-amps can be used as comparators by operating them "open-loop" so that a very small voltage difference at their inputs causes the output to switch to one or other of the supply rails, but this solution is not practical for Digiscope for two reasons. First, the output of a standard op-amp operated as a comparator is not compatible with TTL logic levels and so would require level shifting circuitry to achieve an interface with the Row-Decoder. Secondly, and perhaps more fundamentally, the Digiscope Comparators are required to switch very rapidly indeed from one state to another as the input signal passes their threshold, and standard op-amps are really too slow for this job, requiring times in the order of 1 microsecond to switch states. When you consider that an input signal of 1MHz will have completed one whole cycle during the 1 microsecond transition period you will be able to see why a purpose built comparator integrated circuit is necessary with switching times at least an order of magnitude faster.

Fortunately there is a cheap solution to the problem in the form of the 710 high speed voltage comparator which has been around for quite a while now, available in a variety of package styles. The 710 runs from plus 12V and minus 5V supplies and has an output with 1TL voltage levels. The response time is a mere 40 ns which guarantees a faithful display of high TTL voltage levels. The response time is a mere

As can be seen in Fig. 3.1, nine 710 devices are used in all, each with its non-inverting input connected to a unique reference voltage from the Reference Generator circuit. The Y-Amplifier output drives all the inverting inputs of the Comparators in parallel, so that the same signal voltage is applied to each. R41 and the backto-back Zeners form a limiter circuit to prevent the Y-Amplifier output swinging further than about plus and minus 6V from ground, this being necessary to comply with the data sheet ratings for the 710 input voltages during overload conditions, when the Y-Amplifier attenuator is set wrongly, for example.

ROW DECODER

The nine Comparator outputs drive the Row Decoder inputs, and the operation of these two circuit blocks together is best understood by referring to Fig. 3.2, which is a simplified block diagram. For the sake of this diagram, an instantaneous Y-Amplifier output

voltage of $5\frac{1}{2} \times V_{ref}$ is assumed, and the Y-shift control is set so that the lowest comparator reference is at 0V. Since the input is equivalent to $5\frac{1}{2}$. V_{ref} then the outputs of comparators 1, 2, 3, 4, 5 and 6 will switch to give a logic 1 out, and comparators 7, 8 and 9 will give a logic 0 out.

The Row Decoder consists of a series of EXCLUSIVE-OR gates whose purpose is to detect the transition point between Comparator outputs which are 1's and those which are 0's. The EXCLUSIVE-OR gates are of the TTL 7486 type, and unlike familiar NAND and NOR gates each 7486 gate gives a logic 1 output only when its two inputs are different, i.e. 10 or 01, and a logic 0 output when its inputs are the same, i.e. 00 or 11.

For any instantaneous value of input voltage, then, only one of the eight Row Decoder outputs will be a logic 1 and this output will light up a particular row on the l.e.d. matrix. Because only one column of the matrix is enabled by the Sweep Generator, however, only a single l.e.d. in the matrix can be on at any instant.

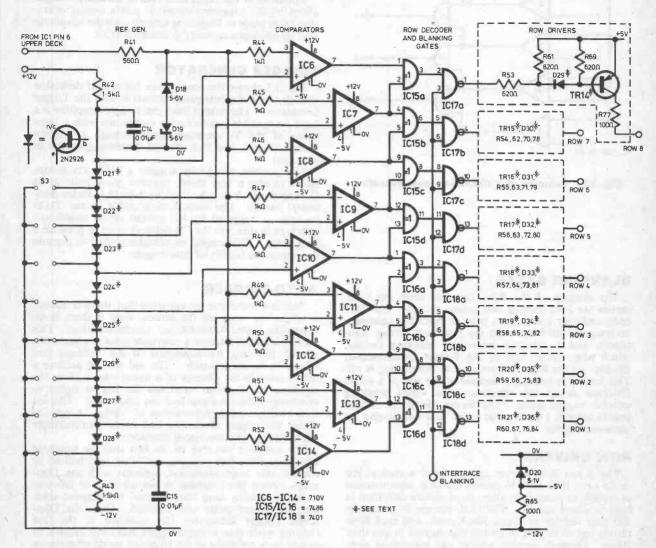


Fig. 3.1. Reference Generator, Comparators, Row Decoder, Blanking Gates, Row Drivers, Trigger Generator, Trigger Latch and Sweep Generator. The diode chain is made up of transistors as indicated

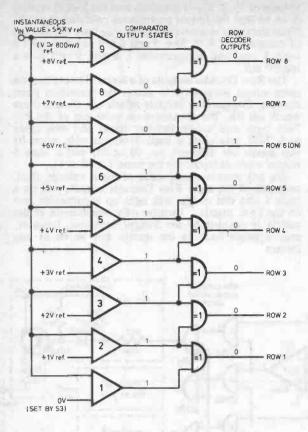


Fig. 3.2. Example of Y deflection logic operation

BLANKING GATES

The outputs of the Row Decoder drive the l.e.d. matrix via level shifting and gating circuits. The 7401 open collector NAND gates provide both the necessary inversion to interface with the pnp Row Driver transistors, and a common inter-trace blanking facility, which when driven low by the Trigger Latch output, disables all the Row Drivers so that the display is off. This facility is necessary because at the end of a single timebase sweep the timebase halts whilst awaiting another trigger pulse. The Sweep Generator would enable column 1 during this pause and would give an incorrect display.

ROW DRIVERS

The 8 pnp Row Driver circuits have a critical job to do since they have to switch the l.e.d. drive current as quickly as possible to allow good picture definition at high timebase speeds. The l.e.d. current is set by the 100 ohm resistor to about 30mA peak, and each Row Driver has to be able to switch this current in less than 100ns. General purpose silicon pnp transistors were used to achieve this performance in the prototype, but no doubt an improved performance could be achieved with a transistor optimised as a fast switch.

HORIZONTAL DEFLECTION

We have now followed the vertical deflection system from the Y-Amplifier to the Row Drivers, and now need to consider the remaining parts of the horizontal deflection system which follow the timebase system described last month. In a conventional oscilloscope, horizontal deflection is achieved by driving the X plates of the c.r.t. with a high voltage, linear, ramp wave-This has the effect of moving the spot across the tube face from left to right during the linear rising ramp period, and causing it to return rapidly to the left during the fly-back period.

Since Digiscope does not employ an electron beam to drive its display the word "deflection" is really a misnomer, and in fact no high voltage ramp is necessary, only a simple binary counter and decoder. The rising ramp is simulated by the binary counter starting from zero and incrementing on each clock pulse until the terminal count is reached, and the flyback occurs as the counter returns to zero on the next clock pulse.

Initiation of the ramp is of course normally brought about by the triggering circuitry, and a similar operation takes place in Digiscope though with the advantage that no analogue circuitry is involved at all.

TRIGGER GENERATOR

Fig. 3.3 shows the core of the horizontal deflection circuitry, and the best place to start is with the Trigger Generator. The output from the Trigger Amplifier is a logic compatible positive edge coincident with a transition of the Y-Amplifier signal through a selected threshold level, and in a selected direction (positive or negative).

This positive going edge triggers a 74123 TTL monostable to give a very short, negative going pulse at its Q output which can be used to initiate a single horizontal sweep. The second monostable in the 74123 package is triggered by the output of its neighbour, although in this case the CR network is set to produce a long pulse. This second monostable is used to provide the important facility of auto-trigger.

AUTO-TRIGGER

This is a technique for ensuring that there is always a bright-line trace on the screen, even if there is no triggering signal available for synchronisation. facility is useful because a reference trace is always displayed, allowing measurements of d.c. voltages and offsets to be made easily. The old way to achieve a bright trace in the absence of a signal was to allow the timebase to "free-run" and use the trigger signal to synchronise the timebase free-run frequency. This led to the exasperating phenomenon of "dodgy" triggering where the trigger sensitivity had to be painstakingly adjusted for each new signal waveform.

The problem was due to the fact that the timebase was basically a free running oscillator, and had to be coaxed into synchronisation, whereas with the Digiscope circuit the timebase is not allowed to free-run unless a suitably long time interval has elapsed since the last trigger pulse was received. Once the Digiscope Trigger Generator has switched to the free running mode then a single trigger pulse will cause it to switch back instantly to the triggered mode whereupon it will again wait for a period before reverting once more to the free-run mode if no further trigger pulses

are received.

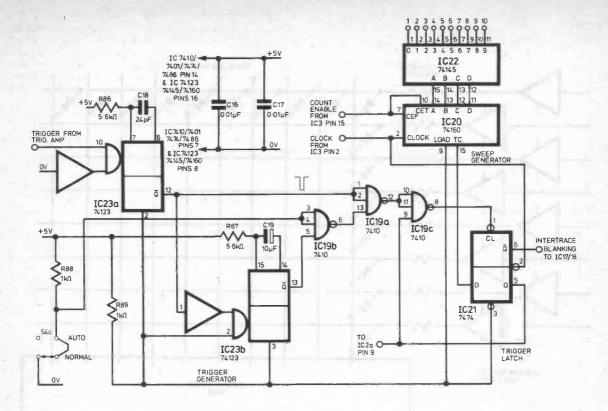


Fig. 3.3. Horizontal display circuitry

OPERATION

The length of period is set by the time constant of monostable IC23b, and the operation of this novel circuit can be followed with reference to Fig. 3.3.

When a normal input signal is present then each transition causes IC23a to be triggered to produce a single, narrow, negative-going output pulse which is presented to the input of IC19a and to IC23b. The time constant of IC23b is long, at about 40 milliseconds, so that an input frequency of greater than about 25Hz will cause this monostable to retrigger so that its Q output remains in the logic 0 state. The Q output is inverted by IC19b so that the second input to IC19a is a logic one and the trigger pulses from IC23a are allowed through to the Trigger Latch.

If the trigger pulses stop, or their frequency drops below about 25Hz then IC23a and IC23b are not triggered, although of course the Q output of IC23b cannot return immediately to a logic 1 because of its long time constant. When it does go to a logic 1 then the output of IC19a is forced to the logic 1 state, enabling IC19c and initiating another sweep by clearing the Trigger Latch. If no more trigger pulses are generated then IC19c remains enabled so that the Trigger Latch clears itself at the end of each sweep to give a virtual "freerunning" timebase.

The circuit will remain in this state until further trigger pulses are detected so that a continuous trace is produced on the screen even with d.c. input signals.

TRIGGER LATCH

The Trigger Latch is a D type flip-flop and is normally set by the terminal count output of the SN74160 at the end of a sweep and cleared via IC19c on the receipt of a trigger pulse. The outputs of the Trigger Latch control both the Timebase Oscillator and the Blanking Gates as previously described.

SWEEP GENERATOR

The Sweep Generator consists of a 74160 synchronous TTL decade counter and a 74145 four line to ten line decoder driver. The clocking of the Sweep Generator is performed by the Timebase Oscillator and is enabled by the output of the Timebase Dividers giving a range of clock periods from 100ns to 10s depending on the control settings. The four line b.c.d. output from the counter drives the decoder inputs to give ten unique outputs per sweep to drive the ten column inputs of the l.e.d. matrix, each output remaining on for one clock period only.

After nine clock pulses the terminal count goes high to prime the Trigger Latch, and on the tenth clock pulse the counter returns to a count of zero and the Timebase Oscillator is gated off by the Trigger Latch until another sweep is initiated by a trigger pulse.

The 74145 decoder has ten high sink-current outputs and is ideal for driving the heavy load represented by the l.e.d. matrix drive current.

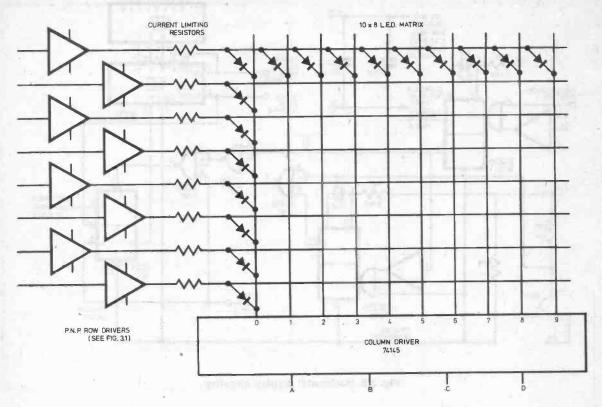



Fig. 3.4. Simplified display schematic

DISPLAY MATRIX

Fig. 3.4 is a simplified schematic of the l.e.d. display and its associated drives, and at this point it is possible to tie together the X and Y deflection systems to see



how the display operates. The essential thing to remember is that at any instant, only one l.e.d. in the matrix can be on, and the particular l.e.d. required is selected by the intersection of a valid row drive and column drive. The Row Drivers are driven asynchronously by the Y input signal, and the Column Drivers are driven synchronously by the Timebase Oscillator so that the combination of these two drives results in a graph of the input signal being plotted, relative to time, on the points of the display matrix.

LOWER DECK CONSTRUCTION

The construction of the lower deck circuits follows the same pattern as the upper deck, and, as before, the use of fine connecting wire and miniature components is absolutely essential. Terminal pins were used extensively on this board, in particular to allow the distribution of power supply voltages via tinned copper wire buses on the upper side of the board, as shown in Fig. 3.5.

The outputs from the Reference Generator diodes are also terminated on pins, as are the main supply voltage inputs from the power pack. The minus 5V for the 710 comparator circuits is derived from the minus 12V rail by a resistor/Zener network mounted under the board near the main supply inputs, since there is little point in producing a separate minus 5V supply in the power pack when the current drain on this rail is so low.

1017 ROW 8 d IC15 THE REMAINING SEVEN ROW d TO THE DRIVERS OLLOW THE LAYOUT OF TR14 10.22

Fig. 3.5 Component layout of lower deck. For interwiring details reference should be made to the appropriate circuits

COMPONENTS . . .

Resistors R41 R42, R43 R44-R52 R53-R60 R61-R68 R69-R76 R77-R84 R85 R86 R87 R88	$\begin{array}{c} 560\Omega \\ 1.5k\Omega \\ 1k\Omega \\ 620\Omega \\ 820\Omega \\ 620\Omega \\ 100\Omega \\ 100\Omega \\ 5.6k\Omega \\ 5.6k\Omega \\ 1k\Omega \\ 1k\Omega \\ 1k\Omega \end{array}$
Capacitors C14-C17 C18 C19	0·01μF ceramic 24pF 10μF elect 25V
Semicondu TR14*-TR: D18-D19 D20 D21*-D28* (TR6-TF IC6-IC14 IC15-IC16 IC17-IC18 IC19 IC20 IC21 IC22 IC23	Any silicon pnp (plastic) BZY88 5-6V 400mW Zener (2 off) BZY88 5-1V 400mW Zener 2N2926 (8 off) (see text)

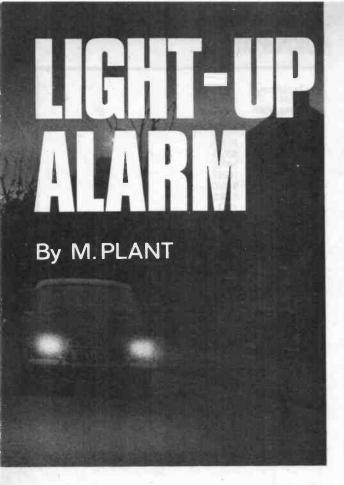
The 710 circuits themselves can be obtained in a wide variety of package styles some of which are incompatible with the board layout so it is important to shop around for the correct type. The 8 pin mini-d.i.p. style was used in the prototype, coded N5710V from Signetics, but there is no real reason why the TO5 style package should not be used if you don't mind all the lead forming necessary to mate with the "square" hole matrix.

CIRCUIT TESTING

It is probably best to wait until the overall interconnections (to be detailed next month) are completed before testing the Trigger Generator, Trigger Latch and Sweep Generator, but the Reference Generator, Comparators and Row Decoder can be tested in isolation if desired. The lower end of TR13 should be connected to 0V (to simulate the d.c. level shift control) and voltage source variable between zero and about 8V should be connected between 0V and the left hand end of R41. (A variable power supply or a potentiometer could be used). With appropriate power supplies connected the voltage source can be adjusted while individual comparator outputs are observed with a multimeter.

The performance of the Comparator outputs should conform to the principles described in Fig. 3.2, and of course, using the same test set-up, the Row-Decoder outputs can be checked against this figure also.

Next month: Final construction and power supply details.



"HE "law" is becoming increasingly impatient with drivers who fail to switch on their lights soon enough during the approach of darkness or in conditions of poor daylight generally. Commerciallymade units which provide an audible warning of lighting-up time are costly, but the circuit described below shows how to build a low-cost warning system which can be installed in the car simply and unobtrusively. The circuit provides the warning by flashing a lamp and is designed to stop flashing as soon as the lights are switched on.

CIRCUIT

The circuit uses a dual operational amplifier in integrated circuit form. This is the 747 type which contains two identical op amps of the common 741 variety. As a matter of interest, this dual op amp is good value for money since it can be bought for less than the price of two individual 741s. Note that the two op amps share the same negative supply connection but have independent positive supply pins. Otherwise the two internal circuits are quite separate from each other.

Fig. 1 shows how the two integrated circuit op amps are used to provide the alarm circuit. The dotted line divides that part of the circuit which responds to the failing daylight from that part designed to flash the warning lamp.

First the circuit employing ICla. This is used to detect the sign of the voltage difference between the midpoints of the bridge of the four resistors VR1,

R9, R1 and R2. The inverting input (pin 1) of ICla is held at half the supply voltage by means of the voltage divider R1 and R2. The voltage at pin 2, the non-inverting input, is at a voltage determined by the resistance of the photocell for a given setting of the preset resistor VR1. Under bright light conditions, the resistance of R9 is low, therefore holding the voltage at pin 2 below that of pin 1. This ensures that the output voltage at pin 12 is low, usually just above OV. But as darkness falls, the resistance of R9 increases, raising the voltage at pin 2.

When this voltage reaches a fraction above that at pin 1, the op amp amplifies the small difference and the output voltage rises sharply to near the value of the supply voltage. Since IC1a is operated open-loop, no feedback resistor being connected between the output and the inverting input to control the voltage gain of the amplifier, the change in light intensity required to make the output voltage swing from near zero to the supply voltage is very small. In other words, the circuit operates at a very precise level of light intensity. The required setting of VR1 is described later.

OSCILLATOR

Now to concentrate on the way IC1b is used. This op amp is powered from pin 12 of IC1a by connecting this pin to the positive supply pin of IC1b. This second op amp is connected as a freerunning astable multivibrator providing square wave pulses at pin 10 varying from just above 0V to near the supply voltage. When the output voltage is low, the *npn* transistor TR1 is off, and when it is high TR1 switches on and lights the lamp. Briefly, the astable multivibrator works as follows.

COMPONENTS . . .

Resistors

470kΩ R1, 2 100kΩ R3, 4, 5

 $33k\Omega$ R6 R7 47k Ω

 $100 \Omega \frac{1}{2} W$ R8 ORP12 or similar R9

All resistors & Carbon 10% unless otherwise stated

Potentiometer

VR1 47kΩ min. preset for 0.1in matrix board

Capacitors

C1 10μF 25V elect. C2 2·2μF 16V elect.

C3 100µF 16V elect.

Semiconductors

IC1

747 (SN72747, μΑ747C etc.) ΟΑ200, ΟΑ202, ΟΑ91, 1N4001 etc. **D1**

BC107, BC108, 2N2926, 2N3704, ZTX3000 TR1

Miscellaneous

LP1 6V, 60mA LES lamp and holder 0.1in stripboard 3in × 1.5in 5-way terminal block Suitable case

If capacitor C1 is initially charged so that the voltage at pin 7 is higher than at pin 6, the output voltage is low. However, C1 will discharge through R6 so that the voltage at pin 7 decreases exponentially. When this voltage falls just below that at pin 6, the op amp immediately drives the output into positive saturation, thereby driving on TR1 causing LP1 to light. Capacitor C1 now begins to charge up through R6 and the voltage at pin 7 rises. When once again this voltage exceeds that at pin 6, the output voltage sharply drops to near zero and the cycle repeats. The repetition rate is determined by the value of C1 and all the values R3 to R6, decreasing for higher values of C1 and of R3, R4 and R6, but for lower values of R5. For the values indicated in the circuit diagram, the lamp flashes at a frequency of about 1 5Hz. The lamp used in the prototype was a generally available 6V, 60mA type in a lamp holder and lens and its voltage necessitated the inclusion of a 100 ohm resistor in series with it in the collector load of the transistor. Capacitor C2 in parallel with the photocell ensures that

the side or headlights. This positive voltage at pin 7 ensures that capacitor C1 remains charged and the lamp remains off.

ASSEMBLY

As illustrated in Fig. 2, the circuit board can be a 30 × 14 hole 0 lin matrix stripboard. The components may be assembled in a different way to that shown, if their physical size necessitates this.

Once the components are soldered into place and excess component lead showing underneath removed, the stripboard should be cut in the places indicated. Leads are then taken out from this board to the terminal block as also shown in Fig. 2. Having decided where the unit is going to be firmly fixed in the car (e.g. behind the steering column), you must determine the length of leads required for the lamp and the photocell, the lamp being mounted preferably on the dashboard, and the photocell positioned somewhere near a window so that ambient light is caught by it. You should take care to make

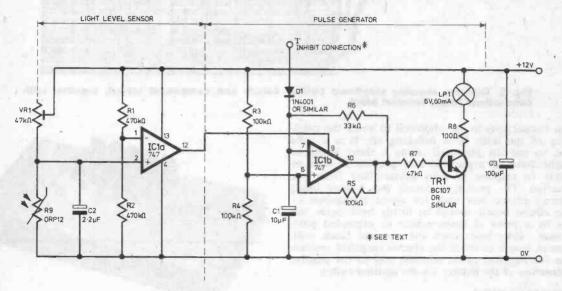



Fig. 1. Circuit diagram of the Car Light-up Alarm

the lamp is not momentarily switched on by sudden changes in light intensity. Capacitor C3 across the supply lines ensures that the operation of the circuit is immune to the effects of voltage spikes on the vehicle's electrical circuitry.

LAMP CONTROL

There are two methods for ensuring that the lamp ceases to flash as soon as the sidelights or headlights of the car are switched on. The first method requires that the photocell is positioned inside the lamp housing so that it becomes illuminated by the car's lights as soon as they are switched on. This arrangement, however, is only possible if the headlights are not of the sealed-beam type.

The second method relies upon the circuit being able to detect the rising voltage across the lamp which is being switched on. A diode D1 is connected as shown with its cathode to pin 7 and its anode to the switch terminal on the car rising from 0V to 12V when the switch is operated to bring on



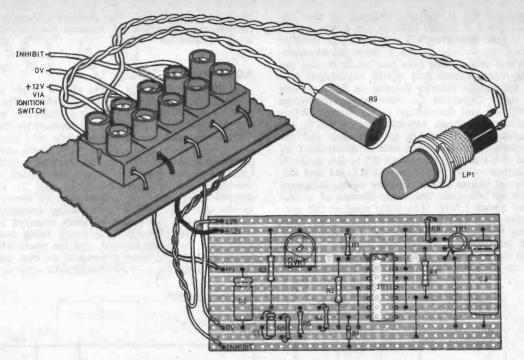



Fig. 2. Diagram showing stripboard cutting details and component layout, together with connections to the terminal block

firm connections to the photocell to avoid the possibility of the leads to it breaking off. It is a good idea to put the photocell inside a short length of plastic tube to protect it and provide it with an ability to respond to light substantially from one direction. The prototype circuit was housed inside a small plastic box used for photo transparencies. The circuit board should be firmly held inside this box by a piece of foam rubber or expanded polystyrene. Take leads from the terminal block sufficient in length to reach the chassis (negative connection for negative earth vehicles) and to the positive connection of the battery via the ignition switch.

INSTALLATION


The circuit should be tested by connecting the supply leads from the terminal block to the car battery and, by covering the photocell, adjusting the preset resistor VR1 until the lamp begins to flash. Upon allowing light to reach the photocell, the lamp should remain off. Leave the final setting of VR1 until the unit is installed. When the lamp and photocell are firmly positioned, the 0V lead from the terminal block is connected to a convenient point on the chassis of the car for negative earth operation.

You will need to gain access to the side/head switch and to use a voltmeter or 12V lamp to find a switch terminal which rises from 0V to 12V when either the side or head lamps are switched on. When you have found this terminal, the lead from the terminal block connected to the "inhibit" connection I is joined to it, ensuring that the connection is reliable. In order to set the circuit to respond at the correct twilight level you will need to wait for the right conditions (or drive into a partially darkened garage) in order to set VR1 to bring the light on. Subsequently you may need to make fine adjustments to this setting.



COMPONENT VALUES

Many of the components in the circuit are not critical although the values used in the prototype are listed. VR1 may range from 100kΩ to 22kΩ. R1 and R2 may each be 100kil or 220kil. C3 may be as high as 1000 µF if room can be found for it but, to be effective, should not be less than the value listed. Simliarly, C2 may be as high as 220 µF. D1 may be any general purpose silicon or germanium diode. The values of CI and R6 are open to experiment since they determine, more significantly than the other components, the rate at which the lamp flashes. However, to obtain approximately the same flashing rate as in the prototype (about 1.5 per second), an increase of R6 to, say, $120k\Omega$ requires C1 to be decreased to about 2.2μ F. The transistor can be any medium current switching transistor capable of handling the maximum filament current of the lamp (i.e. about 100mA). Alternative transistors are listed.



A RANGE OF STURDY, PRE-FABRICATED WOODEN CABINETS

All these cabinets are accurately machined, rebated and radiused, with all baffle holes cut out and fixing holes drilled. All the cabinet covering, fretcloth and fittings are included, along with detailed assembly instructions.

ALL YOU PROVIDE IS GLUE AND MANPOWER!

$2 \times 12''$ (or $1 \times 15''$) Cabinet Kit— $28'' \times 17\frac{1}{4}'' \times 11\frac{7}{8}''$	£14·90	(¾" board)	All prices
4 × 12" (or 2 × 15") Cabinet Kit—29" × 28" × 11\frac{1}{6}"	£17·90	(¾" board)	inc. V.A.T.
Disco Console Kit-36" × 19" × 9"	£16 · 90	(¾" and ¼" board)	and carriage

Cheque or Postal Order to: KITKABS, P.O. Box 41, Stadium Works, Grainger Road, Southend-on-Sea, Essex



"Manta" Capacitive Discharge Electronic Ignition Unit

IMPORTANT NEWS:

We are pleased to announce that the "Manta"-one of the highest quality ignition units available—is now supplied in Kit Form.

Construct this top performance electronic ignition unit and benefit from improved petrol consumption, smoother running and instant starting for your vehicle. ONLY Kit price (including postage and packing, VAT, full £16·50

assembly and installation instructions:

(Ready-made unit available at £19.85, including VAT, postage and packing)

Send S.A.E. today for full details of this top quality unit to:

ELECTRO SPARES

Dept. P.E., 187a Sheffield Road, Chesterfield, Derbyshire S41 7JQ. Tel. (0246) 36638

The good components service

In relatively few years, Electrovalue has risen to a position of pre-eminence as mail-order (and industrial) suppliers of semi-conductors, components, accessories, etc. There are wide ranges and large stocks to choose from as well as many worthwhile advantages to enjoy when you order from Electrovalue

CATALOGUE 8 ISSUE 2 READY NOW!

Second printing (Green cover) with up-dated information, 144 pages. New items. Opto-electronics. Diagram of components, applications, I.C. circuits, etc. Post free 40p, including voucher for 40p for use on order over £5:00 list value. A must for careful buyers.

DISCOUNTS

On all C.W.O. mail orders, except for some items marked NETT.

5 /o £5 or more

10 /o £15 or more

Not applicable to credit card purchases.

FREE POST AND PACKING

On all C.W.O. mail orders in U.K. over £2 list value. If under, add 15p handling charge.

PRICE STABILIZATION POLICY

Prices are held and then reviewed over minimum periods of 3 months. Next review period effective from October 1st.

QUALITY GUARANTEE

On everything In our Catalogue—No manufacturers rejects, seconds or sub-standards merchandise.

ELECTROVALUE

All communications to Dept. 9/2, 28 ST. JUDES ROAD, ENGLEFIELD GREEN, EGHAM, SURREY TW20 0HB. Telephone Egham 3603, Telex 284475. Shop hours 9-5.30 daily, 9-1 pm Sats.

NORTHERN BRANCH: 680 Burnage Lane, Burnage, Manchester M19 1NA. Telephone (061) 432 4945. Shop hours Daily 9-5.30 pm; 9-1 pm Sats.



A selection of readers suggested circuits. It should be emphasised that these designs have not been proven by us. They will at any rate stimulate further thought. Any idea published will be awarded payment according to its merits. Why not submit YOUR

Please Note

Articles submitted tor publication should conform to the usual practices of this journal, e.g. with regard to abbreviations and circuit symbols. Diagrams should be on separate sheets, not inserted in the text.

"HEADS-TAILS" INDICATOR WITH VARIABLE PROBABILITY

Numerous circuits have been published for "heads/tails" indicators, based on multivibrators. These usually consist of a gated astable multivibrator with a 1:1 mark to space ratio, running at a frequency such that individual states cannot be recognised during the gating period. The 1:1 mark to space ratio ensures equal probability of either state being achieved.

Many games use a random indication of one of two states, but require a weighting to be applied to these states such that there is not an equal probability of either state being An obvious though not achieved. very satisfactory way of achieving this uses an astable multivibrator with a variable mark to space ratio.

The circuit shown in Fig. 1 overcomes most of the difficulties and consists of three main blocks:

(a) A resettable binary counter with a decoded decimal output of 0-99. It uses two 7490s, each wired to

divide by 10, the output from the first driving the second. The respective BCD outputs from each are decoded to a decimal form using two 7442s. (b) A gated astable multivibrator using 3 of the 4 gates of an SN7400. The frequency of the 1:1 square wave output is controlled by the value of capacitor C1 (1nF produces a frequency of approximately 1 MHz).

Oscillation is achieved by the application of a logic 1 signal to the

enable gate IC7c.

(c) The gating and parity detecting circuitry of IC6 (SN 7427) together with half of a D-type flip-flop (SN 7473), control the resetting of the BCD counters to zero, and the alternate enabling of two reset gates IC6a and b.

Assume that the "heads" probability is set to 40 and the "tails" probability to 60; the BCD counters IC1 and IC2 to zero (QA, QB, QC and QD all at logic 0) and the flip-flop IC5 with Q at 0 and Q at 1.

On applying a logic 1 signal to the enable input of the clock generator (IC7c) square wave pulses are applied to the A input of the first decade counter (IC1). The binary output is decoded to a decimal equivalent by the corresponding BCD decoder (IC3) and each 10th pulse passes to a similar counter (IC2) and decoder (IC4).

When the decimal output of IC4=4 and IC3=0 the output of IC6b goes from 0 to 1 (since all three inputs of IC6b are at 0). Any 1 at IC6c produces a corresponding change from 1 to 0 at its output. This produces two simultaneous

effects. (1) After inversion by IC7d the positive pulse resets both IC1 and IC2 to a binary equivalent of zero, and

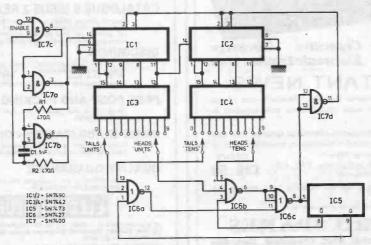
(2) The negative-going pulse from the output of IC6c, applied to the clock input of IC5 reverses the states of the two outputs such that Q=0 and $\overline{Q}=1$. This has the effect of disabling the action of IC6b and enabling the action of IC6a.

The counting now continues in a similar fashion until the decimal output of IC3 and IC4 correspond to 0 and 6 respectively, when a similar sequence of events occurs except that the reset pulse is now derived from

The net effect is that the Q and Q outputs of IC5 are alternatively switched on and off with a mark to space ratio of 6:4. Indication may be taken directly from the Q and Q outputs of IC5 using l.e.d.s or suitable lamp drivers.

No external reset for the 7490s or the 7473 are provided since the gating period is significantly longer than the clock period, and the states at switch on or at the end of a gating period will have little effect on the output obtained.

Dr M. J. Hacker, Chirk, Clwyd.







add 10p in the £1.

ORDER C1. VAT: Please add 12½% to value of order inc. P. & P. unless otherwise stated. Cheques or P.O.s payable to Eaton Audio. Orders over £5 free of P. & P., otherwise please

VALVE MAIL ORDER CO.

Climax House 159 Fallsbrook Road, London SW16 6ED SPECIAL EXPRESS MAIL ORDER SERVICE

		- 0,	-017	LEAFN		MAIL	444		
	£p		£p		£p		£p		£p
1N21	0.17	AF181	0.50	BY213	0.59	OAZ204	0.45	XB121	0.43
1N23	0.35	AF186 AFZII	0.48	BYZ10	0.45	OAZ205	0.45	Z8170 Z8271	0·12 0·20
1N85	0.88	AFZ12	2.00	BYZ11	0.40	OAZ206	0.45	ZT21	0.25
1N253 .	0.50	A8¥26	0.25	BYZ12	0.40	OAZ207	0.45	ZT43	0.25
1N256	0.50	ASY29	9.45	BYZ13	0.42	OAZ208	0-40	ZTX107	0.12
1N645	0-16	ASY36	0.25	BYZ15	1.25	OAZ209	0-40	ZTX108	0.10
1N725A		ASY50	0.20	BYZ16 BZY86	0.60	OAZ210 OAZ211	0-40	ZTX300 ZTX304	0.13
1N914	0.06	ASY51 ASY53	0.40	C111	0·10 0·55	OAZ211	0-40	ZTX500	0.13
1N4007	0.12	ASY55	0.20	CRB1/05	0.45	OAZ223	0.45	ZTX503	0.16
18113	0.25	ASY62	0.25	CRS1/40		OAZ224	0.45	ZTX531	0.25
18202	0.23	ASY66	0.33	CS4B	1.90	OAZ241	0.25	TWEEGD	men
2G371	0-75	ASZ21	1.00	CS10B	3.50	OAZ242	0.15	CIRCUIT	TED
2G381	0.22	A8Z23	0.75	DDOOO	0.15	OAZ244	0.25		
2G414	0-30	AU104 AUY10	1.00	DD003	0.15	OAZ246 OAZ290	0.15	7400 7401	0·16 0·16
2G417	0.25	BC107	0.14	DD006	0.25	OC16	1.00	7402	0.16
2N404	0.22	BC108	0.13	DD007	0.40	OC16T	1.00	7403	0.16
2N697 2N698	0.30	BC109	0.14	DD008	0.38	OC22	1.00	7404	0.26
2N706	0.12	BC113	0.15	GD3	0.33	OC23	1.25	7405	0.22
2N706A	0.12	BC115 BC116	0-20	GD4 GD5	0.10	OC24	1.10	7406 7407	0.42
2N708.	0-15	BC116A	0.23	GD8	0.25	OC25 OC26	0-40	7408	0.28
2N709	0.40	BC118	0.20	GD12	0.10	OC28	0.75	7409	0.28
2N1091 2N1131	0-55	BC121	0.20	GET102	0.50	OC29	0.65	7410	0.16
2N1132	0.24	BC122	0-20	GET103	0-40	OC30	0.40	7411	0.25
2N1302	0.18	BC125 BC126	0.68 0.65	GET113	0.35	OC35	0.75	7412	0.30
2N1303	0.18	BC140	0.55	GET114 GET115	0.30	OC36	0.60	7413 7416	0.86
2N1304	0.28	BC147	0.10	GET116	0.85	OC41 OC42	0.35	7417	0.36
2N1305	0.22 0.28	BC148	0.08	GET120	0.50	OC43	0.70	7420	0.16
2N1306 2N1307	0.28	BC149	0.10	GET872	0.30	OC44	0.20	7422	0.25
2N1308	0.28	BC157	0.14	GET875	0.40	OC44M	0.17	7423	0.37
2N2147	1.25	BC158	0.18	GET880 GET881	0.60	OC45	0.20	7425 7427	0.87
2N2148	0.60	BC160	0.63	GET882	0.35	OC45M OC46	0.18	7428	0.40
2N2160	0.78	BC169	0.14	GET885	0.40	OC57	0.60	7430	0.16
2N2218 2N2219	0.23	BCY31	0.45	GEX44	0.08	OC58	0.60	7432	0.87
2N2369A		BCY32 BCY33 BCY34	0.85	GEX45/1	0-45	OC59	0.60	7433	0.87
2N2444	1.99	BCY34	0.38	GEX941	0.45	OC66	0.50	7437 7438	0.37
2N2613	0.75	BCY38	1.00	GJ3M GJ4M	0.50	OC70	0.18	7440	0.22
2N2646	0.50	BCY39	1.50	GJ5M	0.25	0C71 0C72	0.28	7441AN	0.92
2N2904 2N2906	0-20	BCY40	0.80	GJ7M	0.50	OC73	0.50	7442	0.79
2N 2907	0.23	BCY42	0.30	HG1005	0.50	OC74	0.30	7450	0.16
2N2924	0.13	BCY70 BCY71	0·18 0·22	HS100A	0.20	OC75	0.30	7451 7453	0·16 0·16
2N2925	0.15	BCZ10	0.60	MAT100 MAT101	0.20	OC76	0.30	7454	0.16
2N2926	0.12	BD121	1.00	MAT120	0.20	OC77 OC78	0.54	7460	0.16
2N3054	0-48 0-65	BD123	1.00	MAT121	0.25	OC79	0.30	7470	0.86
2N3055 2N3702	0.11	BD124	0.65	MJE340	0.47	OC81	0.29	7472	0.38
2N3705	0.15	BDY11	1-45 0-20	MJE520	0.63	OC81M	0.20	7473 7474	0.41
2N3706	0.11	BF115 BF167	0.25	MJE2955 MJE3055	0.77	OC81DM	0.18	7475	0.59
2N3707	0.18	BF173	0.28	MPF102	0.40	OC81Z OC82	0.45	7476	0-45
2N3709	0.10	BF181	0.85	MPF103	0.36	OC82D	0.25	7480	0.60
2N3710 2N3711	0.11	BF184	0.22	MPF104	0.35	OC83	0.60	7482	0-87
2N3819	0.38	BF185	0.22	MPF105	0.36	OC84	0.80	7483 7484	1·10 1·00
2N4289	0.80	BF194 BF195	0.10	NE555 NKT128	0.42	OC114	0.38	7486	0.47
2N5027	0.53	BF196	0.15	NKT129	0.30	OC122 OC123	1.10	7490	0.55
2N5088 28301	0.33	BF197	0.15	NKT211 NKT213	0.25	OC139	1.00	7491AN	1.00
28304	1.15	BF861	0.25	NKT213	0.25	OC140	1.14	7492 7493	0.70
28501	0.75	BFS98 BFX12	0.25	NKT214	0.24	OC141	0.80	7494	0.70
28703	1.00	BFX13	0-26	NKT216 NKT217	0-40	OC169	0.20	7495	0.80
40250 40251	0.54	BFX29 BFX30	0-28	NKT218	0.45	OC170 OC171	0.30	7496	0.95
AA129	0.20	BFX30	0.28	NKT219	0.33	OC200	1.00	7497	3-87
AAZ12	0.75	BFX35 BFX63	0.98	NKT222	0.30	OC201	1.50	74100 74107	1.89 0.45
AAZ13	0.12	BFX84	0.25	NKT224	0.25	OC202	1.50	74110	0.58
AAZ17	0.13	BFX85	0-28	NKT251 NKT271	0.20	OC203	1.25	74111	0.86
AC107	0.51	BFX86	0.25	NKT272	0.20	OC204	1.50	74118	0.90
AC126 AC127	0.25	BFX87	0.25	NKT273	0.20	OC205	1.75	74119 74121	1.68
AC128	0.15	BFX88 BFY10	0.24	NKT275	0.25	OC206	1.10	74121	0.50
AC187	0.21	BFV11	0.50	NKT277 NKT278	0.20	OC207 OC460	1-00	74123	1.00
AC188 ACY17	0-20	BFY11 BFY17	0.40	NKT301	1.00	OC460 OC470	0.20	74141	0-80
ACY17	0.75	BFY18	0.45	NKT304	1.00	0CP71	1.20	74145	1.26
ACY19	0.85	BFY19	0.55	NKT403	1.00	ORP12	0.60	74150 74151	1.75
ACY19 ACY20	0.35	BFY24 BFY44	1.00	NKT404 NKT678	1.00	ORP60	0.55	74151	2.00
ACY21	0.35	BFY50	0.21	NKT678 NKT713	0.80	ORP61	0.48	74155	1.00
ACY22 ACY27	0.35	BFV51	0.20	NKT773	0.25	SX68	0.20	74156	1.00
ACY28	0-25	BFY52	0.20	NKT777	0.38	SX631	0.45	74157	0.95 2.52
ACY39	0.78	BFY53 BFY64	0.17	OA5	0.72	SX635	0.55	74170 74174	1.57
ACY40	0.22	BFY90	0.36	OA6	0.12		0.75	74178	1.10
ACY41	0.22	BR100	0.40	OA47	0.08	8X641	0.75	74176	1.26
ACY44 AD140	0.32	B8X 27	0.50	OA70 OA71	0.10	SX642	0.60	74190	2.00
AD140	0.75	B8X60 BSX76	0.93	OA73	0.15	SX 644	0.85	74191 74192	2.00
AD161	0.44	BSX76	0.18	0A74	0.15	SX 645	0.85	74192	2.00
AD162	0.44	BSY26	0.17	OA79	0.10	TIC44	0.29	74194	1.30
AF106 AF114	0-80 0-25	BSY27 BSY51	0-20	OA81	0.18	V15/30P	0.75	74195	1.10
AF114 AF115	0.25	BSY95A	0.12	OA85	0.15	V30/201P		74196	1-20
AF116	0.25	B8Y95	0.12	OA86	0.15	V60/201	0.50	74197 74198	1.20
AF117	0.24	BT102/5	DOR	OA90	0.07	V60/201P		74198	2.77
AF118	0.57	Dm37.40	0.75	0A91	0.07	XA101	0.10	1111	
AF119 a	0-20	BTY42 BTY79/1	0.92	OA95	0.07	XA102	0.18	Plug in so	
AF124 AF125	0.30	221011	0.75	OA200 OA202	0.08	XA151 XA152	0.15	-low pro	nle
AF126	0.30	BTY79/4		OA210	0.20	XA161	0.25	14 pln DI	0·15
AF127	0.30		1.50	OA211	0.35	XA162	0.25	16 pin DI	
AF139	0.41	BY100	0.27	OAZ200	0.50	XB101	0.43		0.17
AF178 AF179	0.55	BY126 BY127	0.14	OAZ201 OAZ202	0·45 0·45	XB102 XB103	0.30		
AF180	0.55	BY182	0.12	OAZ202	0.45	XB113	0.80		
			_	_				-	

Open daily to callers: Mon.-Fri. 9 a.m.-5 p.m.
Valves, Tubes and Transistors • Closed Saturday
Terms C.W.O. only • Tel. 01-677 2424-7
Quotations for any types not listed.
Post and Packing 15p per order.
V.A.T. Plastic Transistors 12†%. Metal Can
Transistors 8%. Integrated Circuits 8%.

Prices correct when going to press.

DEPT PE, P.O. BOX 3

ST. NEOTS, CAMBS

PE19 3JB

B. BAMBER ELECTRONICS

Dept PE, 5 STATION ROAD, LITTLE PORT, CAMBS., CB6 1QE Telephone: ELY (0353) 860185 (2 lines) Tuesday to Saturday

PLEASE ADD 8% VAT UNLESS OTHERWISE STATED

FREE WELLER 25W (\$P25) SOLDERING IRON (worth £3-24 inc. VAT) with all orders over £20 Limited period only. Send now.

VARIABLE STABILISED POWER SUPPLY, VARIABLE STABILISED POWER SUPPLY,
mains input, D-24V output, stabilised and current
ilimiting at 500mA + 32V at 50mA, Brand new by
British manufacturer. Size approx. 7½ x 2½ x 4in,
complete with external Skf1 3-tum pot for voltage
control. Connection data supplied. 57:
SQLA (25-0-25LA) EDGEWISE METERS, modern
type by Sangame Western, display area £ x 1th
with 2 mounting lugs. (Can be zeroed left or right
hand.) £15-56 each, while stockel last

MAINS ISOLATION TRANSFORMERS. Tapped mains input, 240V et 3A + 12V et 500mA output. New, boxed, made by Gardners, £12.

New, poxed, made by Gardners, and.

FLEXIBLE HEATER STRIP, 240V a.c., 150W. approx. 1 metre long (insulated with fibreglass) with mains connector block. Many, many uses.

Sop aach

HEAVY DUTY RELAYS, 24V d.c. operated

(will work on 18V) 3 heavy duty make contacts

(around 98A rating) + 4 change over contects

+ 1 break contact. New. complete with

mounting bracket (ideal for switching HT on

Linears.) Many uses for this high quality

unit. £1-56 each.

Good Quality Pressure Guages, 24In dia.

flange mounting. 3 models avait. 0-60 bizq.in.

0-100 ib aq. in, 0-200 ib/aq. in, state which £1-25

each.

each. 2N3055 type Translators, O.K., but unmarked, 5 for £1.

110V NEONS, SCREW-IN-TYPE, 4 for 50p. Slow motion motors (autitable for programmers, displays, etc.) 230-240V a.c. input, rotation between 1 and 2 revs per minute. £1-25 each.

MINIATURE PLIERS High quality "Crescent", made in USA. 24-35 + VAT (35p). SIDE CUTTERS, high quality "Crascent", made in USA. 24-45 + VAT (44p).

MIXED COMPONENT PACKS, containing resistors, capacitors, switches, pots, stc. All new (random sample beg revealed approx. 700 items), 22 per pack, while stocks last. TUNED COLIS. 2 section coils, around IMMZ. with a black smart funing knob, which moves an internal core to vary the inductance, many uses, easily rewound, 3 for 50p.

HIGH QUALITY SPEAKERS, 8½in × 6in elliptical. only 2in deep, inverse magnet, 4 ohms. rated up to 10W, £1-59 each, or 2 for £2-75 (qty. discount avallable + 12½% VAT.

TO3 translator insulator sets. 10 for 50p

MINIATURE 2 PIN PLUGS AND SOCKETS (fit into In note, pins enclosed, with covers for chassis mounting, or can be used for in-line connectors). Bargain pack of 3 plugs - 3 sockets + covers, 500-pPROGRAMMERS (maynantic devices). Contain processing the processing the processing contains operation) with 9 ropiting came, at Individually adjustable, ideal for switching disco lights, displays, etc. Industrial machine programming. (Need or Industrial machine programming. (Need slow motion motor to drive came, not supplied)

9 awitch version £1-50.
HEAVY DUTY HEATSINK BLOCKS, undrilled base area 2\frac{1}{2}\ln \times 2\ln \times 2\frac{1}{2}\ln \times 2\ln \t 2‡in 50p each. RUBBER MAGNETS ‡in square, with mounting

RUBBER MAGNETS \$in square, with mounting hole, 20 for 309.

SPERRY 7-SEGMENT P.Q.D. DISPLAYS, digit height 0-31n red, with decimal points, 150V to 200V (nominal 180V) operation. These are high-volt industrial type and therefore brighter than normal displays. All brand new, AT THE BARGAIN PRICE OF 50 PER DIGIT. TYPE 332 (two digits in one mount) £1 sec., TYPE 333 (three digits on one mount) £1 sec., (Sorry, no single digit available.) Data Supplied.

BSX20 (VHF Osc/Mult), 3 for 50p. BC108 (metal can), 4 for 50p. PBC 108 (plastic BC108), 5 for 50p. PBC 108 (plastic BC108), 3 for sep. OC200 Transistors, 6 for 50p. BFYST Transistors, 4 for 50p. BFYST Transistors, 4 for 50p. PNF audio type TOS Transistors, 12 for 25p. BFTSC (UHF amprintiver), 3 for 50p. BFTSC (UHF amprintiver), 6 for 50p. 1421 Varicap Diodes, 4 for 50p. 1421 Varicap Diodes, 4 for 50p.

SMALL MAINS SUPPRESSORS (small chokes, ideal for radio, Mi-Fi Inputs, etc.) approx. Jin x-Jin, 3 for 50 PUER PANELS (for FM Band 2 tuners) marked 88-108 MMz and Channeis 0-70, clear numbers, real blacked out, smart modern appearance, size approx. Jein x 13n, 2 for 35p. Lead supprassors (10kohm) for mobile plug leads, 4 for 56p.

PLEASE ADD 8% VAT UNLESS OTHERWISE STATED

ALU-SOL ALUMINIUM SOLDER (made by Multi-core). Solders aluminium to itself or copper, brass, steel, nicked or hippates. 15 s.w.g. with multicore flux, with instructions. Approx. 1 metra. coll 38p pack. Large reel (approx. 12 metres) 12:75.

1½In polythene chassis mounting fuseholders, 6 for 30p.
Mullard Tubular ceramic trimmers, 1-18pF,
6 for 50p.

I.C.'s, some coomixed, 20 for 25p. ome coded, 14 DIL type, untested.

Mobile Converters, 24V DC input 13-8V at approx 3-4A DC output, fully stabilised, C3-50 each (ideal for running 12V car radio from 24V torry battery).

R/S Midget 3 pole 4 way, rotary switches.

We now stock Spiralux Tools for the electronic enthusiast. Screwdrivers, Nut Spanners. BA and Metric sizes, pop rivet guns, etc. S.A.E. for list.

I.F. Cans, \$\frac{1}{2}\text{in square, suitable for rewind, 6 for 30p. + 12\$\frac{1}{2}\text{VAT.} Ministure earphones with min. jack plug. 2 for \$6p + 12\$\frac{1}{2}\text{NAT.}

TWIN I.F. CANS, approx. 1in × jin × 1in high, around 3-5-SMHz, 2 separate transformers in 1 can, internally screened, 5 for 50p ± 12½% VAT.

Dublier Electrolytics, 50µF, 450V, 2 for 50p.
Dublier Electrolytics, 100µF, 275V, 2 for 50p.
Pleasey Electrolytics, 470µF, 52V, 3 for 50p.
TOC Electrolytics, 100µF, 30V, 3 for 30p.
TOC Electrolytics, 100µF, 180V, 40p each,
If for Electrolytics, 5000µF, 35V, 50p each,
Dublier Electrolytics, 5000µF, 35V, 50p each,
Dublier Electrolytics, 5000µF, 35V, 50p each,
TI Electrolytics, 6800µF, 25V, high grade, acrew
terminals, with mounting clips, 50p each,
Pleasey Electrolytics, 10,00µF at 53V, 75p each,
Pleasey Cathodray Capacitors, 0-0-4µF at 12-5kV
DC, Screw terminals, 11-50 each, DC. Screw terminals. E1-50 each. PLEASE ADD 121% VAT TO ALL CAPACITORS

A LARGE RANGE OF CAPACITORS AVAILABLE AT BARGAIN PRICES, S.A.E. FOR LIST.

@ PRONTO

TV PLUGS AND SOCKETS
TV Plugs (metal type), 5 for 50p.
TV Sockets (metal type), 4 for 50p.
TV Line Connectors (back-to-back sockets), 4 for 50p. Please sdd 12§% VAT.

PLUGS AND SOCKETS
N-Type Plugs 50 miles peach, 3 for £1-50.
N-Type Sockets (4-hole chassis mounting), 50 ohms (a smail coax lead type), 569 each.
PL259 Plugs (PTFE), brand new, packed with reducers, 85e or 5 for £3.
SO239 Sockets (PTFE), Jand new (4-hole fixing SC239 Sockets (PTFE), 25 miles (4-hole fixing SC239 Sockets (PTFE), 25 miles (4-hole fixing SC239 Sockets (PTFE), 25 plugs and Sockets, 40p set (1 plug + 1sk1).

+ iskt).
Plugs and sockets sold separately at 25p sach.
Bulgin Round Free Skts. 3 pin, for mains input
on test equipment, etc., 25p each.

WELLER SOLDERING IRONS
EXPERT. Built-in-spotlight illuminates work
Pistol grip with fingertip trigger. High efficiency
EXPERT SOLDER GUN. 15: 40 + VAT (54p)
EXPERT SOLDER GUN. 15: 40 + VAT (54p)
EXPERT SOLDER GUN. 15: 40 + VAT (74p)
SPARE BITS, PAIR, 30p + VAT (2p)
MARKSMAN SOLDERING IRONS
SPISD 15W 13 + VAT (24p)
SPZ5D 25W 14 + VAT (24p)
SPZ5D 25W 25W + Dis. etc. NIT 13: 45 + VAT (31p)
SPZ5D 25W + Dis. etc. NIT 13: 45 + VAT (31p)
SPZ5D 25W + Dis. etc. NIT 13: 45 + VAT (31p)
SPZ5D 25W + Dis. etc. NIT 13: 45 + VAT (31p)
SPZ5D 25W + Dis. etc. NIT 13: 45 + VAT (31p)
SPZ5D 25W 30 + VAT (30p)
SPZ6D 15W 30p + VAT (4p)
MT10 for 40W. 42p + VAT (3p)
MT10 for 40W. 42p + VAT (3p)
TCPI TEMPERATURE CONTROLLED IRON.
Temperature controlled iron & PSU, 120 + VAT (11: 40)

Type CC aingle flat, Type K double flat fine tip Type P, very fine tip, SI each + VAT (8p). ALL SPARES AVAILABLE

MULTICORE SOLDER Size 5 Savbit 18 a.w.g. in alloy dispenser, 32p+VAT (4p). Size C15AV18 Savbit 18s.w.g., 56p+VAT (4p). Size 12 SAVBIT 18s.w.g. on plastic resi £1-80+VAT (15p)

Terms of Business: CASH WITH ORDER, MINIMUM ORDER 11. ALL PRICES INCLUDE POST & PACKING (UK ONLY). SAE with ALL ENQUIRIES Please. PLEASE ADD VAT AS SHOWN. ALL GOODS IN STOCK DESPATCHED BY RETURN. CALLERS SATURDAYS ONLY 9.30-12.00, 1.30-5.00.

New to the UK from PRONTO

Battery operated LCD read out CALENDAR CLOCK KIT-crystal accuracy-**Bold Digits-runs on two Penlight Cells.**

Now is the time for the hobbyist to move into Advanced Technology with Prontol

PRONTO MODEL 301 — The first completely portable liquid crystal display, digital CALENDAR CLOCK KIT offered in the United Kingdom.

*Battery operation — two small alkaline cells give a minimum life of 12 months.

*Superb accuracy through crystal control - of 3 minutes a year *Wide angle display with ‡ inch digits
*Push Buttons give choice of 3 display modes — hours minutes

on 12 hour display with flashing colon, or seconds, or date.

*PRONTO 301 comes complete with easy to follow

instructions AT £29-50 including V.A.T. You save Pounds off the recommended retail price of a comparable made up clock.

TERMS: Cash with order — make a cheque and/or postal order payable to PRONTO ELECTRONIC SYSTEMS LIMITED. (P & P — U.K. £0.45 Overseas £1.50) Ingenious gravity a

10:59

PRONTO Fluorescent Display Alarm Clock KIT Wake up to the electronic age with the new PRONTO 304 Alarm Clock

*Large Bright Green Display
*Alarm with 10 minute 'snooze' feature

AM/PM indication and simple setting

*Automatic brightness control on digits governed by room lighting

*Ingenious gravity alarm - time setting mode switch * Full assembly instructions

AT £15-50 including V.A.T. With all PRONTO products - enquiries from the Trade, as well as the Hobbyist, are welcome, and you can also buy individual components!
PRONTO CONSTRUCTOR'S CLUB When you buy your first Pronto kit you're automatically a Member of the PRONTO CONSTRUCTOR'S CLUB. It will not only keep you in the picture on new ideas and kits... but gives you FREE a £2 Voucher against the purchase of your next kit! Isn't it time you joined the Club?

Please send me —	32
PRONTO 301 KIT/S AT £29.50 EACH (Plus P & PRONTO 304 KIT/S AT £15.50 EACH (Plus P &	
My cheque/P.O. fori	is enclosed
NAME	
ADDRESS	37.3

Practical Electronics September 1976

SQUARE WAVE CONVERTER

HE circuit shown has been designed to add extra versatility to the Minisonic synthesiser by way of providing another waveform from the V.C.O.S

This circuit converts the sawtooth waveform of the integrator to a pulse waveform by means of a differential comparator. The pulse waveform can be varied from very short, through square to a rectangular form; either by manual control or by voltage control. The switching between manual and voltage control proved beneficial when the synthesiser

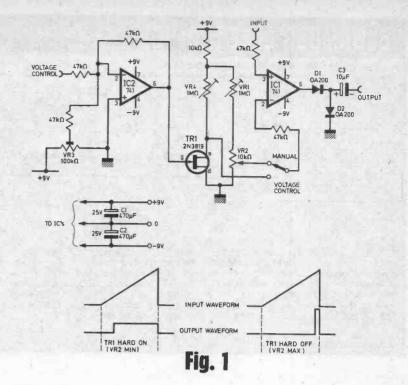
was being used for live performance work

ICI is functioning as a differential comparator, the reference voltage level decides the wave shape. In normal operation the comparator is swinging between positive and negative saturation levels; diode D1 serves to clip off the negative cycle and D2 is present in order to attenuate the positive swing to around 0.6V. Capacitor C3 blocks any d.c. which might be present at the output of ICI.

C1 and C2 are necessary in order to prevent any ripple spreading to the v.c.o.s. Voltage control is provided by using an n channel f.e.t. as a voltage controlled resistor. IC2 is a simple buffer/summing amplifier with unity gain. Its function is similar to that of the control nodes in the

N.C.O.S.

The circuit is simple to set up. With a high impedance voltmeter across VR2, VR1 is adjusted so that



the potential is 350mV. The voltage control may be set up by applying a slow positive-going ramp from a v.c.o. and adjusting VR3 until the best effect is heard. The setting of VR4 will alter the minimum pulse length available.

By careful adjustment of these two presets, the waveform shapes that are shown may be obtained.

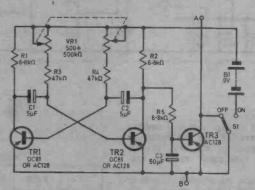
P. R. Symons, East Acton, London W.12.

LIGHT PIPE CONTROLLER

HIS unit can be inserted into the circuitry of the Light Pipe. Practical Electronics. January 1975, with connection A attached to the collector of TR3 and connection B attached to pin 1 if IC1. The line connecting these two points must, of course, be broken.

With the unit OFF the Pipe runs normally, but with the unit on the Pipe runs then freezes, runs then freezes, and so on. The speed control in the original design still controls the running speed of the Pipe, whilst this unit's VR1 controls the number of times that the Pipe starts and stops per minute.

Some experimenting may be necessary with R3 and R4 to get



the correct start-stop speeds, as the gain of TR1 and TR2 will obviously vary from transistor to transistor.

Fig. T

When the unit is OFF, S1 shorts out TR3 and also removes power from the unit.

J. Baxendale. South Shields.

IMPROVED PHASER CONTROL

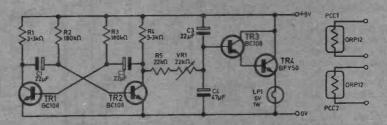


Fig. 1

HERE is an updated design prompted by the Phasing Control (Oct. 1974). This has several advantages over the original circuit. First of all it uses a 9V rail, also it uses fewer, but more-common components.

With the values shown, the circuit has a fixed frequency of 1 cycle per 8

secs. The capacitor C3 enables a fast start at switch on. To set up, adjust VR1 for a reasonable maximum minimum brightness. Since the impedance through VR1 is relatively high, this has no effect on the timing of the multivibrator.

Two things worth noting: TR4 gets hot, and since the unit uses 150mA of current it would be ludicrous to use a battery. A suitable mains unit would suffice as these can be bought for around £2.

Q. A. Rice, Mitcham, Surrey.

3-CHANNEL SOUND-TO-LIGHT CONVERTER

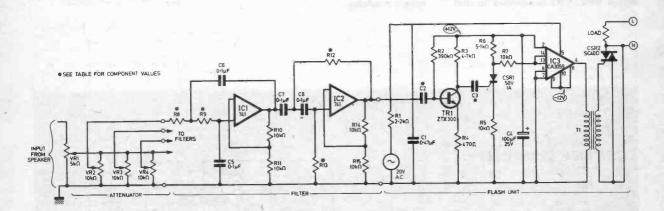


Fig. 1

THE circuit in Fig. 1 is a sound-tolight converter with 3 independent channels handling the low, middle and high frequency ranges respectively.

Signal from an amplifier speaker output is first passed through an attenuator (to allow accommodation of a wide range of input levels). Filters then divide the input into the three separate frequency ranges.

The filter outputs are then fed via an amplifying stage to the gate of CSR1 which is acting as a switch.

Table 1

	Low	Middle	High
R8, 9	12kΩ	3·3k Ω	820Ω
R12, 13	56kΩ	12k Ω	3·3kΩ
C2, 3	10μF	10μF	1μF

The CA 3059 provides an output pulse at the next zero crossing point of the mains after the thyristor is fired. No RFI supression is therefore required, as all switching is performed at the zero-crossing point.

The output pulse from the CA 3059 then fires the triac via the 1:1 pulse

transformer T1.

Component values for the three filters are given in Table 1, the actual circuitry being the same for all three.

D. G. J. Kingsbury,

Soulby.



WILMSLOW AUDIO

THE Firm for speakers!

SPEAKERS		SPEAKERS	
Baker Group 25, 3, 8 or 15 ohm	€8-64	Fane 920 Mk II horn	£36-95
Baker Group 35, 3, 8 or 15 ohm	£10·25	Fane HPX1 crossover 200W	£2.50
Baker Group 50/12 8 or 15 ohm	£14 · 00	Fane 13 x 8in, 15W dual cone	€5.50
Baker Group 50/15 8 or 15 ohm	£18 · 62	Fane 801T 8in d/c, roll surr.	28 - 96
Baker Deluxe 124, 8 or 15 ohm	£12·38	Gauss 12in	€95 - 00
Baker Major 3, 8 or 15 ohm	£10 · 96	Gauss 15in	£110-00
Baker Superb 8 or 15 ohm	€16 - 31	Gauss 18In	
Baker Regent 12in 8 or 15 ohm	29-00	Goodmans Axent 100	£121-00
Baker Auditorium 12in 8 or 15 ohm	£14 · 65	Goodmans Audiom 200 8 ohm	£7.60
Baker Auditorium 15in 8 or 15 ohm	£19 - 41	Goodmans Axiom 402 8 or 15 ohm	£13 - 46
Castle 8RS/DD 4 or 8 ohm	€9 - 28	Goodmans Twinaxiom 8, 8 or 15 ohm	£19·80
Celestion G12M 8 or 15 ohm	£12 · 28	Goodmans Twinaxiom 10, 8 or 15 ohm	£9.50
Celestion G12H 8 or 15 ohm	£15.95	Goodmans 8P 8 or 15 ohm	19-86
Celestion G12/50 8 or 15 ohm	£16.50	Goodmans 10P 8 or 15 ohm	£5·95
Celestion G12/50TC 8 or 15 ohm	£18 · 00	Goodmans 12P 8 or 15 ohm	€6 - 25
Celestion G12/50 2236 s/cone	£16·50	Goodmans 12PG 8 or 15 ohm	£14-95
Celestion G12/50 2239 s/cone, alum. dome	£17·00	Goodmans 12PD 8 or 15 ohm	£16·50
Celestion G15C 8 or 15 ohm	£26-95	Goodmans 12AX 8 or 15 ohm	£16·95
Celestion G18C 8 or 15 ohm	£34·50	Goodmans 15AX 8 or 15 ohm	£39 · 00
Celestion HF1300 8 or 15 ohm	£7·75	Goodmans 15P 8 or 15 ohm	£45.00
Celestion HF2000 8 ohm	£9.50	Goodmans 18P 8 or 15 ohm	£22·50
Celestion MH1000 8 or 15 ohm	£13·50	Goodmans Hifax 750P	€39 - 00
Celestion C03K		Goodmans 5in midrange 8 ohm	£16-00
Decca London ribbon horn	€4 - 46	The second secon	€4-05
Decca London CO/1000/8 crossover	€28-80	Jordan Watts Module, 4, 8 or 15 ohm	€15 - 36
Decca DK30 ribbon horn	€6 - 75	Kef T27	€5 - 18
	€17 · 25	Kef T15	€6 - 25
Decca CO/1/8 crossover (DK30)	€4.50	Kef B110	€6 - 75
EMI 150 13 x 8in d/cone 8 ohm	£2-94	Kef B200	£7·85
EMI 13 x 8in 20W bass 8 ohm	£9-00	Kef B139	£15·08
EMI 14 x 9in bass 8 ohms, 14A770	£11-92	Kef DN8	£2 · 08
EMI 8 x 5ln, 10W, d/cone, roll surr.	€3 - 56	Kef DN12	€5 - 39
EMI 61 in d/cone, roll surr., 8 ohm	£3 · 93	Kef DN13 SP1015 or SP1017	€4.05
EMI 8in roll surr, bass	€5 - 73	Lowther PM6	£30-60
EMI 5in mid range	£3·50	Lowther PM6 Mk 1	£32.85
Elac 59RM 109 (15 ohm), 59RM114 (8 ohm)	€3 - 38	Lowther PM7	£48·60
Elac 6in d/cone, roll surr., 8 ohm	£3 · 83		
Elac 10in 10RM239, 8 ohm	£3.83	Peerless KO10DT 4 or 8 ohm	€7 - 25
Eagle Crossover 3000Hz 3, 8 or 15 ohm	£1-57	Peerless DT10HFC 8 ohm	€8 - 26
Eagle FR4	£5-51	Peerless KO40MRF 8 ohm	£9·50
Eagle FR65	89.83	Peerless MT225HCF 8 ohm	£2·95
Eagle FR8	£11-08	Richard Allan CA12 12in bass	£19·80
Eagle FR10	£14·06	Richard Allan HP8B	£11-93
Eagle HT15	£3·96	Richard Allan LP8B	£8 · 33
Eagle HT21	£6·13	Richard Allan DT20	80 - 93
Eagle MHT10	€4.00	Richard Allan CN8280	£16 - 20
Eagle FF28 Multicell, horn	£8 - 10	Richard Allan CN820	€3 - 15
Fane Pop 15, 8 or 16 ohm	€5 - 25	Richard Allan Super Disco 60W 12in	£16 · 95
Fane Pop 33T, 8 or 16 ohm	€9 - 25	Richard Allen CG15 15In bass	£27 · 45
Fane Pop 50, 8 or 16 ohm	£12·50	Richard Allan Super Disco 12in 60 watt	£16 · 95
Fane Pop 55, 8 or 16 ohm	£15·50	Richard Allan Super Disco 10in 50 watt	£13 · 25
Fane Pop 60, 8 or 16 ohm	£17·95	Richard Allan Super Disco 8in 50 watt	£12·95
Fane Pop 70, 8 or 16 ohm	£18 · 75	Radford BD25	€22.00
Fane Pop 100, 8 or 16 ohm	£27 · 95	Radford MD9	€10 - 50
Fane Crescendo 12A, 8 or 16 ohm	£37 · 95	Radford MD6	£12·50
Fane Crescendo 12BL, 8 or 16 ohm	£39·95	Radford TD3	£7·25
Fane Crescendo 15/100A, 8 or 16 ohm	£49 - 95	Radford Cross Over Network	£13.00
Fane Crescendo 15/125, 8 or 16 ohm	€59-95	STC 4001G	€5-90
Fane Crescendo 18, 8 or 16 ohm	£67·95	Tannoy 10in Monitor HPD	£78 · 00
Fane 910 Mk II horn	€15.75	Tannoy 12In Monitor HPD	£86 · 00

Complete kits in stock for Radford Studio 90, Radford Monitor 180, Radford Studio 270, Radford Studio 360, Hi-Fi Answers Monitor (Rogers), Hi-Fi News No Compromise (Frisby), Hi-Fi News State of the Art, Wireless World Transmission Line (Bailey), Practical Hi-Fi and Audio Monitor (Giles), Practical Hi-Fi and Audio Triangle (Giles), Popular Hi-Fi (Colloms), etc.

On dem. Answers Monitor, State of Art, etc.

Construction leaflets for Radford, Kef, Jordan Watts, Tannoy, Hi-Fi Answers Monitor, free on request.

P.A. amplifiers, microphones, etc., by Shure, Linear, Eagle, Beyer, AKG, etc.

FREE with orders over £10—"Hi-Fi Loudspeaker Enclosures" book.

Wharfedale Super 10 RS/DD 8 ohm		£99·95
Triandale Coper to HS/BD 6 BRIT		£13·50
SPEAKER KITS		
Baker Major Module 3, 8 or 15 ohm	each	£13 · 28
Fane Mode One Mk II 15W	each	£10 · 35
Fane D40 Disco Kit	each	£19 · 95
Goodmans DIN 20 4 or 8 ohm	each	£13·28
Goodmans Mezzo Twin kit	pair	€46 - 50
Helme XLK 30	pair	£21 - 95
Helme XLK 35	pair	
Helme XLK 40	pair	£38 - 50
Helme XLK 50	pair	£55-50
Kefkit 1	pair	€51-00
Kefkit III	each	£46-00
Peerless 1060	pair	€50 - 40
Peerless 1070	each	£41-40
Peerless 1120	each	£45 - 00
Peerless 2050	pair	39 - 50
Peerless 2060	pair	€53-00
Richard Allan Twin assembly	each	£13-46
Richard Allan Triple 8	each	£20 - 25
Richard Allan Triple 12	each	£25 - 16
Richard Allan Super Triple	each	£29 · 25
Richard Allan RA8 Kit	pair	£37-80
Richard Allan RA82 Kit	pair	£59 · 40
Richard Allan RA82L Kit	pair	£65 - 70
Wharfedale Linton II kit	pair	£21 · 50
Wharfedale Glendale 3XP kit	pair	\$47.70

HI-FI ON DEMONSTRATION in our showrooms:

pair £59 - 40

Wharfedale Dovedale III kit

Akal, Armstrong, Bowers & Wilkins, Castle, Celestion, Dual. Goodmans, Kef, Leak, Pioneer, Radford, Richard Allian, Rotel, Tandberg, Trlo, Videotone, Wharfedale; etc.—ask for our Hi-FI discount price list

THIS MONTH'S SPECIALS! (Carr. £2)
Pioneer PL12D
Pioneer CT2121
Ploneer SX434
Videotone Saphir 1
Videotone Minimax 2
PLANCE SANCE SAN

We stock the complete Radford range of amplifiers, preamplifiers, power amplifiers, tuners, etc., and also Radford Audio Laboratory equipment, low distortion oscillator, distortion measuring set, audio noise meter, etc.

ALL PRICES INCLUDE VAT
(PRICES CORRECT AT 8-7-76)
Send stamp for free 32 page booklet "Choosing a Speaker")
ALL UNITS GUARANTEED NEW AND PERFECT

Carriage and insurance: Speakers 55p each (12in and up 85p each); Kits £1 each (£2 per pair); Tweeters and Crossovers 33p each.

WILMSLOW AUDIO

Dept PE

Loudspeakers, mail order and export: Swan Works, Bank Square, Wilmslow. Hi-Fi, Radio and TV: Swift of Wilmslow, 5 Swan Street, Wilmslow, Cheshire.

PA, Hi-Fi and Accessories: Wilmslow Audio, 10 Swan Street, Wilmslow, Cheshire.

Telephone: Loudspeakers, mall order and export—Wilmslow 29599; Hi-Fi, Radio, etc.—Wilmslow 26213.

NEW EXTEND	ED COSM			
RANGE		CD40		
1-24		00+ CD40		
	9p 17p	14p CD40	52AE 87p	
	9p 17p	14P CD40	56AE 1-24p	99p 80p
	9p 17p	14P CD40	60AE 1-24p	99p 80p
CD4006AE 1.0	6p 86p	70p CD40	66AE 87p	70p 58p
CD4007AE 1	9p 17p	14P CD40	68BE 20p	18p 16p
CD4008AE 8	7p 70p	58p CD40	69BE 20p	18p 16p
CD4009AE 5	0p 40p		70BE 20p	
CD4010AE 5	0p 40p		71BE 20p	
CD4011AE 1	9p 17p	14P CD40		
CD4012AE 1	9p 17p		77BE. 20p	
CD4013AE 5	0p 40p		81BE 20c	
	4p 74p	00.40	82BE 20p	
	4p 74p		85BE 65p	
	0p 40p		86BE 65g	
	4p 74p		93BE 75g	
	4p 74p		99BE 1.65	
	0p 40p	0040	11BE 1.65	
CD4020AE 1-0			28BE 1-30g	
	4p 74p	61p Price		series is cal-
	7p 70p	58p culat		total pieces
	9p 17p		red regardles	
	2p 56p	46p	red regardles	S OF IIIIA.
	9p 17p	14p	1 1 1 1 1 1 1	
CD4026AE 1-6		03p DIL	SOCKETS-	NEW ULTRA
	0p 40p		PROFILE	
	7p 70p		L/UP	13p
CD4029AE 1.0			L/UP	15p
	0p 40p		L/ULP	16p
CD4035AE 1.0			L/ULP	26p
	4p 74p	61p DIL		zap
	8p 60p	50p 100 F		65p
	4p 74p	64p	On	osp

CD4043AE CD4044AE 94p 74p 61p 87p 70p 58p COPTFOLD ROAD **BRENTWOOD ESSEX**

(Thurs. early closing)

74 SERIES TTL **VEROBOARD TRANSISTORS SWITCHES**

	EQUIPMENT AND TOOLS	
DST Mk. 1.	"Solder Sucker" a truly	
	indispensable tool	£4.30
DST Mk. 1.	Spare Nozzle	46p
CCN-15W	Miniature Iron 240V	£2.95
X25-240	25 Watt Iron 240V	€2.95
X50-TC	Temperature Controlled Iron	£9 · 25
MLX12	12V Battery Iron	£3.50
ST3	Soldering Iron Stand	
	For all models	£1 - 25
S167	Thermal shunt for delicate	
0.0.	components	40 p

THE GREEN GIANT Jumbo sized Green LED—jump while they last: 5mm 1-12 13-24 25+ 100+ 25 22 20 18

3 WATT ZENERS Axial lead, miniature plastic case full 3 Watt Diac. Following voltages only: 6-8, 8-2, 10, 11, 12, 15, 16, 18, 22, 24, 27, 32, 33, 62, 68, 91, 100.

100 VOLT 7 AMP SCR	50p
3900 14 PIN DIL 556 8 PIN DIL	65 £1 · 0
301A OP-AMP, 8 PIN DIL	40
741 OP-AMP MINIDIP	300

TIMER CHIP NESSSV

LM380 New Low Prices: 3 Watt IC 25 49 100 45 55

SENSATIONAL STOCK CLEARANCE

PAK: AA1 Twenty assorted transistors Our choice £1-00

PAK: AA2 Ten TAA243 Op. Amps (high gain 702) £1-00

PAK: AA3 Ten BCW54 300mW 300mHz 64V Transistor NPN £1-00

GF	REAT	TRIAC	
CL	EAR/	NCE	
SC	35A	3A 100V	50p
SC	35B	3A 200V	60p
SC	40B	6A 200V	65p
SC	40D	6A 400V	80p
SC	40E	6A 500V	85p
SC	45A	10A ,100V	70p
SC	45B	10A 200V	75p
SC	45E	10A 500V	90p
SC	50D	15A 400V	£1.00
SC	50E	15A 500V	£1-10
All	stuc	mounted,	fixing nuts
su	pplled	1.	

SEMICONDUCTORS AND IC'S Our huge availability of transistors, diodes, Triacs, SCR's. Zeners, etc., is too large to list. See previous catalogues and advertisements for price and availability or Telephone Alan Green on 0277 219435 for a quick price.

VAT Prices are exclusive of VAT. Add VAT at 8%, * = 12\frac{1}{2}%. | POSTAGE: 25p; over £5 free.

7 WATT AUDIO CHIP TBA810S with data



CRESCENT RADIO LTD.

£1:40

164-166 HIGH ROAD, WOOD GREEN, N22 (also) 13 SOUTH MALL, EDMONTON, N.9

MAIL ORDER DEPT.

I ST. MICHAELS TERRACE, WOOD GREEN, LONDON N22 4SJ
Phone: 888-4474

S KILOWATTS PSYCHEDELIC LIGHT CONTROL UNIT Three Channel: Bass, Middle, Treble. Each channel has its own sensitivity control. Just connect the input of this unit to connect the input of this unit to the loudspeaker terminals of an amplifier, and connect three 250V up to 1000W lamps to the output terminals of the unit, and you produce a fasci-nating sound-light display. (All guaranteed.)

£18.50 plus 75p. P. & P. +8%

CABLE LESS SOLDERING IRON WAHL "ISO-TIP"

Completely portable. Solders up to 150 joints per

charge.

Recharges in its own stand.

Fine tip for all types of solder-

ing.
Mr Only Sin long and weighs just OUR PRICE £9.75 + 8%.

(Spare bits are available)

BARGAIN PROJECT BOX

HARGAIN FROJECT BOX
A plastic box with moulded
extrusion rails for PC or Chassis
panels with metal front plate
fitted with four screws (all
supplied).
An ideal box to give a small
project a professional finish.
81ZE (internal) 81mm ×51mm ×
28mm.

28mm. OUR PRICE 40p. + 8 %

"CRESCENT" 100 WATT R.M.S. ALL PURPOSE AMPLIFIER U . BUILD. IT

We supply the three modules for you to build this Disco-Group-P.A. amplifier into the cabinet of your choice

* THE POWER AMP MODULE
170W r.m.s. eq. wave 300W instantaneous peak
into 8 ohm (60W into 16 ohm).

** THE PRE-AMP MODULE
Four control pre-amp, Vol. Bass, Treble. Middle controls. Designed to drive most amplifiers using F.E.7. first stage.

using F.E.T. first stage.

THE POWER SUPPLY
Is supplied complete with the mains transformer.
Complete fixing instructions are supplied and no
technical knowledge is required to connect the
three ready wired modules. A fantastic bargain.
\$27-50, carr. £1-20. Send S.A.E. for further details
on this or our ready built amplifiers. + 8%.

12-0-12V 500M/A

240V primary transformer bargain. Approx. size: 60mm × 40mm × 50mm; flxing centres: 75mm. Our price £1-20. + 8%.

GOODMANS CROSSOVER

Bargain price Crossovers manufactured by Goodmans for the "Havant" loudspeaker system.

IMP = 8 OHM.

L | each + 12 | % VAT.

Low Voltage Stereo Amplifier

8 transistor stereo amplifier with volume, bass, balance and tone controls. Approx. 3W into 8 ohm per channel. Needs a 9/12V d.c. supply and is complete on a 24 in × 74 in P/c board. Ideal for domestic record players, etc.

A BARGAIN AT 25 + 121% VAT

U.K. CARRIAGE 50p UNLESS OTHERWISE STATED VAT-All prices are excluding VAT. Please add to each item the VAT rate indicated

SIMPLE SERVO

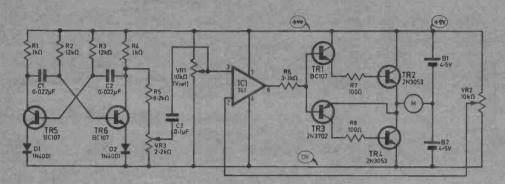


Fig. 1

THE circuit in Fig. 1 was originally constructed to control the X and Y axial travel of an X-Y recorder and has since found use as a servo unit for a radio-controlled car.

A voltage at pin 3 of IC1 between 0 and 10V will drive the motor via TR1 and TR2, or TR3 and TR4 and hence adjust the feedback pot VR2 until the slider voltage is identical to that on pin 3.

The purpose of TR5, TR6 and their associated components is to modulate the reference voltage at pin 3 with a 3kHz square wave, its amplitude being adjustable from zero to a few volts with VR3. This modulation effectively creates a "dead-band" region at the operating point of the servo; VR1 being adjusted for maximum positional resolution consistent with good damping.

A side effect of the modulation is that the motor tends to vibrate at the modulation frequency. This reduces hysteresis or stickiness that may be present.

The components as shown will drive any small motor up to a maximum current of about 1A.

J. D. Jardine, Dewsbury.

CAR SIDELIGHT ALARM

How often have readers parked their cars and forgotten to turn off the sidelights, only to return to find the battery flat? This simple circuit can be used to sound a buzzer or to drive a multivibrator connected to a loudspeaker, to give an audible alarm when the ignition is switched off with the lights still on. A push button is provided to override the alarm should it be necessary to park the car with the sidelights on.

The alarm is driven from the sidelight circuit via relay contacts RLA1 and RLB1. When the ignition is on, relay RLA is operated disabling the alarm. Switching off the ignition releases RLA and contact RLA1 closes to sound the alarm. RLA2 makes which allows the override circuit to operate. If the sidelights must be left on, then, pushing S1 will operate relay RLB. RLB1 opening breaks the alarm circuit and RLB2 holds RLB operated.

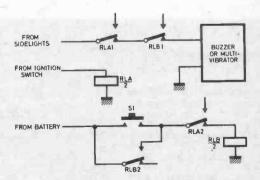


Fig. 1

The next time the ignition is turned on RLA operates, thus releasing RLB. This gives the driver the protection of not leaving the alarm overriden by mistake.

The type of relay used is not critical, except that both relays RLA and RLB should be 2 pole changeover types.

M. Spendley, Arnos Grove.

REAR WINDSCREEN WIPER CONTROLLER

THIS circuit makes use of the well known NE 555V timer chip in an

astable mode of operation.

Potentiometer VR1 is linked to S1a and S1b and provides on/off and varies the delay between sweeps (between continuous operation and up to two minutes is available with values shown). VR2 controls the time the relay is closed and therefore the length of the wiper sweep. Careful adjustment of VR2 gives a uniform sweep and a self-parking facility.

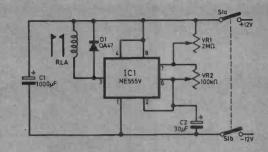


Fig. 1

The circuit is contained in a small box approx. 4in wide 2½in high and 1½in deep, and can be used in negative or positive earthed cars

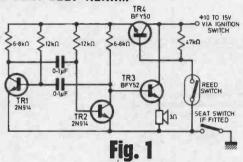
according to relay contact connection. G. T. McDermid, Ramsbottom.

Now that it is almost law that you and your front seat passenger wear seat-belts, this circuit was devised to provide a reminder to "Clunk, click every trip". It is loud and shrill in operation so it cannot be ignored, is cheap to build and consumes only 100mA when ON and only 300µA when OFF (at

15V).

The circuit consists of a two transistor oscillator (multi-vibrator) TR1 and TR2, a one transistor amplifier TR3 and a switch TR4. The reed switch is of the normally open type and the speaker is an ex-t.v. 3Ω type. The unit will run on a flat car battery with reduced volume. The reed switch is taped or glued to the buckle unit and a small but powerful magnet is similarly secured to the belt tongue. A seat switch is useful to stop the

CAR SEAT-BELT ALARM



alarm sounding when working on the car with the ignition on.

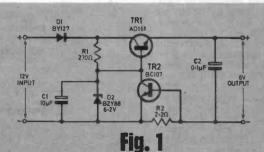
If both front seats are to be equipped, a seat switch (normally closed) and a reed switch (normally open) should be fitted to the passenger seat. These two switches should be connected in parallel and wired in series with the driver's reed switch.

> A. R. Knight, Blackbird Leys, Oxford.

CAR-CASSETTE POWER SUPPLY

THE unit shown here was designed to run a cassette tape recorder in a car. Diode D1 protects the circuit against wrongly connected supply lines. A reference voltage provided by R1/D2 controls the series transistor TR1. C1 removes any noise that may be generated by D2, while C2 deals with any spurious signals at the output.

Overload protection is provided by means of R2/TR2. Because the load current is flowing through R2 there is potential difference across it. Once this p.d. exceeds 0.6V TR2



will begin to conduct. This will turn off the series transistor TR1 by diverting its base current to the negative line, and the output voltage will fall to zero. Once the overload is removed, the supply will return to normal.

The voltage rating of D2 can be chosen to suit the voltage of the cassette player. A 6.2V zener will provide an output of six volts.

G. Luck. Gosport, Hants.

FROM BI-PRE-PAK tirling Sound

25 - 00

£1.79

£3 - 25

\$2.25

\$2.75

£3.25

£1-60

£1-60

£2 · 25

£3·25*


UNIT 1 PRE-AMP/CONTROL

SUPERB VALUE AT

£7.80

WITH ACTIVE TONE CONTROL CIRCUITRY

UNIT 1, latest addition in the Stirling Sound range of realistically priced constructional modules is going to assure many, many more conassure many, many more con-structors of obtaining quality where price has prevented it before. UNIT 1 offers full stereo facilities, is guaranteed and easy to connect



- input sensitivity-50mV,
- Output-200mV for 50mV In
- Bass control-± 15dB at 30Hz
- Treble control-± 15dB at 10kHz
- Balance control; volume control
- Operating voltage-10 to 16V

MADE IN OUR OWN FACTORY IN ESSEX

MORE POWER—LESS VAT GREATER VALUE



hard work

40 WATTS R.M.S.

INTO 4Ω

£3.95

+ 8% VAT

Resulting from research and development, the Mk.3 version of this most popular power amp. now includes built-in output capacitor with improved stability under severest working conditions. Greatly used for P.A., disco and similar work, SS140 offers fantastic value for the price. Resulting value for the price.

Build and save with Stirling Sound

BASIC MODULES FOR BUILDING UP TO A STEREO TUNER-AMP POWER AMPS

SS125 De-luxe hi-fi 25W r.m.s. power amp. with a fantastic distortion rating of only 0.04% at all levels. 25W into 8 ohms using 50V supply SS103 3W r.m.s. amplifier incorporating I.C/SL60745.

With current, short-circuit and thermal protection

SL103-3

Stereo version of above using 2 l.C.s 5W amplifier to run from 12V (3½in × 2in × ½In) SS105 Mk. 3 Similar to SS105 but more powerful \$\$110 giving 10W into 4 ohms, using 24V
Mk. 3 20W module when used with 34V into

SS120 4 ohms

CONTROL

SS100 Active tone control, stereo, ±15dB cut and boost with suitable network

SS101 Pre-amp for ceramic p.u., radio and tape with passive tone control details

SS102 Stereo pre-amp with R.I.A.A. equalisation, mag., p.u., tape and radio in

POWER STABILISER

SS300 Add this to your unstabilised supply to obtain a steady working voltage from 12 to 50V for your audio system, workbench etc. Money saving and very reliable

F.M. TUNING

SS201/X Front end, geared drive capacity tuning, 88-108 MHz. AFC facility

55202 I.F. amp' A meter and/or A.F.C. can be connected (size 3in × 2in)

\$\$203 Stereo decoder

For use with Stirling Sound modules, or with any other good mono F.M. tuning section. A L.E.D. beacon can be added to indicate when a stereo signal is tuned in (3in x 2in)

NEW SHOWROOM

£5.00 £2 · 85 SS202

SS203

We have extended our premises and opened up a new demonstration showroom. All welcome.



Not only do these excellent power packs stand up unflinchingly to hard work, inclusion of a take off point at around 13-15V adds to their usefulness and once again price value is outstanding

Add 50p for p/p any model.

Made to serve for years

00010	401//4A	00 754
SS312	12V/1A	£3·75*
SS318	18V/1A	£4 · 15*
SS324	24V/1A	£4.60*
SS334	34V/2A	€5 - 20*
SS345	45V/3A	£6·25*

Direct from the makers and obtainable only from Bi-Pre-Pak Ltd. Stirling Sound products are designed by professional experts and made in our own factory. They are distributed exclusively through Bi-Pre-Pak Ltd.

TERMS OF BUSINESS:

VAT at 12½% must be added to total value of order except for items marked or (8%) when VAT is to be added at 8%. No VAT on overseas orders. POST PACKING add 30p for UK orders unless marked otherwise. Minimum mail order acceptable—£1. Overseas orders, add £1 for postage. Any difference will be credited or charged. PRICES subject to siteration without notice. AVAILABILITY. All items available at time of going to press when every effort is made to ensure correctness of information.

Order your Stirling Sound products from

Co Rea No 8, 0919

222 224 WEST ROAD, WESTCLIFF ON SEA, ESSEX SSO 9DF. TELEPHONE: SOUTHEND (0702) 46344

CHEQUES/MONEY ORDERS PAYABLE TO BI-PRE-PAK LTD.

3				(BLODE DAY		220/224	WEST
	ROAD	WESTCLIF	F-ON-SEA,	(BI-PRE-PAK ESSEX SS0 9DF	£10.j,	220/224	WEST
	Please	send				************	

for which I enclose ?

Inc. V.A.T

NAME ADDRESS

TAMBA ELECTRONICS

QUALITY PRODUCTS FOR HI-FI, DISCO. P.A. GROUP AND CLUB USE

A BRAND NEW RANGE OF AMPLIFIER MODULES 5 to 100 WATT/RMS

Choose the power you need from these five pure complementary amplifiers Two-year quarantee

All amplifiers feature a pure complementary symmetry output stage for low distortion and high reliability-the highest grade components (by Mullard-Texas, Plessey-RCA etc.) used throughout

- Suits loads 4-16 ohms (optimum load 8 ohms, TAM50/100/250, 4 ohms TAM500/1000)
- Low distortion (0·1%)
- 20-20,000 Hz ± 1dB
- Silicon circuitry throughout
- Inherently open circuit proof
- Four simple connections



- High sensitivity—100mV
- Low profile (1in high 3½in × 3in)
- 75% efficient
- Glass fibre printed circuit board
- Accepts most mixers/pre-amplifiers

TAM50 5W RMS 25V supply TAM100 10W RMS 35V supply £3.75 £4 · 25 TAM250 25W RMS 45V supply TAM500 50W RMS 45V supply £6 - 95 TAM1000 100W RMS 65V supply 29.80 (all modules carriage free)

POWER SUPPLIES

For 1 or 2 TAM50/100	£4-25 (carr 50p)
For 1 or 2 TAM250/500	£6.95 (carr 50p)
For 1 or 2 TAM1000	£9-80 (carr 50p)

You may order as follows: C.W.O. (crossed cheques, P.O.s, M.O.s etc) C.O.D. (50p extra). We accept Access and Barclaycard—send or telephone your number—do not send your card. Add VAT at 8% to orders for 50-100W units and at 121% for 5-25W

Hours. 9.30a.m.-5p.m. Mon.-Sat. Callers welcome. Tel: (01) 684 0098

TAMBA ELECTRONICS

Bensham Manor Road Passage, Bensham Manor Road, Thornton Heath, Surrey.

Greenbank Electronics (Established 1970) 1970)

Further details free on request.			DL-750E 0-6In DL-747E 0-6in			£1-50 741 Minidip £1-50			250
				CK CHIPS			SOLDERCOR	PINS	
"E" LED DI	SPLAYS			-1224A			100		50p
DL-704E 0-31	in	70p		50253		13.20	1000		€4-00
DL-707E 0-3i	n	70p	MIK	50253		€5 · 50	,,,,,		
DL-728E 2 ×	0-5in	£1·80	OP-	AMPS			DIL SOCKET	S	
DL-727E 2 × 0.5in £1.80		CA 3130 (COS/MOS)			75p 14/16 pin			15p	
CMOS WITH	DISCO	JNTS! (Any m	ix: disc.	10% 25 + . 25	% 100 +	+)			
CA 3130	0.75	4033/	1 - 20	4067/—	3 - 10	14160/-	0.95	14530/	0.75
4000/14000	0 - 15	4034/14034	1.65	4068/14068	0 - 20	14161/	0.95	14531/-	1-45
4001/14001	0 - 15	4035/14035	1.00	4069/14069	0 - 20	14162/-	0.95	14532/4532	1-25
4002/14002	0 - 15	4036/-	2.20	4070/14070	0 - 45	14163/		14534/	6.80
4006/14006	1.00	4037/	0.80	4071/14071	0.20	14174/-		14536/	3 - 30
4007/14007	0 - 15	4038/14038	0.90	4072/14072	0.20	14175/-	0.85	14537/	11.00
4008/14008	0.80	4039/	2.20	4073/14073	0-20	14194/-		14539/-	1.00
4009/14009	0 - 45	4040/14040	0-90	4075/14075	0-20	4700/-	1,50	14541/	1 - 35
4010/14010	0 - 45	4041/-	0.70	4076/14076	1 . 30	7083/-		14543/	1-65
4011/14011	0 - 15	4042/14042	0.70	4077/14077	0.45	14501/-	0.15	14549/	3 - 40
4012/14012	0.15	4043/14043	0-85	4078/14078	0.20	14502/45	02 1.05	14552/	8 - 76
4013/14013	0 - 45	4044/14044	0.80	4081/14081	0 - 20	14505/-	3 - 65	14553/	3.75
4014/14014	0.85	4045/-	1 - 20	4082/14082	.0 - 20	14506/-	0.50	14554/	1 1 - 35
4015/14015	0.85	4046/14046	1 - 15	4085/	0.60	14508/45	08 2 - 55	14555/4555	0.75
4016/14016	0-45	4047/	0.75	4086/	0.60	14510/45	10 1 15	14556/4556	0.75
4017/14017	0.85	4048/	0 - 45	4089/	1.30	14511/45	11 1-35	14557/	3-85
4018/	0.85	4049/14049	0 - 45	4093/14093	0.65	14512/-	1.05	14558/	1.00
4019/14519	0-45	4050/14050	0.45	4094/-	1.60	14514/45	14 2-70	14559/	3 - 40
4020/14020	0.95	4051/14051	0.80	4095/	0.90	14515/45	15 2.70	14560/	1.80
4021/14021	0.85	4052/14052	0.80	4096/	0.90	14516/45	16 1.15	14561/	0.55
4022/14022	0-80	4053/14053	0.80	4097/	3 - 10	14517/	3 - 35	14562/-	4.65
4023/14023	0.15	4054/	1.00	4098/14528	1.00	14518/45	18 1.05	14566/	1 - 35
4024/14024	0.65	4055/	1-10	4099/	1.55	14519/40	19 0 - 45	14568/	2.60
4025/14025	u · 15		1.10	40101/	1.55	14520/45		14569/	3 - 10
4026/-	1.50	4057/	21.55	40104/-	2.00	14521/-		14572/	0 - 20
4027/14027	0.45	4059/—	4-75	40107/-	0.55	14522/		14580/40108	6-95
4028/14028	0.75	4060/	0.95	40109/-	1.90	14524/		14581/40181	3 - 55
4029/	0.95		18 - 92	40108/14580		14526/		14582/40182	1 - 35
4030/14507	0.45	4062/	7 - 75	40181/14581	3 - 55	14527/45		14583/	0.65
4031/-	1-90	4063/	0-95	40182/14882	1 . 35	14528/40		14585/	0.90
4032/14032	0.90	4066/14066	0.60	40257/	2.00	14529/-			

Terms: C.W.O. Add VAT to all prices at 8%. Post etc., U.K. 10p per order. Orders processed same day. Official govt., 'varsity, poly, etc. orders welcomed,

GREENBANK ELECTRONICS (Dept. E9P)

94 New Chester Road, New Ferry, Wirral, Merseyside, L62 5AG, England. Tel: 051-645 3391

OSMABET LTD

amongst other things

LOW VOLTAGE TRANSFORMERS LOW VOLTAME TRANSFORMERS
Prim, 2002-20V a.C., 5V 1.8 60p; 6:3V 1:5A £1-65; 3A
£2-10; 6A CT £3-75; 12V 1:5A £2-10; 3A £3-75; 6A CT
£3-25; 18V 1:5A CT £3-46; 24V 1:5A CT £3-75; 3A CT
£3-25; 5A £1; 5A £11-25; 12A £16-50; 40V 3A CT £7-50;
50V 6A CT £18-75; 25V 2A + 25V 2A £7; 12V 4A + 12V
4A £7.

LT TRANSFORMERS TAPPED SEC, Prim 200/240V 0-10-12-14-18-18V 2A, £4; 4A, £5:25. 0-12-15-20-24-30V 2A, £4:50; 4A, £8:75. 0-5-2-30-40-50V 1A, £4:85; 2A, £6:75. 0-40-50-60-80-100-110V 1A, £7.

2A, (8, 75, 0-40-30-60-80-100-110V 1A, 87, MIDOST RECTIFIER TRANSFORMERS
For FW rect, 200/240V a.c., 6-0-8V 1-5A, or 9-0-9V 1A
11-80 sech; 12-0-12V 1A, or 20-0-20V 0-75A, or 6-0-9V
0-3A, or 12-0-12V 0-25A, or 20-0-20V 0-15A, or 6V
0-5A + 8V 0-5A, or 9V 0-35A + 9V 0-35A, or 12V 0-25A
+ 12V 0-25A, or 20V 0-15A + 20V 0-15A, all at 12 sech.

COUDSPARKERS

2jin 8 or 75Ω, 2jin 8 or 25Ω, 3in 3, 8 or 35Ω, 3jin 15Ω,

1 each; 8 × 5in 3, 8 or 25Ω, ₹1·75; Goodmans

6jin twin cone, h-fl. 4Ω, £2·50; 7 × 4in, 3·8, 15

or 25Ω, £1·80.

or 2511, 11-30.
"INSTANT" BULK TAPE/CASSETTE ERASER
Instant erasure any diameter tape spool or cassette,
demagnetises tape heads, 200/240V a.c., £3-75.

SYNCHRONOUS GEARED MOTORS 200/240V a.c. Brand new Smiths, built in gearbox, 6 r.p.h., 75p each. PAPER TUBULAR CONDENSERS 4-7mF, 160V, 30 × 20mm, 20p (100 for £10).

SPEAKER MATCHING AUTO TRANSFORMER 12W. 3 to 8 or 15Ω, up or down, £1-65. G.E.C. MANUAL OF POWER AMPLIFIER COVERING VALVE AMPLIFIERS OF 30W TO 400W 35p.

CABLES - CABLES - CABLES

MICROPHONE TWIN H/DUTY, BRAIDED SCREEN Professional cable for stage, studio, outdoor, Pv covered, grey, 20p per metre. Grey: Single cable black, 10p per metre.

MULTI WAY SCREENED, PVC COVERED 36 way £1; 25 way 75p; 14 way 50p; 4 way 14p; 2 way 10p; 1 way 8 pper motre. LOW LOSS CO-AXIAL CABLE 75.01 UHF, white, 12p per metre; VHF, white, 8p per metre.

FLEXIBLE PVC MINI 3-CORE CABLE, 19/8-10MM 100 metres E3. Ideal for speakers, intercoms, etc.

TWIN FIG. 8 CABLE
Polarised, £2-50/100m, Screened stereo £1/15m.

ALL TYPES DOMESTIC AND COMMERCIAL CABLES, ALL SIZES AND COLOURS CONNECTING WIRES. MULTI SCREENED AND UNSCREENED CABLE. TRADE ENQUIRIES INVITED Carriage and VAT acts on all orders S.A.E. ENQUIRIES. LISTS. MAIL ORDER ONLY

46 Kenliworth Road, Edgware, Middx. HAS SYG

LARGE MINISTRY RELEASE

ENABLES US TO OFFER THE FOLLOWING

MARCONI PORTABLE FREQUENCY METER

TF1026/11 100-160MHz Very fine condition

THE LATE MODEL MARCONI OSCILLATOR TF885A/1

in superb condition.
Covering 25Hz to
12MHz sine wave in 3
ranges and 50Hz to
150kHz square wave.
High output 31-6V.
Meter scaled in volts
and 4Bs.

SOLARTRON A.C. MILLIVOLT METER VF252

1.5mV to 150V full scale in 10 ranges. 6in meter ± 1%. GOOD CONDITION.

AVO R.F. SIGNAL GENERATOR— A.M. MODULATION

Freq. range 2-250MHz 240V operation. Suitcase style. Size approx. 15in wide x 10in high x 6in deep.

ALL ITEMS £22·50 each OR 3 DIFFERENT UNITS FOR

260

AVO VALVE TESTER CT160—"THE SUITCASE", Slze approx. 15in wide x 10in high x 11in deep.

CARRIAGE \$2.50 EACH UNIT—EXCESS REFUNDED VAT: ADD 8%

OPEN 9 a.m. to 5.30 p.m. ANY DAY



CHILTMEAD LTD

7/9 ARTHUR ROAD, READING, BERKS. (rear Tech. College) Tet. Reading 582605





Electronic Organ with 4 footages, 11 voices and sustain



Super touch sensitive Plano Kit with special effects

A wide range of keyboard instruments for the D.i.Y. enthusiast. Our low prices are based on component costs only, and no extras. Send large S.A.E. for details.

Keyboards: 4-octave £17·50; 5-octave £24. GU500 Top Octave Generator £12·95. GD500/5 Top Octave Generator and Dividers £35·20. Organ I.C.s: AY-1-0212 £6·23; AY-1-5051 £1·34; AY-1-6721/5 £1·45; AY-1-6721/6 £1·62; AY-1-5050 £1·96. Rhythm Generator AY-5-1315 £5·06. Chord Generator AY-5-1317A £6·18. Priority Latching AY-1-1313 £6·18.

All prices include VAT. Callers only. Construction manual for portable organ £2-25. Catalogue 60p available by post. Telephone for Mail Order Service.



Electronic Musical Instruments

Organ Centre: 12 Brett Road, Hackney, London E8 1JP (01-986 8455). New Component Shop; 40/42a Dalston Lane, London E8 2AZ (01-249 5624)—1 minute walk from Dalston Junction Station. 8 Putney Bridge Road, London SW18 1HU (01-870 4949).

constructors —guides—

This exciting new series provides clear and easily understood descriptions, advice and general help for amateur constructors, students and technicians aimed at breaking down the barriers that often deter beginners in electronics.

AVAILABLE NOW



PROJECT PLANNING AND BUILDING

Morris A. Colwell

This guide will help the constructor to plan, design and lay out his electronic projects. The book explains planning, use of tools, component board layout, the design and layout of chassis and cases, and assembly and wiring.

There is also an extremely useful Appendix.

128 pages 0 408 00229 8

216 x 138mm £1.95 Illustrated

SIMPLE CIRCUIT BUILDING P. C. Graham

This guide provides a logical introduction to general purpose circuits for the home constructor and to converting theoretical circuits into practical layouts. The book covers a wide range of easy to assemble circuits, including switching and logic circuits and their layouts, operational amplifiers, a.c. amplifiers and d.c. power supplies.

128 pages 0 408 00230 1 216 x 138mm £1.95

Illustrated

PRACTICAL ELECTRONIC PROJECT BUILDING

Alan Ainslie and Morris A. Colwell

A concise but informative guide to some of the current popular methods of construction and techniques employed in home construction. Contains hints on finishing and fault-finding methods.

128 pages 0 408 00231 X 216 x 138mm £1.95 Illustrated

Other titles published in this series are: ELECTRONIC DIAGRAMS—0 408 00201 8—£1.80; PRINTED CIRCUIT ASSEMBLY—0 408 00203 4—£1.80; ELECTRONIC COMPONENTS—0 408 00202 6—£1.80

For details of all Newnes Technical Books please write for a free catalogue and watch for announcements in following issues of Everyday Electronics.



Newnes Technical Books

NEWNES-BUTTERWORTHS

Borough Green, Sevenoaks, Kent TN15 8PH

complete DIGITAL CLOCK KITS **TEAK CASES**



NON-ALARM

£9 - 60 + £0 - 76 VAT

ALARM

when ordering by phone or post.

£11.95 + 50.96 VAT

prompt order despatch "DELTA" 4 RED 0.5in LEDs. 12hr display

GENUINE TEAK or PERSPEX CASE

THE RESERVE AND PERSONS ASSESSED.		3	£
Electronic Module excl. case	Kit	10.50	8.00
Electronic Module excl. case	Built	11.00	8 - 50
Complete Clock	Kit	12 · 91	10.36
Complete Clock	Built	16 · 50	14.00
"ALPHA" 4 GREEN 0	5in DIGI	TS 12 c	r 24hr
PERSPEX CASE ONLY		Alarm	Std.
		. £	3
Electronic Module excl. case	Kit	12.00	9.00

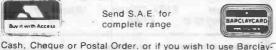
Electronic Module excl. case Built Complete Clock Kit 14 - 00 11-50 Complete Clock Built 17.00 14 - 50 Perspex colours: Black, White, Red, Green, Blue, Orange

"NOVUS" CALCULATORS: 650 Mathbox £5.40; 850 Mathbox £6.75; 4510 Mathematician £16.20; 6020 Statistician £21.60



Send S.A.E. for complete range

card or Access simply quote name, address and card number



PULSE ELECTRONICS LTD

Dept. P.E. 2, 202 SHEFFORD ROAD CLIFTON, SHEFFORD, BEDS.

Telephone: Hitchin (0462) 814477



Brochure, without obligation to:

BRITISH NATIONAL RADIO & ELECTRONICS SCHOOL, Dept. PE96

P.O. Box 156, Jersey, Channel Islands.

NAME .

ADDRESS.

Block caps please



4½in × 3½in METER. 30μΑ 50μΑ or 100μΑ, £3-90. 16p P. & P.

TAPE RECORDER LEVEL METER



500μA, 80p. 10p P. & P.



CARDIOID DYNAMIC MICROPHONE

Model UD-130. Frequency response 50-15 000c/s Impedance Dual 50K and 600 ohms, £7.50. 26p P. & P.

42 × 42mm meters 1mA, 500mA, £2.76. 16p P. & P.

60×45mm meters 50µA. 100µA. 500µA and ImA VU meter, £3.05. 11p P. & P.

Edgewise meters 90mm × 34mm, 500µA, and ImA, £3.40. 16p P. & P.







3 WATT STEREO (II + II) PER CHANNEL AMPLIFIER 64-30. 16p P. & P.

All above prices include V.A.T. LARGE S.A.E. for New List, Special prices for quantity quoted on request.

M. DZIUBAS

158 Bradshawgate • Bolton • Lancs. BL2 IBA

SO AC128 TRANSISTORS. Branded but untested, 57p.
SILICON SOLAR CELLS: 0.5V 5MA 35p; 0.5V 50MA 50p; 0.5V 100MA 60p;
0.5V 200MA 11; 0.5V 500MA 11; 95.
WATT AUDIO I.C. TEXAS SN'6901, 55p sach.
WATT AUDIO I.C. TEXAS SN'6901, 55p sach.
FERRANTI XTZ108 TRANSISTORS, 6 for 57p.
90 ASSORTED TUNING VARACTOR DIODES, Untested, 45p.,
300JF 25 V.W. P.C. ELECTROLYTICS, 15 for 59p.
PLASTIC TRIACS, 50 PIV 63 15p; 400 PIV 63 45p.,
TV SEMICONDUCTORS, R2008 50p; R2010 80p; AY102 40p.
DISC CERAMICS, 0.1pt 60VW20p doz. 0.05pt 90VW, 0.02µF 50VW, 0.01µF
50VW, all 15p doz.
BRANDED 10 WATT ZENERS, 15, 18, 22, 33, 56, 100V, all 30p.
20 AF117-0C170 TRANSISTORS. Untested, 57p.
PLASTIC SCR. 50PIV, 64 15p; 400 PIV 64 40p.
GERMANULW TRANSISTORS, AC141K, AC142K, AC153K, AC176K, AC187K, AC187K, AC187K, 20p each. PLASTIC SCRB. 50PIV. 6A 15p; 400 PIV 6A 40p.
GERMANIUM TRANSISTORS. AC141K, AC153K, AC176K, AC187K,
AC188K, 20p each.
VMF TUBULAR TRIMMERS. 8pF, 8p each.
20 STC 750MA BRANDED DIODE. Assorted. 5op.
50 ASSORTED TRANSISTOR ELECTROLYTIC CAPACITORS, 57p.
100 RESISTORS. ; ; W. 17 different values. 57p.
100 SUB-MINIATURE DISC CERAMICS. Assorted 3-3pF to 0.01µF, 57p.
10 SUB-MINIATURE DISC CERAMICS. Assorted 3-3pF to 0.01µF, 57p.
10 SUB-MINIATURE 10A SILICON BRIDGES. Untested, £1-25.
20 SILICON PHOTO TRANSISTORS AND PHOTO DARLINGTONS.
Untested, assorted. £1.
1,000µF 40VW ELECTROLYTICS. Size 1½in x ½in, 3 for 35p.
100 MULLARD C280 CAPACITORS. 40p each; 4 for £1-35.
100 MULLARD C280 CAPACITORS. Assorted. 57p.
101 MULLARD C280 CAPACITORS. Assorted. 57p.
102 MULLARD C280 CAPACITORS. Assorted. 57p.
103 MULLARD C280 CAPACITORS. Size 2½in x 1½in. 3,300µF
104 MULLARD C280 CAPACITORS. Size 2½in x 1½in. 3,300µF
105 MICAC LIKE TAA 570. Untested with data, 5 for 57p.
25 BC107-8-9 TRANSISTORS. Untested. 57p.
178 A00 AUTO 1.C. With circuits, 85p each.
NEW BOOKS AVAILABLE. Constructing Simple Short Wave Receivers,
100; Constructing Simple Test Gear, 75p. Both by G. Dobbs.
RED LEDs. 6 for 57p.
10 INNING CAPACITORS. 500 + 500 + 17 + 17pF, with SM Drive. 38p.

Please add 20p post and packing on U.K. orders under £2

J. BIRKETT

RADIO COMPONENT SUPPLIERS 25 The Strait, Lincoln LN2 1JF

Tel. 20767

GREENWE

443 Millbrook Road Southampton SO1 OHX Tel:(0703) 772501

All mail orders and callers to this address please—callers only to 21 Deptford Broadway, SE8 (Tel. 01-692 2009) and 38 Lower Addiscombe Road, Croydon

NEW 44 PAGE CATALOGUE 10P + LARGE S.A.E.

Free with orders over £2

DIGITAL I.C.s

7400	10p	7450	13p	7495 82p
7401	12p	7451	12p	7496 72p
7402	12p	7453	120	74107 32p
7404	15p	7454	12p	74121 30p
7405	20p	7460	12p	74122 46p
7406	25p	7472	24p	74123 540
7408	12p	7473	240	74132 48p
7410	11p	7474	240	74150 146p
7413	25p	7475	46p	74154 120p
7414	54p	7476	240	74155 82p
7420	12p	7483	78p	74157 56p
7430	12p	7486	35p	74159 1680
7432	160	7490	40p	74174 92p
7437	16p	7491	64p	74179 100p
7440	13p	7492	45p	74180 100p
7447	720	7493	45p	74367 100p

DIL Sockets—8 pin 12p; 14 pin 13p; 16 pin 14p, 100 + less 25%.

LINEAR I.C.s

741 25p; 555 40p; 723 (TO99) 50p Plastic Voltage Regulators: TO126 case 5V 600mA 80p, 12V 500mA

TRANSIS	TORS	BD131	38p
AC127	15p	BD132	40p
AC128	15p	BFY50	15p
AC176	16p	BFY51	15p
AC187	18p	BFY52	15p
AC188	18p	TIP41A	60p
AD161	35p	TIP42A	75p
AD162	35p	T1P2955	96p
BC107	10p	TIP3055	42p
BC108	10p	2N2219	28p
BC109	10p	2N2369	22p
BC109C	15p	2N2646	42p
BC147	10p	2N2926G	12p
BC148	10p	2N3053	18p
BC149	10p	2N3054	49p
BC157	10p	2N3055	38p
BC158	10p	2N3440	54p
BC159	10p	2N3442	£1 -20
BC161	18p	2N3702	10p
BC182	12p	2N3703	10p
BC183	12p	2N3704	10p
BC184	12p	2N3705	10p
BC212	14p	2N3708	10p
BC213	14p	2N3819	220
BC214	14p	2N4059	10p
BCY70	15p	2N4418	10p
BCY71	15p	2N5294	30p
BCY72	15n	40673	50n

DIODES AND LEDS AND SCR'S

DIODES AND LEDs AND SCR's
500V 5A SCR 459; 400V 2A Triac 409;
Diac BR100 259; 400V 15A Triac 11-99.
ORP12 459; MRD450 409; TIL209 69.
LED 159; 0-2in LED Red 22p; green.
Yellow or amber 24p
1N4002 5p; 1N4004 6p; N14007 5p;
1N4002 5p; 1N4004 6p; N14007 3p;
1N4148 4p; BY127 129; 100V3A 12p;
400V3A 15p; OAB1 5p; OAS1 5p
50V 1A bridge 22p; 800V 1A 40p;
250V 2jA 40p
50V 30A rect + or = stud 40p.
Zeners—400mW BZY88. All voltages
from 3V to 30V 10p
1-3W plastic from 3V to 200V 20p

RESISTORS

Carbon film 5% ‡W miniature. All values in E12 series from 1Ω to 10MΩ (over In EI2 series from 111 to 10MI2 (over $1M\Omega$ 10%) 1½p each. Metal Film 5% 1W, All values in E12 series from 27Ω to $10M\Omega$ 2½p. 1% and better—S.A.E. for lists of over 250

Wirewound 2 \sharp W 0·25, 0·33, 0·47 1 Ω 8p, Wirewound 5W all values from 1 Ω to 47K 10p each.

TRANSFORMERS

TRANSFORMERS
6-0-6V 100mA 80p; 9-0-9V 100mA 95p; 12-0-12V 50mA 90p; 12-0-12V 100mA 11; 12-0-12V 100mA 11; 12-0-12V 110mA 11; 12-0-12V 110mA 12; 80; 20V 55mA 90p; 12V 100mA 12; 90V 50mA 83p; 6-3V 14ME 1-85; 6-0-6V 14ME 12-30; 12V 14ME 1-85; 6-0-6V 14ME 12-30; 12V 14ME 1-80; 25V 14ME 1-80; 25V 14ME 1-80; 25V 14ME 1-80; 25V 14ME 1-80; 12V 20ME 1-80; 12V 14ME 1-80; 12V 20ME 1-80; 12V 14ME 1-80; 15V 20ME 1-80; 15

WIRE

Enamelled copper wire on 202 reels SWG/price: 16/32p, 18/34p, 20/38p, 22/38p, 24/40p, 26/42p, 28/44p, 30/48p, 32/48p, 34/50p, 36/52p, 38/54p, 40/58p.

RE CHOKES

0.75, 6.8, 10, 27, 47, 68µH, all 10p each; 1.5, 2.5, 5.0, 7.5, 10mH, all 30p each

CAPACITORS

Ceramic plate, 22pF to 1,000pF 2p; polyester 1,000 to 6,800pF 5p; 0.01, 0.015, 0.022, 0.033, 0.047, 0.068, 0.1mF 4p; 0.15, 0.22mF 5p; 0.33 6p; 0.47 8p; 0.68 10p; 1mF 12p; 2.2mF 18p; 3.3mF

0-58 10p; 1mF 12p; 2-2mF 18p; 3-3mF 24p; 1,000pF, 10,000pF 15p; 0-1µF, 0-2µF, 0-2µF, 195p; 195p;

VEROBOARD

100 sq.in good size offcuts. Mixed, or all 0.1 £1.30.

ALUMINIUM BOXES

Complete with base and PK Screws.

AB7	133 × 70 × 38mm	50p
AB8	102 × 102 × 38mm	50p
AB9	.102 × 70 × 38mm	47p
AB10	102 × 133 × 38mm	50p
AB11	102 × 64 × 51mm	47p
AB12	76 × 51 × 25mm	44p
AB13	152 x 102 x 51mm	85p
AB14	178 × 127 × 64mm	85p
AB15	203 × 152 × 76mm	£1-50
AB16	254 × 178 × 76mm	£1-80
AB17	254 × 114 × 76mm	£1.50
AB18	307 × 128 × 76mm	£1.75
AB19	307 × 203 × 76mm	€2-00
AB23	102 × 102 × 64mm	80p
AB24	133 × 102 × 64mm	90p
AB25	152 × 102 × 76mm	\$1.00

VEROBOXES AND CASES

VEROBURES AND CASES

Professional 2 part boxes made of dark and light grey high impact polystyrene. 2518 120 × 65 × 40mm 22-15 200 150 × 80 × 50mm 22-15 2522 188 × 110 × 60mm 22-15 2520 plng front version, ideal for mixers 2523 220 × 174 × 100/52mm 24-95 Cases, white plastic top and bottom, front and back aluminium panels that siot in Type:

slot in. Type; 1410 205×140×40mm 1411 205×140×75mm 1412 205 × 140 × 110 mm 1237 154 × 85 × 40 mm 1238 154 × 85 × 60 mm 1239 154 × 85 × 80 mm £4 - 20 £1 - 80 £2 - 25 £2 - 75 | 1239 | 154 × 85 × 80mm | 122 × 75 | 1239 | 154 × 85 × 80mm | 122 × 75 × 75 × 136 mm | 123 × 75 × 36 mm | 1

DEVELOPMENT PACKS

DEVELOPMENT PAGES
Save EEEE's by buying a full range of components at one go! All full spec. marked devices, no rejects or old stock. 50V cefamic plate capacitors 5% 10 of each value, 22pf to 1,000pF. Total of capacitors £2-70. CR25 carbon film resistors, ‡ watt 5% 10 of each value 10 to 1MD, total 510 tel-00.

Extended range, 1 ohm to 10M 850 resistors £8:30.

resistors 18:30.
Electrolytics, wire ended 25V working 10 each of: 1, 2-2, 4-7, 10, 22, 47 and 100mF 70 capacitors for 32-20.
C280 polyesters, 10 of each value; 0.01, 0.015, 0.022, 0.033, 0.047mF, 170 caps \$4.00.

26-eers. 400mW 5% BZY88, 10 each 3V to 30V total 260 £14-00.

‡ pack. 5 of each value £8-20.
Tantalum Bead caps. 14 values from 0-135 to 100-3, 10 of each total 140 caps. £11-00

caps £11.00.

See Practical Wireless for details of packs of components, surptus goods, etc. All prices quoted include VAT. Add 15p postage on orders under £2. Most orders despatched on day of receipt. SAE with enquiries. Send 10p for Multimeter catalogue—free on request on orders over £3. Official Orders accepted from Schools, etc. Export/wholessle enquiries welcome. Surplus components always wanted.

SINCLAIR IC20

IC20 10W+10W atereo IC amplifier kit with free booklet and printed circuit, £4-95. PZ20 Power supply kit for the above, £3-95. VP20 Volume, tone-control and preamp kit, £7-95.

Send S.A.E. for free leaflet. IC12 AMPLIELER

6W IC audio amp with free data and printed circuit, 1-95*.

DELUXE KIT FOR JC12

Contains extra parts for the pcb and volume and tone controls. Mono version \$2.33. Stereo \$4.95.

JC12 POWER KIT Supplies 25V 1A, £3-55.


JC12 PREAMP KITS

Type 1 for magnetic pickups, mics and tuners. Mono £1-50, Stereo £3. Type 2 for ceramic or crystal pickups. Mono 88p, Stereo £1-78.

Sand S.A.E. for free leaflet.

S-DECS AND T-DECS*

S-DeC £2-24 T-DeC £4-05 u-DeCA £4-45 -DeCB £7 - 85



FERRANTI ZN414

IC radio chip £1-44. Extra parts and pcb for radio £3-65. Case 90p. Send S.A.E. for free data.

SINCLAIR PROJECT 80 AUDIO

MODULES

FM tuner £13-25. Q16 £9-50, PZ5 £3-95. PZ6 £8-70. PZ6 £9-10. Trans for PZ8 £5-60. Z40 £5-75. Stereo 80 £11-95. Project 805Q £18-95. Quad decoder £14-95.

BI-PAK AUDIO MODULES

S450 Tuner £18-95. AL60 £4-33. PA100 £13-45. MK60 audio kit £27-20. Teak 60 £9-95. Stereo 30 £15-95. TC30 £4-60. AL250 £16-15. Send S.A.E. for free data.

SAXON ENTERTAINMENTS AUDIO MODULES

SA1208 £18-95, SA1204 £13-30, SA608 £11-95, SA604 £10-30, PM1201/8 £11-45, PM1202/8 £14-95, PM1202/4 £14-95, PM301/8 £8-70, Send S.A.E. for free leaflet.

SINCLAIR BLACK WATCH

Fully assembled with black strap, £20.95*. Bracelet, £2*.

SINCLAIR CALCULATORS*

Scientific N/A. Cambridge % £7-35. Cambridge Scientific £11-45. Oxford 100 N/A. Oxford 300 £13-30. Programmable Scientific with free mains unit £24-95. Mains adaptors: for Oxfords £3-19; for Cambridge and Scientific £3-15.

CBM CALCULATORS*

796MD 8 digit, %, memory £5-98, 897D 8 digit, %, 4 function memory £6-45. SR7919D 8 digit or 5+2, memory, trig, log, pi, powers £1-90. SR1800 10 digit scientific £25-5. SR4148R 14 digit rechargeable scientific £21-95. Mains adaptors £3 · 20.

CASIO CALCULATORS*

Personal Mini 6 + 6 digits, squares, powers, reciprocals £4-45. Pocket 85 8 digits, %, const. £6-95. Memory 8R 8 digits, %, memory, const £6-95. Pocket Mini P-810 £6-95. FX20 £16-95. Melins adaptors £3-95.

NOVUS CALCULATORS*

750 6 digit £5-45. 835 8 digit, %, const. sq root, 4 function memory £7-40. 4525 10 digit programmable scientific £45-80. 4510 £13-25. 4515 £17-85. 4520 £22-65. Free charger with 4515, 4520 and 4525. Mains adaptors for other models £4-20.

MISTRAL 24 HR. DIGITAL CLOCK KITS*

Includes pcb, power supply, case, in display, chip and all parts. Kit £10-95. Built £12-50. Also Mistral 2, de luxe assembled version with alarm and tilt sleep-over facility

NATIONAL MA1001H DIGITAL CLOCK MODULE*

Complete module including the display and clock chip fully assembled on a 11tin x 3in pcb. Just add a power supply, switches, etc., to produce a 24 hr. clock with alarm and auto-dim. 28-55.

Send S.A.E. for our Digital Clock leaflet

PRINTED CIRCUIT KIT £3-95*

Make your own printed circuits. Contains etching dish, 100 sq. in of pc board, 1lb ferric chloride, etch resist pen, small drill bit, laminate cutter.

SWANLEY ELECTRONICS

Dept. PE, PO Box 68, Swanley, Kent

Battery Eliminator Bargains STABILIZED POWER UNITS*

Millenia series. Switched 1-30V in 0-1V steps. 1A output: Kit £13-45; Kit + case £14-40; Built £18-40. 2A output: Kit £13-95; Kit + case £16-90; Built £20-65.

6-WAY SPECIAL £5 . 20 Switched output of 3/41/6/71/9/12V at 500mA.

6-WAY DOUBLE RADIO MODEL 26-20 Switched output

+ 3/4] + 4/6 + 6/ + 7/9 + 9/12 + 12V at 250mA. Also 15/18/24V single. 3-WAY MODEL

Switched output of 6/7½/9V at 250mA with 4-way multi-jack plug and free matching socket, \$2-95*.

RADIO MODELS

50mA with press-stud battery connectors. 9V £3-25. 6V £3-45. 9 + 9V £4-45. 6 + 6V £4-45. 4\frac{1}{4} + 4\frac{1}{4}V £4-45. Also 9V 300mA £3-95.

CASSETTE MAINS UNITS

7‡V output with 5 pin DIN plug. 50mA £3-45. 300mA £3-95.

CAR CONVERTORS

Input 12V d.c. Ouput 6/74/9V d.c. 1A regulated, £4-75°.

BATTERY ELIMINATOR KITS

Send S.A.E. for free leaflet on range. 100mA radio type with press-stud battery terminals. 4½V £1-95.6V £1-95.9V £1-95.

\$2.1-95. 6V £1-95. 9V £1-95.

100mA double radio type with press-stud battery terminals. 4½V + 4½V £2-90, 6V + 6V £2-90. 9V + 9V £2-60.

100mA cassate type with 5 pin DiN plug. 7½V £1-95.

Stabilized 8-way type transistor stabilized to give low hum. 3/4½7/49/21/518V 100mA £3-15; 500mA £4-85.

Heavy duty 13-way types 4½67/8½/11/32/14/17/22/125.

28/32/4/2V 1 amp model £4-40. 2 amp model £3-95.

Car Convertor kit. Input 12V d.c. Output 6/7½/9V d.c. 1A regulated £2-95.

MAINS TRANSFORMERS ..

6-0-6V 100mA 95p. 9-0-9V 100mA 95p. 18V 1A £1-88. 0, 12, 15, 20, 24, 30V 1A £3-80. 12-0-12V 100mA £1-05. 0, 12, 15, 20, 24, 30V 2A £4-95. 20V 2\(\frac{1}{2}\)A £2-25.

Post 30p on orders under £2, otherwise free. Prices include VAT (Overseas customers deduct 7% on items marked *, otherwise 11%). Official orders welcome.

ELECTROTI

SPECIALISTS IN ELECTRONIC TIMEKEEPING

ELECTRONIC DIGITAL ALARM CLOCK MODEL EC3



* LARGE 4 DIGIT DISPLAY * 24 HOUR ALARM * A.M./P.M. INDICATOR * BRIGHTNESS CONTROL * FLASHING SECONDS INDICATOR * ATTRACTIVE WHITE CASE * 5 MINUTE REPEATING SNOOZE ALARM

Complete Built Clock

£14 inc. VAT

Continuous



Features: * HOURS * MINUTES

Readout utilising

Liquid

Crystal

Display with

Backlight for

night reading

* SECONDS

* DATE

Gold

Rhodium

£39.95 inc. VAT £41.50 inc. VAT

LCD MODEL TLC4 **LED MODEL TLE5**

Features: * HOURS

* MINUTES * SECONDS + DATE

* DAY OF WEEK

£29.50 inc. VAT

Gold or Rhodlum plated

THE "MISTRAL" 1 DIGITAL CLOCK



* PLEASANT GREEN DISPLAY * PULSATING COLON * 12/24 HOUR READOUT * PUSH BUTTON SETTING * FULLY ELECTRONIC * BUILDING TIME 1 HOUR

Complete Kit **Built Clock**

£11.07 inc. VAT

£14.95 inc. VAT

We are proud to announce the opening of our new showroom in which you will find one of the largest ranges of digital electronic clocks and watches available in the U.K. So why not call and see us? One year's guarantee with all models. Electronic accuracy to within seconds per week.

ELECTROTIME, Dept. 3/7, 11 Shepley's Yard, Shopping Precinct, Town Centre, Chesterfield, Derbyshire. Tel. (0246) 35804
Please supply i enclose cheque/postal order
NAME
ADDRESS

WENTWORTH RADIO

1a Wentworth Court, Alston Road, Barnet

		1010	pilon	0. 01-440	0405,	01-441 23	20		
INTE	GRA	ATED (CIR	CUITS					
ETTR6016	£2-15	TBA120S	90p	TBA540	£2 · 10	TBA673	£2-65	TBA990Q	£2-90
TAA550	22n	TBA480Q	21-00	TBA540Q	£2 - 50	TBA750Q	£2 - 25	TCA270Q	£2-00
TAA700	£3 · 25	TBA5200	£2-50	TBA550Q	£2 - 50	TBA800	950	TCA270SC	
TAA840	€2 - 30	TBA530CQ	£1·50	TBA560Q	£2·50	TBA920Q	£2-90	TDA440	£2-80
SEM	CO	NDUC	TOF	RS					
2N696	12p	2N2369A	15p	BF337	25p	E5386	180 *	TIP32C*	21-08
2N697	13p	2N2646	440	BFT42	40p	MJE340	36p	TIS90	190
2N698	230	2N2904	160	BFX29	280	OA47	60	TIS91	180
2N699	340	2N2904D	190	BFY50	16p	OA90	6p	BA100	10p
2N706	11p	2N2906	140	BR100	20p	OA91	60	BA144	15p
2N708	14p	2N4287	17p	BR101	30p	OL70	120	BA145	20p
2N914	140	2N4288	180	BRY39	40p	IN4002	60	BA148	14p
2N918	31p	BF160	20p	BSY51	20p	IN4006	90	BA154	12p
2N1132	210	BF167	250	BT106	950	IN4148	6p	BA155	18p
2N1131	20p	BF173	21p	BU105/02	\$2.00	2N697	15p	BAX16	20p
2N 1302	14p	BF178	30p	BU105/04	£2 · 40	2N3055	380	BC107	8p
2N 1303	140	BF179	30p	BY103	17p	2N6178	60p	BC108	
2N1304	180	BF180	290	BY126	100	2SC643A	£1.70	BC108C	8p
2N1305	16p	BF181	27p	BY127	10p	2SC1172Y	£2-24	BC109C	90
2N 1306	20p	BF182	35p	BY133	150	TIP29	40p	BC113	10p
2N1307	190	BF183	310	BY164	29p	TIP29A	40p	BC116	16p
2N1308	22p	BF184	160	BYX10	15p	TIP29B	40p	BC116A	170
2N 1309	24p	BF185	200	BZX61CB	15p	TIP29C	48p	BC117	17p
2N1618	190	BF186	250	BZX61C16	150	TIP30	46p	BC119	26p
2N1711	200	BF194	110	BZX61C43	150	TIP30A	50p	BC125	16p
2N2147	70p	BF195	120	BZX61C81	150	TIP30B	48p	BC123	19p
2N2148	56p	BF196	12p	BZX61C39	160	TIP30C	50p	BC139	26p
2N2218	20p	BF197	140	BZY88C12	12p	TIP31	55p	BC142	25p
2N2219	19p	BF198	180	BZY88C7V8		TIP31A	48p	BC143	23p
2N2220	23p	BF199	180	BZY88C8V2		TIP31B	50p	BC147	
2N2221	190	BF256LC	40p	BZY88C11	12p	TIP31C	860	BC148	9p
2N2222	190	BF259	26p	BZY88C18	12p	TIP32	60p	BC148	9p 9p
2N2368	170	BF271	18p	E1222	32p	TIP32A	58o	BC152	18p
2N2369	16p	BF336	330	E5024	18p	TIP32B	80p	BC154	160
		10.0			- up	III JED	aob	DC 134	100

SPECIAL OFFER

NEW MULLARD ELC1043/05 U.H.F. TUNERS £3.50

All devices top quality. By return service. Trade enquiries welcomed. C.W.O. Minimum order 75p. S.A.E. for complete lists. VAT to be added: 124% Semi-conductors; 8% Integrated Circuits. Postage and packing: add 25p for all orders under £1.50; add extra for airmail

Prices firm to end of 1976

express component service same day turn round

QUALITY—SERVICE RELIABILITY—CARE **FULL SPEC DEVICES** COMPETITIVE PRICES

S.A.E. brings Stock List and Freepost Order Service plus Special Offers of the month

Flint House, High Street Wallingford, Oxon

Tel: (0491) 35529. Telex: 4SP WALFRD 849349

RAIN ICCESS in Radio, Television & Electronics ICS have helped thousands

of ambitious people to move up into higher paid more secure jobs in the field of electronics-now it can be your turn. Whether you are a newcomer to the field or already working in the industry, ICS can provide you with the specialised training so essential to success

Personal Tuition and Guaranteed Success

The expert and personel guidance by fully qualified tutors, backed by the ICS guarantee of tuition until successful, is the key to our outstanding record in the technical training field. You study at the time and pace that suits you best and in your own home. In the words of one of our many successful students: "Since starting my course, my salary has trebled and I am expecting a further increase when my course is completed."

City and Guilds Certificates

Excellent job prospects await those who hold one of these recognised certificates. ICS can coach you for: Telecommunications Technicians Radio, T.V. Electronics Technicians **Technical Communications** Radio Servicing Theory Radio Amateurs **Electrical Installation Work** Also MPT Radio Communications Certificate

Diploma Courses

Colour T.V. Servicing Electronic Engineering & Maintenance Computer Engineering and Programming Radio, T.V. and Audio, Engineering & Servicing Electrical Engineering, Installations & Contracting

Other Career Courses

A wide range of other technical and professional courses are available including GCE.

Post this coupon or 'phone today for free ICS careers guide.

Address

To ICS, Dept. 772X, Intertext House, London SW8 4UJ or telephone 01-622 9911 (all hours)

Age

TRANSFORMERS

100/120 or

250 252

AUTO TRANSFORMERS Ref VA Auto Taps

(Watts)
113 20 0-115-210-240

HIGH VOLTAGE

Mains Isolating Prim. 200/220 d

ALL EX-STOCK-SAME DAY DESPATCH

WITH

23-69† 33-01† 37-88†

42 · 03† 66 · 40† Sec.

2-75

4·93 6·10 7·03

8-46 64 75 150

187

Sec.

VA 60 350

1000

2000

66 67 84 93 300

(Watts) 1 4-06 5-93 6-78 10-57 12-8

MAINS ISOLATING PRI. 120/240 SEC. 120/240

CENTRE SCREEN Ref. VA

112

120/240 TAP

750

1000

1500

2000 3000

30 VOLT RANGE Prim. 200-240V Sec. 0-12-15-20-24-30V Ref. Amps

Amps 0.5

4·0 5·0 6·0 8·0

or 240V

12 and	d or 24 Vo	sit		1 50 VO	LT RANGE	
	ARY 240		LTS		200-240V	
Ref.		nps			19-25-33-4	0-50V
	12v	24v	3	Ref.		
111	0.5	0.25	2.05	No.	Amps	3
213	1-0	0.5	2.71	102	0.5	3 - 83
71	2	1	3-30	103	1.0	4.70
68	3	-	4-60	104	2.0	6 - 37
18	4	2	4-07	105	3.0	7.78
85	. 5	- 1	4-91	106	4-0	9-97
70	6	3	5 - 65	107	6.0	15 - 21
108	8	4	. 6 - 52	118	8-0	16 - 59
72	10	5	6-97	119	10.0	19 - 17 †
116	12	6	7-45	_		
17	16	8	9-27	SCREI	ENED MIN	
115	20	10	13-65	Ref m	A	Volts
187	30	15	17 - 20	238 200)	3-0-3
226	60	30	19 - 08 †	212 1A	. 1A	0-6. 0-6

2·53 4·16 5·54 7·62

200V

200V

£ 5-91 13-46 28-41† 47-65†

	Elecii	IVEGE! AI	Idio access		a. 40c	
	-		SWIT	CHE	s	2.0
OLT RANGE n. 200-240V		SPST	TOGGLE	3	FOR	21-06
0-19-25-33-4	n_sav	DPDT	TOGGLE		FOR	£1.30
0-13-23-00-4	0 30 4	DPDT	SLIDE	6	FOR	80 - 12
Amps	3	ANTEN	SOLDERI	4G II	PANE	
0.5	3 - 63		3-57 18W			£2·99
1.0	4.70		RING IRON			
2.0	6 37	SULDE	FOR ABO	/E C	1.40	
3.0	7.78	SIANL	FUR ABU	F	. 40	

MAGNETIC T			
OPERATING	VOLTAGE	20-45V	only

NO HIDDEN EXTRAS— Prices include VAT and P. & P. EXCE WHERE CARRIAGE WILL BE ACCORDING TO WEIGHT AND DISTANCE—BRS panel meters and multi-meters CALLERS WELCOME (MON.-FRI.) OR SEND STAMP FOR LISTS.

COMPONENT PAKS

200 Mixed value resistors (count by weight)
150 Mixed value capacitors (count by weight)
30 Mixed value precision resistors ½ w 2%
15 Assorted pots & pre-sets
10 Reed switches
3 Micro switches
20 Assorted tag strips

PLEASE STATE PAK REQUIRED

2 + 25W Amplifiers

1 + Per-Amp

CREENED	MINIATURES	- 1	HIGH QUALITY MODULES
CREENED of mA 18 200 22 1A. 1A 3 100 15 330′, 330 17 500, 500 18 1A. 1A 16 200, 200 4 300, 300 (DC) 16 1A. 1A	Volts 3-0-3 0-6. 0-6 9-0-9 0-9. 0-9 0-8-9. 0-8-9 0-8-9. 0-8-9 0-15. 0-15 0-20, 0-20	2 · 27 2 · 66 2 · 03 2 · 12 2 · 82 4 · 02 2 · 03 2 · 89 3 · 27 4 · 78	HIGH QUALITY MODULES 3 WART RIMS AMPLIFIER 5 WART RIMS AMPLIFIER 10 WART RIMS AMPLIFIER 25 WART RIMS AMPLIFIER 125W RIMS AMPLIFIER PRE-AMP for 35-10W POWER SUPPLIES 3-5-10W POWER SUPPLIES 35-10W TRANSFORMER 3-W TRANSFORMER 5-10W TRANSFORMER 5-10W
3 500, 500 H 1A, 1A	0-15-27, 0-15-27 0-15-27, 0-15-27	4·27 5·33	TRANSFORMER 25W
112 500	12, 15, 20, 24, 30	2.83	BSR MINI-DECK

0.78

.02	PRE-AMP for 25W	£15 · 79
03 89	POWER SUPPLIES 3-5-10W	£1-54
7	POWER SUPPLIES 25W	€3 - 56
1	TRANSFORMER 3W	€2-54
I	TRANSFORMER 5-10W	£2-99
	TRANSFORMER 25W	£3 · 38
١	BSR MINI-DECK	
	4 Speed Auto Changer	£7-61
i	BSR P128R	
	Single and Auto (Chassis)	€20 - 54
	Garrard SP25 (Chassis)	€20 - 21
ı	NEW STEREO 30	
ł	Complete Stereo Chassis inc	
1	7 + 7w RMS, Amp, Pre-amp	
1	Supply Front Panel, Kno.	

NEW STEREO 30 Complete Stereo Chassis Inc.: 7 + 7w RMS, Amp. Pre-amp. Power Supply. Front Panel, Knobs (only needs Mains Trans.). Stereo 30 £17-99 Mains Trans. 23-56. Teak veneered cab. £4-54.

£3-70 £3-17 £3-51 £4-67 £17-50 £7-50 1 + Power supply 1 + Transformer 1 + Front Panel 1 + Kit of parts to include on/off switch, neon Ind. Stereo head-phone socket. Plus Instructions

AUDIO KIT 25W

Teak veneered cabinet 162: + 112: + 32:. aluminium chassis. heat sink and front panel brackets plus back panel and sockets etc.

TEAK AUDIO KIT 25W

0100010000	
CARTRIDGES Magnetic Sonotone 100	£5-31
Ceramic E.E.I.CS 2000	£2.72
ALOS GP93-1	62-11
TCC AT55	€4-42

STEREO FM TUNER WITH PHASE-LOCK LOOP
4 Pre-selected stations supply 20-35V. 90mA Max. £22-72

Barrie Electronics Ltd.

3, THE MINORIES, LONDON EC3N 1BJ TELEPHONE: 01-488 3316/7/8 NEAREST TUBE STATIONS ALDGATE & LIVERPOOL ST

88 89 10.0 12-84 80 VOLT RANGE Prim. 200-240V Sec. 0-24-30-40-48-60V Ref 124 126 127 125 123 40 120 121 122 189 Amps 0.5 3-54 4-84 6-78 9-72 11-58 12-54 14-69 2.0 8.0 17-014 10.0

20 - 95†

66 300 0-115-200-220-240 67 500 0-115-200-220-240 84 1000 0-115-200-220-240 93 1500 0-115-200-220-240 95 2000 0-115-200-220-240 73 3000 0-115-200-220-240 11 · 59 17 · 38 20 · 54† 27 · 44† 39 · 46† CASED AUTO TRANSFORMERS 240V mains lead input & USA 2 pin outlets. £4-42 £7-90 Ref 133W 20VA 150VA Ref 4W Ref 67W 500VA 1000VA 2000VA £13 · 32 £19 - 86† £31 - 01† Ref 84W Ref 95W

0-115-210-240 0-115-200-220-240 0-115-200-220-240

ON SITE TOOL ISOLATORS 240 to 110V 500VA to 2KVA (to BS3535) Send for details

TEST METERS AVO 8 MK5 AVO 72 AVO TT 169 AVO MM5 £87 - 33 £26 - 86 £27 - 34 £23 · 48 C13-63 (USSR) inc steel carry case

BRIDGE RECTIFIERS

400V 4A 600V 2A 1000V 2A 500V 10A(PM 7A6)

2A 6A 1A 2A 4A 2A

POWER UNIT CC12-05 Output Switched 3 - 4·5 - 6 - 7·5 - 9 - 12V at 500mA. £5-11

range of light dimmers and lighting control systems

Illustrated is the popular PMSD1000 module. A 1kW slider control dimmer, interference suppressed, 60mm slider range size 4x2x14in. Ideal for law size 41×2×11in. Ideal for low cost stage and disco lighting. Used by schools, theatres, studios, etc. Complete with scale plate, fixing screws and full instructions. £9.06 inc. VAT and postage and packing.

Complete compact light dimmer systems for stage, club and disco lighting, etc.

DD61M (illustrated). channels, six outlet sockets, master control, mains on/off switch, size 23 × 8½ × 5in. Price £140-40 inc. VAT.

DD61-B. Six 1kW channels, using module PMSD1000, lowest cost system. Size16 \(\frac{1}{2} \times 8 \times 5 \times 5 \times 1 \times 1. \) Price £64.50 inc. VAT. DD62M. As DD61M but with six 2kW channels, size $25 \times 10\frac{1}{4} \times 6$ in. Price £205-20 inc. VAT.

Add £2-20 postage and packing for all systems.

The Dimmit range includes rotary and slider control dimmers and sound to light converters for home, entertainment and professional applications. Ratings IkW, 2kW, 3kW.

All products are guaranteed and are supplied with full instructions and applications. Full after-sales service. Technical advice given.

For full information on all modules and lighting control systems send 15p for our illustrated catalogue and price list. Callers welcome, visit our showroom for a demonstration of any of the modules or systems. Mon.-Fri. 9.30 to 6.0 p.m. Sat. by arrangement.

YOUNG ELECTRONICS LTD.

184 Royal College Street, London NW1 9NN Tel. 01-267 0201

A Volume of **Practical Know-how**

can be made using these new-look self binders for PRACTICAL ELECTRONICS to become your most valuable source of reference. With the Easi-Binder current copies can be inserted as they are received, without waiting for the completion of twelve issues.

They are attractively made with the title blocked in gold on the spine with the current (or last) volume number and year. For any previous volume numbers, please advise year and volume and a separate set of gold transfer figures will be supplied.

At £2.10 inc. VAT and postage they are obtainable from:

Post Sales Department, iPC Magazines Ltd. Lavington House, 25 Lavington Street London SE1 0PF

I enclose P.O./cheque value	forbinders at
52.10 each for Practical Electro	nics Vol. No's

Name	
Address	
Date	



SAXON ENTERTAINMENTS LTD

NOW ALSO AT WAI and OXFORD)

WITH SALES & SERVICE 6 DAYS A WFF

POWER AMPS AT LOWER* PRICES MODULE RANGE FROM 30 TO 120 W.R.M.S



- Only 4 connections ■ Distortion typically
- Single supply rail
- Input-240mV Size 6 x 3 x 1in Individually tested and guaranteed

SA1208 120W R.M.S./80 PM1201/8 supply for one module PM1202/8 supply for two modules *SA1204 120W R.M.S./4Ω £11.60 £15 - 30 PM1201/4 supply for one module £11-60 PM1202/4 supply for two modules £15 · 30 SA608 60W R.M.S./8 Q £12-50

PM601/8 supply for one or two modules £10 - 50 *SA604 60W R.M.S./40 PM601/4 supply for one or two modules \$10.50 SA308 30W R.M.S./8 Ω €9.50

PM301 supply for one or two modules €8 - 50

FLINT HOUSE HIGH ST WALLINGFORD OXON OX10 ODE Phone (0491) 35529

SAXON EQUIPMENT IS DE SIGNED AND MADE IN OUR OWN CROYDON FACTORY

FLINT HOUSE

A423

Henley

A 329

M4 to

London & M40

Reading M4 to Wales

Didcot

SYSTEM 7000 **CONTROL UNIT**

00000000000000 9 9 E

- Ready to plug in-no soldering at all Stainless steel front panel Inputs for 2 ceramic cartridges/tape/
- microphone individual deck controls AND left/right fader
- Low noise (-80dB) 20Hz-50kHz ± 1dB CONTROLS—Master, Monitor, Volu Volume. Selector, X-fade, etc

READY BUILT £34 - 50 £49 · 50 Stereo MODULAR FORM ON PCBs with all electronics

£18 · 50 £27 · 50 Stereo Front panel £3.50

SAXON CENTAUR STEREO SOUND-LIGHT MOBILE DISCO

To-day's most challenging value—with sound-light converter, synchronous motor twin turntables, and features that give you professional levels of operation, it still costs under £200 (V.A.T. extra). With full-range heavy duty speakers which pack to make a single complete transportable unit. ABOLUTELY COMPLETE INC. HEADPHONES, CONDENSER MIC. AND CONNECTING CABLES.

- channel sound/light converter, variable speed
- X-fade and P.F.L
- Tape and microphone Inputs Strong wood cabinets, Vynide covered

£199 · 00 Delivered UK





SOUND-LIGHT SEQUENCER

MINOTAUR 100 100 WATT RMS TOTAL RANGE AMPLIFIER

Compatible with all Saxon System 7000 units, this is a superb amplifier readily adaptable to a wide range of applications.

- 100 w.r.m.s into 8Ω Two mixed imputs, wide range bass and treble controls.
- May be operated as a slave amplifier Extremely compact (27cm × 16cm × 10cm)



- Fully protected against all Incorrect loads and short circuits
- Plug isolated terminals ■ Silver anodised facia

£47 · 50

SYSTEM 7000 LIGHTING CONTROL

- Full control of 3kW of fights (1kW/channel)
- Audio control plus sequence plus override
- Variable speed sequence
- Stainless steel two tone panelmatches mixer
- Operates from any amplifier Attractive Bondene case-free standing or panel mounting



£38 · 00

SUPERFECT MODULE On P.C.B. panel mounting £27 - 75 SOUNDLITE 3KW CONVERTER £15 · 50

SYSTEM 7000 MODULAR MIXING

UP to 20 CHANNELS MONO/STEREO/MIXED

- Inputs for all sources inc. mag. cartridge Wide range bass and treble controls W monitor power outlet
- Echo send/return facility Feeds most amplifiers
- With front panels, ready to use
- Individual monitor buttons

Mono Stereo	£8·50 £12·00	MixER Mono Stereo	£8·50 £12·00
PCB Moduli	an anh	PCB Module	ac only

Mono €5.50 Mono 25 - 50 29.00 Stereo



Power Supply 27.50

SAXON STROBES & LIQUID WHEEL

SUPERSTROBE

- 1 flash/2 secs.—up to 20/sec.
 Compact black Bondene case
 Ideal for mobile disco or smaller club

PRO-STROBE

- Giant 80 watt tube
 Discharge energy up to 6 Joules
 External trigger—audio up to 240V
- 150 WATT LIQUID WHEEL PROJECTOR

 Complete with wheel and 150 watt
- Complete with wheel and 150 watt tungsten lamp

 Wide range of extra effects may be attached

Spare wheels £4-90



£29 · 20

NOW

ONLY £17 · 50

NOW

ONLY

£29 · 50



Loudspeakers 12"/50W high grade chassis units:
14000 gauss: presence dome: £14-50

Cabinets Attractive range of speaker and other cabinets ACCESSORIES at our showrooms. Enquiries welcomed. Mics: Headphone: Special Lamps.

PRICES include carr, and packing. VAT must be added to all orders at 8%. C.O.D. 65p extra: S.A.E. all enquiries please.

BARCLAYCARD phone in your number prompt attention. After for prompt attention. All. 4.0 p.m. leave your message on our answerphone. Orders by post-Please make cheques or crossed P.O.'s payable to

SAXON ENTERTAINMENTS LTD. 327-333 WHITEHORSE ROAD, CROYDON, SURREY CRO 2HS

Telephone: 01-684 6385/0098 Shop Hours 9am-5pm, (Lunch 12:30-1:30): Sat. 9:30am-5pm. Prices and specifications subject to alteration without notice.

Mail Order desk 10am-4pm Mon-Frl.

TRADE ENQUIRIES NORMAN ROSE (ELECTRICAL) LTD

London 01-837 9111 Birmingham 021-236 4710 Manchester 061-273 1498 : Bradford, Yorks. 0274 26104

VAT NO. 218 6921 49

RGD ENGLAND 1091983

Practical Electronics Classified Advertisements

RATES: 15p per word (minimum 12 words). Box No. 40p extra. Semi-Display £12'00 per single column inch. Advertisements must be prepaid and addressed to GMG Classified Advertisement Manager, Room 2337, "Practical Electronics" IPC MAGAZINES LTD., Room 2337, King's Reach Tower, Stamford Street, London SE1 9LS. Tel. 01-261 5918

RECEIVERS AND COMPONENTS

NOTICE TO READERS

Whilst prices of goods shown in classified advertisements are correct at the time of closing for press, readers are advised to check with the advertiser both prices and availability of goods before ordering from non-current issues of the magazine.

TTL	SPECT	ACULAR!
(All famous	maker	Priese include MATA

feetil	I AIII OUS	makes.	rrices	include	VAI
7400	12p	7447	80p	74107	29p
7401	13p	7448	82p	74109	54p
7402	13p	7450	13p	74121	31p
7403	13p	7451	130	74122	50p
7404	15p	7453	13p	74123	59p
7405	15p	7454	13p	74141	74p
7406	27p	7460	13p	74145	78p
7408	15p	7472	22p	74150	41.05
7410	13p	7473	27p	74151	69p
7411	20p	7474	28p	74153	65p
7412	16p	7475	47p	74154	€1-35
7413	33p	7476	28p	74155	74p
7414	65p	7480	44p	74157	86p
7417	26p	7483	76p	74160	£1-10
7420	13p	7484 .	97p	74164	£1-35
7422	20p	7485	£1.03	74174	£1.10
7425	26p	7486	29p	74175	92p
7427	26p	7489	£2-50	74181	£2-19
7430	13p	7490	43p	74190	£1.25
7432	25p	7491	60p	74191	£1-25
7437	29p	7492	46p	74192	61.08
7440	13b	7493	46p	74193	€1.08
7441	69p	7495	60p	74195	90p
7442	63p	7496	69p	74196	61.19
7445	80p	74100	97p	IN4148	
ZTX10	8 7p	ZTX300	12p	IN4003	
	Inite	1210214	M		

Intel 2102 IK Memory £3 DL707E 0-3in, Display 69p Min, order £2, P. & P. 20p (1st class) C.W.O. Send S.A.E. for full list

J. C. JONES (Dept. PE21) 46 Burstellars, St. Ives, Cambs. PE17 4XX (Mail Order only)

TURN YOUR SURPLUS capacitors, transistors, etc., into cash. Contact COLES-HARDING & CO., P.O. Box 5, Frome, Somerset. Immediate cash settlement.

R.T. SERVICES (MAIL ORDER ONLY)

77 Hayfield Rd., Salford 6, Lancs.

Tapped Auto Transformer, 240V-110V, 80 watts, £2 P.P. New.

Heat Sinks 5 x 4in, drilled for 2 TO3 transistors. New 65p.

Transformer 240V primary 25 volts at 1½ amps. New £2. P.P.

FM Tuner with R.F. Stage and A.G.C., 3 transistors, neg. earth, $2\frac{1}{2} \times 2 \times 1\frac{1}{2}$ in with circuit, £1.75 P.P.

Crouzet Geared Motors 240V. 5/6/15/20 r.p.m. New £1.75 P.P

Panel with 220 approx. marked IC's only £4:50 inc. VAT. P.P.

Memory Array Panel. £1:50 inc. VAT, P.P. Electrolytic Capacitors, 2,500 at 40V. Size 3 x 11 in. 2 for £1 P.P. NEW.

ransformers. 12-0-12V, 100mA, 9-0-9V, 100mA, 6-0-6V, 100mA, 99p each P.P.

P.C. Board. S/S, 51 x 51 in, 10 for £1.25 P.P. Mixed Pack of C280 series Mullard capacitors. 100 for £1:30 inc. P.P.

ery large quantity of Mullard C280 capacitors. In sacks. Mixed values. Also Mullard electrolytics in sacks. Mixed values. Enquiries invited from bulk buyers.

Tel. 061-236 1541 All prices include VAT and P.P. VALVES, RADIO, TV, TRANSMITTING, INDUSTRIAL. 1930 to 1975. 2,200 types in stock, many obsolete. List 20p. Quotation S.A.E. Postal export service. We wish to purchase new and boxed valves. Dealers, wholesalers, etc., stocks purchased. COX RADIO (SUSSEX) LTD., The Parade, East Wittering, Sussex. Tel. West Wittering 2023.

A-MP 14 PIN DIL IC HOLDERS with non-rev's clip. Ilp each; 10 for £1. Belling Lee Instrument Pointer Knob, 8p; 10 for 20p. Diamond H. 20A, 250v. D.P.S.T. Toggle Świch, 65p each; £5*50 for 10. BZX79 5-1 volts 400 mW, 8p each; 10 for 60p. 11215 IS volt I watt, 10p each; 10 for 90p. IN914 50 for £1. Motorola 2N3055, 50p each, 10 for £4*50. Texas Zener Diodes 6v, 7v, 8v, 9v, 10v, 11v, 12v, 13v, 15v, 16v 18v, 20v, 22v, 39v, all 10w, 20p each Bush set for T.I.P. transistors, 10 for 20p; 100 for £1*75. Sude Sw. S.P.C.O., 15p each; £1*20 for 10. Minimum post 20p. All prices include VAT. All components full spec. FIELD ELECTRIC LTD., 3 Shenley Road, Boreham Wood, Herts, 01-953 6009

Precision Polycarbonate Canacitors

				Car bone			
	V A.C.	RAN	GE	63V D.C.	RANGE	Leakage	
Valu (µF)		nen- e (mn	Price	Value µF	±1%	±2%	±5%
	L	D		0.01-0.2	£1.28	75p	501
0.1	27	12.7	68p	0.22-0.47	£1.32	77p	511
0.15	27	12.7	80p	0.68	21.44	84p	561
0.22	33	16	86p	1.0	\$1.56	91p	60p
0.25	33	16	92p	1.5	£1.74	\$1.16	67
0.33	33	16	990	2.2	£1.98	£1.32	75
0.47	33	19	£1.10	3.3	£2.40	\$1.60	990
0.5	33	19	#1-16	4.7	\$2-82	£1.88	\$1.28
0.68	50.8	19	£1.25	6.8	£3.48	22.32	\$1.47
1.0	50-8	19	£1.87	10	24.98	£3-32	£2.01
1.5	50.8		21.64	15	\$7.14	24.78	\$2.88
2.0	50.8		21.95	22	\$9.66	26-44	
	FALU						£8-90
0.1	0.99	0.22	0.47 0	CAPACITOE	ca-vai	ue ava	ilable:
15.1/	2530	9537	100	68, 1.0, 2	2, 3.3,	4.7, 6.8	µF at
GVIII	O A O	30 V	10.01	F at 16V/20	V or 2	5V; 22·0	μF at

6V/10V or 16V; 33.0µF at 6V or 10V; 47.0µF at 3V or 6V; 100.0µF at 3V. Ail at 12p* each, 10 for £1-10*, 50 for £5*, 100 for £9*.

TRANSISTORS & I.C.'s

| Section | Sect

BRIDGE RECTIFIERS-2; amp: 200V 40p; 350V 45p; 600v 55p.

\$UBMINIATURE VERTICAL PRESETS-0-1W only:
All at 5p* each; 60; 100; 220; 470; 680 ohm; 1k; 2k2;
4k7; 688; 10k; 15k; 22k; 47k; 100k; 320k; 680k; 1M;

2M5; 5M.
PLEASE ADD 20p POST AND PACKING ON ALL
ORDERS. EXPORT—ADD COST OF SEA/AIRMAIL.
Add 8% VAT to all items except those marked with *
which are 12; %
Send S.A.E. for additional stock lists.
Wholesale price lists available to bona fide companies.

MARCO TRADING (Dept. P.3)
The Old School, Edstaston, Wem, Shropshire
Tel: Whixall 464/465 (STD 094 872)
(Proprs. Minleost Trading Ltd.)

Bank of 20 Neons, 80p (20p). 5 Figure Resettable
Counter, 18/22V, works on 12V, £2:50 (60p). Box
with 20 x LA2 Pot Gores + 20 x 1%, cape, £1:75
(80p). Copper Clad Pan. Panels: 5i x 5i lin, 8 for 8:75
12 x 12in, 80p; 17i x 9in, 90p; 8i x 9in, 3 for
12 x 12in, 80p; 17i x 9in, 90p; 8i x 9in, 3 for
12 x 12in, 80p; 17i x 9in, 90p; 8i x 9in, 3 for
13 x 11in, £1:50; double-sided plus 10° x, Ali C. P. 74
Series ICs on Panels, 30 for £1 (20), 100 Ass. S/Mica
Caps, 70p c.p. List 15p. refund on purchase. 7ib
Assorted Components, £2:60 c.p.
J. W. B. RADIO
2 Barnfield Crescent, Sale, Cheshire M33 1NL
Postage in brackets

Mail order only

BRAND NEW COMPONENTS BY RETURN
Ricetrolytic Capacitors 18V, 25V, 50V — 0-47, 1.0,
2-9, 4.7 and 10mF 5p; 22, 4.7 5p; 60V 46p); 100 7p
(50V 8p); 220 8p (50V 10p); 500 11p (50V 18p); 1,000 (16V) 15p, 1,000 (25V) 18p, 1,000 (16V) 22p.
Subministure Tantalum Bead Electrolytics—0-1,
0-22, 0-47, 1-0, 2-2 at 35V, 4-7/26V 11p; 10/25V,
22/16V, 47/6V and 100/3V 12p.
3p; 56-330pF 4p. Ceramic plate 50V E12 series
22-1,000pF and E6 series 1,500-47,000pF 2p.
Polystyrene E12 Series 63V E07,000pF 2p.
Rullard Min. Ceramic Sav Horisonial Mounting—10-1,000pF 3p; 1,200-10,000pF 4p.
Mullard Polysater 260V Vertical Mounting—6811p; 10-13p; 1-68p; 2-2 2pp.
Mylar (Polysater) 80V Vertical Mounting—10-1,000pF 3p; 1,200-10,000pF 4p.
Mylar (Polysater) 80v Vertical Mounting—6811p; 10-13p; 1-68p; 2-2 2pp.
Mylar (Polysater) 90v 10,000 2pp; 90v 0-00,000 0-000,000 2p); 0-04,000 64p.
Miniature Resistors Highstab. E12 Series 5%—6400 - 100 - 100 - 100 C 100 C; 1 Mu p) 1p; Metal Film 4w 10 - 2M20 1-5p; Metal Film 4w 100-2M20 1-5p; Metal Film 4w 170-2M20 1 BRAND NEW COMPONENTS BY RETURN

10 G - 24M H 1-0p, Mach.
1.75p.
1.75p.
1.7448 3p; 1M-4002 5p; 1M-4006 7p; 1M-4007 8p;
BC107/8/9, 147/8/9, 157/8/9, BF194/7 9p.
Fuses 20mm glass, 1½n glass, 1½n ceramic 2p.
Post 10p (free over £4). Prices inclusive of VAT.
THE C.R. SUPPLY CO.
THE CAS SUPPLY CO.

127 Chesterfield Road, Sheffield S8 ORN

COMPONENTS. Resistors. 500 COMPONENTS. Resistors, capacitors, diodes, transistors, pots, coils, etc. Identified, formed leads, fall-out and surplus. Good value at \$1*50. All inclusive (U.K. postal rates only). C.W. O. please to: L. PENSENEY (PE), Bankhead Farm, South Queensferry, West Lothian.

(1:0°		0 - 125	0.2	2	INFRA RED
ILLU	RED	15p	191	p	Axial lead 49p
panel	G/Y	27p	33	D	6mW £1-55 OPTODatafree
clip 1p	ŌR	27p	33p		ORP12 55p
OPTO-ISOLAT TiL111 1 5k 4350 2-5k Avdelbond 2gr	V 150kh V 5MHz	nz £1 z £2·25	SCR's 50 TO5 1A 25 TO66 3A 27	OV 10 5p 2 7p 3	00V 400V Oinc 27p 46p BR100 35p 50p 21p 60p 10A £1-50
AC125-B/7.8 AD161-162-2 AF11-7 AF124-5-6/7 BC 107-8-9 BC109-C BC147-8-9 BC167-8-9 BC167-8-9 BC167-8-9 BC168-7 BC186-7 BC182-3-4-L BC186-7 BC182-3-4-L BC186-7 BC182-3-4-L BC186-7 BC182-3-4-L BC186-7 BC182-3-4-L BC186-7 BC182-3-4-L BC186-7 BC182-3-4-L BC186-7 BC182-3-4-L BC186-7 BC182-3-4-L BC186-7 BF194-5 BF194-5 BF194-5 BF194-5 BF184-4 BSX19-20 CC71 2N706 2N1711 2N2219 2N2904-5-6-7	40p 20p 20p 20p 20p 20p 20p 20p 20p 20p 2	2N2926(C 2N3053 2N3054 2N3055 2N3702:3 2N39034 2N2646 MPF102 2N3819 2N3823 1N40045 1N4006:7 1N4006:7 1N4148 BA100 OA47 OA91 OA OA91 OA OA91 OA OA200 OA202 OP. AMP 709 all	(3) 12p 15p 45p 41p 41p 14 12p 15/6 16p 25p 30p 3p 5p 6p 7p 8p 179 8p 190 7p 7p 8p 7p 8p 7p 8p 7p 8p 7p 8p 8p 7p 8p 8p 7p 8p 8p 8p 8p 8p 8p 8p 8p 8p 8p 8p 8p 8p	VC 5121 121 151 181 723 BR 2A 2A 2A 2A 2A 2A 2A 2A 2A 2A 2A 2A 2A	DLTAGEREGS. V 7805 Plastic V 7805 Plastic V 7812 1 Amp V 7815 1 Amp V 7815 2 1 So S
2N2904-5-6A 2N2926(R)	18p 7	741 B-pin 748 D I L	29p 36p	10:	

PRICES INCLUSIVE + 15p P. & P. (1st class)

ISLAND DEVICES, P.O. Box 11, Margate, Kent

ELECTRICAL

STYLI AND CARTRIDGES. For the best at keenest prices send SAE for free illus. list to FELSTEAD ELECTRONICS (PE), Longley Lane, Gatley, Cheshire, SK8 4EE.

0-032 0-1 0-47 0-03 includes P. & P. Mail Order Only £2-25 includes P. & P. Mail Order Only B. MALLOY, (PE), 66 Woodvale Avenue, Belfast, BTI3 3EX, Northern Ireland. Mail Order Only

FOR SALE

OSCILLOSCOPE. Heath 10.18U unused 250. GRANT, 29/5 Hillmeads Road, Kings Norton, Birmingham,

DISCOLIGHTS. Summer sale. Soundlights (3-channel) £16. Strobes £22. Free catalogue: AARVAK ELECTRONICS, 12a(L) Bruce Grove, London N17. (01-808 8923).

LIMITED OFFER, MM5314 full spec with data 22:65. BC108A (plastic) 10 for 70p; IN4002 10 for 50p. 12:0-12 50MA sub min. 85p. BCY70 7 for £1. MAN3M with data 35p. SP322B (JK flip flop) 15p. Add 10p P. & P. L.B., 43 Westacott, Hayes, Middx. UB4 8AH.

MINISONIC part built including keyboard for sale. FISHER, 54 Waterloo Road, Waterloo, Huddersfield.

WANTED

TOP PRICES PAID NEW VALVES AND TRANSISTORS Popular T.V. and Radio types

KENSINGTON SUPPLIES (B) 367 Kensington Street Bradford 8, Yorks.

BOOKS AND PUBLICATIONS

UFO CHARTS: Prediction Wave: "Anti-OFO CHARTS: Prediction Wave; "Anti-gravity"; Propulsion Theory; Daily Flight Pattern; Optical Transistor Detector Circuit; Radiation/Optical; 3-way MOS Detectors; each 75p. DFM; Programmable Clock; 16 Channel Computerised Recorder; Each circuit £1:20. Newsletter (Technology Sightings Reviews) 60p. R & E PUBLICATIONS, Highlands, Needham Market, Suffolk.

START YOUR OWN BUSINESS REWINDING ELECTRIC MOTORS

This unique instruction manual shows step by step how to rewind motors, working part or full time, without previous experience. Everything you need to know easily ex-plained, including where to obtain materials, how to get all the work you need, etc., etc. A goldmine of information and knowledge. Only £3.65 pus 25p P. & P. From:

MAGNUM PUBLICATIONS, Dept. PES Brinksway Trading Estate, Brinksway Stockport SK3 OBZ

Overseas Distributors wanted.

FREE T.V. CIRCUIT DIAGRAMS

All main British T.V. sets (plus many foreign) All main British T.V. sets (plus many foreign) comprehensively covered in our easy-to-follow T.V. Repair Manuals—4 mono and 3 colour. Just send model no., if colour (fifts, chassis type helps) with £4 and receive the manual covering your set—plus your sets circuit diagram on request free. Set of 7 only £25.

British T.V. Circuit Diagram Manuals—the main mono (over 37 series) for £9.50 and virtually every colour for £16.

Full details of these and other publications from:

T.V. TECHNIC

76 Church Street, Larkhall, Lanarks, ML9 JHE Tel. (0698) 883334

SERVICE SHEETS

SERVICE SHEETS for radio, TV, tape re-corders, stereo, etc., with free fault-finding guide, 50p and S.A.E. HAMILTON RADIO, 47 Bohemia Road, St. Leonards, Sussex.

BELL'S TELEVISION SERVICES for service sheets on radio, TV, etc., 75p plus S.A.E. Colour TV service manuals on request. S.A.E. with enquiries to B.T.S., 190 Kings Road, Harrogate, N. Yorkshire. Tel. 0423 55885.

SERVICE SHEETS, radio, TV, etc. 10,000 models. Catalogue 24p plus S.A.E. with orders-enquiries. TELRAY, 154 Brook Street, PR1 7HP.

LADDERS

LADDERS, varnished, 20ft. 9in. extd., 220-50. Carr. £1-90. Leaflet. Alloy ext. and loft ladders. Immed. despatch. THE LADDER CENTRE (PEE), Halesfield (1), Telford, Salop. Tel. 586644. Order C.O.D.

EDUCATIONAL

TECHNICAL TRAINING.

Get the training you need to move up into a higher paid job. Take the first step now-write or phone ICS for details of ICS specialist homestudy courses on Radio, TV. Audio Eng. and Servicing. Electronics. Computers; also self-build radio kits. Full details from: ICS SCHOOL OF ELECTRONICS, Dept.

771X, Intertext House, London, SW8 4UJ. Tel. 01-622 9911 (all hours).

RADIO AMATEURS EXAMINATION. City and Guilds. Pass this important examination and obtain your G8 licence, with an RRC Home Study Course. For details of this, and other courses (GCE, Professional Examinations, etc.) write or phone: THE RAPID RESULTS COLLEGE, Dept 481, Tuition House, London, SW19 4DS. Tel: 01-974 7272 (Careers Advisory Service) or for a prospectus only ring 01-946 1102. Service) or for a prospectus only ring 01-946 1102 (24 hr recording service).

CITY & GUILDS EXAMS.

Study for success with ICS. An ICS Study for success with ICS. An ICS homestudy course will ensure that you pass your C. & G. exams. Special courses for: Telecoms. Technicians, Electrical Installations, Radio, TV & Electronics Technicians, Radio Amateurs. Full details from: ICS SCHOOL OF ELECTRONICS, Dept.

771X, Intertext House, London, SW8 4UJ. Tel. 01-622 9911 (all hours).

TELEVISION

16 MONTHS' full-time practical and theoretical training course in Radio and TV Servicing (Mono and Colour) for beginners, with GCE (or equivalent) in Maths & English. 13 WEEKS' full-time Colour TV Servicing course. Includes 100 hours practical training. Mono revision if necessary, Good electronics background essential. NEXT SESSION commences on September 13th.

Prospectus from London Electronics College, Dept. A9, 20 Penywern Road, London SW5 9SU. Tel. 01-373 8721.

COLOUR TY SERVICING.

Learn the techniques of servicing Colour TV sets through new homestudy course approved by leading manufacturers. Covers principles, practice and alignment with numerous illustrations and diagrams. Other courses for radio and audio servicing. Full details from: ICS SCHOOL OF ELECTRONICS, Dept.

771X, Intertext House, London, SW8 4UJ. Tel. 01-622 9911 (all hours).

MISCELLANEOUS

H.M. ELECTRONICS

275a Fulwood Road, Broomhill, Sheffield S10 3BD



Give your project that professional looking finish. Build it in a BEC. Dry transfer lettering now available

ORION cabinet still available punched or unpunched. Send 15p (refundable) for leaflets.

PRINTED CIRCUITS and HARDWARE

Readily available supplies of Constructors' hardware, Aluminium sheet and sections. Printed circuit boards, top quality for individual or published designs.

Prompt service.

Send 15p for catalogue.

RAMAR CONSTRUCTOR SERVICES Masons Road, Stratford on Avon Warwicks. Tel. 4879

DO-IT-YOURSELF LOUDSPEAKERS for hi-fi are our speciality. Full range of components and accessories including chassis speakers, cross-overs, sound absorbent, grille fabrics, etc., always available. We stock the fabulous value Helme speaker kits (complete with full and easy instructions), also Peerless and Wharfedale kits. Just about the lowest prices anywhere! Send 8½p stamp for bargain list to: AUDIOSCAN, Dept. PE-976, 4 Princes Square, Harrogate, North Yorkshire.

BURGLAR ALARMS Supplies and equipment

Special Offer—Large size PRESSURE MATS 21-20



75p

MAGNETIC CONTACTS with magnet. Flush and Surface

BELL8, SIRENS, ALARM-UNITS, CABLE, BELL COVERS, WINDOW FOIL, VIBRA-TION CONTACTS. Send S.A.E. for free cat.

COMPLETE KIT. FANTASTIC VALUE Everything you need-only

Please add V.A.T. at 121% plus 50p P.P.

A. D. ELECTRONICS, Warbreck Moor Aintree, Liverpool L9 OHU. 051-525 3440

12 VOLT FLUORESCENTS

35% OFF RRP

MADE BY THORN LIGHTING. Ideal for Caravan, Boat, Tent, Emergency Lighting etc. All lamps guaranteed for 12 months.

203 21 Ins 13 watt

£4.00

All lamps have On/Off Switch, Wrong Polarity Protection Device and Diffuser.

C60 CASSETTES 320 C90 CASSETTES 450 All Cassettes in Plastic Case with Index and Screwed Assembly.

All prices include VAT. Add Postage 5p in £1. Quantity Discounts. 10 Units 5% 10 Units 5% 50 Units 7%

SALOP ELECTRONICS 23 WYLE COP SHREWSBURY Tel. 53206

I.C. EXPERIMENTER'S KITS

I.C. EXPERIMENTER'S KIT'S

Learn about modern electronics with our new series of Kits on digital logic techniques. Each Kit contains specially selected I.C.s, Holders, Veroboard, L.E.D.s, and Instructions.

Available at 33*50 each (including P. & P.)

Kit One—Gates Kit Two—Flip-Flops

Kit Three—Shift Registers

Kit Fou—Counters Kit Five—Displays

S.A.E. for further details to:

AUTOMATED HOMES
69 High Street, Ryton, Coventry CV8 3FJ
(Mail Order Only)



GLASS FIBRE P.C.B.'s

From your own tape, film or ink master Send S.A.E. for quotation PRACTICAL ELECTRONICS printed circuit boards in glass fibre, drilled and tinned. Radio Control System June to Aug. 76. Com-plete set of 8 boards £5:30p. Digital Frequency Meter May to June 76. Complete set of 4 boards £4.20p. C.W.O. please. PROTO DESIGN, 4 Higheliffe Way, Wickford, Essex SS11 8LA

SUPERS INSTRUMENT CASES by Bazelli, manufactured from heavy duty pvc faced steel. Hundreds of people and industrial users steel. Hundreds of people and industrial users are choosing the cases they require from our vast range, competitive prices start at a low 75p. Examples: width, depth, height, 8in.×5in×3in, 2:40; 10in×6in×3in, 2:20; 10in×8ln×3ln, 2:55; 10in×6in×3in, 2:30; 10in×8ln×3ln, 2:360; 1ln×10in×1ln×1to choose from Prompt despatch. Free literature (stamp would be appreciated): BAZELLI, Dept. No. 23, St. Wilfrid's, Foundry Lane, Halton, Lancaster LA2 6LT.

TRANSMIT!

★ Unique TRANSMITTER RECEIVER Kit. No licence examinations or tests required to operate this transistorised equipment. Easy to build. Get trans-mitting. Send £7°95 plus 20p P. & P.

* Psychedelic MINI-STROBE Kit. Take a pocket-sized lightning storm to Disco's and parties. 'Brain-freeze' 'em with vari-speed stop-motion flashes. Includes super case too. Send £3.50 plus 20p P. & P.

(All prices include V.A.T.)

Send remittance to:

BOFFIN PROJECTS 4 CUNLIFFE ROAD STONELEIGH, EWELL, SURREY (Mail order U.K. only)
Or for more details, send 20p for lists

ENAMELLED COPPER WIRE

S.W.G.	Ilb reel	lb reel
10 to 19	€2.40	£1:35
20 to 29	€2:45	£1:40
30 to 34	€2.60	£1.50
35 to 40	€2.85	£1.60
	prices are inclusive of packing in the U.K.	f postage and

COPPER SUPPLIES

102 Parrswood Road, Withington, Manchester 20 Telephone 061-445 8753

QUALITY ASSORTED nuts, screws, washers. Brass and steel. Various sizes. Approx. 6oz 65p inclusive: BRITTAIN, The Bungalow, Buckhurst Lanc, Sunninghill, Berks. SL5 7QB.

RADIO-CONTROL JOYSTICKS

XTALS-SERVO MECHANICS-TXCRX -MINIATURE PLUGS/SOCKETS, ETC. S.A.E. OR PHONE EVENINGS FOR DETAILS

- MODELGEAR, 58 Lowther Grove
- Garforth, Leeds L825 1EW &
- D Tel. 097-38 4355 evenings

COLCHESTER'S COMPONENT SHOP open Sunday-Friday, 12-6 p.m. J. K. ELEC-TRONICS, 11 Mersea Road. Tel. 64433.

LOW COST — HIGH EFFICIENCY AUDIO SCILLATOR £18



RANGE: 10Hz to 100kHz. OUTPUT: IV. sine/sq. DISTORTION: less than 0.02%, 9V Add 8% VAT. P. & P. and ins. 75p.
Leaflet available, also F.M. Signal Generator, Millivoltmeter, freq. meter, THD analyser,

TELERADIO ELECTRONICS 325 Fore Street, London, N9 0PE Tel. 01-807 3719

CLEARING LABORATORY, scopes, recorders, testmeters, bridges, audio, R.F. generators, turntables, tapeheads, stabilised P.S.U.s, sweep generators, test equipment, etc. Lower Beed-

PHOTOTECH (EUROPE)

PHOTOTECH (EUROPE)
New Optoolectronic Detectors
Type 1: Photodiode, 2 pin Configuration: Photosensitive area 0.95 x 0.03 square inches.
Type 2: Photoswitch, 4 pin Configuration, 20v-30V supply. Switching threshold set by external R-C.
Type 3: Photoswitch with automatic threshold adjustment. 6 pin Configuration 20V-30V supply.

supply. LED: Gallium Arsenide Phosphide red emitting

diode.

Data and operating notes sent with each order

Prices: (including VAT, packaging and carriage)

Type 1: 75p each Type 2: £1:00 each

Type 3: £1:50 each

LED: 17p each, or free with each

optoelectronic detector ordered.

Please send C.W.O. or S.A.E. for data only to: Phototech (Europe), 23a Upper Elmers End Road, Beckenham, Kent

PRINTED CIRCUIT BOARDS. Supplied complete, glass fibre with a soldering varnish finish. (6p per sq. in. P. & P. 30p). R. DARLISON, I Valentine Drive, Oadby, Leicester. Tel. (0533) 716273.

ZN1040E inc. data £7.50 Unmarked reject of above \$3:50 Counts/Displays/Resets O.K. 7489 Fully Functional 64 Bit Ram-Speed Failures 90p. 2-Dual/Matched NPN Trans. \$1 4-Tested Silicon Photodiodes £1 All prices inc. (Mail Order Only) GJD ELECTRONICS, 105 Harper Fold Road, Radcliffe, Manchester M26 0RQ

LOW COST I.C. MOUNTING for any size DIL package. 100 Soldercon sockets 65p. 7- and 8-hole plastic supports 5p/pair. Quantity rates. S.A.E. details and sample. Trial pack 65p. (P. & P. 10p/order): PKG ELECTRONICS, Oak Lodge, Tansley, Derbyshire, DE4 5FE.

PUBLIC ADDRESS ENGINEERING!

Find out more, join the Association of Public Address Engineers-Details from:

APAE 47 Windsor Road Slough, Berks.



G8CZW DIGITAL FREQUENCY METER



COMPLETE 50MHz KIT £54 Inc. VAT and Post

		2
	ZN 1040E Count/Display I.C.	8.90
	Integrated Circuit Pack	9 - 25
		7 - 28
	Displays and Filter	
	Semiconductor and Diode Pack	2 - 38
	Resistor and Capacifor Pack	2-98
	Logic and Display P.C.B.'s	4-84
	5 MHz Crystal	3 - 45
	Transformer 8-0-8V (+ 60p P. & P.)	2-48
	I.C. Sockets Pack	2 · 30
	Switches, Knob, BNC Sockets, etc.	4.15
	Hardware and Wire Pack	1 - 45
	Case-Two-tone PVC-faced steel punched	
	and lettered (+ 75p P. & P.)	5-75
	Spare min. BNC Sockets (50 ohm)	0.65
	Spare min. BNC Plugs (50 ohm)	0.70
ı	Complete kit of parts for High Impedance	
	Buffer (includes PCB)	3-62
ı	High Impedance Buffer P.C.B. only	0-80
Г	Complete kit for VHF pre-scaler (includes PCB	
ı	but less I.C.)	1-78
ı	VHF Pre-scaler printed circuit board only	0.80
ı	SP8631B 500MHz Pre-scaler I.C.	8 - 96
ı.	ZN1034E Precision Timer t.C.	2-97
ŀ	ZNA116E 34 digit digi-voltmeter I.C.	6 - 48
i	Digital Voltmeter P.C.B s and Circuits	3.78
ı	NE592 Wideband video amplifier I.C.	1.43
ľ		

All prices Inc. VAT at the standard rate, Please add 20p P. & P. for packs. S.A.E. for full lists

abc **ELECTRONICS** (OLDHAM) LTD.

83 Lees Road, Oldham OL4 1JW Tel. 061-624 8812

ELECTRONIC DIGITAL CLOCK with alarm and snooze features



SPECIAL OFFER £18.95

inc. VAT and P. & P.

Features: ● 0·7 inch High Digits ● Variable Intensity ● 24-hour Alarm ● 5-minute Repeating, Snooze Alarm ● Alarm Set Indicator ● Snooze Indicator ● Pulsing Second Indicator ● Power Interrupt Indicator ● Alarm Cancel Features—Tilt Operation ● Alarm Tone Output ● A.M.-P.M. Indicator

Size: 130mm × 90mm × 95mm. Weight: 10oz. Power supply: 230V a.c. ± 10% 50Hz.

Manufactured to high standards by a major American electronics corporation. this superbly styled solid-state timepiece is made available to all readers fully

Free trial in your home-Try out the clock in your home. If digital time is not for you return it in original condition within 10 days and we'll refund your money without question.

TIME MICROELECTRONICS

P.O. Box 29, Brighton Hill Parade, Basingstoke, Hants RG22 11EH.

Please send electronic clocks as illustrated. cheque postal order money order for £18-95 includes P. & P.	enclose which
Name	
Address	
Signature	

FIFETRONIKIT **Build, Dismantle and Rebuild** Over 100 Different Projects and Design New Circuits too Radio Receivers and Transmitters, Telephone Amplifiers, Time Buzzers, Battery Checkers, Computer Circuits, Amplifiers, Directional Transmitters, Metal Detectors, Continuity Testers, Electronics Birds, Guns, Metronomes, Sirens, Metronomes, Sirens, Roulette, etc. All in one kit . . educational kits of exceptional quality" (Audio mag.) ... worthwhile ... good value for money" (Everyday Electronics mag.) Educational manuals included with each kit. No previous experience reguired. Suitable for beginers and experts too. 100 project kit £19-60 £15.60 45 project kit £12-10 25 project kit (Add-on kits available too) Prices include manuals, batteries, VAT and P. & P. Cheque/P.O. (or 11p for illustrated literature) to Dept. PE Satisfaction guaranteed

P.E. JOANNA Piano ALL PARTS CAN BE SUPPLIED Keyboard, Keyswitch, P.C.B.s, Semiconductors. Resistors, Capacitors, Cabinets Complete kits or easy stages Send S.A.E. for details Clef Products

31 Mountfield Road, Bramhall

Stockport, Cheshire SK7 1LY



INSTANT ATMOSPHERE SOUND TO LIGHT WITH A.G.C.

Adds visual impact to sound and beat—Essential for mobile discos—Outperforms all manual control units—Features advanced electronics which automatically each channel for optimum performance—Infinite combinations of any three coloured lights—Creates the perfect atmosphere for dancing—Functions consistently on any system at any volume from ‡W to 200W without adjustment—Provides instant atmosphere for any occasion

- AGC range 2V to 40V input (RMS). Suits 4, 8, or 16 ohm systems.
- or 10 ohm systems.

 Input impedance greater than 1,000 ohms. Completely isolated for absolute safety.

 Full wave operation. Ensures dazzling brilliance.

 Total lamp rating 3000W. Allows for future
- expansion.
 Two through-connected input jacks. Ensures tidy wiring to speakers via unit.
 Illuminated switch makes controller visible in the
- Size: 8\(\frac{1}{2}\)in \times 4\(\frac{1}{2}\)in \times 2\(\frac{1}{2}\)in \times 108 \times 58\(\text{mm}\)

Plus non slip feet

UNBEATABLE VALUE

£32 · 95

Inc. VAT. P. & P., 3 plugs plus generous mains lead

Sturdy, reliable, attractively finished and easy to use. Just plug in three sets of lights. Many practical design features. Full details S.A.E. Money back guarantee. Send today to sole distributors:

A1 FACTORS

Dept. Ea3. 245 North Sherwood Street, Nottingham, NGI 4EQ. Demonstration to callers. Tel. Nottingham 54694 or 412255.

ELECTRONI-KIT LTD, 408 St. John's Street,

London, E.C.1. (01-278 4579)

	100	UE		OTHER E	JSIVE OF V	AI	ONLY	TEX	AS, MOT	ORO	LA, MUI	LLAR	D, etc.	
			NU		ATHAS	-		100		T	RANSIST	ORS		
400 401 402	17p 18p 18p 18p	7489 7490 7491	291p 40p 81p	OP AMPS 301A 709 710	Ext. Comp. 8 pin DIL Ext. Comp. 8/14 pin DIL Diff. Comp. 14 pin DIL	40p 36p 55p	14 pin DiL 45p 5V 7805 150 12V 7812 150	Ve -Ve 1 0p 7905 215p 0p 7912 215p	AC126/7 AC128 AC141/2 AC176	18p 16p 20p 18p	BFY51 BFY52 BRY39 BSX19/20	16p 18p 45p 20p	2N2926RB 2N29260 2N2926YG 2N3053	9) 10) 11) 19)
403 404 405	18p 22p 25p	7492 7493 7494 7495	45p 40p 86p 75p	741 747 748	int. Comp. 8/14 pin DIL Dual 741 14 pin DIL Ext. Comp. 8 pin DIL	25p 67p 39p	Data Sheets on 15V 7815 150 Vol. Regs. 18V 7818 150 10p each 24V 7824 150	Op 7918 215p Op 7924 215p	AC187/8 AD149 AD161/2	18p 46p 39p	BU108 MJ2955	175p 312p 108p	2N3054 2N3055 2N3442	54 151
106 107 108 109	45p 39p 22p 22p	7496 7497 74100	84p 295p 130p	CA3100 CA3130S LM3900	Op. Amp. TO5 CMOS Op. Amp. 8 pin DIL Quad Op. Amp. 14 pin DIL	160p 106p 61p	1468 Dual Vol. Reg. 300p. *Pres Adjustable from ± 8V min. to ± 2	20V max.	AF114/5 AF116/7 AF139	18p 18p 40p	MJE3055	49p 107p 70p	2N3702/3 2N3704/5 2N3706	14
410 411 412	18p 28p 28p	74107 74110 74118	36p 64p 90p	MC1458 NE536T	Dual Op. Amp. 8 pin DIL FET Op. Amp. TO99	75p 300p	OPTO ELECTRONICS OCP70 33p Seven Segment OCP71 120p Displays	TIL209 16p (Red)	AF239 BC107/8 BC109C	48p 10p 11p	MPSA06 MPSA12 MPSU06	37 p 56 p 70 p	2N3707 2N3708/9 2N3773	14 11 270
413 414 416	36p 80p 35p	74121 74122 74123	32p 53p 73p	CA3028 CA3046	Diff. Cascade Amp. 5 Transistor Array	112p 75p	ORP12 54p 3015F 175p ORP60 75p DL704 160p ORP61 85p DL707 160p	TIL211 34p (Green) TIL32 75p	BC147/8 BC149 BC157	9p 10p 11p	MPSU56 OC28 OC35	70p 70p	2N3866 2N3904 2N3905/6	18
417 420 422	36p 18p 20p	74126 74128 74132	76p 90p 76p	CA3048 CA3089E CA3090AQ	Quad Low Noise Amps. FM IF System 16 DIL FM Stereo Decoder	250p 250p 450p	2N5777 43p DL747 250p SCR-THYRISTORS BT106 1A 70		BC158/9 BC169C BC177	13p 15p 20p	OC71 OC72 OC83 TIP2955	20p 25p 35p 85p	2N4058 2N4060 40360 40361	17 17 40 43
423 425 427	36p 33p 40p	74136 74141 74145	81p i 80p 90p	ICL8038CC LM380 LM381	2W Audio Amp. Stereo Pre Amp.	370p 115p 175p	1A 50V TO5 43p Plastic: C10 1A 100V TO5 45p 4A/400V 1A 400V TO5 56p 2N4444 8A/6	79p 600V 200 p	BC178 BC179 BC182/3	17p 20p 12p	TIP2955 TIP29A TIP30A TIP31A	45p 54p 56o	40362 40410 40411	75
130 132 137	18p 30p 32p	74148 74150 74151	173p 135p 77p	M252 MC1310P MC1495L	Phythm Generator FM Stereo Dec. Multiplier	900p 175p 360p	3A 100V Stud 79p TO66: 2N35 3A 400V Stud 81p 5A/400V 7A 400V TO92: MCR	107p	BC184 BC187 BC212	14p 32p 14p	TIP32A TIP33A TIP34A	63p 97p 124p	40594 40595	9
440 441 442 443	18p 80p 75p 130p	74153 74154 74155 74156	92p 164p 82p 82p	MC1496L MFC4000B MFC6040	Bai Mod/Demod. JW Audio Amp. Electronic Attenuator	115p 75p 180p 40p	TO5 + HS 97p 0-5A/15V 16A 100V Plastic 173p 2N5060 0-8. 16A 400V Plastic 185p 2N5062 0-8. 16A 600V Plastic 240p 2N5064 0-8.	IA/30V 35p IA/100V 40p	BC213 BC214 BCY70 BCY71	12p 17p 20p 24p	TIP35A TIP36A TIP41A TIP42A	243p 297p 70p 76p	FETs BF244 MPF102 MPF103/4	
144 145 146 147	130p 100p 108p 81p	74160 74161 74162 74163	104p 107p 107p 107p	NE555V NE556 NE561B NE562B	Timer 8 pln DiL Duai 555 14 pin DIL PLL with AM Demod. PLL with VCO	90p 390p 390p	TRIACS 100V 400V 500V 3 amp. 92p 120p 140p	OTHER 40430 110p	BD131 BD132 BD135 BD139	39p 43p 50p 72p	ZTX108 ZTX300 ZTX500	11p 15p 17p	MPF105 2N3819 2N3820	
148 150 151	85p 18p 18p	74164 74166 74174	130p 136p 130p	NE565 NE566V NE567V	PLL Function Gen. PLL Tone Decoder	216p 200p 200p	3 amp 92p 120p 140p 6 amp 95p 150p 180p 10 amp 117p 180p 200p 15 amp 156p 220p 250p	40486 110p 40669 110p BR100 27p	BD140 BF115 BF167	79p 24p 25p	ZTX504 2N697 2N698 2N706	54p 20p 32p 20p	2N3823 2N5457 2N5458/9 3N128	
153 154 160	18p 18p 20p	74175 74176 74177	92p 130p 130p	2567 SN72733 SN76013N	Dual 567 Video Amp. Pwr. Audio Amp+ HS	400p 150p 175p	BRIDGE DIODES RECTIFIERS BY100 31p	IN914 4p 1N4001 6p	BF173 BF194 BF195	27p 12p 10p	2N708 2N918 2N930	20p 40p 19	3N140 3N141 3N187	1
170 172 173 174	32p 30p 32p 36p	74180 74181 74182 74185	118p 322p 89p 160p	SN76023N TBA641B TBA800	Pwr. Audio Amp + HS Audio Amp 5W Audio Amp.	175p 300p 112p	1A 100V 25p BY126 15p BY127 18p BY127 18p DA47 8p	1N4004 7p 1N4007 8p 1N4148 4p	BF196 BF197 BF200	14p 14p 36p	2N1131/2 2N1304/5 2N1306	19p 36p 40p	3N202 40603 406 73	1:
475 476 480	48p 36p 54p	74191 74192 74193	180p 130p 130p	TBA810 TBA820 TDA2020	7W Audio Amp. 2W Audio Amp. 20W Audio Amp.	125p 100p 375p	1A 400V 27p OA70 10p 1A 600V 35p OA81 15p 2A 50V 35p OA85 15p 2A 100V 40p OA90 7p	ZENER8 400mW 11p 1W 22p	BF257/8 BFR39/40 BFR79/80 BFX84	34p 37p 37p 30p	2N1613 2N1711 2N1893 2N2219	22p 32p 32p 22p	UJTs TIS43 2N2160	
482 483 484	85p 95p 103p	74194 74195 74196	130p 104p 130p	ZN414 MM5314	TRF Radio Receiver Clock IC 24 pin DIL	140p 460p	4A 100V 63p OA91 8p 6A 50V 72p OA95 9p 6A 100V 78p OA200 7p	OTHER AEY11 70p BB105 35p	BFX85/6 BFX87 BFX88	30p 30p 30p	2N2219 2N2221/2 2N2369 2N2484	22p 15p 32p	2N2646 2N4871 2N6027	
485	130p 36p	74197 74198	130p 214p	14p; 14 plr	FILE SOCKETS BY TEXAS- 15p; 16 pin 16p; 24 pin 54p.	e pin	6A 400V 64p OA202 8p	Z5J 125p	BFY50	18p	2N2904/5	25p	(PUJT)	

INDEX TO ADVERTISERS

A1 Factors	,767
A.B.C. Electronics (Oldham) Ltd	766
A.D. Electronics	765
Alben Engineering	702
APAE	
Arrow Electronics	752
Astro Electronics	
Automated Homes	
Bamber, B., Electronics	748
Barclay Electronics	
Barrie Electronics	
B.H. Components	
Bib-Hi-Fi	
Bi-Pak	704, 705
Bi-Pre-Pak	755
Birkett, J.	
Boffin Projects	766
British National Badio & Electronics	
School	706, 758
Butterworths	757
Bywood Electronics	
_,	
Cambridge Learning	701
Chiltmead Ltd.	757
CLEF Products	
Copper Supplies	
Crescent Radio Ltd.	752
Crofton Electronics	
C.R. Supply Co	
Doram	694, 695
M. Dzuibas	759
Eaton Audio	747
Electronic Design Assoc	690
Electroni-Kit	769
Electrospares	745
Electrotime	760
Cidetiotine	

Electrovalue Ltd	757
Field Electric Ltd. Flairline Supplies	764 696
GJD Electronics Greenbank Electronics Greenweld Electronics	756
Harverson's Surplus H.B. Electronics Helme Audio H.M. Electronics	690
I.L.P. Electronics Ltd. International Electronics Unlimited Intertext ICS Island Devices	703 .761, 765 764
Jones, J. C	
Kensington Supplies	/45
London Electronics College Lynx Electronics	765 722
Magnum Publications Malloy, B. Maplin Electronic Supplies Marco Trading Marshall, A., & Sons Milward, G. F. Minikits Electronics Model Gear Modern Book Co.	764 725 747 766

Orchard Electronics	761
Osmabet	756
Phonosonics70	0, 701
Phototech (Europe)	766
Precision Petite	726
Print-A-Kit	692
Pronto Electronics	
Proto Design	
Pulse Electronics	758
- 11 0 - 14 0	007
Radio Components Specialists	697
Radio Exchange	JVET III
R.S.T. Valve Mail Order Co	
R.T. Services	C01
Salop Electronics	765
Saxon Entertainments Ltd	.763
Sintel	692
Special Products	
Swanley Electronics	
Tamba	756
Tandy	692
Technomatic Ltd	768
Teleradio Electronics	766
Time Micro Electronics	767
Trampus Electronics	696
T.U.A.C69	8, 699
TV Technic	765
Wentworth Radio	761
West London Direct Supplies	696
Wilmslow Audio	751
W.K.F. Electronics	690
Young Electronics	762

SUPERSOUND 13 HI-FI MONO AMPLIFIER



DE LUXE STEREO AMPLIFIER



Valve line-up:-2 × ECLS6 Triode Pentodes. 1 × E280 as rectifier. Two dual potentiometers are provided for bass and treble control, giving bass and treble boost and cut. A dual volume control is used. Balance of the left and right hand channels can be adjusted by means of a separate Balance' control fitted at the rear of the classis. Input sensitivity is approximately 300m/v for full peak output of 4 wats per channel (8 watts mono), into 3 ohm speakers. Full negative feedback in a carefully calculated circuit, allows high volume levels to be used with negligible distortion. Supplied complete with knobs, chassis size 11 w x 4 d. Overall height including valves 5°. Ready built and tested to a high standard, 512-40. P. & P. 41-30.

HARVERSONIC STEREO 44



A solid state stereo amplifler chassis, with an output of 3.4 watts per chan-nel into 8 ohr

wats per channel into 8 ohm speakers. Using the latest high technology integrated circuit amplifiers with built in short term thermal overload protection. All components including rectifier smoothing capacitor, Juse, to me control, volume controls, 2 pin din speaker sockets and 5 pin din tape rec. play socket are mounted on the printed circuit panel, size approx. 9½ "× 2½" × 1" max. depth, Suppled brand new and tested, with knobs, brushed anodised aluminium 2 way escutcheon (to allow the amplifier to be mounted horizontally or vertically), at only 27:50 plus 50p P. & P. Mains transformer with an output of 17v a/c at 500 m/a can be supplied at £1:50 plus 40p P. & P. if required. Full connection details supplied, BRAND NEW MULTI-RATIO MAINS TO

if required. Full connection details supplied,

BRAND NEW MULTI-RATIO MAINS TRANSFOR
MERS, Giving 13 alternatives. Primary: 0-210-240v.

Secondary combinations 0-5-10-15-20-25-30-35-40-60v.

half wave at 1 amp. or 10-0-10, 20-0-20, 30-0-30v. at

2 amps full wave. Size 3in. long × 3in. widex × 3in.

deep. Price 28-00. P. & P. 90p.

MAINS TRANSFORMER. For power supplies.

Pri. 200/240v. Sec. 120-0-12 at 1 amp. 21-65. P. & P. 60p.

Pri. 200/240v. Sec. 120-0-12 at 1 amp. 21-65. P. & P. 60p.

Pri. 200/240v. Sec. 10-0-10 at 2 amp. 21-65. P. & P. 90p.

Tri. 200/240v. Sec. 23v. at 1.5 amp, 6v. at -6 amp, 8v. at

30 m. \$2 00 + 65p P. & P.

GENERAL INDRESS.

GENERAL PURPOSE HIGH STABILITY

GENERAL PURPOSE HIGH STABILITY
TRANSISTOR PRE-AMPLIPIER
For P.U. Tape, Mike, Guitar, etc. and suitable for
use with valve or transistor equipment. 9-18v.
battery or from H.T. line 200/300v. Frequency
response 15Hz—25KHz. Gain 25dB. Solid encapsulation size 1½ × 1½ × ½*. Brand new complete
with instructions. Price £1*60 P. & P. 15p.

STEREO-DECODER SIZE 2"×3"×1

Ready built. Pre-aligned and tested. Sens. 20-560mV for 9-16V neg. earth operation. Can be fitted to almost any FM VHF radio or tuner. Stereo beacon light can be fitted if required. Full details and in-structions (inclusive of hints and tips) supplied. 25 68 plus 20p P. & P. Stereo beacon light if required 40p



QUALITY RECORD PLAYER AMPLIFIER MK. II QUALITY RECORD PLAYER AMPLIFIER MK. II A top quality record player amplifier employing heavy duty double wound mains transformer, ECC83, ELS4, and rectifier. Separate Bass, Treble and Volume controls. Complete with output transformer matched for 3 ohm speaker. Size 7in wide x 3in deep x. 6in high. Ready built and tested, PRICE \$6.20, P. & P. 90p.

ALSO AVAILABLE mounted on board with output transformer and speaker. PRICE \$7.30, P. & P. &1.00.

Now also available 8"-8 ohm. 10 watts r.m.s. 20 watt peak 40 Hz-20,000 Hz. Overall depth 1". Ideal for Hi-Fi or for use in cars. \$4'90 + P. & P. (one 35p, two 65p). HARVERSON SURPLUS

SEND STAMPED ADDRESSED ENVELOPE WITH ALL ENQUIRIES

HARVERSONIC SUPER SOUND



HARVERSONIC MAINS OPERATED

Designed and styled to match our 10 + 10 amplifier but will suit any other standard stereo amplifier. The design incorporates the very latest circuitry techniques with high-grain, low noise IF stages. Automatic frequency control to "lock on" station and prevent drift. IC stereo decoder for maximum stereo separation. L.E.D. for stereo beacon indicator. Nominal output of tuner 100mV. Approximate size 124 in wide × 8in deep by 2½ in high. Supplied ready huit, fully tested and fully guaranteed. AC mains 200/240V (not available in kit form).

Special Offer £22.50 + £1.40 P. & P.

LATEST ACOS GP91/18C mono compatible cartridge with t/o stylus for LP/EP/78. Universal mounting bracket. £1-60. P. & P. 18n.

51-90. P. & P. 18p. CERAMIC STEREO CARTRIDGE. Universal mounting brackets and turnover stylus. 70mV per channel output. ONLY \$1-90. P. & P. 18p. SONOTOME STAHC COMPATIBLE STEREO CARTRIDGE

SONOTONE STAHC COMPATIBLE STEREO CARTRIDGE T/O stylus Diamond Stereo LP and Sapphire 78. ONLY \$2.36. P. & P. 10p. Also available fitted with twin Diamond T/O stylus for Stereo LP. \$2.68. P. & P. 18p. LATEST CRYSTAL T/O STEREO/COMPATIBLE CARTRIDGE for EP/LP/Stereo 78. \$1.69. P. & P. 18p. LATEST T/O MONO COMPATIBLE CARTRIDGE for playing EP/LP/78 mono or stereo records on mono equipment. Only \$21.58. P. & P. 18p.

SPECIAL OFFERS

Mullard LP1159 RF-IF Double Tuned Amplifier Module for nominal 470kHz. Size approx. 2½" × 1½" × ½". 7-6V + earth. Brand new pre-aligned. Full specification and connection details supplied. 22-25 + P. & P. 12p.

Pye VHF/FM Tuner Head Pye VHF/FM Tuner Head covering 88-108MMHz. 10-7M/Hz IF output 7-8V + earth. Supplied pre-aligned, with full circuit diagram. Connection details supplied. Beautifully made with pre-cision-geared FM Gang and 328 Pt 4-323 Pt AM Tuning Gang only 23-15+P. & P. 35p. diagram,



Push Button Switch bank. 8 Buttons giving 16 S/P C/O interlocked switches plus 1 Cancel Button Plus 3 d/p c/o. Overall size 5" × 2½" × 1". Supplied complete with chrome finished switch buttons 2 for £1.50 + 20p, P. & P.

HI-FI LOUDSPEAKER SYSTEM MKII

Beautifully made simulated teak finish enclosure now Deautumity made simulated teak miss enclosure now with most attractive slatted front. Size 161° high × 102° wide × 9° deep (approx.). Fitted with E.M.I. Ceramic Magnet 13° × 8° bass unit, H.F. tweeter unit and crossover. AVAILABLE IN NOMINAL 4 ohm, 8 ohm or 16 ohm impedance (state which).

OUR PRICE £12.00 each. Carr. £1.90

Cabinet Available Separately 27-25. Carr. £1-40. Also available in 8 ohms with EMI 13" × 8" bass speaker with parasitic tweeter £10-25. Carr. £1-90

LOUDSPEAKER BARGAINS
5in. 3 ohm £1-45, P. & P. 35p. 7 × 4in. 3 ohm £1-69, P. & P. 48p. 10 × 6in. 3 or 15 ohm £2-50, P. & P. 75p. E.M.I. 8 × 5in. 3 ohm with high flux magnet £2-06, P. & P. 50p. E.M.I. tweeter . Approx. 3½". Available 3 or 8 or 15 ohms, £2-00 + 25p, P. & P.

VYNAIR & REXINE SPEAKERS & CABINET FABRICS app. 54 in. wide. Our price \$1.50 yd. length. P. & P. 35p per yd. (min. 1 yd.). S.A.E. for samples.

"POLY PLANAR" WAFER-TYPE, WIDE RANGE ELECTRO-DYNAMIC SPEAKER
Size 112" × 14 h" × 1 h" deep. Weight 190z. Power handling 20W r.m.s. (40W peak). Impedance 8 ohm only. Response 40Hz-20kHz. Can be mounted on ceilings, walls, etc. and used with or without baffle. Send S.A.E. for details. Only 27.25 each. P. & P. 75p for one, 90p for two.

10 + 10 STEREO AMPLIFIER KIT



A really first-class Hi-Fi Stereo Amplifier Kit. Uses 14 transistors including Silicon Transistors in the first five stages on each channel resulting in even lower noise level with improved sensitivity. Integrated pre-amp with Bass, Treble and two Volume controls. Sit above the same of the sam

only £22.50 if all 3 units ordered at Special offerone time plus £1.00 P. & P.

Full after sales service Also available ready built and tested \$29.25, P. & P. £1.00.



3-VALVE AUDIO

AMPLIFIER HA34 MK II.

Designed for Hi-Fi reproduction of core of the core

10/14 WATT HI-FI AMPLIFIER KIT A stylishly finished monaural amplifier monaural amplifier with an output of 14 watts from 2 EL84s in push-pull. Super reproduction of both music and speech, with negligible hum. Separate inputs for mile of miles. gible hum. Separate inputs for mike and gram allow records and announcer



and announcements to follow each other. Fully shrouded section wound output transformer to match 3-15 \(\Omega\$ speaker and 2 independent volume controls, and separate base and treble controls are provided giving good lift and cut. Valve line-up 2 EL54s, ECC83, EF86 and EZ80 rectifier. Simple instruction booklet 25 p \(\text{SAE}\) (Free with parts). All parts sold separately, ONLY \$11.95, P. & P. & 1.35. Also available ready built and tested \$15.20, P. & P. & 1.35.

SPECIAL OFFER

Limited number of the latest BSR C141R1 Auto/Manual changer de-luxe. Lightweight tubular arm cue-ing lever bias compensator £12.60 + £1.40 P. & P.

Also similar but without cue-ing lever or bias compensator only £11.00 + £1.40 P. & P.

Latest model Garrard 6300 Auto/Manual changer de luxe unit fitted with cueing lever, bias compensator, counterbalanced low resonance arm. Also Acos 194 diamond ceramic stereo cartridge, only £1450 + £1.50 + £1.50 + £1.5

OUR PRICES INCLUDE VAT AT CURRENT RATES

(Please write clearly)

PLEASE NOTE: P. & P. CHARGES QUOTED APPLY TO U.K. ONLY. P. & P. ON OVERSEAS ORDERS CHARGED EXTRA.

Open 9.30-5.30 Monday to Friday. 9.30-5 Saturday Closed Wednesday.

Prices and specifications correct at time of press. Subject to alteration without notice

(Dept. P.E.) 170 HIGH ST., MERTON, LONDON, S.W.19 Tel.: 01-540 3985

Published approximately on the 15th of each month by IPC Magazines Ltd., Fleetway House, Farringdon Street, London EC4. Printed in England by Chapel River Press, Andover, Subscriptions not available at home or overseas.

International Giro facilities Account No. 5122007. Please state reason for payment, "message to payee".

Subscriptions not available at home or overseas.

International Giro facilities Account No. 5122007. Please state reason for payment, "message to payee".

Practical Electronics is sold subject to the following conditions, namely, that it shall not without the written consent of the Publishers first given, be lent, resold, hired out or otherwise disposed of by way of Trade at more than the recommended selling price shown on the cover, excluding Eire where the selling price is subject to V.A.T., and that it shall not be lent, resold or hired out or otherwise disposed of in a mutilated condition or in any unauthorised cover by way of Trade, or affixed to or as part of any publication or advertising, literary or pictorial

Make it with ELECTRONIC COMPONENTS WIDE RANGE · HIGH QUALITY · FAST SERVICE





We stock all the parts for this brilliantly designed synthesiser, including all the PCB's, metalwork and a drilled and

printed front panel, giving a superb professional finish. Opinions of authority agree the ETI International Synthesiser is technically superior to most of todays models. Complete construction details in our booklet now available price £1.50, or send SAE for specification.





BUILD IT YOURSELF ... IN STAGES

Get started with a 49 note instrument - features tremulant and reverberation, Ideal to learn on, Leaflet MES 51, Price 15p gives full details to build this complete instrument.

Extend the range of MES 51 by adding another keyboard and several new tone colours. Leaflet MES 52. Price 15p also shows how to use 61 note keyboards.

Fully controllable attack and decay controls (normally found only on the most expensive organs), up to seven footages on each keyboard, up to 70 controls including drawbars, and a 13 note pedalboard, make up the additions described in the step-by-step 32 page instruction leaflet MES 53. Price 35-Price 35p.



- * Automatic voice operated fader
- * Belt drive turntables
- * Monitor facilities
- (Headphones and VU meters)
- * Sound operated light show plus many other advantages

Full construction details published in August

Send for our leaflet MES 41, giving full details for construction Price 20p. Soon you'll be the Deejay everyone wants at their partyl



A really superior high quality stereo graphic equalizer featuring nine octaves per channel. We stock all

the parts (except woodwork) including the metalwork drilled and printed, 15p brings you a reprint of the article.



electronic clock module as illustrated. Data sheet supplied.

Simple to connect to alarm and your battery/mains radio. Smart case available.

Data sheet available separately. Please send SAE.

- * Bright 4 Digit 0,5" Display
- Flashing Colon (1Hz)
- Switch for Display Seconds * Alarm Set Indicator
- P.M. Indicator
- * Power Failure Indicator
- - * Sleep Timer * Snooze Timer
 - * Time can be set accurately to
 - within one second
 - * Leading Zero Blanking

SIMPLE ALARM KIT - £9.38 ALARM CLOCK KIT - £10.99.
ALARM CLOCK & RADIO CONTROLLER KIT - £11.51.
SMART PLASTIC CASE with fully punched chassis - £2.49.
Please send SAE for our Clock date sheet.

Get our FABULOUS NEW 1977/78 CATALOGUE PUBLICATION DATE OCT. 28. 1976 ON APPROVAL

All new * Completely re-written * Thousands of new lines Lots of exciting new projects to build — PRICE 50p. SEND NO MONEY NOW. Overseas send 8 International reply coupons.

JOIN OUR MAILING LIST NOW!

Published every two months our Newsletter gives full details of our latest guaranteed prices.

- * SAVE ££'s ON SPECIAL OFFERS!
- * DETAILS OF NEWPROJECTS AND NEW LINES

Please rush me a copy of your brand new 1977/78 Please rush me a copy of your brand new 1977/76 catalogue the instant it is published (October 28th 1976). Only if I am completely satisfied that it is worth every penny will I send 50p within 14 days of receipt. If I am not satisfied I may return the catalogue to you within 14 days without obligation. I understand that I need not purchase anything from your catalogue should choose to keep it.



MAPLIN ELECTRONIC SUPPLIES All mail to: P.O. 8ox 3, Rayleigh, Essex SS6 8LR. Shop: 284 London Road, Westcliff-on-Sea, Essex (Closed on Monday), Tel: Southend (0702) 44101 If you do not wish to cut magazine, write your request for catalogue on separate sheet
1975/76 GREEN COVER CATALOGUE STILL
AVAILABLE - PRICE 40p.