### **INCORPORATING COMPUTER MUSICIAN**

ectronics



FEBRUARY 1984 95p

Daniel Miller Mainframe Mark Stanway

# **CHINA CRISIS**

REVIEWS • Korg Poly 800 • Boss DE-200 Delay Dr Böhm Digital Drums • Yamaha and Eko Personal Keyboards Carlsbro Marlin Amp • Washburn Bantam Bass • Siel PX Piano Drumatix Modifications Synthesising Brass Sounds

# JUPITER-6 by Roland



### The Jupiter-6 is a 61 Key, 6 Voice, 12 VCO polyphonic synthesizer.

- Memory capacity retains up to 48 different synthesizer patches
- Temporary Program editing possible during live performance
- You can write a Patch Memory and various effect modes into any of the 32 Patch Preset memories
- Battery back-up system retains memory
- DETUNE function allows powerful ensemble effect in SOLO UNISON or UNISON modes
- Automatic Tuning of all 12 VCOs
- Key Mode can be changed (WHOLE, SPLIT-1 & SPLIT - 2) and Key Assign (POLY-1, POLY-2, UNISON, SOLO and SOLO UNISON).
- Seperate Arpeggio MODE & RANGE CONTROLS
- Tape interface enables you to dump 48 Patch Programs & 32 Patch Preset memories.
- Cross Modulation, Synchronization, Chromatic range Adjustment, intensity control of the Key Follow effect, Patch Shift function.
- The JP-6 has a MIDI bus interface system that converts CV and GATE.

### Send for a leaflet

# Roland

Roland (UK) Ltd, Great West Trading Estate, 983, Great West Road, Brentford, Middx TW8 9DN Telephone: 01-568 4578



... a revelation

... a must

... an absolute Godsend

... unbelievable value for money

... call up just about any chord or scale you care to name (at the touch of a button).

**For Learners...**provides a smooth passage through the hard grind of learning how to play chords.

**Experienced Players...** the variations and inversions in particular help to widen your scope.

**MUSIC UK NOV '83** 

Clear LCD Display

1 for guitar, 1 for keyboards.

Simple to use

Auto battery

switch off

Handy size

2 models:

# **NEW THE AMAZING CHORD COMPUTER** FOR KEYBOARDS OR GUITARS ONLY £19.95

Music UK said a lot more in praise of this incredible new British invention that brings the world of chords and scales to your fingertips at the touch of a button. It is a fantastic shortcut, a brilliant ready reference, all the commonly used chords and scales and all the alternative versions are shown diagramatically on a pocket calculator size unit. Majors, Minors, Augmented, Diminished, 6th, 7th, 9th. Just punch in what you want and up it comes.

AN ESSENTIAL TOOL FOR EVERY MUSICIAN Street, Manchester, M4 1LE

Guitar Keyboard
l enclose a cheque, postal order, for £19.9 plus £1 to cover p&p.
NAME

# The London Rock Shop

equipment for home recording. You will find a permanent "hands-on" display of multitrack centres are packed full of the latest equipment, right up to The London and Bristol musical 6-track

**KORG: Micro Six Guitar Tuner** 

**MATTEL: Synsonics Drums** 

FOSTEX: 250 multitracker cassette **IAMAHA:** MT-44 cassette system **DBERHEIM:** DX digital drum unit

RECORDING

HOME

CASIO: MT-41 mini portable k'board

X-FRAME Keyboard stands with

extension

3 programmable channels play it with

sticks or pads as seen on T.V.

SPECIAL VALUE LINES!

7. UNION STREET. BRISTOL. 22 0272-276-944

THE LONDON Rock n' Roland

RRP. £37 OUR PRICE £27 deal for guitar or bass, just plug in and tunel

**H'PHONES** the ultimate portable

**BOSS: HA-5 PLAYBUS &** 

**AKG: D-80 Microphone** 

£99.95 PRICE

**BANEZ: HD-1000 harmonics/delay** 

SHURE & AKG: microphones

£225

ROCKMAN: NEW bass model **BOSS:** TU-12 chromatic tuner

WESTONE: Thunder 1A active bass

ACCESSIT: Reverb spring unit

ROLAND: TR-606 Drumatix

from £ 199

TOKAI: ST series w/trem

FENDER: Squier series Strats from £198

oudget microphone suitable for home recording or live

effects unit, echo, o'drive, built-in chorus.

**AMDEK KIT EFFECT UNITS** 

40% off RRP!

mono synth with 100 note sequencer built-in!

easily the best value on the market

**ROLAND: SH-101 Synthesizer** 

£27 POST FREE OUR PRICE

complete with

Boom microphone stands only £16.95

plus a full range of accessories tapes, cables, cleaners, straps, cases, and much, much more...

& EFFECTS UNITS

AMPLIFIERS

clip and cable

post & packing FREE!

\*RING FOR OUR SPECIAL PRICE\*

£100 690

6 ch. Mixer Perc. Synth

IOb. Graphic

-ONDON Tel.: 01-267 5381/7851 (OPEN 7 DAYS A WEEK)

RRP. £299-OUR PRICE £209

Tel.: 0272 276 944 [MON-SAT 10.00- 18.00 hrs.]

BRISTOL

CINCORP COMPUMUSIC

THE LONDON

Access

please ring for mail order details. Credit

card orders to Bristol store despatched

same day.

**BOSS:** Effects pedals

CASIO: CT-202 49 sound k board

Sound advice at a better price.

645

Phaser:

Flanger 

£60 £110 £40 £40 £60

Compressor lew Delay:

Distortion Flanger: Chorus:

660

Hand Clapper

CLAVET:

Please note: our London store is open Here is just a small selection from our every Sunday from 11.00-17.30hrs wide range of products:

& BASSES GUITARS



# KEYBOARDS & SYNTHESIZERS

MOOG: "Source" mono memory synth SEQUENTIAL CIRCUITS: Prophet 600 ROLAND: CSO-600 digital sequencer **IVC: KB-500 memory portable organ** ROLAND: MC-202 MicroComposer ROLAND: JX-3P memory polysynth YAMAHA: DX-9 digital polysynth YAMAHA: CP-7 electronic piano **OBERHEIM:** OB-8 polysynth ROLAND: Juno 6 polysynth

CARLSBRO: 20w Scorpion bass combo SESSIONETTE: S-75 1 x 12" combo **BOSS:** HM-2 heavy metal pedal SCHALLER: Volume pedal

ROLAND: Cube 60CH chorus combo

FENDER: Sidekick 10w mains/battery

OUDON · BRISTOL · LONDON · BRISTOL · LONDON · BRISTOL · LONDON · BRISTOL · LONDON · BRISTO

26 CHALK FARM RD. LONDON NW1. 🕿 01-267-5381

ARELAYCARD +

ROLAND: Spirit 25A - NEW combo

**IRACE ELLIOT:** AH-250w bass head

CARLSBRO: Cobra 90w k'board combo





February 1984

Volume 3

Number 12

### SPECIAL FEATURES



Daniel Miller, head of Mute records, has taken the label to a very successful conclusion with some massive UK hits. He tells of the jovs and despair of the British record industry, and his work with electronic music.

Mark Stanway ......16 Keyboard player with Magnum, Mark Stanway has also worked with Phil Lynott. Here he talks about writing, recording and performing with one of Britain's brightest rock hopes.

Frankfurt Musik Messe......20 The largest event of its type in Europe, Frankfurt is the showcase for all that is new and innovative. This three page preview looks at some of the products that will be there.

From humble beginnings CC have grown into a major force in 80s music. Here, they explain their approach to writing and performing, and their rise to chart success.

Keyboard player to Rainbow, Black Sabbath and now Ozzy Osbourne, Don talks to Tim Oakes about his keyboards, how to Bark At The Moon, and life on the road with a werewolf...

A look at the latest in digital delay that can be triggered by rhythm machine E&MM **JANUARY 1984** 

Roland Chorus Cube 60 ......24 One of the most versatile combo amps available, the Chorus 60 comes under scrutiny.

The newest headless bass examined.

Latest arrival from the Carlsbro stable, a general purpose mixer amp, with six channels.

Yamaha PS55......34 The advance of the personal keyboard continues with this exciting new model.

A new personal keyboard with 'stereo symphonic' voices.

A new sampled drum machine, available as a kit or finished item.

Korgs latest fully programmable polyphonic synthesiser, with digital sequencer, and MIDI.

A ten pre set voice electronic piano with touch sensitive keyboard and separate bass section.



Rumblings		62
-----------	--	----

A look at the Surrey Sound electronic and computer music studio, scene of the Tonmeister degree course.

One of the first and principal exponents of computer music interviewed.

### WORKSHOPS

A step by step guide to giving your Roland TR606 separate outputs for each percussion voice.

Creating and playing brass sounds.

### PROJECTS



Clap Hands...here comes Roland... build this new, exciting percussion device.

Build this VC clock to sync modularanalogue sequencers to monophonic or polyphonic synths and drum-machines.

### REGULAR FEATURES

Music Maker Equipment Scene .... 10

Concert Reviews	72
John Foxx at the Lyceum.	

Carlsbro Competition ......80 Win a Cobra 90 Keyboard Combo in this months great free competition.

Cassette	Review	••••••	82
----------	--------	--------	----

We welcome lan Cross to E&MM, writing about the human perception of sound.

### NEWS

News & Events	6
Readers Letters	8
Index For 1983	
Winter Sale	
Classifieds	
	2

### Publisher

Director

Terry Day

Dennis Hill

Tim Oakes

**Editorial & Production** 

Music Editor Features Editor Sub-Editor Consultant Editor (Computer Musician) Editorial Assistant

Accounts Secretary

Mail Order/Subscriptions

Dan Goldstein Ian Gilby David Ellis Patricia McGrath

Sonja Betts Cheryl May

Consultants

Electro-Music

Keith Emerson Robert Moog Hubert Bognermayr

Alan Townsend

Patrick Moraz

Rick Wakeman Dave Bristow

Bruno Spoerri Peter Maydew

Warren Cann

Ben Duncan Paul Bird Robert Penfold Paul Williams Jeff Macaulay

Ken Lenton-Smith

Keyboard

Wind Gultar Percussion Organ Stage Equipment Projects

Hi-Fi

Editorial Offices Alexander House 1 Milton Road, Cambridge CB4 1UY Tel: 0223 313722

Advertisement Manager Tony Halliday Tel: 0223 313722

Advertisements: Graham Butterworth Tel: 0223 313722

Editorial and Advertising Offices Alexander House, 1 Milton Road Cambridge CB4 1VY Tel: 0223 313722

Publishers Glidecastle Publishing Ltd Alexander House, 1 Milton Road Cambridge CB4 1UY Tel: 0223 313722

Distribution Consultant Jim Burns Tel: 0223 313722

Distributors Punch Distributors Services 23-27 Tudor Street. London EC4 70HR

Printers Thomas Reed Printers Ltd (Sunderland and London)

Typesetters Pearl Quest Ltd Billericay 55755

### Copyright

All material is subject to world wide Copyright protection, and reproduction or imitation in whole or part is expressly forbidden. All reasonable care is taken to ensure accuracy in preparation of the magazine but Glidecastle Publishing Ltd cannot be held legally responsible for its contents. The Publishers cannot assume responsibility for the return of unsolicited manuscripts, photographs, artwork or projects Permission to reproduce printed circuit board layouts commercially or marketing of kits must be sought from the Publisher. ©Copyright 1983 Glidecastle Publishing Ltd. **Pressing On** 

A fter what appeared to be something of a pre-Christmas Iull, the major manufacturers of electronic musical instruments are about to unleash a rash of new products for the new year. Two of them, the Korg Poly 800 and the Boss DE-200 digital delay, are reviewed in this ussue, while the next two or three editions of E&MM will see a large number of other new goodies coming under the microscope.

While there's no discernible trend common to all these pieces of equipment, what is fairly clear is that the cost of components incorporating new technology is still tumbling down at a fantastic rate. What this means – unfortuantely – is that last year's innovation is often out-dated and superceded before the market has fully come to grips with what it can do. On the positive side, a lowering in cost can only benefit the consumer in the long run, and the more available new technology becomes, the greater the numbers of people who will start taking advantage of its presence and begin employing it to create their own music.

Yet once this first step has been taken, many up-andcoming musicians are at a loss as to what to do with the fruits of their endeavours. For while it's true to say that the E&MM offices have never been as inundated with readers' cassettes than they are now, it is also equally true that a great deal of electronic music never gets beyond the habitat of its creators.

And that, in our view, is a pity.

Agreed, major record companies are always difficult to approach, particularly by those unfamiliar with their workings, but there is an alternative in the form of the independent record label, a phenomenon that first appeared in the late seventies and has continued to grow in importance since then, despite some general disapproval on the part of the fashionable music papers.

Although making your own record is considerably more costly and time-consuming than simply duplicating a cassette, it has the advantage that it's far more likely to get noticed.

It could be argued that, of all the various types of music that exist in today's rather schizophrenic artistic world, electronic music has benefitted least from the appearance of the indie label; but that doesn't mean to say that our sort of music isn't worth putting onto vinyl as opposed to magnetic tape. With the enthusiasm and skill displayed by so many of our readers in recording and producing their own compositions, we tend to think that electronic musicians could show the rest of the world a thing or two when it comes to producing an independent disc.

So if you've put out an independent record of some kind at some time during the past year or so, or are contemplating doing so, we'd like to hear about it. We'll publish any article we feel might be of use to fellowreaders, and it there are sufficient correspondents, we might consider compiling a directory of independent electronic releases.

And heaven knows, making an indie record has proved to be the first step on the road to success for so many acts in recent years, it's very difficult to make a convincing excuse for not having a go yourself if you've sufficient capital.

After all, look at China Crisis now ....





Address.....

I enclose cheque postal order payable to Electronics & Music Maker.

(Overseas payments, including Eire, should be made by bank draft in pounds sterling.

# NO MATTER WHAT YOU PLAY, YOU ALWAYS GET THE BEST OUT OF BOSE.



FULL RANGE MUSIC REINFORCEMENT SYSTEM.



COMPACT PORTABLE SOUND REINFORCEMENT.

Whether you're looking for a full-range music reinforcement system for your eight piece band or just a reliable PA speaker for a bit of background Bach, you may be interested in Bose.

Because Bose Professional manufacture a whole range of speakers and amps both for live music and for recorded sound.

A range that stretches from the 360 watt 802 Series II speaker system to the ultra compact 101 speakers, specifically designed for distortion-free PA.

From the 360 watt 1802 power amplifier to its smaller, more mobile cousin, the 1602.

For more details about the Bose Professional range, drop in on your nearest dealer or contact Bose UK at the address below.



Unit G2, Sittingbourne, Kent ME10 2PD.





E&MM FEBRUARY 1984



Send to: Readers' Letters, Electronics & Music Maker Alexander House, 1 Milton Road, Cambridge CB4 1UY

### Message Of Support

Dear E&MM, Since you've been taking a blt of stick recently from some quarters, I thought I'd send a little message of support.

I've been buying E&MM every month (well, almost!) since issue one because it reflected my interests almost exactly. As times have changed the editorial policy has shifted to keep in with the times. I can never understand people who criticise this, since I for one would hate to read a magazine that remains stagnant, oblivious of all that's going on around it.

Of course, various unscrupulous people have realised that E&MM are on to a good thing and have come up with rival publications, but in my view most of these are very poor imitations. Here is my appraisal of your competitors.

International Musician - A joke magazine. Serious musicians steer well clear

Music UK - As above only smaller and therefore not quite so dangerous. Caution should still be exercised in shops stocking it.

One Two Testing Very pretty pictures and arty layouts: pity about the words. Does anybody actually read it?

Keyboard - Full of long-haired, potbellied Americans wasting vast sums of money on sexy-looking keyboards they never use. Plus articles on how to get your Fairlight to sound like a Minimoog. To be avoided at all costs. Electronic Soundmaker - What a ripoff! A bit like E&MM for children ages twelve and under. Perhaps Mothercare should distribut it.

Mind you, even E&MM errs occasionally. I can't stand Saga and those photos in the January edition were awful. Otherwise, it's perfect. Just keep it coming.

> Philip Hoadley London SE25



interface Dear E&MM

I thought I would write in reply to your Editorlal 'Interface 84' in the January Issue. Yes, everyone would like there to be more communication between the various

sections of the music industry. and I certainly would agree that there is too little, but can't the problem lie in the actual users of the equipment?

For years, the players have been working on equipment that has been carefully put together by the makers, who have taken the time and trouble to write manuals to explain them to the user. Now, like Hawkwind, lots of people simply throw the manual away and try and learn the ways of the Instruments in their own sweet way. Then, later, when they need the basic information to move on - they are at a dead loss.

Yes, the makers do try to communicate - and they usually have a sort of service where the muso can write back to them with any suggestions that they have. I have used this in the past (even writing to Japan) and I've never had anything but the best of help from them.

Certainly campaign for a more local information service (thanks Roland for the 'Hotline'), and a standard series of terms would be an aid - but take a look through he manuals first'

George Gregory Kensal Rise

### Vigier Blues Dear E&MM

I read with Interest your review of the Vigler Bass Guitar, and a couple of thoughts occurred to me. First of all, having the display on the bass is a great idea (in fact the whole thing is) but I'm fond of my own bass, and as well as that I haven't got the pennies for the Nautilus! So, couldn't the same technology be applied to amps. Then we'd have a selection of sounds from the amp itself. Any chance of a project?

Adrian Tothill Ipswich Nice Idea, Adrian, and one that

certainly might work. We'll have a look at the theory side and see if we can't work something out.



I am writing in agreement with Mr G.K. Prosser in Dec 83 concerning foil patterns for your project P.C.Bs. If you can't find the space, how about scaling up the overlays to full size so that those of us who enjoy making our own P.C.B. can make our own foils without all the fuss of scaling the overlays up to size ourselves (try it yourself someday - it's no fun!).

I would also like to agree with the reader who suggested that you do an interview with Mlke Oldfield (possibly with a complete discography including singles). While I am on the theme of things I would like to see in your magazine, can I suggest more of Jef Macaulay's HI-Fi articles (they seem to be getting rather sparse) and fewer reviews of synthesisers.

I was very impressed by your history of electronic keyboard instruments and particularly by some of the odd tone generation circuits. How about some experimental projects using other things instead of VCOs to generate tones, or perhaps a Theramin project.

S.P. Ridley Thanks for the suggestions, we're working on the PCB's now and hope to find an equitable solution soon. As far as the experimental projects go, we have to cater for the majority but we will try for some 'alternative' ideas during 1984.



### Sequencers Dear E&MM

Just a quick note to say the new workshops 'Using Sequencers' and the Jan 84 'Modular Synthesis' are brilliant! Especially with the sequences given for us to load and play with.

I am sure there are many E&MM readers, who like me have a total mental block when it comes to music notation and actual keyboard playing ability (or inability!), and we need the keyboard playing done for us by sequencers, and the notes to load into the sequences provided by someone who does have musical ability, then we can get on and use the sequencers to play the notes whilst we change sound parameters. I have spent hours and hours

using the sequences given in the last issue at different speeds with different sounds - and great fun I have had!

K. Comber Huntingdon



**Missed anything?** Most back issues of E&MM are still available. See page 94 for a complete listing.

Wires Crossed

Your Mr Lewis (Readers' Letters,

January) has got his wires badly crossed. E&MM's strength has

always Jain in the fact that it manages

to keep ahead of the rest of the field. It

was the first magazine to realise the

growing importance of electronics in

music, and the first mag to link the

two together in a sensible and con-

structive way. It took a long while for

other publishers to get their act together and produce anything that

could compete, and they still haven't

But one thing that has happened

since E&MM first appeared on the

bookstalls is that ready-built musical

Instruments using electronics have decreased dramatically in price, due

mainly to advanced manufacturing

techniques. This has meant that the

price difference between a factory-

constructed, professionally-finished

unit and a klt is now a lot smaller than

it used to be, which makes kit-building a much less attractive

The only area where the manufact-

urers are still lagging behind is that of

computers, where the lack of sensible

music programs and interfacing

available commercially has led many

people to build and/or design their

own, E&MM's computer coverage is

not excessive in this context, as

sooner or later the vast hordes of

home computer-owners are going to

get fed up with playing childish

games and begin to see the useful-

ness of their box of bytes in the

based projects, you can bet your

bottom dollar nobody else will - not

yet. So make sure you keep ahead of

the field and don't slacken up.

A. Finestone

Cockfosters

Carlsbro Christmas Club indeed!

If E&MM didn't produce computer-

context of making music.

proposition, at least from my view.

really accomplished that now.

Dear E&MM

# Award Yourself an OSCar for Outstanding Performances

36 Sound Memory Locations Comprehensive Programming Facilities Versatile Sequencer with Chaining Flexible Performance Controls Waveform Creatlon by Harmonics plus 10 Preset Waveforms Duophonic Assignment Programmable Arpeggiator

### What the press said:

"The OSCar can sound like a complete range of synthesisers from the MiniMoog to a PPG ... the sequencer is unrivalled in terms of space and structuring in this price range." Electronics and Music Maker "The programming and sequencing facilities are excellent and the harmonic waveform generation is a real winner...The OSCar has the lot...Rule Britannia!" International Musician

"The deeper you delve, the more you find.... The Sequencer is a beast and a half.... If there's a best buy to be found, it is the OSCar." Electronic Soundmaker

"OSCar is a remarkable new British synth. It boasts more features than any other monophonic." *IM Keyboard Guide*  "The OSCar has a very comprehensive and versatile voice structure, the like of which I doubt you will find on any other synth – not even a modular one ... The additive waveform facility is independently available as an alternative to the standard waveforms ... and it is bloody brilliant!" Music U.K.

"The factory presets are stunning and a quick Ilsten should convince you of its versatility...Whoever said the mono synth is dead, is dead wrong!" Sounds

But don't take their word for it! Try the OSCar yourself at:

Rod Argent's Keyboards ABC Music Dougie's Music Shop Rock City Live Wire

Oxford Synthesiser Company 5 Gladstone Court, Gladstone Road, Headington, Oxford. Tel: (0865) 67065





**EXISTING or PROSPECTIVE** SOHO SO. London WIV 5FB SEQUENTIAL 0 CIRCUITS OWNERS MODEL 64 01-434 1365 SOUNDHOUSE MIDI SEQUENCER See our lle running the superb ROLAND DG Software package for Commodore 64 micro. If you MUSIC COMPOSITIO own or are thinking of buying a 64 come in for a demo of this remarkable AND WRITING HARDWARE. and inexpensive composition system DX7 + DX9CMU-800 FOR PROPHET 600 & TB SDE-1000 SDE-3000 digital delay NEW **DXY-100R** also PF IO & IS PIANOS **PROPHET COMMODORE** JSQ-60 Poly Seq for JUNO 60/JP-8 MT 44 MULTITRACKER IN STOCK NOW 2000 notes, overdubs £250 inc p&p! SYNSONICS PRICEONAPPLICATION KIRT POLY DRUMS Available from stock this month. All Roland synths, 800 VEQUENCIAL CITCUES IN CENTRE £109 pianos, echos, amps, effects, pedals, switches, cases. PROPHET 600. PROPHET II. PROPHET T8 in stock now . £375 ...POA ...POA Inc. P&P interfaces, accessories and anything else Roland Now with the I service back-up of Roland UK LONDON'S NEW AUTHORISED +NEW Sixtracks por 64 K Seq full MAIN DEALER Z Best poa SISS Prices £47 £34 DR 55 Dr Rhythm BOSS 4 CS-2 Compu Sust. .... New TU12 Digital Tuner BARGAINS WIE 602 NEW SIONETTE 75 Guitar 1x12 SIONETTE 75 Guitar 2x10 SIONETTE 100 Bass 1x12 To: Sono Soundhouse Wai Driver Freepost 28 London New DR110. New Hand Clap New Heavy Metal Dist. New Perc Synth. £129 .£59 .£49 E49 inc P&P E44 E49 E26 E29 Chorus Kit Flanger Kit £59 New Perc Synth. CE-2 Chorus BF-2 Flanger. DM-2 Delay CE-3 St Chorus PHI-R Phaser. SD-1 Super Overdrive DS-1 Distortion 

 159
 Planger Kit

 649
 Distortion Kit

 157
 Compressor Kit

 169
 Tuning Amp Kit

 158
 Delay Machine Kit

 153
 Phaser Kit

 1541
 Prog Rhythm Kit

 1541
 Perc Synth Kit

 £30 181 £104 £32 £74 £45 0 Bolt 100 (Roland)» EV(399 UTR Digital Drums...(1199 Soundmaster 4 into 2 channel mixer....(59 Ibanez DH 2000 Del...(700 Evans EP 100 Analog...(89 S'H BARGAINS as poster mar to be account wo CASIO E Sere I DE WORDER POSA OTHE TOTE MAIL ORDER WAREHOUSE FREE TRIAL: 24-HOUR SERVICE: 18 MONTHS Please send me works holes ! Nini Moog.... Roland Guit G505 + GR **GUARANTEE: 0% INTEREST-FREE CREDIT** PRICES MT-70 £169 CT-7000 .... £469 INCLUDE MT-800 .....£229 PT-30 .... £62 POSTAGE & PC-2.... CT-501.. JEN SX1000 £13 PT-20 £45 PACKING. **STAMPS** ....£275 MT-65 .. £135 DETAILS ON SPECIAL OFFER Address CT-202 REOUIRED MT-41 £79 CASIO Name CT-1000P.... £230 £119 MT-45 £89 ACCESSORIES E&MM/1/84 ON APPLICATION PT-50 ..... VL-1. £32 £85



This year's Frankfurt Music Messe – the premier exhibition of the year – takes place at the Frankfurt Expohalle at the beginning of this month. A special three-page survey of the new products from British manufacturers appears on page 20.

Among the many products at the show, will be a new keyboard combo from Custom Sound. Entitled the 727 Keyboard Combo, the unit has been specifically designed with stage keyboards in mind.

The amp has three channels, and each one features vol, bass, treble, and built-in reverb. There is a master vol, and master presence control.

The speaker used has been specifically designed for the 727 by Fane, and is rated at 100W, while a horn is added for extra high frequency response.

Details from, Custom Sound, 16, Landcroft Road, East Dulwich, London SE22. Also at Frankfurt will be the new Cutec MX1210 12:2 mixer, distributed by MTR, of Ford House, Cross Road, Bushey, Herts.

The mixer, which is designed for stage use, has level fader, (with peak indicator), treble and bass controls, foldback (pre), effects (post) and pan on each of its 12 channels. Two Inputs are supplied, for line or mic., and there are a further two sets of inputs for two phono units. Outputs are L and R, while there is mono out for foldback. On the master section is a stereo 5-band graphic equaliser, twin VU meters, effect return control, a horizontal pan fad fader (plus an extra one for phono mixing) and 2 stereo disc volumes in addition to the left and right master faders.

Thoughtfully, a headphone socket is provided, with volume control and the compact unit It designed so that one operator can control all units, and ensure the connections are true, without tedious circumnavigation of the desk.

The Cutec 12/2 is £358 inclusive, and details are available from MTR, Ford House, 58 Cross Road, Bushey, Herts, WD1 4DQ. Tel: Watford (0923) 34050.

Two very low cost guitars and a range of low cost amplifiers are also set to be introduced by British Music Strings this month. The Kay electric guitar will retail for around £79.95 inc 10



VAT, while the bass version will cost just £89.50. The guitar features three pickups on the traditional shape, Schaller copy machines and standard hardware, trem, and three pickup selector.



The new amplifiers are also Kay. The K30 combo is £69.50, the K50 is £89.00 and the K50B (bass) £99.00. They also have a top of the range mixer combo, The Londoner, which features two sections - one for organ/bass, and one for guitar (lead or rhythm). A master volume and presence is included, as are bright and normal inputs on both channels. The guitar section additionally features parametric Eq, and reverb. Rated at 100W, the Londoner will retail for £176.50. A new budget price electric piano has just been released by Jen, distributed in the UK by British Music Strings. The Jen Piano 73 is touch sensitive and ranges across six octaves. It contains piano, clavichord, spinet, bright and mellow presets with the addition of phasing and vibrato effects. These two effects are variable, the phase

speed and the vlbrato depth under control.

A 20W internal amplifier is fitted, with two speakers for home use (it also has a headphone out), but offers a PA out for stage use.

The Jen Piano 73 is availble for around £345 inc. VAT, sustain pedal, chrome stand and cover.

Details are available from British Music Strings Ltd., Bedwas House Industrial Estate, Bedwas, Newport, Gwent.

Korg are to Introduce a new metronome into the UK in late February, through their UK distributors, Rose Morris.

The KM-50 is an electronic metronome, with a pendulum arm, and 2 tone sound generation. A quartz crystal oscillator generates the reference frequence, and in this way, the unit may also be used as an electronic tuning fork.

A meter and reference frequency selector allows the user to switch between 2,3,4,5 or 6 beats per measure, while this same control switches between 439, 440, 441, 442, 443 or 444Hz (for middle A) in the frequency mode.

The tempo control allows the setting of the number of beats per minute, while tempo can be indicated by both pendulum and sound, or by sound only. An earphone jack is fitted, which cuts out the main speaker when in use.

The KM-50 can be used on battery or mains (a special adaptor is available), and the tempo range runs from 40-208 BPM. The makers claim an accuracy of +1-0.04%.

Priced at £59.95, details are available from Korg, Rose Morris and Co., 34 Gordon House Road, London NW5. John Hornby Skewes recently introduced a new, low-priced, digital delay unit, *The Digitec S1024* to the UK. The unit offers a delay time variable from 1ms to 1,024ms over a full bandwidth.

A low frequency oscillator, variable through 0.1Hz to 10Hz gives precise speed and depth controls of modulated effects such as ADT, Chorusing, Flanging and Phase. A feedback control, with a switchable hi-cut filter and modulated delay is also available. Bypass can be facilitated either through the switch on the frontpanel, or through a patched footswitch.

The S1024 features a hold circuit, which allows the storage of up to 1,024ms of information for constant repeats with no drop In signal quality. A VU meter gives Indication of the input levels, maximising signal to noise, and reducing distortion to a minimum.

Freestandingorrackmounted (19") and will retail for around £275 inc, and further information is available from John Hornby Skewes & Co. Ltd, Salem House, Garforth, Leeds LS25 1PX.

Please note: A full review of the JHS Digitec S1024 will appear in the March issue of E&MM.

A new low cost translator tester, the *Model 4500*, is the latest addition to the 4000 Series of hand-held testers, from Osborne Electronics.

The self-contained unit simplifies the testing of P.N. Junctions of descrete semI conductors (whether they are in or out of circuit).

PNP or NPN transistors, diodes and open or short circuits junctions can be identified with the unit – even up to 270 ohms or 33 microfads. The 4500 measures 32 x 22 x 100mm and weighs around 75 grams.

Prices are £16 for a single unit, but there are reductions for larger orders (ie: £12 each for orders over 11).

Details from Osborne Electronics, Binstead Road, Ryde, Isle Of Wight. effect, but after a while I got an ARP sequencer, which is brilliant, a great tool.

You see I can't really play keyboards, so the sequencer was like a dream come true. There was very little information supplied with it though, and there was no magazine like Electronics & Music Maker around to tell you what to do! I just experimented, putting a clicktrack down on tape and then building up layers and layers of sequences. A good effect you can get with the ARP is to put a tune in it, say a brass riff of eight notes over sixteen steps, and just switch it into 'random'. You get an amazing free form solo, just using those notes! I've used that on quite a few records, to be honest.

The micro-composer is another big step on from that. I use it a lot in certain ways – I love working out random things on it, using it in that sort of way. I think they're more useful for people who are actually songwriters, like Martin Gore (of Depeche Mode) and Vince Clarke (originally in Depeche Mode, then in Yazoo, and now in The Assembly), they really use them a lot.

I feel most at home with modular mono synths like the ARP 2600, the RSF Kobol, and the Roland 100M system. I don't normally use a keyboard with any of those, as I tend to control them with the MC4 or the ARP sequencer. I do sometimes use the Roland polyphonic keyboard with the 100M system, setting up different sounds on each channel to get strange effects.

What I dislike about non-modular polysynths is that generally speaking they're programmable, which tends to stop you thinking for yourself. Instead you end up just going through the programs to see what sounds good. It's very difficult to start from nothing on something like a Jupiter 8.

### PPG

At first I was really excited by the PPG Wave, because the sound and the way of manipulating it was so different from anything I'd used before. We used it a lot for bells and things, and the first thing we used it on was 'See You' which I think was pretty early for one of those. There were problems though: we could never get the sequencer to sync up properly, and it became unreliable on the road.

PPG were a bit naughty actually, because when we bought the Wave 2 they told us that it was fully expandable, and that when we wanted to upgrade it we'd be able to. What they actually did was to bring out the Wave 2.2 which superceded ours completely. That meant that the Waveterm, when it came out, wasn't compatible with our Wave at all. The PPG is basically just not working any more, but that isn't as bad as it sounds because it's been around the world about three times on tour with Depeche Mode, on and off planes.

### Sampling

We used the Emulator a lot on the last Depeche Mode album, *Construc-*E&MM FEBRUARY 1984

# MUTEDS RECORDS

tion Time Again, not for strings or brass, because that seems really pointless to me, but for sampling metal sounds, music boxes, all sorts of things. Also we got a Synclavier about half-way through the recording. We used it a lot, but we had to learn as we went along.

It's a brilliant instrument once you get into it. We used that for sampling, and for digital synthesis. It's really easy to use: you switch it on and you've got the library of digital sounds which are great — some really good sounds. (Back to the preset trap again!) It's really good for percussion, synthesised sounds and sampled ones too, because of the amazing quality. I'm just at the moment getting into using the sequencer, organising the files on it and composing with It, mainly using the synthetic percussion sounds.

For percussion we used the Drumulator mostly, for bass and snare sounds, and also the ARP 2600 for tomtoms and loads of other percussive effects. I think it was good to use the Drumulator, because up till then we'd always used completely synthetic percussion set-ups, Simmons and things. We actually treated the Drumulator sounds quite heavily with ambience though, we didn't use them straight.

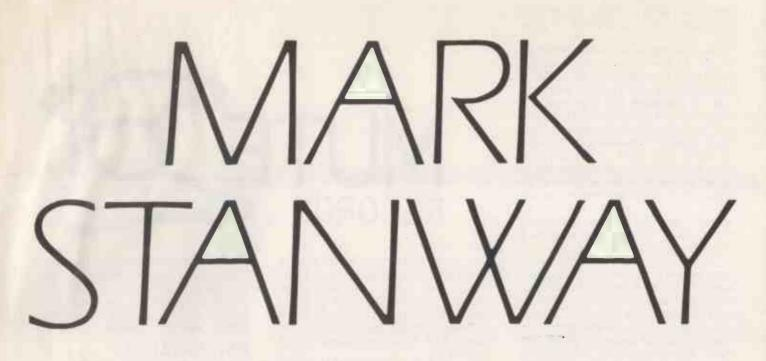
### Reverberation

I prefer using live rooms for ambience now. Recently I've been working with an engineer called Gareth Jones who's very into recording that way. He helped set up John Foxx's studio – The Garden – which is where we recorded.

The main room there is quite small but incredibly live; we had two Tannoy Little Red monitors and a Peavey amp in there, constantly on sends. We had four stereo mics on those, placed at different distances, so we could tap in to various ambiences. We also had an H/H amp in a tunnel they have there which goes under the road. It's great working that way, you get really new, exciting sounds."

E&MM





### **Keyboards with Magnum and Phil Lynott**

How did you get started on keyboards?

I'd always been interested in music, but I'd never really played an instrument. I'd messed around a bit with guitar but never seriously. My father was a drummer, so I was brought up on swing and jazz. Of course the piano was quite a prominent instrument in that type of music so when I was twenty and I decided I wanted to play in a band, the piano was the instrument I chose. I'd been through university (nothing to do with music) and I decided that was what I wanted to do. So I just started to play, teaching myself.

### What was your first keyboard?

In 1975 I bought myself my first electric piano which was a Rhodes, and I still like them a lot. They've got a certain sort of sound and for some things they're unbeatable. I've tried Wurlitzers which are also nice, but I'm really heavy handed on a piano so I ended up breaking that many reeds that It just wasn't feasible to take one on the road.

My first synth was an ARP Explorer, only a mono thing, but it was great fun and a good introductin to the basic fundamentals. It gave me an insight into synthesiser sounds. As better things came out, I'd try and afford them and I ended up getting a MiniMoog, which is still one of my favourite instruments.

### What are you using at the moment?

Well I swear by the Oberheim (OB-Xa, the one with 120 memorles). It holds its tuning so well and it's never let me down. When I was In Sweden last month, I used the new OB-8 (reviewed in this issue) and it's got a few developments which are really good so I wouldn't mind moving up to that one. I think they ought to give me one really, but I suppose I'll have to fork out.

What is your set up?

Well from the left round I've got Mellotron – still. It's a dear old instrument. I only use it on one track in the current (Magnum) set, just for the male voices which I can't get from anything else.

On top of that I've got the Korg organ, the BX-3. You see, I don't play enough organ in the show to warrant lugging a Hammond B3 about, and this is the nearest I can get to ne. It's a great thing, so compact but with a really full sound. On top of that I have a Roland string machine, one of the old ones, the RS-202. I still use it in the studio, on the most recent Magnum for example (the Eleventh Hour – reviewed in E&MM Aug 83) and I'll continue to use it, 'cos It's got a great sound. I get a very thin sharp tone out of it, and using volume pedals and studio tricks on it, I can get it direct on one channel, with the delay panned to the other side.

I noticed on a couple of tracks on 'The Eleventh Hour' you got a great string sound, almost like a string quartet. Was that the Roland?

No, that was an Emulator, which we hired. That's a wonderful tool. I don't use one on the road, but the guy from Marillion (Mark Kelly – Interviewed E&MM July 83) does and he's got whole string parts stored in the sequencer. I could quite get into that, it would leave me free to play the 'real' keyboard parts.

Then in front of me I've got the CP70 (Yamaha Electric Grand), and if you want a grand piano sound on the road, it's the only one to use. I've heard some good things about the Kawai, but I haven't tried one yet.

On top of the Yamaha, I've got the OB-Xa and I'm currently using a MicroMoog on top of that, which I use for bass riffs. It's very quick and easy to change sounds on.

Then on my right I've got the MiniMoog and another MicroMoog, which I use for wind noises, effects and things like that. It's rather convenient as it saves me doing too many sound changes in the set. Perhaps it's a bit of a luxury to double keyboards but it makes you more relaxed. Obviously the ideal thing would be if all the synths had programs. I'm working towards that but this is more comfortable for the moment.

I've just worked a deal out with Studiomaster. They're building me one of their desks, the 16 into 16, into a flight case, and I'll also be able to use it at home in a Portastudio situation. It's a great desk and it's actually designed to take a patch-field as well. Alongside that that they're providing me with their new MOS-FET amps, 500W power amps which will be the crossover that powers my back line.

You use back line amplification then?

Yes, but only for monitoring. I send a signal from the keyboard mixer straight to

the PA mixing desk. And soon I'll be able to send everyone separate mixes which will give me a lot more control. I don't like to be DI'd stralght from the Instrument because everything I play goes through volume pedals anyway. It's the only way I can control things if I'm playing two keyboards at once, so I like the DI to come after those obviously. It means I'm actually doing half the job for them on the main desk.

Studiomaster make a great 4-track cassette recorder as well. If you read the spec on it, it's clearly superior to the Portastudios and multi-trackers around at the moment. I'm looking forward to working with that as well. These things are so useful for writing at home.

How long have you been with Magnum now? Four years, but I've known the guys for much longer, nine years I think. Before I started with them, I was playing in a band called Rainmaker. That was really a musician's band and we were never going to get an album deal. At least we got a bit of respect from other players and we did enjoy the playing.

How did the Magnum gig come up then?

Magnum split up with their keyboard player and so they got in touch with me, asking me to go down and have a play with them. The rest is historyl. I've made two albums with them now.

Who else have you worked with?

I did Stampede's album, and more recently Robin George (currently guesting with Magnum). I've done three or four albums where Phil Lynott was involved and I've got my own solo project which I've had written now for over a year: I'm just waiting for the right players to record it with – the likes of Phil Lynott, John Sykes, and Brian Downey, who are exactly the sort of people I want to play with, not because of the names so much, but they are superb players. Anyway, John Sykes is one of my best friends.

I hope to see that coming out soon because everyone likes to see their solo work do well. Anyway, for the immediate future I'm tied up with Phil Lynott band, when the second of his solo albums comes out, so I'm going to be busy whatever happens.

**FEBRUARY 1984** 

Paul Wiffen

E&MM E&MM

16

### 

# STUDIO SPECIFICATION BUILT FOR THE ROAD

It's no secret that we studied specifications from AMCRON, BGW and other respected manufacturers of professional power amplifiers before we started on the designs for the RAUCH PRECISION X900/FET. Our target was to equal or exceed their standards. The result is a handbuilt 400+400 power amplifier that combines ultra-reliable studio specification electronics with exceptionally tough mechanical packaging, and catapults RAUCH PRECISION straight into the big league

X900's advanced MOS-FET circuitry and enormous power supplies develop a sound quality that is accurate, transparent and distortion-free. In theatre and club installation, or in studio monitoring (especially digital) applications, it is superb. Bottom end is tight, HF response clean and fast.

In road use X900 just walks away from the competition. This is no temperamental prima donna that falls apart during a week of hard gigs. RAUCH PRECISION engineers took the big 1.2kVA mains transformer as the main structural element and made the rest of the chassis bolt around it.  $A_{4}^{\frac{1}{4}}$  thick front panel, flush LEDs, colleted control knobs and multiple protection circuitry make the unit virtually impervious to accidental damage and very, very strong

X900 carries no 'optional' extras: electronically balanced inputs, XLR and binder output connectors, Input-link switching, a filtered cooling fan, dedicated bridged mono outputs, free-access serviceability - all are built in as standard. And as longstop insurance the RAUCH PRECISION PRIORITY SERVICECARD system guarantees unit failure replacement within 24 hours should that unlikely need arise.

Sophisticated, tough and reliable, X900 is an Investment asset in any pro system. For price, delivery and a detailed specification, contact one of the **RAUCH PRECISION POWER AUDIO dealer organisations** listed below, or return the coupon to MST.

CARLSBORO, Mansfield (0623 31180) Ivor Green ENTEC, Shepperton (09328 66777) Guy Hawley DON LARKING, Luton (0582 450066) Don Larking SOUND LOGIC, Greenwich (01-853 2284) Chris Taylor WIGWAM, Heywood (0706 68766) Mike Spratt

# ISION

MONITOR SYSTEMS TECHNOLOGY is the sole UK distributor of RAUCH PRECISION POWER AUDIO products

Med. M. Book of Contonender

compony nome.


10. Jan Mach was Book of the a sol

Contor

P18058

022

# **Boss DE-200 Digital Delay**



he latest digital dalay from Roland subsidiary Boss offers all the standard performance functions associated with digital delay units of this type. It also has the capability to accept trigger voltages from a rhythm machine, so that you can use the DE200 as an external sound source: this feature makes the Boss unique in its class and price range.

The design and layout of the unit makes it a more applicable to studio use than to live stage situations. Considering that three separate controls are used for setting delay time and that the jack from the rhythm-sync needs to be physically removed from the back of the unit in order to return to normal delay function, it is somewhat cumbersome and limited in live work. Conversely, the inclusion of Input/output jacks on the front panel which over-ride their companion jacks at the rear is only really necessary for stage work, as in the studio the unit would be rackmounted and conncected a patch day.

### Controls

The delay time can be set between 1.25 and 128ms by three controls on the front panel. First, a rotary switch selects one of nine preset times from 2.5 to 640ms (each of these is double the previous one: 2.5, 5, 10, 20 etc). This can be continuously altered by a fineadjustment sweep pot which at maximum is x 1 (preset value) and at minimum is x 0.5 (1/2 preset value). Thus you have fine control over a range of 1.25 to 640ms. Finally, a switch marked Mode x 1, x 2 doubles the result of the 18

previous two controls.

Modulation depth and rate, feedback and direct/delay outputs are all controlled by pots on the front panel. Dry, unmodified signal can also be obtained by switching the unit to 'bypass', which takes the signal directly from the preamp stage. Feedback phase can be inverted and Hold mode set by two switches, the state of which are shown by two LEDs.

The rear panel supports eight jack connectors for input, output and the rhythm-sync feature. There are three output jacks, direct (unmodified), mix (direct and delay) and invert mix (direct plus inverted phase delay). These outputs can be used to obtain stereo effect either with direct/delay or delay/invert delay. Two remote (footswitch) jacks allow control of the Hold mode and bypass facility, over-riding their companion controls on the front panel. The two final jacks are for the rhythm-sync feature; Trigger In and Footswitch (DP-2), which acts as record start/stop when building up the sampled sound.

### Uses

Boss supply sample settings in their instruction manual for effects such as flanging, chorusing and doubling, and also various echo effects. Generally, these effects are better than normal for this grade of equipment, although flanging is still a little weak compared to purpose-built effects units. Included

in the sample settings in 'Fixed Flanging' which uses inverse feedback with no modulation and a fairly long delay time. This gives a very bright signal, easily overloaded, which can be quite interesting. The suggested setting for 'Deep Echo' is rather strange; using the LFO at a slower delay rate creates some interesting effects, but to my mind Deep Echo is not one of them.

The lack of a simple on/off switch for the LFO means that to have a nonmodulated signal the modulation depth needs to be turned to minimum. Once modulation is taken out the long delay echo facilities are very good indeed. Decay is very natural, without the sudden drops in signal strength and quality so often apparent with digital delay circuits, where badly clipped transients finally completely break down to clicks and sudden unnatural drops in volume. Boss have cured this problem by cutting down on frequency response, which is somewhat narrower than some other delays with 12 bit CPUs. Even so, the sound quality is quite acceptable even when using long delay times.

### **Rhythm-Sync**

This feature allows for a digitally sampled signal to be stored in the Hold circuit and then triggered externally by a rhythm machine or any other trigger

voltage supply such as tape.

The unit is switched to Rhythm-Sync mode as soon as the jack is presented to the Trigger In socket at the rear. This sets delay time to max (640ms) which becomes the sample length for the record part of the operation. When recording, the positions of the fine delay pot and the mode switch do not have any direct effect on the recorded signal. On playback, however, they can be used for shifting the pitch of the stored sound. In this way the pitch of the originally sampled sound can be transposed up and down one or two octaves.

If Trigger Out from a rhythm machine is fed to Trigger In on the DE-200, the delay is triggered by the pulse of the rhythm machine, so that the delay output is set in sync with the rhythm machine. The signal to be delayed can be built-up in layers either by directly switching the Hold mode on and off as each voice is added (by footswitch or front panel control) or by footswitch to the DP-2 jack at the back. This allows for greater precision over timing of the recording as related to the rhythm machine, and gaps can be inserted between the trigger pulse and the start of the sound. Both these methods of recording/storing sounds can be supplemented by the audio output of the rhythm machine, but the sound can just as easily be built up normally in the Hold circuit and then applied to rhythmsync afterwards.

This feature can give very effective results and can also be great fun, particularly when using a microphone as input, as it enables virtually any sound to be triggered and reproduced with surprising fidelity.

### Construction

The unit is sturdily constructed with all component boards etc. being mounted on a strong steel framework. All switches and controls are very quiet in operation, keeping the signal free from mechanically-induced noise that can so easily cause havoc in this context.

As mentioned earlier, frequency response is a little narrow compared to other 12 bit delays: 10Hz to 10kHz when the Mode switch is set to x1 (max 640ms), and 10Hz to 4.5kHz in x2 mode (max 1280ms). This can give a little falseness to the quality of the reproduced sound at slower delay times. THD is rated at 0.25% and although no signal-to-noise specification is actually listed, the sound is generally clean and free from unwanted noise.

### Conclusion

Generally the Boss DE200 is one of the better digital delay units in this price range, with natural-sounding decay and delay-related effects that are as good as any in its class. The added rhythm-syncfacility adds a great deal of versatility and opens up many

### **EFFECTS REVIEW**



original and creative avenues. The only major moan I have about the DE-200 is the lack of a simple on/off switch on the front panel for the rhythm-sync mode. As long as a plug is in the rear panel connection delay is set to 640ms and can only be operated by trigger signal to that jack. This idea defeats the whole object of using a patch bay with rackmounted equipment, and in live use one is faced with the decision of either normal delay or rhythm-sync, as the two cannot be used simultaneously.

However, the rhythm-sync facility is still well worth having, and is particularly useful if you want to add exterally sampled percussion instruments to the output of a rhythm machine. Glenn L. Hughes E&MM


### The Boss DE-200 retails at £299 including VAT, and Roland (UK) at Great West Trading Estate, 983 Great West Road, Brentford, Middx. should have further information. Alternatively you can contact them by telephone on

01-568 4578.

# Eddie Moors Music

679 Christchurch Road, Boscombe, Bournemouth. Tel: 0202.35135. ... 302509.

### **Recording Equipment**



### **Roland Synthesizers**

SH101. Juno 6. Juno 60. JX3P + PG200. JUPITER 6 LOWEST EVER PRICEI MC202 2 Channel Micro Composer. Jupiter 8 Polyphonic Synthesizer.

NEW PRODUCTS: MSQ700, JSQ60, MD8, MM4.

We are one of Rolands largest dealers, and at all times have vast stocks of the latest products from this remarkable manufacturer. Very Special Prices on all Products Listed. e.g. SH101 £199.

### YAMAHA Digital Keyboards

### DX7 & DX9.

Polyphonic Algorhythm Synthesizers. PF10. PF15 Digital FM Piano Keyboards, Large Stocks Available, SPECIAL PRICES!

We are proud to announce the arrival of the Chroma Polaris; the Ultimate in computer compatible synthesizer technology.

### KORG<sup>®</sup> Keyboards

Poly 61. Poly 6. Trident Mk.2. Mono Poly. The new Korg Poly 800 Now Available! All Korg Products Available for One Month Only at Prices Well Below Our Usual Discounts. e.g. Poly 61 £525. Sequential Circuits

New Products Available Shortly !!

### **Computer Rhythms**

Roland TR606 and DR110 Here Now! Roland TB303 Bass Line. Roland CR8000. CR5000.
The New Roland TR90911
Korg KPR77. Korg KR55B. Boss DR55 £59. Roland TR808 £465.

We specialise in high-technology musical instruments, and are undoubtedly the largest stockests of electronic musical instruments in the south; and at all times carry the latest equipment from the current market leaders. You may have noticed that we do not print our prices, needless to say we are extremely competitive. Prices are available on application for single unit perchases, or complete studio packages. If you live too far away to call on us in person, our fast efficient mail order service is available nationwide. Phone through your Access or Barclaycard number for immediate despatch.



stant world products

# Frankfurt Musik Messe 1984

or those who have never visited the Frankfurt Music Messe, the attention graced upon it by the British Music Industry would seem a little overblown. Airport lounges choked with migrating retailers manufacturers, journalists and the attendant masses lead into a stay at one of the largest single rooms in Europe. Halle 5, Halle 6 and the various other areas of the exhibition add up to an area around five times that of the Wembley pitch. Onto this vast space are placed a myriad of stands, with exhibitors from literally all over the world, while the interested flock to view the latest innovations

1981 saw the Frankfurt Fair at a low ebb – though the British contingent showed spirit and some excellent new products, and some lowered prices to care for the reduced spending powers of the foreign competitors.

1982 was a little different, the Americans making some inroads, and the synthesiser developments taking more attention (at last) from the incredible numbers of 'copy' guitars. Personal keyboards were also there in 1982, but their potential in the 'serious' music stakes was all but dismissed.

### Allen & Heath Brenell

69 Ship St., Brighton, Sussex.

AHB, as they are affectionately known, will be displaying their collective force in all types of recording equipment. Including the famous Allen & Heath mixers and the Brenell series of recorders. In addition, they will have a selection of their accessories for multitrack recording, and PA mixing.

### Alligator Amplification

176B Field End Road, Eastcote, Middx. Under the auspices of the Musicians Direct Supply company, Pete Tulett and associates will be demonstrating the Alligator range of combo and back line equlpment. The wide range of gultar, bass guitar, keyboard and general purpose amps and cabs will be on display, as will a new gultar... of which full details will appear in March E&MM.

### Atlantex Music,

1 Walace Way, Hitchin, Herts.

Carlsbro Sales Ltd.,

Lowmoor Industrial Estate, Kirkby In Ashfield, Notts.



### **CBS/Fender**

Fender House, Jeffreys Road, Enfield, Middx. EN3 7HE. Tel: 01-805 8555.

Always a popular stand at exhibitions, Fender continue their trend of showing new equipment at fairs and exhibitions and will be showing a whole new selection of products at Frankfurt. The largest of these The order books were filled, but the expectations of many of the exhibitors there was one of resignation to a world market that would take some time to recover.

1983 however showed some slans of life. The European markets regained some of their previous buoyancy, and the products that really were 'neu!' (and not just 1982ers with a new fascia panel) were exciting. Midi showed its face and caused a stir, the Steinberger was accepted, the Yamaha developments (kept fairly close to the chest previously) were shown to great effect. and the British contingent took their share of the attention with an impressive display that featured the best of British speaker manufacture and sound equipment. Again, home grown keyboards and guitars were thin on the around.

This year, the Fair looks set to regain some of its former glories. The equipment listed below that will be shown there is new, and can be seen to be a step on. Foremost in the flag waving stakes are MPC with the Music Percussion Computer, and their new stage pads, the revitalised Vox range, some exciting new products from Soundtracs and ... well, lots of everything!

is the Fender Pro Range of sound equipment, including powered mixers, mixers, three speaker systems, power amps, and three new microphone series.

On the guitar front, they will be showing the new Elite Series, and also some new products under wraps at press time. These are rumoured to include some semi acoustic guitars, and a range of set neck solid body guitars.

Beside these will be their recent models of *Standard* Series guitars, *Sidekick* Amps, and the *Hi Tech* and All Tube ranges of amps.

### Cerebrum Lighting

168 Chiltern Drive, Surbiton, Surrey. Tel: 01-390 0051

EFS *Celco* memory lighting desks, and specialis lighting boards for pro lighting applications, *Thomas* stage lanterns and accessories (Par 36, 46, 56, and 64 models) and trussing, plus *Powerdrive* speaker and lighting stands are just a few of the many lighting items that will be on show from Cerebrum.

### Cliff Electronic Components Ltd.,

97 Coulsden Road, Caterham, Surrey GR3 5NF. Tel: Caterham 47713.

Manufacturers of a wide range of accessories and components, Cliff will be exhibiting jack sockets and plugs, faders, low cost knobs and allied units, a new range of Electronic solid state Bargraph displays and Vu/PPM meters, plus a wide range of cables and XLR connectors.

Cliff also manufacture a huge selection of cabinet fittings and finishings, such as corners, handles, recessed plates, loudspeaker and baffle clips and clamps, metal speaker grilles, terminal strips, various sizes of cabinet feet, power sockets and frequency equaliser components. All are illustrated in their new catalogue – available from the address above.



### Court Acoustics

10-16 Mercer Street, London WC2. Tel: 01-240 3648

This is the first tlme that Court have been at Frankfurt – thls time if coincides with their 10th anniversary. On show will be the *Proflex* range including the 350 (new model). 200 and 100 models, plus the *System* 7 range, and the *TRM3* full range cabinet. On the electronics side they will have the *GE60* and *GE30* graphic equallsers, balancing boxes, hi and lo Z boxes etc. They are also supplying the sound for the *Simmons* Electronics stand. Lighting on both is by *Theatre Projects* Lighting Hire.

### Custom Sound

Audio House, Robin Lane, Pudsey, Leeds LS28 9HV

Custom Sound will have their largest ever stand at this years fair, to dlsplay the full ranges of *Roost, Custom Sound* and *Trucker* amplification, plus some very new additions. The new 727 Keyboard Combo offers 100W in a specially designed unit for stage use, while from Roost there will be a new selection of valve amps with cabs. The Trucker range of combos will also be there, including the 45W compact Truckers, in a selection of speaker sizes.

### DSN Marketing (Vitavox) Ltd.,

Westmorland Road, London NW9 9RJ. Tel: 01-204 7246.

Vitavox will be unveiling a new range of speaker systems and components at this years fair, including The S5, a compression driver with a rating of 60W and featuring an aluminium voide coil; The Blacknight, a high power phase aligned horn loaded flying system. This has a 15" LF driver loaded in a flare, a 10" mild range driver and the new S5, the unit is triamped. The Flyingboxer is a three way 600W cabinet with 15" and 10" cone drivers, plus a music motor compression driver. It has been designed for monitoring work.

### Fane Acoustics Ltd.,

286 Bradford Road, Batley WF17 5PW. Tel: (0924) 476431.

Fane Professional, the pro audio side of the Fane Acoustics Ltd, will have an enlarged stand at the fair, with a special sound proof booth where customers will be able to evaluate the full range of Fane products. In addition to their existing range of studio professional 10", 12", 15" and 18" chassis speakers, they will also be introducing 5" and 8" high power chassis units, a 24" high power 8 ohm sub woofer, a bullet super tweeter (the ST5022 – a development of the ST5020), a new HF horn driver the CD400, two constant directivity horn flares, and a full range of speaker grilles for all their products.

They will also be showing a range of professional crossover units, and a range of prospeaker systems, including two extended range studio monitors.

### General Music Strings

C7 Treforest Industrial Estate, Pontypridd, Mid Glamorgan CF37 5UF. Tel: Treforest (044 385) 2571 or 2098. Utilising a sound booth on their stand, GMS will be showing their new stainless steel quitar strings, that were designed and constructed in conjunction with Electric Wood Ltd - the manufacturers of the WAL series of bass guitars.

P+N Stands will also be on the GMS Stand and they will be showing both microphone stands, and keyboard stands, the new models of which, the 377, takes two keyboards and retails for around £29.95 inc.

### **Terry Gould International**

The Old Crown, Bugbrooke, Northampton NN7 3RF. Tel: (0604) 831185.

A new range of safety belt guitar straps are on offer from TGI, made from English saddlers leather. These have a locking device made from leather and several patents are pending on this invention.

Terry and Linda Gould will also be displaying a wide selection of accessorles for quitars and drums.

### Adam Hall Supplies

Unit 3, Carlton Court, Grainger Road, Southend on Sea, Essex SS2 Tel: 0702 613922

Cabinet fittings, case hardware, passive crossovers, ASS horns, rack equipment, and a wide selection of accessories will be on show.

### James How Industries

20 Upland Road, Bexleyheath, Kent. Tel: (0732) 450838.

After many years apart, Rotosound and Superwound have now amalgamated under the James How banner.

With a massive selection of strings between them, they will be launching a new range of 'Funkmaster' bass strings, Double Six twelve string sets in light and super light gauges, and a new line in double ball end strings, for use of the Status and Steinberger ranges of basses and guitars.

Leech Manufacturing Co., Broughton Road, Salford, M6 6AQ. Leech will be exhibiting a large number of speaker enclosures for a myriad of applications. PA stacks from 100-3W will be on show, in addition to backline equipment for specific instruments. Cabs from Leech are available either loaded or unloaded.

A new attraction will be a special compact plywood 200W cab and a new 100W 1 x 10 + Horn cab.

### Martin Audio,

54-58 Stanhope Street, London W1.

### McKenzie Acoustics Ltd.,

Albion Drive, Thurnscoe, South Yorkshire S63 0BA. Tel: (0709) 898606.

Among the many types of chassis speakers and allied products, McKenzie will be unveiling a new 10" drive unit at the show. The HE 10 200 is capable of 200W RMS

and will be shown alongside some new pressure die cast aluminium chassis, which has been designed to improve their Disco and Studio 12" models.

On hand to offer information and advice will be Glyn Baxter and Kevin Mart.

### MTR

Ford House, 58 Cross Road, Bushey, Herts. WD1 4DQ. Tel: (0923) 34050.

The Cutec range of recording equipment, including the MR402 four track cassette recorder at £450, the dual digital delay, 12/2 mixer, power amps and graphics: Shiino Vesta Fire studio and stage effects: TC Electronic parametric equalisers: Star Sound low cost mixers and; Aces crossovers, graphics, reverb units, and low cost power amplifiers (1000W £454) and multi-

track mixers and tape recorders, are just a few of the many lines that will be on the MTR stand this year. Tony Reeves has also lined up an impressive array of new products including new Cutec Digital Delay, 12/2 mixer, variable crossovers, all valve pre amplifiers, rack mounting disco and broadcast mixers, new Shiino effects Including digital delays and introducing the new Shiino Kozoh digital delays and aural exciters. Some new amplifiers and combos from McGregor, plus their own MTR range of mixers (6:4:2 £226, 12:8:2 £320) complete their stand

### Musimex


33 Church Crescent, London N20 0JR. Tel: 01-368 2716.

Musimex have expanded the companies that they represent, and this year will see



### **Premier Percussion**

Blaby Road, Wigston, Leicester. A massive stand will hold many of the drum and drum accessories that Premier are famous for. They will be showing a new selection of Resonator equipment and drumsticks.



them exhibiting Armstrong Effects, Bandive mixers and digital sound processors, Electrospace Developments Time Matrix, the Status range of six and bass guitars, MPC's The Kit and the Music Percussion Computer plus Reunion Blues leather bags and cases.

They will also be showing Burman, Trace Elliot and Session amplifiers, plus Tubby Drum pickups and synth systems. Both Tony and Derek Morris will be in attendance. along with Pam Morris and representatives of their individual companies.

### Ohm Amplifications,

Parkgate Lane, Knutsford, Cheshire

### Plano Manufacturers Association

c/o Ramsdens, 22 Beach Road, Lowestoft, Suffolk. Tel: (0502) 62819.

While the PMA will have a small stand at the fair, they will not be exhibiting any products, leaving that side to their many members. The PMA forms a contact organisation for all types of piano makers.

### Promark

PO Box 1, Ely, Cambs. Tel: (0353) 61124. A new name on the pro audio and recording front, Promark will be exhibiting their new MX3, a home studio multl track mixer with a wealth of facilities including mic and line in, balanced lines, direct out, overload indicators, 3 way EQ sections, 2 aux, linear faders and pan tape returns. All this is in the 8:4:2 configuration.


Other products will include their propower amps (MOSFET), 3 and 2 way stereo crossovers and 27 band and dual 11 band graphic equalisers. (A brochure of all the Promark range is available from the address above).

### **Recording Studio Design**

Alcock Works, Chaul End Lane, Luton, Beds. Tel: (0582) 596674


A massive selection of their mixers for all types of applications will be on show this year, in addition to their new News Gathering Mixer, MOSFET power amplif-





iers, and the popular *Studiomaster* guitar combo.

On the stand will be Jason Larson (Marketing Director), Mark Jones (UK Rose Morris will also show, Berg Larsen Mouthpieces, James Galway Whistles, Dulcet Chime Bars, Limpet Practice Pads etc.



Marketing Director) and Carol Chaffee (Asst. Marketing Director).

### **Rose Morris**

32 Gordon House Road, London NW5 1NE. Tel: 01-267 5151.

The new Vox Venue range of restyled amplifiers and combos will be on view, including the Keyboard Venue (500W, 15" speaker and horn), the Lead Venue (100W, 12" speaker), the Bass Venue (100W, 15" speaker) and the Vox PA Venue (120W) and the specially designed speakers that accompany it, rated at 80W each.

Also on show will be the Vox range of guitars in a new styling, which are to be called the Vox White Shadow Range. 22

### Rosetti Ltd.,

138/140 Old Street, London EC1V 9BL. Tel: 01-253 7294.

Pride of place on the Rosettl stand will be their range of Pro Amp amplifiers, including the *Viper* and *Venom* combos, and the latest addition to the range – the 15W *Demon* combo which will be available in reverb and non reverb models.

Especially exciting is the new range of accessories to link with the Selko range of keyboards.

### Simmons Electronics,

Abbey Mill, Abbey Mill Lane, St. Albans, Herts. AL3 4HG.

### Soundtracs

91 Ewell Road, Surbiton, Surrey KT6 6AH. Tel: 01-399 3392.

Since May 1982 Soundtracs have been developing the first English Digital Mixer. Of modular design, the CM4400 includes a microprocessor controlled routing system, and is also interfaceable with any personal computer.

The Soundtracs stand sill also display a simulated studio control room to show off their 16:8:16 and will have displays of the many other mixers and allied products that they manufacture.

### John Hornby Skewes Ltd.,

Salem House, Garforth, Leeds LS25. Tel: (0532) 865381.

Odd one out here, because JHS will not actually be exhibiting at the fair – but they will be all there! Members of their sales teams will be stationed on their suppliers stands: with a large contingent on the *Kawai* stand, the *IMC (Hondo)* stand and the *Eko* (organs) stand.

### Soundcraft Electronics Ltd.,

5-8 Great Sutton Street, London EC1. Tel: 01-253 6988.

A very wide range of mixers and multitrack equipment will be on show from Soundcraft, including their Series 200 portable mixers, in 8, 16 and 24 configuration, and they can be used to provide either two stereo outputs, or four mono, making them suitable for PA and recording.

The Series 400B will also be there, in two formats. The 400B standard, designed for pro live mixing, and for home recording, and the 400B Monitor, designed primarily for monitor mixing.

In addition they will be showing the Series 800B modular system, The Series 4 — which is expandable up to 40 inputs, and their low cost producer packages (which will be on the AKG stand).

### Turbosound

202-208 New North Road, London N.

### Yamaha

Mount Ave, Bletchley, Milton Keynes MK1. Tel: 0908 71771

Yamaha Europa's stand at the Fair will tend to reflect some of those items that were shown for the first time in the East at the Tokyo Falr in the Autumn. They have promised certain new MIDI and DX compatible computer items, which are being kept under wraps.

They will have a new digital delay system, some new combo amps, and the KS15 and KS25 keyboard monitors.

Centre stage, of course, will be the DX series of keyboards, aswell as some new additions on the guitar front. They will also have a large display of their drums and accessories.

### Zildjian

15 Sheet St., Windsor, Berks. Tel: 07535 59931

A cymbal testing room forms part of the Zildjlan stand, where they will be displaying some of their many cymbals and accessories.

# Britain's Best Synthesizer MALL ORDER SERVICE Buy with Confidence!



### **AMPLIFIER REVIEW**

Roland

The Roland range of Cube amplifiers were greeted with open arms when they were first introduced into the UK around four years ago. Bass players and keyboard players alike flocked to the call, and very soon afterwards the guitar world came around and took them to their hearts. The boon is that they are small, they are loud, and they have a myriad of controls, inputs, outputs and sounds to suit almost all tastes.

The Roland Cube Chorus 60 is 43H x 37W x 23D (cm approx) making it a very small amp for the power rating Indeed. The speaker is Roland's own - a 30cm model on a staggered mount that is recessed from the cloth front panel giving added protection should the unit fall facewards. The construction of the cabinet is the usual Roland robustness, with 1.5cm thick board used throughout, with panel blocks supporting the construction. The board is covered with lightly grained grey Vynide with hard plastic corner pieces and feet, and a folding (comfortable!) carrying handle atop. The beautiful silver/ black speaker grilles used add much to the cosmetic approach to the Chorus 60, and the controls are recessed into the back of the top panel - a design that should prevent most accidents. The back of the cabinet is formed half from the amplifiers' metal backplate (with massive logo), the patching sockets, and a removable section of board that gives access to the speaker section.

Taking It from the top, the controls are (seen from back, L to R) two inputs, marked Overdrive and Normal, then seven rotary controls for Overdrive, Volume (pull Bright), Master Volume, Bass, Mid, Treble and Reverb. Two switches are placed on the right: Reverb (three position), and Chorus (two position).

While the printing of the legends is bright and clear (though they can be easily scratched) they are, seemingly, the wrong way round. When the amp is viewed from the front, as it would be in performance, the legends are upside down. A minor point – but a niggle nevertheless considering the attention to details on the rest of the Cube.

The socket bank on the rear panel consists of: three footswitch jacks for Overdrive, Chorus and Reverb, an output for Chorus/Reverb to an external amplifier, a Pre out for connection to a tape deck or PA system, a Main In jack which allows an effects unit to be set up between Pre Out and Main In, an External Speaker jack (for connection to an impedance of more than 8 ohms and, finally, a headphone jack which, cuts out the main sound – ideal for mid gig tuning, or for private listening.

And so to the sounds. The two inputs offer high and low impedance as well as the choice of distorted or clean sound. Using the normal input, the overdrive cannot be induced – but conversely, using the overdrive input and the footswitch, the effect can be removed. The sound from the overdrive, while it sustains very well, isn't really a valve sound. It has some of the qualities certainly, but there is a certain harshness here that sets the teeth on edge. The soft overdrive is a warm rich sound, but any attempt to harden this up seems to increase the harshness. But, and it is a big but, when the Pre Out jack was taken to a PA system the overdrive sound was far better than most miked up cabinets – no spill or howl there – just an excellent distorted sound that allows for long, sweet sustain.

**Chorus 60** 

The Volume control varys the input levels (and it can be pulled up for an added treble sound), this is thoughtful and, when used with the Master Vol, gives a greater level of control over the sound that is usual. The three tone controls are quite forceful in their ratio to the sound – the treble especially needs a light fingered approach or the sound can change quite dramatically, while the middle and bass controls added the richness that the Cube range is known for. (Though it is worth trying to put the overdrive on half up and taking the bass and mid out – instant Clapton!).

The reverb sound can be switched three ways, when the Chorus/Reverb out is connected to another amp. This gives you Dual sound (reverb to both), Off and Extension Only. Giving a pseudo stereo reverb, you can then place the Pre Out and the Chorus/ Reverb out to the two sides of a stereo PA. Nice, The chorus is less versatile, Basically it can be on or off. With no depth or rate controls, this sound can become monotonous (no matter how beautiful it sounds at first). The only real answer is to use an external chorus if you want any level of control - but then that's not really what you bought the amp for. The simple addition of one control for the depth of the chorus would rectify this easily. The chorus sound itself is very rich, a Roland trademark really, and can't be faulted, and of course it records very well indeed. The level of shift is unobtrusive, and used in conjunction with the Reverb control gives a powerful rhythm sound that is a real alternative to using a soft distortion or sustain to fill it up to the required level.

The real boon of the Cube Chorus 60 is the number of sounds that can be created using the various systems that can be patched in the backpanel. In the studio, the sounds that the Chorus makes can be taken from the cab itself, the pre out, or, If you like playing around a bit, try putting the extension speaker out into a 15" bass cabinet – like a certain vodka, the effect is shattering.

The different external amplifier sounds are thoroughly explained in the owner's information sheet, and basically, they mean that the external amplifier will be available to play the chorus and reverb sounds, while the acoustic sounds from the cabinet are clean.

To niggle again, the addition of an Overdrive Out, or even a three-way switchable Reverb/Chorus/Overdrive out (with an overdrive on/off) would be a great boon, allowing the same versatility on the overdrive that is available on the other two effects.

Gripes apart, both In performance, and in the studio, the Roland Cube Chorus 60 is amazing. It has the power to cut through the stage sound adequately, while giving signals of sufficient quality for studio work. If you are going to buy just *one* amp for your studio, or if you currently use a number of effects and/or different amplifiers to get various sounds, try this one alone – it could save you a lot of money.

To conclude, we tested the amp with a Gibson SG, a Yamaha 2000 and a cheap strat-type copy, in all cases, the sounds from the unit eclipsed the constraints of the instruments themselves, and opened up a wealth of new sounds. Basically, you are not only playing the Instrument, you're playing the amp too.

### E&MM

The Roland Chorus Cube 60 is available now in most Roland stockists in the UK with a price of £285 inc. Information is from Roland U.K., 979 Great West Road, Brentford, Middlesex.

**Tim Oakes** 

E&MM

# What do you want from an electronic drum kit?



We put this question to hundreds of drummers and got a unanimous reply: great sounds, total flexibility, visual appeal and a modest price tag. So we armed the SDS 8 with the legendary Simmons

So we armed the SDS 8 with the legendary Simmons sound. We gave it separate channels for bass drum, snare drum, high, medium and low toms, each with an individually selectable factory pre-set sound and a highly versatile userprogrammable option.

We provided a remote footswitching

facility to change all channel pre-sets simultaneously, and incorporated a stereo mixer and individual audio outputs for maximum flexibility.

We employed newly improved hexagonal drum pads, with softened playing surfaces, to allow unparalleled dynamic control and complete an electronic percussion system worthy of the name that revolutionised drums.

And the price tag? Well, perhaps we made just one compromise.



Simmons Electronics Limited

Alban Park, Hatfield Road, St Albans, Herts AL4 0JH Tel: (0727) 36191 (5 lines). Telex: 291326 HEXDRM G

# WASHBURN **GUITAR REVIEW** BANTAM BASS

his is the latest contender in the headless bass stakes, and while it may seem as if another copy has been born, there are features and a level of manufacture to the Washburn Bantam that makes a mockery of the 'copy' tag.

For a start, the body and neck of the Bantam are based on wood. This is then encased in a massive shell of polyester plastic to give a fine matt finish that looks just like the carbon fibre of the Steinbergers except that this guitar is, subjectively at least 'warm'

A description of the controls on the Bantam would be meaningless - the basic Steinberger ideas were so damn good that there was no need to change them, full marks Washburn for realising that. The neck of the Bantam is apparently slightly thinner than the Stein, but this seems to aid playing high up the neck. The frets themselves are wide - and surprisingly low to the fretboard, but there was no attendant buzzing, except if you attempted to take the string action down to wood level - which is almost possible here.

So, it looks like a Steinberger, it hasn't got a head, and it is going to be mistaken for a Stein all over the place.

But, the Bantam does differ in some rather nice areas - like your pocket. British distributors Gavin Mortimer expects the Bantam to retail for around the £575 (or less) making it roughly half the panic of a real one

The second area of difference is around the sound. The tight treble on the Bantam is sharp and clear, with none of the 'clank' that is often associated with high powered treble boosted bass. This is a real boon for slappers, and it springs to mind that the bass might have been designed principally with them in mind - (thumb followed by finger - 'ban' 'tam' - Geddit?) - and It certainly packs a punch. The controls are very easy to reach, either in a horizontal position, or at a near vertical angle (that seems to be the trend now) - hence the controls in a single line rather than curved. The flatness of the pickups, and the string height from the body of the Bantam certainly aids slapping, and with the action up a trifle, it feels like a well set up Precision. Unlike its more pedantic rivals, the Bantam is lighter, more manageable, and (once you have mastered the neadlessness - and your hand stops zooming off the end of the neck) it is very fast indeed.

On 'normal' bass playing (ie. non-slapped) the Bantam went to demi god status. The 26

rich bass sound, that is rounded without becoming sacharine sweet, is a new dimension to bass playing - mainly through the versatility of the sound itself. Between the sharp treble and the hyper mellow bass sounds, there is a guttural growl that is ideal for hard rock, a warm and powerful drone that would admirably suit 'prog' rock or even soul, and a (very) forceful sound (on a single setting) that ranges from a muddy deep bass to a tinny sqawk at the top that allows the Bantam to sing right over synths and electronic keyboards.

Technically - the bridge section (standard single piece bridge/tuners/tailpiece) is a nice rest from the usual blocks of tin that masquerade as such these days. The pickups are Washburns' own, and excellent they are too. While their lineage might be traced to a number of similar models, the output is very high indeed - and intelligent use is required until you get used to the extremes that this instrument is capable of.

The polyester finish is very hard, and offers a high degree of protection to the instrument (Gavin actually dropped the sample - with the total damage being an almost invisible 'dent' on one edge). At the top of the neck are a pair of string clamps, one to each pair of strings, that hold them in position. Washburn are planning to make this four separate ones - which preempts my initial gripe about this. The clamps allow the use of single ball ended strings instead of the specialist designs that are required by the Steinberger - a great advance.

The Bantam comes complete with a plastic carrying bag, with carrying straps as well as a shoulder strap. (The only problem being that you might get taken for a terrorist it looks very like a rifle slung casually over the shoulder .

To conclude then, it is perhaps unfair to compare this instrument with its predecessor - taking the price into consideration the two should be in different markets. That they are not is a tribute to this instrument, that offers the latest technology for bass players at a price that the majority can afford.

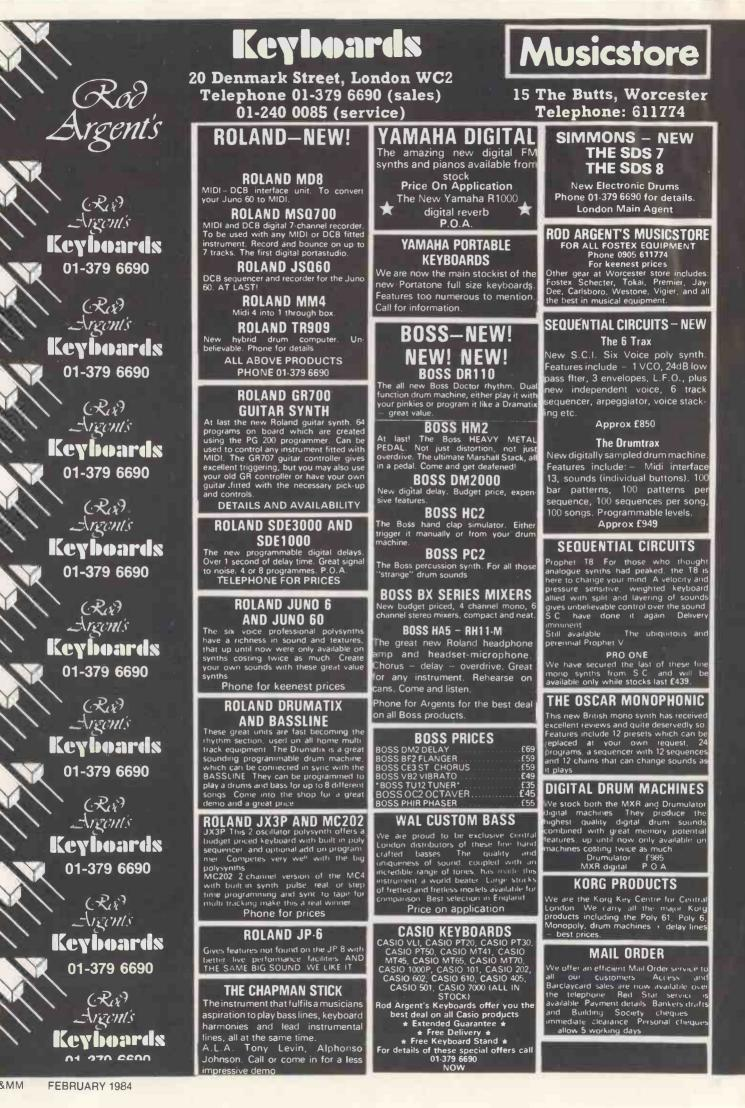
Washburn are planning to add some new colours to the range in the near future including a metallic sllver, yellow, and red.

Hopefully, they will now turn their attention to the guitar side of things and add that string to their bow. I hope so. Tim Oakes

E&MM

Information from Washburn, 20 Victoria Road, High Barnet, Herts.





# **Crisis? What Crisis?**



# **Crisis?** What Crisis?

Of all the many duos that currently inhabit the popular end of electronic music, none have inspired the imagination or varied their output as much as China Crisis. Originally simply the union of two schoolfriends, Garry Daly and Eddie Lundon, the line-up has recently been augmented by oboe and sax player Steve Levy (known as 'Snowy') and drummer Gary O'Toole.

CC's first album, Difficult Shapes And Passive Rhythms – Some People Think It's Fun To Entertain, was released to considerable critical acclaim in November 1982, and a single from it, 'Christian' provided the band with their first taste of chart success. Since then there's been no looking back. The early part of 1983 was taken up with China Crisis' first major tour supporting Simple Minds, and only six months later, a second, more mature album product, Working With Fire And Steel – Possible Pop Songs Volume Two, was released to tie-in with the appearance of the single of the same name.

Dan Goldstein disrupted a Christmas drinking session and managed to get a word in edgeways.

How and when did China Crisis start?

Eddie: It started when Garry and I were still at school in about 1976. We used to play anything: Garry used to play a lot of bass then, and I played guitar. The first synthesiser we got was a Yamaha CS10. At the time I was going through a phase of liking Yamaha gear a lot because I had a Yamaha guitar, too – an SG2000. I had it for ages but unfortunately it was stolen recently, though I was lucky enough to get another one that's almost identical.

I don't really know why we chose the CS10. I think it was just the fact that there was nothing else available that could make those sounds. For instance, Korg stuff nowadays is great but in those days, and at our sort of price-level, they were awful.

A little bit later on, a friend of ours bought a Boss Dr Rhythm, and that was the first time we had access to a drummachine. At that time the more elaborate machines were just too expensive for us, so we just used to use the Boss in obscure ways, making a lot of use of the rim-shot, which we liked a lot...

So much for then; how about your equipment now?

Garry: After we bought the CS10, we started borrowing a lot of instruments off people we knew, and we didn't buy anything else until we got a Cat monosynth. After that we had a Roland SH2 and then, when we signed to Virgin, we got our first polysynth, a Korg Polysix. The main reason we chose that was simply the fact that it made the best sounds, plus the fact that it seemed relatively cheap at the time.

More recently we've got a Jupiter 8, which we use a lot, and we're expecting an Oberheim 0B8 any day now. I like the spllt-keyboard facility on the JP8, and also the way you can de-tune the oscillators apart to give things more depth. I don't know all that much about the way the keyboard works as a machine, and in a sense I don't want to know because I'd rather just judge things on the way they sound. I like keyboards that are neatly styled and logically laid-out, because that way you can come to them for the first time and get them to work straight away, rather than having to spend a lot of time finding out what's going on Inside.

For effects I tend to use a Roland SDE-2000 or a Space Echo, and they're connected to the Jupiter 8 almost all the time because without a bit of echo it can sound a bit dry.

**Snowy:** During the sessions for the last album, Mike Howlett, the producer, introduced us to the Emulator, and we liked it a lot. If we had enough money we'd probably buy one! We created our own effects rather than using the factory disks. One of the things we did was sample a guitar to make it sound like a pizzacato violin, putting the microphone right over the bridge of the

E&MM FEBRUARY 1984

guitar. The sound was incredibly lifelike, probably better than it would have been if we'd actually sampled a violin! We also used it for vocal sounds, but on balance you've got to admit it is very expensive. There's no way we can justify spending upwards of five grand on a keyboard; in fact we aren't even going to hire an Emulator for live work, because although it would be a very useful effect to have on stage, it just doesn't make economic sense to us at the moment.

Eddie: Unlike a lot of guitarists I don't feel the need to have lots of different guitars for different sorts of songs. I've just got the SG2000 which I'm basically very happy with. I've also got a Roland guitar synth which I used on the first album and the last tour, but I don't use it much now. The sound is just a bit too thin: it doesn't make the guitar stand out enough amongst all the synths. To vary the sounds a bit I use a Roland 555 Chorus Echo and an SDE-2000.

I've not really had much of a chance to use the Fairlight, but it's definitely something I'd like to look into in the future, because it seems to have almost endless possibilities. On the other hand, I wouldn't really like us to get too dependent on computers, because in many ways we're trying to get back to basics now, to get back to a more traditional band format. If you start using computers exclusively you get too inward-looking, too selfindulgent.

### How did you get your first break into recording?

Eddie: We recorded a version of 'African and White' as an independent single that never came out. We did a demo of it on a Portastudio that we'd borrowed from a friend (again), and I remember we also used a DOD Analogue Delay for echo and so on. There was a 24-track studio really near to us in Liverpool that had its own



record label, Inevitable Records. The people there really liked the demo and offered us some studio time instead of a cash advance. We re-recorded 'African and White' there with Jerry Lewis of Inevitable producing. That was the first time we'd ever been in a recording studio, and of course it was great fun, messing about with all that flashy equipment.

Recording was the first thing we did because in those days we weren't very interested in playing live. We managed to get hold of an old Akai 4000 reel-toreel, which we actually had for ages simply because it was the only thing we could afford. We had very little in the way of effects, just a Wem Copicat that we used on guitar and keyboards.

I remember we put real drums on the 24-track version of 'African and White', played by a guy called Dave Reilly, who also played on some of the first album. The thing was that we'd already been using drum-machines for perhaps two to three years, and because we'd never had the money to buy a Linn or anything like that, we'd just got bored with what we were using. There was a time when I thought drum-machines could replace drummers totally, because in theory they can do everything drummers can do, but after a while you realise that they can't create feel, though it's also true that a lot of drummers can't do that either.

### **First Album**

The first album was recorded very sketchily, because half of it was recorded before we signed the licensing deal with Virgin, when we were still doing a lot of demos. So half the album was recorded in a little eight-track in Liverpool, with just Garry and I producing. That eventually made up one complete side of Difficult Shapes And Passive Rhythms. The other side was produced by all sorts of different people, because it was recorded in lots of little bits over a long period of time. Jerry Lewis did 'African and White', Pete Walsh produced three tracks, and Steve Levine did two tracks

We learnt a lot from that album. We learnt that we really needed to have one producer all the way along, for a start. Also we decided to get in Gary and Snowy for the second album after we'd toured with them, because that way there'd be no need for Garry and I to struggle to do all the instrumental parts ourselves, overdubbing and so on. There's nothing on the first album that I'm actually unhappy with, because I still think it's a great album, but the second one is definitely superior...

What benefits have the additional members brought with them?

Eddie: Playing in the context of a band, you tend to change things automatically rather than consciously deciding to improvise. In a band you can bounce ideas off other people and draw on their feel, but there's no way you can bounce ideas off a tape-machine. For the Simple Minds tour we only had about five days' rehearsal with the band. What we did with the new members was just give them a copy of the first album and say 'go and learn it'. Having such a short time in which to rehearse was good in a way because it meant there was quite a lot of spontaniety in the way we played each night of the tour, especially during the first few.

Garry: The Simple Minds tour was really the first time we'd played live without backing-tapes. Before then we'd used tapes for drum-machine patterns and bass lines. The reason we used tapes in the first place was that when we started off, we never used to gig at all, so all our songs were written at home and recorded onto tape. It seemed a natural extension of that process to use tapes live as well, but when we played as a band without tapes we definitely enjoyed playing more, so it was a transition that was worth making. If you use tapes for too long you become dependent on them; they tie you down completely and they stop you from introducing any type of feel. They can't buy you a drink either! Eddie: I think writing as a group is a very good way of working, though there's nothing essentially wrong with working as a duo. It would have been possible for Garry and I to carry on that way forever if we'd wanted to, because a song's a song and it doesn't really matter how many of you there are involved with it. But I do think that playing as a group is much more satisfying than anything else we've done.

### Writing Schedule

We've now begun to work to a kind of schedule. We're setting aside time to write songs, time to record, time to rehearse, and time to play gigs. The only problem is that whereas we know that, say, recording is only going to take up a small part of the year, it's possible for us to write things at any time, so that if any good ideas come up while we're touring, for example, it's really a case of just trying to remember them before we go back into the studio.

We used to write continuously, almost every day, but nowadays that sort of schedule is impossible because we're so busy. There are so many other things to do. Before we start writing songs as such, we usually do a week of just ambient stuff, just to relax us.

How important is the atmospheric side of your work?

Eddie: Well, in the early days all our pieces were instrumentals: just atmospheres and things we were putting down on tape almost as soon as we'd written them. We still do that sort of thing now, because we like both the pop aspect of music and the atmospheric aspect. Garry does a lot of writing for the ambient stuff, mostly because he composes from the keyboard and most of our atmospheric material is keyboard-based.

FEBRUARY 1984 E&MM



Working on those sorts of tracks enables you to relax much more. There's less worry when you're writing and recording. You don't have to worry about reproducing clichés the way you do with pop songs; you can get more involved with the music itself.

In a sense all our music starts off as instrumental because we always do the lyrics and vocals last of all. We've always liked to put that sort of material out as B-sides to singles, though obviously you can't do much more with them because of commercial considerations.

### **TV** Airplay

One thing that did happen was that two of our early instrumentals got played as part of a television programme. Nobody had told us anything about it. We were sitting in Garry's living-room watching TV, and suddenly I thought to myself: 'Hey! That music sounds familiar.'

It was great, seeing what was really another side to our music – seeing it through the eyes of a television director. It was something that didn't require any effort on our part, unlike, say, *Top Of The Pops*. It was just there, and it felt good knowing that whoever had produced the programme had decided to use our music as opposed to anyone else's.

The only problem is that you can't really play ambient music live. Of course it can create atmosphere just as well as any other form of music, but as far as I'm concerned it's the wrong atmosphere, because when I go to a concert, I don't want to sit there gawping, I want to dance, feel some excitement.

I suppose eventually we might end up doing a whole album of ambient stuff; just a collection of various bits and pieces all together in one package, instead of putting it all out as B-sides to singles. What sort of things have influenced your atmospheric material, and your music as a whole?

Eddie: The first atmospheric thing we heard was side two of David Bowie's *Low*, plus just after that, there was Eno's *Before And After Science*, which also had a big effect on us.

Garry: I like almost all of the Obscure series. People like Gavin Bryars, Michael Nyman, Harold Budd. In fact, we took the title *Possible Pop Songs* from *Possible Musics*, which is the subtitle to Jon Hassel's first collaboration with Brian Eno.

As far as the poppier stuff goes, it's difficult to say exactly what has much of an effect, because the mere fact that I like something doesn't necessarily mean that it'll influence what I'm writing. I suppose I'm influenced a lot by beats and rhythms: drum-machine patterns in disco records and so on. I know none of our stuff really sounds much like disco material, but we still pick up on the way certain sorts of rhythm are used.

It seems to me that quite a lot of China Crisis material has almost a classical structure to it. Have any of you received any formal classical training?

Garry: I haven't had any formal training at all, and certainly not on piano. Popular music allows you to create sounds without any particular virtuoso skill, which is one of the things I like about it. It makes no difference whether you've had four years studying music theory at Manchester University or whether you've never played keyboards before in your life. The only thing that matters is that you can create an interesting sound.

Snowy: I went through the usual classical training in brass and woodwind. It's a different situation for me because I play a much more passive role within the band, at least for the time being. If Garry and Eddie say 'play this' I have to be able to learn it off very quickly. I've only recently joined the band as a full-time member, so I've only really just started writing songs and making a positive contribution in that way. What I'm doing now is a very big transition from the classical recitals and so on I was doing before...

Eddie: The thing about Snowy is that he's a very quick learner, and what's more he doesn't complain about being things not being technically right. We've worked with other classicalytrained musicians in the past who've taken one look at what we'd asked them to do and said, 'you can't do that. It's all in the wrong bar. It goes against all the rules.' But Snowy isn't bothered at all.

### How did your approach to the new album differ from the last?

Eddie: The big difference between this one and the last is that we recorded this one as an album as opposed to doing it in lots of different bits. We used two studios: Amazon in Liverpool for the backing-tracks and The Manor for overdubs and mixing. I definitely preferred working that way, because working over a short space of time gives you more of a chance to get involved with what you're doing. If you record things bit by bit, you end up having to listen to tracks that you recorded months ago. which can be distracting because you start listening more to the way you've progressed since then rather than to the songs themselves.

### Natural Echo

As far as recording equipment goes, this album was the first time we'd used the AMS digital delay. Echo really is the most important effect because it's such a natural sound: it's something that's all around you. You can't ignore it. You can also do lots of Interesting things echoing different instruments in drum-machine patterns...

Snowy: It is possible to go overboard on that, though. It's good to record some things completely dry. We always have our bass and acoustic drums fairly dry. You can never get away with using too much echo, because if you do that everything ends up in a great big acoustic wash. We put quite a bit of artificial echo on sax, for example, but for oboe we tend to just use the natural acoustics of the room.

Finally, do you have any ambitions that have yet to be fulfilled?

Eddie: Well, in the early days we never really wanted a lot of success. I suppose it's one of those things. You never really want it until you've got it, and once you've got it, it's not enough.

Initially the only ambition we had was to get some sort of record out, and it was only after we'd achieved that that we began to want more success. Now our only ambition is to get an audience who'll stick by us no matter what we do, rather than just like our music for a short while and then forget us. Dan Goldstein E&MM

E&MM



### P Μ С MAIN DEALERS

Just a few of the many MPC Dealers

LONDON ROCK SHOP

SOHO SOUNDHOUSE ANDERTONS FUTURE MUSIC

MONKËY BUSINESS HONKY TONK COOKES BAND INSTRUMENTS CAMBRIDGE ROCK CAMBRIDGE ROC ROSE MORRIS RHODES ROCK BOTTOM JAMES GRANT SOUNDWAVE SOUND CENTRE ROCK CITY JSG MUSIC GROUND

SOUNDGEAR ASSEMBLY MUSIC DOUGIES J. WOOD & SONS SESSION MUSIC E.S.S. MITCHELL MUSIC SAIL KINGFISHER MUSIC PERCY PRIOR LTD SHARON MUSIC SHARDN MUSIC DAWSONS SEVEN SOUNDS FREEWAY MUSIC BOURNEMOUTH KEYBOARD CEN DUCK SON & PINKER

London NW1 Manchester London WC2 Mansfield Notts Sheffield Leicester London W6 London W1 Guildford London SW6 Chelmsford Portsmouth Southampton Romford Hadleigh Norwich Peterborough Cambridge London W1 London WC2 Croydon Croydon Glasgow Cymbran Cardiff Newcastle-Upon-Tyne Bingley Doncaster York Leeds Liverpool Derby London NW1 Leicester Manchester Birmingham Gt Yarmouth Bath Northwich Huddersfield Hudderstield Belfast Barnet Salisbury Fleet High Wycombe Maidstone Widnes Luton Bristol Bournemouth Bath

01-2675381 061-236 0340 01-379 6690 0623-651633 0623-651633 0602-581888 0742-640000 0533-24183 01-748 9099 01-431 1365 01-431 1365 0483-38212 01-731 5993 0245-352490 0705-820595 0703-26798 0708-754548 0702-553647 0702-553647 0603-23563 0733-46518 0223-316091 01-437 2211 01-836 4656 01-680 1042 041-3393618 06333-2501 0222 34018 0632-3241175 0274-568843 0302-20186 0904-29192 0904-29192 0532-438165 051-227 1919 0332-48156 01-387 7626 0533-59634 061-236 6794 021-236 8146 0493-3746 0225 22894 0606-782522 0484-27455 0484-27455 0232-38502 01-440 3449 0722-23689 02514 21210 0494-28733 0622 61649 051-424 7346 0582-453513 0272-660734 0202-24970 0225-65975 0225-65975


TEL. WILLINGHAM (0954) 60264 (24HR)



## YOUR FINGERS DO THE DRUMMIN



MPC ELECTRONICS LTD. THE GABLES, STATION ROAD, WILLINGHAM, CAMBS CB4 5HG TEL. WILLINGHAM (0954) 60264 (24HR)



# AT LAST...LIVE PADS FROM MPC

CAN BE USED WITH OR WITHOUT\* THE MUSIC PERCUSSION COMPUTER. THE BASIC SYSTEM CONSISTS OF FIVE PADS + BASS DRUM + FULL SETS STANDS + STAGE BOX FEATURING SENSITIVITY CONTROLS, ALL FOR AN AMAZING PRICE OF £389 R.R.P. (INC. VAT)

FEATURES: WHEN LINKED WITH MPC, PADS BECOME FULLY PROGRAMMABLE WITH VISUAL DISPLAY VIA COMPUTER INTERFACE, ALL FOR UNDER £1,000. FURTHER PADS AND STANDS AVAILABLE FOR UP TO **11 PAD TOTAL INJECTION.** 

\*COMING SOON, THE NEW MPC DRUM SYNTHESISER MODULE SYSTEM. DESIGNED SPECIFICALLY FOR LIVE STAGE USE.



Garlsbro's new amp range includes the M150 and M300 power amps and the MarlIn 6-300, bigger brother to the 6-150 reviewed here. It offers six independent input channels capable of accepting inputs from either high or low impedance mics, synth and guitars etc, and deliver the mixed result at 150 watts between two speaker outputs.

### Controls

Each of the six channels accepts either unbalanced high-impedance or balanced/unbalanced low-impedance inputs, and each has individual gain, treble and bass controls. Two on/off switches for reverb and external effects are situated beside the lowimpedance jack.

The main control panel to the right of the unit contains the master volume control and pots governing the amount of reverb, presence and external effects. A 5-pin DIN socket allows for recording onto or playing from a tape recorder or similar equipment.

A dual-spring Accutronics reverb unit is incorporated in the Marlin's design. The combined signal of the channels with reverb selected is fed to this unit, and the overall level of reverb effect is controlled from the main panel. Reverb can be switched on and off by a footswitch connected to the jack which is also on the main panel.

Presence effect can only be applied to the whole mixed signal. This brightens the sound by boosting mid frequencies and is a very handy feature to add character to flat-response microphones and help relieve dead room acoustics.

'FX loop' takes a signal from the preamp, through the send jack to an external treatment such as an echo unit, and the signal is then returned to mainamp stage via the return jack. The same channel can be treated by both 'FX loop' and reverb by depressing both E&MM FEBRUARY 1984 switches of that particular channel's input.

### Output

Output is via two quarter-inch jack plugs at the rear of the unit. Each of these plugs carries the same mixed signal. Overall power is 150 watts into 4 ohms. Therefore the optimum performance will be achieved with two 8 ohm 150 watt speakers, although 100 watt speakers or even lower would be adequate depending on quality. Even though the signal to each of the outputs is the same, it is advisable that two speakers be used to avoid overloading. However, if one speaker is to be used it should be remembered that as impedance increases, power decreases. With a single 8 ohm speaker the maximum power would be 105 watts, and ideally a 150 watt speaker should be used.

In use, crosstalk between the channels is quite noticeable, particularly with low impedance inputs. To help keep this and general noise to a minimum, output level should be selected by the master volume control, and the six individual gain controls kept relatively low and used simply for obtaining the correct balance of instruments. For this purpose it would be handy to have some visual indication of the peak levels of each channel but, alas, this isn't available on the Marlin.

### Construction

So far, so good. We have a good powerful amp with six independent input channels and two outputs at a price that makes you look twice at the date of the price-list. What else could you possibly want? Well, considering the market that this type of product is designed for would be an amateur/ semi-pro band, gigging around as much as possible in an old beaten up Bedford, a good sturdy construction with a strong outer casing is indispensible. Unfortunately, the Marlin is held together by eight screws (four at each end); when these screws are removed the unit simply falls apart (well, at least it's practical for the repairer!)

The Marlin measures 675 x 265 x 110mm, and the top and bottom of the casing are made from single sheets of  $\frac{1}{2}$  " plywood covered in a vinyl material, without even a support at the mid-point.

However, the internal design of the unit is good. The front panel connections are well laid-out and finished off. Amp stages are segregated from mixing and effects circuits, keeping hum and noise down as far as possible. The amp circuitry is also good and output is protected against short circuit, mismatch, open circuit, reactive load and high-frequency burn-out.

Ease of operation and appearance are excellent. The knobs used on the front panel pots have a large white arrow head which gives a very clear indication of settings that can be seen from some distance; always helpful in a live situation.

### Conclusion

With a system such as this you could carry on giving suggestions about what facilities it *ought* to have, but that is not the point. The Marlin sounds good under a variety of conditions, and is capable of taking considerable sonic abuse without complaint, even if its constructional integrity is a teeny bit suspect. Carlsbro have produced a piece of equipment which allows a band to get up and going on the road, with a mixing facility and a good amp all in one at an extremely reasonable price, and deserve to do well with it.

### Glenn L. Hughes

The Marlin 6-150 carries a recommended retail price of £295 inc. VAT, and further information is available from Carlsbro (Sales) Ltd., Cross Drive, Low Moor Industrial Estate, Kirkby-in-Ashfield, Nottinghamshire NG17 7LD. Tel: (0623) 753902.

E&MM

# Yamaha PS-55 Keyboard

ew companies have done as much to further the cause of the personal keyboard as Yamaha. Their unique experience in both domestic and professional musical instrument fields has given them a built-in advantage over many rival manufacturers, in that they alone have found it possible to incorporate untried Innovations without first have to research the necessary groundwork. It comes as no surprise therefore to find that Yamaha's personal keyboards often seem to be first in incorporating a certain facility or two, and the PS-55 is a prime example of this, as it includes within its catalogue of features a rhythm generator with digitallysampled drum sounds and a sequencing/recording facility whose sophistication is unmatched in this price area.

By way of introduction, it should be mentioned that the 55 lies at the top of a range of four PS models, of which the other three are the 15, 25, and 35. A fouroctave C-to-C keyboard provides the 55's starting-point, and while this may seem prohibitively small in the context of professional performance, for most possible home applications it works well enough.

Either side of the keyboard are the two bullt-in stereo speakers, these being rated at 5W maximum output (impedance six ohms) and having a diameter of 12cm. Underneath the lefthand speaker is the 'fill-in' press-tab, of which more later.

### **Control Panel**

Above the keyboard lies the main control panel, which spans the entire width of the Instrument and contains myriad numbers of push-switches, sliders, and LED indicators, as befits a top-of-the-range model.

Working from the right, the first major control section is that for the Yamaha's 'Solo' voices. There are sixteen of these monophonic sounds, selected by eight dual-function switches, and broadly speaking these range from the sublime (Chimes, Rock Guitar) to the almost entirely unusable (Trumpet, Saxophone). As is so often the case with Yamaha keyboards, it's possible to combine two or more of these voices simply by pressing the appropriate buttons simultaneously, although it should be noted that all the sounds remain monophonic regardless. Moving to the left, the Orchestra section is configured in much the same way as the Solo one, with the obvious exception that the voices are fully poly-



In addition to an on/off selector and an individual volume control, the solo section also has three effects sliders for Vibrato Depth, Sustain, and 'Celeste'. Several of the solo voices have vibrato built-in to them, and the Vibrato slider can be used either to increase the effect's presence on these sounds, or to add vibrato to those sounds no so-equipped. Like Vibrato Depth, the Sustain slider has five fixed positions, so that infinite variation of rate is not possible. However, this is of little consequence in practice because the settings provided give the user a sufficient range of adjustment. It's really the addition of Sustain that makes most of the Solo voices tolerable, though adding too much can result in some fairly gross distortion from the built-in speakers. 'Celeste' is a complete misnomer because while it might be expected to introduce some sort of percussive envelope to the preset sound, it in fact does nothing of the kind, producing instead a mild lowfrequency boost to thicken up the voices. Or at least, that's what the user's manual claims it does. In reality, its effect - even with the slider at maximum - is almost imperceptible on most voices, and experimentation with another model proved there was nothing technically wrong with the review sample. Very mysterious.

phonic. Again, these voices vary enormously between the best (Marimba, Piano, Harpsichord) and the worst (String Ensemble, Music Box). You will gather from the foregoing that, while Yamaha's percussive voices (both mono and poly) are excellent, some of their sustained-note sounds require some fairly drastic surgery If the PS-55 presets are to achieve anything approaching consistency.

It should be mentioned that combinations of Solo and Orchestra are possible and in fact positively encouraged by the manual, and in a sense this encouragement is justified since it's in this mode that the PS-55 sounds at its most impressive, and where the gap between it and so many of its competitors begins to widen appreciably.

### **PCM Drums**

The real clincher though is the 55's rhythm machine. This offers sixteen preset rhythms (with five different fill-in variations for each), and all of these make use of PCM sampled drum sounds. Of these, bass-drum, snare and the optional handclap are the most striking, toms in the main being a little indeterminate. Despite the lack of any opportunity for user-programming, some of the rhythms generated by the drum-machine can compare with anything produced by purpose-built devices costing thousands. Generally speaking, it's the Disco and Rock rhythms that are the most effective.

Disappointingly, the Yamaha's autoaccompaniment features aren't quite up to the level of the rhythm machine, though to make up for this is the fact it's possible to record any pieces up to 800 notes in length using the instrument's Music Programmer.

First things first, though.

The first octave-and-a-half of the 55's keyboard forms the Auto Bass Chord section, and the facilities provided here include Single Finger Chords, a nonprogrammable Arpeggiator, and a Duet function which introduces a two- or three-note harmony to every note played on the right-hand (melody) section of the keyboard.

### Memory System

The music programmer is a means of storing bass chords, Solo, and Orchestra lines, recording them one by one and layering them one on top of another in much the same way as you would overdub on a multitrack tapemachine. In a sense it's quite similar to the programmable memory system on the Casio CT-7000, though It's not quite as logical to use because the switches are not arranged in tape-recorder fasion as they are on the big Casio.

This isn't to say the music programmer is difficult to use - in fact, it's a piece of cake to select 'Off', 'Record', or 'Playback' for each of the three instrumental sections, and build

up an arrangement section by section. The unfortunate aspect of the programmer is that, as on so many other personal keyboards, it is synced up to the machine's rhythm generator, which makes designing the memory chips much easier and cheaper but does limit the system's creative applications.



### Conclusion

Despite its several minor failings, I don't think it would be an exaggeration to say that the PS-55 is one of the best personal keyboards currently available. Its designers have not included playcard or bar-code playback systems at the expense of the basic tonal and percussion sounds, and I think their

decision is the right one. I only hope Yamaha continue to follow the paths opened-up by the PS-55. Dan Goldstein E&MM

**KEYBOARD REVIEW** 

The Yamaha PS-55 retails at £529 including VAT, and further details should be available from Yamaha Special Products, Mount Ave, Milton Keynes, Bucks, MK1 1JE. (Tel: 0908 71771).

# MICRO LINK ML-1 AND **CASIOTONE CT-1000P ASTONISHING BREAKTHROUGH** by MICRO MUSICAL

The ML-1 Micro Link System has achieved what had hitherto seemed impossible.

The ML-1 synchronises external drum machines (the Roland Boss DR-55, DR Rhythm, Roland TR-606 Drumatix and Clef Master Rhythm) to the Casiotone CT-1000P Electronic Keyboard.

Now, for the first time ever, this system is available to you. Exclusively from Micro Musical.

Giving you a whole new dimension in sound possibilities.

Simple operation, using the existing controls of the CT-1000P and external drum machine allows, for instance:

- Long, complex arpeggio patterns (programmable. and a major attraction of the CT-1000P) fully synchronised with the drum machine.
- Wide choice of ratio selections between arpeggio and drum machine eg. 'double time', 'half time', 'triplet', 'waltz', 'six-eight'.
- Operation is possible in both 'MEMORY ON' and 'MEMORY OFF' modes with 'stop'/'start' mode options for professional 'breaks', 'intros' and 'finishes'



MICRO LINK ML-1

**Our Technical Support** Laboratory is fully equipped both to up-grade existing instruments and to supply the newly converted keyboard and drum machine.

The ML-1 is the first of many MICRO LINK SYSTEMS CURRENTLY BEING DEVELOPED BY MICRO MUSICAL SPECIALLY FOR CASIOTONE KEYBOARDS. THAT'S WHY IT PAYS TO BUY YOUR KEYBOARD FROM US. SEE OUR ADVERTISEMENTS FOR DETAILS. **FEBRUARY 1984** 



CT-1000P. ROLAND BOSS DR-55 DR RHYTHM



for further information/product leaflet.



37 WOOD LANE, SHILTON, COVENTRY CV7 9LA.

# **Eko EM12 Keyboard**

A s a sort of 'turbocharged' version of the Eko EM10 reviewed in E&MM November 1983, the EM12 has a number of additional features to justify its hgher price-tag, although in most respects the two instruments are very similar.

The most immediate difference is that whereas the EM10 had a dark brown finish, Its bigger brother Is painted silver to give it a more 'professional' look (it works) though the construction material is the same moulded plastic. The EM12 also has an extra octave on its keyboard, giving it 61 notes instead of 49, though the advantages of this are to some extent offset by the Eko's Inability to reproduce very low and very high notes without some degree of distortion.

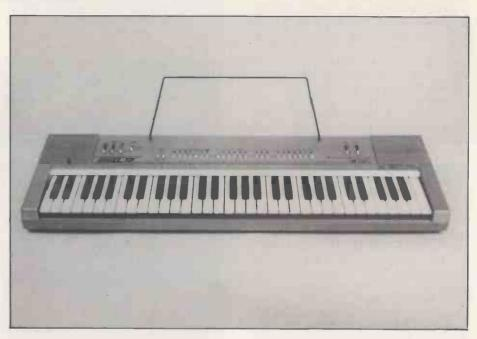
Most significantly of all, however, the EM12 has a stereo output as opposed to the 10's mono one, with twin four-ohm loudspeakers mounted at either extremity of the control panel. These are driven by a bullt-in power-amplifier specified as having a maximum output of eight watts per channel. Alternatively, if this output level is not sufficient, the Instrument can be connected to separate mono or stereo amplification via two 'aux out' sockets on the rear panel which disconnect the EM12's internal powering as soon as a jack-plug is inserted.

In normal operation, the keyboard's output remains single-channel, although the EM12's rhythm unit is automatically panned across a stereo sound-stage, the location of the various percussion sounds depending on the rhythm selected. This latter is a little disconcerting at first, and I do wish Eko had provided some sort of 'mono' switch so that the rhythm machine's antics could be tamed for those users unaccustomed to drum sounds appearing from all over the place.

### 'Stereo Symphonic'

As for the main preset voices themselves, these only provide a stereo signal when what the manufacturers term the 'stereo symphonic' facility is in use. This isn't quite as glamorous as it sounds, since all it consists of is a three-position selector switch to the left of the control panel labelled *Chorus, Tremelo*, and *Ensemble*.

All these are variations on the modulation theme, and all of them spread the signal over two channels as they operate. Chorus is a slow-modulation effect of not inconsiderable amplitude, so that it acts in much the same way as a powerful flanger, though additional noise is noticeable by its



absence. However, in practice the Chorus is of limited application since it renders the sustained-note voices (eg. Strings, Musette) rather synthetic. It works better on more percussive, shorter-delay sounds such as Piano and Vibes, giving them added depth and sparkle: switching out of *Chorus* mode with whlle playing either of these two results in the sound collapsing dramatically into a weak, one-dimensional monophonic blip.

The remaining two effects are rather less useful, *Tremelo* being a reasonable approximation of the rapid-modulation Leslle effect much beloved of home organists, and *Ensemble* a combination of the other two, though with a bias towards *Chorus* that results in the two effects being almost indistinguishable on some voices (notably Brass and Clarinet).

The stereo effects produced by all three types of modulation are not terribly wellpreserved by the built-in speakers, primarilly – I would guess – due to their difficult location. Connecting two separate combo amps as described above improves matters a great deal, but more rewarding still is listening through an accurate and efficient pair of stereo headphones via the socket provided on the rear panel. The EM12's output is really quite high, so unless you want to encourage an attack of premature deafness, it's advisable to set the overall volume slider fairly low when listening in this manner.

All the remaining functions (autoaccompaniment, one-finger chords, programmable chord memory, etc.) are identical to those on the EM10, with the exception, of course, that the range of these facilities is extended by the provision of the extra octave.

The potential usefulness of the stereo effects is not in question since its relative importance will inevitably depend on the types of uses envisaged for the EM12 by its buyer. What is in question however is whether or not the extra £100 charged for the 12 over the sum asked for its smaller brother could have been better spent. Certainly, from my own point of view, I would have liked to have seen a larger number of more versatile preset voices, several of which, as stated in the EM10 review, are simply octave variations of other sounds. Don't get me wrong, the EM12 is still an attractive instrument, but that can't stop me from feeling that its designers have missed some of the opportunities an extra few lira or so of development budget present. Perhaps we shall have to wait for the EM14. E&MM Dan Goldstein

The Eko EM12 carries an RRP of £399, and the importers, John Hornby Skewes Ltd., of Salem House, Garforth, Leeds should be able to provide additional information.



Tel: 0708 754 548

MUSICAL FOULPMENT

# **Roland**

ESS

SI

MAIN DEALE	R
SH101 Synthesiser	- 0
MGS1 Modulation Grip	NY
Juno 6 Synthesiser	C Phone L
Juno 60 Synthesiser	5 for the?
JX3P Synthesiser	S best 2
PG200 Programmer	Con deal S
Jupiter 6 Synthesiser	1005
Jupiter 8 Synthesiser	000
HP60 Pianos Amazing HP70 Pianos New Low	
HP70 Pianos New Low	Prices
JSQ60 Polysequencer for Juno I	50 0050
Synthesiser	£250
MSQ700 Digital Recorder	£850
Sensational New Doctor Hhythm	DR110 E135
Arriving March TR909 Rhythm Co	omposer £999
CR5000 Compurhythm CR8000 Prog. Compurhythm	Phone
CR8000 Prog. Computitythm	tor
TR606 Drumatix	the
TB303 Bass Line MC202 Microcomposer	deal
Arriving April The ultimate Guit	
G707 & GR700, Fully programma	blo <b>FPOA</b>
Jazz Chorus 50 Combo	
Jazz Chorus 120 Combo	
Bolt Value 30 Combo	
Bolt Value 60 Combo	£335
Cube 20w Combo	£130
Cube 40w Combo	£170
Cube 60w Combo	
Cube 100w Combo	
Cube 40w Chorus Combo	
Cube 60w Chorus Combo	£199
Cube 60w Bass Combo	£225
Cube 40w Keyboard Combo	£189
Cube 60w Keyboard Combo:	
Spirit 10w Combo	£75
Spirit 30w Combo	£149
Spirit 50w Combo	£189
Spirit 15w Bass Combo	£115
Spirit 30w Bass Combo	£149
Spirit 50w Bass Combo	£199
PA250 Mixer. SST40 P.A. Cabs (pair)	£5/5
SS140P.A. Cabs (pair)	£345
SST80 P.A. Cabs (pair)	£399
Space Echo RE201	
Chorus Echo RE501	
All Roland rack units	PUA

As a ROLAND Main Dealer we Guarantee the Best Deal with the Full Backing of Roland UK Ltd.

BF2 Flanger£58
CE3 Stereo Chorus
CS2 Compressor
SD1 Super Overdrive
GE7 Graphic
GE10 Graphic
PHIR Phaser
TW1 Touch Wah
OC2 Octaver£45
VB2 Vibrato
Pedal Case and Power Switch
FA1 Fet Pre-Amp
pedal, Sounds like ten Marshall stacks! £49
HC2 Hand Clapper £59
PC2 Percussion Synthesiser
New BX400 Mixer
New BX600 Mixer
MS100 Monitor Speaker
KM60 Stereo Mixer£195
New DE200 Digital Delay
HA5 & RH11M "The Guitarists Walkman" . £145 Boss Power Supplies
Boss Fower Supplies

O.K. but do they have a service dept? TWO ENGINEERS ON THE PREMISES.

What guarantee do I get?

12 MONTHS ON NEW AND 6 MONTHS ON

S/HAND.

What can I do with my old gear? PART EXCHANGE IT WITH MONKEY BUSINESS.

Can I try the new equipment out?

YES. SPEND AS MUCH TIME AS YOU LIKE.

When are they open?

MON-SAT 9.30-6 FRIDAYS TILL 7.30



### KEY CENTRE

RET GENTRE	
New Poly 800. 8 note polysynth with 64 memories and sequences. Only	£69 £77 £57 £79 £89 £23 £13 £13
KORG EFFECTS SYSTEM To use the amazing Korg Effects you have if the PME40X Pedalboard, but then look of prices of the individual units! KOD Overdrive Module KCD Compressor Module KEL Ranger Module KCC Compressor Module KEC Chorus Module MUSIC PERCUSSION COMPUTER MUSIC PERCUSSION COMPUTER MATTEL SYNSONICS KLONE 2	6 bur 1 the 12 12 12 12 12 12 12 12 12 12

### CINC HOME RECORDING

Four track cassette based machine with track bouncing to give up to ten good tracks. High speedl Mains powered! Memory return! Records all tracks individually or together. Individual v.u. meters. Headphone monitoring. Pitch variation. Condemo in the shop. Cutec 12/2 Mixer 8/4/2 Mixer Studiomaster 16/8/2 Mixer Aria Rack Mounted 4-track Tascam 22-2 Reel to Reel Tascam 22-4 Reel to Reel ....£335 . P.O.A. . £439 . £325 ... £599

### OTHER RHYTHM UNITS

The Kit, Playable The Clap Module The Tymp Module The Synkit Module Soundmaster SR88 Soundmaster STIX Memory Rhythm. MUSIC PERCUSSION COMPUTER (K in flight case, complete with ZX81 computer and interface. Klone Kit 2 and amazing new twin	£149 £69 £59 £75 £129 £59 £59 £59 £59
pad set£ STANDS AND CASES	
X-Type Keyboard Stand. Extension for above Aria Guitar Stands Heavy Duty Mic Stand Heavy Duty Mic Stand Heavy Duty Boom Stands. Fibre Guitar Cases. Fibre Bass Cases. Wooden Bass Cases. Wooden Bass Cases. Semi-Flight Guitar Cases. Semi-Flight Guitar Cases. Aluminium Flight Bass Cases. Aluminium Flight Bass Cases. Aluminium Flight Bass Cases. Case for SH101 (Wood). Case for SH101 (Wood). Case for SH101 (Wood).	£12 £13 £16 £22 £45 £14 £16 £35 £40 £45 £55 £55 £55 £16 £25



**BEST SELECTION**.

SOUNDHOUSE Standard Stratocaster, Maple ner Standard Stratocaster, with Tren Standard Telecaster, Maple neck Eire Stratocaster with Tremelo Elite Telecaster £319 £359 £299 £545 £475 £175 £229 £239 £199 £325 £395 £395 £225 £235 Elite Telecaster Bullet Deluxe with case. Squier Stratocaster '57 style, Squier Stratocaster '62 style Standard Precision Bases Standard Jazz Bases. Precision Special, Active Squier Telecisions Squier Jazz Bases Jazz Bases

Large selection of different colours in stock. Left handed models. Prices on request.

### FENDER ACOUSTICS

Californian Series Newporter£99
Californian Series Redondo £110
Californian Series Catalina £135
Californian Series Malibu £145
Californian Series Del Mar £149
Californian Balboa Elec/Acoustic
F Series F3
F Series F5-12 string
F Series F2000
F Series F210
F Series F220 Sunburst
F Series F230
F Series F240A £109
All other Fender Acoustics. Prices on request.

### FENDER AMPLIFICATION

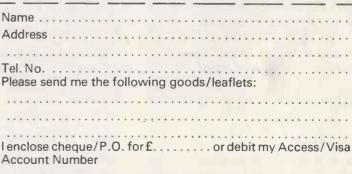
Sidekick 10 Lead Combo			 £80
Sidekick 20 Lead Combo			
Sidekick 30 Lead Combo			
Sidekick 30 Bass Combo.			 . £155
Sidekick 50 Bass Combo.			 . £222
Superchamp Combo			 . £219
Yale Reverb Combo			. £239
Studio Lead 50w Combo			 . £299
Fender Stage Lead 100w	Com	bo	 . £339
Fender Montreux 100w C	omb	0	 . £399
Fender London Reverb 10	Dw C	Combo	 .£475



### **TOKAI ST50**

"The tone is that of a 1950's Fender Stratocaster and It staggering." EBMM Review. Black, White, Two Tone Sunburst, Three Tone Sunburst, Salmon Pink, Powder Blue, Red, etc. Features include: Old Body Styling, Old U-shape Necks and Vintage Sound Pick-ups.

Tokai TE50, Black, 60's style Tokai TE50, Black, 60's style Tokai TE50, Golden Sunburst Tokai TE50, Sunburst, 50's style Tokai TE50, White, 50's style Tokai TE50, Edge Bound Alsoin stock: Tokai Semi-Acoustics, Vintage Les Paul Replicas, Mk.1 Flying V Replicas and Vintage Style Basses.



### Tick if H.P. form is required.....



D

Which music shop should I buy from?

MONKEY BIZ. 48-50, ALBERT RD, ROMFORD, ESSEX. Why? T SELECTION ... LATEST EQUIPMENT ... LOWEST PRICES ... BEST SERVICE.

What facilities do they offer? NO DEPOSIT AND INSTANT CREDIT (APR. 36.4) What about mail order? IMMEDIATE DESPATCH ON ACCESS OR VISA. Where could I get a better deal? \*?%\*! DOES NOT COMPUTE!! \*?%\*!! 

> BASSES & GUITARS SB600 BASSES



### SPECIAL OFFER ..... ONLY £219

SB600 Basses, Special offer	only	£219
SBR60 Bass		£285
SBR60 Fretless Bass		£325
SC1000 Active Bass		£395
RSB Special I Bass		£185
SB Elite   Bass		E299
Cardinal Bass		£158
ZZ Explorer Bass		£199
Urchin 60 + Trem Guitar		£165
Urchin 70 Guitar		6199
TA30 Semi Acoustic		£149
TA50 Semi Acoustic.		F190
TA60 Semi Acoustic		6230
ZZ50 Explorer Guitar		F710
Cardinal 250 Guitar		6130
Cardinal 350 Guitar		5140
Cardinal 400 Guitar		6155
PE500 Guitar, Black		617
TS400 Fixed Neck Guitar		6120
TS500 Twin Pick-up Guitar		6160
Thorsound with Tremelo		C140
RS600 Neck-Thru-Body Guitar		F123

### ARIA LOCO EFFECTS

Lo

Lo A/

co Overdriv	e																				£27	
co Distortic																						
co Graphic		*	•													۰,					£37	
co Compres	SS	0	r				4		•	•											£27	
co Stereo C	h	01	η,	IS					6			6	•	1			٠	6	*	-	£39	
co Flanger.	-					•		•	-					*	•			4		*	£49	
C Adaptors	5.																				. £7	

### SHURE P.F. DEALER

517 Vocal Mic	. £33
PE25 for Acoustic Guitar etc.	 £59
PE45 for Amps, Drums etc	 £85
PE65 for Drums, Acoustics etc	 £93
PE47 for Vocals and General purpose	 £103
PE15 Vocal Mic	 £58
PE35 Vocal Mic	 
PE75 Lead Vocal Mic.	 . £103
PE86 (SM58 Capsule)	. f99
anon Leads	

### **TRAYNOR AMPLIFICATION** The largest selling range of amplification in North

America now at Monkey Business at Unbeatable
Prices!
6400 6-channel 120w P.A. Mixer Amp with
Reverb, Canons, Graphic, Individual Monitor &
Echo Send
4200 4-channel 70w Version
12400 12-channel 240w Version
Full range P.A. Cabs 12" and 10" Speaker, plus
Horn, Steel Edging and Grills (pair)
2x8" Wedge Monitors £69
4 x 8" Wedge Monitors £99
TS10w Combo with Overdrive
TS25 Combo, Reverb, Overdrive £159
TS50 Combo, Reverb, Overdrive £185
TS2515" Bass Combo £179
Monoblock 250w Bass Head £275
2 x 15" Bass Bin

# **Dr Böhm Digital Drums**



electronic musician of today, he whether he knows it or not, is greatly indebted to the home organist, for it was he that popularised the drum machine in its infant days. Traditionally, the drum box was built into the organ and featured a fixed set of rhythms - bossa nova, tango etc. which bore little resemblance to their names, but did help the player keep strict time, musically speaking. It was only when Roland launched the 'Dr Rhythm' drum machine in 1979 that other musicians really began to take an interest, as this device was programmable and contained fairly realistic sounding drums.

Since then, the drum machine market has literally exploded with the introduction of more and more sophisticated devices containing 'sampled sounds' ie. real drums recorded and stored digitally in memory chips that can be triggered whenever a beat is required.

Ironically, the home organist-type of drum machine has decreased in popularity, in this country at least, but on the Continent they are still big business, and it is one such device that we are reviewing here. Before some readers skip to the next pages, let me Just say that the Dr. Böhm Digital Drums are worthy of your attention, for they have many attributes not yet available on any other machine and come in both ready-built and kit form, making them a unique proposition to anyone unable to afford the higher price of a Linn Drum, for example.

The Dr. Böhm also comes in many configurations but a complete unit with factoryset rhythms and fully programmable section costs around £900 ready-built and only £650 or so in kit form - very attractive I'm sure you'll agree.

### The Unit

The ready-built Digital Drums, in freestanding form, comes in a strong ABS-type plastic case about the size of an average briefcase (19"W x 14" D x 6"H) with a retract-

able handle for ease of portability. The internal chassis is metal and the whole lid hinges for easy access to the circuitry during construction if this is being attempted.

Apart from the large instrument volce buttons and three rotary knobs, all other functions are controlled by momentary pushbuttons with built-in LED, for instant status indication, located neatly in two rows on the front panel.

The top row select the preset rhythms of which there are 180, accessed by 18 rhythm buttons and a group of Variation buttons. These are all generally usable as they are and range from 'Pop', 'Disco' and 'Reggae' to 'Jive', 'Samba' and 'Beguine' (great for Julio Inglesias impersonations). The second row controls allow access to every parameter necessary for programming your own rhythms, as well as the selection of automatic insertions of fills, drum breaks and solos which alter, depending upon the preset rhythm chosen, so as not to interrupt the transition from one rhythm to another.

### Features

The basic Digital Drums unit hs 24 rhythm instruments stored digitally in only two chips with a total storage capacity of 256K of memory. Each instrument has its own selector button which is used to enter that instrument into a rhythm pattern. Several instruments such as the bass drum, toms and snare have two preset volume levels. These allow accented beats to be programmed by selecting the louder instrument for that rhythm, and are enabled by depressing one of two 'Shift' buttons, rather like changing from upper to lower case letters on a typewriter. In addition to this, all instrument volumes can be re-programmed in 9 volume stages and then stored. This is a good facility for introducing dynamics into your rhythms, and there is a master volume control for overall adjustment of the instruments once their levels have been individually set.

In total, there are 44 instruments available which is almost double the amount offered on any other digital drum machine. The standard of the sampled sounds is excellent; they are very authentic and have no abrupt cut-offs (which the MXR unit suffers from, for instance). My personal favourite is the snare drum roll which is unique; no other drum machine has this feature. The full complement of instruments is as follows:

2x Bassdrum	2x Hi-Hat closed
3x Snare	2x Hi-Hat sticked closed
2x Rimshot	2x Hi-Hatopen
Snare Roll	2x Ride Cymbal
3x Tom 1	2x Crash Cymbal
3x Tom 2	2x Tambourine
3x Tom 3	2x Maracas
3x Tom 4	High Bongo
Low Bongo	Claves
Wood Block	Cowbell
Conga 1	Handclap
Conga 2	

Continuing with the features, each of the 180 preset rhythms has an associated fill-in, and drum break which can also be programmed as either rhythm 'introductions' or 'endings', rather like Roland's TR808. The fill-ins can be manually selected by pushbutton, or automatically at random or after every 4 or 8 bars. This gives a variety to the preset rhythms which are programmable over two bars with a total of 32 beats. Additional variations can be implemented using the two 'Solo' buttons, which select short drum patterns of two or four bar lengths. There are 36 solos available but some are only slight variations on the others. However, they do add another dimension to a continual rhythm and are worth using.

The tempo of the preset rhythms can be adjusted from its normal setting by +1-30 beats per minute. Alternatively, the tempo can be re-programmed anywhere from 35 to 280 bpm, using the digital readout and



rotary knob, and your new tempo stored in memory

Unlike other devices, the Dr. Böhm has a permanently operational randomising facility which gives an animated feel to a rhythm, imitating the instrument strokelength variations that a human drummer inadvertently creates.

Using the presets a song or 'sequence' of up to 500 bars can be programmed including drum breaks, fill-ins, solos and tempo changes. These sequences can be run in continuous form or stepped, with a digital readout of the bar number being played to tell you just where you are.

#### Programming

As well as preset rhythms, the Dr. Böhm offers 36 self-programmable rhythms each with its own fill-in, drum break and 2 or 4 bar solos, which can be stored under the names of the 18 preset rhythms. You select the programmed rhythm using the 'Free Pattern' pushbutton and the required rhythm momentary button. If 'Free Pattern' is not pressed you'll call up whatever preset is stored in that location, instead of the user-





created rhythm.

Rhythms composed by the user can be up to 32 bars in length with a maximum of 64 beats per bar. A metronome (using the 'clave' sound) can be activated as an aid whilst programming. The required time signature of a rhythm is chosen, using the 'Time' pushbutton, from the available list: 2/4, 3/4, 4/4, 6/8, 12/8, 5/4 and 7/4. Then you simply 'play' the instruments in real-time and they are remembered.

The alternative to this is the 'static programming' method where the relative instrument is selected with the momentary pushbutton and memorised at the next beat by depression of the 'Step' button on the programmer section. Editing of any bar, rhythm or total sequence is possible by transferring the data into the Edit Buffer and modifying things beat by beat. It is a straightforward operation using the 'Insert' and 'Delete' buttons to add extra bars to your rhythms or extra rhythms to your sequences, whatever takes your fancy. Rhythms and bars can also be copied when creating a sequence, obviating the need to re-programme the same bar twice whilst also saving on memory capacity.

Sequences, once created, are stored in a similar manner to the preset and programmable rhythms ie. using the same rhythm pushbuttons. Thus a maximum of 36 sequences are possible, which will automatically loop unless a 'stop' has been requested. The 'stop' facilities are very good on the Dr. Böhm for you can use either the main Start/Stop button or the Auto Stop. The latter lets you stop your rhythms or sequences on the first beat of the next bar, to create a natural ending with a downbeat instead of an immediate halt.

#### Connections

With the Dr. Böhm, add-on kits are available to increase the connection facilities on the rear panel. The basic drum machine has a stereo output split Left and Right on jacks, but an 8 channel split output for individual instruments can be used as well, if the kit is bought or requested on your ready-built unit (price £9).

Space is available for the addition of 5 pin DIN sockets for a cassette interface and triggers, allowing sync-to-tape and tape dumping of the memory contents (price £51). Further add-ons allow headphone monitoring (£21) and an Automatic Accompaniment device for home organists.

#### Conclusions

The Dr. Böhm Digital Drums are impressive and yet bewildering (due to the number of pushbuttons with dual functions and the sheer amount of variations possible). The sounds themselves are as good as any around, and there should be enough

Programmer and Instrument controls.

memory capacity for most users. The heart of the unit is the digital display which minimises the chances of getting things wrong, as it continually emits information that helps you to learn your way around the machine whilst also teaching the rudiments of rhythm composition, in a way.

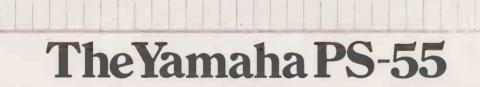
This unit should appeal to a wider audience than, say, an Oberheim DX or a Drumulator, as neither of these provide pre-programmed rhythms. For a lot of people this is a problem, as they find it hard to create rhythms from scratch. With the Dr. Böhm you can use the pre-set rhythms as a starting point and then modify them, as well as composing full rhythms of your own.

Not to put too fine a point on it, I think this machine is a real winner. It is comparable in price to the Drumulator and Oberheim but with a wider range of instruments. In kit form it represents very good value for money, and anybody competent at fine soldering would be capable of constructing one in under 24 hours. lan Gilby

#### E&MM

A free-standing Digital Drums (Including programming facilities) costs £963 inc. VAT and carriage (ready-built) or £669 (self-assembly kit). Further details (plus a demo single for £1.45) can be obtained from UK Agent: G. Watkins, Swankit Instruments, Chantry Park, Henfield, West Sussex BN5 9JE. Tel. (0273) 494 238.

# When you've seen all<br/>your favourite<br/>videos, beaten space<br/>invaders and want<br/>more than computer<br/>logic..."



The PS55 enables you to make your own music right from the start.

At the touch of a button, you can recreate the fantastic sounds of Disco, Rock, Jazz and Classical music.

And you have the freedom to play it your way—because never before has there been so much music in a portable electronic keyboard.

The PS55 has a Solo Section, an Orchestral



Section, Drum Rhythms, plus hand-claps and a drum fill-in. More than 48 sensational musical effects – ranging from Symphonic to Cosmic.

There's a built-in 3 track recording unit for independent recording from

each Section.



And for a completely integrated home entertainment system you can easily connect-up and playback through your stereo hi-fi cassette deck and speakers.

The PS55 has practically limitless creative potential, and promises a lot more than computer logic.

Available at your selected Yamaha Mainline Dealer. For complete details—simply return the coupon...

YAMAHA SPECIAL PRODUCTS DIVISION, MOUNT AVENUE, BLETCHLEY, MILTON KEYNES, BUCKS. TEL: (0908) 71771 24 HR. ANSWERPHONE (0908) 649222.

Please send me further details of the PS range and name of my nearest Yamaha Mainline Dealer. – Name\_\_\_\_\_

## **Roland Drumatix Modifications**

he Roland TR606 has proved to be one one of the most popular drum machines. It is relatively inexpensive considering the features it offers, and is ideally suited to the electronic music-based musician.

Here is a simple and extremely cheap modification which can be made to the TR606 to provide individual instrument outputs like its big brother, the TR808. The two photographs give a visual indication of what is involved.

#### Procedure


Having dismantled the unit to reveal the electronics, a connection is made, using a short length of ribbon cable soldered between each track of the level potentiometer that's mounted on the main PCB, to the tip connection of a 3.5mm jack socket. An earth connection is also made from the edge track of the PCB to a bus bar linking the jack sockets together (see Photo 2).

The sockets are all mounted in line with the relevant level control knobs on the rear of the upper plastic casing (Photo 1). It is necessary before re-assembling the case to remove the control knobs from their spindles, to allow the sockets space. These can then be glued in place after the case is assembled back together, using an epoxy or cyanocrylate adhesive.


The instrument signals bypass the onboard level controls and main signal mixer, and are therefore controllable externally. Each one can then be processed by various effects such as phasers, compressors and echo units, and also placed in a stereo image via routing to a mixing desk. The TR606's Accent control retains control of the output signal, so rhythm emphasis may still be implemented.

Brian Jones

E&MM



Ribbon cable connections to underside of PCB.





# Korg Poly 800 Synthesiser

1200137 BIND

ard to believe though it may seem, it's actually less than a year since the PR people at Korg announced the Poly 61 synthesiser onto an unsuspecting public. It set a trend among polysynths that has since been followed by Roland (the JX-3P), Yamaha (the DX series), and, more expensively, Rhodes (the Chroma and Polaris), in that it was the first such instrument to utilise digital setting of parameters to cut the number of mechanical controls down to a minimum in order to reduce parts costs and increase portability considerably. It was also Korg's first - and, from a sonic point of view, very successful - foray into the world of digitally controlled oscillators.

The Poly 800 continues along both these paths, and in the former case has taken the ultimate course in doing away with almost all mechanical controls save for three slider potentionmeters, one rotary one, a score or so touch-switches, and a performance joystick. All these are located at the instrument's top lefthand corner, with the schematic of programmable

parameters printed on the right, as on the Poly 61. However, the Poly 800 is rather better endowed in this department than its senior stablemate, in that almost every conceivable parameter known to synthesists can be fiddled with, including the built-in Chorus unit, Break



Point and Slope (in addition to ADSR) on each of the Digital Envelope Generators (of which more anon), and control over MIDI in/out.

#### Alterations

Altering preset values of parameters is accomplished in much the same way as on the Poly 61, by pressing the 'Prog/Para' switch and changing values via the Down and Up switches just to the right. Storing settings in memory is accomplished with the red Write button, slightly further to the right.

In the oscillator department, the 800 goes one better than the 61 in offering two per note in the context of eight-note polyphony as opposed to six-note, making sixteen oscillators in toto. However, both DCOs offer a choice of only square or sawtooth waveforms and a choice of three octave ranges, and this in fact proves to be something of a limiting factor when it comes to the instrument's sonic versatility. For while the synth can quite willingly reproduce a myriad variations on the brass/organ/strings theme, radically different sounds are difficult to achieve, largely due to this lack of versatility at source.

#### **Digital Envelope** Generators

On the credit side, however, there are no fewer than three envel-

#### SYNTHESISER REVIEW

ope generators, one for each oscillator bank and one for the VCF and Noise. Not only do these facilitate control at six points along the envelope instead of the more usual four, but the fine degree of control available for each parameter (31 steps) results in easily the most versatile EG section the right side of £1000.

As well as the Chorus unit mentioned above (which is quite comfortably Korg's guietest circuit to date, incidentally, even though its variability is nil), the Poly 800 also boasts a digital fully polyphonic sequencer of 256-step storage capacity. This can only be programmed in step-time from the controlpanel (I think it's safe to say that real-time programming would not have been feasible at this price level) and it is of course possible to clock the sequencer externally via the MIDI out.

#### **Keyboard Performance**

The keyboard itself is only four octaves in length, with a light but positive action that's typically Korg. Whereas on most instruments of this sort I would have expected a limitation such as this to be fairly serious (even the Poly 61 had five octaves), in practice there were few occasions when I wished for greater extension during performance. The joystick control is quite a versatile one, seeing that it's capable of modulating pitch, DCO and VCF.

#### Factory Presets

The Poly 800 comes complete with factory sounds loaded into its fifty memories (these are also stored on a supplied cassette), but a lot of these are a bit disappointing and don't really make full use of the synthesiser's capabilities, while those sounds that are given names similar or identical to the factory settings on the Poly 61 are rarely as good as their forebears.

When it comes to programming your own sounds, the first problem that becomes apparent (once the waveform limitations have been negotiated) is the provision of only one filter for all oscillators. The

It's an effect that can be guite fun at first but it rapidly becomes fatiguing and eventually annoying. I realise that such an economy is probably necessary if the Poly 800 is to be the price breakthrough it's intended to be, but I still can't help thinking that the money spent on providing three envelope generators might have been better spent a little closer to the source of the sound-generation chain.



upshot of this is that no note can be triggered individually without any held notes being re-triggered also.

Still, these gripes can't detract from the fact that what the Korg sets out to do, it does well. The



## Korg Poly 800 Synthesiser



system of programming is ridiculously easy to master regardless of whether or not you've had previous experience of synths with digital control, and if you take your time programming the parameters - particularly the VCF and Modulation Generator - the Korg will reward your labours with some fine, full-bodied poly sounds, equally effective whether you regard it principally as a lead or a backing instrument.

#### **Construction And Finish**

Undoubtedly, the 800's makers have been able to save considerable sums in constructional economies. This isn't to say that the keyboard is poorly built - far from it - but in comparison with most other pro instruments, including some of Korg's own, the Poly 800 is a real featherweight. The scarcity of mechanical controls has already been mentioned, and those that do exist are small and light, saving further on production costs. The review sample was perfectly puttogether with no faults that I could see, and my only worry is that the 800 may not stand up all that well to the pressures of road use. Digital control is not in any case a particularly convenient way of using a keyboard in a live situation, and it's no understatement to say that the Korg's frailty may well pose prob-

lems if the machine is treated to an extended bout of touring.

#### **Power Supply**

To take advantage of the Poly 800's enormous portability (it weighs no more than an average large Casiotone, and is extremely compact to boot), Korg have given it a battery supply, six 'C'-type batteries being housed in a sliding cover on the synth's underside. The only problem here is that the instrument seems capable of consuming these at a fantastic rate, even a set of new Duracells lasting little more than six hours of continuous use. To be honest, I'm not altogether sure why Korg have included this particular facility since no built-in amplifiers or speakers are provided, and although there is a standard guarter-inch headphone jack, this is rather inconveniently located at the rear panel.

Accompanying it are the socket for a 9V mains supply, stereo main outputs, connections for sequencer and program tape-dumping, plus DIN sockets for MIDI in and out. This is of course one of the Poly 800's star features, since it is now comfortably the cheapest professional keyboard so-equipped, and this fact alone should win the instrument a lot of friends.

46

#### Conclusion

SYNTHESISER

While it's always dangerous to say that anything is a revolutionary instrument, there's no doubt in my mind that the arrival of the Poly 800 is going to cause some widespread and far-reaching changes in the professional keyboard market. We've already heard rumours of competing products being developed as you read this, but as it stands now, and bearing in mind the slight shortcomings illustrated above, it's and extremely impressive piece of equipment.

If you can live with the fact that it's unlikely to stand up all that well to live abuse and aren't too fussy about the sound details already mentioned, the mere fact that a polyphonic, programmable sequencer- and MIDI-equipped keyboard can be bought for what was monosynth territory little more than two years ago is going to make the Poly 800 very, very hard to beat.

#### E&MM

E&MM

The Korg Poly 800 carries a recommended retail price of £635 including VAT, and the importers, Rose-Morris, of 32-34 Gordon House Road, London NW5 should be able to provide you with any further information. Alternatively, you can contact them by telephone on 01-267 5151.

FEBRUARY 1984

# WINTER SALE at MUSIC GROUND

POLY 61	£625
KPR77	£259
MS10	£169
DELTA S/S	£399
KR 55B	£220
MS 50 SEQ	£219
CX3S/S	£475
POLY 6, S/S	£695
DELTA S/S KR 55B MS 50 SEQ	£399 £220 £219 £475

#### ROLAND

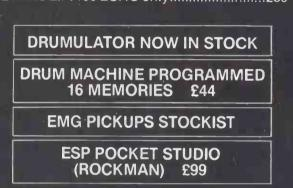
JX 3P	£POA
JUNO6	£535
JUNO 60	£825
SH 101	£POA
CR 5000	£235
CR 8000	£295
TR 808	
MC 202	£250
JUPITER6	£1380
DR. RYTHYM DR55	£69
VKO9	£299
SH 3A Second Hand	£189

#### **CLEARANCE SALE**

TEISCO MONO SYNTH	£149
MOOG ROGUE	£179
HOHNER PIANET	£189
WLMORGAN	£525
JEN SX 1000	£119
YAMAHA DX7	£POA
YAMAHA DX9	£POA
FIRSTMAN SEQUENCER	£119
YAMAHA C.S. 15D	£289
YAMAHA C.S. 15D SEQ. CIRCS SYNTHS	£POA
PROPHET600	£1200
FENDER RHODES STAGE 73	£699
HOHNER STRING PERFORMER	
ELEPHEN 88 NOTE PIANO T/SEN	
ROLAND PROMARS S/H	£289
ROLAND JUPITER 4 NEW	
COMBO PIANOS/H	£129
ROLAND SH 1000 S/H	£169
ROLAND RS 202 STRINGS S/H	
CRUMAR MULTIMAN S/H	£289
CRUMAR BRASSMAN S/H	
KORG 900 PRESET S/H	
JEN CX 2000 S/H	£89
YAMAHA CS5 S/H ARP AVITAR GUITAR SYNTH S/H	£165
KORG POLY/STRINGS S/H	£275
HOHNER CLARINET E7 S/H	£149
LOGAN BIG BAND STRINGS S/H	
ELKA RHAPSODY STRINGS S/H	£225 <sup>,</sup>

EKO P15 S/H	£195
WASPCATERPILLERS/H	
TEISCO POLY SX 400 New	
KAW SX 210 POLY New	£675

#### 



#### RECORDING

All in stock. All discount prices matched

TASCAM 234 SYNCASSETTE TASCAM 244 PORTASTUDIO TASCAM M.34 4 TRACK TASCAM M.38 8 TRACK TASCAM 32 2B 2 TRACK TASCAM M.30 MIXER

TASCAM M.2A MIXER TASCAM DX4 DBX UNIT YAMAHA PORTASTUDIO etc. CUTEC PORTASTUDIO PLUS OTHERS

#### MISCELLANEOUS

ROLAND DRUMATIX 606	
ROLAND BASSLINE 303	£179
GOOD CHORUS PEDAL (CORON)	£35
GOOD FLANGER PEDAL (COROŃ)	£39
ROLAND 201 SPACE ECHO	£379
ROLAND 501 CHORUS ECHO	£470
ADJUSTABLE KEYBOARD STANDS	£23
GOOD STOCKS OF BOSS PEDALS	£POA
GOOD STOCKS OF CASIO	£POA
IBANEZ DM 1000	£245
IBANEZ HD 1000	£310

TO ORDER: Simply send a cheque to any branch. Delivery within one week. All our prices include V.A.T., Free Delivery (U.K. Mainland) and One Year Guarantee.

MUSIC GROUND 19 Davygate (indoor arcade), York Tel: 0904 29192 MUSIC GROUND 15 Hallgate Doncaster Tel: 0302 20186 MUSIC GROUND 15 Bishopgate opp. Leeds Station, Leeds Tel: 0532 438165

# Your Person

Have you ever wanted to arrange the sounds of many different instruments and play them in real time, on *one* instrument? Have you ever wished for a convenient and inexpensive way to do multi-track overdubbing with the capability of editing your music for corrections, improvements, and musical changes (like working in a first class recording studio complete with a stockpile of instruments)?

We think you have. So, enter the Six-Trak, a professional quality, multi-timbral synthesizer with digital recording capability. The Six-Track has great polyphonic sounds (100 programs in memory), it's multi-timbral (play six instruments live!), and it's affordable.  $\pounds$  795. suggested retail including VAT

#### SIX-TRAK: IT'S THE HEART OF YOUR MULTI-TIMBRAL SYSTEM.

JIX-tROK

To start with, the Six-Trak *sounds* good because it features real VCO's and individual 4-pole filters *per voice* like all Prophet synthesizers. You can play the Six-Trak as a standard fully programmable 6-voice synthesizer.

Other Six-Trak features include an on-board multi-mode arpeggiator which offers you the choice of arpeggiating a chord in the traditional up-down manner or in the new "assign" mode. This lets you arpeggiate notes in whichever order the keys are initially depressed.

Another powerful performance feature of this instrument is the Six-Trak's new "Stack" mode. This playing mode lets you layer up to six different instrument sounds on top of each other and play all six sounds in unison from the Six-Trak keyboard. There are two "Stack" locations provided for instantaneous access to your favorite stack patches.

EQUENTIAL

CiBCUiES

Or, you can use its powerful, built-in multi-track digital recorder to build your songs one track at a time. Since each of its six tracks are completely independent, you can record a different instrument sound and melody line on each. The volume control for each track is also fully independent and programmable (a built in mixer!).

SEQUENTIAL CIRCUITS

There are two "sequence locations" on board the instrument for storage and instant recall of two multi-timbral sequences, with more than 800 notes total storage capability. The Six-Trak also lets you reserve voices so that you can play the keyboard "live" along with your sequence playback.

# al Orchestra


#### IT'S EXPANDABLE AND IT'S EASY!

In todays fast paced music environment "expandability" is an important feature of professional equipment. The Six-Trak is easily expanded into an advanced music system, featuring digital drums, and greater digital recording capability. The complete *Traks Music System* is composed of the Six-Trak synthesizer, the Drumtraks digital drum box, and the Model 64 Sequencer package. This system can be tailored to fit your specific music needs one step at a time as you can afford it.

All you need to hook up your Six-Trak synthesizer with your Drumtraks drum machine is one standard MIDI cable. And when you're ready, the Model 64 plugs directly into a \*Commodore 64 computer and connects to your Six-Trak through MIDI. It's easy!

And because we designed the Six-Trak to provide you with all of the features you require from a synthesizing instrument, the Six-Trak also comes equipped with Polyglide, Filter FM, Noise (very important for creating many effects), three envelopes per voice, inverted envelope options, and mod wheels (of course!).

dramtraks



#### DRUMTRAKS, IT PUTS THE BEAT TO YOUR MUSIC SYSTEM.

An equally important player in the Traks Music System is the Drumtraks digital drum machine. Through MIDI, Drumtraks connects directly to your Six-Trak. This lets you synchronize the playback tempo of the sequences which you have stored in the Six-Trak's memory with the rhythm patterns you have programmed in your Drumtraks. Standard clock inputs and outputs are also provided for controlling traditional sequencers and synthesizers. The Drumtraks features 13 digitally recorded real drum and cymbal sounds. However, since you can program both volume and tuning individually for each of these 13 sounds, you can further expand your "drum set" to include the sound of gongs, 32-tom rolls, gorilla claps, and more. And just for fun, you can pro-

gram all of your volume dynamics and accents in real time from any MIDI equipped velocity sensitive keyboard instrument such as the Prophet-T8! Let Drumtraks keep the beat in your music system! £ 950. suggested retail including VAT

#### THE MODEL 64, YOUR COMPUTER CONNECTION

The Model 64 is the first Sequential Circuits sequencer available featuring MIDI. When you plug it into a \*Commodore 64 computer it becomes a powerful digital recorder. With it, you give your MIDI equipped synthesizer a 4000 note memory for building sequences and complex songs. The Model 64 Sequencer's major features include Record, Playback, Transpose, Multi-track Overdubbing (up to six tracks per sequence), and Auto Correction for tempo changes. It will even sync your playing to your drum box at the touch of a button. Operation is simple. For portability, the Model 64 Sequencer is designed for use with or without a monitor. And with a simple cassette recorder you can save your sequences and songs on tape.  $\$  185. suggested retail including VAT

All in all, the *Traks Music System* makes a musician's work more play.


We Listen to Musicians.



For a full SCI catalog including decals, send \$2.00 to: Sequential Circuits, Inc., 3051 N. First St., San Jose, CA 95134.

\*The Commodore 64 is a registered trademark of Commodore Computers.

## Siel PX Electronic Piano



lectric and electronic pianos were once very much the poor relations of the professional keyboard market. Only a few years ago the modern keyboardist was faced with a somewhat awkward choice if he wanted something resembling a piano sound without the tremendous hassle of using an acoustic grand or upright for live and recording work. On the one hand there were the great-sounding but prohibitively expensive semi-acoustic models such as Rhodes and Helpenstill, while on the other a wide range of budget electronic designs which more often than not sounded more like synthesisers than pianos, and were often unreliable to boot.

Fortunately, much has changed since those pioneering days. The 1984 version of the electronic plano Is a more sophisticated and more versatile animal altogether, and the SIel PX reviewed here is no exception.

Unlike the same company's Cruise mono/poly synth reviewed in last month's issue, the PX is a comparatively new product, and this is evidenced by a somewhat smarter and more contemporary panel layout and general design, and by a greater attention to constructional detail. This extends not only to the instrument's exterior protection against knocks and scratches but also to its interior construction, which is of the highest order and nicely accessible too, which should make any necessary servicing a doddle. There are four main PCBs two for sound generation and two for connection to the touch-sensitive keyboard - plus a fifth for power supply. All the wiring is neat and orderly and the keyboard contacts themselves are beautifully finished.

Keyboard length is six octaves F to F (actually, F to E, since strangely no upper F is provided), which I consider to be just about the bare minimum for serious professional electronic pianos, though obviously Siel have borne cost and ease of portability in mind when determining its size.

As already mentioned, the keyboard is velocity-sensitive, and perhaps not

surprisingly its action is a lot closer to, say, an acoustic piano or a Fender Rhodes than to a touch-sensitive polysynth such as the Yamaha DX7. Clearly, Siel have reckoned that most potential purchasers of the PX are likely to be accustomed to playing conventional pianos and won't therefore be in much of a mood to alter their playing style, and I think they're right. Mind you, the other side of the coin is that a keyboardist coming to this Instrument after years of playing synthesisers is more than likely to wonder at first why some notes are sounding so much louder than others. and why some aren't even sounding at all!

#### **Effects**

In what I would deem to be a fairly brave move, the PX's designers have eschewed such recent electric piano 'developments' as arpeggiators, graphic equalisers, and complex timedelay circuitry in order to concentrate on getting the basic preset sounds (there are ten of them) just right. This does of course leave the instrument with well below the usual quota of rotary pots, touch-switches and flashing LEDs - by no stretch of the imagination is the PX a knob-twiddler's delight - but it's important to remember that sounds can always be altered to suit the individual's tastes by adding outboard equipment: the same cannot be said of the sounds themselves.

There are in fact two effects chorus and tremelo - provided on the PX's control panel, but neither of these is variable, or indeed all that usable in most applications, even if the latter can be controlled by one of the two footpedals provided. I know this is going to sound like nitpicking, but given the high standard of some other manufacturers' onboard goodies, I think Siel would have been better off leaving these two off altogether, since it's all too easy for inexperienced purchasers to judge instruments on the basis of what would normally be considered insignificant details.

#### Voices

The ten preset voices don't have names on the front panel (though they do in the instruction manual, not that they're particularly accurate or informative) so for the sake of convenience I'll refer to them by their numerical titles. Tone number one (they call it 'grand piano' in the book, though frankly I can't think why) is really a rather beautiful, sparkling percussive sound, particularly if used in conjunction with the sustain pedal supplied. Just right for those Eno *Music For Films* imitations, though I can't bear to contemplate what Rick Wakeman would make of it.

Number two sounds quite a bit more like a conventional acoustic plano, since its tone is fuller and more rounded than the previous setting. though it's still got enough sparkle to make the instrument stand out if it's placed within a band set-up and/or other keyboards, synths, etc. Voice three, on the other hand, is a good bit too synthetic for my liking (in fact, much the same could be said for numbers eight and nine, as well). All three suffer from quite bizarre amounts of de-tuning and modulation, which, while undoubtedly acceptable - if not desirable - on most other types of electronic keyboard, really do seem a bit out of place in this context, though I suppose someone somewhere will find a use for them.

Volce number four is rather better, as it's quite a reasonable approximation of a Yamaha Electric Grand sound, though still with its own individual character. Voice five is also in a sense an 'imitator', this time with the Fender Rhodes as the object of the electronic mimmlckry, and again the PX manages to get quite close without running the risk of being accused of plagarism. Tone number six is similar, though it's slightly brighter and possesses a less percussive envelope.

Neatly sidestepping the sound of voices eight and nine hinted at earlier, we come to the last sound of all, tone number ten, which takes a little bit of getting used to initially but in time

E&MM FEBRUARY 1984

makes its mark as being perhaps the most impressive (and certainly the most original) sound on the keyboard. It's a wooden-sounding percussive volce of quite stunning tonal accuracy, though strangely it's difficult to think up a traditional acoustic equivalent for It: the nearest I managed in my notes was 'cross between a glockenspiel and a woodblock'. It's certainly rather unexpected to find a preset voice of such beauty and originality on what is otherwise a fairly conventional instrument; I only wish Slel had developed this particular setting a little further by providing us with a couple of tonal and/or octave variations on it in place of the synthetic de-tuned presets mentioned above. Still, you can't have your cake and eat it.

There is in fact an eleventh preset voice in the form of a separate bass section which covers the lowest two octaves, and whose volume can be controlled individually by means of a rotary pot located on the front panel. This is actually guite close to the lower end of an acoustic upright, but the unfortunate aspect of this is that the sound doesn't combine particularly harmoniously with any of the other preset sounds, unless you're playing a gentle, slow-moving piece. Pity.

It's possible to combine two of the preset voices together by holding down the button of the tone first selected and simultaneously switching in a second. Surprisingly, this can be very effective indeed: combinations that work particularly well are one and four, two and five, five and six, and six and ten. It should be mentioned that while most of the voices on the PX benefit from judicuous use of the sustain pedal when used singly, the same cannot be said for the combinations outlined above, as things do tend to get a bit confused or, worse, distorted, particularly at the keyboard's lower end.

The Siel's rear panbel includes provision for headphone monitoring as well as stereo connection to outside amplification, and the foot-pedal socket. All of these are standard



quarter-inch jacks, which is good to see.

#### Conclusion


Summing-up on the PX is a little difficult, bearing in mind its fairly hefty price-tag. With all sorts of cheaper competition from the new wave of fully polyphonic, MIDI-equipped, programmable synthesisers, it seems unlikely that many general purpose keyboardists will find the PX's expense warranted. On the other hand, committed electric piano enthusiasts (or alternatively, pianists who want a fairly

painless introduction to the world of electronic instruments) will find the Slel a godsend, since in addition to its fine sound capabilities, it's reasonably compact and light to carry, would seem to be equally suited to both studio and live applications, and is extremely wellconstructed. **Dan Goldstein** 

F&MM

The Siel PX Electronic Piano has an RRP of £749 and you can get further information from Siel (UK) Ltd., Suffolk House, Massetts Road, Horley, Surrey, RH6 7DT. Tel: (02934) 76153.







## **DON AIREY** wizard of oz



The studio band: Jake E. Lee, Bob Daisley, Ozzy Osbourne, Tommy Aldridge, Don Airey.

"Ozzy really isn't the madman that everyone thinks of him – basically its a product of the publicity machine. We lead a very nice life on the road really, we live on the bus and we tour at night, leaving just after the gig and getting to the next place the next day. That means that if you have a day off then you can spend it in a town – rather than belting along the freeways.

It all gets made so much easier when you have a good pro road crew – this time, in addition to the PA crew the lighting crew, the stage crew there's about twenty people, plus the band and assorted people too. But then, there's a lot to do – like the stage set itself which is incredible, its like a huge cathedral organ that goes up and down... we would have liked to have used that in the U.K. but the venues here are just too small.

I have two keyboard sets, one is over here, and one is always in the States. There's a CS80 which is the basic keyboard, a MiniMoog, the Roland Vocoder Plus, Yamaha CF70, Oberheim 0BXa, and a MemoryMoog. To them I'm adding a DX7, another MemoryMoog (because I use it so much), and the Wave 2.2 and the Waveterm. Other keyboards I've used recently are the Poly 6 which is quite amazing, a Korg Organ, and the Pearl electronic keyboard which is not widely known here, but is quite popular in Japan. You can get a Fender Rhodes sound, or even a Wurlitzer sound from it. Its a strange keyboard really, it's touch sensitive but I use it a lot, especially when I'm doing a jazz gig. I play around the local pubs a bit when I'm 'off the road' and that's the keyboard that I usually take.

Most of the keyboards that I've got I've had for a long time - I've had the CS80 for five years now. In fact, the one I've got now is a new one - the last one got dropped and I had to rush out and get another while it was away. The thing is - they really are very heavy, they weigh around 200 pounds and no one in their right minds would buy one now - but I think they are tremendous. They really stand up extremely well to some rough handling on the tours. The only real accident was that time it was dropped. It was on the Ozzy tour two years ago and I was up on the battlements of this castle, and they hoisted all the gear up. Inevitably half way up the sling slipped - and down it went. To cap it, a young gentleman from Milwaulkee claimed he knew all about them and he'd fix it - and he blew it to pieces! I came in and he's standing in a cloud of smoke...I wept.

But breakdowns, thankfully, have been quite rare – but when they do go, they all go at once. The last Ozzy gig we did, in France, three bits went down simultaneously, the MemoryMoog, the OBXa and the echo machine – and it just so happens to be in the middle of the solo keyboard section! I did a lot of praying...I just switched the CS80 over to the Church Organ sound in time and managed to scrape through.

The organ sound that is on *Bark At The Moon* was done on the MemoryMoog – and I actually helped them to get the sound on the prototype. Val Publasinski played it to me, and I nearly fell over – its a fantastic sound. Val actually told me that he went along to his sisters wedding, and just took that along!

Undeniably, there are real problems with being a keyboard player in a heavy metal band, and not least the guitar. First off, the guitar is very loud, but also the guitar is an amazing instrument, it is very expressive and you just have to listen to it. But what works for me is trading ideas with a quitarist. Almost any keyboard can sound great on its own - especially in the studio, you put a bit of Lexicon on them, down into stereo and wham! It's wonderful. As soon as the guitar comes in it vanishes. So you have to hone your sound very much so that you have something that can compete with the guitar and also to get right behind it. I try to get a blend with the guitar so that we can support each other. Over the years I've obviously worked with a lot of guitarists, and there have been varying levels of success, but between Gary Moore and myself there is a sort of bond. We've worked on a lot of things together which sort of came to a level on Variations - what a long time ago that was!

I listen to all sorts of music, but obviously there's an interest in the heavier end of things. I do listen to other rock keyboard players – I have to know what they're up to! Eddie Jobson is a very good friend of mine (we used to live next door to each other in Finchley) and it wasn't so much exchanging ideas, more a sort of "beat this then...!"

Eddie has always impressed me as a

E&MM FEBRUARY 1984

player... we kind of 'discovered' the CS80 together at a trade fair and we both jumped on it. Its still his main keyboard, I think on Zinc it was just about the only keyboard that he used, with a bit of MemoryMoog thrown in. Quite amazing.

The CS80 was the instrument for me up to about six months ago. But with all the new sounds that you hear – especially in England – it seems the new bands really have taken the new digital keyboards and made a start for the future. The sounds are quite new, and I really feel that digital is going to be very important over the coming years.

It's really the clarity as much as anything that appeals. You can really hear the difference folks! I've just ordered a DX7 and that's waiting for me over in the States. I played one in Rod Argent's not long ago, and I'm itching to get.my fingers on one again.

#### **Music Lessons**

I started playing when I was about three, my Dad was a piano player and he set out to teach me all that he knew, which lasted until I was about seven when he said "Right, that's it! Music teacher time!" I went up through the usual grades, and when I was 13 or so I started playing in local bands. I was always very keen on jazz and I started there at school in Sunderland with little groups.

I also played the church organ - which could explain the various bits of organ playing I throw in now!

I did go to University, but I spent more time playing than studying there... I was doing English as well as music, but that got a bit neglected. Again I was playing with the jazz thing, and through University I got involved with the revues they put on. Eventually we took a show up to the Edinburgh Fringe Festival. While we were there we were spotted by a London Weekend Television producer, who bought the show and all the songs, so I got involved with TV. At 19 I was working on the Roy Hudd TV show, which was around '69 or so. After that I went to the Royal College of Music in Manchester for a year to do a piano course - I really couldn't believe that I got in there. I had an incredible teacher there called Richard Backs, to whom I will be forever gratful. But I got bored with being a student, so I went out again into the big wide world with a band that I formed while I was at college and we got work on the P&O Liners going round the world.

It was marvellous, a great job really. They had some superb acts on those ships and I learned a lot about shows and playing live from that. It was an idyllic existence – on twenty quid a week!

#### Hammer

I carried on travelling for a bit after I left P&O, to South Africa and the Far East, and then back to England where I joined Cozy Powell's Hammer. Meeting Cozy was one of the great days of my life – I'd never seen a drummer play like that ever. Not just a kick up the backside but a kick up the whole system. I auditioned, and I was setting up and he was putting on these great big boxing boots and got hold of these great big sticks and started beating hell out of the kit. I suppose that gave me the training to play over something that was very loudindeed... if you can play over Cozy you can play over anything.

We toured with Hammer for a while, and then I met Jon Hiseman and Gary Moore and we formed *Colloseum II* in the wake of the Mahavishnu thing. I still get people coming

The stage band: Carmine Appice, Jake E. Lee, Ozzy, Bob Daisley, Don Airey.

up for me to sign the old albums from that time, and it never fails to bring back memories – I really felt that was a great band. One of my dreams is for us to do another album. Jon is working now with Rod Argent in a band, plus of course he has his studio and the record label – ever the entrepreneur, but then drummers are, I've never worked with a poor drummer...

#### Rainbow

After Gary left Colloseum II we carried on a bit with my brother Keith, but I fancied something a bit heavier. Then Cozy rang up and invited me to work with Richie, and I was a bit doubtful, but we got on great - for the first year, or at least that first album we did, Down to Earth. That was basically me Cozy and Richie. Then Roger Glover came in, initially as the producer and then subsequently at the bass player and we eventually found Graham Bonnett after about six weeks of recording, and the band was born. It was a truly English sound, very heavy and melodic and beautiful. Donnington festival was the next triumph for that band, and then inexplicably Richie let Graham and Cozy leave and he brought in American musicians which was fine and great, but he tried to go for a sort of Foreigner sound much more commercial, which I felt was a mistake. We had four hit singles altogether, two from each album, including All Night Long that brought us in new audience altogether, but after that, the stage shows became, well, mistimed I think is the best term, and I handed in my notice and left at the end of tour - which didn't go down well

I never really expected us to have a hit with the new Ozzy material, not because it isn't good, but just that its not the sort of thing you hear on Radio 1. It came as a shock to everyone, but we had a few inklings that it was going to be big. We did a signing session in a record shop, and the manager of the shop came over and said "You've just sold 400 singles...you've got a hit." I think my knees went....

I've been associated with Ozzy for about two years now, and we've put the two albums up together. Also, though I don't think a lot of people know, I worked on a *Black Sabbath* LP, Never Say Die, but I think I only get a credit on the English version and not the American one.

#### Studio

Bark At The Moon (the album) was actually mixed twice. The first was quite professional and everything, Max Norman did that one, but he'd been working non stop for six weeks on it, and I think his ears had gone. So they took it to a guy in New York called Milo Bodjovani and he did if in three days, zap zap zap. Which is why the whole thing sounds so fresh and sparkling. There are rough edges in there, but you can hear everything on there. I think a lot of that was Max, and the studios that we used, Ridge Farm. I like high tech sort of studios, but Ridge Farm is so nice to work there. We started on August 1st, and six weeks later the whole thing was finished.

I suppose we could have done it even quicker than that, but Jake took a lot of time getting the guitar sounds just right – and they are – which for his first album was marvellous. We literally watched him grow as a musician as we recorded it. I think he was very scared of being himself when we first started, he followed the stereotype of how he should behave in a studio, and it took a time for him to settle down and be Jake.

The writing stages before we even started at Ridge Farm took about six weeks really. On and off, we sat around and banged away with Ozzy singing things off the top of his head as a start. Then we sifted through all that and Ozzy began to form specific Ideas. Some of them came up very quickly, like So Tired took about four minutes! Ozzy came in and went "Oh Oh I've got it, quick!" and there it was. It's a strange sound that one, and an odd track out in some ways. The piano sound there was done on the Yamaha. At Ridge Farm they had this beautiful old Steinway - it's the one that I used on Revelation Mother Earth on the Blizzard of Oz album but we couldn't get the sound this time, and I wasn't happy. Recording can be agony for me, I worry for a long time over what I've done and could I have done it better

So Tired took just two takes, and Max said "Well, its not so bad, do you want to listen to it?" which from Max is rare praise, so I left it as It was.

Almost all the keyboard material for the album was recorded in a couple of days. That's a way that I like working because I like to have a bit of pressure. If I get left to think about things I start to worry, and if I start to worry I start tampering with it and it takes forever.

If you work quickly, conversely, you came up with more 'off the wall' stuff – like the growling sound we got on *Bark At The Moon* which was the CS80. It must be the best sound that I've ever got out of the CS80 and I've lost it! It's in there somewhere, so I'd better get looking.

#### Strings

The string sound on the album were thickened up using the OBXa, and the 'real' ones were recorded by Lou Clark. I really feel that there is no way that you can get a really



good realistic string sound from a synth though. Which brings me to the fact that I am starting to feel the constraint of electric keyboards because it is, per se, a mono signal, there in the air, and there's not a lot that you do with It. This is especially on strings but also applies to piano sounds. There's a certain feeling in a piano sound or with the Royal Philharmonic that you just can't get via a keyboard.

I have worked with the Fairlight and the Emulator. But I find the Fairlight very cumbersome, and the Emulator is just like a digital Mellotron – and I don't really like Mellotrons, though I did find that I used them for a while. They even used to have them up in the working mens clubs up north.

#### **Stage Sounds**

Playing live with a band like this can be a real headache - literally. Jake is very loud Indeed, and Bob is earthshaking, and then you have Carmine Applce there between them, so I started using the Yamaha Tone Cabinets. The new ones, which are loud enough, are great - but the only problem is their lack of bass. They allow me to have a reasonable idea of what I am playing at the time, which can be a big problem. That guitar...Jake really does give that guitar a damn good seeing to, which causes problems in itself. There are sounds that you get from the guitar specifically when you play it that loud and I think Jake has found all of them, and some great new sounds, but the sheer action of plaving so physically makes the tuning a bit volatile. With the bass and the keyboards playing against Jake, the bass can get away with it. but if I find that I'm out of tune there's not really very much I can do except to take it back a bit. But, when it works, it really does work and the sound is so full and powerful.

#### The System

I've recently started to mix my own keyboards on stage. I suppose it gives me a little bit more freedom at that stage. All the keyboards go through Moog Synamps, and I use the Roland RS501 that's the Chorus/Echo one, the CS80 goes through that, with the chorus on and just a little bit of reverb. The CS80 signal then goes through its own Synamp, but the others are fed through the Lexicon PCM41, which is one of the early ones - the best really - they give such a superb sound. It's a bit like the old Echoplex I suppose but without any of the problems. After that the whole lot are fed through the Dimension D so the guy on the mixer gets a stereo mix of all the keyboards. He also takes his own signal from the piano and the Vocoder separetely. He treats the Vocoder sound out at the mixer desk with a Lexicon digital reverb and harmonises it which forms the 'monks' sound at the beginning of Forever. I have to do that on my own on stage, along with the special effects. I'll give you an idea of what I do on stage: we have a haunted house backdrop which they flash lightning effects across while I'm making thunder and 'Vincent Price' noises which are done through a program run on the MemoryMoog. (One of those sounds is a reverse gong sound. I was experimenting and managed to find this incredible gong like sound, it even made Carmine go "What the hell was that!" But I switched it into another patch and put it into reverse. That's one of the lovely things about the MemoryMood - but it is the Last Of The Great Analogues. It was such a natural step from the MiniMoog and all that I learned there. The key to the whole thing is the third oscillator sweep modulation). But back to the stage show... I switch over from the Moog on a big filter delay which

takes me over of the CS80 for the bell sounds - and I'm not telling anyone how I get that sound - I've been offered money for it! So, I'm doing the bell with one hand, and the bass note on the MiniMood with the other hand, and singing, and dancing. ought to get Lionel Blair in to choreograph it...Just after the monks bit is the church organ and again, I'm running around to get to that one in time. Getting all that sort of thing right took a fair proportion of the rehearsals. You have to get that movement right, and have everything placed just where you need it, then you have to work out all the settings, and what's to come in where and when. After all that, you have to ask yourself - 'What will I do if it goes wrong?' There is no way you can say 'Oh it broke' or whatever, you have to develop the alternatives to everything so that you can patch up if you get problems.

#### Ozzy

When I first worked with Ozzy, I was still working with Rainbow, and kind of crept off down there. They had had problems getting a keyboard player in, and I went down there for a day to see if I would help. It went like clockwork, and I was very impressed with the way that Ozzy worked. That first Ozzy band with Randy Rhodes and Tommy Aldridge, I feel that was the best band that I have ever worked with, and that Blizzard of Oz LP bears me out I think. It has a sort of overall sound to It that is hard to get, but when you get there, well you know you've arrived.

There are always stories of what Ozzy gets up to on the road, and a lot of them are a bit short of the mark...but there are fun things that go on. There are times when you daren't go to sleep. They got one guy drunk, and dyed his hair bright red. I had a lucky escape – I got sozzled in Hamburg (not like me at all – honest) and we got arrested for something or other, and, to cut a long story short, I woke up in my room in the morning thinking "Oh no, Ozzy was in here last night...what's he done!" But I got away with it. Eyebrows intact.

#### Solo Album

When I'm not on the road, I play a bit with my brother, who Is the guitarist with Mari Wilson, just a few jazz rock things, and I'm planning to do a solo album after we come back from the States. It's going to be a 'heavy' type thing, but with heavy keyboards. The art of heavy rock keyboards has been a bit thin on the ground really, not a lot going on there, and I'd like to try and get some of the ideas that have been building up for years down onto tape. I'd like to use the MiniMoog more, there are lots of sounds there that are applicable — like a good guitar sound that might come in useful somewhere...

I haven't got a studio as such at home, just a music room that seems to be full of old keyboards — elephants graveyard. I've never felt the need for a studio there, in fact I've been using the Sony Walkman professional model lately — just to get some of the sounds down, and some of the melodies recorded. I like the Idea of being in a band and *going* to the studio to make an album — I just can't imagine doing one at home, it would be so boring.

I think that I might actually buy one of the Sony digital PCM series for working at home though. With the digital sequencer on the PPGI think that might be a nice match. I can record then on the keyboard and just run it off onto the digital recorded. That must be that way the things are going to go. But ideas like that — the technology — have to be set up against the natural ideas I have. I try hard to keep my piano playing up, playing a lot of Bartok.

One of the problems on the tours is the concentration - and getting the practice in. I take the little CS01 with me which I plug into a rockman so I can leap around the hotel bedroom pretending its me playing all the lead lines and not Jake...Which you can do with those rockman. You can plug them up to the PA, but I tend to steer clear of effects - they are just one more thing to go wrong. Plus there is the fact that no one would hear them really, all they will hear is the keyboard. It is a discipline - I can't hide behind the effects as such, so the keyboards have to do the work. I suppose that's why I find a keyboard that I like and hang on to it, learning what it can do from top to bottom. I also find that the keyboards themselves have a certain quality or character to their sounds. If you like, every CS01 sound is the same - in that quality at least. With the MiniMoog sounds, they thought that they had managed to reproduce that sound on the MemoryMoog. They said that they'd taken all the sounds down from the MiniMoog and that they had truly reproduced them on the Memory.

Well, I went to do some work with Gary Moore, and left the MiniMoog at home. We were doing all the dual lead sounds, and he kept glving me this funny look. Eventually he sald "Don, it isn't happening you know..." so we brought the Mini back, and we were back in business because we knew the *character* of the sound that we wanted – a type that just wasn't available on the Memory at all.

I wonder if the makers actually invisage what the musicians are going to find out on their keyboards and whether they have an idea of the capabilities. Like the MiniMoog and Jan Hammer – who for me is the Guv'nor – and some of the incredible things he's done, like the theme for *The Tube* which is absolutely superb. It's from the Jeff Beck album There And Back.

I just wish he'd sort of come out and do some more. But then I think he's obsessed with being a guitar-type - with his keyboards chained round his neck...You can never be the big guitar hero type on keyboards. I've given up even trying - I've got my little space in the corner of the stage, even if it does look like a music shop. I don't think that the keyboards are in the right place at the moment, (I'm off the stage right sort of pushing onto the stage) but before, I had the keyboards up beside the drums on the podlum at the back behind the bass. That didn't interfere with the visual style of the band - and I got to see what was going on down there. In fact I have tried going out to the front, when I was on tour in Japan with Gary, with the Yamaha CS01. But when I got out there with this thing round my neck felt like an icecream salesman.

I'd never picked up an electric guitar until recently, when I was working with Gary and had a go on his Les Paul. I thought it was about time that I actually had a go. Well, I tried, but I just can't work out how on earth they do what they do. It's like how a violinist gets to develop a sound. The system for keyboards – and especially synths, is no less personal, but there's something physical about playing the guitar that is more intense than the keyboard. Hard to explain, but even harder to play the damn thing.

About the only intensity that you can feel in my situation is on the grand piano. That has a real edge to it in terms of the way that you play simply through the physical way that the instrument makes its sound. The factors are you, rather than an envelope or a filter or anything, it's your fingers, out there on their own."

54

#### SUPERKITS! FOR BETTER MUSIC & EFFECTS

Sets include PCBS, Electronic Parts, Instructions, Boxes, Wire, Solder. Batteries not included, but most will run from 9V to 15V DC supplies. Fuller details in list.

CHORUS UNIT: A solo voice or instrument sounds like morel COMPRESSOR: Limits & levels maximum signal strength	KIT133	£31.40 £10.86	
COMPUTER RHYTHM GEN: 9 drums for digital control. COMPUTER SYNTHI NTERFACE: Sequencing & composing aid. DRUM SIRENS: Triggered variable siren effects. ECHO UNIT: With doube tracking. FREQUENCY CHANGER & WAVEFORM MODIFIER - Tunable. FLANGER: Fascinating effects plus phasing. FUZ2: smooth distortion whist keeping natural attack & decay. GUITAR EFFECTS: Multiple variable filter quality. GUITAR SUSTAIN: Extends effective note duration. GUITAR SUSTAIN: Extends effective note duration. GUITAR SUSTAIN: Extends effective note duration. GUITAR SUSTAIN: Extends effective note duration. MULTIPROCESSOR: Fing, Rvb, Faze, Fuz, Wah, Trem, Vib. MICROPHONE With audio & visual beat & down beat. MULTIPROCESSOR: Fing, Rvb, Faze, Fuz, Wah, Trem, Vib. MICROPHONE PRE-AMP: with base & trebie switching. NOISE LIMITER: reduces tape & system hiss PHASER: with automatic & manual depth & rate controls REVERB: Mono/stereo. variable depth & rate controls.	KIT144 KIT145 KIT164	£30.64 £17.44 £19.30 £34.60 £34.60 £34.60 £34.60 £34.60 £34.60 £34.60 £34.60 £19.73 £15.04 £19.73 £10.04 £32.87 £22.69 £13.81 £57.14 £9.97 £18.40 £25.54	
RHYTHM GENERATOR: 15 switchable rhythms		£35.64	
RING MODULATOR: with integral oscillator control		£15.76	
ROBOVOX: versatile robot type voice modifier	KIT165		
ROGER 2-GONG: 2 gongs sounded at end of transmission		£11.38	
SPEECH PROCESSOR: for clearer transmission	KIT110	£9.68	
STORM EFFECTS: Automatic & manual, wind, rain, surf		£15.86	
TOM-TOM SYNTH: Triggered variable tone drum effects		£15.05	
TREMELO: deep tremelo with depth & rate control	KIT136	£9.71	
VOCODAVOX: modular vocader	KIT152	£64.31	
VOICE-OP-SWITCH: with variable sensitivity & delay		£13.41 £17.26	
WAH-WAH: with auto-trigger manual & oscillator control	KIT140	117.20	


MANY OTHER GREAT KITS IN CATALOGUE such as Autowah, bass boost, call sign, comparator, frequency generator, Funky-wobulol, hamonola, hum-cut, mixers, sequencer, synthesiser interface, treble boost, tone control, vibrato, voice filter, voice operated fader, Wheelby-jeebyl, wobble-wah. Plus digital synthesiser, junior synthesiser, envelope shapers, D-A converter, multiwaveform VCO, Keyboards, contacts, etc. – Send S.A.E. for comprehensive catalogue (overseas send £1).

YES - WE ALSO HAVE A KIT MAINTENANCE & REPAIR SERVICE!

Add £1 P&P & 15% VAT to all orders. (Overseas post details stated in cat). Payment CWO, Chg, PO, Access, Barclay, or pre-arranged collection. Despatch usually 10-14 days. Details correct at press, E&OE.

PHONOSONICS, DEPT. MM24 8 Finucane Drive, Orpington, Kent, BR5 4ED. Tel: Orpington (STD 0689) 37821. Mon-Fri 10-7. Callers by appointment.

#### **BAND/THEATRE LIGHTING**



As the UK's fastest growing supplier, we are pleased to announce the advanced power pack series of stage lighting controllers, featuring the lates in electronic control technology.

Coupled with a range of desks for theatre and band applications, and the D.I.Y. module series we boast the most competitive prices arround.

It's now pointless to hire, so whether its 6K or 600K, let us quote for your particular needs.

#### MJL Systems Ltd (Sales Manager) 01-689 4138 Mon-Fri 9-5

45 Wortley Rd W. Croydon Surrey, U.K. CR0 3EB

10 MOSLEY STREET NEWCASTLE UPON TYNE NE1 1DE Tel: 0632 (324175)

ROCK CIT

The **BIG** one in **KEYBOARDS** – please telephone NOW for details of our FABULOUS NEW YEAR SALE

YAMAHA: FULL RANGE INCL PF & DX KEYBOAR Juno 6's, at £54 £219, and extra Jupiter keyboa


 INCL PF & CASIO EVERYTHING FROM A
 DX KEYBOARDS
 Juno 6's, at £549, Juno 60's - £799. SH101's at £219, and extra special deals on JX3P's, MC202's and Jupiter keyboards.

NOW IN STOCK THE OSCAR SYNTH RING FOR DETAILS OF THIS GREAT BRITISH SYNTH

AND KORG - MOOG - SEQUENTIAL CIRCUITS - MPC - ALL IN STOCK

IF YOU WANT THE BEST DEAL YOU'RE EVER LIKELY TO GET ON A KEYBOARD OR RELATED EFFECT, TEL: 0632 (324175) NOW!





1 22 digitally recorded drum sounds – Toms 1, 2, 3 & 4, Bass 1, 2 & 3, Hi-hat closed, accent & open, Snare 1, 2 & 3, Cymbal Ride 1, Ride 2 & Crash, Cabasa 1 & 2, Clap, Agogo 1 & 2, Rim-shot.

5

- 2 RAM-pack cartridge stores 48 patterns and 3 complete tracks. Extra RAM-packs available as an option for additional storage.
- 3 RAM-pack cartridge supplied with DPM-48 is part programmed with specimen patterns and one complete track.
- 4 Real Time and Single Step programming.

8

- 5 Mono and stereo outputs, stereo headphone jack.
- 6 Built-in metronome. Individual outputs for each voice group. Built-in 8 channel mixer.
- 7 DIN synchro in. DIN synchro out.
- 8 Trigger input.
- 9 Full memory protected RAM-pack with switch to prevent accidental erasure.
- 10 Foot switch jack for run/stop.
- 11 Foot switch jack for repeat (rhythm breaks, etc.)
- 12 Main and fine tuning tempo controls.
- 13 Mix out volume control.
- 14 Computer keyboard and digital display.

#### CHECK THE FEATURES – CHECK THE PRICE s.r.p. **£699.00** including vat

Manufactured in Japan by Nihon Hammond Limited

#### For further information and name of your nearest stockist phone (0908) 321414

Hammond Organ (UK) Limited, 42 Blundells Road, Bradville, Milton Keynes, MK13 7HF.

### Modular Synthesis Brass Sounds

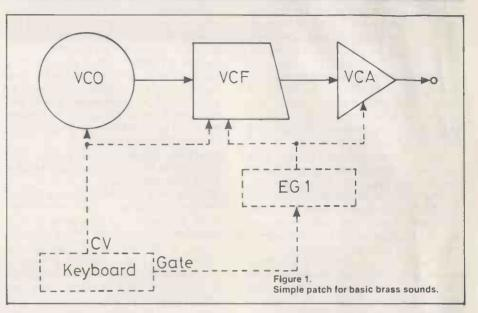
he topic of this month's column is brass sounds - and how to create themusing a modular synthesiser.

Let's first have a look at how brass instruments achieve their characteristic sound. When a note is played on any brass instrument the fundamental is the first element of the sound that we hear. This is quickly followed by a fast. progressive build up of both odd and even harmonics and it is this harmonic movement that gives the characteristics 'wah' effect that is at the front end of every brass sound in one way or another. Accompanying this effect, however, are all the various 'human' elements such as overblowing, inaccurate tongueing, etc., which give rise to all the blurts, squeaks and other bits of dirt that characterise brass sounds. Setting up the 'wah' effect is fairly straightforward but the other elements require a bit more thought and hardware

As with string sounds which we have already looked at, there are a few ways in which you can produce brass sounds which are covered separately below.

#### Method 1

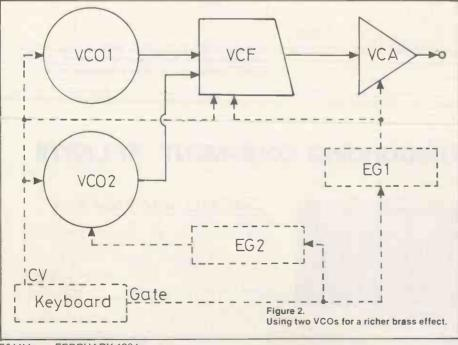
The simplest way to produce a brass sound is to use the sawtooth output from one of the VCOs and to set cutoff frequency and resonance to minimum with maximum sweep from the EG. The attack should be set to about 500ms so that the filter sweep will give the 'wah' effect required. The decay and release should also be set to about 500ms with the sustain set at approximately 80%. Adjustments can be made to 'fine tune' the sound to your exact requirements but these settings should give a pretty good brass sound. To improve further



the harmonic movement you could try mixing in a pulse wave whose width is being swept by the EG. This will add a touch more 'bite' to trumpet sounds in particular.

#### Method 2

As with strings, it's possible to use two VCOs to create a richer sound. In this instance, however, we are going to use an EG to sweep the pitch of the second VCO in order to try and create the 'blurtiness' of brass instruments. A patch for this is given in Figure 2. The VCF and EG controls are set pretty much the same as in Method 1 but as you can see, another EG is routed to VCO 2. By tuning VCO 2 an octave lower



than VCO 1 and then adjusting the modulation level of the EG (whose ADSR controls are set practically the same as EG 1) so that VCO 2 rises an octave to match the pitch of VCO 1 you will hear the effect I am trying to describe. Adjustment of the ADSR controls of EG 2 will yield some interesting and varied brass effects which can be used for a wide variety of purposes. If you find the sweep of an octave too much, try tuning VCO 2, say, a fifth below VCO 1 and adjusting the EG modulation amount so that VCO 2 is in tune with VCO 1

Points to watch in this method are not to set the decay and release times too long (ie. more than about 500ms), otherwise the effect will be that of pitch bending instead of the 'squeak' you are trying to obtain. Also, don't detune the VCOs against each other but get them as close to unison during the sustained portion of the note.

#### Method 3

This method utilises even more hardware than the previous two, but is capable of providing a very realistic range of brass sounds indeed. I suggest that to begin with you use the simpler techniques of Method 1 but to this you can add a touch of distortion into the filter to introduce the overblowing characteristics of brass. Patch up as in Figure 3 so that the sinewave output of a VCO or the output of an oscillating VCF is fed into another CV input of the VCF via the EG/VCA combination. The frequency of the sinewave should be about 100 Hz (although there's plenty of room for experiment if you're looking for different effects) and the EG 2 should be set to give a very

short envelope with absolutely no sustain. Again, experimentation with the ADSR controls will give various effects. This will give a short burst of modulation at the front end of the note which produces the 'farting' effect present on many brass instruments. With careful adjustment of the modulation level the effect can vary from subtle to harsh, though some messing around will probably be needed to get the exact effect you want. By routing the EC 2/VCA 2 via a footpedal you can introduce the effect as and when you want. Using a single triggering system might also help here as you could vary the effect with your playing technique; playing staccato will give the 'blurt' on every note while playing legato will cancel the effect, and it will only be heard when you release the keyboard and play a new note.

These three methods should give you fairly good, all-purpose brass sounds. You might like to use two EGs on the VCF (as discussed in E&MM, October '83) to create a more complete envelope shape, and this technique can be applied to any of the above methods for even more variation.

Different brass instruments have quite a different tonal characteristics, however, so it's a good idea to look at each one in turn.

**Trumpet:** A very bright, brassy sound. Use Method 2 with a wide filter sweep and as short an attack and decay time as possible. Be careful not to lose the all-important 'wah' effect.

**French Horn:** These are more muted than trumpets so decrease the filter sweep and increase the attack and decay times. Method 3 is probably the best one to use with a soft 'blurt' on the front end of the sound. A soft tremelo on a VCA is also recommended if this is available.

Trombone: Again, use Method 3 but set up a wider filter sweep and a faster attack time. The 'blurt' is harsher on trombones than on horns so increase the modulation level of VCO 3 a bit. Pitch-bend, slow vibrato and portamento (especially fingered portamento) can be used to great effect as well.

Tuba: Quite a raspy one. Play low down in the bass end and use a bright tone but a slowish attack (not too slow, though) because, as with most instruments, the bass end takes longer to 'speak' than the top range. Again, Method3isprobablythebestbutanyof them will do.

Those, then, are the four main types of brass instruments. I would imagine you could try and synthesise other sounds such as Flugelhorns, Cornets and muted effects. These can be obtained by 'tweaking' any of the above.

Phrasing and playing technique is also important in trying to recreate the sounds more accurately and the main points to watch are as follows.

Length of Note: Brass players only have a finite amount of breath and cannot sustain a note indefinitely as you can on a synthesiser, so try and split the musical phrases into smaller sections so that the sound can have a chance to 'take a breath'.

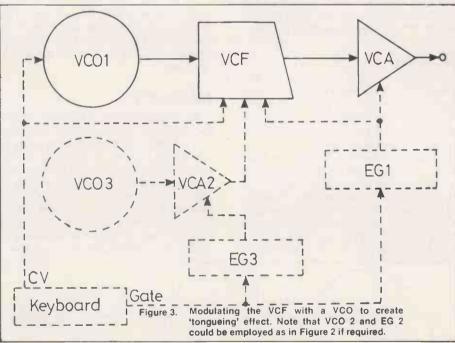
**Intervals:** Wide intervals are also difficult so try not to have too large a jump between notes.

Vibrato: This is almost impossible for all brass instruments except the trombone so avoid it if you want a truly authentic brass sound. I must admit to using it myself as it *can* sound effective, but it won't be totally realistic – tremolo is better. The same applies to pitch-bending but, again, this can sound very effective.

Voicing: Brass sections don't usually play the block chords so beloved of keyboard players so try and space the notes out a little. You'll find they play a lot of 5ths, 6ths and soon but rarely a straight triad. Orchestrating your brass section will give you far more effective results than just playing the block chord and I advise you to listen to 'real' brass sections to hear how they voice their parts. Try not to go overboard in the amount you play either: some brass sections only appear for an occasional 'stab' on an accent. As we discussed with strings last month, try and record each part separately and adjust the tone of each instrument slightly for more variation.

As with any synthesiser sound, effects can play an important part in the final sound but for brass you'd be better off just sticking with reverb (not echo) unless you want a special effect. Chorus and/or flanging might beef up the sound but it can sound too 'electronic'.

That just about concludes this month's workshop. You'll notice that I've not included saxophones. This is because they fall into a category of their own by virtue of being both brass and reed instruments, but we will be taking a look at them soon. Steve Howell E&MM



MULTI RECORDER HOME RECORDING EQUIPMENT AT LAST! STUDIOTRACK T 4 track simultaneous one direction 9.5 cm/sec tape speed AVAILABLE ALSO FROM ARIA DEX-1000 12-bit DIGITAL DELAY STEREO GRAPHIC EQUALIZER/ANALYZER SO-520 10-band STEREO GRAPHIC EQUALIZER EO-522 ADM-140 PROFESSIONAL AUDIO DISCO MIXER AD-05 ANALOG DELAY UNIT Distributed exclusively in the UK & Ireland by: GIGSVILLE LTD., South Drive, Phoenix Way, Heston, Middx. TW5 9ND. England. 4-TRACK CASSETTE RECORDER Tel: 01-897 3792/1225.

#### 10-OUALIT MUSICAL DISCOUNT WAREHOUSE Böhm Digital ~ Drums **KORG POLY 800** 4 Octave Poly Synth. 6 Oscillators + Programmable Memory + Midi + Sequencer The Bohm Digital Drums - 24 Percussive sounds digitally stored for our price £P.O.A. ultimate realism - 180 rhythm Also in stock Poly 61....£ super low price patterns, 180 drum breaks, 36 two bar solos, 36 four bar solos; you can also programme your own 6 **ROLAND JX3P** . . . . . rhythm patterns, or complete sequences up to 500 bars long. 5 Octave Poly Synth, built-in Poly Seq. Midi A sophisticated auto-accompaniinterface. ment section also available. demo record of this amazing A 7" Bohm Digital Drums, available machine will convince you that you ready built, or as a do-it-yourself cannot be without Bohm Digital JUNO-60 kit. The complete studio quality Drums. For your disc, please send cheque or postal order for £1.45 rhythm unit. Send for free illustаń rated brochure payable to Swankit Instruments. PROFFSSIONAL KITS **ROLAND JUNO 60** The most popular 5 Octave Poly Synth with memories. SWANKIT INSTRUMENTS, CHANTRY PARK, **JUNO 6 ALSO IN STOCK** HENFIELD, WEST SUSSEX, BN5 9JE Tel: HENFIELD (0273) 494238 ELECTRONIC MUSIC CIFF **BOSS DE 200** PROGRAMMABLE BACKING TRIO BAND-BOX £P.O.A. THREE PIECE BACKING BAND MC202 Generates the sounds of three instrumentalists to back Soloists & Cabaret Acts Rolands 2 ch. DRUMS + BASS + KEYBOARDS Micro-Composer Over 3,000 chord changes (60 scores) on 132 different chords — extendable to 200 scores. £P.O.A. R.R.P. £469 (extension £119) MASTER RHYTHM **BOSS DR. RHYTHM** PROGRAMMABLE DRUMS 0 Twenty-Four Rhythm program-mable Drum Machine with 12 THE BAND programmable drum machine. ................. instruments. Eight sections are extended to 24/32 measures for Our price £59.50 two bar programming Sequence operation and instrument tone Phone for quote adjust -----R.R.P. £129 NOW! ELECTRONIC PIANOS **TASCAM M244 PORTA STUDIO** SPECIALISTS SINCE 1972 STOP PRESS Clef Pianos adopt Just arrived - ROLAND JSQ 60 the most advanced form of Touch Sen-**Digi-Keyboard Recorder** sitive action which simulates piano Key inertia using a patented electronic VIV

technique PRICES DIRECT 7¼ OCT. SIX OCT £695 £620 STAGE 6 £580 FULLY POLYPHONIC

KITS AVAILABLE £314 nd-Box Master Rhythm £79 137 Microsynth Percussion Synth £89 String Ensemble £ 198.50 Pian



PRICES INCLUDE VAT. UK CARRIAGE & INSURANCE [CARRIAGE EXTRA ON MFD PIANOS]. Please send S.A.E. for our complete lists, or use our telephone Visa ACCESS Service. Competitive quotations can be given for EXPORT orders. We are also looking for more Retail outlets

All instruments may be seen in our show CLEF PRODUCTS (ELECTRONIC) LIMITED (Dept E&MM/2/84) 44a Bramhall Lane South, Bramhall, Stockport, Cheshire SK7 1AH. 061-439 3297



Q.

MARY STREET

LANCASTER

0524 60740

**LA1 1UW** 

WHERE NO PRICE'S SHOWN - USE THE PHONE!

0524, 60740 or 34443



Rockbottom, West Croydon. 01-680 1042 Future Music, Chelmsford. (0245) 352490 Soundwave, Romford. (0708) 25919 Bassmate, London E1. 01-488 3530 Rod Argents, Worcester. (0905) 611774

Distributed in UK exclusively by:

CAPELLE MUSIC INDUSTRIES LTD. 333a London Road, Hadleigh, Essex 0702 559383





#### **Action Replay**

ots of movement on the British front this month. Jolly good show, too. First to kick off is Ricoll Electronics and their 'Action Replay' (Frank Bough, eat your heart out)...

The basic premise of 'Action Replay' is to act as a sound sampling add-on for the 48K Spectrum. In fact, Ricoll have been beavering away in all sorts of directions to further the musicality of the humble Spectrum, and this, their latest offering, should offer the Computer Musician plenty of food for thought. Anyway, specs for this go as follows:

Input sampling rate: up to 32 kHz Sound storage: 32K Storage time: 1 to 8 seconds Overall S/N ratio: - 66 dB Quantisation noise: - 72 dB Distortion: not audible (!) Filter: - 36 dB/octave on input and output Frequency shift: at least +/- 4 octaves Controls: mix and feedback Options: vibrato, glide, and CV input

What Action Replay comprises is a single box of tricks (rather than the three of a competitor's product) that connects to the Spectrum's edge connector. By using companding chips for the DAC and ADC, the unit is capable of rather better quality than is customary with the sort of 8-bit sampling techniques used in the Decillionix DX-1 (reviewed in CM a few issues ago) or the other sound-sampling Spectrum add-on just alluded to. With the hardware come various software routines that allow sound to be recorded, played back in straight or reverse modes, looped around selected points for a glitch-tree sustain, harmonised +/-2 octaves, and echoed from 1 to 8 seconds.

Other software modules are also available, and these include Fourier synthesis and analysis, waveform drawing, and real-time spectrum analysis. It's also claimed that the software will be compatible with Microdrives so as to facilitate fast(er) retrieval of sounds. Another interesting addition that'll be following shortly will be a module that allows voltage control of the sample playback frequency from any 1v/octave synth or sequencer. The only pricing detail we have at present is a tentative 'about £99' for the Action Replay hardware and standard software. For more info, contact Eric Bulmer at Ricoll Electronics Ltd., 48 Southport Road, Ormskirk, Lancs. L39 1QR (tel: 0695-79101/4).

#### **Clef Computer Music System**

Back in October's 'Rumblings', I mentioned that there were a couple of Programmable Digital Sound Generator add-ons of near-neighbour orlgin about to appear on the market. Well, it seems that it's the Clef 32-channel, 32 kHz sampling-rate one that's made it first, and what follows are the provisional details of how, why, and what it's all about.

Basically, the PDSG consists of a fast DAC that's time-multiplexed 32 ways, so that, in effect, one ends up with 32 'logical' oscillators, each being fed their own waveform samples from on-board RAM and ROM (up to 8K in toto), as well as control bytes for setting frequency and amplitude. In comparison, the Mountain Computer MusicSystem hardware used by the alphaSyntauri and Soundchaser systems has only 16 oscillators.

These are fed waveform samples from the host's memory via directmemory access which halves the effective speed of the processor. So, whereas the 6502 in the Apple is forced to run at 500 kHz when the MusicSystem is in operation, the Clef PDSG leaves the 6502A in the BBC Micro running full-speed at 2 MHz, ie. giving four times the computing power, and that, of course, can be used for controlling more parameters in less time.

One of the major complaints levelled at the MusicSystem hardware is the excessive amount of noise coming through when no sound is actually being outputted. To get around this problem with the PDS G, hardware noise suppression has been added so that Inactive oscillators are automatically silenced. A further limitation of the MusIcSystem lies with its inability to respond fast enough to what's going on around it. The problem lies with the rather slow on-board interrupts generated every 8ms. Since these direct the frequency and amplitude updating of the oscillators, it follows that the earliest a keypress can be turned into sound is 8ms later, and that's with everything working optimally. The long and the short of this is that chords are uneven and percussive attacks fall a long way behind what they're actually meant to be.

Clef's PDSG, on the other hand, is capable of responding with anedge rate of just 2ms if that's what's required by a particularly percussive attack. Another significant improvement over the American system is that all 32 oscillators can be assigned to left, right, 62 and centre positions in a stereo field, whilst the MusicSystem is hardware fixed to 8 on the left and 8 on the right.

However, to make all those 32 oscillators earn their keep, they've got to be used In an intelligent fashion, which is where Clef's system really scores over those from Syntauri and Passport Designs. The present software allows 1 to 4 oscillators per note (each with different waveforms, ADSRs, frequency offsets, and velocity-dependence), thereby giving a minimum of eight-note polyphony. But because there's no hardware dictation of oscillator grouping, short-lived oscillators can be dynamically re-allocated as needs require – the same principle that's used in the Synergy, in fact.

It seems that the way the PDSG is initially going to be used (in a commercial sense, anyway) is as the basis of a Computer Music System that revolves around the BBC Micro. No doubt that fact will be greeted with roars of delight from all those BBC Micro owners who've got past believing that SOUND and ENVELOPE statements are the passport to instant nirvana . . . In fact, the 'BBC Micro User' show, held in London at the beginning of December, saw the prototype of Clef's product doing its thing on the Watford Electronics stand under the able digital manipulation of its designer, Alan Boothman. Aside from the hardware that's doing the digital synthesis, the unit that was being earmarked for sale from the end of February will also include a 5-octave keyboard with programmable touch-sensitivity and, as a later option, the luxury of after-touch pressure sensing.

Software is still under development, but what was seen at the London show allowed the setting-up of oscillator parameters, assignment of multiple oscillators to each voice to create interesting timbral changes and/or chorusing and delay effects, programming of touch-sensitivity and keyboard splits, and some fairly basic real-time sequencing.

It would seem that Clef's main aim at the start is to provide an instrument with a good range of imitative sounds that really responds to the performer. In doing so, I suppose the Clef system is going somewhat against the grain of what many micro musicians are after (non-real-time input), but it is following on in the tradition of other eminently playable instruments like the Synergy and Chroma. What has to be remembered is that the Clef system will be selling for a fraction of the price of the above and, most importantly, is designed for interfacing with an extremely popular micro. That must mean that huge amounts of further software – non-real time, educational, you name it – will follow suit. It deserves to do well.

And the price? Well, that hasn't exactly been finalised, but Clef are anticipating 'under £400 for a system', and that's inclusive of software to run it from the BBC Micro, probably the Apple II, and possibly certain other micros. The PDSG itself will in fact be appearing as a project in E&MM in a few issues time, and it's anticipated that it'll sell readymade for around £150, but for more info on the system as a whole, contact Clef Products (Electronics) Ltd. at 44A Bramhall Lane South, Bramhall, Stockport SK7 1AH (tel: 061-439 3297).

#### **ICMC '84**

The International Computer Music Conference is described as 'the premier forum for exchange of the sclentific, technical, and artistic aspects of computer music'. The 10th ICMC is being held in Paris from the 19-23 October 1984 at IRCAM and the Centre George Pompidou. The main topics of the conference include the following (quoting from the conference info sheet):

1 Processing and synthesis hardware, including VLSI design strategies.

2 Synthesis and compositional software, including real-time control.

- 3 Signal-processing, acoustics, and psychoacoustics.
- 4 Computer-assisted composition, research, and instruction.
- 5 Affordable systems based on microprocessors.

6 Aesthetic and theoretical implications of computer-based methodologies on composition and performance.

In addition, there'll be a healthy proportion of concerts, including a performance of Boulez's 'Repons' by the Ensemble Contemporain on the first day of the conference, two live concerts each day, and tape playbacks throughout the conference. Interested parties are invited to submit tapes, papers, and pieces for tape and/or live electronics and instruments. In case you're worried about the limitations of your 'O' level French, you'll be glad to hear that simultaneous translations in both French and English will be provided!

Unfortunately, there's a registration fee involved in attending the conference. If you're not a student, this is 600F (around £50); if you are, it comes down to 300F. On top of that, there's accommodation to be considered (prices start at around 275F per night for a single room in a two-star hotel). For more information and/or a registration form, write to Mrs. Danielle Guichard, Via Voyages/Congress Department, 9 Boulevard Malesherbes, F-75008 Paris, France. By the way, registration forms need to be sent in by the end of March, scores and performance tapes before February 1, and papers and tape pieces by May 1. So now's your chance to chat with the luminaries of the computer music world and see whether IRCAM is really all that it's cut out to be! Here's to a strong British presence at ICMC '84.

(Apologies for the jingoistic spirit that's crept in this month, but that's what comes of writing the column on New Year's Eve!)

FEBRUARY 1984 E&MM



This column offers readers the opportunity of standing on the soapbox and airing their views on micros and music. This month, John Yau, a third-year student at Heriot-Watt University, casts a few aspersions on the musicality of micros and their manufacturers, and talks about the hardware projects that he's developing around the BBC Micro. We've invited him to submit this to Computer Musician as a possible project, so watch this space...

As well as having a personal interest in micro-based music, I am currently developing a BBC Micro music synthesis system for my final year project at Heriot-Watt University. Electronic music and micros are both fastmoving growth areas in the consumer electronics industry In their own rlght, but when you put them together, you've got something which may well 'explode' within the next few years. With respect to the latter, I'm glad that there are mags like *E&MM* which keep us informed of the latest state-of-the-art developments.

I feel that there is a definite place for micros in music synthesis. Without being too specific at the moment, the keyword is 'control'. The present generation of micros are unsuitable for direct synthesis of waveforms because of limitations of speed. The key to the potential music capability of a micro lies with both its programmability and its hardware. The programmability offered by a microcomputer opens up tremendous possibilities for the micro musician, but contrary to what advertising copy says about a particular micro being capable of all the sounds of the orchestra, there's no micro that's adequate as a self-contained music synthesis system. So, hardware external to the computer has to be developed, and this requirement falls hard on the average micro owner.

The average consumer belleves that with a suitable software package, perhaps the cassette with the gloriously glossy inlay on their local WH Smiths' shelf, he or she can relax to a little Bach or Vivaldi. Unfortunately, no matter how manufacturers boast about the number of channels and octaves, the sound chips used in current micros are not well suited to music. They were designed with game sound-effects in mind and lack timbre variation and frequency and E&MM FEBRUARY 1984 amplitude resolution. In addition to that, the sound chip is often sited in a sea of highspeed digital signals which doesn't help the S/N ratio much – unless you want to compose 'The Breakfast Baroque Plus Frying Eggs'...

The BBC Micro has done well in overcoming the limitations of Its sound chip by utilising routines in the Operating System to generate software ADSR envelopes. But with only 16 levels of amplitude available, it's a rather bumpy ride for slow attacks and decays. On top of the unremitting square waves, the 10-blt frequency resolution is the final blow – as frequency increases, the tuning ranges from bad (for the tone deaf) to AARGH!

Despite their inherent limitations, these sound chips still have uses If you're interested in the educational side of things. However, a line has to be drawn between the serious music punters (those who normally play instruments, etc.) and people like little Johnny and Dad, who marvel at the renditlon of 'Greensleeves' buzzing out from their latest purchase. Unfortunately, and perhaps understandably, the micro manufacturers (and most reviewers) don't seem to recongnise this line. As a result, it is difficult for the layman to distinguish between genuine claims and pure sales hype.

#### **BBC Hardware**

As I mentioned earlier, the real value of the micro is its programmability for controlling external hardware. At the moment, hardware add-ons are the inevitable way out for the more serious musician. After all, you don't buy a £400 BBC Micro to listen to some square waves coming out of a thimble-sized speaker. I know the expense of add-ons makes them forbidden territory for many readers, but I'm sure that manufacturers will produce kits or even finished items to ease the financial burden in time.

To illustrate my ideas on this front, let me describe the system I'm working on. The system currently under development comprises the following hardware:

1 A percussion board connected to the user port of the BBC Micro.

2 Four 8253s and an 8255 interfaced to the 1 MHz bus provide 6 voices (2 oscillators per voice). The voices also have a suboctave to give the same sort of sound as in string synths and organs. An arrangement with the 8255 similar to the OMDAC generates the trigger voltages. Dynamics are possible since the volume of a note depends on the size of the trigger voltage. The tones go to an evelope generator and filter board (again, just like organs and string synths). We therefore have a 6-voice string synth interfaced to the BBC Micro, but as the filter voicing is under the micro's control, realtime processing is possible.


3 A single digital voice card, again under complete control of the BBC Micro. The card uses conventional TTL, so the chip count is high (18). The 2K x 8 CMOS RAMs can be addressed by the micro so that waveform tables can be filled. The static waveform then goes to a CEM 3372 (3 VCAs, 1 VCF), which is controlled from the remaining channels of the OMDAC-like configuration. In effect, this gives us a hybrid synthesiser, with all its parameters under micro control. The RAM address lines address two separate 2K RAMs, which go through separate 8-bit DACs, and then to two of the CEM 3372 VCAs. The idea is that with a clever bit of software the CVs for the VCAs can be made to pan during a note in such a way that the timbre will consist of smooth sequencing through 16 waveform tables. On top of that, there's also the possibility of VCF sweeping and so on.

#### Software

Of course, all the above hardware will be useless without software. The software I'm working on at the moment is in the form of an interrupt-driven interpreter, using the two VIAs on the BBC, which takes its code from an MCL sort of file. The main emphasis is on a non-real-time system, but sufficient provision Is made for the (inevitable) possibility of extending it to a real-time system with keyboard.

I chose to utilise non-real-time because I want to have a system which does not have the glaring faults of many commercial products. For instance, the whole idea behind using a micro is its power in control and programmability, yet systems like the Compu-Music, Mountain Computer Music System, and Apple Chroma software do no allow you to program in repeats, macros, del capo, del signe el fine, and so on. The ultimate aim of the software is primarily as an accompaniment score machine, providing bass, chords, arpeggios, and polyphonic sequencing, not to mention the drums. Its other potential use is to play a complete musical score with a distinct improvement over the performance of the standard sound chip.

As you can see, it is a very elaborate system. The hardware costs may be quite high (£200), but this sort of modular project can be broken down. In fact, the drum board could be knocked up for just £10, allowing you and the Beeb access to drum scores that only the most sophisticated drum machines can produce. Alternatively, an analogue synthesist may be more interested in exploring digital synthesis with the digital sound card.



#### One of the studios used by Tonmeister students.

he University of Surrey has achieved some degree of notorlety on account of its extremely adventurous 'Tonmeister' course, a 3-year degree course that turns fledgling musical and technical talent into fully-rounded, musically-literate recording engineers (or, as the German has it, 'Tonmeisters'). So, it's not surprising to find that the Music Department has two wellequipped studios in which students are instructed in the gentle art of persuading magnetic particles to align themselves in more or less musical ways. However, there's also an expanding Electro-Acoustic Music Studio run by Robin Maconle, a lecturer in the Department of Music, and it's this that's our port of call in Studio Scene this month.

Lists of equipment are always of some interest - if only for oggle value - but in the Electro-Acoustic Music Studio's case, it clearly reflects the trends afoot in the outside world:

Digital: 2 Apple IIs, Alf music boards, Mountain Computer MusicSystem, and Soundchaser keyboard with Turbo-Traks 16-track software

Analogue: VCS3, Synthi AKS, random voltage generator, pitch-to-voltage converter, 8-octave filter bank, Coloursound 8-way filter bank, Powertran vocoder.

Ambisonics: Calrec Soundfield microphone and control unit, Audio & Design Ambisonic Transcoder/UHJ encoder, Minim AD-2 Ambisonic decoder.

Recording: Sony SL-F1 VCR/PCM-F1 digital audio processor, Ferrograph Studio 8, Teac A3340, NEAL cassette-recorder.

Armed with this list, plus some knowledge of Robin Maconie's interests (courtesy of his book on Stockhausen and a coauthored article in New Scientist on computer composition), I spent an enjoyable afternoon on the University's campus in Guildford talking about micros and their musical applications in an educational context.

#### An Apple for the Teacher

If a student is studying here, when would he or she get introduced to the Apple-based systems you've got here?

Well, there are formal lessons in the second year for both the music and Tonmeister students, the options being either straight programming using the Alf cards or the Soundchaser, or using the systems as an ald to composition. In their second year, the Tonmeister students go away for their industrial year, but I have them again for a special course in the third year called 'electro-acoustic music', during which they can do projects of an imaginative kind in digital synthesis or whatever. Some of the new lot of students coming back this year will probably gravitate towards electro-acoustics, and especially into the building of some sort of interface for the Apple or a more powerful system.

By 'interface', do you mean an alternative means of entering music?

Yes. The problem at the moment is that there's quite a lot of hack work involved in coming to terms with the equipment. I mean, it seems a pity that you have to fuss around with the Apple keyboard or the game paddles in order to enter notes. Also, there are disadvantages to a piano-type keyboard, in that you start thinking in terms of the piano, and that can be the kiss of death. I'm sure there must be some sort of modified interface between the composer and computer that would enable the positive

virtues of the microprocessor to be utilised by the composer without the disadvantage of having to approach it through an alien sort of technology.

Do you find that students take easily to these Apple systems?

I've found that those who aren't mathematical, but are keen to do composition, can come to terms with something like the Alf's Entry program very quickly. Because of that, it's a good entry for them to the microprocessor world and, thanks to the subroutine facility in the Alf program, they can experiment with reprises and ostinato patterns. In fact, some of them have produced quite spirited Steve Reich-type pleces as a result. The third way we use the Apple is for analysis. I get all the students to take some pieces of classical music - a Bach Invention or Stravinsky's 3 Pieces for String Quartet, for instance which can be written out as a series of subroutines which reprise at different time intervals. The mere act of writing out these pieces, using the Entry software, is a straightforward and practical way of analysing music. Once they've done that, we move on to envelopes, timbre, and so on.

What about programming itself - how many students come onto the course with prior computing knowledge?

Well, more and more are, because we're now acquiring students at first-year level who've been introduced to micros at secondary school. We're talking about a development that's only taken place during the last two or three years, really. One or two students show a great deal of ability and, to be honest, I depend on the students for fresh ideas and their interests to take what I'm doing further.

Could you show me what you've been



## **KORG PUT IT ALL TOGETHER**

#### FEATURING

**ON PIANO: KORG EPS-1** Electronic Piano, 76 note touch sensitive keyboard with 6 piano presets and strings, built in equaliser, chorus, tremolo, and key transpose. ON SYNTHESIZER: KORG TRIDENT MKII 8 voice poly synth plus 8 voice brass section and 8 voice strings section. 32 programmes, tape interface, split keyboard and built in flanger. KORG POLY 61 Synth with 64 programmes, 2 digital oscillators per voice, and tape interface. Hold, chord memory and arpeggiator modes. ON ORGAN: KORG BX3 lightweight 2 manual drawbar organ, built in rotary speaker effect, chorus, vibrato, overdrive, and key click. ON BASS: KORG BPX-3 Bass pedals with separate control unit, 4 tone presets, attack, sustain and EQ, plus mixing facilities. ON DRUMS AND PERCUSSION: KORG KPR77 Programmable Rhythm Unit, 48 rhythm patterns of up to 32 steps each, which build into 6 chains of up to 256 measures each. Includes bass drum, snare drum, cymbal, open and closed hi-hat, high and low tom, hand claps, metronome, tom flams and accents. Tape interface and unique LCD digital display. STRING SECTION: TRIDENT MKII and EPS-1. BRASS SECTION: TRIDENT MKII. ON STAGE MIXING: NEW KORG KMX-8 8 channel stereo mixer. EFFECTS: KORG SDD3000 Programmable Digital Delay, maximum delay time 1023 ms, 9 memories and stereo outputs. ON STAGE MONITORING: NEW KORG MM-25 25 Watts Multi-Monitor for keyboards, guitars and other audio inputs. TUNING: NEW KORG AT12 Automatic Chromatic Tuner, Tunes 7 octaves automatically and gives 5 octaves of audible pitches.

Photographed live at The Venue. Our thanks to Nic Cooper.

Put it all together at your local Korg Key Centre.



#### doing with the Alf card on the Apple?

Well, I'll tell you about the Canon program first of all. This was produced by a student at the request of Colin Gough, our external examiner at Birmingham University, who wanted a program to produce a canon that'd be very easy to use. In fact, it's got a lot of relatively sophisticated bits and pieces, including the ability to program a melody in major and then convert it to minor or pentatonic. A couple of other good things about it are that you hear the melody as it's entered and you get a visual display of the notes when they're playing. Of course, the real limitation of the Alf cards is that they only produce square waves, but I've done some work with them using a technique that Stockhausen used in Kontakte - that of speeding-up melodies to create unusual sounds. For instance, here's Footsteps, which creates the effect of footsteps in gravel.

Very realistic! How did you get that effect?

By frial and error, really. If I slow it down, you'll be able to see that it's actually just a tune, played with a shortish envelope, speeded-up so that the pitches lose their individuality and turn into a different sort of sound. Another effect is *Windsurge*, which produces a surging sort of noise that gradually forces its way upwards. In fact, it was based on harmonic regions, so that it starts with a wobbling around a fundamental, then there's a shift up to the first harmonic, a wobble around the second, and so on. Then, when you speed it up, it turns into a random noise which sounds as If it's being blown through a tube.

I guess it's really like using a shift register to produce various flavours of noise. It's useful to know that square waves can be pushed a bit further!

Yes, and it shows that lively musical sounds can be produced by applied programming techniques despite hardware limitations. Obviously there's a hell of a long way to go, but it gives me a few crumbs of comfort! Of course, we're always interested to swap ideas with other people using this sort of equipment.

#### The Soundchaser

#### When did you get the Soundchaser?

We got the basic system in April, and then the Turbo-Traks software update a few months later. The big advantage of it over the Alf system is that you've got so much more control of timbral quality. For instance, it's difficult to define precise envelopes with the Alf but very easy with the Soundchaser. On top of that, you've got the ability to define the harmonic make-up of a sound very accurately.

What sort of things have you been doing with it?

Apart from its obvious use as a selfcontained synthesis/recording set-up, we've also been using it for experimenting with composing programs. Of course, normally you're restricted to entering notes from the keyboard, but a student of mine, Alan Reekie, has developed a program called 'TMaker' that generates note files from whatever composing rules you feel like putting in the program. So, after the program has generated the file, you can give it to the Soundchaser to play it. For instance, there's one version of the program called 'TBaroque' that produces a three-part composition, with all three parts running at different speeds, and the two upper parts harmonised to the cantus firmus.

What sort of rules have you used to generate the two top parts?

I think what it does is to calculate a

random interval and then harmonise the other parts. Subsequent intervals then get chosen out of a limited range of options – a semitone or tone up or down, as I recall.

So you're not actually going beyond a sort of first order transition rules scheme, where note spinning doesn't take into account what notes came before?

Yes, I think this one is more entrople – you start from certainty and proceed towards uncertainty. This is only one example and the musical results tend to be a little turgid, but I've worked on other programs. For instance, there's one called 'Maverick', which has a much freer sort of melody composition. One of the very provocative things about working in this field is that you learn that you can produce music which is more primitive or more avant-garde simply by stretching or compressing the same rules.

This way, you have a basis for evaluating melody which has nothing to do with culture - It's entirely to do with numbers. The upshot of this is that you start hearing a Bach Invention in terms of parameters that you probably weren't aware of before. Similarly, when you hear Xenakis, you realise that this is in fact very primitive music, though spreading it over five octaves rather than one turns it into something that appears avant-garde. Of course, to be able to demonstrate the continuity between one form of melody and another is a new or a renewed way of approaching music. Renewed because I think that some of the medieval composers were on the ball with this - the renaissance composers, for instance, who one thinks of as not as sophisticated as our equal-temperament stuff. In fact, it has a kind of elegance and precision which we can associate with the architecture of the time.

#### **Sensible Synthesis**

And, of course, elegance and precision is what you need when working with micros.

Yes, but one of the difficulties that has been facing computer music up to now is that its energy seems to be split between developing synthesiser techniques experimenting with timbres and so on and the mathematics of music; getting a computer to analyse a piece of music and reproduce the style. So there's a polarization of effort - some people see this equipment as a means of arriving at orthodox effects in a different sort of way and possibly want to make a million out of it, whilst others are fascinated by the philosophical or mathematical implications of it. It seems to me that trying to do digital synthesis simply on the basis of waveform construction is a grave defect, and the only argument for it is that it's cheap and easy, not that it tells you anything. It seems an illiterate way of going about things. In fact, I'm for going back to the way normal acoustic instruments are built.

But doesn't the modelling of acoustic instruments imply preconceived notions about sound synthesis?

I don't think so. It's been shown that the violin can be built by a person with no more than a plece of knotted string. He can derive all the dimensions of a Cremona violin. These instruments were built by people with ears but with very little literacy. They realised that production of beautiful sounds was the outcome of a series of procedures

- a matter of getting everythIng right, including the grain of the wood, the age of the wood, the strings, the tension, the varnish, and so on - but the separate bits cooperated to produce a total effect that was very satisfyIng and beautiful. I think it should be like that with a machine - the better it's put together, the better the whole.

Yes, I see that, but by starting with the digital equivalent of a vibrating string or whatever, aren't you still really pre-defining the sound in the same way as using a VCO or a noise source in an analogue synthesiser?

Perhaps, but what I would like to see is the computational facility of a computer applied to modifying a data string rather than originating a data string. I simply assume this is more efficient because it doesn't require an exact model to be followed at any one point. So, what I'd like to see is a system that's designed to deal with sound synthesis as an organic procedure, rather than as a perfect sound reproduction system derived from racing through waveform number tables.

I suppose the nearest we're getting to producing your sort of 'organic' instrument with present technology is by means of FM synthesis and non-linear distortion technlques, where very realistic sounds are produced with comparatively little effort. In fact, judging by the new Yamaha breed of machines, it would appear that the ear does seem to be fooled pretty convincingly.

Well, to be honest, I've never been convinced by the examples I've heard of Chowning-type FM synthesis, and it seems to me that the sorts of people who argue that the ear is easily fooled are themselves easily fooled. There's a difference between achieving a manageable compromise with equipment that's obviously a compromise and understanding just how much precision you need to compute a convincing instrumental sound. No computer-synthesised tubular bell sounds like a real tubular bell because the real thing swings this way and that, which adds a whole different dimenslon to it. And instantly you hear that, you know what a real bell sounds like. The funny thing is that the better your illusion of a real sound is, the more boring it is to people because they don't hear any difference. It seems to me that we should be aiming for a radically different approach to the business of synthesising sounds, because the oldfashioned approach is dictated by economic or business concerns, rather than with an idea of coming to grips with the real nature of sound.

#### Ambisonics

Aside from the pros and cons of different methods of digital synthesis, I gather that you're also keen to put sounds in their own spatlal perspective.

Yes, a very clear long-term objective of mine is to include ambient projection of a sound in the organic process I've been describing. So, one should be able to synthesise a sound in a series of stages, starting as a normal instrument does, with the vibration of a reed, string, or air column, modify that by giving it the resonant characteristics of a tube or box, and then split it four ways, assigning each of the four split signals to a separate EQ unit. In that way, you should be able to impose a kind of 3-dimensional radiation characteristic which is at least approximate to the real instrument.

Surely there's more that can be done with just two channels? The Zuccarelli approach, for Instance.

Well, a student of ours went over to Italy to interview Zuccarelli before he came over here, and she was bowled over by it. I must say that the demonstration I heard at the AES exposition in March, from the Italians he left behind – the imitation Zuccarelli, if you like – gave the impression of exaggerated height and depth, but very little



Robin Maconie with the Soundchaser.

front, back, and sideways. Actually, there was a paper in a very recent *AES Journal* which suggested that you can get a very good wrap-around effect with just two channels, but only as far as 270 degrees – you're still left with a quadrant that needs a third speaker. However, until you can produce laser holographic images which are complementary to ambisonic music, I think you're going to have difficulty getting your average consumer to bother with 3-D sound, as It were.

You've been doing some of your own ambisonic experiments, haven't you?

Yes, using those *Kontakte*-like ëffects produced with the Alf cards, we did a montage of effects, re-recorded them in a hall using the nearest equivalent we could make to a Soundfield mic, encoded it into a UHJ 2-channel format, and then played it back over 4 channels in a big hall down at the end of the campus on the occasion of a sort of flower display. There were people walking around this, and the sounds were basically sorts of bird chirpings, water and wind noises, and so on. If you like, it was muzak, but the sounds created an atmosphere that was noticed and appreciated by the audience. This seems to me a fair enough way of using the specialisation of sounds and creating new kinds of audiences. You've got to get them to accept it without complaining, without feeling that they're being asked to do something incredibly difficult. You won't find a more difficult audience than the women in the Flower Association of Surrey!

#### **Future Prospects**


I want to build on the tremendous interest in this technology that now exists within the University and the world at large. I'm working towards producing music which is electro-acoustic, computer-synthesised, or multi-media, but in a way that actively attracts an audience. Apart from the pure music side, there's the development of digital equipment for music production and recording. For instance, we're hoping to obtain a student project - a digital filter that was produced for a higher degree in the engineering department. The chap who designed it seems to have made some important discoveries as regards the processing of audio signals in general. This sort of thing is an area we'd like to encourage. We don't have a research division as yet, but there's tremendous scope for it especially if we can attract support for research scholarships in this field.

You must be in an excellent position to do that, given the on-campus presence of the Tonmeister course.

The Tonmeister course is a marvellous guarantee of sound recording knowledge, good ears, and good musical brains. It seems to me that we've got to look into the education of musicians more on the technical side. If we're going to make any progress, the last thing we want is a studio set-up which is really a kind of hobby room to which eccentric composer types are banished. It's my conviction that music should be central - as it was in medieval times - to the study of the Sciences. I think that music is a way of encoding number information in a way that allows relationships to be perceived in a form that's totally different in terms of rapidity and effectiveness. I believe that the challenge of electronic music, timbre synthesis, and so on, is of such importance that they'll lead to spinoffs just like the space programme.

And perhaps this will extend to primary and secondary school level...

Yes, indeed. But the great advantage of the microprocessor revolution is that music seems to be a part of that attraction, although it's at a very rudimentary level. Children are now able to get playing with electronic music in their own homes. What we need to do is to develop a teaching programme that will relate to what these children discover in a sensible and coherent way. I think we're at a very interesting time, because, after a period of very rapid expansion, there's a levelling-off of technology. I mean, we've got digital recording, which represents a plateau of quality, and similarly ambisonics. So, rather than having to keep up with constantly changing technology, which has been the fate of computer music up until the present time, and electronic music, too, we now have a stage where we can look forward to a period of relative stability. It's like the typewriter reaching a certain level of reliability, and then, over the next twenty years, developing its full importance and range of use. David Ellis CM



#### SIMMONS UK MAIN AGENTS

Al Music	Manchester	061-236-0340	1
Andertons	Guildford	0483-38212	1
Argents	London	01-379-6690	
Argents	Worcester	0905-611774	1
Bootleg	Epsom	03727-24528	
Carlsbro	Mansfield	0623-651633	1
Carlsbro	Sheffield	0742-640000	ł
Carlsbro	Nottingham	0602.704820	
Carlsbro	Leicester	0533-24183	
Drum Cellar	Bristol	0272-741026	
Duck Son & Pinker	Bath	0225-65975	
Furlongs	Sevenoaks	0732-460353	
Future Music	Chelmsford	0245-352490	
Future Music	Portsmouth	0705-820595	
Future Music	Southampton	0703-26798	
J.S.G.	Bingley	0274-568843	
Livewire	Cardiff	0222-496619	
McCormacks	Glasgow	041-332-6644	
Eddie Moor	Bournemouth	0202-35135	
Session Music	Belfast	0232-238502	
Sidestreet	Edinburgh	031-337-1071	
Sounds Plus	Bury St Edmunds	0284-703366	
Southern Music	Brighton	0273-733387	
Stix	Peterborough	0733-52357	

Simmons Electronics Ltd., Abbey Mill, Abbey Mill Lane, St. Albans, Herts. AL3 4HG Tel: 0727 54601/2. Telex: 8952387

## Spotlight on Mainframe

ainframe consists of John Molloy and Murray Munro, a duo with a penchant for applying their imagination in many directions other than the simply musical. Whilst Chris Sievey and Pete Shelley made much media space out of their respective claims of being the first rock artists to put computer programs on vinyl, Mainframe actually got there first with their single, 'Talk to me', which included graphics programs on the 'B' side for Apple II, ZX81, Spectrum, and BBC Micro. They've now released an album, Tenants of the Latticework, which also looks set to achieve some sort of notoriety, on account of the fact that the record includes a competition with a first prize of an 18 carat gold 'M' worth £2,500! Also worth listening out for on the album is the Apple-based digital drum machine that they've had designed for them.

How did Mainframe come about?

JM: I answered an ad in Melody Maker to join a five-piece band that Murray was playing with in London.

MM: While we were recording demos for the band, we decided to do some of our own stuff as well. At the time, we were looking for a deal for the band, but PRT said they preferred the stuff that we'd done – they just thought that the particular material was better. So we thought we'd give it a go, just the two of us. That was about 18 months ago.

JM: As soon as we left the band, we started working on the story-line of our current album and wrote songs around it. And then, almost as soon as we'd started that, we got Involved with a video company, Gothic Audio Visual, in Aldershot. We originally got involved to make a 3-minute pop video, miming to the song, but they then suggested extending it to the whole story, and that's what we did do - a 40-minute video. As we were working on the album, we thought we'd possibly have to get in other musicians to play the thing live, and then we decided at short notice, because there was an opportunity to do a concert last December, of actually trying to do the whole thing with just the two of us. So we left the bass-line and the drum track on tape and performed a version of the album with sections of the video that had already been shot




#### Visuals

MM: From that time on, we decided that we were going to use visuals a lot – any video that we could get our hands on, computer graphics, and slides.

JM: A friend of ours, Colin Holgate, became involved in the project in order to write some graphics for the video, but he also ended up writing some graphics routines for the show. One of the other items of software that we used in our stage show was a graphics language from Vagabondo Software called 'CEEMAC'. It's an interesting bit of software in that the program is capable of filling in with Improvisation if the user makes an error in entering the insertions. The program also looks at the cassette port, so there's a certain amount of syncing of the HIRES graphics screen to an external sound input.

A poor man's answer to programming laser graphics?



JM: That's right, it looks great with blg screens. And there's also a package called 'Maestro', which puts all the graphics scores into one demo that can then be manipulated from the keyboard.

Was the name Mainframe part of a conscious desire to be a computer-based rock band?

JM: Yes, as we got involved in producing the video, having got Colln Involved in computer graphics, it was pretty clear that that was the direction we'd be going in.

MM: When we first started on the video, we were hoping to have a sort of animated Mainframe logo done on the Apple... This was done with Appleworld. We were hoping to fly around it, but after spending a day at it, we realised it wasn't going to work fast enough. In the end, Colin took individual pages of images, and stripped them down with compression techniques to get better animation.

You both have Apples?

JM: Yes, and so have Colin and David Green, the guy who designed our drum machine. In fact, everybody who works with the band has now got a computer of some kind. That wasn't planned; it's just that as people have got more and more involved their interest in coputers has developed. Even Graham, who's our sorter-out of everything, is using a BBC Micro as a word processor.

#### **Apple Drums**

Could you tell us something about the Apple-based digital drum machine?

JM: David came up with the drum machine just as we were about to do the final recording for the album. We then had a last-minute battle getting it into a state where we could use it for recording the album.

Up until that time, we'd used the Moog Liberation for various drum sounds and overdubbed real hi-hats and things. The first time we used the drum machine it didn't have any sequencing, so I had to tap in the sounds. But it still got over the problem of

## the next step

SIMMONS





·U-

The advent of a truly classic instrument is a rare occurrence. The sort of instrument that revolutionises the musician's art and leaves it's mark on the music of an era. The SDS 5, the world's first electronic drum kit, was such an instrument. It's successor would have to embody it's pioneering spirit while taking full advantage of relevant advances in technology. The SDS 7 is a system fully equipped to shoulder such a responsibility.

The rack can house a maximum of twelve modules. Each has two independent sound sources; the analog section which generates the classic 'Simmons sound' and the digital section which is a recording of a real drum, stored in memory.

A variable level of either or both of these

sounds can be routed through a versatile group of filter controls, providing an incredible range from real drums, through the classic "Simmons sound" to outrageous percussive effects. The "programmer pad" enables one hundred different "drum kits" to be compiled giving a total of twelve hundred

"drum kits" to be compiled giving a total of twelve hundred user programmable sounds and a choice of sixteen of these preprogrammed "drum kits" can be recalled by striking the appropriate section of the "selector pad".

The newly designed drum pads feature a specially developed, "softened" playing surface, reaching new heights in

SIMMONS

dynamic control. We started a revolution. Ask your dealer for demonstration of the next step.

#### **Simmons Electronics Limited**

Alban Park, Hatfield Road, St Albans, Herts AL4 0JH Tel: (0727) 36191 (5 lines). Telex: 291326 HEXDRM G

having the neighbours banging on the wall! And more importantly it produced a pretty good drum sound. We're intending to take the drum machine on the road, but not necessarily as a straight drum machine. Because of the sequencing facilities, we can write songs which involve vocal sequencing facilities, we can write songs which involve vocal sequencing of, say, chants, producing Fairlight-type sounds on the Apple. We know that it works and that it will work live.

MM: We've found that using the Teac is a very easy way of reproducing the backing tracks live – but it's also a bit too safe, so instead of using the Apple simply as a drum machine, we might use it as a soundsampling sequencer and trigger vocal and other sounds from pads. We'll certainly be making a lot of use of the Apple soundsampling on the next record we produce. Till now, we've had to struggle away getting our drum sounds manually, but once the drum machine came along, all this changed.

What appeals to you about soundsampling?

JM: It's being able to take a sound you hear every day and actually produce rhythm from it.

We've been doing experiments with merging different sounds together so that a sound takes on a dual identity. Also, with Dave's waveform writer, you can draw a sound into memory and then listen to that, which is a lot of fun. You can actually create a sound which didn't exist before but which sounds acoustic. Well, almost!

MM: Also, the fact that you can repeat vocal sounds indefinitely means taht it's easier to take risks. Normally, you'd have to make somebody do that, or decide to do that yourself. To actually press a button to make it happen is so much easier than going into a studio with a microphone and making weird sounds.

'Stimmung' on an Apple! If someone came to you and said 'I can't afford an Apple, why should I buy one?' what would you say to convince them of its worth?

JM: The slots in the back! It's easier to build things for it, and also there's an awful lot of things available which involve sound in some way or another. Basically, because of those slots, you can do a hell of a lot with it – you're not just limited to a basic Apple, and you don't have to wait for somebody like Clive Sinclair to bring out the next piece of add-on before you have the slots.

We're going to be working on a more complex graphics machine, because the Apple, although it was fairly advanced when it came out, has now dropped way behind. Colin's experimenting with some graphics hardware, and Dave is looking at some other sound ideas. We're really aiming to push ahead, with the use of micros on stage. I certainly don't know of anyone using the Apple on the stage in this way.

It's a shame that they and other micro manufacturers in this country are taking so long to see the value of what they term 'frivolous' computing applications...

JM: Well, it comes down to the fact that, they can make more money selling a package like *Wordstar* on a basic CP/M machine than they can on music machines. That's unfortunate, but it's a fact of life. Still, there are some people doing interesting things. I think more and more bands will be using computers once they realise the potential of things like computer graphics on both live applications and on video.

#### Percussion


A lot of our music uses the mixing in and out of sound effects. And I think that's where we will go, having longer sound effects together with the sampling side of things. That will make that sort of thing a lot easier. But I think we tend to work along the percussion line rather than tonally, using those sorts of techniques for percussion rather than pitch.

MM: I'm interested to see how soundsampling sequences of sounds other than drum sounds can be used in interpreting visual information. Up till now, there's been a whole range of film music, but I haven't heard much in the way of strange, new sounds trying to express visuals.

One point about using a micro is that you can use it to present, or audition, different sound combinations using some degree of machine selection – artificial Intelligence, if you like – to actually design sounds that will be captivating to the ear.

JM: Well, we're working with fairly primitive machines. Compared to what's likely to come in the near future, the Apple is really very primitive.

The software on the single was a gimmick, but because we can't afford to take out four-page adverts, it seemed a good way of attracting attention. The point about our software is that it was interactive with the music, which we thought was much more important than simply displaying the lyrics. It was a piece of software we were actually using on stage and you could, in fact, turn the lights out and plug it in to your micro and see what was going on. If you like, it was a bit like going to see a Mainframe concert in your home, or, at least, the closest you could get to it. **David Ellis** CM



## **CAMI:** Scaling Heights On The BBC Micro

This month, we move on to putting the sort of intervals encountered in the Pitch Tuner program (E&MM Sept 83) to work in a more obviously musical context, namely a program for teaching musical scales.

The Scales program randomly plays choices of 9 different scale types in all possible keys, ie. major, natural minor, harmonic minor, melodic minor, Dorian mode, whole tone, pentatonic, chromatic, and bagpipe. Bagpipe? Well, just for fun (and for keeping that old pitch aculty up to scratch), we've also included a few Scottish Highland bagpipe scales, which, in keeping with the instrument itself, isn't 100% in tune with the developments of Western music. In fact it's decidedly out-of-tune, as the C and F in this scale are about a quater tone sharp! However, there is a somewhat less banal motive behind including this scale in the program. The Bagpipe scale is so obviously out-of-tune that even a tone-deaf student is sure to recognise it, which means that the student should get a pleasant bit of positive reinforcement every time Bagpipe reappears, and that can only help to encourage the student in his or her scale recognition endeavours.

Though the inclusion of the natural minor scale is somewhat unconventional in the context of contemporary music education, we feel that the extensive use of this scale in jazz and rock music, and its derivation from the Ionian mode, warrants its inclusion. Some history on the evolution of scales might help at this point.

#### Scale History

The scales that we're all forced to practice till they're streaming from our fingertips like bath water have their beginnings in the 'church' modes that dominated European music for eleven hundred years. Thus, the Aeolian mode became our minor scale, and the Ionian mode, the major scale. It's amusing to reflect that, of the two modes that survived the test of time, the Ionian had been dubbed the 'wanton mode' (modus lascivus) on account of the way it secretly crept out of nunnerles and monasterles into the evil outside world of the 12th century! Though the Dorian mode is no longer an extant scale, we've also included it in Scales for the simple reasons that a) it was popular in plainsong and early harmonised music, b) much folk music is still modally based, and c) it represents a near relation to the natural minor scale in that its particular flavour is derived from a sharpened 6th step.

These modally – derived scales subsequently went through certain modifications to suit developing compositional styles. The harmonic minor scale arose from the need to make the transition from leading note (the 7th step of the scale – G in the case of A E&MM FEBRUARY 1984 minor) to key note more conclusive in a harmonic context. As a result, the leading note was sharpened (G sharp in the case of A minor), thereby forming the harmonic minor scale. Unfortunately, this change created problems for singers, because the interval between the 6th and 7th' steps (a minor 3rd - F to G sharp in the case of A minor) was more characteristic of Middle Eastern music than Western music. The problem was solved by sharpening the F as well, producing a smoother melodic progression, this form being known as the melodic minor scale. However, this Is done only on the ascending part of the scale, the natural minor being preserved for the descent.

Choosing a response is simply a matter of using the UP and DOWN cursor keys and pressing RETURN. If your response is judged to be in keeping with what was played, you'll receive a 'Right!' message and be moved on to the next scale; if incorrect, 'Wrong!' will appear and the scale will keep on playing until the correct response is delivered. By that ploy, the scalesperson Is forced to learn the identity of scales however unsure he or she may be at the start. The ESCAPE key serves the same function as elsewhere in this chapter, and it can also get you out of an embarrassing confrontation with those bagpipes!

#### Workings

The main areas of interest in this program are those that play the scale and wait for the player's answer. However, 'areas' is a bit of a misnomer in that it implies things in more than one place. The point is that the program has to 'play' and 'wait' concurrently, since the scale plays on until an answer is received. A programmer without an understanding of the BBC Micro's sound queue system would probably use a loop which checked for a keypress before ending each sound request. This would work since the scale plays quite fast, but, in a general application where the sounds could be any duration, the delayed keyboard response would be very poor.

The easiest solution Is to use a loop as before, but only send a sound request If there is room on the queue for It le. if the operating system can handle it without making the program wait. That's the function of PROCplay between lines 710 and 830. The other side of the program is the choosing of scales and keys (line 350 onwards), with the character strings on lines 1100 to 1180 determining the steps of the various scales.

CM

From 'Creative Sound on the BBC Microcomputer' by David Ellis and Chris Jordan - to be published by Acornsoft in the autumn.

#### PROGRAM

>LIST loken Scales 20REM Creative Sound on the BEC Microcomputer 3UREM Acurnsoft (C) 1983 50DIMSCS(8) 60r8=STRINGS(255, 70dxX=8:dyX=7:axX=16:axX=5 80ENVELOPE1.1.0.0.0.1.1.1.1.126.-5.0.-3.126.90 90 100MDDE7 110@%=0 110210 120ss=CHR#480+'Scale Reconsition; 130PRINTAB(9,2)s\$;TAB(9,3)s\$ 140PRINTAB(0,6xX); 150 150 IdoREM Read scale names and data 170FDRscnX=0708 IdoREADs5:PRINTTAB(dxX+dxX+2xscnX)s5 190READsc6(scnX) 200NEXT 210 2200NERRORGOTO1280 22000ExRORCD101280 230VDU23:10:32:0:0:0: 240xFX4:1 250xFX12:8 260xFX12:8 260xFX11:16 270c2=0:PROCcur(0) 270c%=UIFRCEUTUF 280 299KEN Main loop 300DxERORGOT01200 310EccreX=01acexX=0 320PRIMTAB(ax2-4,axX)SPC(16) 330REPEAT 340REM choose scale 350scnX=RND(9)-11kewX=RND(12)-1 3601in%=FMmaxlet(sc%(scnX)) 270 380note%=01d1r%=1 390cor%=FALSE 100 400 410REM enswer 100P 420REPEAT 430PROCP1ew 440 450REM look for input 450REMINEY(0) 470IFKI=-1:UNTIL0 480IFKX=1391PROCcur(-(cX<>0):UNTIL0 490IFKX=1391PROCcur(cX<>0):UNTIL0 500FFKI<5131UNTIL0 510ccrI=(cX=scrI) 520 440 510corX\*(CX\*scnX) 520 530FEN deal with answer 540FcorX:CDIUS90 550PRINT(AB(axX:awX)\* 560ZX=INKEY(10) 570PRINT(AB(axX:awX)\*Nrong\*\* 5905QUN081011:0.0,0 600PRINT(AB(axX:awX)\*Right\* 610scorxX=scorxX+1 620uosX=scorxX+1 630UNTILcorX 640 6507%=INKEY(50) 660PRINTTAB(ax1, av1)\* 670UNTIL0 470UNTIL0
480
480
490RE #law note if room on queue
700DEFPROCClaw
710IFADUAL(-6)=0:ENOPROC
720n9=sc4(scnl)
730nchars=UK4(ASC'A'+notwZ)
740#lchZ=INSTR(n\$.nchars)>kewZ
750ff2=7
701FscnZ=JANOdit=-1AN0(notwZ=00RnotwZ=7):offZ=4
780IFscnZ=JANOdit=-1AN2(notwZ=00RnotwZ=7):offZ=4
780IFscnZ=JANOdit=Z=1AN2(notwZ=00RnotwZ=7):offZ=4
780IFscnZ=JANOdit=Z=1AN2(notwZ=00RnotwZ=7):offZ=4
780IFscnZ=JANOdit=Z=1AN2(notwZ=00RnotwZ=7):offZ=4
800IFscnZ=JANOdit=Z=1
800IFscnZ=Janzdit=Z
800IFscnZ=Z
800IFscnZZ
800IFscnZ
800IFscnZ
800IFscnZZ
800IFscnZZ
800IFs BlonoteX=noteX+dirX B20ENDPROC 830 840REM find lexicographically GOREM find lewicocrashicallu-GSREM maximulation in strine B&ODEFFNaximulation BYOHIESSAN BYOHIESSAN BYOHIESSAN YIDESSAN 1000 1010REM reverse strine 1020DEFFNrev(s) 1020r4=\*\* 18200EFFHrevies) 1830r6=rs+ 1830r6=rs+HID61sfEP-1 1830r6=rs+HID61sfEP-1 1830r6=rs+HID61sfEP-1 1830r6=rs 1840 1970DATAMatural Minor+A EC D EF GH 1100DATAMatural Minor+A EC D EF GH 1100DATAMatural Minor+A EC D E F GH 1130DATABeladic Minor+A EC D E F GH 1180 1180 1190REM Error Hendler 1200DHERKORGOTO1280 1210IFEKS/170RINKEY(-1):GOTO1280 1220FENDEK>1GOTO300 1230PERTNTAG(sx1-4,sx1):Scorel 'scoreX=1000Iv40esX' X' 12400HERKORGOTO300 1220 1240 1270REM not escape 12800NERROROFF 1290VDU23110,872;010101 1300#FX4,0 1310#FX12.0 1320REPORTIPRINT' at line 'ERL' DK''



A fter short but entertaining sets from two excellent support acts. Perfect Crime and Silent Running (both bands to watch out for), John Foxx took the stage at a packed Lyceum Ballroom on the last night of his first live tour since parting with Ultravox.

Spurning the use of backing tapes, Foxx has instead recruited an extremely comeptent four-piece band to perform his music, featuring guitarist Robin Simon (who played on earlier Ultravox albums as well as John's solo work), Zeus B. Held (!) on keyboards, probably better known for his production work with Fashion, plus an extremely tight rhythm section of bass and Simmons drums.

Kicking off with 'Running Across Thin Ice With Tigers' from Foxx's latest album, The Golden Section, the band sped effortlessly through a well-paced set, with John obviously more than happy to let the musicians concentrate on playing his material, leaving him free to spend much of the evening dancing and weaving across the stage, periodically producing a second microphone fed through a vocoder to produce his own rather eerie vocal backing. Only once did he venture over to the keyboards, to contribute a screaming synth solo to 'Like A Miracle'.

Understandably, much of the evening was devoted to material from *The Golden Section*, which features a more up-tempo, even 'poppy' approach than Foxx's previous offering *The Garden*, while still retaining many of the elements that characterise his work. Nevertheless, I couldn't help noticing what seems to me to be a lack of progression in the new material, much of which came over as little more than slightly up-market pop songs.

In fact, the major disappointment of the evening was the realisation that after the cold, mechanised sound of *Metamatic* and the serenity of *The Garden*, John Foxx is beginning to sound remarkably like Ultravox again!

Still, as far as the fans were con-





cerned (and there were a lot of them) Mr. Foxx and friends could do no wrong, and as the set continued, taking in the excellent 'Twilight's Last Gleaming', probably my favourite amongst the new tracks, I certainly couldn't fault the sheer professionalism of the band.

There were a few surprises in store, too. Launching into a selection from *The Garden*, including 'Pater Noster' with it's powerful choral sounds and the driving 'Systems Of Romance', John steered well clear of *Metamatic* material, even omitting 'Underpass' and 'No One Driving'. Instead, he punctuated the concert with compositions from his days with Ultravox, such as 'Just For A Moment' and 'The Quiet Men' (both from the *Systems Of Romance* LP), before ending the set with 'When I Was A Man, And You Were A Woman'.


Returning to tumultuous applause, John and the band encored with yet another old Ultravox number, 'I Can't Stay Long', followed by the beautiful, haunting 'The Garden', complete with almost ghostly stage lighting and smoke effects.

After a little gentle persuasion, the last night audience was rewarded with a second encore in the shape of an extended version of 'Your Dress', during which John paused to thank the audience and various technicians for the success of the tour before praising his musicians as 'the best band I have ever played with'.

To summarise, apart from the weakness of some of the new material and to a lesser degree some spects of Foxx's stage presence (the persistent gyrations did become rather irritating, smacking just a little too much of Bowie's Thin White Duke!), the concert was generally very enjoyable. On a technical level, the performance of the band was superb, and was backed up by an effective lighting system which was both powerful and yet restrained, plus probably the best PA I've heard at the Lyceum since Genesis played there in 1980.

Mark Wheeler E&MM E&MM FEBRUARY 1984

## **High performance,** low price kits for today's musicians **DIGITAL DELAY LINE**




Digital delay circuitry is an absolute necessity for high quality studio work, but usually comes with a four-figure price tag. Powertran can now offer you digital quality for the price of a high analog unit. The

unit gives delay times from 1.6mSecs to 1.6 secs with many powerful effects including phasing, flanging, A.D.T., chorus, echo and vibrato. The basic kit is extended in 400mSec steps up to 1.6 seconds simply by adding more parts to the PCB.

Complete kit (400mS delay) .....

#### **'DESTINY' MIXER**

This versatile mixer offers a maximum of 24 I his versatile mixer offers a maximum of 24 inputs, 4 outputs, and an auxiliary channel. Input channels have Mic/Line, variable gain, bass/treble, and middle frequency equaliser. Output channels have PPM displays and record/studio outputs. There are send/return jacks, auxiliary, pan and fader controls, and out-put and ergun switching. There is also a boad put and group switching. There is also a headphone jack and built-in talk-back microphone



Input channel	.£19.50
Output channel	
Aux. channel	
Blank panel	£3.00
Base unit and front	.£27.50
Pair of end cheeks	.£12.50
Power supply and cabinet	£19.50

TRANSCENDENT 2000

ETI single board synthesizer.

Parts for extra 400mS delay (up to 3)



This professional quality 3-octave instru-ment is transposable 2 octaves up or down, giving an effective 7-octave range. There is portemento pitch bending, VCO with shape and pitch modulation, VCF with high and low pass outputs and separate dynamic sweep control, noise generator and an ADSR envelope shaper. Other features include special circuitry with precision components to ensure tuning stability.

**MPA 200** 100 watt mixer/amplifier

Here's a rugged, professionally finished mixer amp designed for adaptability, stability and easy assembly. Using new super-strength power transistors and a minimum of wiring, it offers a wide range of inputs (extra components are supplied for additional inputs), 3 tone con-trols, each with 15dB boost and 15dB cut, and a master volume control.



**SP2-200** 

2-channel, 100-watt amplifer



The SP2-200 uses

two of the power amplifier sections of the MPA 200 (above), each with its own power supply. A custom designed toroidal transformer enables both channels to simultaneously deliver over 100W rms into 8 ohms. Each channel has its own volume control, and a sensitivity of 0.775mV (OdBm) makes this amplifer suitable for virtually all pre-amps or mixers

#### CHROMATHEQUE 5000 ETI 5-channel lighting

effects system



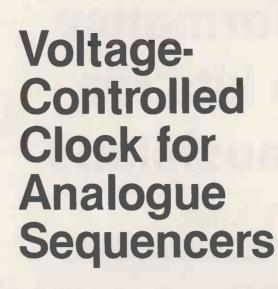
Many lighting control units are now available. Some perform switching and others modulation of light output according to musical input. The Chromatheque combines both functions. It controls 5 banks of lamps up to 500W each in either analog or digital mode. And the 5 channels give more colours and more exciting inear and random sequencing than is possible with 3 or 4-channel systems. Versatile light level controls enable the lights to be partially on to suit the mood of the occasion. Wiring is minimal and construction straightforward.

Complete kit......

All prices are exclusive of VAT. Free carriage in UK - export at cost.



POWERTRAN CYBERNETICS LTD, PORTWAY INDUSTRIAL ESTATE, ANDOVER, HANTS SP10 3EM TEL: (0264) 64455



by Dr. W.J. Phillips

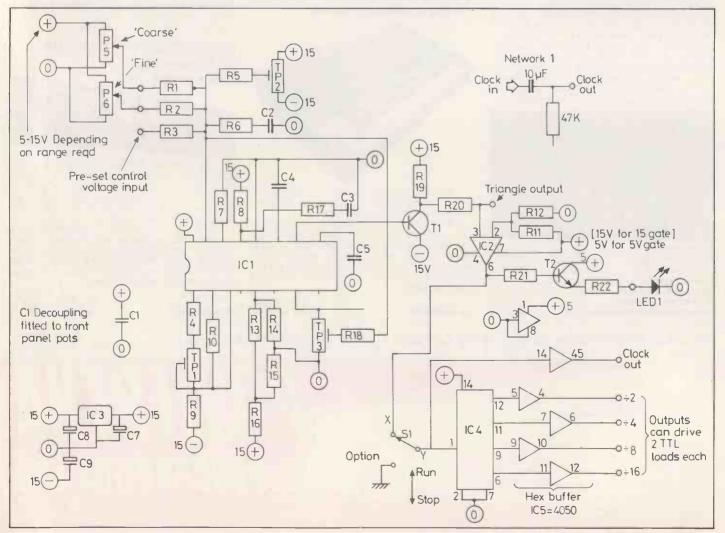
This article describes the construction and design of a voltage controlled clock which outputs a train of square waves at standard TTL level. It was designed to fulfil a need for my particular system which includes three Powertran 1024 digital sequencers, two

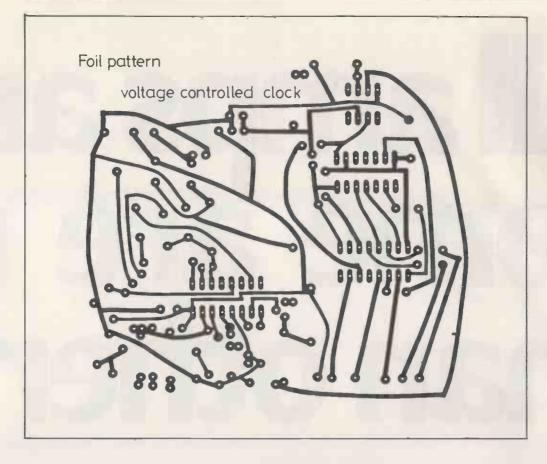
V. S. SLOSH

custom-built analogue sequencers, custom-built patchboard, programmable percussion machine and recently an Amdek programmable rhythm generator. However, there's no reason why the unit shouldn't work perfectly in other systems.

When performing live or in a studio it is convenient to be able to have sequencers and percussion generators running together in synchronisation. It is also convenient to be able to change the speed at which the units are clocked quickly and easily. preferably with a bank of presets. Accordingly it was decided to use a Voltage Controlled Oscillator as the heart of the circuit and the CEM3340 IC was chosen for this purpose. It's not the cheapest available but if the correct high stability components are used in the frequency-determined circuitry it is very stable and very reliable. If it's good enough for Sequential Circuits to use I felt it was good enough for me!

Since it's useful to have different modules running at different speeds, the VCO is followed by a divider circuit which divides the basic clock pluse down by five stages. The outputs are buffered and each output can drive two standard TTL loads. The unit was originally configured on a9" x 3" panel so that it could be incorporated within the scheme of the standard Digisound 'system 80' synth-






esiser. The Curtis chip produces square waves, triangles and sawtooths as standard and therefore when not being used as a voltage control clock this unit can be used as a voltage controlled low frequency oscillator.

#### **Circuit Description**


The heart of the unit is the CEM3340 voltage controlled oscillator. To understand how this works fully, the best thing to do is to get a CEM3340 data sheet from those awfully nice Digisound people. The frequency control voltage is injected into pin 15. The design allows for coarse and fine controls and also a preset mounted on the board, namely TP2 which sets the initial frequency with no other control voltage applied. Preset control voltages via R3 come from a variety of sources; in the prototype four 100K linear pots were mounted on the front panel and two jack sockets were provided for external control voltages. These were then selected by a six-way interlocking switch bank. A cheaper alternative would be to use a six-way rotary switch.

The facility to inject external control voltages means that the frequency of the clock can be controlled from a one octave per volt synthesiserkeyboard or from



The VC Clock (top right) located within the author's modular synth rack.

# All amps are some are m than others.



# equal...but ore equal

There are an awful lot of amplifiers on the market these days. Most of them look pretty similar and, especially on stage, tend to perform quite similarly.

So choosing the right equipment for you or your band can be awkward. Even a bit of a worry, when you're still in a position where every pound is hard-earned, and you don't have royalty cheques to burn.

But now the people who gave rock 'n' roll the Vox AC30 (still the classic amplifier) have made that choice a little easier. With the new Vox Venue Series of amplifiers and speakers.

As the name suggests, this new range has been specially designed and constructed to stand up to the rigours of life on the road. And to deliver the equally rugged sound that Vox enthusiasts know and love.

Yet, for all their high quality, Vox have managed to keep the prices of the Venue Series agreeably low.


The Venue-lead amp, for example, comes at an undistressing £199\* (inc. VAT). For which you get 100 watts of solid power through a heavy duty 12" speaker; a three-band active eq., gain and master volume controls, and fully switchable overload and reverb, with LED indication.

The Venue bass amp will also push out 100 watts. In this case, through a 15" speaker, though still with threeband active eq., also with send and return for separate compressor or special effects units. All for  $\pounds$ 189\*.

The Venue 120 watt PA amp lists for £199\*, with a pair of powerful 150 watt PA columns available separately at £199\*. The PA amp has four channels, each with 2 inputs and independent volume, bass and treble controls. And, like the keyboard amp, it has push-button selection for each channel for reverb and effects, plus presence, master volume and master reverb controls.



The Venue keyboard amp is specially developed to complement the high technology of today's keyboards. At £299\* the specification includes three dual input channels, switchable reverb and effects send, plus 100 watts of power through a 15" speaker and H.F. horn with passive crossover.



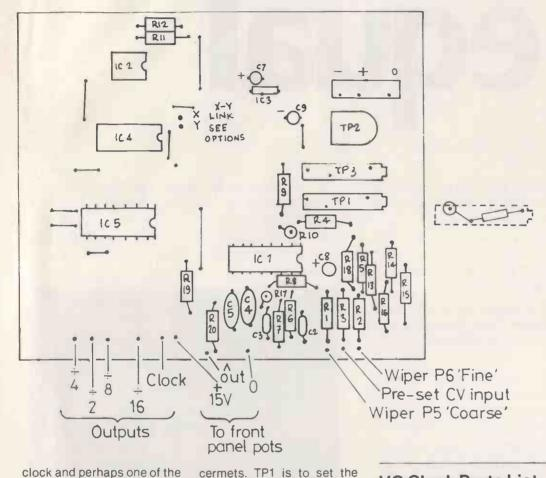
Each of the Venue amps also carries D.I., Slave, External Speakers and Headset outputs.

You can see what the Venue Series look like on these pages. But what really counts is what they sound like. So get down to your nearest Vox dealer and give them a try. We think you'll find they're a tough act to equal. "All prices are suggested retail prices including VAT.

a bank of digitally stored control voltages via a digital to anologue converter. Capacitor C4 is a freqency-determining component and should be a low-leakage type. The 3340 has temperature compensation incorporated into it through a very clever arrangement which the data sheets go into. This is an important factor in the design of a stable system a hefty output for a CMOS device and should be adequate for most clocking arrangements. However, it would be possible to buffer these outputs further by means of CA3140 op-amps or transistor stages should this be required.

Moving further round the circuit we come to TP1 and TP3. In the prototype these were ten turned precision type connector. It is important to observe the polarity of C7, 8, and 9.

Various options are open to the user. Indication of clock-rate can be provided via a simple transistor driver and LED as shown on the circuit diagram. It can be useful to switch all of the clock outputs to a low state and this can be done by fitting switch S1. Should this option not be



best reasons for using the Curtis chip. The triangle waveform is the one that we are concerned with and is taken from pin 10 and buffered by a BC212L transistor. It is important to use the right polarity of transistor otherwise the Curtis chip will become as hot as one of its deep-fried brethren and not

be much use afterwards! The square-wave is derived from the triangle by using IC2, which is a CA3140 opamp, as a comparator. The common connection of R11 and pin 7 of IC2 is taken to positive 5 volts for a 5 volt gate or positive 15 volts for a 15 volt gate. However, since we are concerned with TT levels the positive 5 volts is used in this application. IC4024 is a CMOS divider chip and the outputs of this are buffered by a Hex buffer IC5, a 4050 type. The outputs of this can each drive two TTL loads which is quite 78

cermets. TP1 is to set the octaves per volts relationship, ie. it is adjusted until a one volt control voltage applied via R3 increases the frequency output by a factor of 2. TP3 is provided to adjust the high-frequency range. In this particular application this degree of accuracy is not required and it is quite permissable to replace each of these trimmers by a couple of resistors of the value of equal to half the preset resistance. On-board 5 volt supply for IC2 4 and 5 is derived by IC3 at 78LO5.

#### Construction

This is quite straightforward. The usual CMOS handling procedures should be adopted for IC2, 4 and 5 and since IC1 is not a cheap component, observe handling precautions for this as well. Power supply can be connected to the board via a Digisound standard 'Chili'

#### **VC Clock Parts List**

Resistors 1% metal film R1 - 150k - 1M5 R2 - 100k **R**3 - 24k **R4** R5 - 470k R7 - 1k8 R10 - 5k6 R18 - 1M 5% carbon film R6. R17 - 470R R8 - 1M5 R9 - 910R R12, R13 - 100k R11, 14, 15, 16 - 47k

 $\begin{array}{r} R19 - 10k \\ R20 - 22k \\ R21 - 1k \\ R22 - 220R \end{array}$ 

#### Capacitors

C1 – 680*u*F polyester C2, C3 – 10*u*F polyester C4 – 10*u*F polycarbonate (must be low-leakage type) C5 – 100*u*F polyester required, a link is fitted between points X and Y on the PCB. The outputs of the clock are all TTL pluse levels with 50% duty cycles. This may not be suitable for some applications and indeed was not found to be suitable for the Powertran sequencers.

For use with the Powertran sequencer it was found that the small circuit labelled Network 1 on the circuit diagram was necessary. Thereby the clock outputs were connected to a 10nF capacitor and a 47K resistor was connected across the output of this to earth potential. This gives a short spike pulse which triggers the Powertranunit satisfactorily. It was found that, despite what was said in the instructions, the Amdek RMK100 triggered quite satisfactorily from the unmodified clock outputs. However, this only occurs with my unit: I wouldn't like to take the consequences should any damage occur to anyone else's rhythm unit!

In other applications which require short pulses of precise duration, it would be possible to derive such a pulse from the use of Network 1 coupled with a 4047 CMOS monostable chip. One further modification that comes to mind is the inclusion of another control voltage input to allow a certain randomness to be introduced to the clock frequency, allowing a more human feel and less metronomic tempo. E&MM

C7 – 4u7 16v tantalum C8, C9 – 22uF 25v electric (mini)

Semiconductors IC1 – CEM 3340 IC2 – CA 3140 IC3 – 78LO5 IC4 – CD 4024 IC5 – CD 4050 T1 – BC 212L T2 – BC 548 LED1 – TIL 209 (or equivalent)

#### Potentiometers

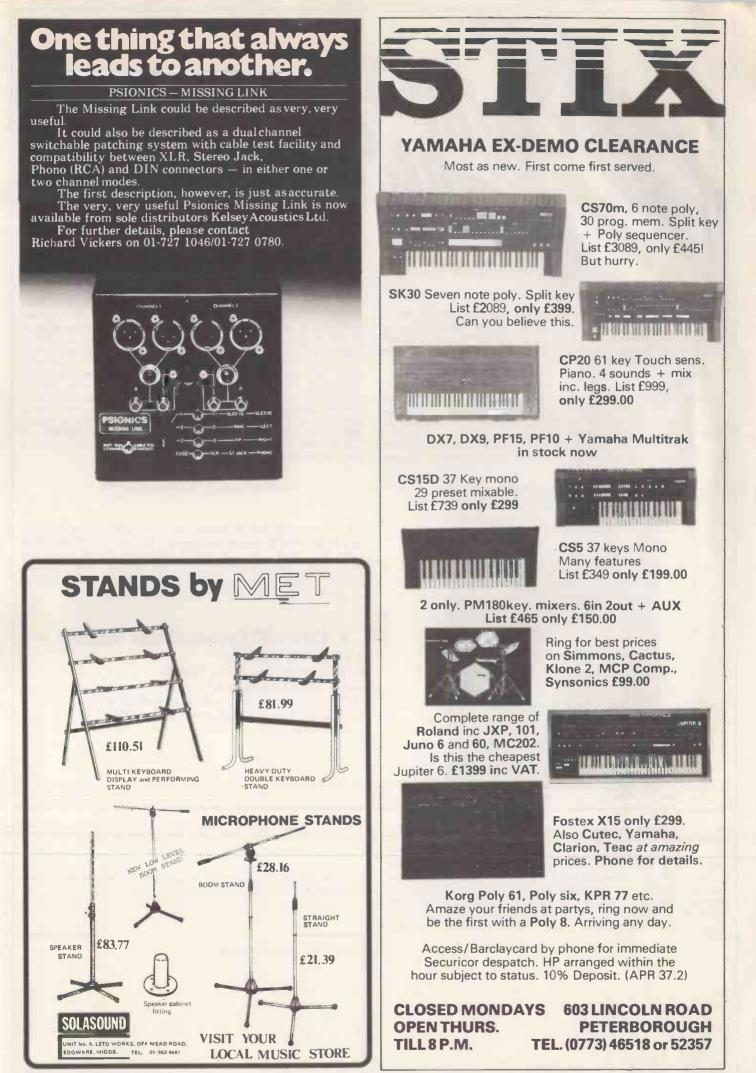
TP1, TP3 – 10k Cermet Multiturn TP2 – 1 Meg Cermet

#### Notes:

(1) TP1, TP3 = Octave/Volt + HF Track

These are fitted only if precise setting up of octaves/ volt law and HF track are required. In normal use they can be replaced by 2 x 4K7/2 x 470K resistors.

(2) R1, T2, R22, LED1 are a option *not* shown on PCB.





Here we are for the second Carlsbro Star Prize competition. You'll know from the last issue that we are giving away four superb Carlsbro prizes, one each month until April. If you missed last month's, don't worry, you've still got three great opportunities to be an amp designer and win. E&MM does it again!

With 20 years experience Carlsbro have become Britain's most successful amp manufacturer. A major reason for their success is their attention to detail when designing their products. Carlsbro amps invariably offer the best combination of performance and facilities at the right price. Our **Star Prize** competition gives you the chance to compete with the professionals.

This months prize is probably the most popular amp in the country, the fabulous Cobra 90 Keyboard worth £289. It's a 90 watt, 3 channel

combo with Reverb specifically designed for contemporary Keyboard musicians. Fitted with a 15" 100 watt speaker plus matching bullet tweeter for a wide frequency response and a powerful sound. Useful features are the provision of separate reverb and effects selection on each channel and a single high impedance FET input on channel 1, specifically contoured for electric piano, whilst channels 2 & 3 have dual inputs. Each channel features Gain, Bass and Treble controls plus reverb and effects switching. The Master panel has controls for Volume, Reverb and Attack (to add brilliance and bite) plus FX Send and Return loop sockets. There are also additional sockets for master effects loop, D/I and Headphone Outputs and Reverb footswitch and a 2 year guarantee.



Fill in your name and address and send your entry to Carlsbro Star Prize, E&MM, Alexander House, 1 Milton Road, Cambridge CB4 1UY. Entries must be on this competition form signed by your dealer. The judges decision will be final. The winner will be notified by post and sorry but no other correspondence can be entered into. Closing date is 31st March, 1984.

- ★ Cobra 90 Keyboard star features ★
- A 3 Separate Channels
- B 15" Speaker and Bullet Tweeter
- C FET Input on Channel 1
- **D** Channel Switching for Effects and Reverb
- E Includes Cover, Leads and Footswitch
- F Attack Control

All you have to do is call into your Carlsbro dealer and get him to sign or stamp below. While you're there, ask him to demonstrate the features of the Cobra 90 Keyboard. Then consider carefully the six star features above and llst FIVE in order of importance to a live musiclan-performer.

Finally tell us which single extra feature you would have designed into the amp to give more value and make it more attractive. You will have to think carefully about the market, performance, cost, technology, panel space etc... The winner will be the one who agrees most accurately with the judges and offers the most practical and useful idea.

## Name..... Address....

My top five Star Features are:

Write below which extra feature you consider would give more value and make the Cobra 90 Keyboard more attractive

.....

Dealer Stamp (signature)



-the classic in a dynamic range

The Piano PX is a polyphonic touch-sensitive electronic plano. Sound generation is entirely electronic and the keyboard ranges over six full octaves.

The Piano PX offers ten extremely useful preprogrammed presets: Grand Piano, Accoustic Piano, Ragtime Piano, Electric Grand Piano, Percussive Electric Piano, Tyne Piano, Player Piano, Super Piano, Outside Piano, Xylophone. The presets are already incorporating necessary effects to make the

sounds even more realistic.

Additionally Stereo-Chorus can be introduced to any of the presets. A tremolo effect can be switched on either manually or with footpedal. The Pitch is adjustable. A bass facility with independent volume control offers split keyboard with double bass sound on the two lower octaves. Sustain and Tremolo Pedals are included. The DNR<sup>™</sup> (Dynamic Noise Reduction System) is extremely useful for recording purposes. Outputs located at the back panel consist of Line 1, Line 2, Mono/Stereo Pedal, Headphone Mono/Stereo. The Piano PX measures 1083 x 380 x 125mm and weighs just 18kg. For your comprehensive colour brochure on the Siel Piano PX and the touch-sensitive Siel Piano Quattro cut out the coupon now and send it to Siel (UK) Ltd.

Addiess

Nome -



Siel (UK) Ltd. Suffolk House, Massetts Road Horley, Surrey RH6 7DT.

Piano PX Electronic Piano

ENNAZ

### Home Studio Recording

## SUBSCRIBE!

At last! A magazine designed to cater for the growing demands of the home studio enthusiast. All the features and reviews, news, interviews and information that you need. With recording technology and techniques changing almost every day, Home Studio Recording will keep you informed.





#### FOR 12 ISSUES UK&EIRE £11.50 **EUROPE & OVERSEAS** (surface mail) ..... £12.25 Please fill in the form and send it with your remittance to: Subscriptions Department, HOME STUDIO RECORDING, Alexander House, 1 Milton Road, Cambridge CB4 1UY. Please send me the next 12 issues of Home Studio Recording. I enclose my cheque/postal order for (See above). (Please note, overseas subscriptions (including Eire) should be in the form of a Bankers Draft in Pounds Sterling.) Please make cheques payable to 'Home Studio Recording'. PRINT CLEARLY: Name..... Address ..... .....Post Code..... Country (if other than UK)..... ------



September 1983

#### Andrew Jones of Sky Fostex X-15 In Action Sackville Sound Studios Reviews:

Teac X1000M tape recorder Tascam 234 Syncaset Tannoy Stratford speakers Fostex 3180 stereo reverb Quad 405-2 power amp Project: Dynamic Noise Filter

#### November 1983

Ian Anderson of Jethro Tull **George Martin** Home Recording Equipment Guide **Chipping Norton Studios** Fostex A8 eight track/350 mixer report Renieus. AHB System 8 mixer Tascam 32 tape recorder Yamaha MT44 four track cassette Amcron, Milab, Sennheiser pressure microphones AKG LSM50 micro monitors Psionics NG4 guad noise gate Sennheiser MS80-2 headphones Project Audio Level Meter

#### December 1983

**Stewart Copeland of Police Home Recording With** Digital George Martin (Part 2) **Spaceward Studios** Reviews: Revox B77 tape recorder Tascam 244 Portastudio Pearl programmable mixer Kord Audio speakers Fostex FTX 300 power amp Electro-Voice microphones TC Electronics 1140 parametric equaliser Project: Destiny Modular Mixer (Part 1)

Back Issues are available price 90 pence each (including P&P) from: Home Studio Recording, Mail Order Dept., Alexander House, 1 Milton Road, Cambridge CB4 1UY.

## **"... AND HERE ARE THE** PRICES WE'RE NOT ALLOWED TO PRINT"

WEALTH WARNING: SUPPLIERS DON'T ALLOW US TO ADVERTISE MANY OF OUR BEST PRICES ON GUITARS, AMPS AND CABS, KEYBOARDS, DRUMS, PAS, ACCESSORIES AND PERSONAL MULTI-TRACK RECORDING EQUIPMENT – SO ALWAYS RING US FIRST

FOR YOUR KIND OF MAIL ORDER DEAL!



H.P Buy it with Access

0000



Tim Gentle Music 1420 London Road, Leigh-on-Sea, Essex.

## CASSETTE REVIEW



#### SHOCK HEADED PETER:

(Esher, Surrey). Two Tracks. Nigel Hills, Korg Micro Preset, Casio 1000P, Tama Drums, electric guitar, Teac 244. Peter/Nigel hard at it again, and this time a much clearer effort than last (see Dec. E&MM). The first, title, track 'Call Me Shock Headed' ... opens with the extended drone common to the avant garde, but the addition later of the sequencer adds a depth to the whole piece that is refreshing. Certainly, for the equipment are over long, or more precisely, the individual themes are squeezed dry. The stereo sound is good, and the cymbal sounds are particularly clear and well recorded. Reminiscent of early Floyd material, the dictation of the German fairy story mid track is fun, but wearing in the theme used. 'Amanda', the second track, is similarly amblent but with a better grlp of the force required to carry a complex track. The addition of an echo machine would expand the overall sound greatly. Music: 7 Production: 6 Presentation: 5 Tape: 6



seems that Christmas gave everyone the time and energy to get a cassette recorded up for us - can't you stagger it - the postman is so annoyed ... The overall quality of both the songs and the production of the cassettes that we are getting is very much higher than normal and at last some live tapes are coming in. Also, there are a few familiar faces here from bands and artists who have already been reviewed here. It was nice to see how they progressed. Keep the tapes coming to: E&MM Cassette Reviews, Alexander House, 1 Milton Road, Cambridge CB4 1UY. Keep on tracking ...

#### THE VISION FADES: (Barns-

ley, Yorks). Ten Tracks. Christine Kula, vocals. Nick Alliot, Juno 6, Fender Rhodes, EP100 Echo, Drumatix. Martyn Waller, Tama Drums, Palste Cymbals. Steve Stables, Ibanez Bass. Patrick Walker, Custom Lead Guitar. Very promising commercial sound from Vision Fades, and the principal reasons are Christine's expressive

vocals and the great melody lines the band create. They've been together for just over a year, and this is their first offering, recorded in an 8 track studio. The constraints of the studio show through, but the effort is there. Perhaps a bit more time spent on the production of a few tracks rather than the generation of ten, would have paid dividends.

But, impressive nonetheless, and a sound that is clear, fresh, and unique - three elements that make for a pleasing rather than an exciting listen. Best tracks here are Small Hours, Oriental Images and No Not I. Could be a great singles band if the production was right. Music: 7 Production: 6 Presentation: 5 Tape: 5

CHAPTER 29: (Torquay). Five Tracks. Philip Andrews, Vocal/Guitar. Ian Churchward, guitar. David Clifford, Bass. Jeremy Brimicombe, keyboards. Shelley James, drums. Recorded live at Tapps nightclub, Sherborne. After the December 83 review of C29, its nice to hear their live performance. Again the tracks are

well honed and the homework has obviously been done on the songs - but there are some problems here. Not least the vocals that are not separate enough from track to track. The same could be said of the rhythm - the tempo here lacks any drive, a bit too slow for dance and a bit too energetic for listening. The bass sound is excellent, but it lacks a bass drum to add the continuity - easily rectified with any cheap drum machine. But, within the limitations - this is great! The atmosphere of the club comes across well, and the band play over that to effect. A real live recording in fact and one with feeling. Nice. Music: 7 Production: 3 Presentation: 3 Tape: 6

### SMART COOKIES: (Rayleigh, Essex). Three tracks. Flyo, vocals. Rlift, guitar. Bobby, bass. The surprise of this band is that they

are still at the level of sending out demo tapes to



the record companies. Their sound is full, rich, exciting and above all, professional. They have tried some strange things on this cassette, like the intro to 'Dream Targets' which sounds like a beaten acoustic guitar. Sub Simple Minds crossed with a drop of Ultravox is the order of the day for at least part of this offering, but 'Loud And Lonely' comes over as Beatleish, (and beautiful). Their use of the Drumulator is not overbearing, and they let their songs roar on of their own accord without taking too much away from them in terms of overproduction. Come on someone, sian them.

Music: 8 Production: 8 Presentation: 4 Tape: 8

RADIO LINKS: (Blackpool). Two tracks. Gary Inskeep, vocals. Richard Banks, guitar. Dave Drury, Fender jazz bass. Dennis Hill, Crumar Trilogy, electric plano. Brian Hall, Yamaha CS15, Casio CT1000. Bright, brash and breezy pair of tracks from this new band, who, if they can play this sort of thing live, they are on a winner. 'As The Ways Part', the first track, has a tremendous Bowie type vocal, which, coupled to a Roxy type backing (heightened by sax) adds up to a great MOR sound. Gary Inskeep has a powerful and versatile voice that is crystal clear. The track opens and closes with the sound of a radio tuning - nice touch that. Hard to think this was done on a 16 track - it sounds 24 or bigger. They have obviously taken the time to work out what they do best, and went and did it. The band are aided and abetted by Lew on sax, Azi on drums, and Rob on piano. These are from local band IN2XS. The studio was Park Lane, at Presnall near Blackpool, and the production was by Barry Lights - talented lad. All in all then, Radio Links have that sprinkle of magic dust over the work they do that sets them apart. About the only problem is that the hook lines, and the attendant links, are not quite strong enough could be lyrics or Just that quirk of production. Music: 8 Production: 9 Presentation: 7 Tape: 8

> **FEBRUARY 1984** E&MM



We always have plenty of secondhand electric and acoustic guitars in stock at very sensible prices – give us a ring for the current stock situation.

Aways in stock is a superbrange of quality microphones from the following companies, all at very good prices. Shure, AKG, Beyer, Audio Technica, Chaser, etc., etc.

MAIL ORDER SERVICE



### Index 1983

#### INSTRUMENT REVIEWS

Keyboards/Synths Korg EPS-1 Jan MemoryMoog Feb Synclavier II Feb Powertran Polysynth Feb Jen Piano 73 March Casio PT-20, PT-30, MT-65, CT-405, CT-501 March Eko Ponysynth March RSF Kobol Expander March Korg Poly 61 March Casio 7000 April
MemoryMoogFebSynclavier IIFebPowertran PolysynthFebJen Piano 73MarchCasio PT-20, PT-30, MT-65, CT-405, CT-501MarchEko PonysynthMarchRSF Kobol ExpanderMarchKorg Poly 61March
Powertran PolysynthFebJen Piano 73MarchCasio PT-20, PT-30, MT-65, CT-405, CT-501MarchEko PonysynthMarchRSF Kobol ExpanderMarchKorg Poly 61March
Jen Piano 73 March Casio PT-20, PT-30, MT-65, CT-405, CT-501 March Eko Ponysynth March RSF Kobol Expander March Korg Poly 61 March
Jen Piano 73 March Casio PT-20, PT-30, MT-65, CT-405, CT-501 March Eko Ponysynth March RSF Kobol Expander March Korg Poly 61 March
CT-405, CT-501 March Eko Ponysynth March RSF Kobol Expander March Korg Poly 61 March
CT-405, CT-501 March Eko Ponysynth March RSF Kobol Expander March Korg Poly 61 March
RSF Kobol Expander March Korg Poly 61 March
Korg Poly 61 March
Casio 7000 April
Casio 1000 April
SCI Prophet 600 April
Chroma/AppleInterface April
Yamaha Portasound MPI May
Synclavier11 June
Synton Syrinx June
Kawaii SX-210 July
Yamaha DX7 and 9 July
Roland JX-3P/PG-200
Polyphonic Aug
OSCar Programmable
Monophonic Aug
360 Systems Digital
Keyboard Aug
Octave-Plateau Voyetra Eight Oct
Eight Oct Yamaha DX1 Oct
Siel Opera 6 Oct
UC-1 Sequencer add on for
SCI Pro-One Nov
Seiko Digital Keyboards Nov
Eko EM-10 Nov
Prophet T8 Dec
Yamaha PC1000 Dec

#### Percussion

Clef Band Box	Jan
Zildjian Cymbals	Jan
Linn Drum	Feb
Godwin Drummaker 32P	Feb
Wersimatic CX-1	Feb
Mattel Synsonics	Feb
Simmons SDS6 Drum	
Sequencer	Feb
Klone Kit	Feb
Movement Drum	
Computer 2	Feb
Korg KPR-77 Programmable	Feb
M&A K-1/B Percussion	
Synthesiser	May
E-mu Drumulator	June
Music Percussion	
Computer	Aug
Tubby Drum System	Aug
Oberheim DX Drum	
	Sept
MXR 185 Drum Computer	Oct
Klone Kit 2	Nov
Guitars	
Westone Bass	Jan

Vigier Gultars Feb Tokai Flying V March Vox Standard Guitars April Ovation Cutaway Balladeer June Aria U60 Deluxe BBS July Yamaha SG200 Aug Rickenbacker 360/12 String Sept Fender Elite Precision

Bass 1	Oct
Steinberger 6-string	Oct
Ibanez RS315SC	Nov
Amps	
BGW 750C Amp	Jan
Tokai TA35 Amp	Feb
BGW 7000 Amp	March
Carlsbro Cobra 90	
Keyboard Combo	May
Deanvard VA-30K (Combo)	
Fender 100W Stage	• • • • • •
Lead (Combo)	Aug
Rickenbacker TR75 GT	rug
Combo	Sept
	Oct
Rockman IIb & Ultralight	
HH K150 Keyboard Combo	
Korg MM-25 Multi Monitor	Dec
Microphones	
Pearl Phantom Powered	E ala
Electrets	Feb
	March
Suzuki Dynamic	
Microphones	June

#### Recording

Milab P14C, DC96B

Calrec 600 Series

necolulity	
Aiwa AD-WX110E Tape	
Recorder	April
Fostex X15 Multitracker	May
Clarion 4-track System	June
Cutec 4-track	June
Trident VFM Mixer	July
Korg KMX-8 Mixer	Nov

July

Oct

#### Effects

Effects	
Ibanez Pedals (Tube	
Screamer, Flanger,	
Chorus, Analog Delay,	
	larch
Eko Bass Pedals	April
	Abu
Ursa Major 8X32 Digital	Mau
Reverb	May
Korg SDD-300 Digital Delay	May
Ibanez DM 1000 Digital	
Delay	May
Evans SE-810 Super Echo	May
Fostex 3050 Digital Delay	May
Cutec CD-424 Digital Delay	May
DeltaLab Effectron ADM 64	
Flanger/Doubler	May
Roland SDE-2000 Digital	
Delay	May
Yamaha R-1000 Digital	
Reverb	May
MXR Delay System II	May
Echotec ET-100	
(Analogue Echo Unit)	May
VestaFire Dual Flanger	June
Aria AD-05 Analog Delay	June
MXROmni	July
Frontline Effects Boxes	Aug
SCI Pro-FX 500	Sept
Ross Pedals	Oct
Ibanez HD1000 Harmonics	
Delay	Nov
Carlsbro AD1 Echo	Dec
GUIDDIO ADTEONO	000
Assessies	

#### Accessories

ACCESSUIIES	
<b>Technical Projects DI Boxes</b>	sMay
Boss TU-12 Tuner	May
Hohner Harmonica Pickup	
Systems	Oct
Doctor Click	Nov

#### PROJECTS

Synblo	Jan
Transpozer (Pt 2)	Jan
Amdek Compressor	Jan
Synbal	Feb
Caltune	Feb
Amdek6into2Mixer	Feb
Shaper	March
842 Meter Bridge	March
Amdek Rhythm Machine	
Kit	March
SyntomII	April
Amdek Metronome Kit	April
MicroMIDI	May
Amdek Flanger Kit	May
Home Studio Active	Í
Speaker	May
Omdac	Juné
Amdek Power Distributer	June
<b>Digital Signal Processing</b>	July
	to Nov
exce	pt Sept
Amdek Delay Kit	July
TapTempo	July
Amdek Phaser Kit	Aug
Synclap	Sept
Amdek Tuning Amp Kit	Sept
Mains Distribution Board	Oct
Amdek Graphic Equaliser	Oct
Software Envelope	
Generator	Nov
Valve Driver	Dec

#### MUSICIANS

Richard Barbieri (Japan) Patrick Moraz Isao Tomita The Human League Klaus Schulze Michael Karoli (Can) Francis Monkman Bernard Xolotl Chris Franke Naked Eyes Gabor Presser Keith Emerson Steve Hillage Arthur Brown Larry Fast Marillion Hans Zimmer **Bill Nelson** Hubert Bognermayr Barclay James Harvest Peter John Vettese John Miles Andrew Powell **Tony Banks** John Foxx Gary Numan Psychic TV Philip Glass Steve Gray (on the DX7)

#### SPECIAL ARTICLES

E&MM	Index 19	981/82	Feb
Novátr	on Revis	sited	Feb
Discot	ek – M	icrophon	e Input
Stag	е		Feb
Organ	Talk –	Portable	
Keyt	boards		March
The Ele	ectronic	Keyboa	rd –
Pt 1			March
Pt 2			May
Pt 3			July

F14	OCT
Equipment Update -	
Chroma/Apple Interface	April
Ambisonics – Audio	
Reproduction	April
Gateway Sound Studio	
Courses	April
Hi-Fi – Cartrldge Design	
Trends	April
Introducing the MIDI	May
Microcomposing with Rola	nd
MC202	May
Guitar Buyers Guide	May
Guide to Echo Unit	
Principles	May
History of the Guitar	
Synthesiser	June
History of Electronic Music	- 0
(Pt 9 – Karlheinz	
Stockhausen)	June
Yamaha DX Keyboards	July
Yamaha Dealer Report	July
MIDI Dump (Spectrum/Prop	bhet
600)	Aug
Keyboard Talk - Leslie	
Speakers	Sept
SCI's Prophet T8 In Focus	Sept
London College of	
Furniture	Sept
Which Synth? (Guide)	Sept
Yamaha DX1	Oct
Institute of Communication	n
Arts Vancouver	Oct
The Guitar Industry – An	
American Overview	Oct
Psychology of Music - Pt 1	Oct
- Pt2	Nov.
Personal Keyboard Special	Dec
Inkeys Cassette Magazine	Dec

Oct

Pt4

#### FACT FILE

Jan

Jan

Feb

Feb

March

March

March

March

March

April

April

May

June

June

June

July

July

Aug

Aug

Aug

Sept

Oct

Oct

Nov

Nov

Dec

Dec

Dec

Dec

Richard Burgess, Roland Orzabal, David Lloyd March Scarlet Party April

#### HOME ELECTRO-MUSICIAN

Mark Shreeve	Feb
Rikki Sylvan	April
Reg Webb	June
Ron Berry	July
Rudiger Lorenz	Aug
BrianWhiting	Sept

#### ELECTRONIC MUSIC ENGINEER

Tuning & Calibration (Pt 2) PPG Designers Interviewed	Jan Feb
Dave Rossum, E-mu	
Systems	April
Power Amp Surgery	June
New CEM 3372 Chip	
Applications	July
Valve Surgery Explained	Aug

#### WORKSHOPS

Warre Colum	n Cann's Drum	
Pt 4		Jan
Pt 5		Feb
Pt 6		April
Pt7		June
Pt8		July
Pt9		Sept
Pt 10		Nov

E&MM



Jan

April

Making Notes Counter Melodies Chord Symbols

#### How To Write A Rock Sona

Melodies	March
Putting Words To Music	April
Rhythmic & Harmonic	
Structure	June
Form & Structure	July
Arranging Sheet Music	Sept

#### **Guide To Electronic Music** Techniques

Performance Controls (Pt 3) Feb The LFO June Glissando & Portamento July Poly Portamento Sept

#### **Advanced Music** Synthesis

Oynanoono	
Oscillator Modulation	Fet
Sample & Hold	July
Voltage Controlled Filters	-
Pt 1	Aug
Pt 2	Sep
Envelope Generators	Oc
Sequencer Anatomy	No
Trigger, Gate & Clock Pulse	sDec

#### **Circuit Maker**

Oncurt maker		
Sawtooth Processor	Apri	
Graphic OscIllator	Apri	
Casio Modifications	June	
Guitar Headphone Amplifie	er Oc	
Auto Switchover	OC	
Real-time FM Harmonic		
Generator	Nov	
Music Transcriptions		

Ultravox 'Hymn'	Jan
Naked Eyes 'Voices In My	
Head'	April
Bill Nelson 'The Real	
Adventure'	Aug

#### Sound On Stage

The PA Console	April
LEDs, Usage & Abusage	June
Stage Mixers	Aug
Mixer Front-ends	Nov

#### **Studio Sound Techniques**

Mixing Consoles	Feb
Tape Machines	March
Tape Playback Alignment	July

#### Hot Wiring Your Guitar

Bypass Switching	Feb
Series Wirlng of Pickups	April
An Active Bass	June
New Pickups for Old	Oct

#### MISCELLANEOUS

Studio Fo	ocus			
Amhurst St	udio			
(Massac	husetts)		June	
Pyramid 8-t	rack Studio	)	July	
Ambience 16/24-track				
Studio			Aug	
Goldsmiths College Electronic				
Music St			Sept	
Durham University Electronic				
MusicSt	udio		Dec	
E&MM	FEBRUAR	Y 198	34	

#### **Video Tech**

Thomas Dolby (Pt 2)	Jan
Molinare Video Studios	July
Watershed Arts &	
Communication Centre	Oct
Making of a Rock Video	
Promo	Dec

#### Industry Profile/Talking Shop

onop	
Sequential Circuits	Jan
Capital Keyboard Centre	Jan
Don Larking	March
London Rock Shop	April
Honky-Tonk Music	May
Simmons Electronics	June
Carlsbro Sound Centres	July
Rock City Music	Aug
Moog Profile	Nov
Jones & Crossland,	
Birmingham	Nov
MPC Electronics	Dec

#### **Music Shows**

Ars Electronica	Jan
Frankfurt Preview	Feb
Hand On Show	Feb
Frankfurt Music Messe -	-
Pt1	March
Pt 2	April
IMS Preview	May
APRS Preview	June
All Electronics Show	June
IMSNews	June
APRS & Over The Road	
Show	Aug
NAMM Report	Aug
British Music Fair Report	Sept
ABC Sandown Report	Nov
Hands On Show Preview	Nov
Home Entertainment Sho	W
Report	Nov

#### America

America	
Crate Combos, Fender	
Concert Series Amps,	
Pearl Mics, MXR Omni	Feb
Korg Poly 61, Pearl	
Effects, Fender Bullet	
Guitars	larch
SCI Prophet 600 & T8,	
Korg Poly 61, Oberheim	
OB-8	April
Ripley Guitars, Peavey	
Guitars, Roland SH-101,	
Shure & Pearl mics	May
Ibanez Roadstar II Guitars,	
Crumar Roadrunner 3,	
Buchla 406 Pianos	June
Loudspeakers, Effects,	
Roland Compu-Music	July
Jupiter-6, Cube Chorus,	
Guitars, Mixers	Aug
Shure Mics, Electro-voice	
mixers & stage system;	
MXR effects	Sept
Speakers, PA Systems,	
Effects	Oct
Electro-harmonix Digital	
Looping Recorder, Crate	
Amps	Nov
Blueprint series guitars,	Dee
Ampeg Amps	Dec

#### COMPUTER MUSICIAN

#### Macro Music -International Course Making Music on Mainfra

iviaking iviusic or	Ivianname
Computers)	
Pt1	Jan
Pt 2	April
Pt 3	June
Pt 4	Sept
	,

#### **Micro Music**

Analogue to Spectrum to	0
Analogue	Jan
Amdek Compu Music/Sh	narp
Micro	Feb
Rhythm Sequencer for	
MZ80K	March

#### Sounding Out The Micro

Pt1	Sept
Pt 2	Oct
0.4.1.1	

#### CAMI Pitch Training on the BBC Sept Micro Education Music Software from USA Oct **Chip Chat**

#### 6581 SID Sept

#### **Music Composition** Languago

Sept
Nov

#### **Special Articles**

Softmuse - Auto	
Composer/Acorn Atom	Feb
Oric-1 Micro Review	March
Speech Synthesis	Oct
Which Micro? - Pt 1	Nov
— Pt2	Dec
Musix 81 Composer &	
Drummer (Sinclair ZX81	) Dec
Decillionix DX-1 Digital	
Sound Effects System	Dec

#### **GENERAL REVIEWS**

Concerts	
Tangerine Dream,	
Hawkwind, Fashion.	Jan
George Duke, Stanley	
Clarke, Pat Benatar,	
AMM.	March
Helden, Laurie Anderson,	
Fad Gadget, The Enid.	April
10CC, LGT; Mainframe,	
Boddy.	May
Klaus Schulze & Rainer	
Bloss, Tim Souster.	June
Steve Hackett, Bernard	
Szajner.	July
David Bowie.	Aug
Peter Gabriel.	Sept
UK Electronica.	Nov
Judie Tzuke, Tangerine	
Dream, Depeche Mode,	
Dio.	Dec

#### Records

D:	aevid Allen Charly, Neu,	
	Louis Clark, Whitesnake	9
	John Lennon Collection.	Jan
N	euronium, Rush, Marillior	۱,
	Tangerine Dream, Eloy,	
	Wendy Carlos, Synergy,	
	Wolfgang Duren.	Feb
Je	an Philippe Rykiel, Neal	
	Schon & Jan Hammer,	
	Amon Duul II, Earthstar,	
	Deluxe A, Nash the Slash	h,
	Fotostat, Thomas Leer, M	

Gabor Presser, Robert Gorl, John Watts, Duet Emmo. April
Pink Floyd, Data Opera,
Uropa Lula, Rick Wakeman, Big
Amongst Sheep, Helden. June
Rolf Trostel, Edgar Froese,
Shoc Corridor, Eloy, Peyr,
Peyr, Roy Finch, Martin
Kershaw, Danielle Dax, Orchestral Manoevres,
Dome, Kajagoogoo, Sex
Gang Children. July
Peter Gabriel, Bill Nelson,
Magnum. Aug Asia, Duet Emmo, John
Miles, Kate Bush.
Kraftwerk. Sept
Mark Shreeve, Ian Boddy,
Various Artists, Crozier
& The Generator, Be-Bop Deluxe, Brian Eno.
Philip Glass,
· · · · · · · · · · · · · · · · · · ·
Hubert Bognermayr, Gary
Numan, New Order,
Numan, New Order, Midge Ure/Mick Karn,
Numan, New Order, Midge Ure/Mick Karn, Cabaret Voltaire. Oct
Numan, New Order, Midge Ure/Mick Karn, Cabaret Voltaire. Oct John Foxx, Red, Virginia
Numan, New Order, Midge Ure/Mick Karn, Cabaret Voltaire. Oct
Numan, New Order, Midge Ure/Mick Karn, Cabaret Voltaire. Oct John Foxx, Red, Virginia Astley, Mainframe, Gang of Four, Depeche Mode, Heaven
Numan, New Order, Midge Ure/Mick Karn, Cabaret Voltaire. Oct John Foxx, Red, Virginia Astley, Mainframe, Gang of Four, Depeche Mode, Heaven 17, The Wake, Herbie
Numan, New Order, Midge Ure/Mick Karn, Cabaret Voltaire. Oct John Foxx, Red, Virginia Astley, Mainframe, Gang of Four, Depeche Mode, Heaven 17, The Wake, Herbie Hancock Nov
Numan, New Order, Midge Ure/Mick Karn, Cabaret Voltaire. Oct John Foxx, Red, Virginia Astley, Mainframe, Gang of Four, Depeche Mode, Heaven 17, The Wake, Herbie Hancock Nov Yello, Helden, The Cure,
Numan, New Order, Midge Ure/Mick Karn, Cabaret Voltaire. Oct John Foxx, Red, Virginia Astley, Mainframe, Gang of Four, Depeche Mode, Heaven 17, The Wake, Herbie Hancock Nov
Numan, New Order, Midge Ure/Mick Karn, Cabaret Voltaire. Oct John Foxx, Red, Virginia Astley, Mainframe, Gang of Four, Depeche Mode, Heaven 17, The Wake, Herbie Hancock Nov Yello, Helden, The Cure, Tangerine Dream, Eddie

#### Videos

Grace Jones	March
The Tubes, The Strangle	ers April
Video Rock Attack,	
Imagination in Conce	ert May
Soft Cell, Human Leagu	le June
Duran Duran, Japan	July
Barclay James Harvest	Aug

#### **Books**

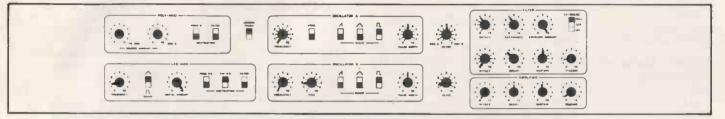
DOOKS	
Southall Abbey Road	
Trowsdale & Turner Sharp	
Software Techniques	
Terrell & Simpson ZX81	
User's Handbook.	Jan
Bristow Synthesisers: An	
Easy Explanation;	
Schrader Introduction to	
Electro-Acoustic Music.	Feb
Hartnell ZX Spectrum	
Explored	
James Art of Program-	
ming the ZX Spectrum	
Albrecht TRS-80 Colour	
Basic	
Penfold How to get your	
Electronic Projects	
Working	
Penfold 30 Solderless	
Breadboard Projects	
Michaels International	
Diode Equivalent Guide	
Penfold Multi Circuit Board	1
Projects.	April
Sawyer Vibrations: Making	
Unorthodox Musical	
Instruments	
Hammond The Musician	
& The Micro.	June
Klein Electronic Music	
Circuits	
McLein/Williams/Williams	
The ZX Spectrum	
Simpson ZX Spectrum	
User's Handbook.	July
Steward Introducing the	
Dots.	Aug
	07

## RN.PATCHLUDRN.PA

This month we are concentrating on bass sounds. This is an increasingly important area of the synth players 'vocabulary', especially in bands where there is no bass guitar player. Not only can it be tricky for a keyboard player to think 'bass-line', but satisfactory programming of a suitable sound can be very demanding. The reason for this is that when a sound is played in low register, virtually all the harmonics are in the audible frequencies (at higher registers the human ear cannot hear them), and so we can hear everything that is (or isn't) going on. You will all have noticed that a good sound taken down a few octaves can begin to sound thin and lacklustre. The reason for this is often that when the sound was programmed, the higher harmonics (then inaudible) were not catered for.

So how can we set about making our bass sounds more Interesting? Firstly, if we want more high harmonic content, we can open up the filter, either manually (using the Filter Cut-off Frequency Control) or automatically (using the Filter Envelope Amount Control). Of course, this all dependant on there being some high harmonics to listen to. This will depend on the basic waveforms selected. The best two source waveforms to have on the oscillators are sawtooth (ramp) wave or a pulse width-modulated wave (PWM as it is often referred to). On some synths this is available automatically, but on most you will have to program it by routing a slow LFO triangle wave to the Pulse Width of both oscillators once Pulse (or Square if pulse is not available) has been selected.

Here is an example of a beefy bass sound on the Prophet 600 using this technique:






Note the other techniques that have been used to 'fatten' up the sound: the two oscillators have been slightly detuned (using the Fine control on Osc B) and Unison Track has been selected. This causes all 12 oscillators to play the note struck on the keyboard, which now works monophonically, single-triggering, low note priority (just like the Mini-Moog, which is still the standard bass-line synth for many people).

This patch also shows the usefulness of a 2ADSR synth. Here the Filter Envelope is being used to reduce the brightness (an effect exaggerated by the Resonance setting) more quickly than the volume (compare the two Decay settings), which gives the sound a more punchy percussion quality ideal for rhythmic patterns.

On this patch for the OB-8 by Oberheim demonstrator Todd McKinney, we can see some of the same techniques being used. Note the use of Page Two to bring in the LFO vibrato on oscillator 1 (Attack Mod 1 Control).



Of course, this patch can be tried on any of the Oberheim polysynths (OB-X or OB-Xa) as well, because of their 'family' similarity, and the only thing that will change is that the LFO mod will not be delayed. Try setting up this mod on the right hand lever instead, and then introduce it yourself after you have played the note.

Finally this month, we have help for those of you who are still struggling to program your DX7s with those old synth sounds. Here is a bass sound by Martyn Phillips (you may remember him from Java, our tape of the month in September). This is a hard 'syne'-type bass sound which makes use of the touch sensitivity of the keyboard to modify the pitch.



Funk Bass for DX7										
									Source: Martyn I	Phillips
			Oper	rator I	Numbe	rs				
Paramater	Value	Parameter	1	2	3	4	5	6	Parameter	Value
Algorithm	8	Operator Freg.	1	5	1	5	1	4	Pitch Envelope	
Feedback	5	De-tune	0	45	0	0	0	0	Rate 1	NA
LFO Waveform	Triangle	Rate 1	99	99	99	99	99	4	Level 1	50
Speed	35	Level 1	99	99	99	99	99	93	Rate 2	NA
Delay	0	Rate 2	62	34	62	42	45	62	Level 2	50
TMD	0	Level 2	0	71	95	84	95	79	Rate 3	NA
AMD	0	Rate 3	.23	0	23	7	0	60	Level 3	50
Key Sync.	Off	Level 3	84	53	84	0	0	0	Rate 4	NA
Pitch Mod. Sens.	3	Rate 4	58	0	58	40	0	55	Level 4	50
Amp. Mod. Sens.	0	Level 4	0	0	0	0	0	0	Keyboard transpose	C2
All Operators	Frequency (Ratio)	Break Point	NA	NA	NA	NA	NA	NA		
Key Sync.	On	Left Curve	NA	NA	NA	NA	NA	NA		
, , , , , , , , , , , , , , , , , , , ,		Right Curve	NA	NA	NA	+ Lin	-Lin	NA		
		Left Depth	NA	NA	NA	0	0	NA		
		Right Depth	NA	NA	NA	12	20	NA		

For those of you who still don't understand what's going on here, don't despair. Martyn is preparing an article for next month's issue which examines programming techniques on the DX7 in greater depth. In the meantime, keep sending us your patches, so we can cover the largest range of synths and the widest variety of sounds.

#### E&MM

#### PATCHWORKPATCHWO

In this new feature we will be examining just how certain sounds can be created on particular synths. There are two reasons why we feel this to be useful. Firstly, no amount of in-depth synthesis theory, however thorough and well explained, can be applied completely to an individual make of synth. On modular systems it is perfectly possible to add more modules if your set-up doesn't cater for the required hardware (be it oscillators, filters or whatever) needed for a particular patch. But on a polysynth, if there is one oscillator too few or no filter envelope there is nothing you can do. So we have tied the patches down to particular synthesisers.

The second reason is that certain synths often have little peculiarities which can be made to do a particularly useful job in a certain sound and we will be endeavouring to highlight this where such idiosyncrasies exist.

We hope to use many sources to make this regular feature as widely reaching as possible, ranging from Factory presets and ideas from manufacturers, through sounds programmed by E&MM staff and regular contributors, to those submitted by you the reader. We also want to cover a wide range of synths be they brand new or old falthfuls. So if you have an unbelievable crumhorn patch for the DX-7, an authentic sax for the Wasp, or a sound no-one has ever heard before, send it through to us (in as comprehensible a form as possible) and mark your envelope 'Patchwork'. All sources will be credited, so here's your chance to appear alongside the big names!

As far as the patches are concerned, don't take them as gospel! Individual instruments of the same make and model number still vary from one to the next, so if the patch doesn't sound quite right, feel free to tweak the settings. No patch is unimprovable, however respected the source. If you don't have access to the actual synth in any patch, this doesn't mean you can't try out this patch on a similar machine. As long as the basic format is the same, it should work. You never know it may actually sound better!

To set the ball rolling here is a look at how more authentic brass sounds can be created. We are beginning with a patch for the Poly 61 as the way this synth is programmed draws attention to every parameter and the role it plays in creating the final sound. FEBRUARY 1984 E&MM 89



Following on from our successful series 'The Psychology Of Music', we invited lan Cross of the Centre for Arts and Related Studies at the City University, London, to submit an article introducing the science and its significance to the way in which we compose, play, perceive and understand the various different musics that currently exist.

usic is a complex, difficult-todefine phenomenon. Perhaps the best available definition of it is that music is whatever activity involving sound that a culture/community/subculture/elite/A&R man judges to be music. Such a definition is not as flippant as it may seem; globally, a wider range of musics than had ever been previously acknowledged to exist is simultaneously available. The questions to be asked in an attempt to comprehend all these musics have to be: Are there any factors common to all of them? And if there are, how can we best investigate and describe them?

Two instantly obvious factors are people and sound. Sound is measurable, and human physiology doesn't vary that much from culture to culture. So some investigation of how we hear and how we produce sound might give us a third common factor: the physiological constraints on what we can hear and what we can do to produce sound. Going further, the processes of human thought seem to share many common features across communities and cultures. So, joining together these human factors, our understanding of human perception, cognition (thought processes) and performance are of central importance in understanding our multiplicity of musics.

If we can listen to a sound purely as a sound, without necessarily associating it with an object producing it, we find few qualities of the sound as easy to describe as shape, size and colour are in seeing an object; when we see an object, we feel that we can see certain properties in it which are physically measurable. This doesn't seem to be the case with sound.

E&MM FEBRUARY 1984

But what about pitch, or loudness? Well, pitch can be related roughly to the frequency of a sound, that is, the number of times the changes in direction of air pressure gradient which constitute the sound occur per second. What if the sound only lasts a millisecond? What if there's more than one frequency present in the sound? And, though loudness is related roughly to the amplitude of the changes in pressure constituting the sound, a low-frequency sound will seem softer than a mid-frequency sound of the same amplitude. Loudness also depends on context; a brick dropped in the hush after a solo violin concert just before the applause will obviously seem louder than a brick dropped in a hush (?) following Einsturzende Neubauten's farewell chord. So the relationship between what we hear and the physical corelates of what we hear is not particularly simple.

Many of these relationships have, however, been more or less worked out. We can now measure the frequencies and amplitudes present in a given sound, perform some calculations, and tell which pitch (if any) the sound is likely to be heard as having. Such knowledge is important and useful; unfortunately, it doesn't enable us to answer many questions about music. The reason for this is that most research aimed at finding out how we relate the subjective attributes of pitch and loudness to the physical attributes of frequency and amplitude uses a very small range of sounds in its experiments. The method used usually involves presenting a listener with two or three sounds at a time, varying the physical relationships between the

sounds and measuring the listener's responses to the changes in the physical, acoustic relationships (frequency etc.) between the sounds. This psychophysical or psychoacoustic approach to sound tells us how we hear, but doesn't tell us much about how we hear music, as almost all musics comprise more than just groups of two or three different sounds.

'Most musics can be sald to consist of a balance between change and stasis.'

So another possible factor common to different musics must be considered: structure. Most musics can be said to consist of a balance between change and stasis; while one element (eq. rhythm) stays the same, a second (eg. pitch range) may change, and vice versa. Alternatively, all elements of a plece of music may change simultaneously, or all may stay constant. Leading on from this is the Idea of a piece of music having a clearly defined beginning, middle and end. However, not all pieces can be said to have clearly defined shapes in time; although a classical symphony or a three-minute single may have selfevident beginnings and ends, other musical forms such as a traditional Javanese gamelan piece or a twelvebar blues can always occur 'one more time'. This leads to the idea of repetition, which (unlike closure, or definite structural ending, does seem common to almost all musics, though occurring In a variety of ways. Repetition is easily heard as the essence of gamelan music and of the music of recent Western composers such as Philip Glass or Steve Reich, whereas a piece of serial,

atonal music may be heard as always changing and never repeating (although consisting almost entirely of 'repetition'). The 'repetitions' in serial music can be thought of as transformations rather than simple repetitions: a transformation of musical material being at its simplest a varied repetition. Transformations may vary the original material (eg. a tune) so much that it becomes unrecognisable, by, for Instance, slowing it down or playing it backwards.

The ideas of change, closure, repetition and transformation may seem too abstract or too simplistic to help us understand our musical bahaviour. They do, however, help us to describe and define aspects of music which can't be defined in purely physical terms. Perhaps the most explicit example of this is in relation to melody (common to many, but not all, musics). A physical description of a melody could only exist in terms of a list of frequencies, frequency ratios, amplitudes and durations in time. The physical descriptions of performances of 'My Way' by Frank Sinatra and Sid Vicious would differ in almost all respects. Yet the two performances would probably be perceivable as being of the same song, even if the words are not considered. What is unaccountable for in physical or even psychophysical terms is not particularly that two different series of events (frequencies, etc.) should be heard as similar, but that a series of events should have (or be heard as having) some specific identity as a 'melody' in the first place. This is only accountable for in terms of broad human capacities to integrate (connect) events in time and to comprehend structure - deriving or imposing it - in such series of events. One framework within which these capacities can be investigated is contemporary cognitive psychology.

The cognitive psychology of music is probably best defined not in terms of what do we know about how we experience music?' but in terms of 'how do we know about how we experience music?' Although the psychology of music is to some extent a body of knowledge about how people experience music, that body of knowledge is constantly changing under the pressure of new ideas and experimental results. The psychology of music consists primarily of models of how we interact with music and of methods for testing the validity of these models. Current psychological models of how we comprehend and act on our surroundings tend to view the process of comprehension as interactive; that is, what we perceive is not determined solely by what exists in our surroundings but also by our ability to impose or extract structure and information selectively from the surrounding world. 92

These models have particular implications for our experiences in listening to and performing music.

One such simple implication is that music will make sense according to how we derive structure from it, which

'Someone familiar only with Verdi operas may not be able to make sense of a North Indian raga. they may therefore dismiss it as not being music.'

could be considered dependent on our previous experience of music based on similar principles. So someone familiar only with Verdi operas may not be able to make sense of a North Indian raga (or vice versa); they may therefore dismiss it as not being music. In this case the components which a culturally-skilled listener would identify as occurring in music and as constituting musical structure would be unavailable to a listener unfamiliar with that culture, so that musical structure would seem incoherent or even absent. Similarly, a classically-trained violinst attempting to play traditional fiddle music might find that, although all the notes were there in the right order, their performance didn't sound guite right. What is important in classical violin performance (quality of tone, etc.) might not be important or appropriate to fiddle music. So although the violinist might be able to make some sense of the fiddle music, it may be distorted to fit the violinist's own musical awareness.

So musical structure can be thought of as dependent on at least two factors; the physical phenomena (sounds) constituting the music, and the listener's or performer's ability to comprehend the structure of the sound. As both musics and people vary widely, the terms in which music and people's ability to comprehend it are defined psychologically have to be very general. Hence the use of such terms as 'change', 'closure', 'transformation' etc., which are applicable to a wide a range of musics, and terms such as 'memory' and 'attention', which can be seen to underlie a wide range of human cognitive abilities. Because of this variation between people, experiments on, say, perception have to test numbers of people and have to express their results as tendencies, eg. that most people, most of the time, would perceive such-and-such a piece in such-and-such a way.

In spite of, or perhaps because of, this generalisation, the study of musical cognition has revealed a range of specific principles which could apply in many musical perceptions and performances. For example, in describing the perception of a succession of notes as a melody we can refer to the relation of the notes to an overlearned schema (such as a scale), to the likelihood of successive notes being perceived as connected or 'streamed' (decided by the relative separation in the time and pitch domains), and to the resultant melodic contour. Each of these principles (reliance on overlearned schema, stream and contour formation) seem to be fairly general and can themselves be referred to even broader cognitive principles such as category formation and selective attention. So ideally, purely musical concepts such as scale, key, metre and harmony have to be broken down into very general terms before we can either explore them or begin to understand them in psychological terms.

'Cognitive psychology is not the only way in which to investigate our experiences of music; it doesn't explain why some music is judged 'better' than other music.'

Of course, cognitive psychology is not the only (and frequently not the best) way in which to investigate our experiences of music. Coanitive psychology doesn't tell us why we make or listen to music; it hints at but ultimately doesn't explain why different cultures produce different musics. But then, it's not intended to. To a large extent, phychology has its own appropriate domain of enquiry. For a psychological understanding of a particular aspect of music to come about, that aspect of music must be expressed in terms which psychological models and methods can be used to investigated anthropologically or sociologically: others, such as musical value judgements, might be better approached via aesthetics or musicology.

However, psychology does have a bearing on all these questions, since at the centre of psychology is an attempt to understand the consciousness which asks the questions. It is not so much the question itself as the form in which it is asked which makes it amenable to psychological investigation. Currently, the study of psychology of music is still in its infancy. Although the human experience of music has been the subject of analysis for over two thousand years, it is only relatively recently that the aim of that analysis has become the understanding of human experience of music which currently co-exist, and are constantly coming into existence. For one of the constant features of music and of our experience of it is change: to misquote an all-too-well-known politician, 'there is always an alternative'.

Ian Cross E&MM FEBRUARY 1984 E&MM



## Professional Loudspeakers

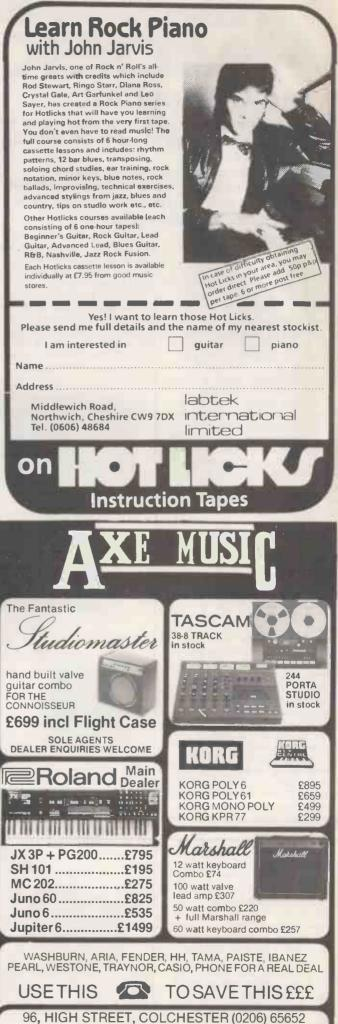
A new addition to the HE series from McKenzie. A high efficiency, general purpose, 10" drive unit capable of producing a massive 200 watts R.M.S. which would prove a useful addition to any discerning DJ or musician's sound system.

All the units are built on a new precision engineered pressure die cast aluminium chassis developed to improve and optimise performance, featuring quick release push button connectors.

All the HE series have the same durable high quality black finish and have a recommended retail price of around £100.00 for the 15" and 12" units, and £60.00 for the 10" 200 including V.A.T.

For further details cut out coupon and send to: Kevin Mart, McKenzie Acoustics Ltd., Albion Drive, Thurnscoe, Rotherham, South Yorkshire. S63 0BA. Tel: (0709) 898606. Name

Address



41-43 ST NICHOLAS STREET, IPSWICH (0473) 54996



A high quality percussion unit which can be built with the minimum of technical difficulty in a few hours.

- Useful handclap percussion sound
- Triggered by hand, stick or external input

Variable tone colour (resonance frequency) Variable reverberation effect

he handclap sound seems to have become a natural part of any percussion setup, acoustic or electronic. The Amdek handclap will provide an acoustic drummer with this percussion sound, where the sturdy pad can be struck directly with a drumstick. The trigger input socket also allows the unit to be used with an electronic percussion machine, or even a computer. Alternatively the pad can be struck with fingers, making It a useful addition to drum machines like MPC's 'The Kit', or Mattel's Synsonics.

Apart from a sensitivity control, a 'dry' control determines the resonant frequency of the clap sound. The 'hall' control introduces a variable degree of quite convincing simulated reverberation.

#### The Kit

The Amdek HCK-100 Handclapper Kit comes in bubblepack form, complete with all parts, a spanner for tightening nuts and a detailed instruction sheet. The extra tools required are a 15 to 30W fine-tipped soldering iron, wire-cutters and strippers, small pliers and a cross-head screwdriver. A PP3 battery powers the unit. although an external DC9v input jack is also provided.

Parts identification is best done by first laying them all out so that they can be checked off one by one, using the component drawings in the handbook for guidance. Step-by-step assembly commences with the preparation of the eight lengths of coloured wire, using the scale provided in the handbook. These are then soldered to the three potentiometers. After cutting to length and preparing the battery snap and piezoelectric pickup wires, these and the pot wires are soldered to the pads on the ready-built PCB assembly, as shown in steps 1 to 6.

Once the pots are secured to the inside of the case in steps 7 to 9, the piezoelectric pickup is adhered to the underside of the top panel using a self-adhesive foam ring. In steps 10 to 12, the PCB assembly is held in place in the case by means of the jack bushes, which are secured with nuts. A self-adhesive protective film and a self-adhesive foam pad insulate the PCB from the case bottom. A further foam pad serves to restrict the movement of the battery.

Steps 13 to 16 describe the completion of the unit, where the case base is screwed in place and provided with self-adhesive feet and an easy access rubber battery compartment cover,

which doubles as a non-slip foot. All that remains then is to fit the three control knobs and apply the self-adhesive strike-pad to the top surface of the cover.

#### Circuit

The signal from the piezoelectric pickup, resulting from vibrations in the panel due to the pad being struck, is amplified and shaped by IC6, Q4 and Q5. The trigger signal then appearing at the emitter of Q5 is split three ways to initiate three separate envelope controllers. The simple path via D9/R27 determines the overall envelope of the dry signal.

The gated oscillator formed around IC2 produces typically four discrete envelope peaks. Both of these envelopes are combined by Q1 and Q2 to control the gain of the transconductance amplifier, IC1. The sound source is white noise generated by the pseudorandom binary sequencer, IC4 and 5. The noise is bandpass filtered by IC7 at a frequency determined by the 'dry' control, and fed to the transconductance amplifier.


The third envelope path via D8 gates the filtered noise, vla an additional lowpass filter C22/R60 to IC3a. This then becomes the 'hall' signal. The dry and hall signals are mixed and routed to the output by IC3b.

The overall effect is a rapid succession of filtered noise bursts simulating an ensemble of discrete handclaps, followed by a slowly decaying lowpassfiltered noise simulating reverberation. The individual noise bursts are not separately discernible though; the effect is that of a well synchronised cluster of handclaps.

#### Operation

The hand-clapper kit was assembled without any problems and worked first time. If you do have problems however, you can contact the Roland 'Hot Line' on 01-847 1671.

Complete set of parts ready to be checked off.

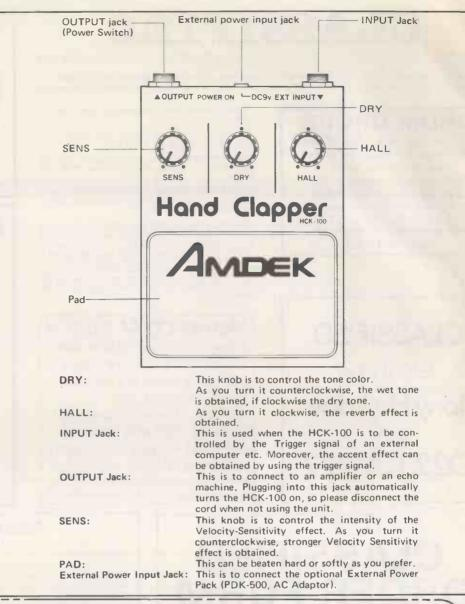


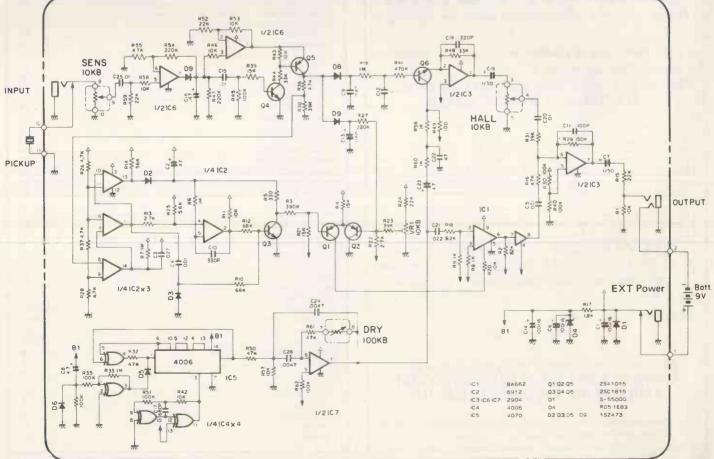
The unit performed very well, producing a good, attractive clap sound. The 'dry' control varies the tone of the sound from a thin clap to a deep, cuppedhand clap. The reverberation effect was found to be quite convincing, particularly with deep clap sounds. The unit was also quite sensitive, enabling it to be triggered with the fingers with the sensitivity control fully clockwise.

Despite suggestions to the contrary in the handbook, the handclapper lacked any useful degree of touch sensitive dynamics, although it was found possible to control the amplitude of the 'hall' signal dynamically to some extent.

#### **Modifications**

Although Amdek do not recommend specific modifications to the unit, the following suggestions might be worth experimenting with. First, since the output level is rather low, you may like to link out R15 to increase it. Secondly, if the clap tone is too thin, changing C24 and 26 to perhaps 0.01uF will deepen the tonal range of the dry control considerably. The third suggested modification is to increase the delay between the bursts of noise. This can be done by increasing the value of R6. Unfortunately, unless R7 is altered by the same amount, the number of bursts will be reduced. Possibly both of these resistors could be replaced by 2M2 presets so that both the length of the cluster of bursts and the burst repetition rate can be independently adjusted. E&MM





## CLASSIFIEI

New rates for 1983: Lineage 34p per word (min. 12 words); Box No. 80p extra. Semi-Display: £1.00 extra. Display: £10.00 per single cm. column.

All lineage advertisements must be pre-paid. Closing date: 5th of month preceding publication. Advertisements are accepted subject to the terms and conditions printed on the advertisement rate card (available on request).

#### **DRUM DROPS**

The Ultimate Drum Track Albums American produced real drum sound backing tracks Volumes 1-5 available NOW! £5.99 per LP inc P&P Please send S.A.E. for track details etc. MUSTANG RECORDS & TAPES P.O. Box 139 High Wycombe Bucks HP13 5LH



#### TRANSCENDENT DPX professionally built, £195. Tel: (0792) 290352.

EMS synthi hlfli effects system, £150. Memory Man chorus/echo, new £50. Tel: 01-788 3491.

DIGISOUND/E&MM digital processing kit, built and working for use with Spectrum, £120 o.n.o. Phone 0742 581442.

KITS AND PCBs for selected back issue E&MM projects. Send s.a.e. for catalogue: Tantek Services, Dept. E&MM, P.O. Box 54, Stevenage SG2 9DQ.

GUERRILLA RECORDING STUDIO -/s a new Central London control-room oriented 24 track studio (Otari/ Souncraft) especially designed for the modern recording and electro-music artist. Inclusive facilities include a Roland JPB, Juno 60, McCB/OPB, TR808, McC202, Linn MkI, Movement MkII Drum Computer, Simmons, and all possible Interfaces. Our rates are very competitive and yet totally negotiable. For further details call 01-286 0642/289 9224.

#### Jignex CD 44 ISOPATCH

A new 19"rack mounting patch panel, designed to offer the advantages of a professional system, at a cost below that of most budget units. COMPACT - 44 sockets, 10 panel height. VERSATILE - Pairs easily normalised. COMPATIBLE - Choice of rear connectors. ECONOMICAL - Only £55 + £2-50 p& p. For further information ring-Parkstone(0202)743640 JSOTRACK P0 Box 18, Poole, Dorset BH14.8EA

#### ATTENTION CASIOTONE KEYBOARD OWNERS WE CAN HELP YOU

Upgrade your CT-1000P with a micro link module. Easily fitted. Link arpeggios and sequences to a drum machine. Eight programmable modes. Modification kit £75.00. Free details write/phone now to:

Micro Musical Ltd, Casiotone Technical Support Laboratory, 37 Wood Lane, Shilton, Coventry CV7 9LA 0203 616760

#### Loudspeaker Cabinet Fittings

From Adam Hall Supplies: Coverings & frets • flight case parts • Celestion power speakers • Rean jacks & fittings • P&N stands Send 30p PO/cheque for Illustrated catalogue

ADAM HALL SUPPLIES LTD Unit M, Carlton Court, Grainger Road, Southend-on-Sea Essex

Celestion Cabinet Handbook Available NOW Extra £1

## CLASSIFIED ORDER FORM

Please insert the advertisement under the heading of

in the next issue of E&MM for.....insertions I enclose Cheque/P.O. for f.... Cheques and Postal Orders should be made payable to:

ELECTRONICS & MUSIC MAKER

1	2	3
4	5	6
7	8	9
10	11	12
13	14	15
16	17	18
19	20	21
22	23	24

ENTER EACH WORD OF YOUR CLASSIFIED LINEAGE IN EACH BLOCK. COST: 34p per word. Underline words required in **bold** (add 10p extra per word)

NAME	•••••				
------	-------	--	--	--	--

#### Send this form together with your cheque to: – E&MM CLASSIFIED, ALEXANDER HOUSE 1 MILTON RD., CAMBRIDGE CB4 1UY

Ads to be received by 5th of Month for following month's issue USE THIS FORM FOR CLASSIFIED LINEAGE ONLY

#### Advertisers' Index

ABC Music	23
Alligator Amps	60
Argent's	
Axe Music	
Bose U.K.	2
Cambridge Rock	85
Capelle Music Ind.	
Chase Musicians	1
Chromatix	
Clef Products	
Eddie Moors	19
ESSP	
Future Music	
Gigsville	
Hammond U.K.	
Hobbs Music	
Honky Tonk Music	13
Jones & Crossland	81
Kelsey Acoustics	
Labtek Int	
London Rock Shop	
McKenzie Acoustic	
Micro Musical	
M.J.L. Systems	55
Monkey Business	37
Monitor Systems	
MPC Ltd	
Music Ground	47
Music Village	43
Oxford Synth Co	
Phonosonics	
Powertran	
Rock City	55
Roland (Amdek)Ol	BC
Roland U.K.	FC
Rose Morris	177
Sequential Circuits	
Siel UK	
Simmons	
Soho Soundhouse	
Sola Sound	
Stix	
Swankit Inst.	
Summerfields	
Tim Gentle	83
Tubby Drums	39
Turnkey	11
Yamaha	



## THE ARTIST'S PALETTE

The artist chooses colors for his palette with extreme care, for it is out of these colors that his art is born. Al Di Meola, an artist unparalleled in his medium, needs colors that he can control and depend on, day after day. That's why Al "colors his palette" with Ibanez signal processors. Ibanez offers the most versatile array of signal processors available, utilizing the best of today's analog and digital technologies. Ibanez signal processors combine performance and reliability with the industry's most cost-effective designs. Visit your authorized Ibanez dealer and discover why more artists are turning to the full spectrum of Ibanez signal processors.



Look for this banner at your authorised Ibanez dealer.

## for Creative Musicians...

### Hand Clapper Kit (HCK) 100

Control the output level by varying the force of the pad strike; you can obtain any hand clapping you like.
An external signal jack is provided to control the HCK-100 with signals from the external systems like synthesizers or drum machines.

• Control the acoustic field with hall control, and the tone of clapping with dry control to get clapping tones you want: clapping in a big hall or a small studio, dry (crisp) or thick (broad) clapping.



• Select AC/DC operation for your convenience. SPECIFICATIONS

Output load impedance:
 Over 1 kΩ →

• Output level: 1 Vp-p

• Minimum operating input level: 150m Vp-p

• Controls: SENS, HALL, DRY

• Power source: 9V battery, external power source

• Current draw: DC 9V, 8.5mA

• Dimensions: 95(W) x 64(H) x 136(D)mm (3.74" x 2.52" x 5.34")

• Weight: 460g (1 lb.)

Consumers: Questions, Problems, Suppliers? Retailers: Supplies and Re-orders? USE THE AMDEK HOTLINE!

-847



Roland (UK) Ltd., Great West Trading Estate 983 Grest West Road, Brentford , Middx. TW8 9DN

from the manufacturers of: Roland/DIBOSS