

SMPTE CELEBRATES
TRADITION AND TECHNOLOGY

### NEW ARRIVAL

### THE WHEATSTONE A-20



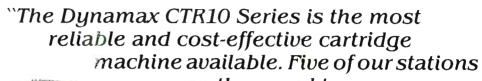
#### THE RADIO CONSOLE ENGINEERING AND MANAGEMENT CAN AGREE ON

Finally engineers confined to tight budgets can choose a console that won't compromise station reliability or signal integrity. After all, the A-20 is a Wheatstone console. It borrows from the componentry and design of our larger A-500 consoles, currently installed in major markets all over the country, from frontline independents to national networks.

The A-20 features modular construction, a fully regulated rackmount power supply, logic follow, full machine control and, of course, an all gold contact interface system. This console has two mic channels and eight stereo line channels, each with A/B source select and program/ audition bus assign (plus cue switches on the line modules). Standard features include program and audition VU meters, digital timer, and a monitor module for control room and headphone functions. Optional accessories include a studio control module, multiple line selector switchbanks and machine control panels, plus a full family of studio turret components.

The A-20 is a perfect choice for stations planning an upgrade in signal quality and control room image. It is also a natural choice for the newsroom. So profit from Wheatstone's experience and reputation—call us today for immediate action!




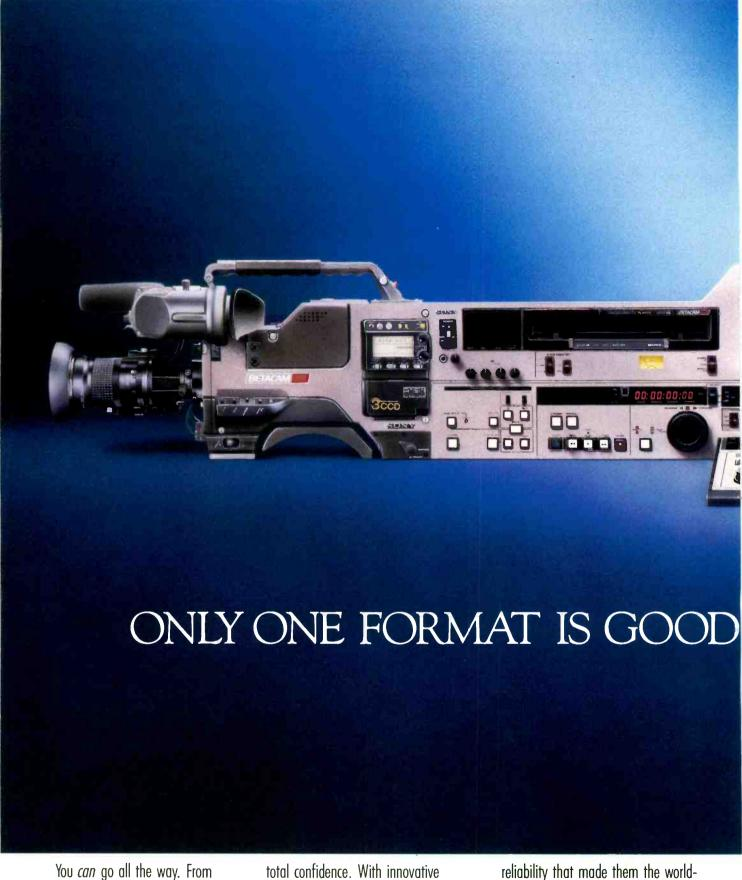


use them and ten more facilities will be reequipped with CTR10s over the next few years as old gear needs replacement."

### Lindy Williams

V.P. Engineering Lotus Communications Corporation





You *can* go all the way. From acquisition to editing to on-air without ever changing formats.

With Sony Betacam SP® products. The total system that gives you total confidence. With innovative products to meet virtually every production need.

Best of all, Sony Betacam SP® products deliver the performance and

reliability that made them the worldwide standard in EFP. As well as ENG. Which is exactly what you would expect from the leader in innovative video technology.



## ENOUGH TO GO THE DISTANCE. SONY BETACAM SP.®

And only Sony offers the most extensive selection of Betacam SP® products available. Which gives you the performance and flexibility you need. Go the distance with Sony Betacam SP® products. There's no telling how far they can take you. To find out more, contact your Sony Broadcast Sales Engineer. Or call 1-(800) 635-SONY.

Sony Communications Products Company, 1600 Queen Anne Road, Teaneck, NJ 07666. © 1989 Sony Corporation of America. Sony and Betacam SP are trademarks of Sony.

SONY

### the **SOURCE**

The DPS-270 Time Base Corrector...
The Last Word in Time Base Correction.



### Well Actually, Here's the Last Word . . . \$2,995.

THE DPS-270 Time Base Corrector. True S-VHS Y/C component processing – at a more than affordable price. The DPS-270 offers S-VHS Y/C and NTSC composite inputs and outputs, as well as a  $5.5\,$  MHz bandwidth. This makes the DPS-270 compatible with any 3/4" VTR that accepts external sync and subcarrier. And the unit also provides Y/C to NTSC encoding and NTSC to Y/C decoding.

A Quasi-infinite window shuttling circuit gives you a stable picture during tape shuttle and horizontal and vertical Y/C delay controls compensate for the Y/C offset inherent in some S-VHS recorders.

The DPS-270 also offers many available and affordable interface options. Like automatic field correction, chrominance noise reduction and remote control.

So for those of you as concerned about value as you are about quality, remember...one last word...\$2,995. As always backed by Midwest.

For more technical and sales information contact your nearest Midwest office.



From Midwest Communications – Exclusive U.S. Distributor.



One Sperti Drive Edgewood, KY 41017 606-331-8990



On the cover: Illustration by Les Katz



RF Engineers: Endangered Species?



35 Special Supplement



#### **Features**

### 24 RF Engineers: Endangered Species?

Why is this challenging career failing to attract young engineers?

### 35 Special Supplement: Microphones, Headphones and Intercoms

In a special pull-out supplement, a look at stereo miking techniques, a survey of headphone technology and designing an optimal intercom system.

#### 56 SMPTE Celebrates Partnership of Tradition and Technology

Celebrating the 100th anniversary of 35 mm film and 50th anniversary of TV, SMPTE promises an instructive look back and an inspirational look forward.

#### **62 SMPTE** Exhibitors

A preview of the manufacturers and products on display at SMPTE.

#### 73 Radio Engineering

#### 73 Radio News

New Modulation Monitor in Use at New York Radio Station

### 74 Control Room Audio Monitoring Design

How well operators hear what they're doing in control rooms is greatly affected by room design. PHASE TRAK 90



Do you really need a cart machine as good as Phase rak 90? In a perfect world, perhaps not. After all, there'd be no tape skew or phase error in an ideal universe. So, you wouldn't need the continuous non-encoded phase correction circuitry\* we developed for Phase Trak 90 cart machines. This BE-exclusive process is so effective, it actually cleans up stereo carts that sound dull on ordinary machines, while assuring consistently clear mono performance. In a perfect world, tape formulation and performance

would be consistent from batch to batch and brand to brand. There'd be no need for the Record/Playback Phase Trak 90's Automatic Tape Analysis system with Learn Mode.

On a fault-free planet, all audio formats would be created equal. Then you wouldn't need Phase Trak 90's superior cartridge guidance system, Phase Lok V head block and CD-quality sound, including our Dynafex® noise reduction system that audibly improves stereo signal-to-noise performance.

And of course, in a perfect world DJs would always treat

cart machines with care and respect. So you could get by without Phase Trak 9C's robust, fully modular design featuring a solid die-cast front panel, machined 1/2"-thick aluminum deck plate, cool DC servo motor drve, Hall effect switches and gold-to-gold interconnects. Phase Trak 90: Quite simply, the best cart machine ever made for the real world. If that's where you live and work, call Bob Arnold at (217) 224-9600, or ask your

tor for more information.

\* Patent Pending

\* Patent Pending Dynafex is a registered trademark of Circuit Research Labs, Inc.

Broadcast Electronics cistribu-



4100 North 24th Street • P.O. Box 3606 • Quincy, IL 62305 Tel: (217) 224-9600 • Fax: (217) 224-9607 • Tix: 250142



Publisher MICHAEL D. BAILENSON

Editor EVA J. BLINDER

Managing Editor T. GWEN GRIFFITH

Copy Editor PATRICK D. O'NEILL

Audio Editor SKIP PIZZI

Contributing Editors RONALD BALONIS, HARRY COLE, DAN DALEY, TIM McCARTNEY ROBERT RIVLIN, ERICA SHAMES

Editorial Assistant ALLAN T. CONYER

Art Director DON KROGMAN

Production Director NICK TARTAGLIA

Northern District Sales Manager

WILLIAM P. DEY Advertising Sales Representative PAMELA S. VAHTER

Western District Sales Manager DENICE NICHOLS

Advertising Manager for Europe JIM PARKINSON Newick East Sussex, England

Promotion Manager STACY AARON

Circulation Manager JOSEPH SCHILLMOELLER

Assistant to the Publisher ANNETTE VIERA

Act III Publishing

President

PAUL DAVID SCHAEFFER

Chief Operating Officer ROBERT C. GARDNER

Senior Vice President, Technical Division KEVIN J. CONDON

Senior Vice President, Corporate Development & Planning MARTHA LORINI

Vice President, Finance & Administration SAM SCHECTER

Controller JOSEPH M. PANNULLO

Director of Marketing Communication JENNIFER WARE

Act III Publishing, Technical Division 401 Park Ave. So., New York, NY 10016 (212) 545-5100 Telex: 64-4001 Fax: (212) 696-4215

Also publishers of: World Broadcast News Corporate Video Decisions

BME (ISSN 0005-3201) is published monthly by NBB Acquisitions, Inc. BME is circulated without charge to BPA BME is circulated without those responsible for station operation and for specifying and authorizing the purchase of equipment used in broadcast facilities in the U.S. and Canada. These facilities include AM, FM and TV broadcast stations, CATV systems, ETV stations, networks and studios, audio and video recording studios, teleproduction facilities, consultants, etc. Subscription prices to others: \$36.00 one year, \$50.00 two years. Foreign: \$50.00 one year, \$75.00 two years. Air Mail rates on request. Copyright 1989 by NBB Acqui-sitions. Inc., New York City. Second class postage paid New York, NY, and additional mailing offices.

POSTMASTER: send address changes to BME, P.O. Box 6056, Duluth, MN 55806.

### **Columns & Departments**

#### 12 Viewpoint

The importance of microphones and headphones belies their typically low purchase price.

#### 15 Update

Roy Stewart Named to New Position at FCC . . . Varian Reorganizes . . . Behr Joins Cubicomp . . . ATSC Defines HDTV

### Tech Watch

The Deafening Roar of Tiny Motors

#### **New Products** 85

BME's expanded product coverage

#### 104 Compute

A Program for 40 Electronic Formulas

#### 108 Spectrum: The Regulatory Environment

FAA's EMI Concerns Threaten Application Interference

### 113 Advertisers Index

#### 114 Business Briefs

Sony celebrates sale of 50,000th three-chip CCD camera.

#### 15 Roy Stewart Named to New Post at FCC



### More and more people are lining up for the Panasonic SVHS Pro Series.

One look is all it takes. And you'll see why more and more people are lining up for the Panasonic® SVHS Pro Series. Because anyone in the market for a high-quality professional video production system, simply can't afford not to look at what the Pro Series can do for them.

Take Cost-Performance. The Panasonic SVHS Pro Series delivers both. By combining the efficiency and systems flexibility of half-inch technology with the exceptional performance of Y/C component signal processing.

The result. A comprehensive video production system that provides two hours of operation on a single cassette. With over 400 lines of horizontal resolution. And signal integrity through five generations.

By now it should be obvious. The closer you look and the more you compare the Pro Series to historical video formats, the sooner you'll line up for the Pro Series. As a Panasonic SVHS Pro Series user, you'll have direct access to Panasonic's nationwide network of engineering, service and technical support specialists. And with over 300 professionally trained dealers, many of whom are self servicing, you'll always get the most out of your Pro Series equipment.


Finally, a professional video format more and more people are lining up for. The Panasonic SVHS Pro Series.

For more information and your local dealer, call your nearest regional office.

Eastern Zone: (201) 348-7620 • Central Zone: (312) 981-4826 Southern Zone:

Dallas Region: (817) 685-1122 • Atlanta Region: (404) 925-6837 Western Zone:

Seattle Region: (206) 285-8883 • Los Angeles Region: (714) 373-7275





### **VIEWPOINT**

The importance of microphones and headphones belies their typically low purchase price.



hen you open this month's *BME*, you'll find something new and different: a special pull-out supplement focusing on the latest technological trends and applications in microphones, intercoms and headphones. We've chosen this unusual format as the best way to bring you, our readers, a closeup look at what's happening in these critical areas of audio technology.

The importance of microphones and headphones belies their typically low purchase price. It may be easy to gloss over "small" items like microphones when specifying a multi-million dollar facility, but to do so is perilous. The ability of a microphone to reproduce sound cleanly and accurately is a critical link in any audio system. Similarly, both studio and field applications benefit from careful consideration of headphone design features.

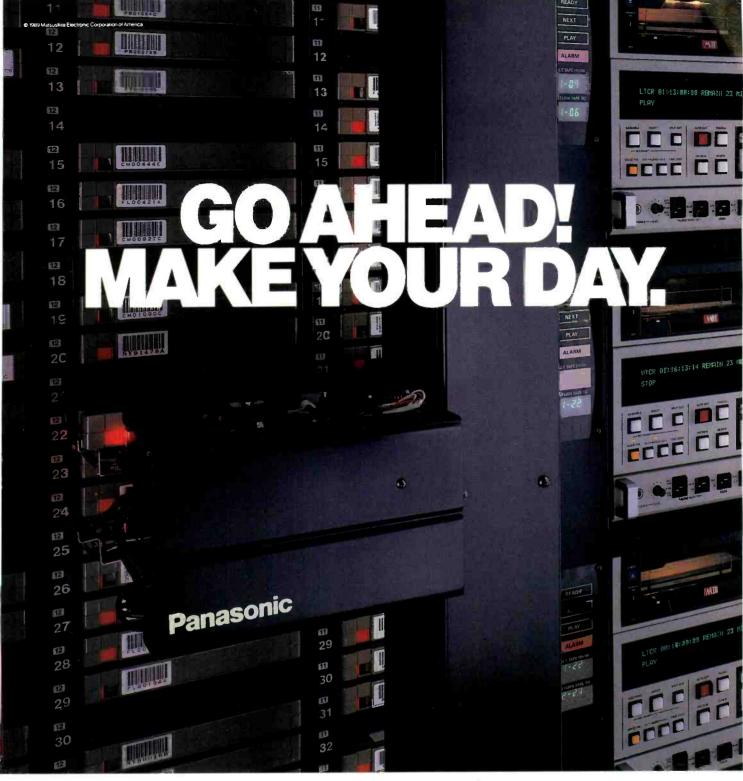
This month's special supplement, therefore, brings you a comprehensive look at developments in headphone technology, written by Dan Daley, an experienced audio writer and frequent contributor to BME's sister publication Mix. In addition, BME's audio editor, Skip Pizzi, offers a discussion of how careful microphone placement can optimize a stereo production, along with a look at the new generation of stereo field microphones.

Just as a signal distribution system ties a broadcast plant together, a well-designed intercom system keeps engineers, producers and talent operating in concert. Specifying a large-scale intercom system is a complex procedure, and omitting any important consideration may have disastrous results on the system's suitability for the application. Dan Daley has outlined the most important factors to take into consideration in designing an intercom system you won't regret.

We hope you'll find this special supplement a useful and edifying addition to BME's usual coverage. In 1990, we hope to bring you several similar supplements on important areas of studio and remote technology. I welcome your comments, reactions and suggestions.  $\blacksquare$ 

Cual. Blinder

Eva J. Blinder Editor



Show Panasonic Broadcast Systems your busiest log, your toughest break. We'll make your day, and we'll make it easier.

Over 25 stations nationwide rely on Panasonic's M.A.R.C. to handle every scheduled playback from I.D.'s, spots and promos to programs and network. M.A.R.C. works elegantly with traffic systems from Bias, JDS, Columbine or Enterprise, and finds trouble long before it hits air. As-Run logs document what ran, when, and if not, why not.

Panasonic Broadcasi Systems Company Field Offices (Northeast) Washington. DC (703) 759-6900: (Southeast) Norcross, GA: (404) 925-6772; (Midwest) Arlington Heights, IL. (312) 991-7325/(317) 852-3715; (Southwest) Fort Worth, TX. (817) 685-1132; (Western) Cypress, CA: (714) 373-7209; (Northwest) (408) 886-7974.

Bias JDS. Coumbine and Enterprise are marks of their respective owners.

Panasonic Broadcast Systems Company, One Panasonic Way, Secaucus, NJ 07094 (201) 348-7671

The M.A.R.C. is one tough customer. Its superior 1/2-inch MII image quality, its street-smart software and its advanced Matsushita robotics make the M.A.R.C. unbeatable.

Panasonic's M.A.R.C. stays ahead technologically. Its VTR interface controls outboard 1 inch VTR's; a new optional Off-Line Cassette Dub System enables dubbing material onto MII cassettes with minimal operator entry.

So, go ahead. Sit down at M.A.R.C.'s keyboard, and let M.A.R.C. make your day.


Panasonic Broadcast Systems

### DYNATECHNOLOGY

new

### Delta 1

- Highest quality video typography
- Dual full-color 32 bit frame buffers
- Full antialiasing; character and symbol rotation
- Free-form, unlimited plane character placement
- Neon, embossed, 3D, "soft shadow", outline, textured characters
- Full range transparency





Proprietary Digital Compositing for Unsurpassed Quality

### TIM CREI

### **UPDATE**

Roy Stewart Named to
New Position at FCC ... Varian Reorganizes ...
Behr Joins Cubicomp ...
ATSC Defines HDTV ... Philips Working on
Simulcast HDTV

### Roy Stewart Named Chief of Mass Media Bureau

lfred Sykes, new chairman of the FCC, is wasting no time nominating members to his staff. One of the first of such assignments to be announced is the appointment of Roy Stewart as chief of the Mass Media Bureau. Stewart, a 25-year veteran of the FCC, was previously the chief of the Video Systems Division of the Mass Media Bureau. He assumes his new duties October 1.

Under the broad spectrum of its regulating authority for radio and television, one of the Mass Media Bureau's main responsibilities is the job of authorizing services—a task carried out primarily through the processing of applica-

tions. Although Stewart declined to speak specifically about any of his long-term goals for the Mass Media Bureau, one of his short-term goals is streamline the processing of applications.

"Particularly in the area of FM, we have a substantial backlog of applications despite the significant efforts of the staff in the FM branch," said Stewart. "By working with the staff and the lawyers who practice for the FCC, I will try to find ways to streamline our processing procedures to expedite our taking action on various types of applications."

The backlogged applications range from those seeking permission to start new FM radio stations to those stations that want to make alterations in their existing facilities.

Stewart, who started working for the FCC in 1965 in the television branch, was appointed chief of the Transfer Branch, which is in charge of the sale of radio and television stations, in 1974. Five years later, Stewart was made the chief of the Broadcast Bureau's Renewal and Transfer Division.

In 1982, following the reorganization of the Broadcast Bureau into the Mass Media Bureau, Stewart was made the chief of the new Mass Media Bureau, Video Services Division, where he remained until his recent appointment.

Stewart earned his Bachelor of Arts degree in 1960



from the University of Virginia and in 1963 earned a J.D. degree from New York's Cornell University Law School.

### Varian Reorganizes

In a move expected to have little direct impact on the broadcast industry, Varian Associates, Inc. has announced a major realignment of its operations and management structure. According to the company, the change reflects a significant shift in its strategy. Varian will now focus on growth opportunities in semiconductor equipment, analytical instrumentation and medical products.

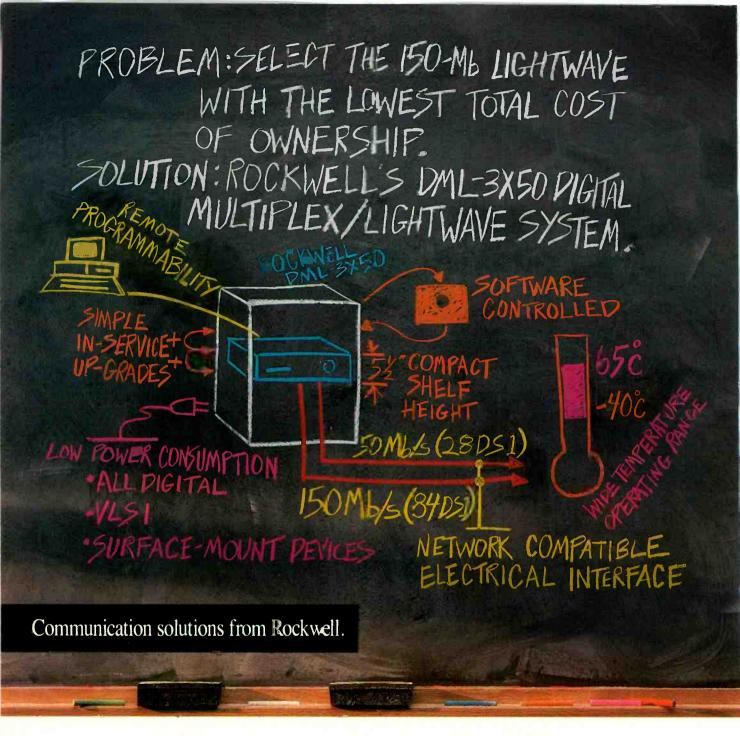
The organizational move will divide the company's

four communications-oriented entities into two groups.

According to Laurie
Alire, manager of corporate
communications for Varian, the company is reshaping its organizational
structure to group similar
activities together primarily based on end use.

"This realignment has been done according to whether the specific group manufactures a system or a component that goes into the system," she said.

The newly formed Components Group will consist of the Microwave Power



Before buying a 50-150 Mb light-wave transmission system on price alone, consider what that unit's limitations might cost you in the long term. Then consider the advantages of Rockwell's DML-3X50, the most advanced muldem/lightwave system available.

The DML-3X50 offers intelligent and economical solutions to your requirements for fiber hubs, lightwave terminals or repeaters, DS1 or DS3 drop-and-insert, or stand-alone muldem applications. In all of its configurations, the Rockwell system takes up less space. It's also more reliable and consumes less power due to its extensive use of VLSI and surfacemount technology.

Other factors contributing to the DML-3X50's lower total cost of

ownership include: Advanced software design • Local and remote provisioning • Temperature-hardened • DSI/DS3 clear channel • OSS interfaces — serial and parallel • Economical in-service expansion.

For more information, write to Dept. DML, Network Transmission



Systems Division (NTSD), Rockwell International Corporation, P.O. Box 568842, Dallas, Texas 75356-8842. Or call (214) 996-NTSD.



...where science gets down to business

Newark, California (415) 651-0708 · Denver, Colorado (303) 740-6310 · Old Saybrook, Connecticu (203) 388-2455 · Tucker, Georgia (404) 938-5300 · Des Plaines, Illimos (312) 695-513 · Karsas Gry, Missouri (816) 941-4640 · St. Lous, Missouri (314) 621-4007 · Oakton, Virginia (703) 359-8126 · Ontano, Canada (416) 877-0191 · Seoul, Korea 82-2-736-9121 · Taiper, Taiwan 8 011 886 2 737-0282

Circle 107 on Reader Service Card.

### UPDATE

Tube Division and Varian Eimac Division—each of which manufactures the tubes used in the transmitters built by Varian. The Equipment Group will consist of the Continental Electronics Division and Varian TVT Division—each of which manufactures radio and TV transmitters.

### Philips Working on Simulcast HDTV

North American Philips has announced it is working on a simulcast HDTV system, in addition to its previously announced augmentation system. According to Peter Bingham, Philips' consumer electronics vice president, technology, the new system would use a separate self-contained 6 MHz channel to simulcast the HDTV signal. He said the system probably won't be ready for the start of testing by the Advanced TV Test Center, but could be submitted later in the test process.

Philips Labs president
Mark Rochkind said he expects the system to be demonstrated soon, because it is based on technology developed while working on signal compression for the augmentation system.

Meanwhile, two other HDTV proponents, the Del Rey Group and the New York Institute of Technology, have apparently abandoned plans to participate in the ATTC testing program. Both said lack of funds prevented having hardware ready in time.

Del Rey president Richard Iredale said the group's second round of funding didn't arrive. The CBC, Cox, Tribune Broadcasting,

and Westinghouse Broadcasting had contributed a total of \$400,000, but more was needed for hardware, Iredale said.

NYIT cited the same reasons for its decision to drop out of the testing program at this time. As reported by *BME* in August, Dr. William Glenn left as head of the NYIT project several months ago.

### Behr Joins Cubicomp

Allan J. Behr, an executive with more than 25 years' experience in the video and broadcast industries, has been named president and chief executive officer of Cubicomp Corp., the Hayward, CA-based manufacturer of 3D graphics and animation systems. Behr succeeds Peter Shaw, Cubicomp's board chairman.

Behr will direct Cubicomp's operations, including manufacturing, finance, sales, marketing, personnel and engineering. Shaw will concentrate on long-term and strategic company issues, according to a Cubicomp statement.

Until joining Cubicomp, Behr had been with Dynatech Corp. in a variety of capacities, most recently as a consultant on business

### **ATSC Defines HDTV**

oting "considerable confusion" about the meanings of the various terms applied to advanced television systems, the Executive Committee of the Advanced Television Systems Committee has announced a series of official definitions. Here are their complete wordings:

IDTV, or Improved Definition Television, refers to improvements to NTSC television which remain within the general parameters of NTSC emission standards and, as such, would require little or no FCC action. Improvements may be made at the source and/or at the television receiver and may include improvements in encoding, filtering, ghost cancellation, and other parameters that may be transmitted and received as standard NTSC in a 4:3 aspect ratio.

EDTV, or Extended Definition Television, refers to a number of different improvements that modify NTSC emissions but that are NTSC receiver-compatible (as either standard 4:3 or "letter-box" format). These changes may include one or more of the following: wide aspect ratio, extended picture definition at a level less than twice the horizontal and vertical emitted resolution of standard NTSC, any applicable improvements of IDTV.

For purposes of identification, EDTV transmitted as 4:3 is referred to as EDTV, and when transmitted in a wider aspect ratio, as *EDTV-Wide*. If the EDTV transmission requires additional spectrum for augmentation beyond a standard NTSC channel, then it will be referred to as *EDTV-Augmented*.

HDTV, or High Definition Television, refers to television systems with approximately twice the horizontal and vertical emitted resolution of standard NTSC. HDTV systems are wide aspect ratio systems and may include applicable improvements from IDTV and EDTV. Terrestrial HDTV systems must be NTSC receiver-compatible. This may be achieved through simulcasting or through the use of an NTSC-compatible main channel accompanied by an augmentation channel.

The ATSC Executive Committee approved the definitions unanimously, although Zenith took exception to the specification of a wide aspect ratio for HDTV.

planning and acquisitions. Previously, he was president of Quanta Corp., one of Dynatech's divisions.

Behr was associated with

CMX Corp. for 10 years, where he eventually earned the posts of vice president, general manager and director.

### New Fall Series





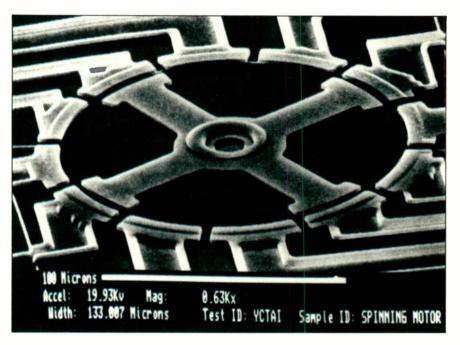
JVC proudly displays its super fall colors — *The 11 Series*, a brilliant ensemble of fine S-VHS production and post-production equipment for the video professional. More features and a dramatic improvement in picture quality. It's what you'd expect from JVC, the company that invented S-VHS. For more information about these innovative products, contact JVC at 1-800-JVC-5825 or write JVC PROFESSIONAL PRODUCTS COMPANY, 41 Slater Drive, Elmwood Park, NJ 07407.



### **TECH WATCH**

### The Deafening Roar of Tiny Motors

By Robert Rivlin



aken by itself, the sound of one of the new class of microscopic motors under development at the University of California, Berkeley, MIT, Bell Labs and several other research centers wouldn't amount to much. Each is smaller than the thickness of a human hair. But taken together in the quantities being talked about by scientists, the tiny motors add up to a deafening roar. The rotor in the device has a diameter of 60 microns, whereas a human hair is 70–100 microns in diameter.

The Berkeley motor is only experimental at this point, but it does move when a static charge is applied—although not yet for prolonged periods of time. To produce a moving part free from its silicon base, scientists build structures on "sacrificial" layers on a special kind of glass that is etched away at the end of the manufacturing process. It is as if a structure were made of metal and ice, and then the ice melted away, leaving

This micromotor is just over 100 microns in diameter and is built on a siliconchip base.

only the metal.

The motor being designed at Berkeley uses static electricity rather than the magnetic forces that usually drive motors. To produce rotation, a voltage is applied to the pronglike objects surrounding the rotor. As the voltage is moved around the prongs, the rotor spins, constantly changing the charge.

Besides the microscopic machines created at the U. of California, scientists have also created gears with teeth the size of blood cells as well as springs, cranks and tongs so small and light that they are prone to being accidentally inhaled. According to one scientist, the next largest device with the precise moving parts that characterize these as machines is at least 100 times larger.

The exact application for these tiny mechanisms is still open to the imagination. But many believe that mechanics is on the brink of the same kind of revolution that occurred in electronics with the development of tiny integrated circuits. Computers that used to fill entire rooms became small enough to put onto desktops.

"We'll have a whole new class of micromechanical systems," says Richard Muller, a professor of electrical engineering and co-director of the Berkeley Sensor and Actuator Center. "They will provoke a whole new line of products and a whole new category of capabilities."

A new report issued by the National Science Foundation lists dozens of applications to which the new tiny motors could be put: Tiny scissors and buzz saws could be used for delicate microsurgery; tiny machines could also travel down arteries, scraping away deposits of fat that lead to heart attacks and strokes.

Micromachines could also be used for exacting manufacturing tasks such as the alignment of lasers, light detectors and thin optical fibers used in fiberoptic communications. Instruments used on spacecraft to take measurements could become extremely small and light. There is also a tremendous potential for use in consumer electronic devices such as VCRs and cameras. It might also be

Micromachines could be used for the alignment of lasers and light detectors used in fiberoptic communications. It's a lot easier to be done than to be satisfied.



You've been there—locked in the battle between perfection and reality.

There's always one more thing you'd like to try. And the last thing you need to worry about is the tape. So choose ours. Because, in our products and service, 3M is committed to one goal: We won't be satisfied until you are.



### **TECH WATCH**

possible to build a flat television in which the intensity of light at each point on the screen would be controlled by its own micromotor or microshutter.

To make the tiny devices, engineers are using techniques borrowed from the technology that creates IC circuits. Precise structures are created on silicon chips by depositing ultrathin layers of materials in some areas while etching away materials in others. The hope is that, one day, micromachines will be able to be produced as cheaply and uniformly as electronic chips are today.

According to George Hazelrig of the National Science Foundation, who heads research into micromechanics, "we can expect to be able to make motors for a 10th of a cent a piece or less. You can talk about applications with 100,000 or one million motors."

It is also possible to envision armies of gnat-sized robots that could perform some functions more cheaply and efficiently than one single large robot.

While tiny gears, turbines, motors and other moving parts are still experimental, non-moving parts fashioned with the same micromachining techniques have already found commercial applications as sensors. A tiny pressure sensor can be made, for example, by etching a thin diaphragm in the middle of a silicon chip. The diaphragm bends in response to pressure and circuits embedded in the silicon along the rim of the diaphragm record the movement of the central panel. Millions of these sensors are produced each year for measuring blood pressure and for detecting air intake pressure in automated automobile engines by Novasensor in Fremont, CA. Tiny accelerometers are also being developed for use in automobile air bag systems to sense the velocity of the car during a crash.

According to Hazelrig, German scientists have also made tiny nozzles that bend gas molecules through a sharp curvature. Since heavier gases will curve less easily, the nozzle is

used to separate the lighter form of uranium—useful in nuclear reactors—from the heavier form.

The ultimate goal is to be able to combine the sensor, actuator and moving parts onto a single chip to allow the creation of a robot-on-a-chip that could sense its environment, determine how to react and then do it. Real-world applications for this model are still some time away and may never be fully realizable. One obstacle is that devices built on silicon chips are essentially two-dimension-

"The new field of micromechanics is likely to open up all sorts of possibilities."
—George Hazelrig

al, despite the moving parts; the "real world" is, of course, three-dimensional. There is also the further question of silicon's hardness. Some scientists say that the chips have the strength of some steels; but because motors have yet to be subjected to prolonged testing, their long-term durability remains questionable.

Working with microscopic machines will also introduce some entirely new design challenges because the physical forces at work on the microscopic level are not the same as those on a larger scale. "The prediction rules we have don't work well at the micro level," says Hazelrig. "We don't even know what the word 'friction' means when you get down to that scale. Air looks like molasses to these turbines.

"Who would ever have predicted that computers would be used in wristwatches?" Hazelrig concludes. "The new field of micromechanics is likely to open up all sorts of possibilities for applications that can only be imagined today."

### DID YOU KNOW




"Compute" is BME's exclusive monthly column that provides original BASIC programs for television engineers. Written by engineers in the industry, it helps you solve the day-to-day engineering problems you face.



BROADCAST NEWS!

IKEGAMI CHIPS AWAY

HIGH



### INTRODUCING THE HL-53 BROADCAST QUALITY CHIP CAMERA

If you're in the market for a broadcast quality chip camera that combines outstanding performance with outstanding price, consider Ikegami's HL-53.

Engineered for the value-conscious buyer, the HL-53 features three 2/3" IT (Interline Transfer) chips, each delivering 400,000 pixels. This insures superior image quality even in the Hi-Gain position with a dramatic reduction in fixed pattern noise, reduced smear, enhanced resolution at 700 TVL, and a high S/N ratio of 62dB.

Weighing only 6.8lbs with viewfinder, the HL-53 features a six speed electronic shutter to assure high resolution under



various shooting conditions, a newly developed optical lowpass filter for reduction of noise, high sensitivity (+24dB) and much more.

The HL-53 viewfinder provides complete set-up data, an incredibly clear picture, and can add or delete a safe title area box, cross hairs and audio bar graph.

Adding to the value of this exceptional camera is the ease in which it can be used with a Betacam SP ® or MII ® VCR without an adaptor.

The HL-53 is one more addition to Ikegami's outstanding UNICAM® family of cameras and is compatible with all HL-95 accessories, providing maximum operational flexibility and versatility in the ENG/EFP or studio configuration.

Accessory compatibility is just one more reason to stay with tkegami, where quality combines with economy. The finest value in broadcast chip cameras is the HL-53. When a better value comes along, it will also be an Ikegami.

For further information, contact your regional sales office of the Ikegami Dealer near you.


### Ikegami

Ikegami Electronics (USA), Inc. 37 Brook Avenue, Maywood, NJ 07607 East Coast: (201)368-9171 West Coast: (213)534-0050 Southeast: (305)735-2203 Southwest: (214)869-2363

Midwest: (708)834-9774 Hawaii: (808)946-5955

Betacam SP® is a registered trademark of Sony. MIP is a registered trademark of Panasonic.

Circle 110 on Reader Service Card.



he demand for specialized RF expertise is on the increase, but a simultaneous loss of interest in the field is radiating warnings. The result may be the endangerment of an engineering species broadcasting cannot afford to lose.

Economic and environmental considerations continue to encourage the concentration of multiple transmission systems at single sites, resulting in increased problems from the strong RF fields. Concerns about the impact of such energy upon the health of humans and animals are generating increasing pressure from the FCC; the EPA has also studied the matter, but its work has been placed on hold. In many localities, new ordinances have been proposed establishing ground radiation standards that may be based more on emotion than appropriate data. With a greater need developing for effective responses to all types of RF problems, engineers experienced in these areas are finding themselves in great demand.

Station managers readily concede that good local maintenance engineers are difficult to find. While usually tight-fisted on engineering expenses, GMs fully expect to spend more heavily on outside RF experts when problems exceed their local engineers' abilities.

Stories abound concerning the lack of interest in broadcast engineering as a career. Three years ago, a major-market station offering competitive wages spent over a year in search of an RF engineer, but failed to find a qualified candidate. About the same time, a retired military RF engineer was finally lured back to the field due to TV and FM translator problems in his small mountain community; upon retirement from the Navy seven years earlier, he had vowed never again to work in the RF field.

Many of today's most seasoned RF engineers are unwilling to relocate as they look at retirement in the next 10 to 15 years. Other problems, such as comparatively low wages, unconventional working hours, the dangers associated with site access, radiation exposure concerns and on-call requirements, may be contributing to the diminished interest in RF as a career. A poor understanding by some GMs of engineering only exacerbates employment and contractual relationships.

Worse, few electronics students view broadcast engineering as a viable career choice. For example, an electronics school in Boise sends its students to one of the leading local AM/FM radio stations each year. The station's chief engineer voices his concern that not one student over the last decade has expressed interest in pursuing broadcast engineering as a career.

Computers remain the specialty of choice among today's electronics school graduates. It can be argued, however, that greater challenges exist in the RF field than in the computer field. Such an assertion must note the satisfaction felt after a successful application of

### RF ENGINEERS:

Why is this challenging career failing to attract young engineers?

BY TIM McCARTNEY



original solutions to a maze of interesting problems, under the gun of staying on the air. The know-how to accomplish such victories is not attained solely from two- or four-year degrees. Rather, it comes from thorough electronics knowledge enhanced by many years of RF field experience, plus a steady diet of RF engineers' stories and articles in the trade publications.

Experienced RF engineers often attribute a wide variety of seemingly unexplainable transmitter site phenomena to RFI. These theories can usually be proven simply by removing the nonfunctional equipment from the RF field. Upon closer examination, it is possible to pinpoint exactly where RF interferes in a given piece of equipment. A summary of problems with certain types of equipment noted at a high-RF mountain site in Boise exemplifies the kinds of challenges faced by RF engineers.

Spectrum Analyzers. RFI can result in a noise floor over which accurate readings become difficult on spectrum analyzers. With this equipment, as with FM monitors and frequency counters, even a direct connection to a transmitter's RF sample port is not adequate for proper operation. The problem lies with an excessive noise floor, making certain tests impossible.

FM Monitors. The impact of frontend overload or intermodulation from other strong RF sources frequently rules out the use of studio monitors in these locations. As a result, tests involving audio or frequency measurements cannot be conducted. Average FM receivers typically are inop-

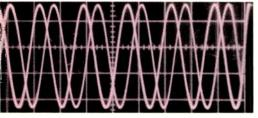


Figure 1. Sine wave in high-RF field on oscilloscope, probably the result of improper triggering.

Many of today's most seasoned RF engineers are unwilling to relocate as they look at retirement in the next 10 to 15 years.

erable as a result of front-end overload.

Frequency Counters. Since only a few of the older counters constructed with a sturdy steel chassis will perform reliably on RF frequencies, most need to be used away from the transmitter site. However, frequencies up to 43 kHz performed properly on one inexpensive unit with a plastic frame when the audio oscillator was fed directly into the counter.

Oscilloscopes. Two problems were observed using a dual-trace, X-Y oscilloscope in the strong RF field: a high noise floor and difficulties with triggering. However, the unit was still able to perform to some degree.

With no test leads attached, the noise floor was 30 mV. When the test leads were attached but not terminated, the noise floor increased to 1 V. With a 600 ohm unbalanced termination, the noise floor further increased to a varying 1.2–2.2 V. This setup in a non-RF field resulted in a noise floor of only 20 mV.

After some experimenting, it was possible in the high RF field to see a clear 5 kHz sine wave on the oscilloscope when fed directly from an audio oscillator. However, simply adjusting the frequency control on either the oscillator or the oscilloscope resulted in an almost out-of-phase second signal "mirroring" of the first. (See Fig. 1.)

It may be that the output of an

audio stage in the oscillator was acting as an antenna and feeding the RF signal through the oscilloscope's vertical amplifiers. If so, the solution would lie in careful triggering.

AM Noise Meters. The ability to tune an FM transmitter for minimum incidental noise is lost since most AM noise measurement devices fail to provide reliable readings amid high RFI. Since accurate readings require an RF sample before the transmitter's harmonic filter, AM noise measurement is not possible at any location other than the transmitter site.

Stereo Generators. In a very strong RF field, few stereo generators perform at all. The noise floor, dominated by low frequency rumbles, completely masks program material.

Audio Oscillator/Distortion Meter Sets. Test sets, such as those used for audio proof-of-performance checks, functioned to a limited extent in high RF fields. The ability to measure frequency response from 50 Hz to 20 kHz was unaffected when tested from the oscillator directly into the distortion meter. The same setup, however, showed THD ranging from 15 percent at 50 Hz, down to about seven percent for 100 Hz–5 kHz, and then up to 85 percent by 20 kHz. (See Fig. 2.)

Headphones. Since headphone cords can serve as antennas, their placement determines which signal may be presented to the earpiece. The audio heard can vary from any of the site's broadcast stations to swirling hums. Audio amplifiers are susceptible to many of the same problems as headphones, as well as low frequency noise.

TV Receivers. The displayed video can contain two stations' images, with the one tuned on the receiver usually the dominant picture. Considerable improvement can be made with the use of a monitor, but shadows and other visible noise remain likely. The audio is degraded by varying hums.

Multimeters. Some meters work fine in high-RF environments, while others are erratic and unreliable. A digital meter performs inconsistently



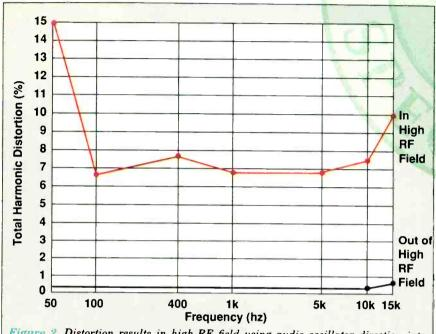


Figure 2. Distortion results in high-RF field using audio oscillator direction into audio analyzer.

in the resistance and dc V functions, and self-overloads in the ac V mode. One analog design works reliably on the ohmmeter and dc V functions. As for ac V, the meter hovers around the three-quarter mark on the meter with nothing attached to the leads. (See Fig. 3.) Such a limitation removes the important ability to verify ac voltages in a transmitter. Sometimes it is possible to take advantage of the RF shielding of the transmitter chassis in order to read 220 V, just over the noise floor of about 200 V.

Videocassette Recorders. The sensitive digital control circuitry of consumer VCRs renders them useless in high RF fields. Thus, simple operations such as power on/off fail to perform reliably.

Digital Converters. Pulse code modulators (PCM) respond to RF with digital glitches in the audio. In some cases, the front-panel display assists in advising of this problem by indicating signal dropout. At other times, audio is degraded on the high end of the frequency spectrum; an oscillator feeding a tone greater than 7 kHz into the PCM begins pulsating. This prob-

lem occurred at two different RF sites in Boise: the mountain site noted here as well as a satellite uplink farm shared by AT&T and BSU Radio.

Light Emitting Diodes. In high-RF fields, LEDs may light despite the absence of a supply voltage. Or, they may only flicker when such voltages are applied.

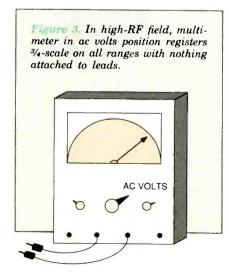
Fluorescent Lights. Such lighting may flash intermittently or remain lit despite the absence of a supply voltage.

Of course, with RFI properly eliminated, most of this equipment can generally be resurrected to at least a marginal level of performance. Copper or aluminum screen is effective in shielding buildings and equipment racks. A proper choice for an equipment rack is the four-sided version (with a front door). At the high-RF site, it became clear that BSU Radio's equipment rack had the least amount of RF energy at the bottom; thus. that's where the most RF-sensitive gear was located. This included an exciter with self-contained audio amplifier and stereo generator modules. In addition, the last leg of the station's digital STL was located there: a TV receiver, PCM and interface amplifier.

After much trial and error, the system performed with minor audible noise. A few days later, however, the RF environment had changed sufficiently to render unacceptable performance from the same equipment in the same location. In response, copper screen was used to shield the front side of the rack. This netted only short-term results, since the screening itself served as an antenna in the absence of proper grounding.

At this point it seemed appropriate to contact the former tenant of this exact location in the building. Cary Harrison, KJOT-FM technical director, Boise, had moved his equipment to another building, in which aluminum wire screen mesh was installed on the inside of the building to shield out RF. This meant screening the walls and ceiling, bonding it all together, and uniting the entire shield to a common ground. The result was a 10 dB improvement in signal-to-noise ratio.

BSU Radio was trying to implement a digital STL amidst strong RF. All other stations at the site were using the more conventional 950 mHz composite STL systems, which are far more immune to RFI than their consumer equipment-based digital equivalents. So, better RF protection was clearly necessary.





### **READY NOW FOR THE NEXT GENERATION OF CCD CAMERAS.**

FUJINON has created an entire line of studio and field lenses that meet the highest optical requirements for CCD cameras. Not only today's most advanced CCD cameras, but cameras still in development.

By working with camera manufacturers, establishing new standards for glass materials, building the prisms and creating systems to assure the critically precise placement of chips on the prisms, FUJINON has been able to achieve performance breakthroughs along the entire optical path.

The A15  $\times$  8 ESM, shown here, has the lowest longitudinal chromatic aberration of any studio zoom. Results include the most accurate

color and focus-tracking, higher MTF, and sharper corner resolution. Its F1.5 maximum aperture is absolutely flat from 8mm to 114mm (F1.7 at the full 120mm). But this is typical of all the FUJINON CCD studio and field lenses—A18 × 8,  $A20 \times 7$ ,  $A34 \times 10$ ,  $A34 \times 20.5$ ,  $A44 \times 9.5$  and the new  $A55 \times 9.5$ .\*

Regardless of camera generation, there's no gap. Conforming to the identical standards, these lenses are performance matched for total compatibility and interchangeability. For more information or a demonstration, call your nearest FUJINON location.

\*Except for the A34 x 20.5 ESM, these 2/3" format lenses are also available in 1/2" format.

FUJINON INC. 10 High Point Drive, Wayne, New Jersey 07470 (201)633-5600 Southern 2101 Midway, Suite 350, Carrollton, Texas 75006 (214)385-8902 Midwestern 3 N. 125 Springvale, West Chicago, III. 60185 (312)231-7888 Western 129 E. Savarona Way, Carson, California 90746 (213)532-2861



Another experienced RF engineer, Clair Mineau of KTVB-TV, Boise, studied the BSU Radio setup and noticed several weak points. Since the coax used to connect the TV receiver to the PCM was consumer-grade, he recommended doing what the TV stations had already done with their RG 59: upgrade to a double-braided coax. Baseband video is easily affected by RF, which is exactly what was on this coax.

He also noted that the coax connector appeared as if a crimper had not been used. After a proper crimping, most of the RF problems disappeared.

In addition, he pointed out that the rear door was not grounded to the rest of the equipment rack. The two hinges served only to provide physical support while thick paint prevented any effective electrical connection to the rack. Fingerstock could be used to

form an effective electrical connection between the door and the rack frame, as well as additional bonding to the main rack.

What about RF coming in the power lines? He discussed the filters and ferrite beads used by some manufacturers in equipment destined for RF environments. Generally, the designs serve as low-pass filters that eliminate anything above the 60 Hz ac power frequencies. Such a filter, typically located inside the chassis, is the first obstacle seen by the incoming ac power, before the power transformer. While gear so equipped often includes remote controls and STL receivers. these designs are not to be found in consumer items, such as the components used in digital STLs.

KIVI-TV, Boise, approached the RFI problem from the ground up during the design and construction of its transmitter building. Chief engineer Andrew Suk explains that some \$40,000 in copper was installed about 15 years ago, including six-inch-wide extra-thick ground strap and ¼-inch copper mesh on all walls, floors and ceilings. With the tower, ground system and building all tied together, the building was well protected from RFI. So, most test equipment works well in the building.

In general, even the best engineering practices are under the tough scrutiny of unforgiving RF.

The most difficult problem arising from RF is that standard diagnosis techniques are ineffective. It is difficult to troubleshoot a problem when restrictions are imposed on monitoring a signal in conventional ways. For example, if strange sounds swirl around the audio noise floor, it may not be possible to hear the problem



# Everything you always wanted in a tube camera. Except tubes.



LDK 910 CCD Studio Camera

What you've always wanted in a tube camera is the best picture possible. But now you get the best picture in a CCD Camera — the new BTS LDK 910. And you'll never miss the tubes. Because the LDK 910 meets or beats

the picture quality of tube cameras with a new CCD sensor that employs over 800 pixels per line, and over 406,000 total picture elements.

In addition to excellent resolution, the LDK 910 has a high signal-to-

Ruse

LDK 91 CCD Portable Camera

noise ratio, high sensitivity and accurate colorimetry. Along with a few other things you don't get with tubes. Such as BTS's frame-transfer technology, which eliminates smear. A high dynamic contrast range without blooming or burn-in. And excellent dynamic resolution enhanced

by advanced electronic shutter control. It's also ready to shoot when you are — no waiting for warm up.

And here's another reason you won't miss the missing tubes. Not only is the LDK 910 priced competitively with tube cameras, but it costs less than you'd probably spend replacing worn out tubes over the life of a studio camera.

But of course, big ideas also come in small packages. The LDK 91, a lightweight, easy-to-handle ENG/EFP camera, is the LDK 910's portable companion. Singled out by *Broadcast Engineering* magazine as one of the ten "Pick Hits" of NAB '89, it has the same CCD sensor and the same top picture quality as the LDK 910.

Together, these fully compatible CCD cameras

will make your old ideas about picture quality go right down the tubes. For complete information and technical specifications on the new LDK 910 and LDK 91, call BTS at 1800-562-1136, ext. 13.



reliably at the transmitter site. The inability of a monitor or set of headphones to function properly limits audio troubleshooting. So, reliance is placed upon someone at the studio to offer advice via telephone while various remedies are attempted.

On the other hand, some equipment will perform reliably even in a very strong RF field. Among these items are wattmeters, dummy loads and analog multimeters (ohmmeter and DC V functions). And, of course, the transmitter, STL, TSL and remote control are designed to work well in such environments.

Curiously enough, though, sensitive microprocessor options on some transmitters have caused problems in these situations.

A rule of thumb is that the more technologically advanced the item (i.e., sophisticated ICs), the more care

must be taken. Very fast surge protection/filtering, properly connected to adequate ground systems, is necessary to protect this calibre of circuitry.

Experienced RF engineers have learned that these problems are routine elements of their work. In response, a myriad of imaginative and original solutions have been developed. Most such approaches are stored only in these engineers' minds, partially because the wide variety of remedies is difficult to completely document on a regular basis.

Inevitably, a conflict will develop between the economic forces pulling many transmitters to a single site and safety concerns about ground radiation. One rather certain outcome of such a clash is the need for technical resolutions to a wide variety of RF-related problems. Expertise in this area will be in demand.


It is important that electronics students and broadcast engineers learn more about RF as a specialty. Then, despite the negative aspects of the work, the motivation factor may serve to attract the new generation of specialists. Younger RF engineers should work with the seasoned professionals in order not to miss the remaining learning opportunities.

Today's broadcasters should work to develop an RF engineering plan for the next decade. The industry cannot afford losses in its RF expertise, which would only further contribute to interference. As proven by AM radio's long-term interference-related problems, massive numbers of listeners can be lost permanently.

Tim McCartney is director of engineering, BSU Radio Network, Boise, ID.



## This switcher handles standard bandwidth like it's going out of style.



TVS/TAS-3000 Distribution Switcher

The new TVS/TAS-3000 video/audio distribution switcher from BTS handles standard bandwidth switching in stride. But the fact is, standard bandwidth may not be the standard much longer. And that's why the TVS/TAS-3000 is not your standard switcher.

With the advent of wide bandwidth video, you'll need a switcher that can handle the new higher bandwidth signals. The 3000 will. It provides a video bandwidth of more than 50 MHz, measured with a full-amplitude sine wave or video signal. Which makes it upwardly compatible with HDTV or computer graphics—no matter what the standard.

The TVS/TAS-3000 also delivers the cleanest signal and expands to accommodate any matrix size to meet your specific needs.

And if high bandwidth capacity isn't a require-

ment, BTS still has you covered with our best-selling switcher, the TVS/TAS-2000. The 2000 represents the same advanced technology and quality as the 3000 in a standard bandwidth switcher. BTS also offers a full-rang of control panels and distribution amplifiers for a complete system designed, tested and guaranteed by one supplier.

All BTS switchers undergo 100% computeriz factory testing and are protected with a 5-year warranthe unlikely event you do have a problem, simply retuthe board for a free replacement.

Dependable, performing switchers from BTS. Anything else is substandard. Call for information and technical specifications today: 1-800-562-1136, ext. 23.







OCTOBER 1989

S C P E L HEADPHONES MICROPHONES S M E U P P

### INSIDE:

Mic it Right for Great Sounding Stereo
Intercoms: The Future on the Line
Headphones: New Technology Makes for Better Choices



### Rev into stereo-With the remarkable new FP32 ENG Mixer.

Introducing the stereo version of our legendary FP31.

Stereo adds incredible dimension and realism to sports and news coverage. And Shure's new compact FP32 Stereo Mixer makes ENG and EFP applications easy and economical.

Consider these advantages:

- Three transformer-coupled XLR isolated inputs and stereo outputs, all switchable to low-impedance mic or line level.
- Dual mini and 1/4" stereo headphone jacks.
- Built-in slate mic and slate tone.
- Battery, phantom, and A/B power (no special power supplies needed).

Plus new stereo advantages:

 Full stereo capability with separate, detented stereo pan pots and monitoring capability. • Full 48 volt phantom capability.

Size? Only 25/16" x 71/4" x 6", comparable to our FP31. Weight? Just 21/2 pounds. Price? Hundreds less than you would expect. Stereo is here to stay. So is the FP32. For complete information about our full line of field production gear, write or call: Shure Brothers Inc., 222 Hartrey Avenue, Evanston, IL 60202-3696. (312) 866-2553



The new FP42 Stereo Production Mixer—the stereo counterpart to our M267. Four channels with independent center detented pan pots and cuing.

Headphone amplifier. Adjustable limiters.

Circle 116 on Reader Service Card.



Bracking Sound Barriers

# ICROPHONES

# Mic it Right for Great Sounding Stereo

t's no longer necessary for today's broadcasters to rely only on outside-produced programming for their stereo material. With a little knowledge and some specialized equipment, it's easy to produce any local program in stereo.

For stereo to be effective in broadcasting, two major criteria must be satisfied. First, the systems employed must not be substantially more cumbersome than monaural equivalents, and secand, any stereo material must be mono-compatible. An exact definition of just what constitutes mono compatibility is elusive and varies among practitioners, but its ideal goal is that the mono listener hears everything the stereo listener does except for the stereo imaging. This requirement is deceptively simple. The many possibilities for error that exist in stereo recording can cause anomalies in the mono sum severe enough to create a substantially different program for the mono listeners.

# **Techniques**

Stereo recording techniques can be broken into two broad categories. The first involves the use of many separate microphones, each of which is assigned a stereo "location" by the use of the panpot on its input of a recording console. Such a "panned-mono" stereo recording is how most commercially released recordings are made. Except for an occasional live music event, this approach is generally far too equipment- and time-intensive to be practical for the typical broadcast application. Therefore, the second category, which can be called "true stereo" recording, is of greater interest and usefulness to broadcasters.


True stereo (sometimes called "minimalist" microphone technique)

employs a single pair—occasionally two or more pairs—of microphones to capture stereo audio, using the acoustical environment's own sound field to generate a stereo image, rather than artificially constructing it as in the panned-mono method. True stereo approaches come in two varieties: spaced-mic methods and coincident techniques.

A spaced-mic arrangement uses two microphones placed at some distance from each other (generally ranging from eight to 35 feet), with each mic discretely assigned to one channel of the stereo signal. The exact distance between microphones will vary, but the resulting recording is typically quite "spacious" sounding, with high amounts of separation and a heightened sense of ambience. Individual sound sources may seem to "wander" around in the stereo image, however.

# "Panned-mono" stereo recording is how most commercially released recordings are made.

Coincident techniques are so called because they employ a pair of microphones located as close as possible to the same point in space. Although coincident miking will often exhibit less spaciousness than a spaced approach, its image accuracy and stability is greatly increased, making it especially appropriate for situations that require consistent recreation of exact directional information (such as stereo TV, where sonic and visual images must match, or orchestral recording far radio, where the various sections of the orchestra should be placed as they are on stage).



# MICROPHONES

# **Coincident Styles**

The coincident approach can be either of a discrete style (in which each of the two mics in a coincident pair feed one channel of the stereo recorder directly—the so-called "X-Y" technique), or a component method (in which center and side information is captured by two microphones and fed to a sum-and-difference matrix, which then extracts.

# The M-S approach is often preferred, due to its superior imaging and flexibility.

the left and right signals—referred to as mid-side or M-S miking). Although the X-Y approach is simple and can be useful, especially with two figure-eight microphones crossed at 90 degrees to each other (the so-called "Blumlein" pottern), the M-S approach is often preferred, and is well worth the extra step it requires due to its superior imaging and flexibility. Imaging is improved since the mid-mic, regardless of its polar pattern, is always oriented directly at the center of the image, with the information at the edges of the image picked up by the side mic (which is always a figure-eight pattern). This contrasts with the X-Y approach, which places a pair of directional mics necessarily off-axis to the center of the image, often losing focus as a result. The M-S technique also allows for adjustment of the S-mic's level in the sum-ond-difference matrix, thus providing a convenient method of adjusting the stereo image\* width electronically.

The mid mic of an M-S pair can be of any pattern, with resultant stereo patterns changing accordingly. Furthermore, sum-and-difference matrixing can take place during recording or during post-production. Finally, M-S mono compatibility is also superior, since the S-mic output cancels out completely in the sum signal (it is out of polarity across the stereo channels when it leaves the sum-and-difference circuit), and the resulting mono signal is the output of the M-mic only.

# **Making Mono Work**

In general, coincident methods ensure mono compatibility to a high degree. Spaced stereo miking may create interchannel phase errors, resulting in frequency-selective cancellation of the monaural sum signal. Depending on the program material and the spacing, this cancellation can be inconsequential, a minor annoyance, or a major problem; auditioning an A-B comparison of the stereo and mono signals is the only way to verify the magnitude of the problem. An X-Y oscilloscope display of the

stereo signol is also quite useful here.

While any reasonably matched pair of microphones—of any polar pattern—may be used in spaced techniques, coincident applications require the use of directional microphones. Since both mics of a coincident pair occupy the same location, the only way any difference information can be derived is by using directional microphones oriented in different directions.




Omnis are also much less sensitive to wind noise, vibration, plosives and proximity effect.

Spaced microphones, on the other hand, are not constrained to use directional microphones. They can therefore use the often more natural-sounding omnidirectional microphones, benefiting from their smoother on- and off-axis frequency response, especially at lower frequencies. This can have a surprisingly profound effect on the overall sound quality of a stereo recording. Omnis are also much less sensitive to wind noise, vibration, plosives and proximity effect, and should therefore be considered when any of these problems are likely to be encountered.

# Variations on a Theme

Variations on both the spaced and the coincident themes attempt to combine the strengths of each. Spaced pairs may be augmented by a third, center microphone, assigned to both channels, which solidifies the stereo image a bit and aids mono compatibility somewhat. It requires a more complex setup than a simple pair of microphones, usually involving a mixer. The three mics in this sort of array are typically all omnis, but needn't be. One variant flanks a center cardioid with two figure-eight mics; another hybrid approach currently in favor for orchestral recording uses a central M-S pair with spaced figure-eights on either side. Additionally, close and distant stereo pairs can be combined for "direct" and "ambient" sound from concert or sound effects recordings, with relative levels of the two pairs balanced on a mixer for the desired overall "perspective."



To learn more about the Sennheiser excellence in design and engineering, please call or write.

# **\***✓ **\***SENNHEISER®

6 Vista Drive, P.O. Box 987 Old Lyme, CT 06371 Tel # 203-434-9190 FAX # 203-434-1759

MICROPHONES • HEADPHONES • BOOM SETS • RF WIRELESS • INFRA-RED TECHNOLOGY

Manufacturing Plant: D-3002 Wedemark, Federal Republic of Germany

Circle 117 on Reader Service Card.

# **Stereo ENG Microphones**

he increased need for stereophonic location audio has generated a new class of single-point stereo microphones designed for that purpose. Several manufacturers have recently introduced stereo microphones with features aimed at specific field recording needs.

One such mic, the AKG C522-ENG, is intended paimarily for handheld reporter/producer use. It recorporates a pair of small-diaphragm cardioid microphone elements that operate in a fixed 90-degree X-Y configuration. As with any stereo mic, special attention must be paid to the lateral crentation of the microphane in order to insure that the stereo image is arranged in the proper plane (12), horizontally rather than vertically). For


handheld use with the C522, the microphone should be kept in a fairly stable position os well (unlike a typical mono ENG mic) to prevent background image shifting. The mic is powered by phantom or an inboard rechargeable battery.

Other stereo ENG microphones are directed more toward the location recordist/engineer. The entrants here are the Neumann RSM-190i (recently upgraded to the RSM-191i), and the Sanken CMS 7 and CMS 9.

All are M-S designs, and the Neumann models employ an interference tube design for increased directionality of the mid capsule. All exhibit quality sufficient for remote music recording, where they have found favor as stereo spot microphones in classical music and opera recording, among other applications.

All except the CMS 9 allow control of pattern and M-S matrixing, either outboard, or in the case of the RSM-191i, on the microphone body itself. (The latter also replaces the RSM-190i's brass shell with aluminum for lighter boom weight.) The newer and less expensive CMS 9 features a fixed pattern (decoded M-S) stereo output only; on the others, M-S components may be decoded on site or recorded directly to tope for later matrixing. All powering is via outboard phantom supply.

With this new generation of stereo field microphones, field production and ENG have taken a major step closer to studio quality.





# NOW YOU'RE TALKING

Philip Drake Electronics Ltd 37 Broadwater Road Welwyn Garden City Hertfordshire AL7 3AX England Telephone: (0707) 333866 Telex: 25415 DRAKE G Fax: 371266

7000/7200 Series Audio Distribution modules.

6000 Series Microprocessor console, Talkback and Intercom system.

600 Series Talkback including the definitive Compact range and Compact systems.

400 Series Radio Talkback modules.

Circle 117 on Reader Service Card.

# Incredible stereo. Great imaging. No trade-offs.



Until now, there have been only two choices for stereo microphones.

Mid side and X-Y mics gave good mono compatibility but produced wishy-washy imaging and sacrificed ambience. The second choice, near-coincident pairs, produced sharper imaging at the expense of poor mono compatibility and required awkward stands and field assembled parts.

Either way, low end has been weak and off-axis coloration lurked in the background.

All that has changed with the introduction of Crown's

Stereo Ambient Sampling System™: SASS™. Now, two new choices are available, each with no sacrifice in performance.

SASS-P with switchable battery or phantom power and Crown's best studio grade PZM capsules; or SASS-B to utilize the world standard Bruel & Kjaer 4003 and 4006 studio mics.

Full ambience without coloration, excellent sum to mono and an extraordinarily broad frequency response, SASS offers fantastic imaging with pinpoint

localization for both music and ron-music sources.

It's all done within a single, lightweight, Crown-patented frame that is easily adaptable to all common stands and mounts. A cushioned grip is provided for hand-held applications.

On one hand, portability and impressive high end; on the other, ultraquiet response to the lowest audible frequency. Both SASS models have it all.

See your Crown representative. You'll find the new SASS family stands alone as THE choice for stereo. No trade-offs.



# MICROPHONES

Near-coincident techniques place a pair of directional microphones close, but not coincident, to each other (usually less than one foot apart) in such a way that some spaciousness is added without losing all of the stereo image accuracy and stability. Mono compatibility varies widely with each application for near-coincident approaches, as does stereo image stability.

Mono capability varies widely with each application for near-incident approaches.

Finally, binaural techniques attempt to simulate the human hearing sense exactly by placing microphones in the ear canals of a dummy head. Such recordings are really only suitable for playback on headphones,

where they can provide stunning realism. They are not nearly as successful on speaker playback and mono compatibility is often poor, although much research is currently underway on minimizing these problems by using digital signal processing.

# Sounding Right

Although many in the industry are quite doctrinaire in favoring a particular approach—and the hard science does lean toward coincident systems—keeping an open mind (and ear) is recommended. The best advice is gained from one's own experience, since there are no real formulas; if it does the job simply and reliably, and sounds right in stereo and in mono, then it's the proper technique. Try it for yourself and see.—
Skip Pizzi

# **STEREO TO GO.**

No matter what your production needs—news, sports or entertainment—Sony's ECM-MS5 stereo microphone puts high quality stereo miking from a single point within your reach. Incorporating Sony's MS (Mid-Side) capsule technology, the MS5 brings true stereo imaging to the field. To find out more call 1-800-635-SONY.



# ECM-MS5


- Three matched condenser capsule floated by a one-piece rubber shock mount
- Light weight: 7.6 oz.
- Total Mono compatibility
- Accepts 12-48V external power
- Optional accessories include: Windscreen (AD-72), Handgrip (GP-5) and DC-MS5 power supply



Sony Communications Products Company, 1600 Queen Anne Rd., Teaneck, NJ 07666. © 1989 Sony Corporation of America. Sony is a registered trademark of Sony.

00

PROFESSIONAL AUDIO



MAIN FEATURES

- Frequency response 20Hz 20kHz
- Remotely controlled bass roll-off
- Truly coincident stereo signal up to 10kHz
- The most accurate polar patterns in the world
- Linear frequency response on and off axis
- Total remote control over the effective capsule angle and polar patterns

- Remotely switchable for vertical or end-fire use
- Remotely switchable X-Y, M-S format
- Extremely low noise performance
- Total mono compatibility
- Powered by mains (110 250V), phantom power or standard batteries
- Configurable for European or USA connector standards

The AMS ST250 stereo microphone produces the most accurate stereo image of any microphone available and offers several unique and practical features that have only previously been available to owners of the AMS SoundField.

Surface mount component technology is employed to achieve a compact reliable

unit with an uncompromised specification. The flexibility of the ST250 exceeds the normal bounds for

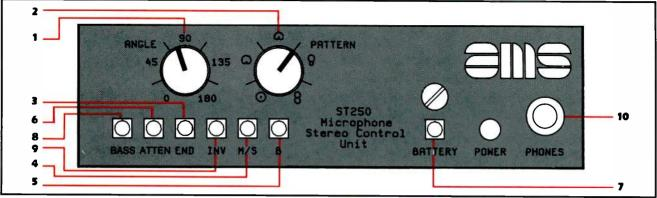


one microphone. Its ability to switch remotely from X-Y to M-S stereo formats, and from vertical to end-fire with total remote control over the effective capsule angle and polar patterns, allows this microphone to be used in almost any application for stereo or mono recording.

The integral self powering allows unrestricted use both in the studio and on location.

Using the AMS ST250, audio engineers and producers all over the world can now look forward to total control over the most accurate stereo recordings possible. Circle 121 on Reader Service Card.

AES BOOTH # 511 SMPTE BOOTH # 1214



All controls for the ST250 microphone are situated on the Control Unit, allowing total adjustment of the microphone after placement.

# 1. CAPSULE ANGLE

In the X-Y mode the effective angle between capsules can be adjusted from 0-180 degrees allowing the user to control the width of the stereo image. Mono can be achieved by setting this control to 0 degrees.

In the M-S mode the operation is the same but the control adjusts only the angle of the sides without affecting the centre "mono" image of the microphone, retaining complete compatibility in broadcast for the mono listener.

# 2. POLAR PATTERN

In the X-Y mode the polar patterns can be adjusted from omni through all the cardioid patterns to a figure of eight. If adjusted in conjunction with the angle control it allows the user to achieve any crossed pair response. e.g. 0-180 degree cardioids, crossed figure of eight, or just a mono cardioid etc.

In the M-S mode the polar pattern control adjusts only the centre response of the microphone and in conjunction with the angle control allows the user to manipulate the overall M-S response of the microphone to achieve the ultimate stereo image for the particular application.

# 3. END

This switches the ST250 for vertical or end-fire use. In end-fire mode the angle and polar pattern controls operate in the same way as for the vertical mode.

# 4. M-S

Switches the ST250 from the X-Y to M-S format. Can be used with the END switch control allowing the user to operate the ST250 in M-S or X-Y mode either in the end-fire or vertical state.

# 5. 🖪

Allows the user to record a 'B format' four channel surround sound signal via the special ST-CB3 cable.

# 6. ATTEN

For use when recording very high signal levels. This button pads the input of the microphone to avoid distortion.

## 7. BATTERY

Switches batteries in circuit (housed in the control unit) for self powering. Using standard C cells, the expected operational life for the batteries is up to 40 hrs.

# 8. BASS

Rolls off the bass response of the microphone from 120Hz to reduce wind noise or low frequency ambient signals.

## 9. INVERT

As is normal with stereo microphones X-Y or M-S, if the microphone itself is physically positioned upside down, left and right outputs are effectively reversed. The INVert switch on the ST250 Control Unit allows the user to maintain a true configuration of the L-R channels by reversing the L-R channel outputs if depressed.

## 10. HEADPHONE MONITOR

Whether in X-Y or M-S mode you can monitor the output signal from the control unit in X-Y format. This is intended as a checking device and is only operational in the mains and battery mode.

# ST250 MICROPHONE POSITIONING

Because this microphone can be switched from vertical to end-fire and also inverted it is important for the user to identify the positioning of the microphone relative to the stereo image. The AMS logo has been placed on the front of the microphone such that when used in the vertical or inverted position the white AMS logo should be directed towards the sound source. When used in the end-fire position the AMS logo signifies the underside of the microphone. Obviously if the microphone is physically inverted and the INVert button is depressed the identifying mark will then represent the top of the microphone.

# STANDARD ITEMS:

Foam windshield 3 metre cable Stand adapter Field carrying case

# **OPTIONAL EXTRAS:**

Field shoulder case for Control Unit 20 metre cable 100 metre cable with drum ST-CB3 B Format cable Shock mount Rycote windshield, pistol grip & mount





AMS Industries plc



# NTERCOMS

# The Future on the Line

ormats corre and formats go, but still the intercom links us all. And while the intercom concept, based originally on telephone technology, has been around as long as broadcasting has in one form or another, what has changed is the number and type of sources it must interface with—satellites, microwave, RF, telephone, and of course, the almost primeval land line.

Considering the costs and the complexity involved, however, the most important interface is not between stations or sources but between customer and manufacturer. A thorough understanding of the needs of the broadcaster is primary in designing and implementing a functional, practical intercom system.

Broodcasting's need for intercom systems spons the range of categories in this area, including the two-wire conference line, the four-wire matrix or point-to-point system and IFB systems. The increasing number of interface sources, as well as the current overall complexity of intercom technology, and their large relative costs—it's not unusual for budgets to exceed \$100,000 for a large mobile unit—make precise planning critical.

Television productions are usually oriented toward conference line operation and thus are best served by the two-wire approach, while post-production applications are served better by a four-wire matrix system. Depending upon the size of the overall operation, a combination of both systems could be necessary.

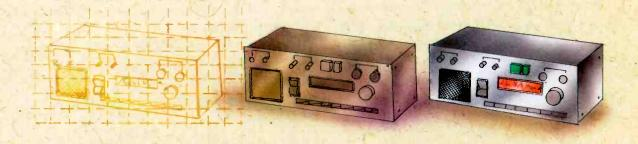
# **Critical Questions**

The following list of design questions, prepared by Dave Brand of RTS Systems of Burbank, CA, provides an excellent overview of the paper

evolution of an intercom system.

- •Is the system primarily for production or post-production?
- Who are the operators (within the system) and who talks to whom? Are there any specific restrictions?
- For conference operation, how many simultaneous, private conversations need to be supported (determining the number of channels required)?
- •Who needs headsets? Who needs speakers and microphones?
- •Is communication oriented more toward continuous speaking, as in a live production situation, or toward momentary speaking, such as normally found in post-production situations? The first implies a conference line mode of operation; the second a matrix mode.
- What is the required form factor of each station—rackmount for headset, rackmount with speaker, beltpack, portable with speaker, console mount, wall mount or wall mount with speaker?
- Are there severe limitations at any operator position?
- •What sort of interfaces with external systems are required?
- Are any stations at a remote location? If so, what are the means of interconnect?
- Are there any paging areas to be covered?
- Are there any areas of high ambient noise, requiring special headsets and microphones?
- What type of headsets are required?

After the basic design components have been specified and chosen, the next step is the IFB portion of the system. Used intensively in news and sports, the IFB is one-way and generally multichannel, and most systems provide tally signals when there is more than one control point. In most designs, the program audio is cut off for the duration of the announcement or cue, Questions in these systems designs include:



# LNTERCOMS

- •How many talent stations must be provided for?
- How many operators need to access the JFB system?
- How many program inputs are required?-
- Do any of the outputs drive radio or satellite links?
- Do any of the outputs drive telephone or other outgaing types of lines?
- Do the control stations require their own mics or will the operator's intercom station microphone be shared?
- How does the talent talk back to the IFB control operator?
- Will there be any future expansion in the number of stations?
- •What kind of earpieces or headphones are required for the talent?

Cameras generally have at least minimal intercom capability; four-wire compatibility is common in studio cameras, but a determination has to be made whether to match cameras to the intercom system or to bypass the camera intercom capability altogether and go with external beltpacks, using conductors in the camera cable circuitry. This last approach allows the camera intercom to interact easily with the rest of the operation. Internal intercom mods are possible, too, adding wiring to the camera head for an intercom interface. This method, however, doesn't work with triaxial cable cameras and can also increase the crosstalk factor between intercom and video signal. In some cases, the cameras themselves can also be modified to accept new circuit cards to make them compatible with an existing intercom system.

# **Working Together**

When planning a purchase, one should keep in mind that there is a need to make sure that components from different manufacturers can work together. The three major areas to consider are termination impedance, line level and power system. For instance, while both RTS and Clear-Com use 200 ohm termination impedances, RTS combines its power onto the same line as the audio signal while Clear-Com uses a separate power line. RTS's duplex line runs five to eight dB hotter than that of Clear-Com's, although this difference can be overcome with an interface made by Clear-Com. Nevertheless, it underscores the importance of keeping a consistency between major components.

Wireless systems can range from simple, inexpensive Radio Shack components working in the 49 MHz range to the half-duplex walkie-talkie approach using a pair of frequencies. High-quality full duplex wireless systems, made by manufacturers like Swintek, Vega, HME and Clear-Com, are four-wire systems, and interfaces that include simple black boxes with a single-level matching connection, or interfaces with up to 18 DIP switches to connect to two-wire intercoms.

The hand signals in radio booths that gave way to telephone technology intercoms have finally approached the digital age. Some of

the long-term analog audio improvements have included increased bandwidth and frequency response, and standardization of impedances. More recently, digital matrix control components have made complex systems easier to handle. Microprocessors and custom integrated circuits (CIC) are finding their way into intercom systems.

# **Digital Plus and Minus**

Digital audio is immune to induced noise and crosstalk, making it particularly useful for portable applications. While digital systems don't have the bandwidth capability of current analog systems, the fidelity of an intercom signal is secondary to its clarity in most cases. According to Bob Tourkow, systems manager for Clear-Com, the company discovered in tests of its Matrix Plus fully digitalized audio intercom system that while digital audio loses extremely high frequencies above 5 kHz, that's the region in which most ambient background noise exists.

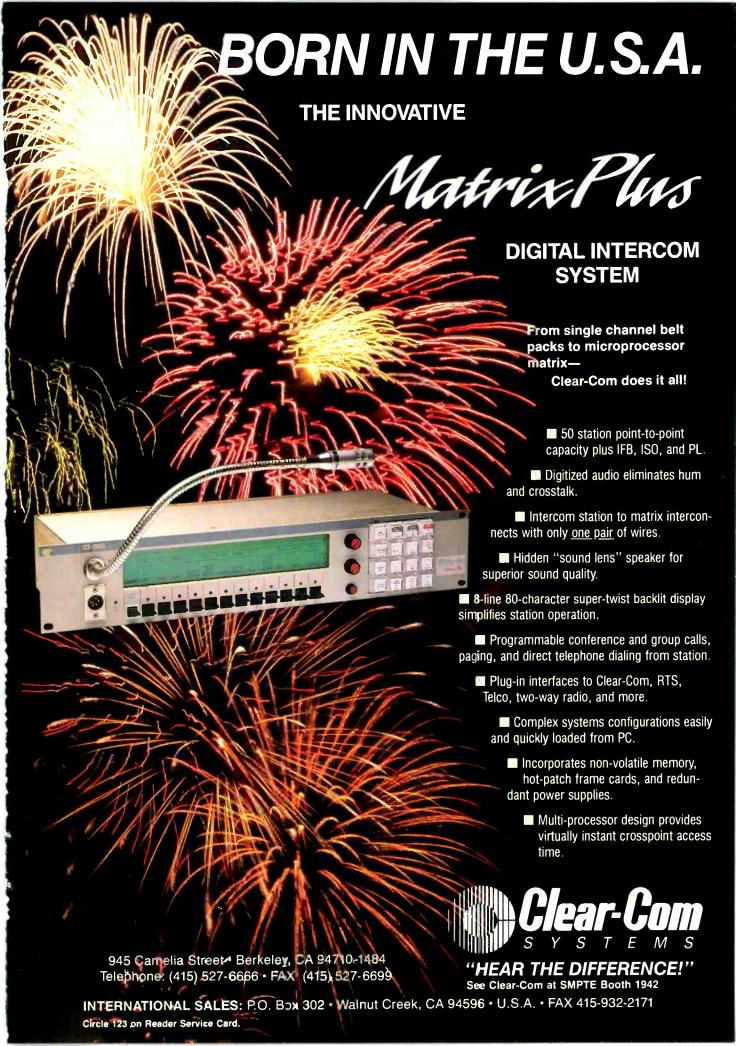
A digital matrix system runs on a single pair of wires digitally, or can carry either digital or analog signals over three-pair wiring. This capability vastly reduces the amount of wiring necessary for large-scale remote

# The intercom aspect of broadcasting doesn't grow in leaps and bounds.

events requiring intercom capability, allowing a full-function master station to run on a single pair of wires. Implementing digital in a facility upgrade doesn't pase a major problem for a similar reason: Most in-place facilities have at least a single pair connecting all stations. Tourkow stressed that the cast of a digital audio intercom is comparable to that of an analog one when the amounts of wiring are included, and that its interface capabilities—including the ability to interface with and generate standard DTMF touchtone telephone signals—are wide-ranging.

But the intercom aspect of broadcasting doesn't grow in leaps and bounds, technologically speaking. RTS's Brand explains that the market is small and extremely competitive. As a result, costs can't be amortized over a larger base and prices tend to stay high. This means that the newest technologies take a while to filter down to intercoms. But, he assures, new technology is improving intercom systems and will continue to do so in the future.

Eugene Johnson, sales engineer at Ward-Beck Systems Ltd. in Scarborough, ON, says that, ultimately, digital audio will become the norm in the intercom industry. "Digital control is already here," he says. "But you have to carefully evaluate the advantages at this point in terms of cost-effectiveness."



# LNTER-COMS

# **Going Mobile**

Mobile operators face perhaps the greatest array of possible interfaces telephone, microwaves, satellites and more. Thus a wide interface capability is required.

"Having a clear idea of the flow of information is critical," warns Jay Adrick, executive vice president and general manager of Midwest Communications, the largest mobile unit supplier in the U.S. "Interfaces are critical and it can be very frustrating to have a million-dollar truck and an interface that doesn't work."

Adrick says he's seeing more and more point-to-point or single-channel systems lafely, due to the increasingly specialized nature of intercom communications. And a growing number are matrix-based rather than party line-based, especially in the larger trucks.

While intercom systems for trucks can range in price between \$15,000 for an ENG unit to over \$100,000 for large trucks, Adrick estimates that customers should figure the intercom system to account for

between four and seven percent of the overall truck cost.

Bob Robinson, John Crowe Productions' director of sales development, says combinations of wired and wireless systems are proliferating. And expansion capability is important, too. "Versatility is critical," he says.

Omar Sattah, marketing manager for McCurdy Radio Industries in Toronto, says that while features such as digital control and dynamic switching functions are important in truck systems, size is the true bottom line

"Space is the premium resource of a truck," he says. "That and audio specifications. In trucks, as in studios, having to continuously listen to bad audio quality is a distinct disadvantage."

Intercom systems are growing in complexity to meet new broadcasting demands, and digital technology is becoming a part of that growth. But the bottom line is the interaction between customer and designer and builder that makes a system both effective and cost-effective. In the end, it's the human interface that is paramount.—Dan Daley

# NEW FROM PK

# FULL DUPLEX WIRELESS HEADSET AUDIO SWITCH

- Telco 10 key pad interconnect
- Integrated Duplex Antenna, No Rat Tails!
- Any Frequency between 72 and 260 MHz
- Mulit channel full duplex configurations available featuring 20 channel capability



# THE WORLDS SMALLEST PRO VIDEO CAMERA WIRELESS MICROPHONE SYSTEMS

When you're really serious...

Complete Mark QDC-50A-HI-FI system includes receiver, lavalier transmitter and microphone for only.... \$795.00



Manufactured in the United States in all metal cases. Demo units available on request.



SWINTEK ENTERPRISES, INC. 965 SHULMAN AVE/SANTA CLARA, CA 95050 (408) 727-4889/FAX (408) 727-3025

# THE INTERCOM SOLUTION FROM McCurdy

Looking for an integrated communications system? Look to McCurdy for the affordable solution. McCurdy's advanced Digital Intercom Systems have set


a new standard for programmability, flexibility, expandability and reliability. We offer you cost-effective solutions to your intercom needs, large or small.

Our affordable, high performance intercoms are integrated communication systems with the following superior capabilities:

- Point-to-Point communications
- Programmable Party
- Programmable IFB's (Program Interrupt)
- Programmable selective Group Calls
- 2-wire beltpack interface
- 2-way radio interface
- Telephone interface with auto answer
- Camera interface
- Camera ISO capability
- Relays for auxiliary equipment control.

# Other features include:

- Ultra-reliable
- Instantaneous Crosspoint Access Time
- Fastest system reconfiguration time
- Disk based storage system or EEPROM
- Completely modular and field expandable
- 3-pair telco wire between matrix and control panels
- Wide choice of control panels
- Bright, easy to read 4 character alphanumeric displays
- Easy to program
- All keys universally programmable locally or at central terminal
- System configuration can be changed by user at any time
- Very compact: 50×50 matrix is only 3 RU (514") high



YEARS OF EXCELLENCE

McCurdy's intercom systems are in use around the world; they range in size from 10×10 to 400 × 400 systems.

As the premier intercom supplier for the 1988 Calgary and Seoul Olympic Games.

McCurdy intercoms succeeded with flying colors!

Make it an easy choice. Select McCurdy's Digital Intercom System ... the Integrated Intercom Solution.


McCurdy

# McCurdy Radio Industries

108 Carnforth Road, Toronto, Ontario Canada M4A 2L4 Tel: (416) 751-6262 Telex: 06-963533 Telefax: (416) 751-6455

1051 Clinton Street, Buffalo, New York 14206 Tel: (212) 772-0719

Circle 125 on Reader Service Card.



On the football field and in the broadcast booth high atop the stadium you'll find Telex Headsets are the choice of the pros. National Football league stadiums and major television networks use a variety of Telex Professional Headset models day-in and day-out.

Furthermore, thousands of colleges, high schools and local radio/television stations who have recognized the value a Telex, we urge you to take a closer look next time you have a requirement.

A model for every purpose.

Whether your need is communication, camera, sportscaster, studio announcing or inconspicuous on-camera listening. Telex has a model that will fit your requirements perfectly. No other headset manufacturer has the tremendous model variation Telex offers.

Lightweight, full cushion. single sided or dual, boom mic or monitor headsets are all fully described in the latest Telex Headset Catalog. Full specifications are included and the catalog is free. Call or write today: Telex Communications, Inc., 9600 Aldrich Avenue South, Minneapolis, Minnesota 55420.

©1989 Telex Communications, Inc.



# EADPHONES

# **New Technology Makes for Better Choices**

eadphones and headsets are on the front line daily in broadcast, and if they don't perform optimally, the rest of the production can suffer. Recent advances in the design and construction of headphones can have tremendous positive impact for users. The trend to new lightweight materials in the transducer elements and housings has reduced overall component weight considerably even as the transducer elements have increased in area size, enhancing the accuracy and resolution of the audio signal. Not an insignificant evolution in an area of audio that generally averages a unit cost of about \$150.

It's that low cost that all too often results in the choice of headphones becoming an afterthought in many equipment budgets. Executives will rightly vet and fret the cost-effectiveness of big-ticket items in budgets, but leave the procurement of headphones—the piece of the puzzle that literally links an entire production chain of command on intercom systems—on the bottom of priority lists. Think about it: Headphones are often the final point at which the audio segment of a broadcast is monitored before it hits the ether.

# **Types**


The user marketplace can be segmented roughly between in-studio and location applications, each category having a number of subdivisions; for instance, location work can be either short-duration ENG work ar more sustained film production, sports events and extended event coverage; instudio applications range from a single on-air personality in a booth to multicamera productions broadcasting live. Each application has its own requirements in terms of communications between personnel, and the

headset is the common denominator. Headphone and headset variations include mono/dual (two sided/mono signal), single-sided, binaural (capable of handling two separate programs simultaneously), in-ear and stereo.

Outdoor work calls for extra-rugged construction, particularly in corrosive environments such as near salt water. Keeping environment in mind when purchasing is ultimately cost-effective. Materials vary, generally a combination of stainless steel and high-impact plastic, with muff padding ranging from simple foam to lambskin and fluid-filled rubber. The ability to repair headphones and headsets in the field is desirable, a feature common to all Telex headsets, according to Jeffrey Peters, sales manager for Telex's pro audio division.

In the studio, the choice between closed and open-air muffs should be dictated by the situation, although personal taste is an important element here, too. Open-air headsets are the most comfortable since the porous muffs are the lightest and can be worn for extended periods without being uncomfortable. Some radio broadcasters avoid open-air sets because of the possibility of feedback, while others feel that the leakage is insignificant at low monitoring levels; other users feel that closed headphones increase concentration on intercoms, especially non-matrixed intercoms. In these cases, individual situations will determine what's best, depending, for instance, on the level at which speakers are being monitored in the same room.

Users of closed headsets have always had the option of pushing one of the muffs up over one ear to monitor other sound sources (or just to give at least one ear a rest). Sennheiser offers a set, the HMD 410,



# HEADPHONES

which allows one muff to flip back easily to get the same result.

Closed headsets have as a characteristic enhanced bass response, which manifests itself as boominess. Some manufacturers have changed designs to compensate for this, including placing the closed portion directly over the ear opening to minimize the area covered and reduce boominess. Closed sets, of course, have a higher outside noise attenuation factor. The synergism between the diaphragm and the muff is analogous to the relationship between a speaker and its enclosure, and the two should have a design consistency that optimizes compatibility.

# Going Both Ways

Two-way headsets come with either dynamic or noise-canceling microphones, the latter being particularly useful in sports broadcasts, although some smaller stations with limited input capability will opt for the former and use the ambient crowd noise as part of the broadcast. Noise cancelling is accomplished by phase shifting and various methods of porting to obtain an optimal polar response. The mounting angle of the mic on its boom and the design of the mic element conspire to achieve a desired cardioid—or in some cases hyper-cardioid—response. Mics also require the ability to withstand high SPLs of up to 120 dB (ever hear John Madden when he's really excited?) as well as adequate windshielding to attenuate pops and wind noise. An example is the Beyer DT-109.

Two-way headsets have considerations above and beyond ergonomics and electronics. Cosmetics come into play here because they often wind up on camera. Mike Solomon, marketing manager at Beyer, says ABC requested a change of color from light gray to black because the latter looked better on the air. Solomon adds that immediately after the change, sales picked up considerably on that model.

# **New Materials**

In terms of electronics, headphones have benefited tremendously from new materials that have improved accuracy and frequency response while making sets lighter, and thus easier to wear over long periods.

For instance, Beyer now uses a thin, plasticlike material it developed called Hostophan for its transducer element in headsets like the DT-7 Pro, which it claims produces better high- and low-frequency response. This exceptionally low-mass material has the effect also of producing faster transient response and its lightness means that more of it can be used, creating a larger transduction area that enhances reproduction accuracy.

Sennheiser employs both neodymium ferris or cobalt magnets, which are both lightweight and produce a stronger magnetic field at the driver coupling. The element can respond faster with the stronger force and

intermodulation distortion is substantially reduced.

Impedances vary from a low of 72 ohms to a high of 600 ohms, and the chaice is best dictated by the equipment the headset is interfacing with. Six hundred-ohm headphones are the consumer-level standard and interface with line-level signals, which covers a big portion of the equipment spectrum. But lower impedances can achieve better gain levels before distortion thresholds are reached. Intercoms generally operate at 200-ohm impedance.

There is no set standard for frequency response in this area, although the AES has discussed this in the past. Twenty Hz to 25 kHz is common for better sets, and some claim to push both those limits. A flat frequency response is preferable to a contoured one because although contoured responses can be less tiresome on the listener over long periods of time, they essentially distort the actual audio picture.

# **Choosing With Care**

With the advent of stereo television and other sonic improvements to audio signal, headphone choices have grown in importance. The key to intelligent decision making is, according to Mike Solomon, to allocate management time to survey usage patterns at facilities and for just plain listening. Beyer loans clients headsets for up to 30 days for evaluation purposes. "Fidelity is more important in radio and television these days, and it's the same with headphones," he says. "The old sets just aren't good enough today."

Prices range from below \$100 up to around \$250; program type is good indicator of what sort—and what cost—is in order. And keep in mind that many headphones

and headsets are sold barefoot: *i.e.*, without end connectors, unless specified by the customer.

The ultimate bottom line is personal sonic preferences, says Tony Tudisco, marketing vice president at Sennheiser:

"While I think everyone

would want some sort of standard, it's really hard to say what makes an ideal one. As with speakers, everyone's taste is different."—Dan Daley





Model 4071

(shown with AT8415 Shock Mount)

The Model AT4071 is just 15½" long, while the AT4073 is a mere 9". Yet, both 40-Series shotguns perform far "longer" than their actual size. Because inside these two new Audio-Technica studio condenser microphones is a revolutionary approach to shotgun design.

# **New Coaxial Tube Design**

In effect, the ingenious coaxial interference tubes perform as though the microphones were half again as long. Our unique tube design goes far beyond the normal phase cancellation that occurs in a simple resistance-damped tube. There is actually a tube-within-atube, creating a separate, acoustically longer path for the lowest frequencies. Low frequency directivity (normally a simple function of tube length) is maintained, yet the microphone size is reduced to a far more practical length.

# The Result: A Better Working Tool

This shorter length for a given acceptance angle has practical benefits in the studio and the field. It's easier to avoid shadows and to stay well out of the frame. Cancellation from the back is also impressive, making exact mike

placement less critical. And the very light weight (far less than the others) will be appreciated by every user. As a bonus, the nested internal construction makes the 40-Series shotguns unusually resistant to accidental damage.

# Clean Transformerless Output

Listen carefully to the 40-Series sound. The transformerless output insures fast, distortion-free response to transients. You'll hear crisp, natural dynamics over an extended frequency range, even under high SPL conditions. Output of 40-Series models is extremely high, for a very favorable signal-to-noise ratio. A built-in high-pass filter is included, of course.

# **Quiet in Every Way**

The low noise of these new microphones is impressive. Self-noise is almost immeasurable. Equally important, the rejection of wind and handling noise is outstanding. Coupled with excellent sensitivity, the 40-Series design allows you to take full advantage of the finest digital and analog studio electronics.

**Model 4073** 

Line+Gradient Condenser Microphone

# Compatible and Competitively Priced

Finally, both can be powered from any 12-48V phantom power supply. They come complete with foam windscreen, stand clamp, and case. Yet, with all their advances and performance superiorities, the new A-T 40-Series microphones are priced competitively with the best known shotguns.

The significant performance advances of these new 40-Series microphones demand a trial in your most difficult environment. Heft them. Hear them. Compare them in every way. This bold new technology will change your expectations about shotgun performance!




Circle 127 on Reader Service Card.

INTRODUCING OUR NEW BP325 USER PROGRAMMABLE. MICROPROCESSOR ASSISTED. LIGHTWEIGHT CONTOURED BODY. KILLER CIRCUITRY. GREAT SOUNDING. AFFORDABLE REVOLUTIONARY. PORTABLE INTERCOM USER STATION. OR. IN A WORD: WOW! MODEL BP325 PORTABLE USER STATION ..PLEASE CALL OR WRITE FOR THE BROCHURE. **RTS SYSTEMS** INCORPORATED 1100 WEST CHESTNUT STREET BURBANK, CALIFORNIA 91506 PHONE 818 566-6700 FAX 818 843-7953 Circle 128 on Reader Service Card.

# ANNOUNCING BME'S THIRD ANNUAL EXCELLENCE IN ENGINEERING AWARDS

NOMINATIONS ARE NOW BEING ACCEPTED



For the third consecutive year, BME magazine will present the Excellence in Engineering Awards, recognizing those organizations and individuals who have made significant contributions to the art of broadcast and teleproduction engineering.

Honorees may include stations or facilities that have demonstrated innovation in design or operation; industry groups that have spearheaded technological progress; or researchers who have furthered the science of broadcasting.

To nominate an organization or individual, or for more information, contact Eva J. Blinder, Editor, BME magazine, 401 Park Avenue South, New York, NY 10016, (212) 545-5100.

# BMB

Nominations must be received no later than October 30, 1989. Award winners will be announced in the February, 1990 issue.





# SIMPIE

# celebrates partnership of tradition and technology

Celebrating the 100th anniversary of the 35 mm film format and 50th anniversary of television, the 131st Convention and Equipment Exhibition of the Society of Motion Picture and Television Engineers promises an instructive look back along with an inspirational look forward. The 173 papers to be presented in 22 technical sessions will include several presentations on historical subjects, in addition to a large number on various aspects of the state of today's art.

While not much will be absolutely new on the exhibit floor, visitors will have a great opportunity to see the products that made last spring's NAB such a blockbuster. Given the pace of today's technological development, it's expected that NAB's new products will be significantly enhanced since their debuts. That, and a small but impressive array of new-for-SMPTE products, will help make this show a memorable one.

# **SMPTE TECHNICAL PROGRAM**

# **Saturday Morning**

Opening Session

# Saturday Afternoon

Archival
Advanced Television I—
Transmission
Computer Interactive Video
and Graphics

# **Sunday Morning**

Film Production
Advanced Television II—
Transmission/Production
Ancillary Services and
Distribution Systems

# **Sunday Afternoon**

Film Production/Presentation
Advanced Television III—
Production Equipment
Quality Control and
Measurement

# **Monday Morning**

Laboratory Technology
TV Production I—
Equipment
TV Post-Production

# **Monday Afternoon**

Sound Technology I TV Production II Recording

# **Tuesday Morning**

Film/Electronic Interface I Encoding/Decoding and Standards Conversion

# **Tuesday Afternoon**

Film/Electronic Interface II Automation and Robotics

# **Wednesday Morning**

Digital Tutorial I Television Sound Technology

# Wednesday Afternoon

Digital Tutorial II

# **EXHIBIT HOURS**

 Saturday
 2:30 p.m. - 6:00 p.m.

 Sunday
 10:00 a.m. - 6:00 p.m.

 Monday
 9:00 a.m. - 7:00 p.m.

 Tuesday
 9:00 a.m. - 5:00 p.m.

# WHAT'S HOT ON THE EXHIBIT FLOOR

This month's SMPTE Convention will be a relatively quiet show equipmentwise; not surprising, since the industry is still recovering from the excitement of NAB '89. While visitors can expect brand-new product introductions to be down somewhat over previous years, a wealth of significant products introduced at NAB will make their SMPTE debuts. The following list of "must-see" highlights represents just a few of the many exciting developments at SMPTE 1989.

# Post-Production

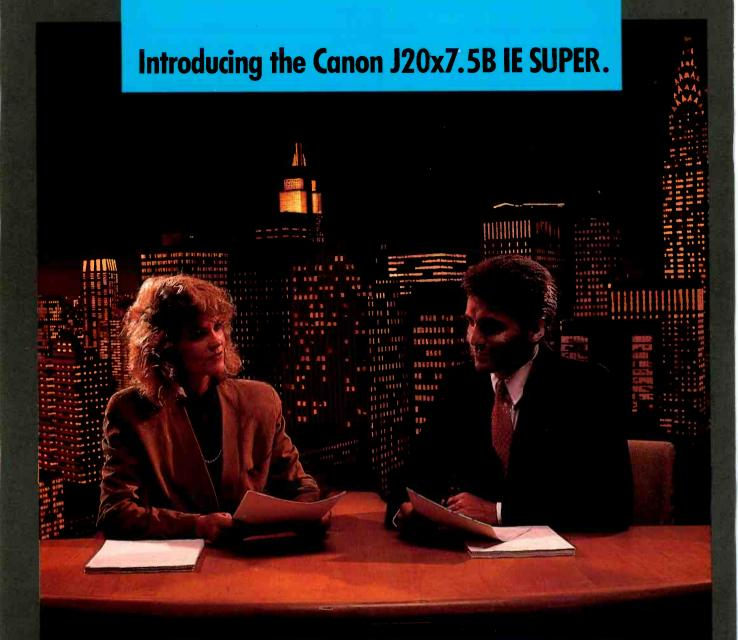
Random-access video editing, which got off to such a shaky start a few years ago, has come into its own. Of special note:

- Avid Technologies' Avid/1 Media Composer random-access editor, a big hit at NAB, uses a Macintosh II user interface.
- Editing Machines Corp.'s EMC<sup>2</sup>,









Without a doubt, the new Canon J20x SUPER is the finest of the new generation of CCD lenses designed specifically for CCD cameras. Offering the kind of versatility to make it a star performer in any size studio.

The J20x SUPER boasts an incredibly high and flat M.T.F. to provide greater contrast and excellent resolution, especially at the corners.

And as in all Canon CCD lenses, we've reduced both lateral and longitudinal chromatic aberration to virtually zero for each color channel. Bright and sharp, even at the longest focal lenaths.

Plus, the J20x SUPER's internal focusing

design reduces chromatic aberration during focusing, provides a higher M.T.F. at each channel (even at M.O.D.) and results in less distortion at wide angle settings.

This incredible lens even focuses as close as 33/4 inches in macro!

Simply stated, the new
Canon J20x7.5B IE will perform
flawlessly in a wide range of
studio and field applications. But then
again, you wouldn't expect anothing less
from a Canon broadcast lens.



Focal length: 7.5-150mm (15-300mm w/2x extencer) Max. Relative Aperture: 1:1.5 through 118mm 1:1.9 at 120mm

See us at SMPTE Booth #1326

# PERFORMANCE WITHOUT COMPROMISE.

Conom USA, Inc., New York Office: One Jericha Piaza, Jericha, NY 11753 (516) 933-6300. Dollar, Office: 32'00 Repent Blvd., Irving, TX 75063 (214) 830-9600, Chicago Office, 100 Park Blvd., Iraxa, IL 60143 (312) 250-62'00. West Coast Office: 123 Paulorino Avenue East, Costa Meso, CA 92676 (714) 979-60'00. Canon Conado, Inc., 63'00 Date Road, Mississiago, Critario LSTP7, Canoda (416) 795-2012.

Circle 129 on Reader Service Card.

# SMPTE

also new at NAB, should repeat its crowd-stopping performance.

- Amtel Systems, famous for audio editors, will unveil the E-Pix random-access editor.
- Montage, a pioneer in this field, will show the latest version of its Picture Processor.
- Ampex Corp. will introduce version 3.0 software for the ACE 25 editor, along with an MIF serial/parallel interface box for control of Sony Type 5 VTRs. Also new is a networking system for the ESS 5 still store.
- Quanta Editing Products, formerly Calaway Engineering, will introduce the CE-25 two-machine cuts-only editor and CE-75 three-machine A/B roll editor.
- Videomedia will unveil V-LAN, a LAN-based post-production automation system.
- Adrienne Electronics will feature the new AEC-BOX-19 Sony/Ampex VTR serial protocol converter.
- In still stores, visit the Asaca/ShibaSoku booth for a look at the ADS-300 still store, which uses erasable optical disks.
- Look for developments in time code equipment from Adrienne Electronics, ADX Systems, Evertz Microsystems, Fast Forward Video and Skotel.
- Rank Cintel's Ursa film transfer system, making its industry debut, incorporates a host of features previously available only as third-party add-ons.

# **Graphics and Effects**

For anyone who missed NAB, SMPTE will be the ideal opportunity to catch up on a host of significant advances in video graphics and digital effects.

Sony's System G digital effects sys-

tem, the talk of NAB, features such unique and innovative effects as real-time 3D manipulation of 2D images.

- Ampex's ADO 100 is more than just a low-cost version of the popular ADO; its extensive use of ASIC architecture has allowed Ampex to lower the cost dramatically with no sacrifice of image quality.
- Electrohome will feature its Jazz line of digital video efx equipment.
- Alta Group's SMPTE introduction in this area is the Pictoris/E digital efx system.
- In graphics system advances, look for ColorGraphics Systems to introduce a new 3D modeling and animation and 2D modeling package for the DP 4:2:2 digital graphics system.
- Dubner Computer Systems' latest introductions will be the GF-50 Graphics Factory and the 20-KW weather graphics system.
- Ampex will unveil a new keyframe animation package for the Alex character generator.
- Quanta Corp.'s latest character generator is the QCG-500, which features a preview buffer.
- VGS California will unveil its Electric Crayon 2D and 3D graphics and animation system and the 2.5D cel animation system.

# **Advanced Television**

Three SMPTE technical sessions are devoted to advanced television, and the show floor will reflect the increasing importance of this field. In addition to the latest advances in production equipment from Sony Corp., Hitachi and Ikegami, new or recently introduced ATV/HDTV gear can be seen at the following booths:

Adrienne Electronics Corp. will

add a new HDTV routing switcher to its line, the 30 MHz AEC-2.

- Rebo Research, at its first SMPTE show, will display a line of HDTV production products including an HDTV downconverter, a fiberoptic remote camera control system and an HDTV framestore.
- Merlin Snell & Wilcox will show a multistandard HDTV downconverter, the ME 2001.
- A technology demo at the Canon booth will feature a Canon-built HDTV codec and VTR.
- An unusual entry from Nikon will be the HQ-1500C HDTV still frame camera
- Also on the "don't miss" list: BTS's HDTV cameras; Eidophor's HDTV projection systems; HDTV lenses from Fujinon; HDTV routing switchers from Grass Valley; an HDTV keyer/mixer from Sierra Video.

# Video Processing

The two hottest areas in processing, NTSC encoding/decoding equipment and standards conversion, will be the joint subjects of one of this year's technical sessions. In addition to the papers, here's what the exhibit floor will have to offer:

- Accom, one of the hottest new companies in this area, will introduce the D-Bridge 122 digital encoding system, which pairs with the D-Bridge 221 digital decoding system.
- Merlin Snell & Wilcox will intro the ME9900 four-field, four-line aperture standards converter.
- Watch for developments in NTSC encoding and decoding technologies from Central Dynamics, Broadcast Video Systems, Asaca/ShibaSoku.
- Magni Systems, best known for



# SMPTE

T&M gear, will introduce the VGA Producer VGA-NTSC encoder.

- TBC technology continues hot. Check out: Ensemble Designs' TC400 TBC controller; I.DEN Videotronics' IVT-9Plus TBC; Nova Systems' 900S Super TBC with effects, plus the 710S wideband TBC and 502 EFP TBC;
- A variety of new and recently introduced matting devices will be on display, including Sierra Video Systems' CIK-2 chromakeyer and Videotek's new RGB chromakeyer. And don't miss Ultimatte's Memory Head, introduced last year.
- Alta Group will introduce the Pegasus, a combination production switcher/chromakeyer/downstream keyer.
- Intelvideo will feature the new Pre-Coder, described as an RGB pre-encoding corrector/enhancer/color detailer.
- Hotronic will add to its line of video delay lines and frame synchronizers.
- Asaca/ShibaSoku will introduce the TS30B6 sync generator.

# **Imaging**

The maturing of video camera technology has resulted in plenty of topquality cameras, but relatively few brand-new introductions. In addition to the HDTV cameras noted elsewhere, these developments are worthy of note:

- Panasonic's digital processing camera, still in prototype but advancing rapidly, may be the shape of things to come as the all-digital production system moves closer to reality.
- BTS's LDK-91 studio/field ENG camera, the hit of NAB, marks a significant advance in the application of CCD imaging technology.

- Hitachi will introduce the SK-F2 ENG camera.
- Ampex will introduce the CVR-300 single-piece Betacam camcorder and the CVC-70 CCD camera.
- Nikon will introduce several new still video cameras, including an HDTV model and a slide scanner.
- Lens leaders Canon, Fujinon and Schneider will feature the latest additions to their product lines. Also worthy of note in the lens area: Nikon, Century Precision Optics, Innovision Optics, and new lens filters from Tiffen Manufacturing.

# Video Recording

While few brand-new products in this category are expected to be introduced at SMPTE, several important new recorders will make their SMPTE debuts.

- For starters, check out the latest advances in Panasonic's half-inch digital composite recorder. The skepticism that greeted this device at its introduction at last year's SMPTE faded dramatically at NAB, where working models were producing viewable color at shuttle speeds of up to 60x normal. The next step is a working model of the dockable recorder.
- Sony's D-2 portable recorder marked another significant advance in digital production; expect to see it again at SMPTE.
- Ampex will show its new 3.0 software for the VPR-300 D-2 VTR. Hitachi Denshi will also have the latest version of its digital VTR.
- For advances in tapeless recording technologies, visit the booths of Abekas and DSC/Chyron (disk recorders) and Sony and NEC America (RAM recorders).

# Signal Distribution

Routing switchers and switcher automation continue to garner considerable attention. Some important SMPTE developments in this area include:

- Utah Scientific's most recent switching system is the AVS-2 routing switcher; Utah will also feature the new TAS-1 Total Automation System.
- New from Alamar Electronics USA will be the MC-2055 master control automation system and TD-Assistant production automation system.
- Amtel Systems will have a new routing switcher, the VA12.
- Asaca/ShibaSoku will add the new ASW-885 routing switcher.
- CDL will introduce its new SDS-
- 2+ routing switchers.
- Visit Di-Tech to see the new Model 5856 routing switcher.
- Image Video will introduce a new master control switcher.
- Don't forget the established routing switcher and automation lines from BTS, CCI, Grass Valley Group, Hedco, Intergroup Technologies and Videotek.

# **Audio**

Electronic audio editors and digital audio workstations have overcome some initial user suspicion and are gaining acceptance rapidly. Some of the most exciting audio news at SMPTE will be in these areas.

- Lexicon, a leader in the DAW field with its Opus system, will show a new version, the new Opus/E digital audio editing system.
- Cinedco, maker of the Ediflex video random-access editor, will show the new Audiflex digital audio editing



workstation.

- AMS Industries will have enhanced software for its AudioFile DAW, including the new TimeFlex time compression/expansion software.
- Soundmaster USA will feature its Soundmaster digital audio workstation.
- Adams-Smith will show enhancements to its lines of tape synchronizers and electronic audio editors.
- Neve will introduce the VP Series of post-production audio consoles, along with the Flying Faders console automation system.
- Tascam will unveil the new MSR
   24 multitrack ATR and the MIDIzer
   ATR synchronizer.
- In intercoms, Clear-Com Systems will feature its new Matrix Plus digital point-to-point and party line intercom system.

# Lighting, Power, Support

Three little words, but how much they say. It can be argued that these three categories form the bedrock of video production, and the generous number of new product introductions in these areas bear out that contention. In addition to advances in robotic camera systems from A.F. Associates, TSM, Vinten and Ultimatte, you'll find advances at the following booths:

- Vinten Broadcast will introduce a new camera pedestal, the Osprey.
- Frezzolini will have announcements in both lighting and camera support, as well as the new SC-2 and MC-2A computerized battery chargers.
- Miller Fluid Heads will introduce two new models, the 30 Series II and

50 Series II.

- O'Connor Engineering will add the Ultimate 1030 fluid head to its support line.
- Bencher will introduce the M3 Copy Outfit copystand.
- New from Preston Cinema Systems will be the Auto-Laser focus system.
- Cinema Products will feature several new products, including the Steadicam Pro Lite EFP; and the WRC-4 wireless lens control.
- Anton/Bauer's latest batteries include the Magnum 13, Magnum 14, Compac-Magnum 13 & 14 Logic Series.
- Perrott will have several new products, including the new Lite-2 lighting equip.; A/C P.S-1, Super 90 and PE 45 batteries; and 441/14 and 441/90 battery chargers.
- The Lightmaker Co. will show new solid-state HMI ballasts.
- In lamps, L.E. Nelson/Thorn-EMI will unveil new 575-12K W HMI lamps. Philips Lighting will show the new MSR575 Stage Studio/TV lamps.

# **Testing & Monitoring**

As equipment gets more sophisticated, so does the gear required to test signals and monitor images. Several major advances in this arena will be on view at SMPTE:

- Magni Systems' Signal Creator is designed to be the last word in programmable test signal generators.
   Magni also will feature its line of HDTV test equipment.
- Tektronix, which also has a line of HDTV T&M gear, will introduce the WFM 300A component/composite waveform monitor. Also new will be a BTSC aural modulation monitor/decoder.

- Asaca will introduce new video monitors, the CM93A and CM95A, along with the VN30A1 color video noise meter.
- Conrac Display Products will introduce the Model 2660 professional monochrome monitor.
- New from ETI Systems is the M-SAT test & measurement switching system and software.
- For program production, Spectra Cine will feature the new SC-700 Series Cinemate photometer.
- Wohler Technologies will have the new AMP-2 stereo audio monitors for video production.

# **Computer Applications**

The convergence of television and computer technology is one of the hottest trends facing the industry as it enters the new decade. In addition to PC-based graphics and editing products, several interesting product introductions will illustrate the increasing importance of the PC:

- The Commodore Amiga, with its excellent graphics and sound capabilities, is catching a lot of eyes. Omicron Video will introduce a new genlock system for the Amiga.
- Corvis Communications will feature a database tool designed for production management, the OSC/R.
- Gefen Systems/Sound Ideas will add the TrackWriter ADR software package to its line of video production software products.
- Video Logic Corp. will introduce the Log Producer video production/ post-production software system.
- Don't forget to check out Comprehensive Video Supply's line of computer software packages for video production and post-production.



# **SMPTE EXHIBITORS**

A.F. ASSOCIATES

Studio design & construction; mobile vehicle construction; production/postpro facility; technical/engineering consultants; robotic camera systems; standards converters.

AATON

304

650

1309

Cine cameras

ABEKAS VIDEO SYSTEMS

Digital video efx; character generators; digital still stores; production switchers; digital disk recorders.

ACCOM

New: D-Bridge 122 digital encoding sys-

D-Bridge 221 digital decoding system; DIE-125 digital image enhancer.

ACMADE INTERNATIONAL Audio synchronizers.

ADAMS-SMITH

New: Tape synchronizers, electronic audio

Time code equip.; ATR synchronizers; electronic audio editors.

ADRIENNE ELECTRONICS

2038

New: AEC-2 30 MHz routing switcher; AEC-BOX-14 VITC/LTC translator: AEC-BOX-19 Sony/Ampex VTR serial protocol converter.

HDTV routing switchers; audio routing switchers; time code equip.

ADX SYSTEMS

New: ADx-03 time code equip.

Technical & MC automation; time code equip.; tape synchronizers.

ALAMAR ELECTRONICS USA 1742 New: MC-2055 master control automation system and TD-Assistant production automation system.

ALEXANDER MFG. 2030

Batteries, chargers.

**ALTA GROUP** 

2039

New: Pegasus production switcher/chromakeyer/downstream keyer; Pictoris-E digital video efx.

Electronic still stores; frame synchronizers; TBCs; format converters.

AMERICAN SOCIETY OF **CINEMATOGRAPHERS** 

1936

AMERICAN STUDIO **EQUIPMENT** 

746 Lighting equip.; camera support equip.

New: ADO 100 digital efx system; keyframe animation package for Alex CG; CVR-300 single-piece camcorder; CVC-70 CCD camera; SMC-200 slow-mo controller; 3.0 software for VPR-300 D-2 VTR; networking system for ESS 5 still store; version 3.0 software for ACE 25 editor, plus MIF serial/parallel interface box for control of Sony Type 5 VTRs.

Electronic still stores; 2D graphics systems; production switchers; TBCs; digital VTRs: one-inch VTRs: half-inch VTRs: camcorders; ENG/EFP cameras; digital video efx; cart automation/MERPS; character generators; videotape editing sys-

tems.

AMS INDUSTRIES

1214

New: Enhanced software for AudioFile, including TimeFlex time compression/expansion software; ST250 stereo mic & control unit; machine control interfaces for TimeFlex.

Digital mixing consoles; Virtual Console System; stereo digital delay; audio delay for video; digital reverb; surround mic.

AMTEL SYSTEMS

New: E-Pix random-access editor; VA12

routing switcher.

NTSC encoders/decoders; tape synchronizers; time code equip.; audio routing switchers; character generators.

ANGENIEUX CORP.

Lenses.

ANTON/BAUER

New: Magnum 13, Magnum 14, Compac-Magnum 13 & 14 Logic Series batteries.

Power supplies & batteries; portable lighting & accessories.

ARRIFLEX CORP.

1116

Cine cameras; lenses; lighting equip.; camera support equip.

1525 ASACA/SHIBASOKU CORP.

New: ADS-300 still store; TG91E6/ CM65B6 HDTV production equip.; CD10B/CC5B NTSC encoders/decoders: ASW-885 routing switcher; TS30B6 sync & pulse gens; CM93A/CM95A video monitors; VN30A1 color video noise meter.

AUDIO PRECISION

302

404

Audio test equip.

AUDIO SERVICES CORP.

Distributor of ATRs, audio processors. tape, mics, headphones, mixers and other audio equip.

AVID TECHNOLOGY

1449 New: Avid/1 Media Composer randomaccess editor.

**B&B SYSTEMS** 

2116

Audio test equip.

**B&S LEISTUNGSELEKTRONIK** VERTRIEBS GMBH

1745

BARCO INDUSTRIES 1307

Video monitors.

BENCHER 250

New: M3 Copy Outfit copystand.

Camera support equip.; image capture, digital transfer stands.

BHP, INC.

546

Videotape editors; random-access editors.

**BIRNS & SAWYER** 1112

Lenses; lens filters, accessories; lighting equip.; cine cameras; camera support

equip.

507

1134

BREMSON DATA SYSTEMS. MOTION PICTURE DIV.

548

BROADCAST VIDEO SYSTEMS 1201 New: Mini Box Series video delay lines;


EN 350, EN 450 NTSC encoders/decoders; SA103, SA102 safe area generators.

Downstream keyers; clocks, timers.



# THIS IS NOT THE MOST IMPORTANT ADVANCE IN BROADCAST OPERATIONS.





The key to successful station operation is more than hardware.

It's people. Sony people. Designers and engineers who understand the real problems of integrating a new system into your station.

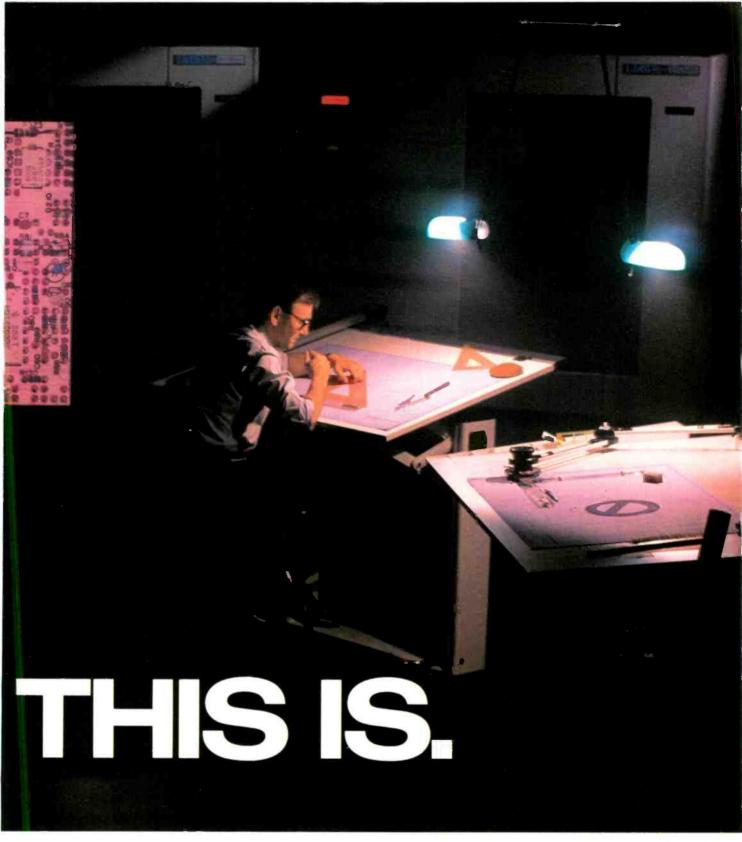
When you invest in a multi-

cassette system, it is vital to plan for the 1990s and beyond. It's the only way to meet current needs efficiently while retaining the flexibility to grow.

You need a manufacturer with a range of products and expertise

covering the entire "on-air" operation. And with systems specialists to help you select and configure the right system for you.

You need Sony, the company whose Betacart® pioneered intelligent cart systems. Today Sony,



with the most complete line of Library Management System™ products available, is working toward a true network integrated system.

Sony offers you a choice. Formats, capacities and software. Analog or digital. For single- or multi-spot operation. Direct-to-air or compiling. All with Sony quality and reliability. And with the engi-

SONY

neering resources, support, and service to protect your investment.

Check with the specialists in LMS. Contact your Sony Broadcast Sales Engineer. Or call (800) 635-SONY.

Sony Communications Products Company, 1600 Queen Anne Road, Teaneck, NJ D7666. © 1989 Sony Corporation of America. Sony, Betacart and Library Management System are trademarks of Sony.

BROADCAST PRODUCTS

# **SMPTE** EXHIBITORS

Technical & MC automation; camcoders; studio cameras; ENG/EFP cameras; CCDs; color correctors; digital video efx; DAs; character generators; multisource editors; electronic still stores; frame synchronizers; 2D & 3D graphics, animation; HDTV cameras; lenses; lens filters, accessories; NTS C encoders/decoders; MC switchers; routing switchers; sync & pulse gens/procs; telecines; solid state video recorders; one-inch VTRs; digital VTRs; half-inch VTRs; weather graphics systems; audio preamps; audio routing switchers; hum eliminators; studio design & construction; mobile vehicle construction; financial services.

CAM-LOK 1646

Lighting equip.; electrical connectors, power devices.

CANON USA, OPTICS DIV. 1326 New: J55x9BIE field lens.

Lenses; lens accessories; camera support equip.; demonstration of Canon-built HDTV codec and VTR.

**CARPEL VIDEO** 1407 Videotape.

**DWIGHT CAVENDISH** 2130

Videocassette duplication equip.

**CCI ELECTRONICS** 253

MC switchers; switching automation; video routing switchers, DAs; sync & pulse gens/procs.

CEI TECHNOLOGY 1812

CENTRAL DYNAMICS LTD. 709

New: Stage\*1 E-NTSC encoders/decoders; SDS-2+ routing switchers.

Production switchers; routing switchers; DAs.

CENTURY PRECISION OPTICS 505

New: lenses; lens filters, accessories.

CHAPMAN/LEONARD STUDIO **EQUIPMENT** 1150

Camera support equip.; mobile vehicle construction; mobile facilities rental.

CHRISTY'S EDITORIAL FILM **SUPPLY** 

Flatbed film editors; video projectors; audio tape; transportation cases; financial services; sales & rentals of post-pro film equip.

ALFRED CHROSZIEL & OPTEX 852

CHYRON 852

Character generators; 2D graphics systems.

CINE 60 1340

Power supplies, batteries.

CINEDCO 1342

New: Audiflex digital audio editing workstation.

Random-access editors.

CINEMA PRODUCTS CORP. 1338

New: Steadicam Pro Lite EFP; SteadiMag camera magazine; WRC-4 wireless lens control; CP-16R 30fps conversion; CP Keycode reader; CP amplifier for Heden lens motors.

Camera stabilizing systems; cine cameras; fluid heads; teleprompters.

**CINEMATOGRAPHY ELECTRONICS** 

1314 Cine cameras; frame synchronizers.

705 CINEMILLS CORP. Lighting equip.

**CLEAR-COM SYSTEMS** 1942

New: Matrix Plus digital point-to-point and party line intercom system.

Audio monitor speakers; modular telco interface system.

COLORGRAPHICS SYSTEMS

New: 3D modeling & animation, 2D modeling package for DP 4:2:2 digital graphics system.

2D graphics systems; 3D modeling & animation; weather graphics systems; color correctors; character generators.

COMPREHENSIVE VIDEO **SUPPLY** 

Equipment distributor; video production & post-production software.

**COMPUTER PROMPTING CORP.504** Computer-based teleprompters.

CONRAC DISPLAY PRODS.

New: Model 2660 professional monochrome monitor.

Video monitors.

CONVERGENCE CORP.

Multisource editors; edit controllers.

CORPORATE COMMUNICATIONS CONSULTANTS 910

907

Color correctors.

552

**CORVIS COMMUNICATIONS** 1050

New: OSC/R production database management tool.

**DEDOTEC USA** 500 Lighting equip.

**DELSYNCHRO** 2135

DENECKE 601

Time code equip.

DESISTI LIGHTING/DESMAR 735 Lighting equip.

DEXTER VISION 1552

DI-TECH 909

New: Model 5856 routing switcher.

DAs; routing switchers; audio routing switchers.

DIGIDESIGN 1940

Digital audio workstations; electronic audio editors.

DIGITAL F/X 1138

Digital video efx; 2D graphics systems; integrated graphics & postpro systems.

DN LABORATORIES

Battery packs & chargers; HMI lighting systems.

**DOLBY LABORATORIES** 922

Audio processing; noise reduction systems.

**DUBNER COMPUTER SYSTEMS 144** 

New: GF-50 Graphics Factory; 20-KW weather graphics system.

Electronic still stores; 2D graphics systems; 3D modeling & animation; character generators.

DYNATECH CORP. 520 See: Alta Group, ColorGraphics Systems,

Quanta Corp., Utah Scientific.

EASTMAN KODAK 124

Film stock; videotape.

1020

ECHOLAB, INC. 1709

Production switchers.



#### EDITING MACHINES CORP. 252 **GEFEN SYSTEMS/SOUND** HITACHI DENSHI AMERICA 516 2020 Random-access videotape editors. **IDEAS** New: SK-F2 ENG camera Studio cameras, ENG/EFP cameras; New: TrackWriter ADR software. EIDOPHOR/GRETAG/SAIC 100 TrackPlanner cuesheet software; M&E video monitors; digital VTRs; S-VHS HDTV projection systems. Organizer production database software; VCRs; video projection systems. BBC sound efx library; synchronizer soft-ENSEMBLE DESIGNS 1908 HOLLYWOOD FILM CO. 406 ware. New: TC400 TBC controller. **GEOCAM** 402 HORITA 648 **ETI SYSTEMS** 352 Universal production matte box. DAs; sync & pulse gens/procs; time code New: M-SAT test & measurement switchequip. ing systems & software. **ALAN GORDON ENTERPRISES 1542** HOTRONIC 748 Camera support equip.; fax animation; **EVERTZ MICROSYSTEMS** 248 power supplies, batteries; distributor of New: Video delay lines; frame synchroniz-New: Model 4105 time code generator. motion picture equip.; equip. rentals and Digital video efx; TBCs. Character generators; clocks, timers; repairs; transportation cases; distributor time code equip.; ATR synchronizers. of mics, mic accessories, mixers, lighting HYBRID ARTS 1838 equip. FAROUDJA LABS Audio heads, accessories. Enhanced NTSC/ATV systems; NTSC en-**GRAHAM-PATTEN SYSTEMS** 1726 I.DEN VIDEOTRONICS CORP. coders/decoders; video processing. Production switchers; downstream keyers; New: IVT-9Plus TBC. post-pro audio mixers. FAST FORWARD VIDEO DAs; frame synchronizers; transcoder/ THE GRASS VALLEY GROUP New: P-1 portable SMPTE time code generator/reader. Digital video efx; DAs; character genera-**IKEGAMI ELECTRONICS** Time code equip. tors; edit controllers; multisource video editors; random-access editors; 2D graph-Camcorders; field/studio cameras; ENG/ FGV PANTHER CORP. 1253 ics; 3D modeling & animation; HDTV EFP cameras; HDTV cameras, monitors; Camera support equip.; lighting equip. production equip.; standards converters; microwave for ENG; NTSC encoders/deproduction switchers; MC switchers; routcoders; standards converters; video moni-**FILM FACIT** 1047 ing switchers; sync & pulse gens/procs; tors; video projectors. audio routing switchers; audio amps, FILMLAB SYSTEMS INTL. 1401 1614 ILC TECHNOLOGY preamps; audio mixers. Lighting equip. FOR-A CORP. OF AMERICA 102 JAMES GRUNDER & Digital video efx; character generators; ASSOCIATES 1716 **IMAGE VIDEO** 502 video editors; NTSC encoders/decoders; New: Master control switcher. Digital video efx; edit controllers; stanproduction switchers; TBCs; time code dards converters; TBCs; video scan con-Routing & MC switchers; audio routing equip.; audio mixers. verters. switchers; studio automation equip. INNOVISION OPTICS 950 **FOSTEX** HARRISON BY GLW 1607 New: Series 5000 lenses. Digital ATRs; two-track, multitrack stu-Post-production audio mixers; console dio ATRs; ATR synchronizers; head-Lighting equip.; motion control tables. automation. phones; mics; time code equip.; studio INTEGRATED BROADCAST monitors. 707 SYSTEMS LTD. 2042 DAs; routing switchers; sync & pulse FREZZOLINI ELECTRONICS gens/procs; audio amps, preamps; audio New: UPS-14PX camera support equip.; INTEGRATED MEDIA routing switchers. FL-400 lighting equip.; SC-2 and MC-2A 1405 SYSTEMS computerized battery chargers. KARL HEITZ, INC. 452 Digital audio workstations. Camera support equip.; lenses; mic fish-FRIES ENGINEERING 805 INTELVIDEO 2032 poles. New: Pre-Coder RGB pre-encoding correc-Handheld camera stabilizer: lens filters. HI-TECH FURNISHINGS 1845 tor/enhancer/color detailer; Video Flasher. **FUJINON** 924 NTSC encoders/decoders. Studio furniture; studio design & con-ENG lenses; studio/field lenses; HDTV struction; mobile vehicle construction.



INTERACTIVE MOTION

CONTROL

Animation stands.

917

lenses; lens accessories.

849

GE LIGHTING

Lamps.

# **SMPTE EXHIBITOR**S

INTERGROUP TECHNOLOGIES 916

DAs; downstream keyers; production switchers; MC switchers; routing switch-

1604

918

1912

ROY ISAIA EQUIP. BROKER/ EGRIPMENT

Equipment distributor.

J&R FILM/GOLDBERG/ **MOVIOLA** 

Film editors; multisource video editors; lighting equip.; tape synchronizers.

THE J-LAB CO.

1512 Standalone CCUs: safe title area gens: transcoders; Beta playback modification.

JAZZ SYSTEMS.

**ELECTROHOME** 1302 Video monitors; digital video effects.

JEM-FAB CORP. 1408 Audio amps, preamps; audio rack monitors; studio furniture; RS-422 digital jackfields.

KEM ELEKTRONIK MECHANIK **GMBH** 900

LAIRD TELEMEDIA

604 Telecines; color correctors; DAs; character generators; NTSC encoders/decoders; routing switchers; video processing.

LEE AMERICA WEST 1252 Lighting equip.

LEITCH VIDEO

DAs; clocks, timers; electronic still stores; frame synchronizers; sync & pulse gens/ procs; NTSC/PAL video proc amps; video test equip.; SCH monitors; audio DAs/test gens.

LEONETTI CO.

Lighting equip.

**LEXICON** 1550

New: Opus/E Digital Audio Editing System.

Audio efx; audio time compression/expansion; audio delay synchronizers; digital audio workstations; reverb/special efx. LIGHT SALES 1507 Lighting equip.

THE LIGHTMAKER CO. 2112 New: Solid state HMI ballasts.

LISTEC VIDEO CORP. 1712 Teleprompters; video monitors.

LOWEL-LIGHT MFG. 912 Lighting equip.

LTM CORP. OF AMERICA 509 Lighting equip.

M/A-COM MAC 904

ENG microwave; telco interface equip.; microwave communication equip.

MAG-ZON 1644 Audio tape, carts.

**MAGNA-TECH** ELECTRONIC CO. 148 Time code equip.

**MAGNI SYSTEMS** 106

New: Signal Creator test signal generator; VGA Producer VGA-NTSC encoder. Video test equip.; HDTV test equip.

**MATTHEWS STUDIO EQUIPMENT** 

1733 Camera support equip.; lighting equip.; remote motion control

MCCURDY RADIO INDS. 1212

On-air consoles; intercoms; audio amps, preamps; audio routing switchers; audio test equip.; telco interface equip.

MERLIN 1818

Standards converters; technical & MC automation; cart automation/MERPS; audio test equip.; technical & engineering consultant.

MERLIN SNELL & WILCOX

New: ME9900 family of four-field, fourline aperture standards converter, including the ME9930 PAL/SECAM/NTSC model and 9910 entry-level model; ME 2001 multistandard HDTV downconverter.

Standards converters; waveform monitors and vectorscopes.

MICROTIME

Digital video efx; frame synchronizers; 3D graphics systems; TBCs.

MICROWAVE RADIO CORP. 2120 ENG microwave.

MIDWEST COMMUNICATIONS CORP.

Equipment distributor; studio design & construction; mobile vehicle construction; color correctors; frame synchronizers; production switchers; routing switchers; sync & pulse gens/procs; TBCs.

938

MILLER FLUID HEADS 1016 New: Miller 30 Series II, 50 Series II fluid heads

MITCHELL CAMERA CORP. 348 Cine cameras; camera support equip.

MITSUBISHI PROFESSIONAL ELECTRONICS DIV. 202

Video monitors; video projectors.

MONTAGE GROUP 1945 Random-access editing systems.

MSE VIDEO TAPE SERVICES 550 Videotape evaluation service; new video-

tape. NAC. INC. 902

NEC AMERICA, BROADCAST EQUIPMENT DIV.

914 ENG/EFP cameras; digital video efx; solid state video recorders.

L.E. NELSON/ THORN-EMI SALES 201 New: 575-12K W HMI lamps.

Lighting equip.

Cine cameras.

NEMAL ELECTRONICS INTL. 848 Wire, cable; connectors, jackfields; tools.

**NEVE** 1317 New: VP postpro console series; Flying Faders console automation.

Audio consoles; digital ATRs.

**NIKON** 1142 New: QV-1000C, QV-1010 still video cam-

eras; HQ-1500C HDTV still frame camera; LS-3500 35 mm still frame to tape converter.

ENG and HDTV lenses.

NORRIS FILM PRODUCTS 653

Camera support equip.; clocks, timers.

**NOVA SYSTEMS** 

New: 900S Super TBC with effects; 710S wideband TBC, 502 EFP TBC.

Frame synchronizers.

934



1738 NURAD Microwave for ENG.

O'CONNOR ENGINEERING 320 New: Ultimate 1030 fluid head.

Camera support equip.; transportation cases.

ODETICS BROADCAST 1334 Cart automation/MERPS; news control terminal

OKI ELECTRIC/SAECO INTL. 1924 Standards converters.

OMICRON VIDEO 801

New: Amiga computer genlock system. HDTV production equip.; MC switchers; sync & pulse gens/procs; NTSC encoders/ decoders.

OPTICAL DISC CORP. 1730 Videodisc recording system.

ORION RESEARCH 1453 On-air mixers; post-production consoles.

OSRAM CORP. 1724 Lighting equip.

907 PALTEX

Edit controllers: multisource video editors; tape erasers, degaussers.

PANASONIC BROADCAST 312 SYSTEMS

New: Half-inch composite digital recorder; digital processing camera.

ENG/EFP cameras; camcorders; digital VTRs; <sup>3</sup>/<sub>4</sub>-, half-inch VTRs; cart automation/MERPS; TBCs; NTSC encoders/decoders.

PANASONIC COMMUNICATIONS & SYSTEMS CO. New: AG-7450 dockable S-VHS deck; AG-

A800 editing controller.

Camcorders; ENG/EFP cameras; CCDs; edit controllers; multisource video editors; production switchers; video monitors; solid state video recorders; half-inch VTRs; portable audio mixers; on-air mixers; postproduction consoles.

PERROTT ENGINEERING

New: Lite-2 lighting equip.; A/C P.S-1, Super 90, PE 45 batteries; 441/14, 441/90 battery chargers.

Lens filters, accessories.

PETERSON INTL. ENT. LTD. 1400 PHILIPS LIGHTING CO. 1007

New: Stage Studio/TV lamps MSR575.

PHOTO ELECTRONICS CORP. 1412

PINNACLE SYSTEMS 309

Digital video efx; downstream keyers; electronic still stores; 2D graphics systems; 3D modeling & animation.

PRESTON CINEMA SYSTEMS 602

New: Auto-Laser focus system.

Camera zoom control, focus/aperture control, gyro-stabilized camera system.

PROFESSIONAL BUSINESS APPLICATIONS 920

QUAD EIGHT ELECTRONICS 920 Audio consoles.

QUANTA CORP. 520

New: QCG-500 character generator with preview buffer; CE-25 two-machine cutsonly editor; CE-75 three-machine A/B roll editor.

Character generators; video editing systems.

QUANTEL

Harry digital video production suite; character generators; digital video efx; color correctors; electronic still stores, 2D graphics systems.

RANGERTONE 535

Equipment distributor; telecines; ATRs; ATR synchronizers.

RANK CINTEL 1125

New: Ursa film transfer system.

Telecines; color correctors; electronic still stores.

RANK TAYLOR HOBSON LTD. 1346 Cooke zoom lenses.

REBO RESEARCH 1906

HDTV downconverters: HDTV framestore; HDTV fiberoptic system.

RESEARCH TECHNOLOGY INTERNATIONAL/RTI

Tape cleaners & evaluators; tape storage systems.

1417

ROSCO LABORATORIES 1146 Color correctors; chromakeyers.

ROSS VIDEO 1305

Production switchers; downstream multikever.

1933 RTS SYSTEMS

Intercoms; audio amps, preamps; audio test equip.; headphones; mics.

SACHTLER CORP.

OF AMERICA 930

Camera support equip.; lighting equip.

SCHNEIDER CORP. 1514

Lenses, lens filters.

SCHWEM TECHNOLOGY 1938

Image-stabilizing lenses.

SIERRA VIDEO SYSTEMS 1313

New: CIK-2 chromakeyer; CIK-1E-"E" downstream keyer; Delta format convert-

HDTV keyer/mixer; DAs.

SIGMA ELECTRONICS 1714

NTSC encoders/decoders; video test equip.; routing switchers, DAs; sync & pulse gens/procs; clocks, timers; audio routing switchers.

1409 SKOTEL

New: TCG-311 LTC generator/reader; TCG-313 LTC generator/reader/inserter; TCT-421 VITC to LTC translator.

Time code equip.

SOLID STATE LOGIC

Digital audio workstations; electronic audio editors; post-production consoles; console automation.

SONY BROADCAST PRODUCTS

530

New: System G digital video effects; portable D-2 VTR; BVW-300 one-piece camcorder; Sony still store; production switch-

Studio cameras; camcorders; ENG cameras; digital VTRs; one-inch VTRs; halfinch VTRs; Library Management System; multisource video editors; monitors; HDTV production equip.; TBCs; standards converters;





# THE TOUGHEST CHOICE IN PORTABLE S-VHS RECORDERS IS ALSO THE EASIEST. THE VL-S100.

Hitachi's VL-S100 is built to deliver years of rugged service. With a built-in Time Base Corrector and many advanced features, it also delivers a superb combination of performance, simplicity and value.

The VL-S100 makes error-free recording easy—with a special video head that provides a simultaneous playback picture during recording.

Flawless editing is simple, too. A flying erase head guarantees that insert and assemble edits are clean and transparent. The RS-422 serial protocol enables convenient connection to our VL-EC10 editing controller.

The VL-S100 gives you easy, jam-free operation. Thanks to its front-loading design it can be stacked or rack-mounted.

Learn more about the tough S-VHS recorder that makes your choice easy. Contact the Hitachi regional office nearest you.

# Hitachi Denshi America, Ltd.

NEW YORK 516-921-7200 • ATLANTA 404-451-9453 • CHICAGO 312-250-8050 DALLAS 214-233-7623 • LOS ANGELES 213-328-6116

# **SMPTE** EXHIBITORS

# PRODUCTS CO.

ENG/EFP cameras; camcorders; 3/4-, halfinch VTRs; 8 mm VCRs; NTSC encoders/ decoders; electronic still stores; VTR editor/controllers; video monitors; video projectors; on-air consoles; post-production consoles; mics, accessories; studio ATRs; field ATRs; Compact Disc equip.

# SONY MAGNETIC PRODUCTS CO.

Videotape.

# SOUNDMASTER USA

New: Soundmaster digital audio workstation, audio processor.

ATR synchronizers; electronic audio editors.

# SPACECAM SYSTEMS

Helicopter camera stabilizing systems.

#### SPECTRA CINE 400

New: SC-700 Series Cinemate photometer.

Spot meters, color temperature meters.

# STEADI-FILM

Telecine accessories: high-speed lens, pinregistered film gate, notch guide, festival

# STEENBECK

Flatbed film editors; telecines.

#### STRAND LIGHTING 1523

Dimming equip.; lighting control consoles; studio lighting fixtures.

# TASCAM

New: MSR 24 multitrack ATR; MIDIizer ATR synchronizer.

Portable mixers; on-air consoles; studio & field ATRs; digital ATRs; compact disc equip.; cassette decks.

#### TECCON ENTERPRISES LTD. 152

**TECHNIFORM** 2016

#### TECHNOLOGICAL CINEVIDEO **SERVICES** 2012

## **TEKTRONIX**

New: Alternate input (4.5 MHz board) to 751 BTSC aural modulation monitor/decoder; WFM 300A component/composite waveform monitor.

Video test equip.; frame synchronizers; HDTV test equip.; sync & pulse gens; TBCs.

#### TELCOM RESEARCH 1814

Time code equip.

530

607

2034

1920

1930

TELEMETRICS 1347 Camera support equip.

## TELEPAK SAN DIEGO 1504 Transportation cases.

#### TELESCRIPT 1706

Teleprompters; camera support equip.

#### 1612 TELMAK U.S.A.

New: Y/C version of Amiga PC genlock.

#### TIFFEN MFG. CORP. 1915

New: Soft/FX, Pro-Mist lens filters. Lens filters.

#### TROMPETER ELECTRONICS 1816

Telco interface equip.; wire, cable; connectors, jackfields; tools.

### TRUEVISION 948

NTSC encoders/decoders.

# TSM/TOTAL SPECTRUM MFG. 1130

Robotic camera systems.

ULTIMATTE CORP. New: Ultimatte Memory Head. Chromakeyers.

#### **UNIMEDIA** 1004

UNIQUE BUSINESS SYSTEMS 1546 Software to manage rental business.

#### USHIO AMERICA 1647

Lamps.

# **UTAH SCIENTIFIC**

New: AVS-2 routing switcher; TAS-1 Total Automation System.

MC switchers; routing switchers; audio routing switchers; technical & MC automation.

# VEAM, DIV. LITTON SYSTEMS 2036

Fiberoptic systems; connectors; jackfields.

#### 300 VEGA

RF mics; intercoms.

# VGS CALIFORNIA

1123

1349

New: Electric Crayon 2D graphics, 3D animation; 2.5D cel animation system; Nigel B studio furniture.

VGV. INC. 749

VICON INDUSTRIES 1610

Remote camera controls.

# VIDEO DESIGN PRO

1910 Software for engineering design and cable

documentation.

# VIDEO LOGIC CORP.

1049

2125

New: Log Producer video production/postproduction software system.

## VIDEOMEDIA

New: V-LAN technical automation; VLC-32 video editing system.

#### VIDEOTEK 409

New: RGB chromakeyer; DM-14, DM-141s demodulators.

DAs; frame synchronizers; production switchers; routing switchers; sync & pulse gens/procs; video monitors; video test equip.; audio program monitors.

#### VINTEN BROADCAST 1538

New: Osprey camera pedestal.

Camera support equip.; robotic camera systems

#### WEIRCLIFFE 907

Tape erasers, degaussers.

#### WESCAM 1447

Cine cameras; ENG/EFP cameras; camera support equip.

#### WHEATSTONE CORP. 752

On-air mixers; post-production consoles; audio routing switchers; DAs.

# WIDE RANGE ELECTRONICS

CORP.

1102

520

Tape degaussers; time code equip.

#### WINSTED CORP. 1642

Studio furniture; tape storage systems.

#### WOHLER TECHNOLOGIES 2124

New: AMP-2 stereo audio monitors for video program.

Stereo audio program monitors; audio phase indicators.

# ZAXCOM VIDEO

Edit controllers.

549

1510



# WTVH-T



For more than 20 years, WTVH-TV, the CBS affiliate in Syracuse, N.Y., has broadcast its news using EPO remote camera control systems. During that time, the systems have outlasted four sets of cameras—a clear testament to EPO's durability and reliability.

For most of those years, as Bruce Levy, the production chief at WTVH-TV, will tell you, the station was virtually alone among American broadcasters.

Now, of course, all that has changed. Americans are beginning to wake up to what their European brethren have known for some time—that **EPO Camera Control Systems can save them money. Lots of money!** 

But even EPO Robotic Camera Systems don't last forever. Recently, when WTVH-TV's 20-year-old unit began to show some wear and tear, Bruce Levy confidently ordered three new ones from A.F. Associates, thereby continuing his and WTVH-TV's long association with the EPO systems.

If you would like to know more about Bruce Levy's favorite way to save money, call A.F. Associates. In the east: (201) 767-1201; in the west: (619) 277-0291.

# THE RADAMEC EPO ROBOTIC CAMERA CONTROL SYSTEMS.

Distributed exclusively in the U.S. by



# A.F.ASSOCIATES INC.

ADVANCED SYSTEMS AND PRODUCTS FOR THE VIDEO INDUSTRY 100 STONEHURST COURT, NORTHVALE, NJ 07647

A.F. Associates, Inc. is a Video Services Corporation company.

# RADIO ENGINEERING

NUMBER THIRTEEN

**SPECIAL SECTION** 

OCTOBER 1989

# New Modulation Monitor in Use At New York Radio Station

seemingly ordinary event—the delivery of a modulation monitor to a New York City radio station—could well signal a turning point for the radio industry.

Manufactured as a result of the deregulated FM radio modulation peak specification orphaned by the FCC in 1983, this new modulation monitor may signal a boon or bust for the radio industry—depending, of course, on which side of the fence you sit on.

Simply put, this new modulation monitor, dubbed the Mod Minder by its inventor, Eric Small, president of Modulation Sciences, Inc., "lets radio stations reduce processing or increase their loudness, or a little of both."

More specifically, the device applies an algorithm which more accurately measures the peaks according to the old FCC standard—one millisecond. The post-1983 standard dictated that the peak flash indicator had to respond in 10 cycles of 10 kHz, for a signal with 100 percent modulation. Standard modulation monitors, in keeping with this post-1983 standard, determine that a variety of signals can be peaks—even if they are shorter than one millisecond.

This is significant, according to Jim Stagnitto, director of engineering for WNSR, the first station to purchase the Mod Minder, when considered in conjunction with overshoots—very short duration peaks caused by either the subcarrier or some artifacts—that sometimes occur.

"These overshoots don't affect your loudness, they just make the peak flasher go off," he said. "This will rob you of loudness because you are measuring extremely short duration peaks that really don't take up much of the bandwidth. The Mod Minder, on the other hand, ignores these short duration peaks."

Once you eliminate this overshoot, according to Stagnitto, stations that don't heavily process will gain about 1.5 dB of loudness because now they can turn up the volume.

"WNSR, which doesn't heavily process the audio, sounds just as loud as all the other rock stations on the dial that do heavily process," said Stagnitto. "The main benefit of the Mod Minder is that the broadcaster can remain competitively loud without heavy processing."

However, the situation isn't quite that simple. Some companies that manufacture audio processors are calling foul. Bob Orban, president of the Orban Division of AKG Acoustics, is concerned about what this new standard will do to the integrity of radio. "Modulation Sciences is telling everyone that they can turn up the volume if they

buy the Mod Minder," said Orban. "This was done without any concern for the effect on interference that might result. There is not enough research on how this will affect different types of radios with varying IF bandwidths. The radios with narrow bandwidths are more likely to distort under the circumstances."

Orban concedes that it may be possible that some type of weighted peak algorithm might be appropriate to measure modulation but he believes this determination should be made by an official body.

"This is a matter for an industry committee to take up for long study, not for one manufacturer to unilaterally bring out a product," he said.

Eric Small, on the other hand, believes resistance to his product stems from economic concerns.

"We're changing the rules of the game," he said.

"Anytime you change the rules the people who depend on the current rules are threatened by it," he said. "We're establishing a new standard and I think ultimately everyone will fall into line behind it. The Mod Minder takes away the incentive to over-process. The very heavy processing so common in radio arises from the necessity to make the signal look good on a modulation monitor. If you have a monitor that doesn't care if you have some dynamic range and you're letting a few peaks through you're going to change the way people use processors. Eventually, it will result in a new generation of much more benign processors. This, I think, will benefit, not harm, radio."

# NAB Objects to City-of-License Changes

Saying that the FCC's new rule permitting FM and TV stations to change their city of license without comparative challenge does not "ensure that licensees do not merely abandon their local communities to seek enhanced financial opportunities in well-served urban areas," the National Association of Broadcast-

ers has filed a petition of reconsideration. (For more on the new rule, see "Spectrum," BME, August 1989.)

The NAB argues that the FCC's procedures are not adequate to ensure migration of stations from rural to urban communities. It recommends that the FCC should require that a licensee serve its community of license for a specified period before it is permitted to change communities.

# CONTROL ROOM AUDIO MONITORING DESIGN

ontrol rooms are the ultimate source of most radio stations' programming, providing workplaces for continuity and creativity. In each and every case, operators rely on what they can hear to guide their actions. Yet, the sound they receive is often seriously degraded and changed from what is really coursing through the studio's circuits due to insufficient attention to the control room's monitor system. Even in well-appointed facilities, operators must often strain to hear the results of their work; their judgments may be tainted, and the product may suffer. At the very least, extended periods of work in such facilities can create considerable stress for these operators. Most importantly, though, it is the radio station's product-its air signal-that is under scrutiny here. What purveyor of any product desires to examine its quality with an imperfect or rosecolored instrument?

A number of factors have conspired to make the installation of quality monitoring systems so elusive. First, the industry's understanding of the phenomena involved, both in acoustics and psychoacoustics (the latter involving the study of human perception of sound), has only recently grown to its current level. Secondly, unlike video monitoring or any other audio component in the radio studio, the monitoring system's performance is greatly affected by the physical nature of the control room's construction and the speakers' placement within it. In fact, moving a speaker by a few inches can, in many cases, radically alter the quality of the sound as perceived by the operator.

It should come as no surprise, then,

How well operators hear what they're doing in control rooms is greatly affected by room design.

that the design of proper monitoring systems has of late evolved into a highly complex science, one that must be considered during the earliest stages of a facility's planning for best results. Retrofitting is possible and often problematic; a significant rebuild is usually required.

The monitoring system itself consists of three component parts: power amplifiers, speakers, and room design. High-quality and well-matched components should be selected in the first two areas, and proper installation procedures followed, according to an appropriate plan for the size of the room and its use. But the full monitoring *environment* also includes the ambient conditions of the room and these can be the most vexing and expensive of all to set right, especially in a retrofit situation.

First, in terms of power amplifiers, rugged, balanced input, high-power units should be selected. Rated outputs should be at least 100 W per channel RMS for use with most speaker systems. Often, even higher ratings are recommended. Such high power ensures adequate headroom, which in turn guarantees that plenty of volume can be delivered to the

BY SKIP PIZZI

operator without clipping occurring in the amplifier. It is such clipped, high-level audio that blows speakers fastest. A speaker voice coil can tolerate undistorted peaks up to a much higher level than distorted ones due to the latters' higher duty cycle (from the "squared-off" waveform of a clipped signal) and the greater voice coil heating that results. Speakers should, of course, be adequately fuseprotected in any case. Be sure to provide adequate ventilation for amplifiers; this single factor will go far to ensure the amplifiers' long-term reliability.

The choice of speakers is largely a matter of taste, but a few hard factors can be considered. Professional audio speakers have traditionally placed reliability as their primary design criterion, often relegating pure sonic quality of reproduction to a lesser level. High-end consumer audio speakers have reversed this situation, leading some to prefer such speakers for professional applications. While this is not necessarily a bad idea, a speaker's reliability still must be seriously considered. You should also remember that consumer audio speaker models change almost as quickly as cars (the industry as a whole is quite volatile), making the availability of parts or more matched replacement or expansion units potentially slim a few years down the road. In the area of overload protection, some top-of-the-line consumer speakers are well-equipped in this regard while others are not. Bear in mind, too, that this sonic quality differential has not gone unnoticed by the professional speaker manufacturers, and some quite good-sounding new speakers have been introduced in the pro market recently.

Try to obtain demo or rental units of speakers you are considering and audition them in your facility. You might even consider blind listening tests using your operators as subjects. Another important recommendation involves uniformity within your facility; whenever possible, install the same model amplifiers and speakers in all control rooms. Speaker placement and room design should also be similar throughout the plant.

A relatively new development in both the professional and consumer speaker industries combines the amplifier and speaker into a single unit. These "powered speakers" have the advantage of optimum matching of components, smaller total size, and perhaps somewhat lower costs than equivalent separate units, but may present difficulties in ventilation for soffit-mounted applications. The "non-modular" design also makes incremental upgrades more difficult and can present problems in interchangeability between rooms if not all studios are so equipped.

A good rule of thumb for speaker placement is to attempt to minimize the reflecting surfaces between the speaker and the listener. This provides a clear path for direct sound from the speaker to reach the listener's ear. The objective here is to reduce reflections that arrive at the listener within about 20 ms of the direct sound's arrival, thereby satisfying a psychoacoustical consideration known as the "Haas Effect." This phenomenon of human hearing tells us that reflections that arrive

within the 20 ms window will "smear" the sound by confusing the ear, since it is unable to distinguish the reflection from the direct sound. Reflections arriving outside the 20 ms period are able to be detected as reflections and are essentially ignored by the hearing sense. Since sound travels at approximately one foot per millisecond, this means that if the area between the speakers and the listener is relatively nonreflective, and the nearest major reflective surfaces are at least 10 feet away from the listening position, the direct sound will arrive at the listener unaccompanied by significant early reflections, then take 10 ms to hit reflective surfaces, and 10 ms more to return to the listening position. This will satisfy the 20 ms Haas Effect criterion.

It has been further shown that the reflections arriving outside the 20 ms window are essential to natural-sounding reproduction, so the room should not be completely dead. But to enhance their effectiveness in terms of pleasant sound, flat response, and stereo image enhancement, their arrival at the listening position should not be all at once, but rather spread

out evenly over a fairly wide period of time. This phenomenon is referred to as diffuse reflection (as opposed to the "all-at-once" specular reflection) and can be accomplished by proper room geometry, and appropriate surface treatment. Geometrically, the room design should insure that reflections from the speakers will not bounce off the side and rear walls in such a way that a majority of them will arrive back at the listening position all at once. Rear-wall diffusion can be enhanced by the installation of diffusing panels, which are currently commercially available from only one manufacturer, RPG Diffusor Systems of Largo, MD.

The two functions described above are the heart of the so-called "Live-End/Dead-End" (LEDE) control room design, which can provide greatly improved frequency response, power efficiency, stereo imaging and freedom from listener fatigue when compared with traditional designs. Power efficiency is improved even with a dead area around the speakers due to the reduction of comb-filtering, and the corresponding lessening of power required to "fill the nulls" and com-



KPLX/KLIS control room, Dallas, by Russ Berger of the Joiner-Rose Group.

pensate with monitor equalization. Such attempts of the past were ultimately in vain, anyway, since the real-time analysis (RTA) they required would only be valid at the exact location of the measuring microphone, and flat response would not be ensured anywhere else in the room

LEDE-style rooms typically provide a wide listening area of flat response, although the optimum stereo image location is still fairly small. Nevertheless, the image at that position in an LEDE-style room is dramatically improved from the traditional control room, allowing even tiny panpot adjustments to be clearly audible and providing a remarkably strong and stable "phantom center."

(The term LEDE is the trademark of Synergetic Audio Concepts of Bedford, IN. To be called LEDE, a room What purveyor
of any product desires
to examine that
product's quality with
an imperfect or
rose-colored
instrument?

design must be certified and licensed through this organization. Traditional control rooms can benefit incrementally from any approximation of the LEDE approach, even though they should not be officially referred to as LEDE without certification.)

You will notice that the LEDE

approach is exactly the opposite of the traditional style of control room design, in many cases, with the old live front and dead rear. This design was not randomly chosen in its day, but rather trickled down from theater design, which uses a live front to reinforce and direct sound occurring on the stage to the audience, and minimizes later arrivals, or "slap" echoes, with a dead rear. What went unrealized at that time was the fact that these criteria failed to apply when room size became small and when the sound source was the twin "point-sources" of a stereo reproduction system's speakers. This is one reason why retrofitting an older control room can be a rather involved process.

Another relatively difficult but worthwhile improvement involves the placement of speakers into proper

# Little Noisemaker.



This little gray box is about to have a big effect on the way you test your audio equipment.

No longer will you have to bother with individual tones to set proper audio levels. With Delta's SNG-1 Stereo Noise Generator you can make a variety of tests with *true* stereo noise, all at the flip of a switch.

You'll get a much more realistic view of what your equipment is doing. Whether you prefer white, pink, or USASI noise spectra, the SNG-1 provides it, in both continuous and pulsed output modes.

Say goodbye to hit or miss processor adjustments using varying program material. The award-winning SNG-1 spans the entire frequency range, so you'll cover the highs, the lows, and everything in between.

The external gate input permits an infinite variety of pulse shapes and durations so you can test your equipment to the absolute

fullest. For standalone convenience simply switch to the internal pulse mode.

With the SNG-1 you'll always get an accurate and repeatable standard to base your measurements on. And for only \$495, there's no bigger value.

To discover how the Little Noisemaker can help you in a big way, call or write today. And be sure to ask for your free copy of Delta's Noise Primer, "Employ Some Noise." Delta Electronics, Inc., 5730 General Washington

Drive, P.O. Box 11268, Alexandria, VA 22312. Phone: (703) 354-3350.

FAX: (703) 354-0216, Telex: 90-1963. The Above Standard Industry Standard.

DELTA ELECTRONICS

©1989 Delta Electronics, Inc.

soffits. Such flush-mounting into a dead corner insures optimum coupling of the speaker to the room, thereby further enhancing efficiency, and fits well with the attempt to minimize early reflection energy. A further refinement of this process is the "Reflection-Free Zone" (RFZ) concept, originated by Dr. Peter D'Antonio of RPG Diffusor Systems. The RFZ approach defines the front walls and ceiling of a control room with oblique angles, such that ray-tracing from flush-mounted speakers directs all early reflections past the listening position and into a highly diffusive rear wall. This minimizes the need for absorbent material in the room and can provide a natural, flat response, given proper room dimensions.

The reduced need for monitor equalization means lower equipment cost, higher reliability in the monitor

Design of proper monitoring systems must be considered during the earliest stages of a facility's planning for best results.

system's accuracy over time (less unauthorized or "custom" tweaking), flatter response over a wider area, and often lower distortion as well. Now the choice of monitor speaker is even more important, however, since it defines the limits of the listening position's flatness in the middle and high frequencies. The low end is defined by the speaker's response and the coupling to the room. Speakers that are designed to provide fairly flat low frequency response in a free-field (i.e., non-soffit-mounted) application—the much more typical case are often bass-heavy when mounted

in a corner. This is the only remaining area where monitor equalization may be required; in this case, the equalization is valid for the majority of locations in the room, assuming the geometry is such that no major stand-

ing waves are present. Such soffitmounting with proper equalization will generally extend the low frequency performance of a free-field design speaker.

The intricate world of control room



# Demand DAT. The wait is over.

Digital Audio Tape is here, and Radio Systems and Sony are bringing DAT to the broadcast studio with the RS-1000.

Demand DAT For Your Engineer: The RS-1000 works just like a cart machine. Your engineer will appreciate these features: ☐ Complete, standard remote control ☐ Balanced inputs and outputs ☐ Large cart-machine style controls ☐ 44.1 and 48 kHz sampling for full digital compatability ☐ Warranty service from our U.S. factory.

Demand DAT For Automation: With two hour capacity, one RS-1000 will replace *two* reel-to-reel decks in your automation system. Plus, DAT offers random cut access and digital sound. Internal software means that no changes to your automation computer are necessary. Tell your automation supplier that nothing but DAT will do!

**Demand DAT From Your Syndicator:** Program suppliers love the phenomenal quality and convenient size of DAT tapes. Many syndicators already offer their programs on DAT - ask yours for details.

**Demand DAT For Archiving:** DAT is the superior format for storage of commercials, interviews, concerts and special programs. One tape holds two hours of audio, and the material may be dubbed through many generations with *no loss* of quality.

Demand Rs-DAT From Radio Systems and Sony: Only the RS-1000 offers all of these features. Call Radio Systems at 800-523-2133 or write to us at the address below.

# Radio SYSTEMS INC.

110 High Hill Road  $\hfill$  P.O. Box 458  $\hfill$  Bridgeport, NJ 08014-0458 609/467-8000  $\hfill$  800/523-2133  $\hfill$  FAX 609/467-3044

design has spawned a number of highly developed practitioners within whose province the state of the art has become even more highly refined. A sampling of their comments on problems most often encountered in assessment of existing radio control rooms they have encountered is most revealing.

Russ Berger, of the Dallas-based firm Joiner-Rose Group, contends that room size and building methods often create low-frequency monitoring problems.

"Usually, the volume of the room is not sufficient to support accurate monitoring of low-frequency energy below about 250 or 300 Hz," says Berger. "That's barely enough for the low end of the voice range, let alone music.

"Flimsy construction is another problem that can wreak havoc with "Usually, the volume of the room is not sufficient to support accurate monitoring of low frequency energy below about 250 or 300 Hz." —Russ Berger

the low end of the room," he continues. "Things go diaphragmatic, they burp sound back into the room later in time, and you wind up with this big smeared, swimmy low end that has no definition or direction."

Berger has also found that piecemeal retrofits can make facility-wide problems difficult to solve. "The layout of physical plants often doesn't allow a smooth traffic flow or communication within the facility, and as a result, isolation problems can occur," he counsels.

"If you try and pack different sound-critical facilities next to each other, no matter what you do to a common wall, you're bound to run into some isolation problems. But between a control room and its studio, where program audio is the same, 25 or 30 dB should be enough, given the typical close microphone placements used by announcers."

Another well-known designer, Chips Davis, was one of the early developers of LEDE design. Now with the firm Paoletti-Lewitz Associates in San Francisco, he observes, "The most common problem I find in existing facilities is the mechanical noise.

# This magazine gives you good reading, good writing and good arithmetic.

We present the information in our articles clearly, accurately and objectively. That's good writing. Which means good reading.

We present the information in our circulation statement clearly, accurately and objectively. That's good arithmetic.

BPA (Business Publications Audit of Circulation, Inc.) helps us provide precise and reliable information to both advertisers and readers.

An independent, not-for-profit organization, BPA audits our circulation list once a year to make sure it's correct and up to date. The audit verifies your name, your company, your industry and your job title.

This information enables our advertisers to determine if they are reaching the right people in the right place with the right message.

The audit also benefits you. Because the more a publication and its advertisers know about you, the better they can provide you with articles and advertisements that meet your information needs.

BPA. For readers it stands for meaningful information. For advertisers it stands for meaningful readers. Business Publications Audit of Circulation, Inc. 360 Park Ave. So., New York, NY 10010.

We make sure you get what you pay for.

Most people don't realize that when a building is first completed, it will be as mechanically quiet as it's ever going to be. It then degrades over the years. If mechanical problems that come up are neglected, and if changes to the facility are made haphazardly, rattle, rumble and vibration will result."

Davis has noticed some deficiencies in speaker placement even among recently built facilities.

"Many people think that near-field monitoring is a total panacea, and they ignore the reflections that can occur from shelving or the installation of equipment and racks right next to the speakers," he reveals. "A lot of the turnkey control room packages available today exhibit this problem."

Davis offers this helpful hint. "One way of finding out about what is

"When a building is first completed, it will be as mechanically quiet as it's ever going to be. It then degrades over the years."

—Chips Davis

happening right around the speaker is to place a mirror on any surface near the speaker. If you see the speaker in the mirror when you're sitting in the primary monitoring position, then you know that this surface is going to give you an unwanted reflection. A piece of fiber-

glass board or other absorbent material on that surface will help eliminate it."

Whether you're planning a minor adjustment or a full facility from scratch, it's worth consulting an experienced radio studio designer like those quoted, or others such as Neil Muncy Associates of Toronto, ON, or Al D'Alessio of Northeastern Communications Consultants in New York. Acoustical design has developed into a highly specialized science, mostly outside the expertise of the typical broadcast engineer, but intimately involved with the success of facilities we are commissioned to build. It behooves us to improve our rooms and our awareness of acoustics by interfacing with these experts whenever necessary.

Pizzi is BME's audio editor.



Circle 134 on Reader Service Card.





# No jamming in Cassette jamming is one of the biggest problems production crews face. Unless

crews face. Unless

they're shooting with Sony Videocassettes. No wonder the producers of a recent documentary shot in Inner Mongolia chose to tape with Sony BCT Series Betacam® cassettes.

The Sony cassettes didn't jam during the entire three weeks of taping, even when covering the nomadic people of Mongolia's

grasslands, where temperatures vary from extremely hot to extremely cold.

Not that this surprises those of us at Sony Professional Videotape. After all, we've designed all our products around one basic premise: durability. To be frank, the demanding shooting conditions of Mongolia aren't as tough on our tape as we are.

BCT Betacam cassette for instance, combine a high-impact ABS anti-static cassette shel

with a base film that's been given Sony's ultrafine carbon-black back coating. All of which ensures more uniform tape transport and superior winding characteristics Among other things, this kind of runability helps keep Mongolians out of a jam.

No matter which Sony Professional Videotape you're working with, there's one thing you know for sure. Its greatest ability is durability.

Whether it's Betacam, U-matic,\* I" or Digital tape. So take on the world. With Sony Videotape. In Inner Mongolia or in your own studio you need a tape that's tough as Sony. After all, there's no better way to prevent unwanted jam sessions.

THE ONE AND ONLY

# New Products

BME's expanded coverage of the latest developments in new broadcast equipment.

# Chicago Condenser Announces PCB-Free Capacitor Kits

and the second s

Chicago Condenser Corp. has introduced a line of non-PCB capacitor kits for common broadcast transmitters. The kits are designed to avoid the dangers of fires or leaks in PCB-containing capacitors, as well as the stringent EPA reporting requirements for such equipment.

Reader Service #200

### Clarity Offers Interface Upgrade

The Clarity XLV effects interface has been enhanced and upgraded to enable full automation of Lexicon 224XL, Lexicon 480L and AMS TMX-16 digital delay and reverbs. The new software automates all page and machine changes available in the Lexicon LARC controller.

Reader Service #201

#### SSE Unveils Compact C-Band Satellite Transceiver

SSE Technologies' ASAT 0406 compact C-band satellite transceiver is designed for SCPC or point-to-point applications. The unit includes a single 19-inch shelf for indoor electronics and outdoor units containing the RF transceiver, power supply and LNB. Monitor and control capability are based on a 16-bit microprocessor.

Reader Service #202

# JVC Presents Tri-Deck VHS Duplicator

JVC has introduced its BR-7030U three-in-one Hi-Fi VHS duplicator. The unit features three individual VHS recording transports in a single cabinet occupying 12 to 15 standard rack units. The individual transports slide out of the main chassis from the front for maintenance. List price is \$4995.

Reader Service #203

#### Monroe Presents Program Timer

Monroe Electronics' Series 3000 program timer uses state-of-the-art "Soft Key" front-panel switching and a self-prompting, two-line, 40-character LCD display. With 16 open collector outputs for on/off or momentary operation, the timer can be used in any application requiring a closure to ground or a change in logic level for activation or deactivation on a realtime basis. The timer has a 250-event minimum capacity, with realtime clock, seven-day programming and time display to one second resolution.

Reader Service #204




#### Andrew Expands Radiax Cable Line

Andrew has broadened its Radiax coax cable line with the addition of four cables:  $\frac{1}{4}$ -inch,  $\frac{3}{8}$ -inch,  $\frac{1}{4}$ -inch and  $\frac{1}{8}$ -inch. All sizes of Radiax cable can be ordered with a patented fire-retardant, halogen-free jacketing construction, UL-listed under Article 820 of the National Electrical Code.

Reader Service #205

MOREW



### Chromatics Intros 3D Graphics For CX2000 Platform

Chromatics' PHIGS BR (Programmer's Hierarchical Interactive Graphics Standard Basic Rendering) package allows its CX2000 platform to support hierarchical 3D applications such as object modeling, contouring simulation, solids modeling, animation and mapping. The package supports multiple light sources and performs 250,000 3D vectors per second with six-plane clip testing. List prices start at \$8000.

Reader Service #206

## Anton/Bauer Announces Magnum Battery

Anton/Bauer has introduced the Magnum 13 and Magnum 14 Logic series batteries. The batteries incorporate all the features of the Logic series including the IMPAC case, Hi Res ACS and MicroCode program module, but are the same size and weight as the company's Pro Pac 13 and 14 batteries.

Reader Service #208

#### Intelco Intros Variable Attenuator

Intelco's Model 220 single-mode precision variable attenuator features continuous attenuation to over 60 dB, linearity and repeatability to 0.04 dB, 10 factory- or user-set wavelength calibrations, insertion loss less than 3 dB, and full-function IEEE-488 GPIB circuitry for remote control and automated testing. List price is \$6850.

Reader Service #209



#### Lazerus Unveils Radiant Software


Lazerus' Radiant/PC software is designed to permit users to create and animate photorealistic imagery on PC/XT, 286/AT and 386 personal computers. Features include object-oriented software with a menu-driven interface and layout grid drafting aids; full 32-bit IEEE floating point database; and the ability to render at up to  $4096 \times 4096$  at 24 bits/pixel resolution. List price is \$3995 for 386 systems; \$2995 for XT or AT systems.

Reader Service #207

# Digital Dynamics Offers Disk Audio Recording System

Digital Dynamics' ProDisk-64 digital disk random-access audio recording and editing workstation features Winchester disk storage, plug compatibility with multitrack tape machines, 96 dB dynamic range and a 90 dB S/N. The system is compatible with SMPTE time code and MIDI. List prices start at \$25,995.

Reader Service #210



DIGITAL DYNAMICS

#### Neutrik Offers ProFi Connectors

Neutrik's ProFi phono connectors are designed to eliminate grounding noise. They are constructed with a special ground shell that retracts into the connector body as the signal post is inserted into the phono jack. Two types of casings are available: nickelor gold-plated.

Reader Service #211

# **B&K-Precision Presents Frequency Counter**

B&K-Precision's Model 1804 frequency counter features measurement to 550 MHz, eight-digit LED display, low-pass filter, one-second and 0.1-second gates and an overflow indicator. Resolution is 10 Hz on prescale and 1 Hz for direct mode using the one-second gate, and 100 Hz prescale and 10 Hz direct using the 0.1-second gate. List price is \$295.

Reader Service #212



#### HME Presents Four-Channel Power Station

HM Electronics' RP755 four-channel power station features a matrix assignment panel that allows the operator to assign 12 stations or groups to one of the four independent intercom lines or two private lines. The unit provides power for up to 64 belt-pac headset stations with call light function or up to 200 without the call light function.

Reader Service #215

# Panasonic Unveils High-Speed VHS Recorder


The AG-1730 VHS Hi-Fi recorder from Panasonic features an extremely fast tape transport mechanism, allowing the operator to go from stop to play mode in about two seconds and completely fast forward or rewind a T120 tape in approximately two minutes and 30 seconds. The unit also features 19-step and 21-step shuttle/jog dial control and a double fine slow function—variable from 1/5 to 1/30 normal speed. Audio dynamic range is 90 dB.

Reader Service #213

# Harry Carter Rolls Out Car-Top Platform

The improved version of Harry Carter's car-top platform features fir wood and all aluminum fittings and castings; it is available with a chrome-steel ladder for rear or side access. Each platform is built to exact specifications or can be bought as a preassembled do-it-yourself kit.

Reader Service #214



### TEAM Systems Unveils Programmable Video Generator

TEAM Systems has introduced its Astro VG-819 programmable video generator. The unit offers independently programmable horizontal scan rate from 10 kHz to 130 kHz and dot clock (pixel frequency) from 5 MHz to 240 MHz, with an accuracy of  $\pm 0.1$  percent. Analog, ECL and TTL outputs and GP-IB and RS-232 interfaces are provided. List price is \$12,950.

Reader Service #216

# Tascam DA-50 R-DAT Deck Now Samples at 44.1 kHz

In addition to sampling at the standard baud rates of 32 kHz and 48 kHz, Tascam's DA-50 R-DAT recorder now records at the rate of 44.1 kHz, permitting two-track mastering direct to compact discs without an additional interface.

Reader Service #217

### Anritsu Offers Handheld Optical Loss Test Set

Anritsu's MS9020A optical loss test set uses either individual 1.3  $\mu$ m and 1.55  $\mu$ m sources or a switchable 1.3/1.55  $\mu$ m LED module. The unit can measure CW light and has modulation frequencies of 270 Hz and 1 kHz to test single-mode fiber. The 32 dB dynamic range allows single-mode testing of cables up to 64 km long. Also available is the ML9002A power meter, designed for simple power measurements. List price of the MS9020A is \$1040; list price of the ML9002A is \$880.

Reader Service #218



Allied Offers Squeezeplay Radio Skimmer

Allied Broadcast Equipment's Squeezeplay unit incorporates custom IC circuitry into a radio-cassette player. The unit can be switched between skimming and normal operation and the user can select appropriate record and wait-time intervals. Squeezeplay is designed for use in skimming AM and FM radio stations.

Reader Service #219

# Pomona Offers BNC Connector Adapter Kit

Pomona Electronics has introduced a selection of its most popular BNC connector adapter combinations in a carrying case, Model 5511. The kit consists of six variations of BNC male/female connector adapters. The case interior is fitted with a contoured foam liner to protect the adapters.

Reader Service #220

# Thomson Announces 20 kW Tetrode

Thomson's TH 582 is a coaxial metalceramic tetrode, designed for transTIED

NE

mitters of peak-of-sync output power of 22 kW for video carrier only, or 10 kW combined video and audio carrier. The company claims high reliability for the TH 582—a tube has logged more than 22,000 hours of sound operation.

Reader Service #221

### Video Communications Presents Business Automation

Video Communications has introduced an IBM PS/2- and AT-compatible version of its Sales, Traffic, Receivables software. The software is resident in a DOS environment. It also contains a "disk shadowing" feature, providing immediate duplication of information onto a second disk, which is automatically referenced should the original fail.

Reader Service #222



#### Sencore Intros Z-Meter Demonstrator

Sencore Electronics' DM115 provides "faulty components" that allow the user to learn how the company's Z-Meter tests indicate capacitor and inductor failures. The unit simulates good, shorted, and open capacitors and inductors, among other problems such as excessive value changes and a single shorted turn.

Reader Service #225

# Computer Dynamics Announces RS-232 to RS-422 Adapter

Computer Dynamics' Opto-Adapt is an optically isolated, plug-in RS-232 to RS-422 adapter that permits RS-232 and RS-422 interface circuits to be connected bi-directionally, even between buildings, according to the company. The unit optically isolates the computer/peripheral from the serial cable, eliminating ground loop currents. List price is \$120, with external power supply available at \$10.

Reader Service #223



#### Panduit Announces Crimping Tool


Panduit's CT-100 crimping tool is designed to provide UL-approved and CSA-certified terminations on #26 to #10 AWG wire. The tool offers wire cutters, a wire strip length gauge, bolt cutters and color-coded crimp pockets for insulated terminals.

Reader Service #224

#### EEV Improves 30 mm TV Camera Tubes

EEV has added a patented integral variable light bias control to its XQ1410 TV 30 mm TV camera tube. The improvement is designed to reduce picture smear and enhance tube life. Individual controls allow separate adjustment to the light bias in each color channel.

Reader Service #226



Leader Offers RGB Video Generator

Leader Instruments' Model 1602 high resolution RGB video generator can be set up to drive any RGB monitor or video system with requirements of up to 60 MHz dot clock frequency (pixel clock). The Model 1602 is designed to work with Leader's Models 1603A, 1604A, LVG-1603 and LVG-1604 using the same PROM format. List price is \$4395.

Reader Service #228

# Fluke Presents Frequency Counter

John Fluke Mfg.'s PM 6677 frequency counter has a frequency range to 2.3 GHz. The company offers a choice of five timebase oscillators for the unit, with the high-performance version offering stability up to  $5 \times 10^{-10}/24$  h. Other features include a wideband, continuously variable input attenuator to ensure error-free triggering on the 120 MHz low-frequency input channel. List price is \$1895.

Reader Service #227

# The Faroudja

# LINE DOUBLER

# Ahead of its time

The LD-1 Line Doubler accepts 525 line, 2:1 interlaced, 59.94 Hz video signals and converts them to 525 line progressive scan or 1050 line interlaced signals.

The motion detection techniques used in the LD-1 are considered by experts in the field as being the most advanced. Along with proprietary bandwidth expansion techniques\* and patented detail processing,\*\* Faroudja Laboratories LD-1 delivers images that rival HDTV.

# 35 mm Film Quality

The absence of visible scanning line structure, edge blurring or motion artifacts at the LD-1 outputs makes it an ideal companion for large screen TV displays. Its crystal clear, artifact free image delivers a "cinema-like" feeling from standard 525 line video sources.

# **SuperNTSC™**

The Faroudja LD-1 Line Doubler, CTE-2 Encoder and CFD-N Decoder comprise the basic building blocks of the fully compatible SuperNTSC™ ATV system.

- \* Patent Pending
- \*\*Patent Numbers 4,030,121 and 4,262,304

# **FAROUDJA**LABORATORIES

Faroudja Laboratories Inc. 946 Benicia Avenue Sunnyvale, California 94086 Telephone 408/245-1492 Telex 278559 MUHA UR Fax 408/245-3363

# Tektronix Premiers XD88 Graphics Workstations

Tektronix has introduced its XD88 line of graphics workstations. The standard system configuration includes 8 MB of RAM (expandable to 176 MB), 156 MB hard disk and 150 MB streamer tape. An independent 68020-based graphics engine fuels interactive redraw speeds of 450,000 2D vectors per second and 20,000 Gouraud-shaded triangles per second. The workstations are graphics-compatible with the company's 4300/4200 series. The line consists of the XD88/30, a 3D workstation, priced at \$34,950; the XD88/20, a 2D workstation priced at \$29,950; and the XD88/01, an applications processor that can host Tektronix terminals, priced at \$24,950.

Reader Service #270



#### Glenn Unveils Test Pattern

Designed for rapid setup and matching of color video cameras, Glenn Video's Quick-Test color video test pattern features computer-designed white and black bars surrounding a flesh-tone model and color bar chips. Quick-Test can be used to match subcarrier phase between two or more cameras without a vectorscope, by setting up a two-camera, split-screen wipe and varying the subcarrier phase of one camera relative to the other. List price is \$19.95

Reader Service #229

#### New England Digital Offers MaxTrax

New England Digital's MaxTrax enhancement enables users of its Direct-to-Disk and PostPro recording/ editing workstations to double the number of available recording tracks in their systems. The package consists of proprietary software and up to eight 16-bit, 100 kHz output voices for playback of the additional tracks.

Reader Service #230

### Sony Unveils Still Video Recorder

Sony's MVR-5600 ProMavica highband format still video recorder and player handles analog video signals at more than 500 lines horizontal resolution. The unit inputs and outputs NTSC composite, RGB analog and Y/R-Y/B-Y component video signals. The MVR-5600 is equipped with an RS-232C port and its TC Sync connector allows playback to be triggered by a 1 kHz tone signal from a tape recorder or other audio device. List price is \$4195.

Reader Service #231

# Rapid Systems Premiers Digital Timing Analyzer

Rapid Systems' R3600 digital timing analyzer features a 200 MHz sample rate. The unit features input probes guaranteed not to load a circuit with more than 1M ohm at 3 pF, enabling the display of a true waveform. Other features include 8K data buffers per channel, external clock to 50 MHz and list data in binary, ASCII or hex formats. List price is \$2495.

Reader Service #232

# Systemation Premiers Automated Weather Forecast System

In conjunction with WeatherBank, Systemation has developed Compu-Cast, an automated weather forecast system being offered as an option to Systemation's Informer interactive telephone system. CompuCast is designed to deliver a live-sounding weather forecast to a radio station by using digitally stored phrases that cover a range of weather possibilities.

Reader Service #233




**Bryant Electric Presents Quadplex Receptacles** 

Bryant Electric's Quadplex color-coded, four-outlet receptacles can be used with a portable nonmetallic box for temporary studio power applications requiring extension cords. Quadplex wall outlets can be used for flush mounting to one- and two-gang device boxes or four-inch square boxes. Ratings include 15 A and 20 A 125 V (15 A 347 V for Canadian applications).

Reader Service #234

BRYANI ELEC



You're burning the midnight oil...Final edit's due at 8 a.m.

Be glad you have a Prodigy-the new switcher with more brainpower in a smaller package.

Forget about old two mix/ effect systems.

A reliable video switching and special effects system follows the new industry standard-multi-level effects with look-ahead preview. Much more than just another clone, Prodigy raises the standard-offering features no one else does, even on their most expensive systems. Prodigy includes stereo audiofollow-video, editor interface, effects memory and a programmable

downstream keyer.

Have it your way.

Modify Prodigy to suit your style of operation and create memorable performances. Program up to 99 events into Prodigy's 68000 microcomputer, then preview the results instantly. Ten programmable sequences link 80 on-line memory registers, and ten learned operator transitions track your actions over time. With Videotek's exclusive Times Six Plus black burst generator, system timing is virtually automatic.

Who says the grass is greener? Equally all home in the postproduction facility, newsroom or

studio-Prodigy rack-mounts in minutes and its software talks to a wide range of popular editing controllers.

Get your hands on a Prodigy and let the performance begin! For more information or the name of your nearest Prodigy dealer, call Videotek today.



243 Shoemaker Road, Pottstown, Pennsylvania 19464 • (215) 327-2292 TWX 710-653-0125 • FAX (215) 327-9295

Circle 138 on Reader Service Card.

# Interalia Announces Digital Phone Response

Interalia's Voice digital telephone response system can link two messages so they sound like one, according to the manufacturer. The unit is designed to permit broadcasters who sponsor telephone information lines to sell advertising spots on those lines. The unit is distributed by Allied Broadcast.

Reader Service #235

### Delta Electronics Premiers Stereo Noise Generator


Delta Electronics' Model SNG-1 stereo noise generator offers switch-selectable white, pink and USASI noise spectra, in either continuous or pulsed output modes. An external gate feature permits control of left and right channel noise for a variety of alignment and troubleshooting tests. List price is \$495.

Reader Service #236

# Magni Announces VGA Producer

Magni Systems' VGA Producer allows users of IBM-compatible PCs to produce professional-quality video from VGA graphics. The unit will encode VGA graphics composed in  $640\times480$  resolution (or lower) into an NTSC or S-VHS video signal. Remote control unit gives the user control of effects including keying, border color fills, X-Y positioning and fades between video and graphics. List price is \$1695.


Reader Service #237



# MCI Unveils Articulated Waveguide

Micro Communications' articulated flex waveguide allows for single-axis movement in one plane, while providing solid support in the other two planes. The waveguide can be configured by the user for flexible movement in either the E or H plane axis. Various articulated sections are available to custom fit the desired configuration.

Reader Service #238





# Audiometrics Intros Power Distribution/Lighting Units

Audiometrics' ac power distribution/ lighting units are designed to eliminate power surges and voltage spikes and to receive clean, uninterrupted EMI/RFI noise-filtered power. Four models are available: Model PLM features two slide-out swivel lights and a standard digital voltmeter; model PDL features the swivel lights alone; model PDM features the voltmeter alone; and model PDO is the basic model without lights or meter. The units are distributed by Allied Broadcast.

Reader Service #239

# AP Unveils Newsroom Software

The Associated Press has introduced AP NewsDesk, a software program for radio and TV newsrooms. The system runs on IBM-compatible PCs and scans any of AP's high-speed newswires, saving incoming stories to disk. The system has complete editing and rewrite functions. Other features include custom categories of information sorting, automatic printing, and a built-in atlas.

Reader Service #240

### I-Den Presents IVT-12 Digital TBC

I-Den's IVT-12 digital time base corrector can be driven continuously for a minimum of 40 minutes by a portable battery. The unit features component, Y/C358, Y/C688 and composite video inputs. Other features include built-in full-frame memory, auto chroma control circuit, RS-170A sync generator (with black burst output), field/frame freeze capability and auto freeze capability.

Reader Service #241



# Inter BEE '89

International Broadcast Equipment Exhibition


November 15~17, 1989
Convention Center Tokyo, Sunshine City, Tokyo, Japan



Engineers, managers, and manufacturers all come to the largest broadcast equipment exhibition held in Asia, recognizing that it is one of the world's leading shows. More than 24,000 visitors benefited last year, learning about the latest broadcast technologies and developing contacts with important companies and potential clients. Leading-edge technology is the highlight of the three-day exhibition, showcasing products and developments from around the world. Don't miss out by missing Inter BEE '89.

# Japan Electronics Show Association

Tokyo Chamber of Commerce and Industry Bldg., 3-2-2, Marunouchi, Chiyoda-ku, Tokyo 100, Japan
Circle 156 on Reader Service Card.



# **Bird Unveils Directional Couplers**


Bird Electronics has introduced a series of 12 coaxial directional couplers rated at 200 W that provide 10, 20 or 30 dB coupling over four frequency ranges from 125 MHz to 2 GHz. The 4728 Series couplers sample power flowing in one direction in 50 ohm systems while attenuating power flowing in the opposite directionwithout disrupting transmission to the load. All models have an insertion loss of 0.25 dB maximum and a coupling accuracy of  $\pm 1.0$  dB.

Reader Service #242

# **Cubicomp Intros Broadcast-Quality** Animation from CAD Systems

Cubicomp's CADView is designed to permit users to prepare broadcastquality animation from popular 3D CAD systems. The initial release includes an interface to 3D models from CADKEY modeling systems and contains the company's broadcastquality video frame buffer and rendering and animation software. The system consists of an 80386 PC. RGB monitor, data tablet, CS/24 24-bit frame buffer, CADView software and True Color Paint. List price is \$28,000.

Reader Service #243



# **GAM Presents** Diffusion Material

The Great American Market has introduced a new line of GamColor diffusion material, including GamFrost, GamSpun, GamWhite and GamSilk in 20-  $\times$  24-inch sheets, 24-inch  $\times$ 50-foot rolls and 48-inch  $\times$  25-foot rolls. The full range of colors totals 85. List prices are \$4.50 per sheet, \$85 per roll.

Reader Service #244

# **Maxell Intros Betacam SP Tape**

Maxell has introduced a 1/2-inch videocassette specifically designed for use with Betacam SP machines. The new tape employs ultra-fine ceramic armor particles, designed to provide high output over a wide frequency range. Other features include a high binder system for stable tape transport in severe environments

Reader Service #247



**Ampex Premiers** Betacam SP Camcorder

Ampex's CVR-300 Betacam SP camcorder weighs just over 15 pounds, including battery and cassette. The three CCD sensors in the camera section feature 670 lines of resolution and are bonded directly to the prism block to form a shockresistant, permanently aligned system that never needs registration or adjustment. The unit accepts cassettes of up to 30 minutes in length. List price is \$35,500

Reader Service #245

# Lyon Lamb Intros Sync Generator/Encoder

Lyon Lamb's ENC-7 color sync generator and encoder outputs both composite and component video from RGB sources with or without genlock. Possible outputs now include S-VHS component video, as well as composite sync, blanking, burst flag, subcarrier, horizontal drive and vertical drive. The unit supports all NTSC composite video formats as well as Betacam and MII component formats. List price is \$4500.

Reader Service #246

# Standard Communications Announces Satellite Receiver Interface

Standard Communications' SatCom Division has introduced its CRC810 remote control computer interface for its Agile Omni PRO satellite receiver. The option provides an RS-232C interface port that can operate at 300. 1200, 2400 and 4800 baud rates. The unit incorporates software that can control up to eight functions including transponder center frequencies: multiple antennas: video and antenna polarity; six IF bandwidths

# The PROM-SLIDE™



# the card to play

Whether you're frustrated with maintaining your old master control slide chain, or tying up expensive equipment for those same few stills, the Leitch **PROM-SLIDE™** is what you've been waiting for.

This single compact card will ensure that your station ID, logo, standby message, or custom test signal is always available, with full color frame resolution, at the input of your switcher.



Play your cards right and call us today to find out more about the **PROM-SLIDE™**.



and audio subcarrier frequencies with three bandwidths; and switching between C and Ku bands, scan and various on/off cycles. List price is \$249.

Reader Service #248

# Video Graphic Systems Unveils PC for Harsh Applications


Video Graphic Systems has introduced a 19-inch rackmount 386 computer designed for use in harsh industrial applications. The unit features anti-vibration rubber mountings for the six disk drives, three positive pressure temperature-controlled fans and a hinged and latched front disk access door. Other features include 16 MB of 32-bit memory on the motherboard; two serial, one parallel and one game port; and floppy drive controller, 80287, 80387 and Weitek math coprocessor sockets on the motherboard.

Reader Service #249

### Original Electric Offers OST Relay Series

Original Electric's OST slim line relay series is designed for tungsten load or high in-rush current applications, remote control TV receivers, monitor displays, CATV converters and audio equipment. The relays have a TV-5 125 V ac lamp load or 7 A @ 250 V ac/30 V dc contact rating. List price is \$1.93 each in 1000-piece quantities.

Reader Service #250



# EAO Presents Oil-, Watertight Switches

EAO's Series 61 oil- and watertight switching system features actuators made of chemical-resistant plastics that meet IP 65 requirements. Switch modules, with gold or silver contacts, are available with solder or Q/C terminals. Diode matrix units are available in the following configurations: three N.O. contacts; two N.O. contacts; and one N.O. contact. List prices start at \$9.25.

Reader Service #251





- •Special introductory pricing
- •Full 4.5Ah capacity
- •Automatic resettable circuit breaker
- •Contact authorized representative for details



PO Box 1508, Mason City, IA 50401 Call toll free 1-800-247-1821 Beta ies 15-25% Longer Run Time



- •Higher beginning voltage runs equipment up to 25% longer
- •High capacity (1.8Ah) cells
- ·Made in USA
- Contact authorized representative for details



PO Box 1508, Mason City, IA 50401 Call toll free 1-800-247-1821

# Made To Last Longer



- •Full 4.5Ah capacity
- •Easily accessible exterior fuse
- ·Choose black, gray or white
- •Contact authorized representative for details



PO Box 1508, Mason City, IA 50401 Call toll free 1-800-247-1821



# Siecor Premiers Field-Installable Fiberoptic Connector

Siecor's FC-PC single-mode fiberoptic connector can be field-installed and features a glass-in-ceramic ferrule design to allow a quick-curing UV adhesive to replace epoxies. Typical insertion loss of the device is 0.5 dB and return loss is under -35 dB. A connector tool kit is also available.

Reader Service #253

# Sola Premiers Interface Kits

A new series of PC software interface kits from Sola allows two levels of communication between personal computers and regulating standby power sources or uninterruptible power systems. The first level gives operators the ability to monitor, on screen, the operating status of Sola power protection equipment; the second level allows interface-equipped computers to automatically save "work-in-progress" to hard disk after a power failure or low battery condition is sensed.

Reader Service #252

# Hotronic Offers TBC/Frame Synchronizer

Hotronic's AF75 TBC/frame synchronizer facilitates time base correction for heterodyne VTRs. The unit includes frame sync with full-frame memory, constant H phase, 4x subcarrier sampling, eight-bit resolution, separate Y/C processing, 3 dB chroma noise reduction, full bandwidth freeze field/freeze frame and optional variable-speed strobe.

Reader Service #254


#### North Hills Premiers Video Isolation Transformers

North Hills Electronics' triple-channel video isolation transformers are designed to eliminate hum in RGB TV and data systems by providing 120 dB ground isolation at power line frequencies and 500 Vrms isolation between input and output and



# REBUILT TRANSMITTING POWER TUBES

- •FRACTION OF NEW TUBE PRICES
- •New Tube Warrantee
- •GUARANTEED SATISFACTION
- •Duds Purchased or Rebuilt



#### SEND TYPES USED FOR QUOTE

Partial List: 891R, 892R, 892, 5671, 5681, 5682, 5771, 5891, 6423, 6424, 6425F, 6426, 6427, 6696, 6697, 7482, 7560, 7804, 8388, 23791, 3CX10000 H3, 3CX15000 H3, 3CX20000 H3, 4CX35000.....

# VACUUM TUBE INDUSTRIES, INC.

506 N. WARREN AVE., BOX 2009, BROCKTON, MASS. 02403 508-584-4500 • 1-800-528-5014 FAX # 508-584-0096 ground. Model 1117UA has a bandwidth of 10 Hz to 5 MHz for NTSC and PAL compatibility: Model 1116UA has a bandwidth of 20 Hz to 25 MHz for HDTV and other high-resolution video applications. Insulated BNC connectors are standard. List prices are \$275 for the 1117UA and \$490 for the 1116UA.

Reader Service #255

#### Fuji Unveils Highband 8 mm Metal Videotape

Fuji's 8 mm MP Master metal videotape offers a horizontal resolution of more than 400 lines. The tape's FM luminosity signal falls in the range of 5.7 to 7.7 MHz, but is still compatible with conventional 8 mm systems. Other features include an increase of 1.5 dB in video and color S/N compared to other Fuji tapes when used with conventional 8 mm.

Reader Service #256

#### Connolly Offers Network **Automation System**

Connolly Systems has developed an enhanced version of its VTS-100 videotape sequencer system, which provides all the hardware and software needed to control up to eight VTRs and an audio-follow-video switcher. By adding the company's PSS-100 PC-based program library and scheduling system, the user has direct access to a tape library with full transmission details and scheduling and tape preview facilities.


Reader Service #257



#### Vinten Intros Osprev Pedestal

Vinten's Osprey studio camera pedestal features a total weight capacity of 120 pounds, self-pumping or externally-charged pneumatic upper stage, balanceassisted lower stage with a gas strut, total height range of 26 to 58 inches, and standard five-inch wheels with individual brakes and cable guards.

Reader Service #258



# Vinten

# **Camera Support Systems** Dedicated to Excellence



- VISION Lightweight ENG/EFP
- CLASSIC Studio/Field Production
- **MICROSWIFT** Remote Control Camera Systems

**SMPTE BOOTH 1538** 

**Vinten**...visibly the best

275-C Marcus Boulevard, Hauppauge, New York 11788-2001 / Telex: 640470 / Fax: (516) 273-9759 Telephone: (516) 273-9750

Branch Office: 8115-B Clybourn Avenue, Sun Valley, California 91352-4022 / Telex: 182686 / Fax: (818) 767-0772 Telephone: (818) 767-0306

#### Sennheiser Intros Condenser Mic

Sennheiser's MKH 70 P48 shotgun condenser microphone uses a symmetrical push-pull transducer to virtually eliminate intermodulation distortion, according to the company. Other features include linear frequency response, equalization and padding switches and 48 V phantom powering.

Reader Service #259

#### Roscor Rolls Out Satellite News Vehicle

Roscor Corp. has introduced its Star Fleet 21 Mark II satellite news vehicle. The vehicle features the company's "RigidRak" design, which eliminates excess attenuation by mounting the antenna directly over the equipment racks, according to Roscor. Other features include dual con bays (one for audio/video, one for power), rivetless construction and lighted stairs.

Reader Service #260



# Telepak Presents T-Cam Case for Betacam

Telepak's T-Cam carrying case for the Sony Betacam is made of durable water- and stain-repellant nylon. The case includes interior pockets for tapes and accessories. Available colors are blue, black, burgundy and camouflage. Custom colors are also available.

Reader Service #261

#### CMX Announces Hard Disk For CMX 3600

CMX has introduced a 20 MB hard disk as standard equipment on its

CMX 3600 large-scale editing system. The hard disk is also available for existing CMX 3600 systems, giving the operator a choice of hard disk, 3.5-inch or eight-inch floppy disks for storage, access, archive or backup.


Reader Service #262

# **EECO Announces Audio Archive Line**

EECO has introduced a line of audio archiving products including the ARC-50E encode system and the ARC-50D playback unit. The system uses a format in which a video signal is en-

# IT'S AIR TIME!

# DO YOU KNOW WHERE YOUR AUDIO IS ?



# Bright-VU LED Audio Level Displays

Sometimes, a VU meter just doesn't tell you enough. For instance, if you're watching input levels to a tape or STL, a standard VU meter can't move fast enough to show sharp audio peaks which can saturate your tape or distort your sound.

Or, if you're trying to watch audio levels from across the room, a VU meter does little, if any, good.

That's when you need a Logitek Bright-VU LED Audio Level Display.

Bright-VU displays respond almost instantaneously, so you see the full extent of every audio peak. But, if loudness measurement is what you need, don't worry. A rear panel switch selects either peak or average response.

And, with its highly visible, color coded LEDs, the Bright-VU can easily be seen and read across a large room, making it perfect for network and cable control rooms, duplicating rooms or any place where equipment is spread out beyond arms length.

Balanced bridging inputs make the Bright-VU a snap to install. And, if space is a problem, our rack-mount units are only 1 RU tall. Wether you need a rackmount or stand-alone version, Logitek has a Bright-VU problem solver for you.



When it has to work right!

Call 800-231-5870. (In AK, HI and Canada 713-782-4592)

Circle 145 on Reader Service Card.


coded with audio data (97.44 kB per frame), allowing a single side of a video laserdisc to store 5.262 gigabytes of audio information, equivalent to 150 hours of audio at a bandwidth of 3.5 kHz or 50 hours at a bandwidth of 11 kHz.

Reader Service #263

# LaserMedia Premiers Power Supply for Xenon Lamps

LaserMedia's dc power supply for xenon short-arc lamps is designed around a MOSFET half-bridge PWM switching converter and can power lamps rated from 150 W to 500 W with operating voltage and current range of 10-20 V dc and 10-35 A dc respectively. The unit operates from either 100-130 V or 200-260 V ac at 50 or 60 Hz sources. Output current is regulated to 3 percent or better. List price is under \$1000.

Reader Service #264



# **PCO Unveils Fiberoptic Field Transmission System**

The PCO-5050 fiberoptic video/audio transmission system can be worn on a belt or attached to a portable camera. The system permits a camera to

roam 500 meters to 1 km from its ENG/EFP vehicle without the problems associated with coax, says the manufacturer. Using analog FM, the PCO-5050 transmits NTSC video and stereo audio using a high-powered LED optical transmitter at 1300 nm over multimode fiber. List price, including housing, LED transmitter, unit holder/belt and power supply, is \$4195.

Reader Service #265

### Peerless Announces Speaker Mount

Peerless's Radial Cube speaker mount is made of tubular steel formed into a "cubic" frame. Other features include a 4- × 4-inch center opening for access to speaker wires, extension from wall of nine inches, and ability to handle loads up to 75 pounds.

Reader Service #266



- Satellite Systems For Full Automation
- Live-Assist Systems Using BAI's LIVE ASSISTANT Controller
- New Or Remanufactured Systems Available
- Money Back Guarantee!
- Full Service And Support, Not Order-Takers
- Installation & Training Included With Full Systems
- Familiar, Proven Technology

(800) 336-8004



THE ONLY NAME IN BROADCAST AUTOMATION
YOU NEED TO KNOW

#### BROADCAST AUTOMATION, INC.

4125 KELLER SPRINGS, #122

DALLAS, TEXAS 75244

PH (214) 380-6800 FAX: (214) 380-0823

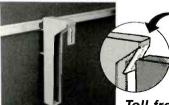
# Winsted Exclusive

# TAPESTOR Tape Control System

Simplifies tape filing and retrieval, speeds handling.



Designed for Beta, MII and VHS, this protective case of high impact plastic hooks securely on extruded aluminum rail, keeps tapes organized, instantly accessible. Matching ID code on tape and case for easy identification.



# SPECIAL FEATURE!

When tape is removed, hinged ID tab on case flips down to identify missing tape.

Toll-free: 800-447-2257

# Call or write for FREE sample

Specify: either Beta or MII, VHS.

#### THE WINSTED CORPORATION

10901 Hampshire Ave. So. • Minneapolis, MN 55438 • (612) 944-8556 FAX: 612-944-1546

Preferred by Professionals Worldwide

Circle 147 on Reader Service Card.

"Compute" is BME's exclusive monthly column that provides original BASIC programs for television engineers. Written by engineers in the industry, it helps you solve the day-to-day engineering problems you face.





# THE PROFESSIONAL CD PLAYER FOR THE PROFESSIONAL CD PLAYER.

Like all professional CD players, the new Technics SL-P1300 is technologically advanced.

But you don't have to be a technical genius to operate it.

In fact, even if you haven't spent

years in the studio, it will only take you a few minutes to figure it out.

You see, the SL-P1300 is ergonomically designed to give you greater

control over playback than you've ever had before.

Perhaps that's because it's built like a recording console. Which means the disc well and all the other controls are right at your fingertips.

First, the control panel features a long stroke sliding pitch control. It's continuously variable with a range of  $\pm 8\%$ . In addition, it lets you restore quartz lock accuracy at the touch of a button.

There's also our two-speed search dial with audible pause. Which makes finding your in point extremely easy.

Our professional CD player has other features professionals enjoy working with. Like one-touch memorization by time code, A-B repeat, and our exclusive rocker control search buttons. It's the digital equivalent of dragging your

finger on the edge of a record.


A great deal of thinking also went into things like our balanced outputs (10 dBm nominal into 600 ohms). There's even a port for a wired remote. And separate power supplies for digital and analog circuits. Given this, it's not surprising that its S/N ratio is 112 dB.

If you're a professional CD player, chances are you're ready to hear what our professional CD player can do.

Call your Technics representative. You'll find that our pro CD player isn't the only thing from Technics that's a pleasure to work with.

Technics
The science of sound

Circle 149 on Reader Service Card.



#### Digital F/X Premiers 40 MB Storage for DF/X 200

Digital F/X has introduced a removable cartridge disk drive for its DF/X 200 and Composium integrated digital production system that utilizes removable 40 MB disk cartridges to provide unlimited data storage capability. The drive fits in a slot in the DF/X 200 chassis. Cartridges are available, formatted, from the manufacturer.

Reader Service #269

# Sencore Intros Capacitor and Inductor Analyzer

Sencore Electronics' LC102 tests capacitor values from 1 pF to 20 farads by charging the capacitor through a precision resister and measuring its time constant, displaying the value on a digital LCD readout. The unit also dynamically tests inductors, in or out of circuit, from 1 microhenry to 20 henrys.

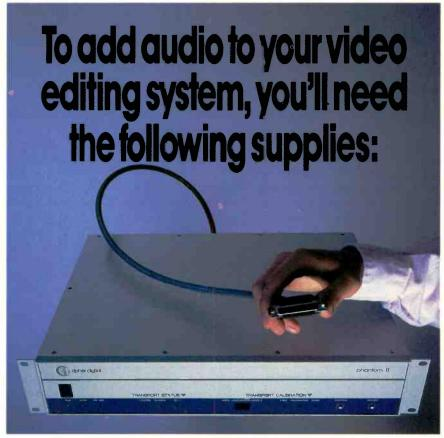
Reader Service #267



# Kinemetrics/Truetime Premiers 900 Series Time Code Generators

Kinemetrics has introduced three models in its 900 series of time code generators and translators. The microprocessor-based systems support microsecond resolution in parallel BCD. IEEE-488 and RS-232 interfaces. All feature full-sized LED time display, alphanumeric LCD display and keypad and full operation from the front panel. Options include synchronized generator, tape search, control bit insertion, RS-232 and IEEE-488 I/O ports, bandpass filtering, transformer coupling, 50 ohm drivers and custom configurations. List prices start at \$2250.

Reader Service #268



The only equipment you'll need to add audio to your video editing system is the Phantom II VTR Emulator from Cipher Digital. The Phantom II can interface any video editing system that uses Ampex, Sony, or CMX protocol with 77 different tape machines—even older VTRs like the VPR-2.

To find out if your equipment is compatible with the Phantom II, or if you'd like a copy of our complete list of compatible audio transports, just give us a call toll-free at 1-800-331-9066.



See Clear Com at SMPTE Booth 1942

Circle 150 on Reader Service Card.

# COMPUTE

# A Program for 40 Electronic Formulas

By Ronald F. Balonis

roadcasting differs from most other high-tech businesses in that its technical knowledge doesn't go out of style or become instantly obsolete. Instead, technologies overlap, working side by side—the new with the old, and sometimes with the very old, too. For the

experienced or inexperienced engineer, this creates a staggering amount of technical knowledge and information to absorb. But because this knowledge accumulates over the years as each technical innovation finds its place, it's generally taken for granted.

Although it is possible to know it all, with a PC it's not necessary, nor is it really desirable. Knowing lots of bits of information or formulas is not what intelligence or engineering skill or ability is all about: The bits of information and the formulas are only the means to the end, not the end in itself. It's what you do with what you have; it's the ability to find, to use, and to apply it. Let a PC remember the bits of information and do what it does best, precise and predictable formulaic thinking.

FORMULAS.BAS, this month's COMPUTE

FORMULAS.BAS ++++ ELECTRONI [ 1] : f(mHz)=300/Y(meters) [ 3] : Rt(par)=(R1R2)/(R1+R2) [ 5] : Ct(ser)=(C1C2)/(C1+C2) [ 7] : E=1\*R [ 9] : E=SQR(P\*R) [ 11] : I=SQR(P/R) [ 13] : R=E/I [ 15] : R=E/E/P [ 17] : P=E\*I [ 19] : f(Hz)=1/2PI\*SQR(L\*C) [ 21] : Xc=1/2pi \* f ++++ ELECTRONIC FORMULAS +++ y(meters)=300/f(MHz) Rt(ser)=R1+R2 Ct(par)=C1+C2 R=P/(I\*I) P=I\*I\*R P=E\*E/R 11/] : P=E\*I [19] : f(Hz)=1/2PI\*SQR(L\*C) [21] : Xc=1/2Pi \* f \* C [23] : X1=2Pi \* f \* L [25] : dB=10log(P1/P2) f(kHz)=159.2/SQR(L\*C) C=1/2pi \* f \* Xc L=X1/2pi \* f dB=20log(E1/E2) (I1/I2) : dB=1010q(P1/P2) : Po=Pi(antilog(dB/10)) : Bo=Ei(antilog(dB/20)) : L(feet)=234/f(mHz) wave/4 : L(uH)=25330/f(kHz)^2\*C(uf) : L(uH)=(Nr)^2/(9r+101) (in GB=20109(B1/E2) (11/12) Pi=Po/(antilog(dB/20)) (Io,Ii) L(feet)=468/f(mHz) wave/2 C(uf)=25330/f(kHz)^2\*L(uH) 291 N(turns)=sqr(L(9r+101)/r (i FEET=DEGREES \* 2.734/F(mHz) eff(%)=P/E \* I 35] [37]: VSWR=14sqr(Pr/Pf)/1-sqr(Pr/Pf) [39]: P(out)=E \* I \* eff [41]: KEYBOARD FORMULA ENTER FORMULA # : ? 21 ++++ ELECTRONIC FORMULAS ++++ [21] : Xc=1/2pi \* f \* C Xc(ohms) = 324.806 <A>GAIN ? Figure 1. Demo screen for FORMULAS.BAS

program, is designed to do that remembering. FORMULAS.BAS remembers 40 engineering formulas and does the formulaic thinking.

FORMULAS.BAS emulates, in BASIC, a Forth-like formula interpreter to "interpret" the built-in formula database in lines 700 to 750. Forth is a very powerful programming language,


but a relatively obscure and esoteric one. It was developed about two decades ago and generally finds use in scientific and expert system-like control applications. The power of Forth comes from its design concept-it emulates one of the ways we think.



In its design, Forth uses a "stack" and "Reverse Polish" notation, and so does FORMULAS.BAS to evaluate the selected formula. With the Reverse Polish arithmetic notation, formulas are expressed in exactly the same order that you evaluate them. The stack is used to pass the variables and the "operands" to the functions. While our ordinary "infix" arithmetic notation is more readable, the "postfix" Reverse Polish one is, from a programming and computational as-

> FORMULAS.BAS may appear complex, but it really isn't (that much). It consists of five functional program modules. The first, in lines 100 to 170, displays the formulas and prompts for a selection and puts the formula in the string variable FRML\$. The second module, from lines 180 to 240, parses and interprets the formula in FRML\$. Lines 200 to 240 parse the formula (in FRML\$) from left to right, first looking for a leading space and then a trailing space. Spaces delimit the opcodes, the math operands, functions, and variables in the postfix "coded" formula. As it finds each one, line 235 calls the Forth-like subroutines starting in a daisy-chain sequence at line 250 to evaluate it. The third module, lines 250 to 310, evaluates the operands, and the fourth module, lines 350 to 465, does the functions. The fifth, lines 500 to 750, forms the formula database.

> pect, more functionally elegant and simple.



Selecting an ENG/EFP lens for your ¾" CCD camera is a creative decision. It should be lightweight, responsive and zoom smooth as silk at any speed. Its design should utilize Extra-low Dispersion Glass to minimize chromatic aberration. It should include an anti-reflection coating for improved spectrum transmission ratio. And it should have an advanced design that improves corner resolution and produces a high, flat MTF curve. In short, it should be a Nikon.

But selecting an ENG/EFP lens is also a business decision. And on that score we provide something almost as compelling as Nikon quality our unique Express Loaner Service. Simply register the Warranty, then in the unlikely event your lens needs service we'll get you a loaner lens overnight. All your investment in equipment

and crews is more secure than ever before.

A service like this is remarkable in itself. But not quite as remarkable as our lenses.

As with all Nikon products, our new ENG/EFP lenses have all our renowned quality, tradition and technology built right in. Our growing line is also fully accessorized, including adapters that allow the use of your entire arsenal of Nikkor 35mm SLR camera lenses for special effects.

To find out more, call Nikon Electronic Imaging at (516) 222-0200 or write for our complete brochure: Nikon Electronic Imaging, Dept. D1 101 Cleveland Avenue, Bayshore, NY 11706.

# NIKON. ELECTRONIC IMAGING

© 1989 Nikon Inc.

Circle 151 on Reader Service Card.

```
'FORMULAS.BAS +++ ELECTRONIC FORMULA INTERPRETER +++
'A FORTH-LIKE FORMULA INTERPRETER
0 'BY RONAID F. Balonis 3/19/85 7/12/88
0 RESTORE:CLEAR 1000:DIM STK(40), REG(40), FRML$(50), EQ$(50)
                                                                                                                                                                                                                                                                                                                                                                                                                                                                           405 SP=SP+1:STK(SP)=STK(SP-1):RETURN: '
410 SP=SP-1:REG(STK(SP+1))=STK(SP):RETURN: '
415 STK(SP)=REG(STK(SP)):RETURN : '
                                                                                                                                                                                                                                                                                                                                                                                                                                                                                                                                                                                                                                                                                                                                                                                                                                                       DUPlicate
                                                                                                                                                                                                                                                                                                                                                                                                                                                                                                                                                                                                                                                                                                                                                                                                                                                       STOre
ReCall
                                                                                                                                                                                                                                                                                                                                                                                                                                                                          100 CLS: READ TLE$: PRINT "FORMULAS, BAS "; TLE$: I=0
                          CLS:READ TLES:PRINT "FORMULAS.BAS ";TLES:I=0
I=I+1:X=0:READ FRMLS(I),EQ$(1):"----SHOW THE FORMULAS
IF INT(I/2)=I/2 THEN X=40:"----PRINT THEM 2 TO A LINE
PRINT TABL(X);USING"[##]: ";I;:PRINT FRMLS(I);X$;
IF X=40 THEN PRINT:"-------IF 2ND ONE, DO A CR/LF
IF FRML$(I)<>"EXIT" THEN 105:"-----IF THERE'S MORE
                                                                                                                                                                                                                                                                                                                                                                                                                                                                           465 STK(SP)=VAL(A$):RETURN
495 '
                                                                                                                                                                                                                                                                                                                                                                                                                                                                    460 IF VAL(A$)=0 THEN ER$=" ++ERROR++":GOTO 3UU;"------LEKU IS AN EKKUK
455 STK(SP)=VAL(A$):RETURN
455 '
500 DATA "++++ ELECTRONIC FORMULAS ++++":"-----ELECTRONIC FORMULA DATA BASE
510 DATA "(mHZ)=300/Y(meters)", "300 y(meters) / = f(mHZ)"
515 DATA "(meters)=300/f(MHZ)", "R1 I STO R2 2 STO *1 RCL 2 RCL + / = RC*
520 DATA "R(par)=(R1R2)/(R1+R2)", "R1 I STO R2 2 STO *1 RCL 2 RCL + / = RC*
525 DATA "R(ser)=R1+R2", "R1 R2 + = RC*
526 DATA "R(ser)=R1+R2", "R1 R2 + = RC*
527 DATA "Ct(par)=Cl+C2", "C1 I STO C2 2 STO *1 RCL 2 RCL + / = CC*
528 DATA "Ct(par)=Cl+C2", "C1 I STO C2 2 STO *1 RCL 2 RCL + / = CC*
530 DATA "Ct(par)=Cl+C2", "1(amps) R(ohms) * Cl C2 + = CC*
540 DATA "E=PyI", "P(watts) I(amps) / = E(volts)*
545 DATA "B=PyI", "P(watts) R(ohms) * SQR = E(volts)*
550 DATA "R=EPyI", "E(volts) R(ohms) / SQR = I(amps)*
560 DATA "R=EPyI", "E(volts) R(ohms) / = I(amps)*
570 DATA "R=EPyI", "E(volts) R(ohms) / = R(ohms)*
570 DATA "R=EPyI", "E(volts) R(ohms) / = R(ohms)*
570 DATA "R=EPyI", "E(volts) R(ohms) / = P(watts) R(ohms)*
570 DATA "R=EPyI", "E(volts) R(ohms) / = R(ohms)*
570 DATA "R=EYI", "E(volts) R(ohms) / = R(ohms)*
570 DATA "PEFI", "E(volts) R(ohms) / = R(ohms)*
570 DATA "C(all Pair R(ohm
                                              PRINT
 135 | 150 | INPUT "ENTER FORMULA # : ";X$;X=VAL(X$):PRINT | 155 | IF X<1 OR X>1 THEN RUN 0: '---ILLEGAL # = ERROR, SO RUN | 160 | IF X=1 THEN STOP: '----A PORMULA SELECTED | 170 | LINE INPUT ": ";EQ$(X):FRML$(X)=EQ$(X)+" "
175 '
180 CLS:PRINT TAB(5) TLES:PRINT:'---PRINT SELECTED FORMULA
185 PRINT USING"[##]: ";X;:PRINT FRMLS(X):PRINT
190 FRMLS=EQS(X):L=0:LO=LEN(FRMLS)
195 SP=0:ERS=" <A>GAGAIN ":---PARSE & INTERPRET THE FORMULA
200 IF SP<0 OR SP>39 THEN ERS=" ++STACK++":GOTO 300
205 L=L+1:FF L>LO THEN ERS=" ++ERROR++":GOTO 300:'-AN ERROR
210 BS=MIDS(FRMLS,L,1)
215 IF BS=" THEN 205:'-----DELETE THE LEADING SPACES
220 AS=BS; '---------FOUND THE START OF AN OPCODE
225 L=L+1:IF L>LO THEN GOSUB 250:GOTO 200:'--LOOP 4 MOR
230 BS=MIDS(FRMLS,L,1)
                                                                                                                                                                                                                                                                                                                                                                                                                                                                    DATA "BESQR(P'R)",

550 DATA "I=E/R",

560 DATA "I=F/R",

570 DATA "REP/E",

570 DATA "REP/E",

570 DATA "REP/E",

570 DATA "REP/I",

570 DATA "PITTRIP ("EVOITS) (Iamps) P (ROhms)

571 DATA "PITTRIP ("EVOITS) (Iamps) P (ROHMS)

572 DATA "PITTRIP ("EVOITS) (Iamps) P (WALTS)

573 DATA "PITTRIP ("EVOITS) (Iamps) P (WALTS)

574 DATA "C(HAP)=159.2/SQR(L*C)",

575 DATA "PITTRIP ("EVOITS) (Iamps) P (WALTS)

575 DATA "DATA "C(HAP)=159.2/SQR(L*C)",

575 DATA "DATA "C(HAP)=159.2/SQR(L*C)",

575 DATA "DATA "LOHOLOUP P ("EVOITS) (IAMPS) P ("WALTS)

575 DATA "LEXI/2pi * f * C",

575 DATA "BITTRIP ("EVOITS) ("EVOITS)
                            B$=MID$(FRML$,L,L)

IF B$= "THEN GOSUB 250:GOTO 200

A$=A$+B$:GOTO 225:'--AND LOOK FOR A TRAILING SPACE
245 '
250 I=INSTR("+-*/"0=",A$)+1:"-----MATH OPER.
255 ON I GOTO 350,260,265,270,275,280,285,290
260 SP=SP-1:STK(SP)=STK(SP)+STK(SP+1):RETURN:'
255 SP=SP-1:STK(SP)=STK(SP)*STK(SP+1):RETURN:'
270 SP=SP-1:STK(SP)=STK(SP)*STK(SP+1):RETURN:'
275 SP=SP-1:STK(SP)=STK(SP)*STK(SP+1):RETURN:'
285 SP=SP-1:STK(SP)=STK(SP)*STK(SP+1):RETURN:'
286 SP=SP-1:STK(SP)=STK(SP)*STK(SP+1):RETURN:'
287 SP=SP+1:STK(SP)=STK(SP)*STK(SP)*STK(SP+1):RETURN:'
                                                                                                                                                                                                                                                      -MATH OPERANDS & ETC
 290 PRINT:PRINT RIGHT$(FRML$,LO-L);TAB(10);"= ";STK(SP);:" = 300 PRINT ER$;:X$="":L=LO 305 INPUT X$:IF X$="A" THEN 180 ELSE RUN 0:'---RESTART AT THE TOP 340 '...
340 '
350 IF LEN(A$)<>3 THEN 450: "----MATH FUNCTIONS & FORTH OPERATIONS
355 I=INSTR("LOG SIN SQR TAN ATN COS EXP DUP STO RCL 2PI ",A$+" ")
360 IF I=0 THEN 450
365 ON 1/4+1 GOTO 370,375,380,385,390,395,400,405,410,415,420
370 STK(SP)=LOG(STK(SP))/LOG(10):RETURN: LOG
375 STK(SP)=SIN(STK(SP)):RETURN: SIN
380 STK(SP)=SQR(STK(SP)):RETURN: SQR
385 STK(SP)=TAN(STK(SP)):RETURN: TAN
390 STK(SP)=TAN(STK(SP)):RETURN: ATN
                                                                                                                                                                                                                                                                                                                                                                                                                                                                           VOWE 1*SQT(PY/Pf)/1-SQT(PY/Pf)*

705 DATA "P(ref1) P(fwd) / SQR 1 STO 1 + 1 1 RCL - / = VSWR*

710 DATA "PEET=DEGREES * 2.734/F(mHz)*, "DEG 2.734 * F(mhz) / = PEET*

715 DATA "P(out)=E * I * eff", "E(volts) I(amps) eff(%) 100 / * * = Power*

720 DATA "eff(%)=P/E * I", "P(out) E(volts) I(amps) * / 100 * = eff(%)*

725 DATA "KEYBOARD FORMULA","","EXIT",""
                            STK(SP)=ATN(STK(SP)): RETURN:
                                                                                                                                                                                                                                                                                                                                                                                 ATN
 395 STK(SP)=COS(STK(SP)):RETURN: '
400 STK(SP)=EXP(STK(SP)*LOG(10)):RETURN: '
                                                                                                                                                                                                                                                                                                                                                                                                                                                                                                                                                                                         -----THE END OF THE PROGRAM------
```

Figure 2. FORMULAS.BAS, a program that remembers 40 engineering formulas.

The formula database consists of two DATA strings for each formula. The first DATA string is for display on the screen—it's the ordinary English "infix" notation for the formula.

The second DATA string for each formula is the program for solving the formula, using the math operands and functions, the variables and the Forth-like operations. The program sequence is in Reverse Polish "postfix" notation and a space delimits the opcodes—anything not an operand or a function is a variable, and variables prompt for an input value. The math operands are  $+, -, *, /, \hat{,} 0$  and =. The equal sign prints the TOP of the stack, preceded by the label following the equal sign in FRML\$. The math functions are LOG, SIN, SQR, TAN, ATN, COS, EXP. The Forth-like stack operations are DUP to duplicate the TOP of the stack into TOP-1; STO to store TOP-1 into REGISTER (TOP); RCL to Recall REGISTER(TOP) into TOP of the stack; and 2PI puts 6.28 on the TOP of the stack.

The coding of each formula's program is in Reverse Polish postfix notation—the operands

and functions follow the variables. The easy way to write a formula program is to write out exactly how you do it by hand. Even though you may read the formula in "infix" notation, you actually use "postfix" notation to solve it. Use [41]: KEYBOARD FORMULA to either write the program sequence for equations not on the list, or to replace some with your own.

The demo screen shows the sign-on formula selection screen and one example. Just select a number and enter the variables as it prompts for them. Enter A to do the same formula again, a null enter for a new selection or 42 to exit the program. Since the formulas are programmable, they can easily be changed by following the ones in the formula database, using [41]: KEY-BOARD FORMULA to write the coded program sequence, then editing them into the database.

Balonis is chief engineer of WILK, Wilkes-Barre, PA. His Compute programs are available for download on A/V Sync, Atlanta, (404) 320-6202 and Broadcasters Computer Database, Houston, (713) 937-9097.

# VICON

INTRODUCES

Vicon Industries, a leading source of video accessories and systems for more than 25 years, has formed a "Professional Products Division." That's good news for the broadcast as well as

the non-broadcast video user.

Quite simply, you now have a better resource for camera positioning equipment...from a company that's committed to the highest quality standards and the best value available.

Take the new Vicon 6000 series. It delivers the most desirable features for all video applications:

High speed Precise positioning Silent operation Compact & rugged

Vicon offers three models, attractively priced, with outstanding performance built on decades of engineering excellence.

For more information on our professional products line, call Mort Russin at 914-638-2805 or 1-800-645-9116. Dealers' inquiries are invited.

PROFESSIONAL PRODUCTS DIVISION

VICON Vicon Industries, Inc. 525 Broad Hollow Road Melville, New York 11747

Circle 152 on Reader Service Card.

A Better Resource for Camera Positioning Equipment

# **SPECTRUM**

THE REGULATORY ENVIRONMENT

# FAA's EMI Concerns Threaten Application Interference

By Harry Cole

ver the last year or two, the FCC has opened a variety of opportunities for new and improved facilities of all sorts, especially in the FM service. While resultant overloading of the Commission's processes has resulted in long delays in some areas, we have generally

been enthusiastic about the possibilities the FCC has offered the broadcast industry. Now, however, a stumbling block could preclude many of the improvements the FCC has so diligently sought to encourage. The stumbling block is *not* the Commission; rather, it is the Federal Aviation Administration and its zealous and (arguably) overprotective standards for electromagnetic interference (EMI).

The problem of EMI is not itself brand-new. In fact, at least one prominent aeronautical consultant who works regularly with broadcasters expressed concern about its likely impact on broadcast applications some four years ago. However, because of the nature of the concerns underlying the FAA's EMI policies, and because of the thenapplicable FCC policies on upgrading, those expressions of concern went generally unheeded. What makes things worse now is that the FAA recently implemented a new computer program designed to screen for potential EMI problems. Initial reports indicate that that program is almost guaranteed to lead to the rejection of many, if not most, upgrade applications.

Why is the FAA so concerned with EMI? For openers, the FAA is concerned about potential hazards to air safety. Historically, of course, this concern has been focused on *structural* considerations, *i.e.*, whether a particular tower located at a particular site would be likely to constitute a *physical* obstruction to flight paths.

Several years ago, however, the FAA began to study broadcast applications to determine whether the radio emissions that would result if the application were granted would cause interference to radio

equipment used for aeronautical communications or navigation. Not only do pilots and airports use radio for voice communications, but airplanes are equipped with sensitive radio equipment for navigational purposes and many airports utilize radio gear for such applications as instrument landing systems. The FAA is understandably and justifiably interested in assuring a minimum of harmful interference to all such radio operations since the safety of air travel hangs in the balance.

The trouble is that the FAA's screening for EMI sweeps very broadly, reaching areas that might otherwise have been thought to be geo-

graphically remote from any airport and, therefore, not likely to engender any air hazard problems. Instrument landing systems extend several miles beyond the areas that normally would be viewed as aeronautically sensitive if physical obstructions were the only consideration. Additionally, since EMI involves ra-



Cole is a partner in Bechtel, Borsari, Cole & Paxson, a Washington, DC-based law firm.

dio spectrum impact and not physical impact, the existence of other towers in the area of proposed construction affords no assurance that a new wower will be approved by the FAA. As a result, applications for new or changed facilities that would have been considered totally noncontroversial from the FAA standpoint several years ago are now running into rough sledding at the FAA.

Two factors have recently aggravated the problem. First, the FCC is encouraging stations to upgrade in various metropolitan areas, so more applications are being filed near significant airports. Such areas are much more likely to entail EMI

concerns than more remote places. Second, the FAA has adopted its new application-screening computer program designed to reduce to an absolute minimum any possible EMI.

The result is that a significant

# HIGH RESOLUTION COLOR TUBES



YOUR SOLUTION TO HIGH RESOLUTION COLOR TUBE REPLACEMENT...

# VIDEO DISPLAY CORPORATION

VDC inventories new high resolution color tubes for off-the-shelf delivery. Overnight, if necessary! These tubes carry the manufacturer's warranty and are exact replacement parts.

If your hi-res color type has been discontinued by the OEM, VDC will remanufacture using your glass. Remanufactured types carry the same warranty as new tubes and the savings are substantial!

VDC also stocks over 4,000 different types of monochrome tubes! Tubes for every application!

OUR ONLY BUSINESS IS CATHODE RAY TUBES!

Call: 800-241-5005, 404-938-2080, Fax 404-493-3903

OR SEE YOUR LOCAL AUTHORIZED VDC DISTRIBUTOR.

# AIDEO DIZELAS COSPOSACION

1868 Tucker Industrial Dr. Tucker GA 30084



# **SPECTRUM**

number of applications have run amok of the FAA even though those applications are otherwise grantable.

A number of communications engineers who have reviewed the FAA's computer program believe that that program is vastly overprotective.

That is, by virtue of various elements of the program, many broadcast applications will be deemed potential hazards to air navigation even though, in the real world, the risk of harmful interference is negligible. In other words, the FAA's goal of safe

airways could be achieved *without* the rejection of many, if not most, applications.

Interestingly, when the FAA's concern about EMI was in its early stages several years ago, the FCC and the FAA worked out an informal way of dealing with it which did not include FAA issuance of determinations of hazard. Instead, as set forth in an exchange of letters between Mark Fowler, then chairman of the FCC, and Donald Engen, then administrator of the FAA, it was agreed that, in cases where the FAA was concerned about potential EMI, the FAA would so advise the FCC, and the FCC would grant the application subject to a condition that the licensee/permittee would be responsible for correcting any EMI that might be detected within one year of the commencement of operations. Further, if such EMI could not be corrected, the licensee/permittee would be required to cease operations. The informal FCC-FAA agreement provided that this condition would "self-destruct" after one year if no EMI occurred during that period.

Now, the FAA seems to be ignoring its own informal arrangement with the FCC and is instead issuing determinations of hazard that effectively prevent the FCC from granting construction permits.

This raises interesting questions concerning the relationship between the FCC and the FAA. As a matter of "turf," the FCC normally would be deemed to be the agency with the most expertise and authority relative to radio interference. Thus, it would make more sense for the FCC, rather than the FAA, to be the final arbiter of whether or not harmful interference may or will occur. On the other hand, the FAA is the agency charged with the responsibility of keeping air navigation safe for all of us. There are weaknesses in the FAA's position, of course. First, the informal FCC-FAA arrangement struck several years ago certainly seemed to accommodate both agencies' respective interests adequately, as far as the agencies were concerned; if so, what was the need for any change?

# Full Compression. No Depression.



If you're really depressed by the fact that broadcast quality full video compression systems *start* at \$17,000, ALTA Pictoris offers you a fresh start that will really impress you.

\$10,900. For broadcast quality infinite video compression, and so much more. Variable cropping and positioning over live background video. Colored borders. Auto zoom in and out. Dissolve. Programmable presets. GPI trigger. Digital effects that include negative video, vertical and horizontal inversion, posterization, mosaic and freeze. And spectacular 5.5 MHz, 450-line resolution video, with full 8-bit Y/C component processing.

ALTA Pictoris. Another example of ALTA's "Technology of Value"

that designs a whole lot more into packages that cost a whole lot less. Call us for the dealer nearest you.



535 Race Street, San Jose, CA 95126 TEL 408/297-2582 FAX 408/297-1206



Circle 154 on Reader Service Card.

Secondly, while the FAA is justified in seeking to protect aeronautical radio use, it should be subject to reasonable limitations in that effort. For example, the easiest way to provide absolute assurance of such protection would be to preclude the use of the radio spectrum for any use except for aeronautical communications and navigation, which would prevent all broadcasting, private radio, business radio, amateur radio, etc. It would

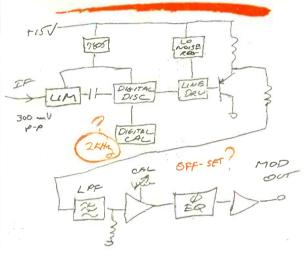
New FAA
procedures are
almost guaranteed to
lead to the rejection of
many, if not most,
upgrade applications.

appear that the appropriate course would be the adoption of *reasonable* standards that would govern the EMI analysis. Such standards should be adopted by the FCC, with input from the FAA.

What if the FAA declines to abide by the terms of the FCC-FAA arrangement? There is, unfortunately, not much you can do. The FAA's procedures do include mechanisms for appealing determinations of hazard. Those mechanisms, however, are normally slow and can require up to a year or two for resolution within the FAA, not counting any time for appeal. But following through with the FAA's appeals process is probably the best approach to take for the time being. The EMI problem is now being focused on by a number of broadcasters, consulting engineers and communications attorneys. It is likely that some or all of these groups (and possibly others) will press wherever possible (in the agencies, the Congress, and the courts) for changes in the FAA's position. By patiently pursuing appeals through the FAA's system, you will be maximizing the likelihood that you will be able to take advantage of any changes which might come from those efforts.

If you have any questions about any of this, contact your communications counsel.

# BELAR KNOWS EXCELLENT CONCEPT & DESIGN YIELDS 0.003% PERFORMANCE.



You can measure your transmitter performance with the best monitor and the most accurate test instruments.

The FMM-2/FMS-2 series monitors provide an even greater degree of precision measurement than ever before... \( \subseteq \text{You can measure S/N} \) below **90 dB** \( \subseteq \text{You can measure crosstalk below **85 dB** \( \subseteq \text{You can measure separations of better than **70 db** \( \subseteq \text{You can measure frequency response to better than **0.25 db** \( \subseteq \text{You can measure distortions to lower than **0.003%** \( \subseteq \) and much more...

Our uncluttered panels and autoranging voltmeters make these measurements a dream.

When accuracy of performance counts... count on Belar.



EELAR
ELECTRONICS LABORATORY, INC.
LANCASTER AVENUE AT DORSET, DEVON, PENNSYLVANIA 19333
Call or write for more information on Belar AM, FM, Stereo, SCA and TV monitors.

CALL ARNO MEYER (215) 687-5550

You can turn to BME to learn how FCC regulations will affect you as an engineer. Every month, communications attorney Harry Cole interprets the rules and regulations in "Spectrum: The Regulatory Environment."



# **ADVERTISER INDEX**

No. Service No. Service No. Se	rvice
1101 501 1101	
	120
only corporation	136
Manufacturing 96 141 Swintek Enterprises 48	124
Alta Group, Inc. 110 154 JVC Professional	
Ampex	149
AMS/Calrec 43-44 121 Telex Communications,	
Anvil Cases	126
Audio-Technica 53 127 Logitek Electronics 3M Broadcast Division . 20	109
Audiotronics, Inc 34 115 Systems	
Division Cvr. III	157
Belar Electronics 111 155 McCurdy Radio 49 125	
Broadcast Automation 100 146 Midwest Vacuum Tube	
Broadcast Electronics, Communications 6 102 Industries	143
Inc	152
BTS, Inc	153
Videotek, Inc. 91	138
Camera Mart 101 148 Panasonic Industrial Co. 10-11 104 Vinten Broadcast 98	144
Canon USA 58 129 Panasonic Broadcast 13 105	144
Cipher Digital 103 150 Polyline Corp 83 134 Ward Beck Systems, Ltd Cvr. IV	
Clear Com Systems 47 123 Wheatstone Corp Cvr. II	100
Coarcvideo	147
Crown International 41 119	147
Delta Electronics, Inc 76 132 Rockwell International 16 107	
Philip Drake Electronics RTS Systems	
Ltd	
Senheiser Electronic	
Faroudja Laboratories 89 137 Corp. 39 117	
Farrtronics, Ltd 83 135 Shure Brothers, Inc 36 116	
Fidelipac Corp	
Fujinon, Inc	
Sony Broadcast	
GLW Enterprises 30 112 Products Co 63	
Sony Broadcast	
Hitachi	

#### **SALES OFFICES**

MICHAEL D. BAILENSON, Publisher 401 Park Avenue South, New York, NY 10016 212-545-5160 Fax-212-696-4215

Eastern States
401 Park Avenue South
New York, New York 10016
212-545-5165, 5164
Fax: 212-696-4215
William P. Dey
Pamela Vahter

Western States 21757 Devonshire Street Suite 3 Chatsworth, CA 91311 818-998-5154 Denice Nichols Europe/United Kingdom (082) 572-4144 Fax: (082) 572-4155 Jim Parkinson Japan/Far East 5-24 Sanbancho €hiyoda-ku, Tokyo, 102 Japan (81-3) 234-2161 Telex: 128208 Fax: (81-3) 234-1143 Takashi Kasai Shoichi Maruyama

# **BUSINESS BRIEFS**

ony Corp. recently celebrated the sale of its 50,000th three-chip CCD camera worldwide. Sony's first production model three-chip camera was introduced at NAB'86. The company of 10 the company

ny has also announced the sale of 10 Library Management Systems units to CBS Inc. . . . CBS has also agreed to purchase 12 transponders on two satellites owned by Hughes Communications, Inc., Los Angeles. The satellites are scheduled to begin operations in mid-1993 ... Initial shipment has begun on the downstream multikeyer introduced as an option for Ross Video's model 416 production switcher. The first unit was retrofitted to a model 416 in the field at a post-production house in Japan ... CMX has loaned a CMX-6000 editing bay to UCLA Extension for use in filmmaking classes and in courses on editing techniques. The unit is housed at Extension's Westwood Village Center . . . International Video Systems has hired B & B Systems, Valencia, CA, to redesign and move IVE's post-production facility from Newbury Park to Van Nuvs . . . Remember those startling images of Neptune we all saw back in August? Those pictures were the work of two Lyon Lamb RTC realtime scan converters at the Jet Propulsion Laboratories, which converted Sun workstation graphics into NTSC in real time.

Doug Di Giacomo, formerly Midwest regional sales manager for JVC Professional Products, has joined **Digital F/X**, Mountain View, CA, as Midwest regional manager . . . **Gentner Electronics**, Salt Lake City, has named Hugh R. Heinsohn director of corporate development. In addition, Gentner's chief operating officer, William V. Trowbridge, has assumed

product management responsibilities from the company's director of marketing development ... Robert E. Lambdon has been appointed national sales manager for Microtime, Inc., Bloomfield, CT.


Cinema Products will host an intensive training course on its Steadicam camera stabilization system in Palm Desert, CA, December 3–9, 1989 . . . February 1–3, 1990 are the dates for the 1990 INFOCOMM International show, at the Anaheim Convention Center in Anaheim, CA.

Broadcast Technology Partners, developer and licenser of the FMX system, has relocated its laboratory and technical operations to Bloomfield Hills, MI ... Utah Scientific has moved to expanded quarters at 4750 Wiley Post Way, Salt Lake City,

UT 84116; telephone (801) 575-3298.

Harris Corp., Melbourne, FL, has announced a major restructuring, including a fourth-quarter charge of \$85 million, designed to allow greater focus on four core-business areas—advanced electronics systems, semiconductors, communications and office-equipment distribution.

Intelco Corp., Acton, MA, has released a pocket guide for its Model 160B laser loss set. The guide demonstrates two methods for testing attenuation end to end on installed fiberoptic systems . . . The National Association of Broadcasters has published its Broadcaster's Property and Liability Insurance Buying Guide, which reviews types of coverage available and provides guidance in evaluating coverage. ■



Producer-director Stephen Spielberg (right) and Steve Yuhas, vice president of Panasonic's Audio Video Systems Group, discuss the requirements for the Boy Scouts of America's new cinematography merit badge. The award is co-sponsored by Spielberg and Panasonic AVSG, which donated 50 AG-170 camcorders and 200 pieces of videotape for Scouts to fulfill the badge requirements.

# It's withstood nineteen years of raps, bops, swings and hits.



Reliability. It's what ITC audio cartridge machines are all about. Even after years of playing and pounding. In fact, you'll find many of our original models still in use today. Like this one from KOMA-AM in Oklahoma City.

ITC cart machines have always been engineered to withstand heavy-duty use. That includes our latest models. It's reliability that's made ITC the undisputed world leader in cart machines.

But our reputation doesn't end there. Engineers say ITC offers the best support in the business. With toll-free technical advice. Fast turn-around on repairs and parts. And a two-year warranty on factory labor and all parts including motors, heads and solenoids.

No wonder stations buy ITC machines more often than any other

brand. And keep coming back for more.

There's an ITC cart machine for every need. The 99B Master Recorder with the patented ELSA cartridge preparation system. The DELTA series, the most popular cart machine for the last five years. And the economical OMEGA series, offering affordable performance.

To find out more, call International Tapetronics, 3M Broadcast and Related Products Department at 1-800-447-0414. (In Illinois and Alaska, call collect: 309-828-1381.) Or see one for yourself at these dealers: Allied Broadcast Equipment; Broadcast Services Co.; Broadcast Supply West.

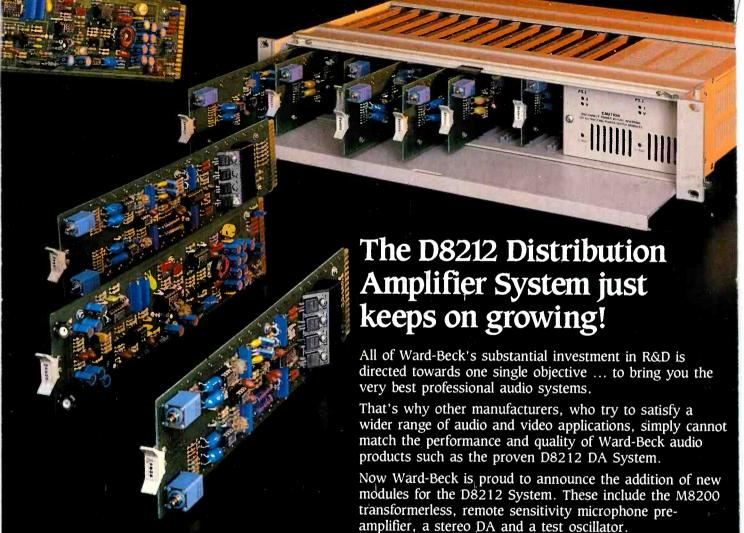
Tell them you heard about it from a reliable source.



© 1989, 3M Company







We invite you to ask for details on these and other highperformance products in the expanding D8212 family.



**WARD-BECK SYSTEMS** 

Ward-Beck Systems Ltd. 841 Progress Avenue, Scarborough, Ontario, Canada M1H 2X4. Tel: (416) 438-6550. Fax: (416) 438-3865.