

Also in this issue:

- Microphone Techniques for MTS Time Base Correctors
 - Psychoacoustics GM/CE Relationships

Top Notch for Your Bottom Line

A top-notch performer, the new Studer A807 has the features and sound quality you need for demanding production applications. And, as the lowest-priced Studer, it also looks good on your bottom line.

The Fruits of "Trickle-Down" Technology. Over the past five years Studer has developed a whole new generation of microprocessor-controlled ATRs. Now, with the A807, budget-minded pros can find this new technology in a compact, ingeniously engineered package.





A Summary of Top-Notch Features:

- Digital setting and storage of audio alignment parameters
- Tape shuttle wheel
- Zero locate, autolocate, start locate, and loop functions
- Multiple timer modes
- Programmable keys for additional locator addresses, fader start ready, or lifter defeat
- Backspace (momentary rewind to play), library wind, varispeed, and reverse play
- Three tape speeds
- Microphone input with phantom powering
- Complete monitoring facilities
- RS 232 port for external computer control
- ...and the list goes on!

Sonically Superior. For superior high frequency dynamics the A807 audio electronics incorporate advanced phase compensation and Dolby HX Pro.™ You won't sacrifice the top end of your sound to enjoy a great bottom-line price.

Tough Stuff. The A807 is 100% Studer, with a die-cast chassis and headblock, rugged AC spooling motors, and a new brushless DC capstan motor. Manufactured with Swiss precision, this ATR is designed to get the job done faithfully—even in adverse outdoor remote assignments.


Suit Yourself. The rack-mountable A807 may be ordered with optional wooden side panels and handles, or in a roll-around console with padded armrest. A wide range of remote controls and options make it suitable for practically any application.

To find out more about this new top-notch performer, call or write for complete information and the name of your nearest Studer Professional Products dealer.





STUDER REVOX AMERICA, INC. 1425 Elm Hill Pike, Nashville, TN 37210 (615) 254-5651 Circle 100 on Reader Service Card



DYNAMAX CTR12 and CTR14 shown

The DYNAMAX® CTR10 Series

Why it's number one

Our competitively priced CTR10 Series comes complete with features that cost extra in other machines. Like automatic fast forward, three cue tones, built-in audio switcher and multiple machine mixing capability.

In the last 15 months of production, Fidelipac delivered over 2000 CTR10 Series cartridge machines, making the CTR10 Series the most popular cartridge machines in the world today.

Operators work faster and smarter with the CTR10's rapid audio search, programmable repeat play lockouts, flashing "played"

indicators, front panel 1 kHz defeat and audio status monitors.

Engineers love the CTR10's easy-to-service straightforward design. Gold-plated, fully removable solder-masked circuit boards. Built-in diagnostics. 15-volt RF-immune simple CMOS logic. Full function remote control. They also love our 2-year warranty and our super service.

And your listeners will love the sound.

There are many more reasons why the CTR10 Series is number one. Get them all. Call Fidelipac or your authorized DYNAMAX distributor.



Sony presents hunc Here they are.





reds of new mixers.

Now if you want a custom-built teleproduction mixer with the great sound of a Sony you can build one yourself. All you need is imagination and a Sony MXP-2000.

First choose from a 20 or 36 module frame. Next pick from 7 different modules including Stereo Input, Mono Input, VCA Group, and

SONY

00 00

Dynamics Processing. Then plug in the modules you

want anywhere you want them. It's that easy.

If you need more flexibility, check under the top panels. Jumper blocks let you tailor lamp indication logic, insertion points, power-up logic and more.

Best of all you can create a mixer that's just as much at home in an editing suite as it is in a control room. Because the MXP-2000 can directly interface to several popular video editors including the new Sony

BVE 900/9000 series. For a chance to try an MXP-2000 (or better yet build one) contact your Sony Professional Audio representative. Or call Sony at (800) 635-SONY. SONY Professional Audio Circle 102 on Reader Service Card

A Telex headset has always been a good buy. This coupon makes it a great buy.

Choose any of these popular Sportscaster Headsets and receive a valuable gift. Free.











PH-91 300 ohm Binaural Dyn. Mic

PH-92 6000 ohm Binaural Dyn. Mic

PH-93 300 ohm Binaural Cond. Mic

PH-24 150 ohm Monaural NC Cond. Mic

PH-25 300 ohm Binaural Cond. Mic

For a limited time only, (thru October 31, 1987) when you purchase any Telex sportscaster headset from an authorized Pro Sound or Broadcast Distributor, you become eligible for a free gift. Just send us the completed coupon and a proof-of-purchase for any of the above products and you'll receive your choice of gifts (see coupon) direct from Telex.

FREE	MONITOR EARS OR A TELEX T-S BUY ANY TELE	ET [®] SVO	10	
Please send	a proof-of-purchase	elex Sportscare	STER HEADS	SET !
nou Sitt,	a professed a Te a proof-of-purchas e a free Earset sys mall Med. or coiled) or ET-3 (elex T-Shirt Sma		- Guset and	- 1
COMPANY/STATION CALL	The same of the sa	I wed.	-g. or ☐ X L _g	e, i
CITY Send this coupon to: Telex	Communications, Inc., 96	TATE ZIE		
TEI	FX	Aidrich Ave. So., M	pls., MN 55420	



PUBLISHING DIRECTOR

Charles C. Lenz, Jr. EDITOR EMERITUS

James A. Lippke

Tim Wetmore

TELEVISION EDITOR

Brian McKernan RADIO/AUDIO EDITOR

Steven Schwartz

RESEARCH EDITOR

Douglas Damoth

COPY EDITOR Michael D. Espindle

Bechtel & Cole

BROADCAST FINANCIAL CONSULTANT

Mark E. Battersby

ART DIRECTOR

Andra Douglas

ASSOCIATE ART DIRECTOR Raymond Wong

William G. McGorry

ASSISTANT TO PUBLISHER

Sharon Porges

PRODUCTION DIRECTOR

Nick Tartaglia

PRODUCTION ASSISTANT Barbara Mendelsohn

MARKETING SERVICES DIRECTOR Arlene M. Peters

MARKETING SERVICES ASSISTANT

Maria Cipolione

CONTROLLER

John Alinovi

ASSISTANT TO CONTROLLER

Jesse Miloro

OFFICE MANAGER **Donald Cooke**

295 Madison Ave., New York, N.Y. 10017 (212) 685-5320, Telex: 64-4001 Also publishers of

Broadband Information Services Inc.

BM/E's World Broadcast News

E-ITV Educational-Industrial Television

BM/E BROADCAST MANAGEMENT ENGINEERING (ISSN 0005-3201) is published monthly by Broadband Information Services Inc. BM/E is circulated without charge to those responsible for station operation and for specifying and authorizing the purchase of equipment used in broadcast facilities in the U.S. and Canada. These facilities include AM, FM and TV broadcast stations, CATV systems, ETV stations, networks and studios, audio and video recording studios, telecine facilities, consultants, etc. Subscription prices to others \$36.00 one year, \$50.00 two years. Foreign \$50.00 one year, \$75.00 two years. Ar Mail rates on request. Copyright 1987 by Broadband Information Services, Inc., New York City. Second class postage paid New York, N.Y. and additional mailing offices. POSTMASTER: send address changes to BM/E Broadcast Management/Engineering, P.O. Box 6056, Duluth, MN 55806.



Goodbye old standard! Leader's new LBO-5860B Half-Rack Waveform Monitor delivers all its features for \$590* less!

As good as you were, old standard, your time has passed – The Leader LBO-5860B is better because it's easier to use and delivers all your features for only \$1,740 list. In fact, video pros who swore by you for years will be delighted to have me around.

The LBO-5860B sets new standards.

Compare the LBO-5860B to any other half-rack unit-be it the Tekt 1730 which lists for \$2250, or even the old

standard, Tekt 528A, at \$2,330* You'll agree the high-performance LBO-5860B has no equal in ease of use and value: RGB at no extra cost; optional YRGB • Rackmounts alongside LVS-5850B or any other half-





LBO-5860H allows selection of lines 7 to 21. LBO 5865, designed for camera and pickup device testing offers full 525-line selection with memory preset/recall of any three lines.

rack vectorscope • Bright, PDA CRT with internal, etched graticule 4 sweep speeds (2-line and 2-field displays, regular and expanded) • Flat response, IEEE and chroma filters Switchable dc restorer clamps blanking at zero IRE • Switchable internal/ext. sync • Excellent stability and reliability . PAL, SECAM and line selector (5860H) models available 2-year warranty.

Raise your vectorscope standards.

LVS-5850B reduced \$200 to only \$1,995.



 Rack-mountable with LBO-5860B or any other half-rack waveform monitor Electronically generated CRT targets, and error limits . Electronic targets eliminate parallax and readout is independent of centering controls.



Buy both for \$3,735. Less than any other high-quality, half-rack pair.

(800) 645-5104

In NY State (516) 231-6900

Ask for an evaluation unit, our latest Catalog, more information, or your nearest "Select" Leader Distributor.

For professionals who | the difference.

380 Oser Avenue, Hauppauge, New York 11788

Regional Offices: Chicago, Dallas, Los Angeles, Boston, Atlanta In Canada call Omnitronix Ltd. (514) 337-9500

Kaleidoscope."

For those whose desires exceed reality.

You create digital effects all day. But at home, images still dance through your mind: effects far more spectacular than anything you saw on the monitor.

Now your most outrageous dreams can be fulfilled. Now there's Kaleidoscope.™

If you can imagine it, Kaleidoscope DPM-1 Digital Effects Systems can help you create it — with tremendous flexibility for effects creation and tremendous ease for on-line operation.

Yet when the monitor is off and the images fade, what remains is equally extraordinary: the quality, reliability and service of Grass Valley Group.

For years, you've been dreaming . . . and now reality is catching up with you.

Call or write to learn more.

Grass Valley Group®


A TEKTRONIX COMPANY



KALEIDOS COPE

THE GRASS VALLEY GROUL INC. — P.O. Box 1114 — Grass Valley, CA 95945 USA — Telephone (916) 273-8421 — TRT; 160482 OFFICES: Edison, NJ (201) 549-9600; Atlanta, GA (404) 321-4318; Elkhart, IN (219) 264-0931; Arden Hills, MN (612) 483-2594; Fort Worth, TX (817) 921-9411; Woodland Hills, CA (818) 999-2303; Palo Alto, CA (415) 968-6680.

Circle 106 on Reader Service Card



VOLUME 23/NUMBER 9 SEPTEMBER 1987





20

29

70

46

Features

Audio Engineering & Production The Power of Processing

Audio processors are standard fare in radio. Some broadcasters employ these devices to provide a healthy boost to their signals, while others see them as lethal weapons in the ratings war. ..by Steven Schwartz, Radio/Audio Editor

Microphone Techniques for MTS

In keeping with this development, microphone techniques are evolving as standards are being set . . . by Robin Lanier

Psychoacoustics—Part IV: Combination Tones and Harmony

This final installment of BM/E's series on the science of sound perception focuses on two tone effects . . . by Paul B. Christensen

43 TV Engineering & Production

Some A,B,C's on TBC's and Frame Syncs Perhaps the most critical aspect of video processing lies in keeping the video signal in proper shape throughout the plant. ... by Brian McKernan, Television Editor

55 Transmission/Distribution Engineering **Satellite Protection Systems**

Bonneville Satellite maintains sat network systems through intelligent technical planning.

65 **Broadcast Management**

Undeclared War?: The GM/CE Relationship 65 Operating today's radio station is a complex task of balancing the financial and programming concerns of the general manager and the techical and operational duties of the chief engineer...by Tim Wetmore, Editor

Radio '87 Preview

This year's gathering in Anaheim promises "Engineering Plus" ... and more ... by Steven Schwartz, Radio/Audio Editor

8	Editorial AM Revisited (Again)	72	FCC Rules & Regulations Comparative Renewal
		76	New Equipment
Fai	Industry News	80	Business Briefs
	Fairness Doctrine battle	82	Advertisers Index

Cover:

This original oil painting was done by New York-based illustrator Steve Dininno. It graphically depicts how audio processors are employed by radio stations to appeal to a wide spectrum of users.

AM Stereo Revisited (Again)

"The industry is prepared to rise from the fear and uncertainty that has plagued it for the last several years."

With the recent follow-up report issued by the National Telecommunications and Information Administration on its February study on AM stereo, that technology is being brought under scrutiny once again. Two proclamations of note came out of the second report. The NTIA's determination that there is not degradation of sound in multisystem radios compared with single-system AM receivers was qualified by the statement that implementation of multisystem technology was not feasible due to the dominance of Motorola's C-Quam system in the marketplace and the lack of support for multisystem units by manufacturers.

The more cogent statement in the recent report, however, concerns the NTIA's recommendation that the FCC protect the C-Quam pilot tone from interference. In our opinion this is the right move. Such protection would provide the needed impetus to the sagging AM marketplace. Having already lived under the intolerable burden of confusion, AM broadcasters need a strong, positive force to renew their vigor. A bold gesture by the FCC in protecting the C-Quam pilot tone would surely serve notice to AMers that the industry is prepared to rise from the fear and uncertainty that has plagued it for the last several years.

Importantly, this would only be a protection and not new regulatory red tape. Thus, there would be no interference with those broadcasters who have chosen the Kahn AM stereo system or those still free to chose it. It would, like the EIA's MTS protection, only give the industry the comfort of protection rather than dictating to it a certain technology. Such a move by the FCC, it would appear, is as close as we are likely to get to a solution, and is certainly as close as we will ever get to satisfying all concerned parties.

Go ahead FCC, pass the protection.

Tim Welmore

Tim Wetmore Editor

SURVIVAL RADIO

It really is a jungle out there. And in that jungle,

Otari's MTR-10 audio machine gives you the ammunition you need to stay alive—like three speeds, micro-

processor control, a built-in cue speaker, and an optional tenmemory autolocator.

The MTR-10's "creative arsenal" helps you keep pace in the tough, competitive world of broadcast. Whether you're doing spots, editing,

or working "live", this rugged machine provides the features you'll need for the recording tasks of tomorrow. As one of our customer's put it, "Everything I even think I want to do, I can do on this machine."

Now add Otari's legendary reliability and customer support, and your chances of survival become even more certain.

Has a good business decision ever been easier to make? From Otari: The Technology You Can Trust.

Contact your nearest Otari dealer for a demonstration, or call Ctari Corporation, 2 Davis Drive, Belmont, CA 94002 (415) 592-8311 Telex: 9103764890





Industry News

Fairness Battle Lines Formed

NAB president Edward O. Fritts has issued a statement saying that his organization will work to help President Reagan sustain his June 20 veto of the fairness doctrine. A Congressional battle on the issue is shaping up as this issue goes to press.

"The President believes as we believe that the fairness doctrine is unconstitutional and impinges on the First Amendment rights of broadcasters," Fritts says. "Our preliminary count is that a veto is sustainable and we will work hard to help the President sustain his veto. Broadcasters believe in fairness and will report fairly whether there is a fairness doctrine or not. The question is whether we should have government telling our news departments how to operate."

One group opposing the FCC's August 4 abolition of the fairness doctrine is the Syracuse Peace Council. They have filed a petition with the U.S. Court of Appeals in New York to have the doctrine reinstated, and argue that the FCC acted beyond its authority in repealing the doctrine. The group maintains that the doctrine was law, and not FCC policy, and that the commission does not have the authority to declare it unconstitutional.

FCC Raids Pirate Radio Ship

In a move to protest what they saw as the "stagnant" state of rock programming on New York City radio, a group of self-described radio enthusiasts launched a seafaring pirate radio operation off the shore of Long Island late last July.

Housed in a rusting 170-foot freighter outfitted with five transmitters—including a 110-foot radio tower—the station, dubbed Radio New York International (RNI), began broadcasting on July 23. Two days later, two FCC agents along with officers from the Customs Service and Immigration and Naturalization Service boarded the Honduran-regis-



The new CNN Newsroom at Atlanta's just-completed \$30 million CNN Center became operational at 6 a.m. (EST) July 13. Occupying 20,000 square feet of space and employing 120 people, the CNN Newsroom is outfitted with a specially designed Basys newsroom computer system with capacity for more than 500 terminals. In keeping with CNN tradition, a window at the front of the newsroom adjoins the CNN news set, giving audiences at home a view of newsmaking operations. Directly behind the window are three writer's pods, one for each eighthour shift. Behind the pods is the supervising producer's desk. national and international assignment desks, and—in the lower right of this picture—the satellite newsgathering/CNN Newsbeam coordination desk. The computer graphics area is visible in the upper right. CNN is received in 42 million homes, serves 175 broadcast television stations, and is carried on nearly every CATV system in North America.

tered ship and issued a warning to the station's personnel that they were apparently violating Federal rules by broadcasting without a license.

RNI claimed, however, that they were in international waters outside the three-mile territorial limit (and thus, outside the FCC's jurisdiction), and they resumed their rock and oldies broadcasts on unassigned frequencies on the AM, FM, and shortwave bands the following evening.

"It's like sending up a flare that something is wrong in the radio media in New York that people would go this far to try and bring an alternative voice to the air," RNI's 30-year-old operations manager Randi Steele told the New York Post.

At dawn on July 27, the FCC returned in the company of Coast Guardsmen who arrested the sta-

tion's chief engineer, Alan Weiner, and disc jockey Ivan Rothstein. The two men were arraigned later that day in Federal District Court in Brooklyn on charges of conspiracy to impede the FCC and operating a broadcast station off the shore of the U.S. Both were released on their own recognizance after promising to cease the broadcasts.

Weiner, of Monticello, Maine, has had run-ins with the FCC prior to RNI. In 1971, Federal agents broke up his pirate radio station, WSEX, in Yonkers, New York; two years ago his radio license in Maine was revoked for broadcasting on unassigned frequencies.

An FCC spokeswoman noted that although the ship was flying the Honduran flag, RNI violated an international treaty that forbids broadcast operations aboard

Only Canon Gives You







and this...

and this!

J8 x 6 BIE: 6mm Wide, 96mm Telephoto, 11" M.O.D.!

Once again, superior Canon opt cal technology gives you greater flexibility and capability than ever before. The incredible Canon J8 x 6 BIE lens provides the wide-angle coverage you need in tight situations and its built-in 2X extender gives you 96mm—when you need to get closer.

Better still, even with the 2X extender, you can get as close as you want, since your M.O.D. is an amazing eleven inches even at 96mm! The Canon J8 x 6BIE, it gives you more.



Canon

Optics Division
Canon USA, Inc., Head Office: One Canon Plaza, Lake Success, NY 11042 (516) 488-6700
Dallas Office: 3200 Regent Blvd., Irving, TX 75063 (214) 830-9600
Chicago Office: 100 Park Blvd., Itasca IL 60143 (312) 250-6200
West Coast Office: 123 Paularino Avenue East, Costa Mesa, CA 9:2626 (714) 979-6000
Canon Cananda, Inc., 6390 Dixie Road, Mississauga, Ontario L5T1P7, Canada (416) 678-2750

1986 Canon U.S.A., Inc.

229 123950 1 2300000

Enjoy easy extended payments with the Canon Credit Card.
Ask for details at participating Canon dealers and retailers.

ships. She added that the Honduran government was notified before the ship was seized.

If convicted, Weiner and Rothstein could face maximum prison terms of five years and \$250,000 fines. A hearing has been set for August 27.

SMPTE to USSR

Three officials of the Society of Motion Picture and Television Engineers (SMPTE) have recently returned from a nine-day technical demonstration tour of the USSR for the purpose of exchanging information and ideas with their Soviet counterparts.

SMPTE president M. Carlos Kennedy, editorial vice president Howard T. La Zare, and society engineering director of motion pictures Edmund M. Digiulio made the trip at the expressed invitation of S. A. Solomatin, deputy chairman of Goskino, state

committee on cinematography.

The SMPTE delegation visited Soviet motion-picture research institutes, labs, television and film studios, and manufacturing facilities in Moscow, Kiev, and Leningrad. They also participated in technical discussions of the Goskino.

Among the observations the group made on the trip was that the USSR feeds television programming via satellite to the country's five time zones. M. Carlos Kennedy stated that "Our hosts in the Soviet Union displayed a great deal of openness, sincerity, and friendliness. They were respectful and totally openminded to our ideas."

Help for Haitians

The following is an edited appeal received by this magazine from Thomas F. Korn, district governor's aide of the World Community Services Committee and of the Marshfield, WI, Rotary Club. Mr. Korn writes:

"For the past three years our Rotary Club has been involved in a number of projects to help schools and hospitals in and near Cap-Haitien, Haiti. They badly need a 5 kW or larger, 120 volt AC (60 Hz) automatic electric generator, either gasoline or diesel driven. They need it for a children's clinic to pump water and to power microscopes and other electronic devices. Also badly needed is a low-power (maximum 250 watts, preferably less) FM broadcast transmitter, antenna, and studio equipment. Haitians have radios but need to be taught to boil their water, cook their vegetables, and wash their hands. The University Roi there will operate the station. Neither of these items need be new, but they should be in reasonably reliable operating condition. One of your readers might have this equipment going to waste somewhere and it could be saving lives right now. Naturally we are hoping an altruistic reader will make a gift of these items.'

Mr. Korn can be contacted by writing to the Marshfield Rotary Club, P.O. Box 928, Marshfield, WI 54449.

Workhorse Reliability! Remarkable Audio Quality! Simple to Operate!



The Logitek PERFECTIONIST

8 and 12-Channel Broadcast Consoles

Only the Perfectionist has:

- Simple one-button operation
- Four selectable stereo inputs per fader
- S/N 88 dB, THD .008% typical
- Built-in DAs, clock, timer, machine controls
- Complete pre-wiring to punch blocks
- Exclusive five-year parts/labor warranty!

CALL 800-231-5870

(Texas, Alaska call 713-782-4592 collect)


for full information and the name of your Logitek *Instant Action* Dealer.



When it has to work right

Circle 109 on Reader Service Card

Solid as a Sony.



Sony videotape has a rock-solid reputation as the toughest you can buy.

One word sums up everything we tried to achieve with VI-K videotape: durability.

From its cross-linked binder system to its adhesive base film, it was perfected for the real world of constant jogging, still frame editing, shuttling...

And its ultrafine Vivax™ magnetic particle formulation was made to deliver astonishing picture quality, higher stability and optimum S/N ratio with the lowest headwear rate of any major one-inch videotape.

What we did for VI-E benefitted BCT Betacam® too, resulting ir. trouble-free still frame editing, totally reliable repeated playback and worry-free long-term storage.

And new Sony BRS and XBR U-matic® cassettes have all of the above plus the new Sony Carbonmirror™ back coating, as well as Sony's anti-static shell, which we intro-

duced in BCT Betacam. They deliver a new level of durability, runability and especially fewer dropouts.

So, after all, Sony professional videotape is just like any other Sony: standard-setting video and audio with a "solid as a rock" reputation. That's why it's the only videotape you can treat like a Sony.

SONY.
THE CNE AND ONLY.

Circle 110 on Reader Service Card

Traffic, Lint, and Clean Beaches

Innovative promotions are nothing new to radio, but some recent ideas again prove that the imagination of radio people is limitless.

One promotion is making life easier for distressed motorists on Phoenix's Black Canyon and Superstition freeways during morning and evening rush hours. For several months, a special Chevy van operated by local KOY AM and FM has provided free road-side service to troubled cars and drivers.

The KOY/Courtesy Chevrolet van is outfitted to provide gas, fix flats, jump batteries, or call a tow. In addition, KOY's woman in the van, Julie Lyle, provides listeners with a "worm's eye view" of the traffic situation.

Lint is even more abundant than disabled cars, prompting WKRI in West Warwick, RI, to conduct a lint-a-thon. Morning personalities Donna Wagoner and Al DeStefano urged listeners to send in the fuzzy stuff, which WKRI then sent by the bale to a California artist who sculpts it.

The stunt was inspired by a story on the AP wire feature "Where There's Life," by AP national writer Ira Dreyfuss. AP member stations frequently turn the feature's offbeat stories into promotions and contests that enjoy enthusiastic listener response.

Response to the problem of littered Los Angeles County beaches recently consisted of a donation of 6,000 trash barrels by area station KTVW-FM, known as the Wave. The barrels will be spotted along a 31-mile stretch of coastline, and will sport the Wave logo. A station spokesperson said the program is a "giving back" to the community, which has strongly supported the seven-month-old Wave.

TV News Expands


Twice as many network television affiliates increased their evening local news programming during 1986 as decreased it, according to a new study by the Television Information Office (TIO).

The study also shows that 249 stations now broadcast one hour or more of local news between 4 p.m. and 7 p.m., an increase of 13 stations in one year. Other statistics find that 37 affiliates increased local news programming between May 1986 and May 1987, while 18 reduced it, and 19 stations doubled their local news programming from 30 to 60 minutes.

The survey is based on A.C. Nielsen data from all 214 reportable Nielsen markets, covering 638 affiliates. "Americans get most of their news from television," said TIO director Robert Mulholland. "The study indicates stations are aware of, and responding to, their viewers' news needs."

RKO Licenses Revoked

In a 75-page decision delivered on August 11, FCC Administrative



After you've racked them up, you need to know your gear is going to perform as well as you do. ART Reverbs provide the ultimate in

versatility. We span the gap in Equalization, from conventional to a new generation of digital

control. So, if you want a High Performance rack, look to ART.

Applied Research & Technology • 215 Tremont Street • Rochester, New York 14808 716-436-2720 Telex: 4949793 ARTROC

clarity and



Performance and Portability



The S-1 Flyaway – Another Midwest Innovation

It's the world's first hi-performance, truly portable Ku-band satellite uplink. Each of the 13 A.T.A. approved cases weighs less than 100 pounds, and the complete system conforms to international baggage regulations. Checked as excess baggage, the S-1 arrives when you arrive. Economically.

The system utilizes a Vertex 1.8M offset-fed antenna with a transmit gain of 46.6 dbi. This precision, aluminum surfaced reflector antenna meets the 29-25 $\log \theta$ FCC 2° spacing curves.

Two STS phase combined power amplifiers provide fail-safe redundancy and plenty of reserve power. And an Intelsat-approved exciter with half and full transponder transmit capabilities allows you to operate on any available satellite system. The S-1 can be set up fast, on-line in less than 30 minutes. And the S-1's modular electronics make system repair or replacement in the field easy.

Video and audio control and monitoring equipment are included in the standard S-1 package. Options include a 2-way communications channel, and an international receive configuration is available. The S-1 is also easily adaptable for data transmission. Contact Midwest for complete information.

The S-1 Flyaway from Midwest. Built to perform. Packaged to go . . . anywhere.



MIDWEST

Communications Corp.

One Sperti Drive Edgewood, KY 41017 606-331-8990

A Chip Off The Old Block

Our premier chip camera continues the Ikegami tradition.

By combining superior tube camera performance, with a price no chip camera of this quality can match, our HL-379A has taken its place among the great Ikegami cameras.

This 3-chip camera with 650 lines resolution and -60 dB S/N features low power consumption, dynamic detail correction, white shading correction, auto highlight compression, knee aperture correction, SMPTE color bar and much more including several remote control functions which are operational using digital commands.

Plus, the HL-379A chip camera system maintains exceptional performance and stability despite its compact, lightweight configuration.

The HL-379A is an exceptional multi-purpose camera which is compatible with all HL-95 accessories, with either Beta or MII on-board VCR-that's your choice.

For further information, call your Regional Ikegami Office for the dealer nearest you.



Law Judge Edward Kuhlmann ruled that RKO General "is unqualified to continue as a broadcast licensee."

Upon denying the company's renewal application for KHJ-TV in Los Angeles, Kuhlmann called for revoking RKO's licenses on its 13 other broadcast properties.

Kuhlmann accused the company of repeatedly lying to the FCC, falsifying documents, overcharging advertisers, and defrauding affiliates. He added that "no case ever before decided by this Commission presents dishonesty comparable to RKO's. There is not a single case of fraudulent business practices investigated and reviewed by this Commission which exhibits as many practices affecting as many advertisers over as many years."

The decision charges that RKO purposely submitted at least 30 false financial reports to the FCC

from 1971 to 1975 that distorted barter and trade revenues for each station by as much as \$400,000. In 1977, RKO estimated these errors to total \$3.8 million, but Kuhlmann maintains that the true amount remains unknown because the company lacks documentation for many of the transactions.

Kuhlmann further noted that between 1979 and 1985, the RKO radio networks, under then president Thomas Burchill (now president of the Lifetime cable channel), practiced "unethical and dishonest business activities" that resulted in an estimated \$5 million overcharge to advertisers.

He also charged company executives with attempting to cover up the destruction of an internal audit that found RKO to be in a "perilous position" with the FCC, IRS, and SEC—as well as misleading the Commission about an

IRS probe into the company's business transactions.

RKO's president Pat Servodidio claims that Kuhlmann "refused to give weight to the extraordinary commitment and achievements of our stations to their mandate of public community service."

In addition to KHJ-TV, RKO's properties include: KHJ-AM, KRTH-FM (Los Angeles); WOR-AM, WRKS-FM (New York); WHBQ-TV, WHBQ-AM (Memphis); WRKO-AM, WROR-FM (Boston); KRFC-AM (San Francisco); WGMS-FM (Washington, D.C.); WGMS-AM (Bethesda); WFYR-FM (Chicago); WAXY-FM (Fort Lauderdale).

RKO has 30 days to appeal the decision, which is expected to go before the FCC Review Board before being voted on by the entire Commission. The company will retain all of its licenses until all appeals are exhausted.

New "CHARGER" from PACO

Simplifies recharging of Ni-Cad Batteries with Built-in Discharger, that eliminates memory.



Operation without switching to AC 100V~240V 50/60Hz

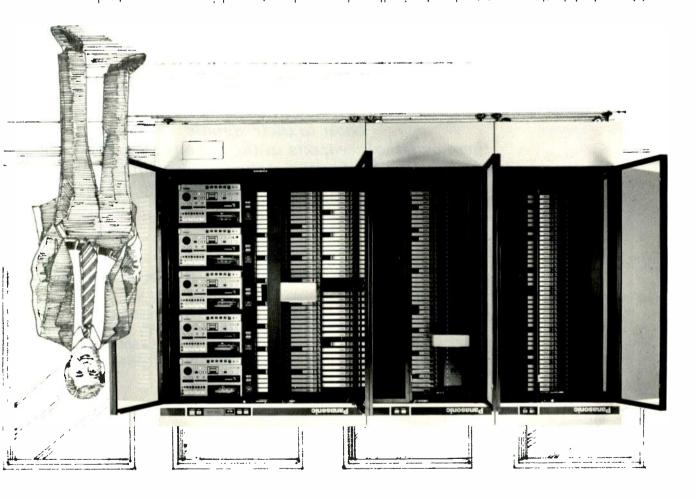
World Trade Center 350 So. FIGUEROA St. (Suite 364) LOS ANGELES, CA 90071

Circle 114 on Reader Service Card

WHAT HAS 5 VTR'S,
2 ROBOTS,
3 ROTARY LIBRARIES,
1,184 CASSETTES,
A COMPUTER,
THE ABILITY TO PLAY
15-SECOND SPOTS
BACK TO BACK
CONTINUOUSLY,
IS AVAILABLE NOW,

AND IS SURE TO TURN THE BROADCAST INDUSTRY UPSIDE DOWN?

THE WII W.A.R.C. SYSTEM CART MACHINE.



It's probably the most technologically advanced cart machine ever created. So advanced, we doubt the competition will have anything like it for a long while to come

But the really impressive thing is: it's available now. So give us a call if you'd like a demonstration, or to be put on our priority

delivery program. Remember, if you're looking for high broadcast quality, overall cost reductions and the finest support programs in the industry, look into MII from Panasonic. The broadcast system that makes business sense.

WI Broadcast Systems Company

POWER OF PROCESSING

Audio processors are standard fare in radio. Some broadcasters employ these devices to provide a healthy boost to their signals, while others see them as lethal weapons in the ratings war. How can processors help—or hurt—your station, and what's loudness got to do with it?

By Steven Schwartz

WLVE's chief engineer Roy Pressman stands by his Optimod 8100A, which is kept as a backup system for the station's processing chain.


sking station engineers about their choice of processing gear can be like requesting Stealth bomber blueprints from the Pentagon. Most decline to get into specifics; some will only discuss a single component in their system. A few won't talk about it at all. The top secret status accorded most radio stations' audio processors is understandable, however, given the competitive nature of the business (where almost any advantage over "the guys down the road" is a

closely guarded asset).

As the last link in the audio chain before transmission, processing plays a crucial role in the way a station presents itself to its listeners. Although each station strives for a unique balance of hardware and applied technique, most rely on three basic processor functions: compression/expansion, adding less effective gain for larger signals and more for smaller ones, respectively; limiting, which maintains consistency in the signal by keeping the output

within selected parameters; and clipping, which increases signal density by chopping down peaks to a predetermined value. In addition to boosting the modulation level, combinations of these three processes can be used to significantly enhance broadcast material by adding differing amounts of loudness, brightness, and distortion. Hence, many stations credit their processor selection with providing a particular sound quality that distinguishes them from the competition.

Audio Engineering & Production



Just how much processing is used depends on a station's format as well as its program and source materials; some may opt not to use it at all. Many classical music broadcasters, for instance, share the opinion that audio processing adds unwanted coloration to the music and are thus willing to sacrifice the added loudness for a purer signal. Conversely, most other commercial broadcasters—particularly those with rock 'n' roll formats—apply these black boxes as heavy artillery in the

battle for dominance on the dial.

This is nothing new, of course. The concept of competitive loudness has been around since the early 1960s, when programmers first hit upon the notion that increased modulation levels yielded higher cumes. The legacy of that theory continues on today in the form of so-called loudness wars among FMer's in some highly competitive markets-although it is generally acknowledged that there isn't all that much bandwidth left for significant increases in modulation. Ironically, it was a very similar situation that many feel was a major factor in the decimation of the AM band.

That fact, as well as the popular impact of the compact disk, is causing some FM broadcasters to re-examine their processing priorities. At least that's the opinion of the major processor manufacturers, such as Texar's president Glen Clark, who sees the FM market "steering away from the loudness-at-all-costs philosophy to loudness without the expense to quality."

Clark maintains that was one of the reasons behind the 1981 introduction of Texar's Audio Prism, a discriminate audio processor with digital control of its compression/expansion functions. "The traditional analog processor will expand and compress," he explains. "When it stops compressing it starts expanding. Such continual gain reversals in analog processing is one of the leading causes of grunge and listener fatigue. The digitally-controlled processor, on the other hand, will expand, compress, and-when necessary-do nothing. The Audio Prism changes the gain only when the situation requires it. All those extra gain reversals don't contribute to the loudness; they only contribute to the grunge factor."

Loud and clean

The concept of digital control is apparently one that appeals to

broadcasters. In New York City alone, Clark estimates that there are 22 Audio Prisms either on or feeding the antenna atop the Empire State Building. Two of those belong to WNEW-FM, a Metromedia station featuring a contemporary/classic rock format. In fact, the Audio Prisms were the only processors in the station that chief engineer Fred Moore would specifically mention.

"We've had our Texars for approximately three years," he notes. "The thing that I like best about them is that it's hard to make a Texar sound bad. I think that's one of the features that has made them so popular. They've also been extremely reliable; we've had virtually no down time on either one."

While he would not go into detail about the WNEW's processing chain, Moore emphasized that he does not use any equalization on the station's on-air McCurdy 8000 Series console. Mic processing is also left out of the picture. Rather, he points out his preference for Sennheiser's MD421 microphone, which has a roll-off control for range adjustments that can satisfy most situations where processing would have otherwise been required.

"We don't have any real black boxes hidden away anywhere," he says. "We try to do what we do with good sound engineering techniques. And that produces what we want in terms of audio here."

Nevertheless, Clark states that the Audio Prism is most commonly used by FM broadcasters in conjunction with Orban's Optimod 8100 and, depending on the situation, a quality clipping device. Moore remains firm. "I've used it with and without Optimods, as well as other transmitter devices," he says.

Despite the station's claim of having the world's largest record collection, Moore has seen a rapid increase in the number of CDs played on the air in recent Audio Processing

months. Still, he maintains that the station rarely changes the settings on its processors (aside from an occasional fine tuning) and never adjusts it for different audio sources. When he does tweak the processing, he will spend weeks listening to it on a myriad of sources. The final decision will usually rest on a high-quality receiver/speaker system—the rationale being, "if it sounds good on that, it should sound good on the others." Moore adds: "We try to be as consistent as possible. If you listened to WNEW last year and you listen again a year from now, you will hear a station that sounds very much the same. We don't make willy-nilly changes."

Although he insists that WNEW does not "tailor" its sound to cater to any particular segment of its listening audience. Moore admits that it is a common approach to programming in the New York area. He notes that ten years ago WPLJ (one of WNEW's major competitors) had a "tinny" sound that was designed to provide maximum loudness to listeners with transistor radios. Today, portable and personal stereo systems, car radios, clock radios—as well as hi-fi equipment in the home—are all potential vehicles for special processing treatment.

"You try to be aware of what that audience wants to hear," says Andy Butler, director of engineering for Emmis Broadcasting's New York stations WQHT-FM and WFAN-AM. "It is subjective to a certain extent, but you have to do it. For example, WQHT features an urban dance format aimed primarily at 18 to 24 year olds, male and female-primarily female. Consequently, we don't see our average audience listening on a home stereo system, at least it's not as likely as it would be with a rock audience. They're more likely to be listening on a portable stereo unit, a table radio, or a car radio. So, you have to be aware of how you sound on that type of receiver. It generally calls for a full, fat low end. And, to maintain definition against that fat bottom, it also requires pretty healthy presence equalization."



Terry Grieger, chief of engineering for Emmis Broadcasting, in the "wire room" at New York's WQHT/WFAN. To his left is the station's backup processing chain consisting of (from bottom) a pair of Orban Optimods, two Audio Prisms, an Eventide Digital Delay, and a CRL Spectral Energy Processor system.

Butler notes that since there is not a lot of contemporary dance music available on CD, the station relies solely on carts for its source material. ITC Series 99 cart machines handle the recording chores, while a combination of 99s and Delta decks are used for playback. The station's on-air studio is also equipped with an Auditronics 200 Series console, which is fed into a custom-built processor.

The processor's design allows the station to have all its various functions—compression, limiting, spectral tailoring, and stereo generation—contained within a single box. The approach affords easier control of the various processing parameters, and, according to Butler, actually makes the station sound better. He adds that the decision to originally go with a custom-made processor arose out of the specialized nature of the station's format. "We needed to go with somebody who was willing to

work with the company in developing something that would meet our needs," he says. "We looked at a number of different processors, but we couldn't find anything that was commercially available that could have been altered to do what we wanted it to do for anywhere near a reasonable amount of money or labor."

The company also uses a custom processor on WFAN-AM, the nation's first all-sports talk radio station which made its on-air debut last July 1st. Here again, the decision to use an original processor design was based on the nature of the program material.


"A lot of AM processors have a rough time dealing with all-talk formats," Butler says. "They tend to be designed to concentrate more on music than voice. Besides the fact that the bandwidth is narrower, I personally feel it's a lot more difficult to achieve competitive loudness and density with voice programming-especially over a telephone—than with music. The waveforms are much more complex, insofar as the amount of transients and asymmetry involved. Call-in programs are really tough. Trying to maintain competitive density when you have a narrow band centered at 2200 Hz and significant signal loss is not easy."


Stretching the limits

Needless to say, the AM band has had its share of problems over the last decade—overcrowding, overmodulation, the battle between stereo formats, and an average bandwidth of just over 3 kHz on most receivers, to name a few. Finally, there's some good news: the voluntary NRSC (National Radio Systems Committee) standard approved last January. Sponsored by the NAB and the Electronic Industries Association (EIA) and made up of representatives from the major broadcast groups, receiver manufacturers. and broadcast equipment manufacturers, the NRSC's goal was to find a frequency response standard for transmitting and receiving AM signals that could be agreed upon by both broadcasters

Our World
Of Audio DAs
Is Growing...

Now TWO Stereo Audio DAs Available From Datatek!





D-525 DUAL CHANNEL/STEREO AUDIO DA

- Two isolated channels for use in steres or dual distribution amplif er applications
- Used for one stereo input and 6
 balanced stereo outputs, one monaural
 input with 12 outputs, or 2 monaural
 inputs with 6 balanced outputs each
- 0.05% max, distortion at +27 dBm

D-531 STEREO AUDIO DA WITH REMOTE GAIN

- Local and/or remote control of gain and balance, with accurate tracking over the gain range
- Six balanced stereo outputs with 0.05% max. distortion at +27 dBm
- Two balanced mono sum (L+R) outputs at up to +28BV available simultanecusly with stereo outputs

For a descriptive brochure and further information call or write:



Audio Engineering & Production

Audio Processina

and receiver manufacturers.

The compromise worked out calls for stations to use a modified 75 µs preemphasis curve in conjunction with a 10 kHz filter. So far, the 10 kHz filter has generated more than its share of concern within the industry, with opponents claiming that a 15 kHz filter should have been selected to achieve parity with FM. Those in favor of the NRSC's choice argue that the implementation of a true 15 kHz filter would have involved a most unfeasible requirement—reallocating the entire AM band.

One of the more outspoken critics of the standard is the Mike Dorrough of Dorrough Electronics (and the inventor of the discriminate audio processor), who sees the 75 µs preemphasis as "too demanding a curve that will change the timing of the harmonics" and perceives the 10 kHz filter as being "nonmusical." Nevertheless, the three processor manufacturers who participated in the NRSC—Orban, Texar, and CRL—are confident that the standard is workable.

"We gave a lot of thought to the curve. The NRSC filter is not a trivial engineering problem," says Glen Clark. "If you approach it with conventional methods—that is, pulling out the filter cook-

book and taking it from there—then those accusations are correct. But I know that two of the manufacturers, including Texar, have already solved the problem, and we're quite pleased with the musical sound of it. But it wasn't easy. You have to be prepared to spend two months in the lab and to do some inventive techniques."

All three companies introduced new NRSC-compliant processing gear at this year's NAB convention, as well as economical retrofit kits and upgrades for older processors currently in use. "We've already converted 200 stations over to the standard," notes CRL's sales manager Bob Richards. "And I have another 500 postcards in my drawer from stations that have pledged to covert to the NRSC. We expect it to really turn things around."

Processing progress

Although it is extremely significant, the NRSC standard is not the only new development in processing these days. Orban's marketing and sales manager Howard Mullinack states that his company is currently pursuing two new areas of interest. The first is mic processing, as evidenced by the unveiling of the 787A programmable mic processor at NAB. Slated for shipping

later this fall, the 787A features three-band parametric equalization, a compressor section, and a full-function de-esser to control excessive sibilance. Mullinack points out that whereas most announcers like to have their own mic processing setups, they can't always be trusted to reset the controls. Consequently, the major feature of this new unit is its 32 programmable presets with built-in security codes to prevent tampering.

The company is also looking into various ways of enhancing stereo imaging, which would be aimed primarily at CHR (contemporary hit radio) stations looking for a more impressive sound in the car. Mullinack notes that while progress is being made, there are still multipath problems to overcome, as well as an undesirable sacrifice of the mono (L+R) signal that results from the increasing of the L-R level.

Although "digital" continues to be a potent buzzword in the processing community, all of the major manufacturers predict that the digital processor (i.e., one that performs all of its processing chores in the digital domain) is still several years down the road. The general consensus is that the current cost of the technology is still too high to offer a significant improvement over analog processors.

Consequently, Texar's Clark takes a more cautious outlook on the future, maintaining that "it's going to be a game of inches from here on

"When you think about the theoretical limits and you realize where we are right now, you see that Orban, CRL, and Texar are all playing with the same laws of physics. And, when you realize that we're all working within the same limitations, you then realize that there just isn't that much more that any of them can do as far as the quantum leap is concerned."

Instead, he suggests that "cleanness" is the big news in the major markets. "Make sure you've got a clean exciter. Clean up the studios, get rid of your turntables




Zeeco Corp.'s WQIO-FM, Mount Vernon, OH, became the first American broadcasters to use DAT on the air. The station is using five Sony DTC-1000 ES decks

Switch to the brightest displays for every TV signal!

No matter what TV signal you have to analyze, the new Philips Waveform Monitors and Vectorscopes give you a new standard for bright, crisp displays. And now they can even be combined into one efficient, high performance unit to lead the industry.

- PM 5665 Waveform Monitor and PM 5667/68 Vectorscopes The ultimate in measuring and monitoring. Even VITS appear sharp and easy to see. And the PM 5668 also features Sc-H phase.
- PM 5661 Waveform Monitor/Vector scope. Two instruments combined into one lower-priced unit. Compact size is ideal when space and power are limited, without sacrificing performance.
- PM 5662 Waveform Monitor/Vector scope. Also a combined configuration for greater efficiency, with Sc-H display for even higher performance.

A whole new range of Philips Waveform Monitors & Vectorscopes are now ready to fill all your TV-signal monitoring and measuring needs, no matter where you have to work. With, of course, worldwide Philips service guaranteed for a unit's entire product lifetime.



Test the difference


All over the world, in broadcasting, program production and set manufacturing, Philips Professional Television instruments are used when state-of-the-art technology is needed to ensure the highest test and measuring standards. That's why we say with pride...













Test the difference and you'll also agree that Philips wins on price and performance!

Philips Test & Measuring Instruments,

INC.
85 McKee Drive Mahwah,
New Jersey 07430
(201) 529-3800 TWX 710-988-5348
"For the Philips Sales Office or Representative nearest you call Toll Free 800-631-7172"





Audio Engineering & Production

Audio Processing

and cart machines—go with digital tape or CDs. I think that the processing situation is pretty static and the limiting factors are some place other than with the processors. By that, I mean the exciters in the studio or the source material."

CRL's Bob Richards, meanwhile, looks to the CD to provide the momentum for his company, and notes the recent introduction of two new "digital-friendly" processors specifically tailored to compliment the high dynamic range of the CD. "We feel these products offer the lowest distortion of any product we've ever built," he says. "They've both been designed using the compact disk as source material in our lah"

The line consists of the new Stereo Gain Controller, a dual-band AGC with 9 dB of gain reduction and .15 percent of IM and harmonic distortion, and the SMP-850 limiter, a transfer function limiter that was originally developed for the TV market, featuring three-band limiting for true high frequency reproduction without causing depression of the midrange.

"Traditionally, music that was broadcast over the radio with processing usually sounded better than what the consumers played themselves at home," he says. "But with the compact disk that's changing; CDs sound better than the radio. So, from a processing point of view the question is: how do you broadcast that improved sound without degradation?"

Back in the trenches

Roy Pressman, chief engineer at Miami's WLVE-FM, takes issue with the first part of Richards' observation.

"I don't agree with that simply because of the number of active stages that you have to go through to get to the end user's radio," he says. "I think it's almost an impossibility for it to sound any better than the record. When you play a record, you're going to be dealing with optimal signal-tonoise, minimum distortion, minimal phase shift, and I just don't

think there's any way, at this point, to be competitive and have it sound better than the record. I think some people may have the misconception that just because there's a little AGC on there that it may sound better to them, but to my ears, the record is always what we're trying to get the radio to sound like."

Nevertheless, Pressman is quick to acknowledge the superior audio performance of the CD. The flagship station for Gilmore Broadcasting, WLVE features an adult contemporary format and was the first in its market to play a compact disk over the air; the digital sound source now comprises 80 percent of the station's programming. The station's commitment to quality audio is further evidenced by its choice of hardware, which includes an a digital STL and a state-of-the-art on-air studio highlighted by a Pacific Recorders & Engineering BMX III-22 audio console, three Philips LHH 2000 CD players, six ITC Series 99 cart decks with dbx noise reduction, and JBL 4411 speakers.

For processing the console output, the station relies on custom-built triband AGC and FM limiter components, as well as a commercial stereo generator with some built-in composite clipping (an Orban Optimod 8100A is kept on hand as a backup processor). The on-air studio also includes three ADR mic processors used in conjunction with the station's selection of Neumann U87, U889, and TLM microphones.

Despite the station's array of processing gear, Pressman practices caution in applying it to the signal: "I think the best compromise is to use everything in moderation—a moderate amount of compression and limiting and enough clipping so that you're competitively loud-rather than just going for broke with an awful lot of everything. There's also a detrimental effect when there's too much processing. A CD will usually sound a lot louder than an LP or a cart because all the dynamics and transients are there. It punches through a lot better.

"It all boils down to one thing," he explains. "That is, as long as you're as competitively loud with your competitor, you're fine. If you're the lowest thing on the dial, there's a possibility that your listeners will not hear you. But there has never been a study conducted that I know about that says because a station is louder it gets better ratings. It's kind of a shame, too, because if you ever take a CD and play it directly into the exciter without any processing at all-other than some preemphasis, obviously-and listen to it back on a good stereo, you wouldn't believe how good it sounds. It's simply amazing. Unfortunately, the volume of everything else on the dial just buries it.'

Although the CD seems destined to be a permanent fixture on the broadcast landscape, many programmers are now looking once again to the Far East in anticipation of the arrival of digital audio tape (DAT) recorders, which offer the same high-end specifications as the digital disk packed into a downsized cassette with up to two hour's worth of playback/recording time.

For Zeeco Corporation's WQIO-FM in Mount Vernon, OH, the future has already arrived. When the station commenced broadcasting last June 29, it also became one of the first American broadcasters to use the DAT format on the air. WQIO presently has five Sony DTC-1000ES decks, which, according to chief engineer Rick Cruz, provide the station with 60 percent of its programming (15 percent is reserved for CDs, while the remaining 25 percent is handled by ITC Delta cart machines).

Although Cruz says that he signed a nondisclosure contract and is bound by it not to reveal any of the components in the processing chain, he notes that the station currently uses seven different processors in its system. "I should emphasize that we do not overprocess our signal," he says. "We have such control over our parameters that we can virtually cross our lows, mids, and highs over to any frequency we desire."

He admits, however, that when the station first started using the processing with its DAT and CD sources, they experienced a lot of splash on the high end. This was ultimately eliminated via a crossover/EQ combination used in conjunction with the limiter/compressors. Cruz adds that a "couple of units in the limiter/compressor category" also had to be modified simply because they were acting too much like a machine. "When the music came to a quiet passage you could just hear the compression kick in, even when we had the compression settings turned all the way down," he explains.

The station keeps two DAT machines in its production suite and another two in the on-air studio which are fed into a 12-channel Logitek Perfectionist console; the fifth DTC-1000ES deck is kept as a backup unit in the event that one of the other machines breaks down. WQIO also intends to become the first station in the U.S. to give away a DAT recorder to one of it listeners during the week of September 17th as part of a local promotion campaign with Coca-Cola and McDonald's.

Cruz mentions that the DAT machines have an approximately 5 dB louder output than some of the station's other source machines. However, the difference was sometimes masked by some of the processing circuits designed to enhance stereo reproduction or stereo tracking. "It just sounded like it was being processed too much," he says. "And that's not what we wanted—especially with the DAT technology. We wanted people to notice the difference between a Delta Scotch cart and a digital tape."

Obviously, the importance of high-quality source material and machines cannot be overlooked in any discussion about audio processing. Thus, WLVE's Roy Pressmen offers this bit of advice for stations looking to overhaul their processing gear: "The conclusion that I've drawn over the years is that the most critical thing to a station's success is program and source material. This is where a lot of stations run into problems.

They run out and buy everything they can find, do everything they can to beat the guy down the road. The problem is they may not have a good tape transfer system, they may have lousy turntables and old carts. It comes down to the universal law—garbage in, garbage out. And if they're using this stuff while the competition is using CDs, they still stand to lose because the audio signal going

into those audio processors has got to be perfect.

"It's really easy to go out and buy a new piece of processing gear. But tell someone they have to recart 800 songs and see what kind of reaction you get. You know, you can shine the paint on that car all you want, but if the engine is out of tune, you're not going to beat the other guy."

BM/E

You can stake your reputation on the Power Siftor.

Gerald Dalton did. "We have four Power Siftors on line here at KKDA AM/FM," says Dalton, Director of Engineering for the Dallas radio station. "Since we installed one in our production room two years ago, we've had no more damage from line glitches or surges. But the real life saver has been the one on the studio mains. It's prevented damage at least twice — in a direct lightning hit to electric lines within 900

when a downed utility pole 200 yards from the studio caused arcing between severed lines.....I recommend Power Siftor highly.....
Every radio and television station should have at least one, protecting its microprocessor-based audio and video machines."

We couldn't have said it better. Write or call today for complete details on the Power Siftor — the system solution to dirty power.



Power Systems for Today's Technology



feet of the studio, and

1400 South Sherman 202 • Richardson, Texas 75081 Phone (214) 238-5300 Power Siftor is a registered trademark of Current Technology, Inc.

DOLBY A 30 IPS DOLBY SR DBX TELCOM C4

Considering the alternatives, telcom c4 N/R is the clear choice.

In head-to-head comparisons with our competitors' most recent products and technologies, telcom c4 Noise Reduction has been acclaimed as the most naturalsounding noise reduction system available. What do we mean by natural sounding? We mean pure, clean sound. No dynamic faults or distortion. No pumping, breathing, overshoots, or pre- or post-echo. Telcom c4 gets you as close to the absence of noise—pure sound—as you can get. Telcom c4 offers up to 118 oB dynamic range—the widest dynamic range of any noise reduction system, exceeding even the limits of digital recording systems. Our system also eliminates the need for level alignment, improves crosstalk attenuation, and increases 16-bit digital recorders to 20-bit performance. But to fully appreciate the difference telcom c4 makes, you've got to hear it. So call ANT Telecommunications and make arrangements for a demonstration. Or contact our dealer, RAM Broadcast Systems, 346 West Colfax Street, Palatine, IL 60067, (312) 358-3330. Make sure



you call *before* you buy another system.

Telecommunications 205 Perry Parkway Gaithersburg, MD 20874 (301) 670-9777

Microphone Techniques for MTS

In the last few years, television audio production capabilities have improved due to the demands of Multichannel Television Sound.

In keeping with this development,
microphone techniques are evolving as standards are being set.

By Robin Lanier

he human ear is a very sensitive, but quite subjective, instrument. Since the way

we hear recorded material is based, to a great degree, on the placement of microphones in recording an event, the

resultant stereo sound is analyzed on a subjective basis. Such built-in subjectivity, of course, leads the audio production people to approach microphone use in a variety of ways. In turn, this condition causes stereo audio production to be in a seemingly perpetual state of transition. There is, therefore, no right way, and broadcasters are adopting a wide range of techniques, from standard procedures to experimental tactics.

Recently, however, there has been a consolidation of sorts around the M-S (mid-side) technique due to its many advantages for stereo broadcasting. Once thought of as a special process for music recording, M-S has found new territory and is beginning to take hold in the production of sports telecasts. HBO's football pickup strategy, for example, incorporates the M-S application.

The M-S advantages for picking up sound at such venues becomes

evident given the basics of the method. The system calls for a coincident technique with one microphone, which can be an omnidirectional, cardioid, or super-cardioid, pointed straight ahead. This constitutes the "M" mike. A second mike, the "S", is a figure-eight deployed at right angles to the M. The two are mounted very close together on the same vertical axis.

The outputs of the two microphones are then sent through a Neumann's small shotgun M-S microphone is shown here with its ENG/EFP handheld flexible mounting. The mounting can be put on a stand or boom.

plus/minus matrix to produce a combined output, similar to that derived

MTS Miking

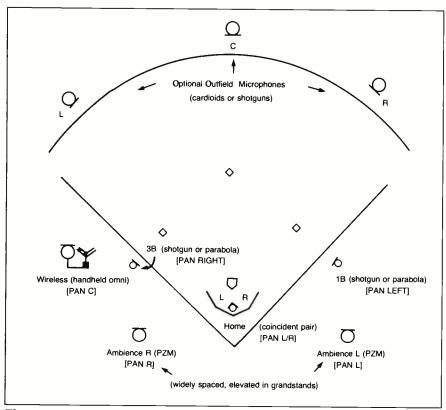


Figure 1: A proposed stereo baseball microphone layout.

from an X-Y microphone combination. Sounds originating on the left are localized to the left side, and right-side originating sounds are localized to the right. The M+S in the matrix comprises the left side, while the M-S makes up the right.

An additional feature of the M-S technique allows some fine control of the sound image. By adjusting the ratio between the amplitude of the two outputs, the stereo reception angle and the width of the stereo image can be manipulated over a wide range, from narrow to broad. Also, the direct-reverb ratio can be adjusted to suit a range of program demands.

With the use of coincident mikes, localization of the image in stereo depends on intensity differences alone, since phase differences between the two channels are extremely small. The result is very stable stereo source locations (left, center, and right). The treatment of ambient sound is thus quite realistic. Ambience from all directions is in phase in the two channels, but its directions are

correctly reproduced, providing an even spread from left to right, producing a sound free of false coloration.

M-S applications

Of primary concern in sports pickups, like baseball or HBO's football telecasts, is the ability of M-S to put both the announcer and the events in front of the camera, squarely in the center of the sound image. Of course, this positioning has been found to be critical both to stereo television and to film in order to avoid disturbing "dislocation" effects on the listener. With the main elements correctly in the center, left or right of the sound image, the events obtain a strong feeling of reality. (See Figure 1 for proposed baseball microphone placement).

Such an effect is enhanced by the ambient crowd noises that seem to surround the listener as if he were in the stands. It is this combination of effects that has long made stereo sound in sports television popular in Japan, and it is now beginning to do the same here.

There has been concern expressed about stereo television for those viewers who are still restricted to receiving mono sound. Here again, the M-S technique scores. MTS, of course, gets its mono by adding left and right channels together. If the pickup method employs M-S miking, that means M+S is added to M-S, and the S, or side, mike output simply cancels out. The straight pickup from the M mike is the perfect mono.

In addition, with this M-S mono configuration, the ratio of reverb to direct sound is reduced (reverb is largely in the S channel). This is fortunate since listeners are often disturbed by high reverb in mono sound since it confuses their perception of the material. While, on the other hand, reverb in stereo is acceptable, often desirable, because the hearing system gets double cues and can zero in on the program material.

The effectiveness of M-S seems evident from the information presented. The industry, as noted earlier, is still in a transition stage, however, since there are many engineers who were "raised" on multiple microphone techniques for picking up large crowds. Many of them continue to use that method of feeding stereo television. Even with their high skill level, it takes careful readjustment, mike shifting, and amplitude balancing to get a good sound. This is further complicated by the necessity for getting a good mono sound, requiring further adjustment. So the ease of use would seem to be an advantage.

Complaints persist, however, regarding the M-S technique. The subjectivity alluded to earlier plays a part in perceptions of M-S not yielding a strong stereo. It's possible that those who are used to multiple microphone stereo, with its large phase differences.

About the Author:

Robin Lanier, formerly BM/E's senior editor, is now an independent writer and consultant living in New York City.

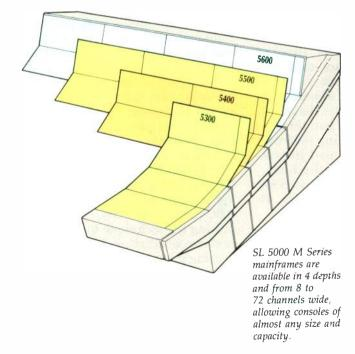
The SL 5000 M Series

The World's Most Advanced Stereo Broadcast Consoles

he SL 5000 M Series is designed to meet the demands of today's broadcasters – offering a new level of operational and creative flexibility in a practical format.

Built from a wide range of audio and control cassettes housed in a variety of mainframe sizes, the SL 5000 M Series offers all the advantages of customised functions and layouts, even for the smallest consoles. Larger organisations will also benefit from common operating procedures, parts stock and maintenance routines.

The SL 5000 M Series is designed for a wide diversity of applications – live radio, continuity, outside broadcasts, film and video post. It will satisfy your requirements for many years to come.





HTV - Bristol △

Film Australia – New South Wales ▽



Whether you are looking for an eight input on-air console, or a 72 input multitrack desk, call us now and join the growing number of broadcasters equipped for the 1990s.

Solid State Logic Oxford • Paris • New York • Los Angeles

Begbroke, Oxford, England OX5 1RU • (08675) 4353 1 rue Michael Faraday, 78180 Montignv le Bretonneux, France • (1) 34 60 46 66 101 Park Avenue, Suite 2506 • New York, NY 10178 • (212) 315–1111 6255 Sunset Boulevard • Los Angeles, California 90028 • (213) 463–4444 MTS Miking

are conditioned to the inherent wide, reverberant kind of stereo produced by multiple miking. There is less stability of localization in this method than occurs with coincident miking (localization tends to be especially poor in the center).

Advanced hybrid methods

In popular music, multiple mikes will probably always be used since the objective is not to get the most natural sound, but to achieve an unnatural emphasis on part of the sound. The method is also very attractive when large musical ensembles—opera, symphony, chorus-must be picked up. It is tempting to be able to stick a mike in front of some element that is weak.

It is possible, however, to combine M-S with multiple mikes in an advanced stereo pickup technique. This hybrid method was used by CBS during its coverage of the last Super Bowl game. The manner of deployment included a number of M-S assemblies at different locations to assure pickup

The RSM 190

of scattered events throughout the stadium. An elaborate mixing system allowed the emphasis to shift as needed.

Further combining the attributes of each system, CBS added a third, separate channel by combining the two accounts of the ambience. The three channels were then encoded into Dolby stereo. which allowed them to be broadcast over two MTS channels. Viewers with Dolby decoders could create a third playback channel with additional speakers at the rear for a "surround sound" effect. The third channel had no affect on receivers without the decoder; mono and stereo were handled as in normal MTS, but listeners with decoders could get an even stronger sense of being in the stadium.

In keeping with the evolving nature of stereo television, then, M-S demonstrates the potential for a variety of future developments. This is due, in part, to its great flexibility in standard procedure as in its use for movie sound and videotaped programs.

For example, Jerry Bruck, president of Posthorn Recording in New York, and an independent recording engineer, was consultant for sound recording in the motion picture Fame. The movie depended heavily on excellent projection of music, an element of the picture that later received critical acclaim. Bruck used M-S the system's flexibility: the M and S signals were not put through but the matrix was used in postproduction to produce the final.

alog and many single events must be strongly centered in film, and Bruck could do this instantly, as required, by closing the stereo angle to a tight focus. On the other hand, when a large musical group performed, or there was a crowd scene, the stereo perspective could be opened wide. The stunning result was that the picture gained tremendous power in presentation. Bruck has used M-S for sound recording in many other assignments, including a video produced for release to television of Vladimir Horowitz.

The music connection

Another New York independent, Bob Katz, has used M-S as the preferred pickup technique on many assignments, one of which was for a recent video special. The piece was a history of jazz called Trumpeting with the trumpeter Wynton Marsalis as star and host. The program included both recorded and live segments, incorporating a number of mono sources of historical jazz.

By recording the M and S signals separately and setting the stereo perspective in post-production, Katz was able to match the spread to the highly variable conditions encountered with the different source material. He could get excellent stereo with just the right spread in live segments, but was able to reduce the spread to match the ambience and general effect of each of the recorded mono portions. The sources, of course, varied to a great extent in their quality, and the use of M-S allowed Katz to produce a more unified type of sound.

Independent engineers and CBS are not the only ones exploiting the possibilities of M-S. Both ABC and, especially, NBC are putting the technique to some use in stereo telecasting. PBS, as well, is using it extensively to feed television affiliates via the organization's satellite network. If current trends continue, it seems fairly sure that M-S will be the predominant mike technique for stereo broadcasting of live material in the future. As the technique finds its way into more recording situa-



tions, it will reach broadcasters second hand as finished program material.

Some additional attractions of M-S should be noted. A critical advantage is that, unlike X-Y stereo miking systems, the main sound does not come in off-axis to the microphones. Since microphones tend to add false color to off-axis sound, a system that greatly reduces off-axis pickup has an advantage in fidelity.

An important characteristic of the stereo effect in M-S is that it does not diminish when the sound sources are far away from the mike. In phase-difference oriented separate miking, events very close to the mike tend to have exaggerated separation, while those far off tend to lose any sense of separation.

Further, there is a great physical advantage in the fact that a single mike assembly, which can be mounted on a single stand or boom, is a complete stereo mike system. One assembly is a lot easier to handle than two, not only to carry to the appropriate spot, but also to set up for the right sound balance. One disadvantage to be noted in the M-S system is the presence of an additional unit, the matrix. Yet, the matrix can be left behind and employed during post-production.

The equipment connection

Those interested in stereo production and the M-S technique quite naturally wonder what equipment is available. Any two high-grade mikes, one of which is a figure-eight, can be assembled into an M-S pair. They must be



This matrix for M-S, made by Audio Engineering Associates, can be used to feed the M and S signals directly to tape. It can also produce the left and right active channels.

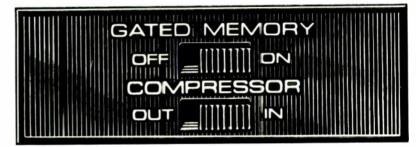
quite close together, so small size is an advantage. There are, in addition, a number of manufacturers making complete pairs, with mountings especially designed to hold the two mikes extremely close and lined up vertically. It is probably better in most cases to buy an assembled pair than to use a homemade mounting, which would require expert work on a machine tool to obtain the mount-

ing required.

Prepared microphone pairs are offered by, among others, AKG, Schoeps, Neumann, Sanken, and, most recently, by Fostex. It seems likely that as the popularity of MS spreads there will be more ready pairs on the market. Still, those now available are of a very high quality, reflected, of course, in their prices.

Acquiring the microphone

Eliminate gain riding problems with the flick of a switch.



The new FP51 gated compressor/mixer rides gain automatically. Once you set the compression level, the FP51 adjusts automatically to changing signal levels in critical remote-to-studio feeds to maximize signal output. As a result, your broadcast is quieter, smoother, better balanced and more natural sounding.

Eliminates background noise problems and "pumping." A gated memory "remembers" the compression level during pauses. This eliminates disruptive background noise build-up and the annoying "pumping" effect common to many compressors.

In addition to better sound, the FP51's automatic operation eliminates the need for constant readjustment by the audio engineer thereby freeing him to attend to other problems.

Loaded with features you've come to expect from Shure. The FP51 features switchable mic/line inputs and outputs, headphone jacks, tone oscillator, headphone cuing and low noise, distortion and RF susceptibility. It supplies phantom power and is AC or battery operable. And it's built with Shure's legendary emphasis on ruggedness and reliability. Shure Brothers Inc., 222 Hartrey Avenue, Evanston, IL 60202-3696. (312) 866-2553. Call for G.S.A. pricing.



SHURE®
Breaking Sound Barrier; for over 60 years

Audio Engineering & Production

MTS Miking

pairs, then, is straightforward. The matrix, on the other hand, may prove more difficult to come by. There is a matrix with an excellent reputation, the MS-38. made by Audio Engineering Associates of Pasadena, CA. Wesley Dooley, a principal of that company, and his associate Ronald Streicher have been important ambassadors for the M-S technique. Their 1982 paper on the topic for the Audio Engineering Society (AES) was an intensive treatise and has become the standard background source.

Another AES paper ("Stereo Microphone Techniques for Broadcast"—AES pre-print #2146), this one prepared by Skip Pizzi of National Public Radio, describes M-S applications in considerable detail and includes the schematic of a "homemade" matrix (see Figure 2). His main conclusion: M-S is the best technique available, with the enhancement of additional M-S mikes when necessary to fill holes

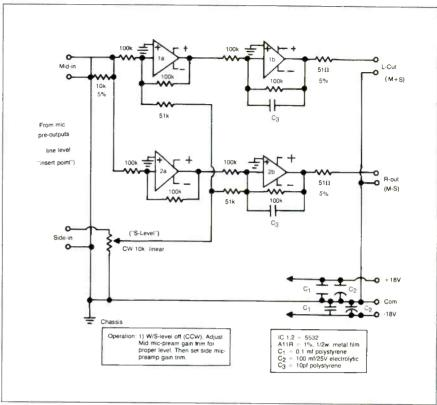


Figure 2: Active, line-level M-S matrix (unbalanced)

For literature and

name of A-T Sound Specialist

CALL 1-800-992-ATUS (2887)

AT LAST! STEREO FIELD MIXING COMES OF AGE!

Until you try the new AT4462, you'll never fully realize what other mixers put you through, just to get a stereo signal on tape, on film, or on the air. Because simply adding pan pots or another output to a mono mixer is not enough for today's stereo.

Field Tested and Refined

We went to network and independent broadcast engineers, and leading film and A/V audio people to learn your problems and needs first-hand. And we returned again and again to test our solutions. These tough critics agree that the new AT4462 sets up far faster, provides better signal control, and

results in better audio...even in the hands of inexperienced personnel.

NEW AT4462 STEREO FIELD MIXER WITH EXCLUSIVE MODU-COMM™

Introducing Modu-Comm™

The AT4462 is designed for the real world. For instance, let's assume you're doing a simple sports remote. You set up microphones for the sportscaster and the color announcer, plus a stereo mike for the ambient crowd noise.

Normally you would also have to run a

or strengthen the ambience, for broadcasting or recording large

musical groups.

Exploiting the flexibility of M-S with a new system, the RSM 190. is Neumann (distributed by Gotham Audio in New York). Describing the new mike pair: the M is a short, shotgun design, and the S mike is a figure-eight as reguired. Neumann is targeting its device at the studio and location applications in which M-S has proved itself as well as, surprisingly, the ENG/EFP markets. The system includes a portable matrix, so that the stereo perspective and the direct-reverb ratio can be set over a wide range on the job. For a location shot that has high noise or excessive ambience, the S mike output relative to the M mike can be sharply reduced, with the shotgun providing a long reach. When a wide stereo image is wanted, that is, of course, instantly available. The system switching allows the M and S outputs to be recorded without going through the matrix so that perspective can be adjusted in postproduction, if desired.

The system takes advantage of the compactness and adjustability of M-S to provide an easily obtained field stereo under extreme conditions. Engineers who have made preliminary use of the RSM 190 at airports, in street scenes, inside a large market, and in other typical difficult locations have given it positive reviews.

Audio Engineering Associates also makes a unit, the MS-380, that combines the matrix with two high-quality mike preamps as well as very flexible switching and connection systems. The total effect is to make M-S useable, not only in broadcasting, but in recording, motion picture sound, and sound reinforcement.

Another complete M-S system recently on the market is from the Fostex Corp., and is interesting for its own reasons. It is considerably less expensive than most of the other systems mentioned, in line with the well-known effort of Fostex to widen the market for broadcast equipment. The microphones use the ribbon magnetic system that Fostex has been marketing in its separate microphone units. The diaphragms are thin plastic with a kind of printed circuit "coil" on each. This provides many of the excellent qualities of the ribbon mike, while providing much higher inductance and output in the "coil."

In the Fostex system, the M mike is a cardioid, and the S a figure-eight. A matrix is part of the system. The appearance of this system can be regarded as evidence that M-S microphone techniques are here to stay. Professionals in broadcast and recording, as well as the small studios have found its flexibility and accuracy to be the solution to the missing link in the evolution of BM/E stereo sound.

wired or wireless feed to the sportscaster for his cue phone

But with the AT4462 and Modu-Comm, cue is fed through the announcer's mike cable already in place. Add a small accessory decoder to the end and plug both the cue phone and the microphone into the same cable. Cue can be program, an outside line, or "talk over" from the mixer. No extra wires, no crosstalk, and no change in audio quality! Nothing could be simpler or more efficient.

Now, No-Fuss Stereo

Actual stereo mixing is equally straightforward. The sportscaster and the color announcer in our example appear on separate pannable inputs so they can be centered as desired in the sound field. The stereo crowd pickup goes to a stereo input, with clutch-ganged controls for one-hand level control. And there's a second stereo input for another mike or line level source

(a second field mike perhaps, or for pre-show interviews on tape).

True Stereo Limiting Plus LEV-ALERT

Adjustable limiters can operate in tandem, or individually as you prefer. And our Lev-Alert system can give you peak level audible tone warnings in your headphones when you can't watch the VU meters. Trust Lev-Alert to keep your standards high ... even when it isn't easy!

Take A Close Look

When you examine the new AT4462



you'll see a host of other features to help you do your job: Cue on every channel...Separate headphone amplifier...Phantom power for all types of mikes...Three-frequency tone oscillators...Slate mike...Supplied carrying strap and protective case...Powered either by internal 9-volt batteries or any external 12-18 VDC supply, any polarity.

A New Era in Stereo Begins

We've made the new AT4462 a working tool that helps you and your staff take full advantage of the production values stereo has to offer. And a hands-on test will quickly prove it. To learn how the AT4462 can help you create better audio every day, call or write us now.

1221 Commerce Drive, Stow, OH 44224 • (216) 686-2600



All Inputs and Outputs Transformer-Coupled for All Inputs



9V Internal Batteries (3)



MODU-COMM"
xternal Mic/Line Headphone MOI Outputs (2) Exter



PSYCHO-ACOUSTICS:

The Science of Sound Perception

Part IV

Combination Tones and Harmony

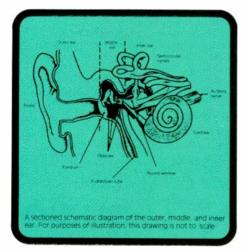
Paul B. Christensen, Chief Engineer WIVY-FM, Jacksonville, FL

n wrapping up this series, we will focus our discussion on the various effects that can occur when two or more tones reach each other simultaneously. We will discuss: two tones with the same frequency, and then proceed to two pure tones of different frequency, and, finally, complex tones and chords.

Linear combination

A linear system is one in which doubling the driving force doubles the response. If two driving forces are applied to a linear system simultaneously the response will be the sum of the responses to the driving forces individually (i.e., the response of the system to one driving force is not affected by the presence of the second one).

The terms linear or linearity are often applied to audio and radio frequency amplifier systems. A loudspeaker with a linear response, for example, will repro-



duce the sound of a flute and at the same time, and quite independently, will reproduce a piano sound when presented with driving forces characteristic of each instrument. If the loudspeaker were not completely linear in its response, one signal would influence the other. This effect is known as intermodulation distortion. In order for a loudspeaker to radiate a pure tone, its cone moves in and out with a motion that is essentially *simple harmonic motion*. How does a loudspeaker cone move when two tones are radiated? If its response is linear, its motion at any time will be the linear addition of two simple harmonic motions.

Pure tones with slightly different frequencies: beats

A pure tone is a sound wave with one frequency. The superposition (combination) of two pure tones proceeds in the same way as the superposition of two simple harmonic motions. If the tones have the same frequency, the resultant amplitude will be somewhere between x+y and x-y (or y-x, if y is greater than x), depending on their phase difference. We usually refer to a pure tone as a *sine wave*.

If two pure tones have slightly

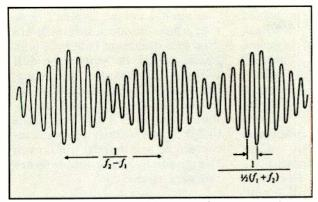


Figure 1: Waveform with beats due to pure tones with frequences f_1 and $f_2 = f_1 + df$.

"Fused tone" f_1 (Variable) f_2 (Variable) f_3 (Variable)

"Smooth"

Beats f_4 (Fixed)

"Smooth" f_4 (Fixed)

Figure 2: Representation of frequencies heard when pure tones of frequencies f_1 and f_2 are combined.

different frequencies, f_1 , and f_1+df , the phase difference 0_y-0_x changes continuously with time, and so the amplitude of the combined tones change also. The amplitude of the resultant varies between x+y and x-y at a frequency, df. These slow periodic variations in amplitude at frequency df are termed beats. If the amplitudes x and y are equal, the resultant amplitude varies between 2x and zero.

In the case of two pure tones of slightly different frequency, linear superposition detected by our ears leads to a sensation of audible beats at the *difference frequency*, df. These beats are heard as a pulsation in the loudness of a tone at the average frequency $f = \frac{1}{2}(f_1 + f_2)$. An example of beats is shown in Figure 1.

As long as the frequency difference, df, is less than approximately 10 Hz, the beats are easily heard. When df exceeds about 16 Hz, the beat disappears and takes on a roughness. As df increases still further, a point is reached at which the "fused" tone at the average frequency gives way to two tones, still with roughness. The respective resonance regions along the basilar membrane are now separated sufficiently to give two distinct pitch signals, but the excitation corresponding to the two pitches still overlaps to give an effect of roughness. When df exceeds the width of the critical band (see "Psychoacoustics—Part III: Loudness, Sound Pressure, and Power," BM/E, April 1987, p.49), the roughness disappears and the two tones begin to blend (see Figure 2).

The limit of pitch discrimination or "fusion frequency," the point at which the single fused tone changes to two tones, varies with the center frequency in a manner somewhat like the critical band. It varies from about a semitone at 400 Hz to more than a whole tone (below 250 Hz and above 3500 Hz), but is always less than the critical bandwidth. At the same time, it is five to 30

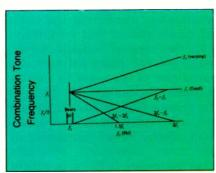


Figure 3: Most influential combination tones for a two-tone presentation consisting of one fixed frequency f_1 and one of variable frequency f_2 .

times greater than the justnoticable difference (jnd) for frequency.

Beats can also be heard when tones of slightly different frequencies are presented separately to our two ears; these are termed binaural beats. These are quite difficult to detect and are best heard with f₁ around 400 Hz and df in the range of 7 to 18 Hz. When df is less than 5 Hz, the beat changes to a rotating tone, a tone

that seems to move around the inside of the head.

Combination tones

When two tones are sounded together, a third lower tone is frequently heard. This undertone is usually called a difference tone or Tartini tone, named after the Italian violinist Tartini who discovered it around 1715. If the two tones have frequencies f_1 and f_2 , the difference tone, which is the most common example of a combination tone, occurs at a frequency f_1 - f_2 or f_2 - f_1 .

Other combination tones that can be heard have frequencies given by $2f_1$ - f_2 and $3f_1$ - $2f_2$. The $2f_1$ - f_2 tone, called the cubic difference tone, may be detected at stimulus levels as low as 15 dB, but is heard only in a limited frequency range below f_1 . Another member of this class of combination tone that can be detected, although with some difficulty, is $4f_1$ - $3f_2$. It is interesting to note that these combinations are the same frequency groups that manifest as intermodulation distortion.

Various combination tones are shown in Figure 3. This graph is somewhat an extension of Figure 2, for which the covered difference $df = f_2 - f_1$ was small.

Modulation of one tone by another

Closely related to combination tones is amplitude modulation, a term most of us are familiar with. To briefly review, when vibrations occur at two different frequencies in a nonlinear system,

Audio Engineering & Production

Psychoacoustics

various sidebands are generated having frequencies equal to the various difference tones and summation tones as well. If one of the frequencies is considerably less than the other, as in the case of AM broadcast transmission, we describe the process as "modulation of the higher frequency by the lower one" (see Figure 4). Obviously, the principal sidebands occur at $f_2 + f_1$ and $f_2 - f_1$, with much smaller sidebands at f₂-2f₁, etc. In the case of pure tones, they are not usually heard as separate tones but as components of a complex tone.

Consonance and dissonance

The ancient Greek mathemetician Pythagorus is considered the discoverer of the fact that the tones produced by a string vibrating in two parts with simple length ratios sound harmonious. These ratios are commonly known as the "perfect" intervals of music, which are considered to have the greatest consonance. In 1638, Galileo reported: "agreeable consonances are pairs of tones which strike the ear with a certain regularity; this regularity consists in the fact that the pulses delivered by two tones in the same time, shall be commensurable in number, so as not to keep the eardrum in perpetual torment, bending in two different directions in order to yield to the ever-discordant impulses." The most consonant music intervals are largely considered to be the following:

- 2:1 Octave (C/C)
- 3:2 Perfect Fifth (G/C)
- 4:3 Perfect Fourth (F/C)
- 5:3 Major Sixth (A/C)
- 5:4 Major Third (E/C)
- 8:5 Minor Sixth (A'/C)
- 6:5 Minor Third (E'/C)

In 1877, Helmholtz explained consonance by referring to Ohm's acoustical law (see "Psychoacoustics—Part III: Pitch and Timbre." BM/E, July 1987, p.29), which stated that the ear performs a Fourier analysis of sound, dividing a complex sound into various partials. Helmholtz concluded that dissonance occurs when partials of two tones produce 30 to 40 beats per second. The more partials of one tone coincide with partials of another tone, the less chance of beats will occur in this range that produce roughness. This explains why simple ratios define the most consonant intervals.

Recent studies have revealed that in the case of two pure tones, the frequency differences, which determine consonance and dissonance vary with frequency:

1. If the frequency difference between two pure tones is greater than the critical band, they sound consonant. If it is less than the critical band, they sound dissonant.

2. The frequency difference that gives maximum dissonance is approximately one-fourth the critical bandwidth at that frequency.

In the case of musical tones, roughness can occur between the harmonics of the tones as well as between fundamentals. This is the reason why certain intervals are inherently more consonant than others. Fewer harmonics of the more consonant intervals have frequency differences within the roughness range.

Figure 5 shows the expected dissonance between two tones, each having six harmonics, making the assumption that dissonance between various harmonics are additive.

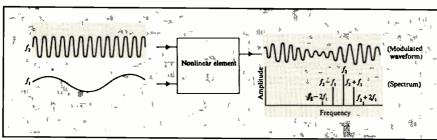


Figure 4: Amplitude modulation of one vibration by another in a nonlinear element.

It should not be implied, however, that consonant intervals are good and dissonant intervals bad. Music would be extremely dull without dissonance; musicians can make a concise distinction between pleasantness and consonance. Sixths (5:3,8:5) and thirds (5:4,6:5), are usually pleasant intervals as are fourths (5:4), even though some of these intervals are not very consonant.

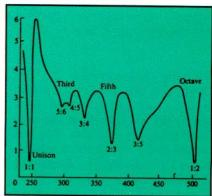


Figure 5: Dissonance expected from tone A with f=250 HZ and tone B with varying frequency.

The effect of phase on timbre

Even though Helmholtz felt the influence of phase between harmonics to be very small, he did realize exceptions in the case of "musical" sounds. Experiments by R. Konig using siren discs, indicated that timbre has some dependence on phase. Using an electronic function generator, J. Licklider noted that changing the phase of a high-frequency component has more effect on timbre than changing the phase of a low-frequency component.

In 1970, R. Plomp summarized the most important results of his experiments conducted with H. Steeken on phase and timbre:

- 1. The maximum effect of phase on timbre is the difference between a complex tone in which the harmonics are in phase and one in which alternate harmonics differ in phase by 90 degrees.
- 2. The effect of lowering each successive harmonic by 2 dB is greater than the maximum phase effect described above.
- 3. The effect of phase on timbre appears to be independent of the sound pressure level and

AGFA ORIVINATION OF THE PROPERTY OF THE PROPER

Agfa is proud to announce the launching of the AGFA FORUM AWARD that is to be given to those individuals whose work has distinguished them in the audio and video industry. The award was conceived at the first meeting of the international AGFA FORUM in Cologne, West Germany, last year. The historic meeting heralded AGFA's bold move toward fostering international dialogue in the audio/video sphere. The AGFA FORUM AWARD is the first step in what will be a continuing series of honorariums, conferences and exchanges of professional interest. It is AGFA's philosophy that people working together in a spirit of cooperation, have made our industry and the advances of modern technology possible. And for this reason, the AGFA FORUM agenda includes the \$ 15,000 FORUM AWARD, to be presented this year for outstanding work in the audio sector, at AGFA international headquarters in West Germany. All nominations must be received no later than October 9, 1987. For nomination forms and more information, contact Agfa-Gevaert Inc. · National Secretariat AGFA FORUM, 100 Challenger Road, Ridgefield Park, N.J. 07660 or Agfa-Gevaert AG International Secretariat AGFA FORUM · Kistlerhofstr. 75 · D-8000 Munich 70 **AGFA** West Germany. AUDIO VIDEO PROFESSIONAL

Psychoacoustics

spectrum.

Figure 6 shows how changes in the relative phases of the components can change a waveform. The components in this case, are harmonics 5 to 10 of a 200 Hz fundamental, and pronounced peaks result when they are all in phase. These peaks contribute a sense of harshness to the sound.

The mechanism for phase perception is not clearly understood at this time. J. Goldstein constructed a theory that explains certain experiments on phase perception on the basis of the ear's limited frequency resolution. When two or more spectral components lie within a critical band, the ear is not able to resolve them.

so it finds clues from the time envelope.

Whereas the effect of phase on timbre is small for steady tones. the ear is very sensitive to changes in phase, especially if it takes place at a regular rate. This phenomenon is known as secondorder beats.

Beats of mistuned consonances

Many researchers, including Helmholtz and Plomp have discussed the pheomenon of secondorder beats. They are described as variations in timbre, changes in loudness of one or both constituent tones, and they are quite prominent even at low sound levels. Second-order beats between mistuned consonances can be heard up to about 1500 Hz, depending on the sound level.

In the case of a mistuned octave, envelope changes as large as 13 percent occur that correspond to variations in sound level of approximately 1.5 dB, too small to account for the prominent beats that are heard. Presumably, the beats of mistuned consonances are related to periodic vibrations of the waveform. With the philosophy of modern auditory theory, it would appear that the beats are due to the periodicity of nerve impulses. Nerve impulses are generated when the displacement of the basilar membrane passes a certain critical value, and therefore, slow variations in the time pattern of the impulses.

Beats of mistuned consonances have been used by piano tuners to tune fifths and fourths on the piano.

When the two interacting tones include harmonics, ordinary firstorder beats can occur between various harmonics.

Autocorrelation and cross-correlation

The foundation of the physical and psychological interpretations of sound rests in the nervous system. The basic building block of the nervous system is the *neuron* or nerve cell, which transmits and processes neural impulses. The neuron has receptors called dendrites, which receive information and axons, which transmit information to other neurons. The "schematic" among our more than six billion neurons, which determines which neurons receive pulses from which others, is the key to human intelligence. Even though much of this scheme is fixed in the cerebral cortex, the interconnecting of neurons is the result of repeated stimulation patterns, which leads to learning.

It is possible to attach small electrodes to nerve fibers and observe the rate of neural impulses. Some neurons generate pulses spontaneously at a certain rate that can be either increased or decreased in accordance with the

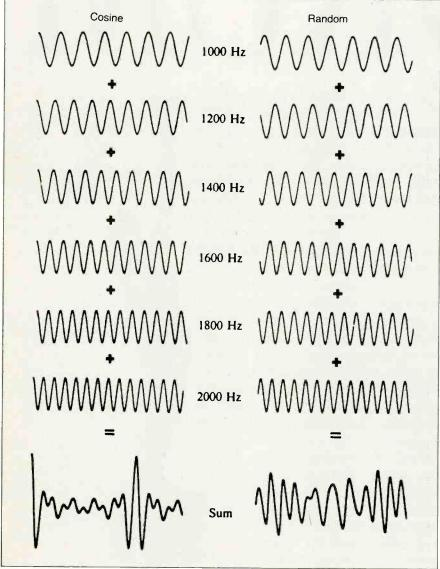


Figure 6: Changes in relative phases of components can change the waveform itself.

Bibliography

Bever, T.G., and R.J. Chiarello (1974). "Cerebral Dominance in Muscians and Non-Musicians," *Science* 185: 536.

Clack, T.D. (1977). "Growth of the Second and Third Aural Harmonics of 500 Hz," *Journal of the Acoustical Society of America* 62:1060

Galileo Galilei (1638). *Dialogues Concerning Two New Sciences*, Trans., H. Crew and A. de Salvio. New York: McGraw-Hill.

Goldstein, J.L. (1967). "Auditory Nonlinearity," Journal of the Acoustical Society of America 41:676.

Helmholtz, H. Von (1877). On the Sensation of Tone as a Physiological Basis for the Theory of *Music*, 4th ed. Trans., A.J. Ellis New York: Dover, 1954.

Licklider, J.C. (1959). "Three Auditory Theories," in Psychology: A Study in Science, Vol. 1. Ed., S. Koch. New York: McGraw-Hill.

Plomp, R. (1967). "Beats of Mistuned Consonances," *Journal of the Acoustical Society* 42:460

Olson, H. (1969). "Home Entertainment: Audio 1988," *Journal of the Audio Engineering Society* 17:390

Terhardt, Je. (1974)."Pitch Consonance and Harmony," Journal of the Acoustical Society of America 55:1061

pulses received from other neurons.

A given auditory nerve fiber carries two types of data:

1. The fact that the nerve is firing at all indicates that the basilar membrane has been excited at a particular place (place theory).

2. The time distribution of impulses carries data on the repetition rate (periodicity theory), and possibly on the vibration pattern itself; this is true only for lower frequencies.

Two important nervous system processing functions are autocorrelation and cross-correlation. Autocorrelation is the comparison of a pulse train with previous pulse trains in order to pick out repetitive features. Cross-correlation is described as a comparison between signals on two different nerve fibers. This could account for the localization of sound at low frequencies by measuring the time delay between signals from our two ears.

Cerebral dominance

Information from our left ear passes to the right side of the brain and information from the right ear to the left side. This is consistent with the bilateral symmetry exhibited in nearly all our sensory and motor functions. Of course, there are pathways from the left ear to left cortex and very strong ties between the right and left cortexes, so that both sides of

the brain receive processed information from both ears.

Clinical evidence has shown that the dominant hemisphere for the brain (left cortex) for 98 percent of the population is specialized for speech processing and the minor hemisphere for nonlinguistic functions.

Recognition of melodies requires the use of both hemispheres. It has been discovered that musically experienced listeners recognize melodies better in their right ear than the left, while the reverse is true for non-musicians. Patients with severe traumatic speech impediments are sometimes able to sing a song that had been learned before the trauma occurred, even though they could not speak the same words.

Trust your ears

"Nature," said the ancient Greek philosopher Zeno, "has given man one tongue, but two ears, that we might hear twice as much as we speak." Most of us take for granted the unique auditory abilities that we possess and many of us could benefit from this advice.

The final judgement as to whether or not sound reproduction is high-fidelity must be conducted by the trained ear itself. We say "trained" ear because we intend to judge sound by what we are accustomed to hearing. A lis-

tener who regularly hears good music in a concert hall will detect shortcomings in a sound reproducing system that elude a person who listens mostly to reproduced sound. Most of us in the broadcast industry have so tuned our ears to omnipresent stereophonic sound in small studios, that live performances sound strange to us.

In 1969, H. Olson emphasized the physiological and psychological aspects of sound reproduction, which he divided in two parts: the sensorial process the synthetic emotional process. Both are subject to musical training, especially the emotional process. The emotional process depends on current tastes in music.

Efforts to reproduce the spacial character of the sound and to provide ambience in the listening area have led to stereophonic, quadraphonic, and other multichannel techniques for sound reproduction. Obstacles have prevented quadraphonic sound from becoming a factor in the high fidelity industry, but indicators still reflect increasing interest in multichannel sound.

BM/E

Editor's note: This concludes our series on psychoacoustics. We hope it has been informative as we strive to provide information on all aspects of the broadcaster's experience. Please let us hear from you on this and other (future) series.

INTRODUCING FOTOUX PRO

The perfect film video processor for video and broadcast production, law enforcement and security work, fire departments, laboratories, medical, publishing, newspapers, advertising and public relations, education, sales training, real estate, used car and boat sales, etc.

Flexible—Handles negative (generates positive image) and positive film, color and

black-and-white.

Quick and easy—To set up and view the image all you need is a monitor or TV set. Just hook up Fotovix and you're ready to go.

Manipulate the image—Zoom in up to 6X and use the Fotovix Editor to crop the image to see only what interests you. Use the built-in pointer to key in on important details. Discover details you may not have known existed.

Color correct—Adjust

color and brightness to view

the image with greater clarity.

Genlock—Fotovix Pro's Genlock capability lets you integrate and review multiple images on a single monitor by use of an SEG (Special Effect Generator) or a switcher.

Instant proof prints— Just add a video printer and make color or blackand-white prints of what is on the monitor. Perfect for making on-the-spot records for review or distribution.

You can easily transfer Fotovix images to videotape, still video floppy, optical laser disc or computer memory device (after digitizing) by adding the appropriate equipment.

Compact, portable and cost effective—Fotovix is a neat, self-contained unit weighing only 13 pounds that can be easily carried and installed anywhere. Nothing else available anywhere near the price offers Fotovix' level of image quality and versatility.

GENERAL STATES OF THE STATES O

TAMRON°

FOTOVIX PRO

Table 1

TV Engineering & Production

Some A,B,C's TBC's and Frame



Editel Chicago's Mary Frisoli adjusts settings on one of four Sony BVT 800 time base correctors matched to BVU 800 VCRs in the interformat suite.

Perhaps the most critical aspect of video processing lies in keeping the video signal in proper shape throughout the plant. Video from tape and outside sources are two areas needing specific treatment.

By Brian McKernan

he maxim that timing is everything is especially true in the case of video signals. A complex serial stream of analog data, video is comprised not only of several basic picture parameters, but also of horizontal, vertical, and color timing information. The time base of the video signal requires ultra precision for accurate processing, and for display at a scanning rate of more than 15,000 lines each second.

Throughout the history of television there has been a continual quest for timing accuracy and the elimination of synchronization artifacts. As television technology evolved, solutions to various timing problems included the synchronizing of cameras, the development of vertical interval switching, and of genlock.

Two of the most significant developments in television in the past decade have been the introduction of small-format VTRs and the growth in use of terrestrial and satellite microwave. These technologies create their own problems of time base instability, however, and video output from them must be processed to maintain RS-170 standards within the video plant.

Such processing is performed by time base correctors (TBCs) and frame synchronizers, a category of products that are among today's Video Processina

most important "black boxes." Common to TV stations and teleproduction houses for over a decade, both TBCs and frame synchronizers continue to improve yearly with increasing numbers of features, decreasing cost, and in some cases integration into single, multifunction units.

Time base correctors and frame synchronizers are both designed to stabilize and synchronize video signals, but they differ in function. Time base correctors handle small, rapid instabilities inherent in the videotape recording and playback process. Frame synchronizers remove slow, drifting errors of transmission delay in stable video from outside sources, and then sync that video to the local house sync source, permitting clean transitions to and from in-house video.

The trouble with tape

Maintaining stability in any plant where video production is done means, of course, locking all equipment (including TBCs and frame synchronizers) to a master sync pulse generator. Pumping out black burst, the master sync source genlocks, times, and phases all video-processing equipment together so that synchronization artifacts-jitter, bumps, rolls, shifts, and color distortions—do not occur during switches, edits, and mixes between VTRs, cameras, or other video sources.

The weak link, however, is the VTR/VCR. There the virtual perfection of timing integrity is lost because of the mechanical recording/playback process. Even the best VTRs and tape are not immune to these problems. Changes in temperature, humidity, drag, and tension can alter the physical size or shape of a tape between the time of recording and playback. A variation as small as only one thousandth of an inch in tape size

Outside video sources at WBNS-TV are synched soon after they enter the building. Dan Black, maintenance technician, surveys the station's Microtime and Harris frame synchronizers.

or shape can be seen on a monitor as picture distortion. Time base error is also created by the VTR, and can be caused by the size, shape, and condition of the tape path, and by mechanical or electrical gyrations in the tape transport.

There are few television or teleproduction professionals who haven't seen, on at least one occasion, what time base error looks like in a displayed picture. It shows up as geometric distortion in playback, appearing as image bending or fluttering most noticeable at the top of vertical lines. and also as picture tearing, color breakup, and phase shifts. If not corrected, such problems multiply when tapes are duplicated. Time base error greatly limits the utility of video equipment; time base incorrect video cannot be edited or mixed with other video, correct or otherwise. Video must also be time base correct to meet the FCC-mandated tolerances of television transmitters.

TBCs to the rescue


Time base correction is nearly as old as the VTR itself. Ampex

introduced electromechanical servomechanisms and voltage-variable video delay lines for time base correction as part of their evolution of quadruplex machines. Early one-inch VTRs were originally time base corrected with analog techniques similar to those invented for quad.

The lesser mechanical tolerances of still smaller format helical scan VTRs introduced new problems of time base instability. Half- and ¾-inch VTRs were suitable for industrial use, but not for broadcast. In the early 1970s, television news departments saw the potential use of small formats for ENG. Before that was to occur a solution was needed to make the smaller VTRs meet broadcast standards.

Working on such a solution at that time were companies such as Consolidated Video Systems (CVS) and the ADDA Corporation. Harris Video Systems' Ron Frillman, an original member of the CVS research team, recalls the challenge they confronted:

"With the early U-matics, we were faced with machines that, instead of having a capstan servo



This is what makes the new Sony editing VTR so good.



Plug-in Time Base Corrector



TBC Remote Control







Status Display



Expanded Dial Operation

SP Technology







Seif-Diagnostics

It's rare to find an editing VTR that comes with everything you want yet still goes with everything you have. Enter the BVU-950.

It has the resolution, the sound quality, and the advanced editing features you've been wanting, yet it's still compatible with the entire U-matic line of players and recorders. You can even hook it up to other broadcast equipment using an RS-422 interface.

To learn more about this remarkable addition to the U-matic line, please write to Sony, P.O. Box 6185, Department BVU-2, Union, NJ 07083.

Introducing the BVU-950.





This is what

makes it great.

-matic

Professional Video

© 1987 Sony Communications Products Co., a division of Sony Corp. of America, 1600 Queen Anne Rd., Teaneck, NJ 07666.

TV Engineering & Production

Video Processina

motor, had one motor in the system with drive belts going off to power all the other parts. The only constants we could count on from a picture coming off such a machine were horizontal sync, because it relates to the speed of the head drum, and burst, which is always on the back porch of the signal. So we designed a clocking frequency derived from burst, which is today a Harris patent." CVS is today part of Harris Video Systems.

"The next trick was the need for more than one line of memory. An analog delay line was only good for one line—plus or minus half a line—and there was too much error in the cheaper VTRs. You had to go to digital to get any kind of memory capacity, so CVS developed a converter for analog to digital. We had three lines of memory in the original box. The nice thing about digital is if you have greater than a line of video error you can afford to cut it off and throw it away."

Live from space

The development of the frame synchronizer was also ongoing during this time period, at CVS, NEC, and other companies.

"Synchronizers were a fallout from TBC research." explains Frillman. "Same technique, except you needed to handle a large, slow, drifting error. We originally designed the synchronizer for NASA's live video from manned lunar missions. That microwave signal being beamed back to earth had a large and slow drift to it. No TBC had a large enough window to handle it. So we built sufficient memory so that we could write in a field, and constantly refresh the memory so that it would never run out.

"If that slow-drifting signal were fed [unsynchronized], all the television transmitters in the world reading it would have gone out of lock. TV transmitter tolerances are very unforgiving. In order for the world to see the men walking on the moon we had to give them a stable signal. Very few people know that the historic live video from the moon was pro-



Editor Chris Hengeveld at the controls of a Fortel Y-688 TBC in an interformat suite at National Video, in New York.

cessed on a CVS frame synchronizer."

Bits and windows

Time base corrector and frame synchronizer technology has benefitted from the growth of the computer industry, which is the impetus behind the development and decreasing cost of A to D chips. Most digital TBCs and syncs on the market are 8-bit systems because of the wide availability of 8-bit A to D converters.

The memory capacity that a TBC or frame synchronizer has for holding video signals needing correction is known as its window. The window specifies the maximum timing error that can be corrected. In a TBC, a 16-line window will permit correction of timing errors of up to plus or minus 8 lines, which is usually adequate for timing errors encountered in typical applications. Advanced sync must, however, be fed back to the VTR to control its output so it falls within the window.

TBCs described as having an infinite window can store a complete frame of video in memory, enabling correction of any amount of timing error. Advanced sync, therefore, is unnecessary with infinite window TBCs, which can be

used with machines that cannot accept advanced sync, such as VHS and Beta. Infinite window design also permits capture of a complete field or frame for freezing, a popular feature.

Frame synchronizers also store a complete frame of memory, but differ from TBCs in that they can hot switch in the event of signal loss, freezing on the last good frame until video is restored. Additionally, the bandwidth that a frame synchronizer can handle is usually greater than that of a TBC. Such capabilities vary, however, depending on the manufacturer, model, and price. Many combination TBC/frame synchronizers are on the market today, with more introduced every vear.

The buyer has a wealth of choices today among TBC and frame synchronizer products, and companies offering them include Alta, Ampex, Apert-Herzog, Crosspoint Latch, For-A, Fortel, GML, Harris, Hotronics, Grunder, Leitch, Lenco, Microtime, NEC, Nova, Panasonic, Prime Image, Quantel, Scientific Atlanta Digital Video Systems, Shintron, Sony, Tektronix, and Toshiba.

Simply stated, the typical design of both TBCs and frame syn-



Success is at your fingertips. Whether you're a broadcaster, production house, corporate, industrial or educational video user. Vidifont's got the features and flexibility to simply make you look good.

Distinctive character and precise detail of anti-aliased, foundry fonts . . . real-time animation . . . third-channel windows and templates . . . multi-user access and fast text editing that eliminate production bottlenecks.

Our specialized programs are

designed to custom-fit your specific needs, including the Vidivote election package, the GraphicStore paint and library stystem, and the Vidicast/Vidisports weather and sports package.

Whatever your graphics, character, animation or production needs, Vid:font can simply do it better.

Considering all it does for you, Vidifont's cost will come as a very pleasant surprise. In fact, the keys to your success are well within your reach.

Circle 126 on Reader Service Card

Find out for yourself today by giving us a call or drop us a note.

BTS Broadcast Television Systems Holly Pond Plaza 1281 E. Main Street Stamford, CT. 06902 203-348-4112

"Customer satisfaction is our satisfaction"

BTS

Broadcast Television Systems

A manus attenues and those has not Finish to

Video Processing

chronizers involves conversion of input analog video to digital form, and then the storage of that information just long enough to output it—converted back to analog—so that the video is synchronous to the master house sync source.

TBCs use a sampling frequency of four times the color subcarrier, or 14.32 MHz. Each sample is then converted to an 8-bit binary word, which yields 256 levels of resolution for each cycle of 14.32 MHz.

Sync and burst, occurring in the blanking portion of the signal, are deleted in the time base correction process. Prior to output the video is passed through a processing amplifier, which adds new sync and burst, correcting for errors of timing, color, and phase. A clean, time base correct signal is the end product.

Nipped in the bud

Satellite and ENG microwave use in broadcasting has made the frame synchronizer a vital tool in the modern television station. A good example of this situation is illustrated by WBNS-TV, the CBS affiliate in Columbus, OH. The station operates an SNV, two ENG trucks, three portable ENG units, an ENG helicopter, and also takes feeds from six satellite antennas.

"With all of this microwave coming in we try to make our station synchronous as far upstream as possible," explains maintenance technician Dan Black. "You cannot afford to genlock to an out-

side source any more, because of the roll a hot switch causes on the air, and the glitch it creates in the house reference. A separate synch system for production or master control is one solution, but it just adds another level of complexity.

"Because those outside signals have to be synchronous to the house standard, we synch them as soon as they come into the building," Black says. "There's one DA just for monitoring the raw network signal, and from there it goes right into a frame synchronizer. Then it's synchronous for the whole plant. We do the same thing for other satellite feeds and for all the ENG. By the way, we always have provisions for monitoring the signals before they go into the syncs. That lets us isolate problems.

"It's rare when you're not doing something with the incoming signals—perhaps passing them through a keyer or on to master control directly—and by synching them right where they come in we only have to sync them once. Then we can patch them around and not worry about it. We can treat that video as if it was the output of a camera or tape machine.

"We have ten synchronizers in all, and they all have proc amps built in, so the incoming video is also cleaned up. We have four Harris 690s, four Microtime S-130s, and two Microtime S-230 combination frame sync/TBCs. The S-230 is handy for when field equipment is running off frequency, and for the surprising number of instances where satel-

lite feeds originate from non-time base corrected VCRs. The S-230 senses the type of signal coming into it and automatically time base corrects unphased color."

U-matic utility

Time base correction is required for all video processing formats employed by VTRs, and there are TBCs designed to handle each type. These include: the direct color composite recording process of one-inch Type C; the heterodyne—or color-under—process of U-matic; and the component Y, R-Y, B-Y signals of Beta and M-II. A further variation is dub processing, which uses the wider bandwidth of the unencoded luma/ chroma output on U-matic machines. With dub processing, TBCs can retrieve higher quality signals than are normally possible from the composite output of a U-matic VCR.

"Three-quarter-inch is a very popular format that continues to get better," observes Herb Ohlandt, vice president and director of engineering at National Video, in New York. "Two of our seven edit suites are interformat suites. Both regularly use two or three Sony BVU 800 series machines in addition to two BVW 40s. We're most interested in the highest quality for our ¾-inch customers, who are just as important to us as our one-inch customers.

"We studied several models of TBC, and chose the Fortel Y-688 and Turbo 2 for their component dub feature and ability to handle weak to poor tapes, which is crucial for us. They're super. We also like the Turbo's quietness of picture, frequency response, and chroma noise."

The Fortel Turbo 2 is compatible with both ¾-inch dub and half-inch component formats, part of a trend in which TBC architec-

ST. As on the state of the stat

The Zaxcom multiple time base corrector remote control system installed at New York's Broadway Video includes control panels in the machine room (seen here) and in the edit suites.

NOW AVAILABLE



UNWANTED FRAME GRABBING STOPS HERE



DFS-3000N Digital Frame Synchronizer

If your video synchronizer lets you down on a noisy feed, you need the new Leitch DFS-3000N. This digital frame synchronizer incorporates input processing circuitry that uses the latest in digital auto-correlation techniques to prevent intermittent frame grabbing or switching to black. Only Leitch offers this capability.

Now you know one of the features of the Leitch DFS-3000N. But the advantages don't stop there. Neither should you. Write or call (toll free) for further information.

In U.S.A. 1-800-231-9673 In Canada 1-800-387-0233



Leitch Video of America, Inc. 825k Greenbrier Circle Chesapeake, VA 23320 (804) 424-7920 Leitch Video International Inc. 10 Dyas Road, Don Mills Ontario, Canada M3B 1V5 (416) 445-9640

TV Engineering & Production

Video Processing

tures are designed to process more than one VTR signal format. This flexibility is matched by a trend in which TBCs are not only combined with frame synchronizers in the same box, but also in which such extra features are offered as drop out compensation, noise reduction, frame/field freeze, and the ability to produce recognizable pictures in dynamic tracking and high-speed shuttle VTR modes.

TBC FX

Another significant feature of the newer TBCs is the ability to alter the sequence in which the digital codes of picture information are read from memory, and thereby generate special effects. For-A, Crosspoint Latch, and Prime Image are three manufacturers offering TBCs with effects. For the user, this can be an economical alternative to more expensive digital video effects systems—or even a way to extend their capabilities.

"We have the Prime Image TBC-Sync Plus, as well as a Digital Services Corporation Eclipse video effects unit," explains Bob Chesney, president of Chesney Productions, in Newport Beach, CA. The company produces Windows on Wall Street, which is shown on the Financial News Network, and they also produce 90-minute instructional videos aimed at the business market.

"We use most of the TBC-Sync Plus effects, such as mosaic, posterization, sepia, and freeze frame, and even though we have those same effects on the Eclipse, doing them on the Prime Image lets us free up the Eclipse for other things. You can even combine effects on the TBC-Sync Plus, and that's ironic because you can't do that on our Eclipse. We also use the TBC-Sync Plus freeze frame and freeze field as a quick still store."

A pioneer in using TBC technology for more than time base correction is The Alta Group, which makes three products—Cygnus, Pyxis, and Centaurus—that collectively offer quality digital effects, A/B roll editing, and still

storage at prices geared to the low-end producer.

Crossing boundaries

Yet another TBC-related special effect common today is the disappearing act, especially where half-inch component formats are concerned. Compactness is one of the key features of Beta, Beta SP, and M-II, and in keeping with this, TBCs for these VCRs are being designed as integral plug-in boards that vanish inside the housing of the tape machine itself.

This is partially a consequence of the compressed time-division multiplexed signal processing of component formats, which eliminates some of the jitter needing correction. Users acknowledge they have little need for outboard TBCs with half-inch component VCRs unless they're transmitting direct from small field units. Integral TBCs have the advantage of being specifically designed for the VCR they're part of, and they save space. Sony, Panasonic, Ampex, BTS, and JVC all offer integral TBCs for their half-inch VCRs, and Sony has even introduced one for its BVU-950 U-matic SP machine.

Despite the tendency toward integral TBCs, manufacturers are aware of the value of flexibility in their equipment, and a TBC that can bridge several different worlds is a hedge against a future that some feel may see one format win out over another. One such product is Microtime's T-220 Format Interchange TBC, which is designed with the capacity to input and output composite, dub, and component simultaneously. A universal TBC that can process all of these signals essentially makes it a system transcoder.

TBCs for type C

In the world of one-inch, time base correction has also gone the way of the system approach, with both plug-in cards and outboard units designed specifically for given VTRs. One reason users frequently cite for going the integral route is satisfaction with having a TBC perfectly suited for the specialized tricks of Type C.

"We're done purchasing TBCs as standalones," comments Scott Jacobs, president of IPA, The Editing House, in Chicago. "We're building a new edit suite that includes three Sony BVH-3000s, which have slow-motion capability. We chose the top-of-the-line plug-in Sony TBCs for them because it makes the slow-mo look terrific."

At nearby Editel Chicago, chief engineer Mark Adler agrees with Jacobs that it's best to go with same-manufacturer TBCs when it comes to one-inch. Editel Chicago's newer Ampex and Sony VTRs are outfitted with matching TBCs. One of these models in particular, the Ampex TBC 6, is not only designed for such special functions as rendering clear pictures in the variable-speed and shuttle modes of Ampex one-inch, but it can also be used with Umatic VCRs. Both the Ampex TBC 6 and the TBC 40 have heterodyne processing built in, which is handy for those blocks of time when the one-inch is idle and the U-matic is in use, or when dubbing up from that format to oneinch.

Remote control

Television stations, and—especially—post-production facilities, for whom time base correction is crucial because of its necessity in editing, vary when it comes to placement of TBCs. At New York's National Video, one-inch VTRs and TBCs are co-located and both are the responsibility of the playback person.

"We don't remote-control our TBCs; that would give the editor something new to do, and editors are busy enough as it is with such equipment as the Abekas, ADO, and Kaleidoscope," says National's Ohlandt. "On the other hand, in our interformat suites the editor does playback himself, he's a one-man band, and it's cheaper that way." Fortel Y-688 and Turbo 2 TBCs are mounted directly beneath the U-matics at National Video's two interformat suites.

"We remote all our TBCs," explains IPA The Editing House's

FUJINON'S NEW A8.5x5.5ERM — THE WIDEST ZOOM IN THE WORLD





With extender — 9.3mm

Without extender — 5.5mm

Best maximum aperture of any wide angle lens

You told us what you wanted in an ultra wide angle zoom. The added range and flexibility of an extender without settling for a wide angle any ENG can offer. You wanted a zoom that could cope with lower light level operation.

We've delivered. Designed and manufactured with your input, Fujinon's new A8.5x5.5ERM is the widest zoom made. Instead of a conventional 2X extender. it has a 1.7X extender. When it's in position, you still get an extra-wide 9.3mm. And, at the full tele positions (1X - 47mm, 1.7X - 80mm), it gives you a half F-stop speed advantage.

In fact, the F1.7 maximum aperture remains flat from 5.5mm out to 37mm and drops only to F1.9 at the full tele position. Throughout its dual ranges, you get distortionfree zooms with all the brightness, contrast, and color accuracy that has made Fujinon famous. Naturally, the new A8.5x5.5ERM provides the high MTF and low longitudinal chromatic aberration you expect from Fujinon.

wide angle instead of 12mm.

You also wanted absolute production control. To accommodate your needs, the lens accepts a full range of Fujinon studio conversion accessories including shot boxes that deliver push-button operation with accuracy to a single millimeter and zooms at the precise speed you want. It's even available with a built-in test pattern projector.

To learn more about all of Fujinon's wide angle zooms — the A3.5x6.5RM, A7x7RM, the new A8.5x5.5ERM, and the A18x8.5ERM — you'll get more information or a demonstration by calling the Fujinon location nearest vou.

 FUJINON INC.
 10 High Point Drive, Wayne, NJ 07470
 (201) 633-5600

 SOUTH SOUTH MIDWEST WEST
 3 N. 125 Springvale, West Chicago, IL 60185
 (214) 385-8902

 WEST HIS Savarona Way, Carson, CA 90746
 (213) 532-2861

(201) 633-5600 Telex 6818115

(213) 532-2861 Telex 194978



TV Engineering & Production

Video Processing

Jacobs, "and each of our editing rooms is equipped with a Zaxcom Video TBC control system. It's a very smart little remote control that allows you to preset parameters for each different tape. We just installed a Zaxcom multiple TBC control system, which controls eight TBCs.

"With our one-inch machines we used to have to reset the TBC every time we changed reels, and if you put the same tape back up later, you'd have to reset for it again. But with the Zaxcom you just press the button for, say, VPR3 and setup position four, and you're back in business. We're very concerned about cutting the editing time for the client, and if you can cut an hour off an editing session by being able to automatically set up machines, then you're also saving that client some money," Jacobs says.

Future generations

A major new processing product

for one-inch Type C video attracting much attention lately is one in which time base correction is only part of the picture. "We're mulling over getting an Ampex Zeus," says Editel Chicago's Adler. "We like it because of its ability to handle Varispeed; you can shrink a 32-second spot to 30 seconds and Zeus will do a great job of getting rid of the artifacts that normally occur in such a procedure."

Described as an advanced video processor, Zeus features 9-bit sampling and totally digital velocity compensation, which greatly enhances the multigenerational performance of Type C. Twenty-third generation NTSC video produced on Zeus has been demonstrated with virtually no picture degradation.

Zeus' other features include multigeneration setup mode to show what initial setup levels will look like in ten generations to optimize adjustments; a decode mode to correct for non-colorframed edits and to allow edits to be made every two—instead of four—NTSC fields; full bandwidth frame store; serial remote control capability; ability to handle heterodyne VCRs on a second input; and compatibility with older Ampex VTRs, such as the VPR2 and VPR2B.

The development of the Zeus advanced video processor has been attributed by some as oneinch Type C's response to the gradual encroachment of digital video recording technologies, which are free of the multigenerational degradation of analog formats. Ironically, however, it's digital technology-including TBCs and frame synchronizers—that is today optimizing the quality and flexibility of analog video. In broadcast, at least, it will be an NTSC world for quite some time to come, and the good news is that today's video processing products offer a wide array of choices that just keep on getting better.BM/E



Performance and reliability throughout the studio or headend with a single, space-saving rack unit. The DPS-165's 525-line buffered memory allows synchronous or non-synchronous switching of monochrome or direct color video feeds.

An internally generated test signal with wraparound capability permits economical testing of system performance. Two RS-170A video outputs are standard, and remote control capability is optionally available.

120 Middlefield Road, Scarborough, Ontario Canada M1S 4M6 (416) 299-6888 Telex 065-25344

- Monochrome or Color input.
- Synchronous or non-synchronous switching
- Auto diagnostic memory
- Frame hysteresis
- Two true RS-170A outputs

Scientific Atlanta

Digital Video Systems Division

Circle 130 on Reader Service Card

Now get the same service and equipment on this coast...



as you do on this coast.



East Coast or West Coast. Now the same complete selection of sophisticated video equipment you've come to expect from Camera Mart/New York is yours to rent or buy from CMTV/Burbank.

The same great service, too. So now, you can have the best of both coasts.

We've been big in video since it was small.

The Camera Mart, Inc.

456 West 55th St, NY 10019 (212) 757-6977 Telex: 275619/FAX (212) 582-2498 900 W. Burbank Blvd., Burbank, CA 91506 (818) 843-6644

Circle 129 on Reader Service Card





When it comes to satellite communications systems, HUBCOM is the leader going away...and coming back.

HUBCOM is your source for everything you need in satellite communications equipment. Our SNG® trucks were the first ones ever built in the U.S. — and we have more at work than everyone else combined.



We offer a complete line of SNG® vehicles. Choose the model. Choose the chassis. The choice is HUBCOM.

HUBCOM's Video Flight Pack is a marvel of "go anywhere technology" that is packed in portable cases, and can be shipped on any airline. Our The last

And knowing that it is just as important

Audio Flight Pack is even smaller.

to receive, HUBCOM has a complete line of earth station downlinks for every application.

So whatever your satellite communications needs,

call HUBCOM — you'll be well received.

HUBCOM

HUBBARD COMMUNICATIONS, INC.

The last word in technology from the first name in the industry

A subsidiary of Hubbard Broadcasting Inc.

12495 34th St. N., Ste. D, St. Petersburg, FL 33716 (813) 577-7759

Transmission/Distribution Engineering

Satellite **Protection** Systems

Bonneville Satellite maintains satellite network systems through intelligent technical planning and use of uninterruptable power systems.



Denise Fowler checks information at the Los Angeles technical operations center of Bonneville Satellite Corp.

os Angeles may be recognized as the home of many television and film stars, but different types of stars play a vital role in the operations of a telecommunications company with one of its technical operations centers

there. This firm, which utilizes satellites revolving thousands of miles above the earth to relay and transmit broadcasting signals across the United States, includes as one of its major clients Cable News Network (CNN). Because

CNN frequently broadcasts live programming, the slightest power problem, not to mention blackout, would cause an embarrassing interruption for millions of its viewers.

Consequently, the telecommu-

Transmission/Distribution Engineering

Satellite Protection

nications company selected its first uninterruptable power system (UPS) to provide not only the power conditioning capabilities of the line conditioners used at other company sites, but also no-break power in the event of a blackout.

Headquartered in Salt Lake City, the company is Bonneville Satellite Corp., and it also operates technical operations centers (TOCs) in San Diego, Salt Lake City, and Washington, DC.

Bonneville Satellite Corp. was founded in 1978 as a part of Bonneville International Corp., which comprises a group of AM, FM, and television stations, as well as a production company for television programming and advertising.

"We were founded because there was a need for the delivery of network programs from one point to another via microwave or satellite uplink," explains Ray Hutchinson, Los Angeles area manager. "Much like common carriers in other businesses, we don't build or create anything, we have responsibility for transporting somebody else's products and distributing them."

Because Bonneville is entrusted by its clients to transmit these signals clearly and quickly, the firm cannot afford to lose a signal for even the briefest moment of time due to a power problem.

Bonneville's list of clients is indeed impressive, ranging from news and scheduled daily programs to sports, entertainment, and special events. Besides CNN's Los Angeles news bureau, current clients include Hospital Satellite Network, the CBS West Coast regional news, ABC Sports, ESPN, the NCAA, and a variety of professional baseball, basketball,

and hockey teams. Bonneville also has handled transmission of such prestigious events as the 1984 Summer Olympics in Los Angeles and the Academy Awards.

Los Angeles operations

While each of Bonnevile's five TOCs has different capabilities to meet a broad range of client requirements, the Los Angeles TOC is one of the most complete. Located in an office building on famed Sunset Blvd., the Center features a studio complete with a stage; two cameras and lighting: teleconference facilities; videotape editing machines; a conference room with a large-screen projection system for video conferences; and a rooftop view that clearly identifies the well-known "HOLLYWOOD" sign or the Los Angeles skyline for use as broadcasting backgrounds.

Bonneville transmits both live and taped programs for distribution to radio, television, cable systems, or closed-circuit audiences. and also can provide signal pickup, coordination, cameras and crew, remote vans, switching equipment, videotape, and a production staff trained in broadcasting operations. Transmissions originating from Southern California generally are sent south via several microwave relay sites to Bonneville's San Diego satellite uplinks. These twin 10-meter Scientific-Atlanta uplinks, which also are utilized at Bonneville's Salt Lake City and Washington TOCs, have the capability of transmitting both horizontally and vertically polarized signals to a satellite.

In the case of CNN transmissions, the telecommunications process differs slightly from the other Bonneville clients because it involves a relay site specifically dedicated to CNN.

This relay site is located at Saddle Peak, situated at the top of the canyons in Malibu, a relatively isolated suburb of Los Angeles approximately 20 miles from Bonneville's downtown TOC. CNN's crew covers southern California



ATTENTION USERS OF PROCESSING EQUIPMENT

Please take a moment to complete the form below so we can better anticipate your processing and transmission needs for the coming year.

1. Please indicate the current equipment situation in your facility as applicable:

				INTEND TO BUY	
			ON ORDER	WITHIN 6 MOS.	WITHIN 12 MOS.
	AUDIO PROCESSING ALC-AGC Amps AM Compressor/Limiters FM Compressor/Limiters Equalizers Digital Delay Reverb Synchronizers Noise Reduction Equipmen	nt			
	VIDEO PROCESSING TBC's Frame Synchronizers Frame Stores Noise Reducers Color Correctors Sync Delays Filters				
	TRANSMISSION/ TV OPERATIONS UHF Transmitters VHF Transmitters UHF Exciter VHF Exciter MTS				
	RADIO OPERATIONS Transmitter AM Stereo Stereo Generators				
	nt does audio processing in int Somewhat Important			;?	
3. What areas o	f audio/video processing ar	re of great	test concern	to you at th	is time?
	-do you plan to convert to 12 months ☐ No plan	Stereo wi	thin the next		
5. What best de	scribes your organization? Radio netwo Production of Postproducti	rk company	☐ Other (specify)		
6. What is your function? Chief Engineer Engineer Production manager Operations manager			eral manager		
NAME			TITLE		
STATION OR COMPAN	NY				
				ZIP	
PHONE ()	MAIL BEFORE C				

MAIL BEFORE OCTOBER 15, 1987



PROCESSING EQUIPMENT SURVEY

MAIL BEFORE OCTOBER 15, 1987 Fold here and staple bottom



BUSINESS REPLY MAIL

FIRST CLASS PERMIT NO. 6377 NEW YORK, N.Y.



BROADCAST MANAGEMENT/ENGINEERING 295 Madison Avenue New York, New York 10164-0008

laallilaanallallaalallindindindindidhad

NO POSTAGE NECESSARY IF MAILED IN THE UNITED STATES



stories with its own news truck equipped with microwave equipment, and the transmission is sent via microwave to Saddle Peak. At Saddle Peak, the signal is recieved by a MA/COM receiver and sent via a MA/COM controller and antenna system to the Los Angeles TOC. The transmission then could be routed locally to another carrier or sent to San Diego, up to the satellite, and down to CNN's headquarters in Atlanta.

Once the signal reaches the San Diego uplink, it is converted to a frequency of 6 GHz and beamed by an MCL 3.35 kW high-power amplifier to one of the satellites on which Bonneville leases transponders. There, the signal is converted by the transponder to a frequency of 4 GHz and transmitted to one or more downlinks at whatever location or locations the client desires. No matter how the signal is routed to the satellite, the entire process takes less than one-half second from the time of the initial transmission from the mobile unit is made to its being received at the downlink.

UPS safeguards CNN broadcasts

When CNN's Los Angeles news bureau became a Bonneville client during the summer of 1985, its contract with Bonneville required that an uninterruptable power system protect the equipment at Saddle Peak. "CNN wanted to be assured we would have power for their live transmissions in the event of an outage," says Hutchinson. "If CNN were broadcasting live and a power failure occurred, it would be disastrous. We simply cannot afford any power failures at all."

Another reason for purchase of the UPS relates to the location of the relay site at Saddle Peak and the fact that if a power outage occurred, nobody would be on hand to immediately rectify the situation before an emergency generator kicked in. This generator, a 20 kW model located inside the main building on the site and connected to a transfer panel, is linked to other buildings in the same com-



Hutchinson points out the Sola 1.5 kVA UPS installed at the relay site.



is Systems With Reliability.
Manufacturers of State of the Art
Transmission Line, Waveguide, High
Power VHF & UHF Antennas, and a
complete line of FM Antennas.

SWR, INC. ROUTE 77 NO. WEARE NH 03281 (603) 529-2500

Transmission/Distribution Engineering

Satellite Protection



Bonneville's TOC in Los Angeles includes a fully equipped studio.

pound in which Boneville leases space.

The generator is powered by propane, and has the ability to run nearly indefinitely. However, the unit takes up to 10 seconds to provide power, an unnacceptable delay when CNN is broadcasting live programming. In the event of a power failure, even with the generator operating properly, the transmitter at Saddle Peak or the reciever at Bonneville's Los Angeles TOC could still take up to 30 seconds to recover, an eternity in the world of radio and television broadcasting, notes Hutchinson.

To prevent these potential problems, Gary Horrocks, director of engineering for Bonneville, purchased a 1.5 kVA rack-mounted UPS manufactured by Sola, a unit of General Signal. Horrocks knew he would need an on-line UPS rather than an off-line standby power source (SPS) because the

latter's four- to 10-millisecond delay in switching from AC line power to battery inverter power in the event of a blackout would be unacceptable for the microwave equipment at Saddle Peak.

The 1.5 kVA UPS operates continuously during normal linepower conditions to provide voltage regulation plus isolation from noise and transients. During normal power conditions, commercial AC power is delivered to the unit's rectifier/charger, where it is converted to DC to charge the battery and power the inverter. This transistor-switching, multiple-pulse width inverter converts the DC power to regulated, noise-free AC, which powers the load. It holds output voltage to within ±2 percent despite line voltage flucuations ranging from +10 to -15percent.

Any drop in the AC line power causes the rectifier/charger's DC output to decrease, but the battery automatically compensates and continues to supply DC power to the inverter for up to 10 minutes. The battery also serves as a shock absorber for any AC line disturbances and helps to isolate the DC inverter from these disturbances.

The UPS, which is only 83/4 inches high with a separate 51/4inch battery pack, has two meters that show output voltage and current, and also features a primary AC breaker, battery breaker, and bypass fuse. Red, amber, and green LED indicators arranged in a power flow diagram continuously display the status of the system, and an audible alarm sounds if any fault conditions occur. The

New Class A FM Power

- Filament voltage regulator
- Automatic SWR circuit protection
- SWR output power foldback
- True RMS filament voltage metering
- 2/4-shot automatic overload recycle
- Automatic RF power output control
- AC power failure recycle
- Remote control interface
- SCR power control
- Internal diagnostics
- Solid-state IPA





5,000 watts FM

Continental's NEW 815A FM transmitter is totally solid-state. except for a 4CX3500A in the final amplifier. An 802A exciter is on board to deliver a clean, crisp





Transmitters: 1 to 50 kW AM and to 70 kW FM • FM antennas, studio & RF equipment @1987 Continental Electronics/6388

Continental: For a Sound Investment

Circle 135 on Reader Service Card

Tomorrow's Technology

QUALITY MANUFACTURING & PERFORMANCE

For over 40 years, Dielectric has been a leading supplier of quality components and equipment for broadcast, telephone, industrial, commercial and military applications.

Our products are known throughout the world for their reliability and performance. Why? Because every Dielectric product is developed and produced completely in-house—from custom engineering and manufacturing through

final testing. That kind of quality assurance is available in a full line of products to meet your specific requirements, including:

FM Ring Antennas


- Single or Multi Frequency Panel Antennas
 - Rigid Waveguide and Components
 - Rigid Coaxial Line and Components
 - Diplexers, Combiners and Multiplexers

DRY-PAK® Air Dryers

Lossy Dielectric Mater al

RF, Microwave, Millimeter Wave Loads

At Dielectric, we're proud of our reputation as a manufacturer you can depend on. And, we'll continue to meet your component and equipment requirements with state-of-the-art products, quality and service. For more information, ti- call or write us today.




Raymond, Maine 04071 (207) 655-4555 (800) 341-9678 TWX 710-229-6890

Circle 136 on Reader Service Card

WHEN LOOKING FOR THE LATEST TECHNOLOGY IN UHF AND VHF TRANSMITTERS...

Comark's recent track record of technological innovations is unmatched by any other US manufacturer. This impressive history of recognized advancements demonstrates our commitment to the future. A commitment backed by continuing substantial investments in research and product development activities.

Incorporating new technology into today's products is your assurance that the Comark transmitter purchased now will still be current in the year 2000.



COMARK COMMUNICATIONS, INC. A Thomson-CSF Company

Route 309 & Advance Lane • Colmar, PA 18915 (215) 822-0777 • Telex: 846075 Circle 137 on Reader Service Card



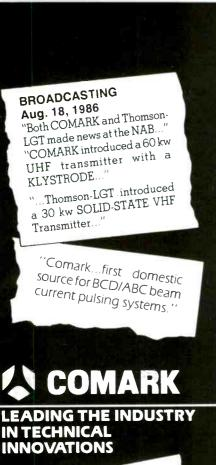
battery pack is a sealed, 48-cell lead/acid unit that requires no maintenance.

This particular Sola model was selected, says Horrocks, because of its regulation features, meters, and rack mount capabilities. Due to the amount of the equipment required to fit into the six- by eight-foot building Bonneville leases at Saddle Peak, the rack mounting capability was an important consideration. "We had a lot of confidence in Sola products as a result of Bonneville's experience with Sola line conditioners at the Salt Lake City TOC," says Horrocks, and the 1.5 kVA model was specified after he calculated that the equipment at Saddle enough power to safely provide for future upgrading of equipment at Saddle Peak.

Because the power in Los Angeles is generally very stable, Bonneville has not experienced any power problems at Saddle Peak during the time the UPS has been installed there. However, the cost of the UPS is minimal when weighed against the cost of a power problem that could affect service to CNN and harm Bonneville's excellent reputation. In fact, points out Horrocks, the unit's presence at Saddle Peak is so reassuring that he is considering adding additional UPS models at other sites.



Los Angeles area manager Ray Hutchinson stands alongside one of the campany's mobile vans at a microwave relay point for CNN, located at the top of the canyons at Malibu—Saddle Peak.



IN TECHNICAL **INNOVATIONS**

BM/E June 1986 NAB Show-In-Print the principal advance reported at this NAB was the long-awaited commercial realization of the KLYSTRODE TUBE design in a production transmitter from COMARK."

COMARK is first US manufacturer to build production transmitters specifically designed for and featuring wide band external cavity KLYSTRON amplifiers.

BROADCAST ENGINEERING-May 1986 Transmission Systems Special Issue "High-performance Klystrons, Klystrodes and solid-state RF

amplifiers are reducing operating costs and improving broadcast transmitter quality.'

"COMARK was the 1st domestic manufacturer to design and produce no-tuning solidstate exciter/driver for use with Klystron transmitting systems."

SUCCESS

EEV Broatcast Tetrodes are manufactured to the most stringent Military Quality Control Standards. They incorporate an improved mesh fi ament design which yields optimum I fetime performance and ensures long lasting concentricity of the filament, providing better linearity, eliminating warm-up variation and reducing no se.

There is no better choice
than EEV Broadcast Tetrodes.

Petrodes

Note Tetrodes

Note Tetrod

roadcast

- USA: EEV Inc, 4 Westchester Plaza, Elmsford, NY 10523, USA Telephone: (914) 592 6050 or toll free 800 431 1230 (outside NY State) Telez: 6818096 Fax: (914) 592 8342
- CANADA: EEV Canada Ltd, 67 Westmore Drive, Rexdale, Ontario M9V 3Y6
 Telephone: (416) 745 9494 Telex: 06 989363 Fax: (416) 745 0618
 - UK: EEV, Waterhouse Lane, Chelmsford, Essex CM1 2QU, England Teiephone: (0245) 493493 Telex: 99103 Fax: (0245) 492492

Circle 138 on Reader Service Card Subsidiary of the General Electric Company

SEC

Undeclared War?: The GM and CE Relationship

Operating today's radio station is a complex task of balancing the financial and programming concerns of the general manager and the technical and operational duties of the chief engineer.

Is there a common ground on which to build a working professional relationship?

By Tim Wetmore

il and water don't mix. The chemical characteristics of each is so different from the other that they repel each other, unable to accomplish a blending of the attributes that each element might bring to the combined result. Are we talking about the chief and the GM in the same way?

There are those who maintain this is a good analogy for the fundamental differences between the two disciplines, the two most critical guiding forces for any station. The reasoning for this position: the general manager usually grows up through the sales organization and is revenue/cost oriented. He is trained throughout his career to think that without sales there would be no station and this becomes his essential operating philosophy when he graduates into the ranks of general manager.

The chief engineer, on the other hand, is schooled in the technical nature of the station and is hardware/performance oriented. He is trained to think that the best quality plant, equipment, and personnel are required to get a quality signal on the air and keep it there. He is told that without the signal carrying the programs to the audience there would be nothing to sell.

This, quite naturally, sets up a confrontational basis for working together right from the beginning of one's career. Along with the thorough training in the basics of one's profession, future chiefs and GMs seem also to be receiving a solid grounding in suspicion. As the respective career paths begin to converge, the problems really begin to show up. It's difficult to create a harmonious atmosphere in which to work when the only occasions for discussion revolve around failed equipment and spending money. Instead it would seem necessary to build a foundation of trust and common interest. But how likely is this? Is it even possible?

The answer, of course, is that it is possible. The way to do it is through better communication. Though this is an over used and misused term, it nevertheless applies here. And what most needs

to be communicated are the common goals of the station, the manager, and the chief. On top of this there is the matter of how to go about achieving these goals.

Perhaps a beginning point is to determine what each party is attempting to do. From this point it may be possible to determine where the paths will converge, thus arriving at the common ground so desperately sought. It should be kept in mind through the discussion that market size may be an important factor in relationships. If it is a large market and a healthy station, obviously the GM is more likely to provide a larger budget with which the chief can operate.

The manager, then, is trying to optimize the efficiency of the station and thus increase profitability. In light of this, the manager is usually looking to do two things, one of which is further his career. The other is to lower costs while increasing revenue. The engineer enters this picture in a negative manner, as an expense to the station, especially in small operations where you have a one- or

GM/CE Relationship

two-man engineering shop. The engineer, on the other hand is also trying to further his career and is trying to build a good sound for the station. He often sees the manager as a stumbling block in both regards since the manager won't give him the money he feels he needs to keep operating the physical plant in a professional manner.

Lines of communication

Barry Mishkind, the chief engineer and VP of operations at KKPW/KFXX, an AM/FM combo in Tucson, AZ, has previously encountered the obstacles separating the two disciplines. "What's needed most is to develop a proper budget, and I stress proper, realizing the limits of what can be spent. You must understand cash flow and the professional engineer should be able to work within the constraints of a properly prepared budget. Yet the managers need to rethink their positions on engineering as simply another expense. They need to commit to a certain level of performance, and that shows up in the properly prepared budget."

Again, communication would seem to be the basis for each understanding the plight of the other and coming up with a "properly" prepared budget. Compromise is a word that fits in here and is a common denominator to all successful professionals in all disciplines. It has a negative connotation, but for all that, it is the glue that binds almost every agreement. Each side wants to see evidence that the other is willing to give a little (sometimes a lot) in their direction.

As Mishkind relates, "There is a need for communication and agreement on common goals that will fulfill the goals of the station. Together the chief engineer and general manager should be able to sit down and prioritize the top five requirements. One way to keep the communication open is to let the manager know about the positive side of engineering. Don't let the communication channel lapse until something goes wrong and you are forced to sit down with the

manager. The topic is always negative with this approach. If you let the manager know about positive performances, that gives a different slant to the relationship."

Naturally, each market, not to mention every individual and every station, has its unique characteristics. According to Mishkind, "Of course, there is a distinct difference between small and large markets. The problem is worse in small to small/medium markets where reverse pressures of deregulation provide no incentive to have the best plant. Also in the

"The manager, then, is trying to optimize the efficiency of the station and thus increase profitability."

smaller markets there is either no or very little competition, in addition to which many small operations refuse to acknowledge that they are part of a larger radio community with its attendant standards."

Further, technology itself impacts the decision making process. With many of the products in the technical plant having reached a very high level of performance, perhaps even the pinnacle of practical application, the old saying of spending money now to save money later holds true. It is Mishkind's contention that, "certain facets of the engineering sphere have stabilized. Processing may have reached its peak in terms of being clean and loud. It is also evident that the quality of transmitters is reaching its peak. Now that the level of the technical state of the art is so high, there is a level that most stations can aspire to if they will only commit a reasonable part of their engineering budget to the technology. Of course, in the long run this saves them money on maintenance and

replacement parts."

Lines of definition

Andy Butler, director of engineering for Emmis Broadcasting's WFAN/WQHT, an AM/FM combo in New York, sees the problem as a shift in the industry, a shift so dramatic in nature that the normal definitions of who does what have been upset. The old rules don't seem to apply anymore, and that leaves both general managers and chief engineers searching for a clear explanation of their boundaries within the context of the "new" industry.

"The relationship between the general manager and the chief engineer has deteriorated by the situation in engineering when, in the past 30 years, the industry redefined the engineering function. Formerly the task involved design, engineering, construction, and maintanence, whereas now a lot of people cannot define what engineering is within the context of the modern station. This includes engineers. I feel if we can't define the profession for ourselves then we should not hold any grudge against the other branches of management."

It is important to note, however, that the burden of defining one's position and the communicating of problems should not be left to engineering alone. As Butler points out, "There are a lot of things at work here and it varies by station. Depending on the structure, the responsibilities may change. It now seems that the engineer is a single person operating in a station environment with no support group around him, like an engineering department, and he thus becomes defensive and reactionary. This is a fault of his isolation and generally poor realization of his value by others in the station environment, rather than being something entirely of his own making."

There are those who also claim that the engineering function in the station is going through a maturation process as the industry goes through its changes. This school contends that good engineers were driven out of the pro-

Limitless!

IKEGAMI'S NEW HK-323P IS THE IDEAL PORTABLE



The HK-323 Field/Studio Camera

COMPANION FOR YOUR HK-323 FIELD/STUDIO CAMERA.

Ikegami's HK-3231" and ¾" field/studio cameras are big news...so is the smaller HK-323P companion camera. This lightweight hand-held model provides the user with limitless potential, flexibility and performance that meets and exceeds industry standards for excellence.

Featuring a built-in micro-processor for various software based control functions and fully automatic setup, the HK-323P operates from the same base station as the HK-323 and offers high performance prism optics, autoknee circuitry to handle high contrast, scene files with extensive memory, for the sharpest picture quality regardless of scene color content or special color lighting. This, plus selectable gamma values; 0.45, 0.4, 0.35, two motorized servo filter wheels each with four positions, a back-up memory system and various adaptors for total system flexibility.

Go the limit with the HK-323 and HK-323P companion camera system.

For a complete demonstration of the Ikegami HK-323 and HK-323P, contact us or visit your local Ikegami dealer. Featuring a built-in micro-processor for various software based control



Broadcast Management

GM/CE Relationship

fession by the treatment, pressure, and low pay. "Still," allows Butler, "there are many very good people left, out of love for the profession, and we must make the industry understand why it really needs us and how engineering itself nurtures the industry."

Lines of education

Then, of course, there is the process of the engineer educating the manager in the value of engineering to the station. This may seem to put all of the burden on the engineer, but in the harsh reality of today's industry, the engineer is most vulnerable and must fight for his survival. This is not to suggest, however, that there is no responsibility on the part of the general manager.

Mike Harris, general manager at the Poughkeepsie, NY AM/FM combination WELK/WPDH made the necessary leap in order to have open lines of communication with his chief engineer. He took it upon himself to learn as much as possible about the technical side of the radio station so that an open dialog, based on understanding and respect, could take place. "I wanted to be able to have an intelligent conversation with the chief engineer and to be able to understand what he does, what his concerns are. Thus, I believe, our relationship is very good. It's obvious that the more you know about all aspects of a station operation, the better you can run the station.'

Harris seems to have overcome the lack of common background with his chief by educating himself, by taking the time and effort to teach himself and to seek out the advice of the engineer until he felt comfortable with the technology. Beyond respect, this generates a kind of synergy on which all facets of the operation can feed. "We feel," continues Harris, "that programming, engineering, and sales are all equally important elements of a successful operation. We have recently updated many pieces of expensive equipment because we understand that the technical side is an integral part of our success and not just an expense. We are aware that in many small markets, stations are putting the engineering department on contract so that they do only the absolute minimum amount required to stay on the air and no more." This obviously relegates engineering to inferior status, relegates it in fact to not being part of the operation. Engineering is then just an outside functionary, and this almost completely eliminates any rapport or understanding a GM/CE relationship might generate.

Similarly, in understanding the manager, the engineer must employ some of the skills the general manager has already learned. namely salesmanship. The engineer must make the GM understand, must be able to define for him, the value of the engineer in terms of the priorities of the general manager. Due to deregulation fully-staffed engineering departments are no longer required. Butler tersely explains, "The days are gone when engineering exists because it has to. You no longer have to maintain a certain complement of engineering, you now only have to make the station operate within legal minimums.'

When the FCC requirements went out of existence, the engi-

"Technology itself impacts the decision making process."

neer was left to prove his worth because there is no longer a regulation that mandates his presence. There is no inherent worth, so it must be demonstrated within the new context of how the modern station operates that the engineering people fit in with management plans and, indeed, are part of management.

Returning to the issue of communication, then, what will force the hand of the GM to assume his half of the responsibility and make his gesture toward the engineer. Soon enough each side will learn the real value of the other. In the process there will be conflict. Strangely enough, many of the actions on both sides of the conflict may have caused the current dilemma.

Having pushed many engineers out of the industry, management is now faced with learning that good engineering talent is getting to be rare. Now if a good, conscientious broadcaster wants a competitive, highly motivated chief, he will have to steal him from somebody else because of the dearth created at the entry level by management. Consequently, the manager will have to pay more to attract people and get to the level where he can cycle people back into business from the places to which they fled earlier. Also, new talent will have to be brought into the business.

All types of management, both sales and engineering types, may want to consider making contributions to programs, starting intern training for broadcast engineers, or funding courses for training of new talent. "It should now be considered a necessary cost of doing business if you are going to get the talent and survive in today's competitive broadcast world," claims Butler.

Likewise, engineers will have to realize there is a necessary change in the skills required of them. Management skills such as budgeting and revenue generation will become second nature to the surviving engineers of the future. Businesslike attitudes, conduct, and responsibilities will also be required if the engineers of today want to become the engineering managers of tomorrow.

Perhaps it's ironic that one of the things that drove engineers out and hardened their perspective was how the modern, efficient, automated plant (which they designed and nurtured) replaced many functions formerly executed by the engineer. Ironic too, is the way in which management, once happy to eliminate the expense represented by engineering, now goes begging for quality engineering talent.

BM/E

TWO IN ONE Tx2 Not Just Another TBC



The Tx2 Time Base Corrector allows you to achieve maximum performance from your ½" and ¾" VTR's. It is available not only as a single TBC, but also as two completely independent TBC's in a single low profile chassis—ideal for A/B roll. Upgrading a single to a dual Tx2 is as simple as plugging in two extra cards.

With a full frame of memory, you can use frame freeze for maximum resolution on stills, or flicker-free interpolated field freeze on moving pictures. You can even synchronize out-of-house feeds.

EBU/SMPTE standard 13.5 MHz sampling ensures wideband processing, and when using the dub input, performance is improved with up to 5 dB of luminance noise reduction, and chroma comb filtering. The component outputs let you interface to a component studio.

VARI-TRAK[™] provides stable pictures from -1 to +3x play speed with DYNAMIC TRACKING® VTR's, and in pause mode, Tx2 turns on the interpolator for optimum playback of the single field output. In shuttle, you can view the pictures at up to $\pm 40x$ for rapid searching.

The built-in sync generator conforms to RS-170A (EBU standard in PAL) and lets you achieve matched frame edits with ease. If a reference is unavailable, the Tx2 automatically selects standalone mode and the arithmetically correct syncto-subcarrier relationship will be maintained. The Tx2 output provides a color-field identifier pulse for edit systems interface. Drop-out compensator is standard, as are proc-amp presets.

So, when you are planning to buy your next TBC, call us for more information on the Tx2, the ideal choice.



A Subsidiary of ANDERSEN GROUP

Microt me, Inc., 1280 Blue Hills Avenue Bloomfield, CT 06002 Tel: (203) 242-4242 TWX 710-425-1165

VARI-TRAK $^{\bowtie}$ is a registered trademark of Microtime. DYNAMIC TRACKING, is a registered trademark of SONY Corporation.

Circle 140 on Reader Service Card



This year's gathering in Anaheim promises "Engineering Plus" ... and more.

By Steven Schwartz

ollowing the course set by last year's NAB Radio Convention, engineering topics are expected to dominate the technical sessions and seminars at the upcoming Radio '87 conference. The show will run September 9 to 12 in Anaheim and will be held in conjunction with NAB's popular Directional Antenna Seminar, which begins on September 8. Organized by noted antenna expert Carl Smith of Smith Electronics, this year's DA seminar will cover the theoretical aspects of directional antennas, as well as the latest updates on feeder and monitoring systems, operation, adjustment, maintenance, and applicable FCC rulings.

Other engineering highlights include a four-hour seminar on the NRSC standard, scheduled for September 11, with experts from the Committee who will examine the history of the standard and the reasons behind its adoption.

The NRSC will also discuss its new "RF mask" technology designed to cut down spurious AM emissions. The RF Radiation Regulation Compliance Seminar on September 12 should also be of special interest to engineers. The seminar will feature presentations by six speakers who have had considerable experience in dealing with FCC regulations and will provide attendees with information needed to conduct their own on-premise evaluations to comply with the FCC code.

Radio '87 officially begins on Thursday, September 10, with Radio America, an audio-visual salute to American radio stations highlighted by the presentation of a new series of awards, The Crystal Radio Awards for Excellence in Local Achievement. Last year's Radio Award winner Gary Owens will host the festivities and present the awards to ten stations with outstanding records of local identification.

More than 130 companies will be on hand in the "Celebration of Radio" Exhibit Hall, displaying the latest in radio hardware, software, and services. Likewise, there will be no shortage of workshops and sessions for radio management, programming, and sales personnel. Nearly 80 events are scheduled, covering a wide selection of topics-including Negotiating Skills, New Cart Machine Technology, How to Wring Hi-Fi from Ma's Bell, Show Prep, Programming Music for Diverse Audiences, New FM Technology, Future Trends in Computerization, and an FCC Town Meeting with members of the Commission.

Keeping with tradition, a number of familiar names and celebrities will also be in attendance. Rock 'n' roll personality Dick Clark will emcee the Radio Award luncheon on Friday, which will also feature an address by the 1987 Radio Award Recipient, veteran CBS News correspondent Douglas Edwards. You can also find Mutual's popular talk show host Larry King moderating a panel of well-known radio columnists as they discuss trends in radio programming in a special session titled "What's Hot-What's Not" on Saturday morning. Lastly, the show will end on a high note Sunday evening when the popular country-rock group Alabama performs at the Farewell Gala Dinner Celebration at the Hilton

Radio '87 Agenda

The following schedule highlights some of the events at Radio '87. For a complete list of sessions and workshops consult the NAB schedule at the show.

Tuesday, September 8

2:00-7:00 p.m. Engineers' Registration 5:00-9:00 p.m. Directional Antenna Seminar

Wednesday, September 9

7:30 a.m.-12:00 p.m. Directional Antenna Seminar (cont.) 12:00-8:00 p.m. Registration 1:00-5:00 p.m. Directional Antenna Seminar (cont.) 6:00-8:00 p.m. Welcome Reception 8:00-midnight Hospitality Suites Open

Thursday, September 10 7:30 a.m.-5:00 p.m. Registration 7:30 a.m.-12:00 p.m. Directional Antenna Seminar (cont.) 9:00 a.m.-10:30 a.m. Radio America & Opening Session 10:15 a.m.-6:00 p.m. Exhibits Open 11:15 a.m.-12:30 p.m. Negotiating Skills Ratings & Research Update Future Trends in Computerization A Manger's Guide to "People Law"

—Employees' & Stations' Rights & Wrongs

Radio '87 Exhibitors

Accu-Weather The Ad Team Advanced Broadcast Mamt., Inc. Aircraft Music Library Alden Elec./Zephyr Info. Svcs. All Star Radio AM Media Consultants American Image Productions American Medical Assn. Aribtron Ratings Co., Associated Press Broadcast Svcs. ATI-Audio Technologies, Inc. Automated Business Concepts Barrett Associates, Inc. BMI BPME Broadcast Audio Corp. Broadcast Electronics, Inc. **Broadcast Supply West** Cablewave Systems, Div. Celwave
Cal Switch CBSI/Custom Business Sys., Inc. Century 21 Programming, Inc. Charles Michelson Inc. Clayton Webster Corp. CNA Insurance Columbine Systems, Inc. Communication Graphics, Inc. Compusonics Concept Productions Continental Electronics CRN International Datacount Inc. Dataworld Decision Data Systems

Eventide, Inc. Federal Emergency Mamt. Agency **Fidelipac** Film House, Inc. Fireworks by Grucci, Inc. FirstCom Broadcast Svcs. Gentner Engineering Giant Boom Box HLC Harris Corp. Harte-Hanks Broadcast Dir. Mkta. Hazel's Fantasy Factory Holaday Industries, Inc. Howe Audio Productions, Inc. IDB Communications Group, Inc. IGM Communications International Tapetronics/3M Jefferson-Pilot Data Svcs. Jim West Co. Kalamusic Kavouras, Inc. Keepers LDL Communications, Inc. LeaseAmerica Corp. Media General Broadcast Svcs. Media Touch Systems, Inc. Metro Traffic Control Modulation Sciences Inc. Motorola Inc. AM Stereo Multi Ad Sycs. Music Director Programming Svce. NAB Public Svce. NAB/Science National Humanities Ctr.

Nautel

NPR Satellite Svcs. Programming Plus Radia Advertising Bureau, Inc. Radia Computing Svcs. RadicMail Register Data Systems Riviera Broadcast Leasing RSN Promotions Inc. Sacred Heart Program, Inc. Satellite Music Network Scarborough Research Schaler International Shively Labs Shure Brothers, Inc. Spanish Coast to Coast Specialized Business Systems Starmagic Radio Strata Marketing Systemation Tapscan, Inc. Telacast, Inc. Tennaplex Systems Ltd. TM Communications, Inc. TTC/Wilkinson Radio 2B System Corp. United States Advertising Svce. United Video, Inc. U.S. Air Force U.S. Army Reserve U.S. Tape & Label Weather Services Corp. Western Towers WFMT/Beethoven Satellite Net. Wheatstone Corp. WNTR Radio Zambelli Internationale Firew.

Radio's Newest Formats **AM Success Stories** 12:15-1:45 p.m. Exhibit Hall Lunch 1:45-3:00 p.m. Town Meeting with FCC Staff RF Maintenance for AM/FM Bullpen for Program Directors Power Marketing for the '90s 3:15-4:30 p.m. Audio Processing for AM & FM The Amazing Invisible Market, 35-64 Search for Executive Excellence 4:45-6:00 p.m. Cart Machine Technology Removing Electrical Interference 6:00-midnight Hospitality Suites Open

Friday, September 11

Dielectric Communications

Drake-Chenault Radio Consultants

7:30 a.m.-5:00 p.m. Registration 8:00 a.m.-12:15 p.m. NRSC Seminar 9:00-10:15 a.m. RAB General Session New & Improved Radio Stations— A Guide to FCC Radio Allocations Opportunities Program Sources Show Prep 9:00 a.m. Exhibits Open 10:00 -11:00 a.m. Exhibit Hall Coffee Break 11:00 a.m.-12:15 p.m. SRA Session Programming Music for Diverse Audiences How to Make \$100 Million in Broadcasting 12:30-2:15 p.m. Radio Award Luncheon

2:45-4:00 p.m. Using AM Synchronous Transmitters How to Wring Hi-Fi from Ma's Bell 4:00-6:00 p.m. Syndication Show & Reception 4:00-midnight Hospitality Suites Open

Saturday, September 12

7:30-10:15 a.m. RF Seminar 7:30 a.m.-noon Registration 9:00 a.m. Exhibits Open 9:00-10:15 a.m. Government Relations Sessions What's Hot, What's Not: The Press Looks at Radio How to Produce Your Radio Station 10:15-11:15 a.m. Exhibit Hall Brunch 11:15 a.m.-12:30 p.m. Effective Public Service Promotions Programming for Small Markets Producing Promotional Radio Material 11:15 a.m.-2:00 p.m. RF Seminar (cont.) 1:00-2:15 p.m. Emerging Hot New Sales Categories AM Quality: Does It Matter? 2:30 p.m.-3:45 p.m. Writing/Speaking Workshop for Engineers Power Radio—Radio News & Information 4:00-5:15 p.m. Research that Matters New FM Technology Maintaining Towers: The Lowdown on the Highup Connection 6:30 p.m. Farewell Dinner with Alabama

FCC Rules & Regulations

Comparative Renewal

By Harry Cole, Bechtel & Cole, FCC Counsel

Those of you who follow the intricate ballet of the Federal legislative process have probably been noticing the recent increase in discussions of the "comparative renewal" process. These discussions have been cropping up in the trade press in connection with several proposed amendments to the Communications Act of 1934 that are presently under consideration in the House and Senate.

The Communications Act, as interpreted by the 1945 Supreme Court in the case of Ashbacker Broadcasting Corp. v. FCC, requires that the Commission give reasonably equal consideration to applications that seek the right to utilize a particular frequency. Thus, where two or more applicants both apply for the same FM channel in the same town, the FCC must hold a comparative hearing before it can award the license to either applicant. By the same reasoning, each time an existing licensee files a renewal application, it is in effect asking for authorization to use, or to continue to use, its channel. Under the Ashbacker doctrine, the Commission must therefore provide others who might want to use that channel a reasonable opportunity to apply for it. When such applications are filed, they are entitled to a comparative hearing along with the renewal application—hence the term "comparative renewal."

The comparative renewal process has not been easy to implement by any means. However, the Commission—whether rightly or wrongly—has historically been extremely sensitive to the problems of incumbents caught in the comparative renewal process. In fact, in recent memory only two cases come to mind in which an incumbent lost its license as a result of that process, and one of those cases (Simon Geller) has since been reversed.

The way the Commission has usually placed its thumb on the scale of the comparative renewal process is the device of "renewal expectancy." This is an approach by which the FCC attempts to convert a comparsion of apples and oranges (i.e., a comparison of the incumbent's actual past programming with the challenger's proposed future programming) to a comparison of more equivalent factors. Also, it is intended both to assure that existing licensees are rewarded for subtantial past performance and to prevent, or at least reduce the risk of, any massive instability in the ownership of broadcast licenses.

The difficulty, of course, has come in defining exactly what level of "solid" or "substantial" performance is to be sufficient to warrant the grant of a renewal expectancy. The Commission has been unable to articulate any hard and fast standard along these lines, despite the fact that it has had a rulemaking proceeding underway for some six years to explore precisely that question. Instead. the FCC has historically muddled from one case to the next, reviewing the particular facts and circumstances of each case and, in virtually every one, concluding that a renewal expectancy was

If past is prologue, then, broadcasters have little to fear from the comparative renewal process. The FCC's demonstrated reluctance to take away licenses has, if anything, become more pronounced in recent years. The odds of losing a license in this kind of proceeding are thus extremely small.

Why the fuss?

Why, then, are industry representatives making such a big fuss about changing the Communications Act to eliminate the comparative renewal process? It appears that, notwithstanding the odds in favor of incumbent renewal applicants, there is a feeling in some segments of the industry that an even greater degree of certainty is desirable; that licenses should not be subject to risk of loss in any but the most egregious cases.

The comparative renewal process, however, has been in place for more than 50 years, and there was clearly some reason for Congress to adopt it in the first place and to refuse to change it since. That reason, of course, is Congress' (and the courts') perception that the risk of a potential challenge will prod broadcasters into providing their audiences with substantial programming. This, in turn, goes back to the fundamental theory that the airwaves are a national asset belonging to "the people" and licensees based on the licensees' promises to provide substantial service. Congress is just interested in maintaining some leverage over broadcasters. If the process is eliminated. Congress will substitute some alternate means of accomplishing the same legislative goal.

And that is where broadcasters seem to come up short in their efforts to abolish the comparative









The world of live on the scene coverage of ongoing news events is everchanging and growing, fueled by advances in technology and an increasing reliance on live coverage by television news departments. Since 1973, Nurad has been a major source of technical solutions to meet the needs created by this dynamic environment. Today Nurad is at the leading edge of microwave ENG technology, offering the broadcaster complete microwave systems capability including:

- Central ENG receive systems with frequencyagile receivers and digital remote controls
- ENG remote transmit systems with mastmounted power amplifiers and frequency-agile transmitters
- Helicopter ENG systems and automatic tracking capability
- Portable ENG transmit and receive systems

For more information about our state-of-the-art microwave ENG systems, call us at (301) 462-1700.

A DOVER COMPANY

The art of shaping sound.



Circle 142 on Reader Service Card



FM Antennas
FCC Directionals • Multistations
Rigid Transmission Line
Pattern Studies
Combiners

Shively Labs a division of Howell Laboratories, inc.

85 Harrison Rd Bridgton, ME 04009 (207) 647-3327 TWX-710-223-8910 SHIVELY BRGT call or write for more information

Circle 143 on Reader Service Card

renewal process. As of this writing it appears that the industry's lobbying effort is disintegrating over the question of what alternative provision(s) might be acceptable in return for the abolition of the current process. An obvious choice would be the inclusion, in the Communications Act, of specific programming performance criteria, which, if satisfied, would guarantee renewal. But such a provision would require each licensee to maintain detailed records of its programming in order to be able to demonstrate that it had complied with the statutory criteria. Also, it would require that the Commission involve itself in the review of programming to the extent that the FCC would have to doublecheck each licensee's program showing to satisfy itself that the criteria had been met.

Before you start to bemoan your continued existence in an industry plagued by the comparative renewal process, you may wish to stop and reflect a bit. As things stand, incumbent licensees already enjoy a substantial advantage in any comparative renewal proceeding since the FCC clearly prefers not to take licenses away. It thus remains for the licensee only to be able to satisfy the Commission that the station's past performance has been reasonably strong: that it aired, at times reasonably calculated to attract an audience, substantial nonentertainment programming directed to the peculiar problems and needs of the station's audience.

Keeping good book

Most broadcasters probably already provide programming sufficient to meet that standard. To the extent that a licensee does so, it is almost home free. The only remaining problem would be the ability to document that programming. With the elimination of the FCC's program log requirements, it is possible that many stations do not keep the kind of detailed program records that they used to. That could present a problem down the line because, in a comparative renewal proceeding, the Commission will be looking for hard evidence of the station's performance. Simply to offer vague general descriptions of program content and scheduling is unlikely to be persuasive. As you may recall, the Commission (at the prodding of the Court of Appeals) has dealt with this somewhat in connection with the obligation to maintain quarterly "issues/programs" lists setting forth in reasonable detail each station's issue-related programming. Again, though, the "issues/programs" list obligation is not one which is enforced stringently or frequently by the Commission, and it could be easy to neglect it until it is too late. To the extent that maintaining programming records is viewed as an inconvenience (or worse), it should be tolerated in much the same way that the cost of insurance is tolerated.

All of this is not to say that the comparative renewal process does not entail some continuing downside for incumbent licensees. Even if you have the best programming in the world, if a competing application is filed against your renewal you will still have to pay the litigation costs of defending your license. Those costs would not be insubstantial. Of course, you are permitted to continue to operate the station while the proceeding grinds on, but it would still represent a significant drain on your finances. You could cut things short by offering to settle the proceeding (usually by paying the challenger cash for dismissing its application). This smacks of paying ransom money and is, therefore, not wholly palatable, even though at times it appears to be the only way to take care of things.

Unfortunately, there is no effective way to prevent a comparative renewal challenge by a challenger interested primarily in settling out for cash. The law forbids the filing of applications for the purpose of achieving such a settlement, but it is invariably difficult, if not impossible, to prove with any precision what an applicant's real motives for filing might have been. Responsible broadcasters can take some comfort in the knowledge that they are not likely to be the target of a renewal challenge simply because the challenger will know that its challenge is likely to be successful if pressed through the FCC. The residual risk that a challenger might nevertheless file a doomed-from-the-start application is just one more risk which is inherent in the licensing system.

Proof in the programming

The bottomline here is that broadcasters probably do not need to fear a comparative renewal challenge as long as they are providing solid, issue-responsive programming and can prove it. Further, the better a licensee's programming performance, the less likely it is that the licensee will be the subject of a competing application to begin with. It could easily be argued that this is not a particularly difficult system with which to live. The alternative—i.e., complete freedom from the threat of a comparative renewal proceeding—may be cosmetically appealing. But the practical realities of the legislative process dictate that such freedom would almost certainly involve some trade-offs, including substantially greater governmental involvement in the day-to-day programming decisions of licenses. After all, if Congress wishes to assure substantial broadcast performance and if licensees are unwilling to live with the comparative renewal approach, which in effect allows licensees to regulate their own programming, Congress will have to take other steps to get what it wants. The question reduces to whether the industry is happier with the devil it knows, or the devil it doesn't know.


If you have any questions about the comparative renewal process (and steps you can take to minimize the risks of that process), you should contact your communications counsel.

BM/E



Circle 144 on Reader Service Card

New Equipment



GVG Unveils Video/Audio Fiber System

New from The Grass Valley Group is a low-cost fiber optic transmission system designed for the distribution of audio and video signals. The Series 87 EZ-LINK features both LED and laser transmitters for distribution up to 8 kilometers. Other features include an FM square wave carrier to eliminate distortion due to nonlinearity, S/N performance of 60 dB, 10 MHz frequency response, and NTSC and PAL baseband compatibility.

The system can be configured in an eight-module rack-mount tray or in a flexible two-module wall-mount unit.

Circle #200 on Reader Service Card



New-Generation Optimod from Orban

Improvements based on 2.5 years of user suggestions for the original Orban 8182A/SG TV stereo generator highlight the features of the new 8185A generator. New capabilities include a digital

baseband encoder, left and right inputs for audio processing, built-in calibration tone for Bessel null testing, improved peak-indicating metering, group delay equalization, and optimized noise-reduction circuitry.

In addition the 8185A can work in conjunction with any audio processor, not just the Orban 8182A, as was the case with the 8182/A. Circle #201 on Reader Service Card



CD Rings from Sims

Sims Vibration Dynamics has introduced a simple but effective device for reducing surface flutter of CDs—The CD Ring. Each ring is made of a rubber-like compound and attaches easily to the back side of a CD. Centrifugal force during the turntable rotation "pulls" at the ring and flattens out the disc, allowing the laser to read more bits of information. According to the company, helium neon laser tests revealed that the laser head tracks 30 percent better with the rings. Retail price is \$19.95 for a pack of 15 rings.

Circle #202 on Reader Service Card

Adams-Smith Boots Audio Edit Control Software


Adams-Smith has announced the availability of a new software package that allows all audio transport functions, including record-in and record-out, to be controlled from a CMX-style video editor.

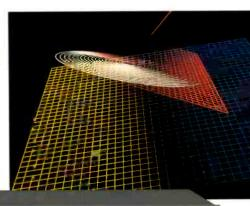
The software, sold as an option for the company's Model 2600 SI serial interface module, allows the module to be joined in tandem with an Adams-Smith SY tape synchronizer unit. This combination affords complete control of synch, cueing, and frame-accurate punch-in and -out of the audio transport from the video editor's keyboard.

Circle #203 on Reader Service Card

ShibaSoku














CM43A Flat Square 15" TABLE TOP MODEL

"TRUE MEASURE OF PERFORMANCE"

NEW HIGH RESOLUTION COLOR MONITORS

- 3 composite color video inputs
- RGB inputs
- Y/C input
- TTL digital input
- Pulse cross
- 600 lines horizontal resolution
- High quality comb filter (NTSC ONLY)
- Aperture correction
- Underscan
- Matched phosphors
- Available in NTSC or PAL

Shibasoku Co., L†d.

Head office: P.O.Box.6010. Shinjuku NS Bldg. 4-1. Nishi Shinjuku 2-chome. Shinjuku-ku. Tokyo. 163Japan. Tel:(03)349-1511 Fax.(03)349-1522 Singapore: Tel. 2746316/Seoul: Tel. 784-7020/Shanghai: Tel. 531164

Asaca / Shibasoku Corporation of America

12509 Beatrice Street. Los Angeles CA. 90066. U.S.A. Tel.(213)827-7144 Fax.(213)306-1382



Eckel Offers Acoustic Panels

Now available from Eckel Industries are textured functional panels (TFPs), which provide a convenient cost-effective method for muffling unwanted noise and upgrading the acoustic environment in the workplace, broadcast facility, or studio.

The TFP design incorporates a functional approach to noise control. Only a section of a wall or ceiling needs to be treated with a panel to achieve suitable levels of quiet. The panels' modular design also provides an unobtrusive and attractive decoration method. Sound absorption coefficients for the panels are .95 to .99 + over the 500 to 2000 Hz range.

Circle #204 on Reader Service Card



Otari Intros New Tech Line

Otari Corp. has announced the creation of a new product line—Otaritech—targeted at the broadcast and recording markets. The premiere product of the line, the TC-50 center-channel time-code/FM processor is an inexpensive method of adding time code capabilities to an audio tape machine. The unit retrofits to Otari two-track machines

like the BII, MKIII-2, and MX-5050, and allows $\frac{1}{4}$ -inch two-tracks to be synched to a videotape or film machine with stereo audio.

Circle #205 on Reader Service Card



Hipotronics Debuts Voltage Regulator Option

Hipotronics, Inc., is now providing optional individual output phase control to within ± 1 percent on the Peschel automatic voltage regulator (PAVR) unit. The regulator utilizes the patented Peschel variable transformer and is available in medium- to high-power models for a variety of broadcast and video applications.

Circle #206 on Reader Service Card

Microtime TBC Adds Beta Compatibility

Now users of BVW series VTRs can use the Microtime T-220 to time base correct the component output of VTRs that do not have a built-in TBC. All current BVW-20, -25, and -35 VTRs have Y, R-Y, B-Y outputs that are directly compatible with the T-220.

Standard features of the TBC include wideband component video processing, interpolated freeze, synchronizing, DOC, Vari-Trak, high-speed search to $\pm 40 x$, and component and composite outputs.

Circle #207 on Reader Service Card




Curl it, roll it, fold it or peel it. With NEC's DVE® System 10, video images are as flexible as a page in this magazine. Just push a button, flick the joystick and System 10 performs your page turns freely and smoothly. The system also offers wave, 3-D rotation, infinite perspective, cube-making and more.

THE FUTURE IS BUILT-IN

DVE System 10 not only puts you on the leading edge of video today. It gives you a secure spot in the future. The system is continuously software-upgradable and will run new effects developed by NEC.

By combining the System 10 with our VSR-10 video recorder, you enter a new realm of freedom in the production of complex



special effects. The all-solidstate VSR-10 uses VLSI chips to give you 34 seconds of memory and maintain original image quality.

Turn over a new page in your video productions by calling NEC today. Ask about our DVE System 10, the component version System 10C, and the powerful VSR-10 recorder.

DVE®: registered trademark of NEC Corporation.

For further information, please contact:

NEC America, Inc. Broadcast Equipment Division, 1255 Michael Drive, Wood Dale, Illinois 60191 Tel: 1-800-323-6656. In Illinois: 312-860-7600





After a two-year absence from the broadcast marketplace, the oncebankrupt **McMartin Industries** is being resurrected by Pollution Research Control Corp. The new management has assumed ownership of all assets and product lines, including the Super S technology. Company representatives have also reported that many of the past employees are back at their old jobs.

It was announced at a joint SIGGRAPH press conference that Cubicomp Corp. has signed a letter of intent to purchase the product line and assets of Vertigo Systems International, Inc., manufacturers of the V-2000 family of 3-D animation Systems. Cubicomp president Harry M. Taxin listed the fusing both of the companies' product lines as well as its engineering and creative staffs as key advantages of the acquisition, and added that "by combining the experience of our two companies, we are offering the industry a line of systems that is unprecedented in its breadth and creative potential." All this on top of the news of yet another revision of the sales agreement between Cubicomp and Ampex concerning the PictureMaker. Ampex's sales force will now provide a broad base of prospects for the 3-D system to be turned over to Cubicomp's specialized sales team. Previously, the companies shared the marketing of the PictureMaker.

Another Ampex agreement, this one a pack-out bundling program with Studer-Revox, has been expanded to include the new 1/4-inch Studer A807 analog recoder. Every 1/4-, half-, and one-inch A80 and A800 family recorder now comes bundled with a reel of Ampex Grand Master 456 tape.

Panasonic Broadcast Systems Co., the recently formed wing of Matsushita that handles sales and support of the company's M-II products, is undergoing an internal restructuring program to enhance the momentum of the product line. Essentially, the reorganization divides the company into four major divisions: sales;



A unique stock graphics library service is now being offered to television stations and production facilities from Flightspeed Graphics of Santa Clara, CA. The Stillstock-1 service. demonstrated at the BPME/BDA convention in Atlanta, is a tape library of 300 numbered and timecoded stock-house quality images of sunsets, scenic views, cities, sports, and more. Steve Matson, paintbox artist for Positive Video in San Carlos, CA, has used the Stillstock-1 images in conjunction with his own electronic paint system to produce high-quality graphics. The image pictured was photographed directly off a 13-inch RGB monitor from an original image mastered onto one-inch videotape. "The quality of the images," says Matson, "along with the ease of locating the specific image I'm looking for, saves me a lot of time and allows me to concentrate on creating the graphic rather than searching for the image." Available in any tape format, Stillstock-1 retails for \$1200, or about \$4 per image.

marketing, planning, and administration; product development, engineering, and service; and finance. All divisions will report directly to Stan Basara, Paṇasonic Broadcast Systems president and CEO.

Ten companies, eight U.S. firms and one firm each from Japan and the U.K., have become sustaining members of the Society of Motion Picture and Television Engineers (SMPTE). According to SMPTE Sustaining Members Committee chairman Edmund M. DiGiulio, The Alta Group, manufacturers of digital video production equipment; cassette duplicator manufacturers Dwight Cavendish; Christie Electric Corp., a powerrelated product supplier; camera accessory company Geocam Corp.; Montage Group, Ltd., manufacturers of a random access editor; and North American Philips Lighting Corp. are among the ten new members who, along with 240 other firms, provide financial support for the varied programs and objectives of the SMPTE.

Back to school: A variety of publications, from handbooks to product catalogs, have become available in recent months. Production facility professionals will be interested in getting a look at the new expanded version of the I.T.S. (International Teleproduction Society) Handbook of Recommendations and Procedures. This 350-page volume, edited by Doug Weiss of the D.C.-based Andre Perry Group, attempts to standardize operating practices industry-wide. According to Weiss, "The handbook is a tool designed

Business Briefs

for use by I.T.S. members and their clients . . . it helps clients make their way through the video maze, establishes uniform standards for incoming personnel, standardizes industry procedures, and expedites the movement of tapes between facilities." The handbook will be distributed free to Society members. Additional copies can be obtained through the International Teleproduction Society, Suite 21E, 990 Avenue of the Americas, New York, NY 10018; (212) 629-3266.

A new publication from audio equipment manufacturer Tascam, Understanding Synchronization, explores one of the hottest yet most misunderstood topics in pro audio—synchronized recording. The book attempts to serve as a concise reference for time-code oriented production, which grows as video and audio recording continue to merge. For a free copy, write to Understanding Synchronization, Tascam, 7733 Telegraph Rd., Montebello, CA 90640.

Focal Press, publishers of technical books for video, broadcasting, and cinematography professionals, has just issued its Fall 1987 catalog, replete with book descriptions and pricing information. New titles include publications on radio and television programming, documentary direction, and television news technique. Contact Kevin Kopp, Focal Press, 80 Montvale Ave., Stoneham, MA 02180; (617) 438-8464.

Four recent equipment catalogs: Rohde & Schwarz-Polarad's **Instrumentation Catalog features** specs grouped by application for easy reference ... Winsted's latest product listing features new editing consoles, tape storage systems, A/V carts, and Beta "TapeCube" units ... The new mini-catalog from For-A details its entire line of pro video products ... And Multiplier's "Batteries for Communications" catalog showcases over 400 power-related products, with 65 new units added this year. Consult BM/E's August issue ("The Source") for addresses and phone numbers.

Microwave Techniques, man-

ufacturer of high-power microwave equipment, has become a wholly-owned subsidiary of **Howell Laboratories**. The two Maine firms will join product lines in the broadcast coaxial and waveguide fields. **Shively Labs**, FM antenna manufacturer, is another broadcast-oriented division of Howell.

Satellite Information Systems Company (Siscom) has executed a newsroom software development contract with NBC News. The three-phase agreement includes development, evaluation, and licensing of the specialized software . . . A leasing program for the K40 character generator was announced recently by Philip K. Edwards, president of Knox Video. According to Edwards, the 58-key, 2.5-font machine will be available for one-to five-year terms.

Movers: Agfa-Gevaert recently opened a new U.S. office: 100 Challenger Road, Ridgefield Park, NJ... Also in Jersey, CMX

Corp. has relocated its East Coast sales office to 2460 Lemoine Ave., 3rd floor, Fort Lee, NJ 07024 . . . Pinnacle Systems, Inc.'s new office: 2380 Walsh Ave., Santa Clara, CA 95051 . . . Corporate HQ for Sennheiser Electronics has moved from Manhattan to 6 Old Vista Rd., Old Lyme, CN . . . Winsted has moved its offices and warehouse facilities to 10901 Hampshire Ave. South, Minneapolis, MN 55438.

And shakers: Wulf Gray is the new chairman of Amber Technology. Previously Gray was associated with Simon Gray, Inc., which was bought by Rank Industries, Australia . . . Charles A. Steinberg succeeds the retiring Arthur H. Hausman as Ampex chairman of the board. Steinberg had been president and CEO of the company; Max Mitchell will take over those duties . . . Kenneth Simmons moves up from VP and GM to president of Colorgraphics Systems.



Our customers say it best:

"Our Specialty Vehicles ENG van gives us maximum versatility for the best price around. Reliability has been great. I guess that's all you can ask for in a truck."

Frank Lilley, Operations Manager WICS-TV, Springfield, IL

With 60 years combined experience in designing and building custom vehicles, it's no wonder WICS-TV and a host of others are satisfied customers

All Specialty Vehicles vans are built from the ground up to our customer's

specification. No outside contractors. No delays. No costly rework. No middleman.

Call Specialty Vehicles for your next ENG, EFP, or satellite truck. Circle number 138 to receive our free vehicle brochure.

SPECIALTY VEHICLES, INC.

450 N. SOMERSET AVE. INDIANAPOLIS, IN 46222 TELEPHONE 317 638-5037

Circle 146 on Reader Service Card

		s Index		
Manufacturer	Page Circle No. No.	Manufacturer	Page Circle No. No.	Page Circ Manufacturer No. No.
AGFA Gevaert Alpha Audio Alta Group ANT Telecommunications ART - Applied Research 8	. 74 142 . 75 144 . 28 119	Ikegami Electronic	s 16 113 s 67 139	Philips Test & Measuring Instruments
Technology	4-35 122	Leader Instrument Leitch Video Ltd Logitek		Shibasoku
Camera Mart, Inc., The Canon U.S.A Comark Communications, Div. of Thomson-CSF . 6	11 108	Midwest Communi	69 140 cations15 112	Co
Continental Electronics/ Division of Varian Current Technology	60 135	NEC America, Bro Equipment Div Nurad	79 148	Tamron Industries
Datatek Corporation Dielectric Communications Digital Video Systems	61 136	Otari Corporation	9 107	Videotek Inc56 13
EEV	64 138	Paco Electronics U Panasonic Broadca		Ward-Beck Systems Cov. IV – Wheatstone Corporation Cov. III 15
Fidelipac Corporation Fujinon		295 Madisor		OFFICES Telex: 64-4001 William McGorry, Publisher
Fuji Photo Film U.S.A	53 131	Eastern State: 295 Madison Avenue New York, New York 212-685-5320 Telex: 64-4001 Michael Dahle Denise Lalonde	33 East Ce	Sunnyvale Rd. . 60611 Suite C .572 Saratoga, CA 95070
The	6 106	33A Station North Harro	w łA2 7SU England	Japan/Far East 2-14-20, Minami-Aoyama, Minato-Ku, Tokyo 107 Japan (03) 405 5118 Telex: 2427388

ONE THING WE DEPEND ON:



QUALITY IS EASY TO IDENTIFY.

The SP6 8-bus radio and television production console

This is the production console that our clients have long had on their wish list. It gives the radio and television production staff the flexibility and power required in today's fast paced facilities. The power of machine control logic and external module control. The power of variable frequency equalizer networks. The flexibility of mono and stereo effects buses. The simplicity of multi-track composition, and the sophistication of its control room and multiple studio communications and monitoring capabilities. A full series of accessory control panels, clocks, timers, turret components and furniture configurations complete the package. The SP6 is compact, comprehensive and dependable.

One thing you can depend on is Wheatstone.



Ward-Beck's Ubiquitous ST!

No matter what size the market - Chicago to Shreveport New York to Seoul, Vancouver to Greenville - the versatility of Ward-Beck's ST Stereo Console is unsurpassed.

Flexible 24, 36 or 48 channel configurations can meet every need and fit every budget.

Available features... • 4-Band EQ • Integral Routing Switcher • Central Microprocessor Controller • Programming Skyboard • Alpha-Numeric Displays • Peak Monitor/Annunciator • Audio-Follow-Video Interface.

Talk to us! Discover how affordable Super-Quality can be!

