

Grand Ole Old Old

PRODUCING STEREO: MTS' Second Stage

> Also in this issue: Image Processing = Post-Production Audio TBCs = Film-to-Tape



Studer 961/962: Small Wonder

It's a wonder how a console so small can do so much ... and sound so good!

The Swiss have a special talent for making great things small. A case in point: the new 961/962 Series mixers from Studer. In video editing suites, EFP vans, remote recording, and radio production, these compact Studers are setting higher standards for quality audio.

Sonic performance is impeccable throughout, with noise and distortion figures well under what you'd need for state-of-the-art digital recording. By refining and miniaturizing circuits developed for our 900 Series production consoles, Studer engineers have squeezed world-class performance into suitcase size.

The 961/962 Series is fully modular, so you can mix-and-match modules to meet your requirements. The 961/962 features stereo line level input modules with or without 3-band EQ, plus mono mic/ line inputs and master module with compressor/limiter. Other choices include a variety of monitor, talkback, auxiliary, and communication functions. The 961 frame holds up to 14 modules, the 962 accepts up to 20.

Other new features in the 961/962 Series include improved extruded guide faders, balanced insert points, FET switching, electronic muting, Littlite® socket, and multifrequency oscillator.

Thanks to its light weight, DC converter option, and sturdy transport cover, you can put a 961/962 mixer on the job anywhere. And, with Studer ruggedness and reliability, you can be sure the job will get done when you get there.

Packed with performance and features, 961/962 consoles will surely

make a big splash in audio production circles. Small wonder. Call your nearest Studer representative for more details.



With snap-on cover, mixer is road-ready in seconds.



Studer Revox America, Inc. 1425 Elm Hill Pike/Nashville, TN 37210/(615) 254-5651

New York (212) 255-4462 • Los Angeles (818) 780-4234 Chicago (312) 526-1660 • Dallas (214) 943-2239 San Francisco (415) 930-9866 GO WITH THE WINNERS.


DYNAMAX CTR100 SERIES

"We installed Dynamax CTR100s at KIIS-FM, #1 in Los Angeles. We plan to make Dynamax Cart Machines standard equipment at all our stations."

> Joe Dorton President Gannett Radio

BROADCAST PRODUCTS BY FIDELIPAC®

Fidelipac Corporation
P.O. Box 808
Moorestown, NJ 08057 U.S.A.
609-235-3900 TELEX: 710-897-0254
Toll Free 800-HOT TAPE



Makegood? What's a makegood?"

How soon they forget.

All those people from Anchorage to New York who already use Sony Betacart[™] Systems.

They forget about downtime. They forget about on-air backup systems. And they forget about ad agencies demanding damngood makegoods.

Why?

Betacart is the smart cart machine.

Microprocessors keep constant track of forty cassettes. They maintain system alignment. They run self-check diagnostic routines.

And Betacart's simple operation not only prevents human error, it prevents human boredom.

Technicians at KDNL, St. Louis use their Betacart to put snap into station breaks. For station IDs they shoot logo artwork, add movement with digital effects and air the cassettes through the Betacart. Now there are no more dull title cards at KDNL.

At WDBJ, Roanoke, commercial delivery has improved dramatically. So has the picture quality of the spots.

Carl Guffey, director of operations, reports: "The sales staff is happy, traffic is happy, the engineers are happy and the general manager is ecstatic."

Want to improve your station's commercial outlook? Put the Gold Standard to work for you.

Call Sony Broadcast at (201) 833-5231. SC



If it's worth doing, it's worth doing D crown.

We did it right.

It's no surprise that when the key engineers of our PZM® microphone technology set their sights on combining the benefits of the boundary effect with unidirectionality, the fruits of their efforts would be nothing less than superior.

After all, Crown has been leading the way in boundary technology longer than anyone in the industry. And, like the PZM project, our commitment to developing the 'premiere'' unidirectional,

surface-mounted microphone rings true. Introducing the PCC[™]160

Phase Coherent Cardioid from Crown.

Designed for easy mounting on a boundary surface, the PCC-160 utilizes a subminiature supercardioid mic capsule to create a directional pattern which improves gain-before-feedback, reduces unwanted room noise and rejects sounds from the rear.

For stage reinforcement, podiums, news desks, or for hiding in sets, the PCC-160 offers superior performance.

And because the microphone is mounted on a boundary, direct and reflected sounds arrive at the diaphragm in-phase. The result...wide, smooth frequency response free of tonal coloration or unnatural sound which can occur with conventional microphones.

Self-contained electronics eliminate the need for a sometimes awkward in-line preamp box. The PCC-160 can be powered directly from the console or other remote power source. Or if battery power is convenient, a battery supply unit can be inserted anywhere in the mike line ... right up to the console or mixer.

For maximum flexibility, the PCC-160 features an exclusive three-way "bass tilt" switch which allows you to tailor, up or down, the lowend response for special applications or unusual boundary sizes.

Due to its low profile and "go away gray" finish, the PCC-160 microphone becomes nearly invisible in use, making it ideal for the stage, newsroom or lectern top.

But beneath its cloak of dark gray, the PCC-160 is protected by a heavy-gauge, all-steel body, tough enough to stand up to even the most severe abuse.

The PCC-160. A microphone meeting the needs of today's sound professional with today's most advanced technology.

We did it right. Call or write for more information and complete specifications.



Crown International, 1718 W. Mishawaka Rd., Elkhart, IN 46517 (219) 294-8000.



Publishing Director Charles C. Lenz, Jr. **Editor Emeritus** James A. Lippke

Publisher William McGorry

Senior Editor Eva J. Blinder Associate Editor **Judith Gross** News Editor **Douglas Damoth** Copy/Research Editor Michael Starr Contributing Editor Bryan D. Boyle

FCC Counsel

Bechtel & Cole

Broadcast Financial Consultant Mark E. Battersby Special Projects Editor C. Robert Paulson

Creative Director Mark Rogan Art Director **Raoul Norman-Tenazas** Assistant Art Director **Raymond Wong**

Production Director Nick Tartaglia Production Assistant

Barbara Mendelsohn

Executive Assistant Sharon Porges

Marketing Services Shannon M. Riley

Controller Michael J. Lanni Assistant Controller

Andrea Bettke

Reader Service Coleman Hough

BROADBAND INFORMATION SERVICES, INC. 295 Madison Ave., New York, N.Y. 10017 212-685-5320, Telex: 64-4001

Publishers of:

-Broadcast Management/Engineering BM/E's World Broadcast News



BM/E BROADCAST MANAGEMENT ENGI-WBPA BERING (ISSN 0005-3201) is published monthly by Broadband Information Services Inc. BM/E is circulated without charge to those responsible for station operation and for specifying and authorizing the purchase of equipment used in broadcast facilities in the U.S. and Canada. These facilities include AM, FM and TV broadcast stations, CATV systems, ETV stations, networks and studios, audio and video recording studios, telecine fa-cilities, consultants, etc. Subscription prices to others \$24.00 one year, \$60.00 two years. Foreign \$36.00 one year, \$60.00 two years. Air Mail rates on request. Copyright 1985 by Broadband Information Services, Inc., New York City. Second class postage paid N.Y., N.Y. and additional mailing offices.

mailing offices. POSTMASTER: send address changes to BM/E Broadcast Management Engineering, 295 Madison Ave., NY, NY 10017

TEK'S NEW 1710B: THE BRIGHTEST IDEA IN WAVEFORM MONITORING.

One-of-a-kind capability in a new waveform monitor that's easy to use and afford!

The Tek 1710B has all the essentials for reliable, consistent monitoring of your video signal. For example, it includes the first-ever burst phase indicator found in a waveform monitor. This special new color display indicates if burst is properly set: a green light means it's right!

Operating simplicity anyone will appreciate. The front panel controls of the 1710B are logically grouped and labeled for fast, easy handling. And the high quality Tektronix CRT offers a sharp, bright trace sc it's easy to see.

You get outstanding versatility and Tek quality in a convenient, compact package that fits in half a rack. DC power operation can be installed and used with a battery pack for fully portable operation in the field. If you see a place for a cost-effective waveform monitor in your operation, you owe it to yourself to see the 1710B. Available in both NTSC and PAL versions, the 1710B is our most economical answer yet to improving picture quality through video waveform mon toring.

For a look, contact a Tektronix Professional Video Dealer, or your local Tektronix Sales Engineer, listed in major-city directories.



BEHIND THE SCENES IN QUALITY TELEVISION



Circle 104 on Reader Service Card

Create a room



DIRECT

with a view.

We'd like to open your eyes to the incredible REV-1 digital reverb. Because it gives you unheard-of control over virtually all reverb parameters. And something that has never been

seen in any type of reverb: the capability to "look" at the sound as well as hear it.


The remote unit that controls the nineteen-inch rack-mountable unit has a lighted highresolution LCD display that graphically depicts the results of the adjustments you make.

So getting just the right reverb sound is no longer a question of trial and error.

The logical grouping of the parameter controls on the remote also makes it easy to create any effect you like. Then store it in any of 60 memories for instant recall.

The remote also contains 9 additional RAMs so you can store programs and carry them with you to use anywhere there's an REV-1.

And there are 30 additional ROMs with factory preset sounds. Many of which can be completely edited (as can the user-programmed sounds) by using the LEDs to tell you the set value or indicate in which direction to move the control so you can easily and precisely match the value of the originally programmed sound.



"MEMORY TITLE" display showing the titles of internal ROM memories

And the sound itself is far superior to any other digital reverb. The REV-1 uses specially developed Yamaha LSIs to create up to 40 early reflections and up to 99.9 seconds of

> subsequent reverberation. So the effect can be as natural (or unnatural) as you want it to be.

> We could go on about the REV-1. Tell you about its 44.1 kHz sampling rate that provides a full 18 kHz bandwidth to prevent the natural frequency content of the input signal from being degraded.

> How it has a dynamic range of more than 90 dB for the delay circuitry and more than 85 dB for rcuitry

the reverb circuitry.

But why not take a closer look at the REV-1 at your authorized Yamaha Professional Audio Products dealer. Or for a complete brochure, write: Yamaha International Corporation, Professional Products Division, P.O. Box 6600, Buena Park, CA 90622. In Canada, Yamaha Canada Music Ltd., 135 Milner Ave., Scarborough, Ont. M1S 3R1.







NOVEMBER 1985 VOLU

48

68

77

VOLUME 21/NUMBER 11

FEATURES

PRODUCING STEREO MTS' SECOND STAGE

As MTS quickly becomes an essential competitive tool in market after market, broadcasters are encountering various problems in instituting stereo audio, and have had to take on the role of pioneers . . . by Robin Lanier

TIME BASE CORRECTION **59** COMES TO AUDIO

More than ever, time base correctors are in demand.

... by Judith Gross, Associate Editor

POST-PRODUCTION BRIDGES THE GAP

With many of the capabilities of the largest post-production systems, the new midsized video editors are displaying their versatility in a variety of applications ... by Eva J. Blinder, Senior Editor

UNDERSTANDING COMPONENT VIDEO

. . . by S. Merrill Weiss

TELECINE TECHNIQUES 89 RETAIN FILM SUBTLETIES

To preserve the intentions of the filmmaker during the video transfer process, the three networks and cable television are making extensive use of the latest generation of production telecines . . . by Russell McMurtray

FACILITIES DESIGN AND **97** ENGINEERING: PART 16 PLANNING THE NETWORK RADIO PLANT

... by Maurice W. Wasserman and Janet Waterhouse

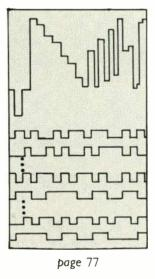
RADIO'85 SCORES SOME 109 SUCCESSES IN DALLAS

. . . Staff Report

AT EXPANDED RTNDA **II3** SHOW, SPOTLIGHT SHINES ON COMPUTERS, SATELLITES



page 48



DEPARTMENTS

Editorial FCC Take Heed

14 Broadcast Industry News

3 RADIO PROGRAMMING AND PRODUCTION : WSM Presents a Night at the Opry

This month, WSM, Nashville will celebrate the sixtieth anniversary of its most acclaimed show, the nationally famous Grand Ole Opry . . . by Eva J. Blinder

4I TELEVISION PROGRAMMING AND PRODUCTION: Louisiana Stations "C-Band" Together

Six Louisiana stations, five of them NBC affiliates and one CBS affiliate, decided to split the cost of SNG rental while covering the trial of governor Edwin Edwards . . . by Judith Gross

II7 FCC Rules and Regulations

121 Great Ideas Notebook Exact Time Check for Automated Stations



127 Business Briefs

128 Advertisers Index



. . . Staff Report

TEN REASONS TO CHOOSE THE NEW WESTAR CONSOLES FOR VIDEO/TV/FILM:

1. NEW DESIGN. State-of-the-art design for stereo and multitrack production.

2. EXPANDABLE. Available from 16 inputs up to 80 inputs, now-or later. The Westar frame is even field-expandable.

3. AUTOMATION. IDF Intelligent Digital Faders with three levels of automation. Field retrofitable.

4. INTERFACING. Easy interface with video editing systems and TV facilities.

5. CHOICE. Easy interchange of three types of equalizers and three types of microphone preamplifiers, in the studio.

6. FLEXIBLE. Console layout and patchbay location may be custom ordered without custom pricing.

7. COMPUTER CONTROL. Optional microprocessor controlled input/output stereo routing/mixing switcher.

8. **SUPPORT.** Regional service centers for quick and courteous support. New York City, Nashville, Los Angeles, and Toronto.

9. MADE IN USA. Engineered and manufactured in the United States by Quad Eight as a member of the Mitsubishi Pro Audio Group in their new 45,000 square foot Los Angeles facilities.

10. DEPENDABLE. Under the \$8 billion strong Mitsubishi Electric umbrella, Quad Eight is the most solidly backed of all professional console makers.

For more information, please call or write.

MITSUBISHI PRO AUDIO GROUP

DIGITAL ENTERTAINMENT CORPORATION Headquarters: 225 Parkside Drive, San Fernando, CA 91340 • Phone (818) 898-2341 • Telex 311786 New York: Suite 1530, 555 W. 57th Street, New York, NY 10019 • Phone (212) 713-1600 • Telex 703547 Nashville: 2200 Hillsboro Road, Nashville, TN 37212 • Phone (615) 298-6613 Canada: 363 Adelaide Street E., Toronto, ONT. M5A 1N3 • Phone (416) 865-1899 United Kingdom: 1 Fairway Drive, Greenford, MIDDX UB6 8PW • Phone (01) 578-0957 • Telex 923003



The Westar 8300 Series at Hanna-Barbera Productions, Hollywood

WESTAR 8000 SERIES

8100 Series • TV Stereo 8200 Series • Video Sound Post Production 8300 Series • Film Sound

EDITORIAL

FCC Take Heed

Back in May we offered some food for thought on the current role of the FCC in serving the broadcast industry. At issue was a radical rate restructuring which would, in effect, tax broadcasters to finance the Commission. We questioned, at the time, whether the FCC was in fact responding to the needs of broadcasters, and what radio and TV stations could expect to get for the extra dollars they were being asked to contribute.

Now, six months later, the FCC has restructured licensing fees amid NAB protests, but still intends to raise more than half of its income by dipping into broadcasters' pockets. The questions we raised then are still valid now, perhaps more so, in light of the failure to come through with a satisfactory "must-carry" policy.

We asked our readers to participate in a straw poll, an "FCC vote of confidence," voting either "yes," the FCC is doing an adequate job of serving the industry and should be allowed to levy its proposed tax, or "no," it does not adequately represent those needs and should not be allowed to support its activities with the tax. The response was definitive, and the FCC would do well to take it to heart.

Of the 101 responses we received, 94, or a clear majority, voted that the FCC was not doing an adequate job. Only seven responses said that they were. Most of the votes, it should be noted, came from chief engineers or major members of the engineering staffs, and presidents and general managers of stations, in that order. In light of the recent weakening of the Commission's technical section, the responses from engineers should inform the FCC that a restructuring of priorities may be more necessary than a restructuring of rates.

While this may be bitter medicine to swallow, the FCC would do well to get more in touch with those who are directly affected by its policies—or lack of them. Our straw poll was only a thin slice of the whole pie, and we can only wonder how many more dissatisfied broadcasters there might be, industrywide.

As for those who took the time to respond, we urge you to go beyond this poll and make your feelings known to the commissioners, and to your federal legislators.






The Moseley PCL-606/C. Totally Transparent.

You're scrupulous about quality.

You're running compact discs mastered on digital equipment. You've bought the best console



PCL-606/C Transmitter.

Cover removed. Note easy access to all critical adjustments and modular construction.


you can afford. Your processing equipment is state-of-the-art. Your RF plant is clean as a whistle.

Don't compromise now!


Deliver your signal with the only STL that's totally transparent. The composite stereo PCL-606/C. Or the mono PCL-606.

Find out why Moseley STLs outsell all others in every major market. Contact Moseley Marketing, or your Authorized Moseley Distributor.

Moseley Associates Inc., 111 Castilian Drive, Goleta, California 93117, (805) 968-9621, Telex: 658-448, Cable: MOSELEY



CAMERA MART VIDEO SYSTEMS PERFORMS AT THE VAN CLIBURN PIANO COMPETITION.



Pianist: David Buechner

Of all the videotape production systems that could have been chosen to produce the Van Cliburn Piano Competition, the production team picked Camera Mart's Super System II for editing and the Betacam camera system using the innovative Ikegami HL-95 camera.

Why select a New York supplier for a job in Fort Worth, Texas? With only 48 hours between announcement of winners and airdate, the producers had to have a fully portable, self-contained professional system on location. And they knew they could count on Camera Mart to deliver it—anywhere in the world.

Where are you shooting next?

A Bill Fertik/Robert Dalrymple Production 🗆 Robert Dalrymple, Executive Producer Bill Fertik, Director/Writer 🗆 Brian Williams, Editor



The **Camera Mart**, Inc. 456 West 55th Street, New York 10019 • (212) 757-6977 Telex: 275619/FAX (212) 582-2498 305 Vine St., Liverpool, NY 13088 • (315) 457-3703 Sales • Service • Rental


The affordable, portable editing system. At Camera Mart.

"Super System" is a fully portable ¾-inch A–B Edit System based on the Convergence Edit Controller. It is completely selfcontained, can be rolled from room to room and shipped anywhere in the world.

Open the cases, plug in and you're ready to power up in a matter of minutes.

It has one BVU-800 and one BVU-820 as source machines feeding one BVU-800. Other configurations are available employing combinations from halfinch through one-inch.

The Editor is supported by two TBC's, time code, dual floppy disk drives, high-speed printer, switcher, and audio mixer. Monitoring includes dual 8-inch color monitors, one 12-inch color monitor, wave-form monitor/ vectorscope, data display



monitor, and 2-channel audio system. All permanently mounted and pre-wired.

"Super System" was built for Camera Mart rentals by the Systems Division of Camera Mart. You can rent it from us or have one built to your specifications.

It's new, and, as you'd expect, it's available right now from Camera Mart.

The more you know about video, the more you can rely on Camera Mart.



broadcast industry NEWS

McKinney Theorizes Major AM Changes

The FCC has started work on a full report on the engineering, legal, and economic options for potentially dramatic changes in the AM industry.

Speaking at a recent IEEE broadcast symposium in Washington, DC, FCC Mass Media Bureau chief James McKinney prefaced his remarks by saying that they were "more philosophical" than a statement of new policy, but in his conclusion he revealed that he has already asked the Commission's Policy and Rules Division "to turn their attention to the present state of the AM band," and that a forthcoming report will "include options for future rulemaking."

The FCC bureau chief detailed the following changes he said the Commission would make if "we had the ability to start fresh with AM":

• Get co-owned AM/FM stations to duplicate programming (though McKinney believes not all would do so).

• Strike the duopoly rule for AM. "Why would we prohibit the overlap of groundwave signals by the same owner if we wanted to fully utilize the primary advantage of AM—extended range of signal coverage?"

• Permit the use of synchronous transmitters or satellite AM stations on different frequencies covering a whole region. "It is entirely feasible today to build multiple AM transmitters along a narrow corridor (say, 1-95 from Washington to the North Carolina border)."

• Concerning clear channels, create a limited number of "super-power" AMers covering large sections of the country day and night; limit or abolish clears for more regional service; allow clears to operate during the day in more areas.

McKinney also discussed AM's current difficulties, noting that AM stations have slipped in the ratings competition with FM stations in almost all markets and suggesting that, due to spectrum limitations, AM will never be able to win in the head-to-head combat for music listeners "broadcasters seem to want."

Another growing threat—one to the AM bandwidth itself—is noise from



New Automated Audio For Video Studio

National Video Center/Recording Studios in New York City has built its second audio for video sweetening room, fully automated with 24-track capability. The room is equipped with Crown-driven, trackmounted Urei 813 B Time Aligned speakers and provides natural stereo acoustics so no monitor equalization is needed. The video monitor is also moveable. Audio Kinetics' Q. Lock is usually used for overall control; other features are ¼-inch center track time code, Sony Pro Audio's automated 500 console, and Ampex ATR-100 recorders.

computers, telephones, and light bulbs, said McKinney. The Commission has already proposed revisions to rules covering many of those devices, but the NAB's Science and Technology Department has recently reported that RF light bulbs have no radiated emission limit of any kind for frequencies below 30 MHz. An NAB survey on that subject was due out shortly after press time.

The Mass Media Bureau chief issued a warning on another technical problem he suggested may be contributing to AM's loss of audience. "Many of the directional antennas arrays installed in the 1950s and many of the ground systems buried in the 1940s are so severely deteriorated . . . that complete rebuilds are probably required."

RCA Broadcast Div. Closes its Doors

Bowing to stiff foreign competition and continuing losses, RCA Corporation has announced that it will phase out its Broadcast Systems Division, a major supplier of television cameras, transmitters, and other products. The division reportedly lost \$74 million in 1983 and \$15 million last year. Ironically, the announcement came less than a month after RCA garnered an Emmy Award for its CCD-1 solid-state ENG camera, a recent introduction, which it had promoted as a new era in video imaging.

According to Andrew M. Hilliard, manager, advertising and promotion for Broadcast Systems, the decision by the corporation's board of directors took employees by surprise when it was announced Thursday, October 3.

"Up until that point," he said, "we were optimistic that things were turning around." RCA recently had rehired a number of key sales and marketing employees and appeared poised to boost its flagging broadcast business until the sudden announcement.

RCA had supplied broadcasters since the industry's inception, although broadcast equipment was a small part of its overall business, which includes consumer products, satellite construction and communications, and the NBC broadcasting network. RCA products Midwest and Ikegami give you super performance on the road

IKEGAM

120

To cover those on-the-road events that mean big ratings, you need a mobile unit that delivers a top-quality performance everytime. So, at Midwest we equip our M-1, M-20 and M-24 Mobile Units with tough, dependable Ikegami ITC-730A and ITC-730AP Color Cameras.

XCI

Every feature of the ITC-730 Series meets Ikegami's high standards of quality and reliability. These professional 3-tube cameras have excellent ENG and EFP capability and the performance of these economical, easy to handle cameras surpasses that of many studio cameras that cost a lot more.

The ITC-730A and ITC-730AP Color Cameras use the same lens mount as the ITC-350, SC-500, HL-83, HL-95, and HL-79, making lens interchangability possible. Your choice of pickup tubes – Plum-

Plumbicon® Registered Trade Mark of N. V. Philips

bicons[®] in the ITC-730AP or Saticon IIs[®] in the ITC-730A – make these rugged yet lightweight color cameras the perfect choice for the budget-minded professional.

And 1985 marks Midwest's 25th year in integrating superior equipment like Ikegami Cameras into comprehensive systems like the M-1, M-20, and M-24 Mobile Units. So, we have the expertise to custom design a unit that fits your needs perfectly. In addition, as one of the largest distributors in the nation, we can deliver a fully equipped mobile teleproduction unit on time and on budget.

If you want to improve your ratings by covering on location events, contact the company that specializes in giving super performances on the road. Call 800-543-1584 and order a Midwest Mobile Unit with Ikegami Cameras.

Saticon® Registered Trade Mark of Hitachi Ltd.

Circle 109 on Reader Service Card

MIDWEST
Communications Corp.
One Sperti Drive Edgewood, KY 41017 606-331-8990

NEGUNI

M24

444	0000	
Edgewood, KY	Louisville, KY	Virginia Beach, VA
60 <mark>6-33</mark> 1- <mark>899</mark> 0	502-491-2888	804-464-6256
Columbus, OH	Lexington, KY	Richmond, VA
614-846-5552	606-277-4994	804-262-5788
Dayton, OH	Charleston, WV	Roanoke, VA
513-435-3246	304-768-1252	703-980-2584
Cleveland, OH	Nashville, TN	Charlotte, NC
216-447-9745	615-255-2801	704-399-6336
Toledo, OH	Knoxville, TN	Washington, D.C.
419-382-6860	615-687-9515	301-577-4903
Pittsburgh, PA	Bristol, TN	Miami, FL
412-364-6780	615-968-2289	305-592-5355
ndianapolis, IN	St. Louis, MO	Tampa, FL
317-872-2327	314-569-2240	813-885-9308
Detroit, MI	Kansas City, KS	Orlando, FL
313-689-9730	913-469-6810	305-898-1885
Grand Rapids, MI	Atlanta, GA 404-875-3753	

NEWS

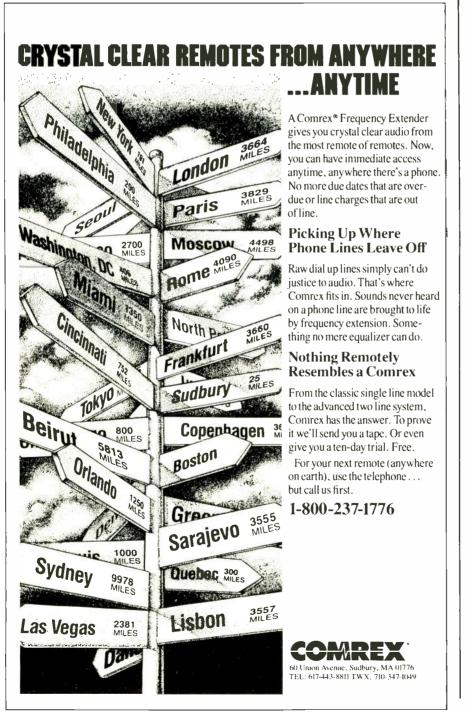
are in use at hundreds of stations and broadcast-related facilities.

Hilliard said that RCA "will honor and fulfill all its contracts and will provide warranty service and technical support" for products already in the field. All Broadcast Systems manufacturing functions ceased immediately, but existing inventory will continue to be sold.

In addition, RCA will attempt to find a buyer for certain portions of the broadcast business, including the transmitter and antenna operations. About 500 employees of the Broadcast Systems Division, based in Gibbsboro, NJ, will be displaced by the division's closing. RCA plans to try to place "as many as possible" in other divisions, according to Hilliard.

60 Hz HDTV Clears Another Hurdle ...

A worldwide HDTV standard is substantially closer since an International



Radio Consultative Committee (CCIR), group adopted the 60 Hz NHK standard for recommendation to the crucial Plenary Assembly next year. The major obstacle remaining appears to be European concern over transmission.

An Interim Working Party of the CCIR was responsible for the advancement, which occurred despite the failure of a European Broadcasting Union meeting to reach a consensus on the standard. At the EBU meeting, British representatives insisted that not enough was known about transmission of the NHK standard. Fortunately, at a subsequent meeting the CCIR group was able to note this exception while still approving a "draft recommendation" for the next level of talks.

Those were scheduled, as of press time, for late October in Geneva between the U.S. State Department and other governments, who were supposed to directly address the political and economic issues of HDTV. Robert Hopkins, executive director of the Advanced Television Systems Committee, which represented the U.S. at the successful Working Party, said he had "very high hopes" for the NHK standard being approved at this last meeting and also for its going on to adoption at the CCIR Plenary meeting next spring.

Hopkins noted that the reservation about transmitting the 60 Hz standard is designed to buy time for brief studies, and that all parties involved have said they want a world standard. The CCIR recently released a message from a senior Soviet Union broadcasting official, stating that that country "strongly supports" a world HDTV standard and will be flexible about the standard it had already proposed.

... And Motivates 30 FPS Film Study

With HDTV aimed at a 60 Hz standard and video becoming the fate or salvation of more and more movies, SMPTE has organized a study group to see whether changing film's 24 frame rate to 30 is possible.

The main factor tending to hinder such a decision is economics, according to Edmund DiGiulio, the study group chairman and president of Cinema Products Corp. "Nobody will be keen about spending 25 percent more for stock," he observes, and adds that someone would have to pay to convert film equipment. "The real question is,

16 BM/E NOVEMBER, 1985

The ProCam[®] Video Camera with Plumbicon[®] tubes at Saticon[®] price.

6720

JVC's experience – and success – in designing the highest quality and reliability into compact video production cameras is unmatched. Now, continuing this tradition of high performance at an affordable price, JVC has brought a "highend" teleproduction

camera within the financial reach of production people often victimized by modest budgets. This time, it's ProCam 320.

What a package!

SENSITIVITY. ProCam 320 features three, 2/3" Plumbicon pick-up tubes for incomparable picture quality. A refined f/1.4 prism optics system provides horizontal resolution of better than 600 lines at center. A 2H vertical contour correction circuit further assures in age clarity. And minimum illumination measures only 38 lux (3.6 fc) at f/1.7, permitting shooting even in limited or artificial light.

A video S/N ratio of 57 dB. Color framing output signal (RS-170A). A split field color bar generator for consistent color reference. A genlock circ_it for maintaining a stable picture while switching or mixing with other signals locked on the same source.

EASY OPERATION. Several 8-bit data memory chips offer operator conveniences for quick set-up and consistent performance. These include: Auto centering, auto-black balance and auto-white balance, auto black level stabilization and auto beam control circuits. Matrix masking for true color reproduction and automatic protection for the pick-up tubes are a few of the many features standard on this new camera.

versatility. Easy portability. Outstanding performance in low-level lighting. High degree of automation. An extensive selection of options and accessories combine to make the ProCam 320 suitable for both studio production, EFP or ENG; or, indeed, to any application, anywhere, mat calls for top quality viceo production while staying within a tight buoget.

PROCAM TECHNICAL SUPPORT. Your ProCam sales representative will be happy to explain the availability and calibre of the ProCam technical support program.

For a demonstration of the ProCam 320 Video Camera, a 320 Spec Sheet, or JVC's complete cataloc, ca I, toll-free:

1-800-JVC-5825

JVC Company of America Professional Video Division 41 Slater Drive, Elmwood Park, N.J. 07407 JVC CANADA Scarborough, Onc

 1984 JVC Company of America ProCam is a tracemark of US JVC CORP.
 Plumbicon is a registered trademark of North American Philips Corp.
 Taticon is a registered trademark of -itach Denshi, I.td.



NEWS

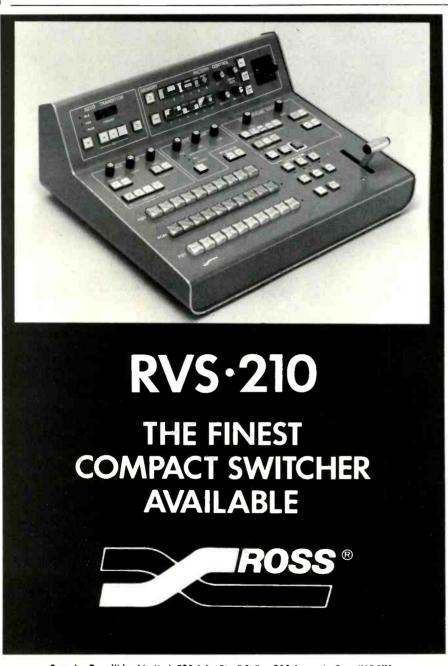
do the economics of the situation make it viable?"

Although "nothing is technically unfeasible" about the increased rate, DiGiulio stresses that any thinking at this point is tentative and merely based on several suggestions which have been made at the "knock-down, drag-out" discussions over HDTV standards.

Chief among incentives for adopting a 30 frame rate, DiGiulio feels, is HDTV, with its 60 Hz rate and aspect ratio matching film's. The film industry is increasingly reliant on video distribution markets, and a widespread HDTV system would make flicker and picture quality problems more obvious. A 30 frame rate, DiGiulio notes, offers the "enhanced use of film for HDTV."

Film is already shot at 30 fps for a lot of material intended for television, especially commercials.

The study group is expected to hold its first meeting some time before or during this month's SMPTE convention in Los Angeles.



Canada : Ross Video Limited, 500 John St., P.O. Box 220, Iroquois, Ont., KOE 1KO 613 · 652 · 4886, Telex 05 · 811579 U.S.A.: Ross Video Inc., P.O. Box 880, Ogdensburg, N.Y., 13669 · 0880

BM/E NOVEMBER, 1985

18

Circle 112 on Reader Service Card

Engineering License Deadlines Approach

Engineers who have not yet acted to preserve their FCC licenses might want to note two upcoming deadlines. First Class or General Class Radiotelephone Operators license holders have until December 31 of this year to trade their tickets in for a Lifetime General Class Certificate. Holders should contact the FCC field office that issued their last license.

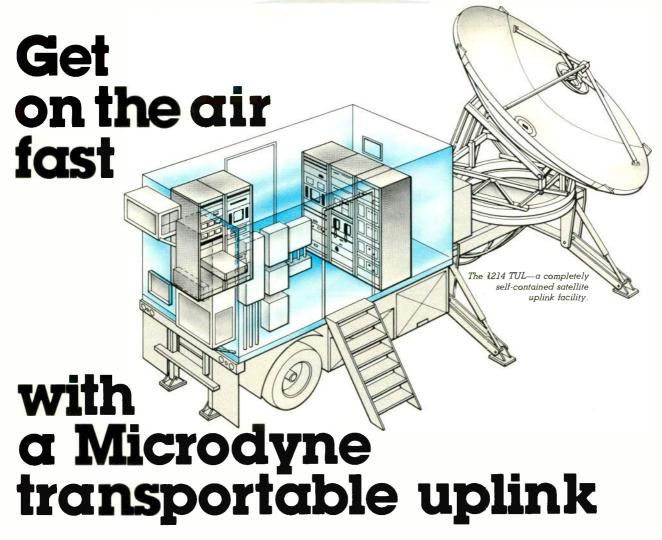
The National Association of Radio and Telecommunication Engineers (NARTE) in Salem, OR, also has an end-of-year deadline on its grandfathering of FCC licenses (see BM/E, July 1985, News section.) People with certain kinds of work experience are also eligible. NARTE has a full licensing program covering first through fourth class licenses and most RF radiation categories.

Radio Watson Used for Regional News

A self-employed radio newsman in Michigan has combined a new computer voice-mail technology with traditional radio newsgathering to provide broadcast news stories to subscriber stations 24 hours a day.

Known as Watson, the computer device is an IBM or compatible phone modem unveiled by Natural Microsystems last year. Watson was originally designed to act as a computerized phone manager, taking incoming calls and recording them in voice mailboxes, and allowing the user to leave messages for incoming callers. Callers can access various messages by dialing the correct codes, and the messages can be edited or changed remotely, making it ideal for adding news stories as they develop.

The newsman, James Doherty, decided to set the system up for news feeds, and now has six member stations that would find it difficult to cover individually the community stories Doherty provides. When he's ready to record a story, Doherty calls into Watson from a phone booth, and the system records his voice. With Watson's features, Doherty can easily edit a story even after he has recorded it. He can also provide each station with custom opens and closes, which Watson automatically switches into the story.



For teleconferencing, training seminars, special event broadcasting or electronic news gathering, there's nothing faster, more reliable or more flexible.

Direct To Satellite

Since you link directly to a C- or Kuband satellite, you rely less on expensive, troublesome backhauls. You go from site, to satellite, to studio. With no interference. No loss of signal quality. No delays.

A crew of one can set up the TUL and be operating within one hour.

Not just for ENG

Electronic news gathering is only one of the many uses of a Microdyne transportable uplink. As a completely selfcontained uplink facility, it is ideal for covering a multitude of events.

Sports, Teleconferences, Training Seminars

You can, for example, follow the action on the NASCAR racing circuit, cover fights at the Las Vegas Sports Arena, broadcast the 1988 Winter Olympics, provide full coverage of national political conventions.

Or you could let the Chairman of the Board speak directly to every branch operation across the country, all at the same time, on the same day.

You can even televise a complicated operating room procedure at Boston General to other major hospitals across the country. For instruction, and for consultation.

Ku- or C-band, large system or small

We can provide you with a system to fit your needs and your budget. Our economical SCPC radio system has proven ideal for local sports and other audio-only broadcasts. And you have your choice of equipment for C-band or the newer Ku-band satellites such as Anik, GTE Spacenet or SBS. With either full or half transponder configurations.

Custom uplinks and downlinks

Our engineering staff is skilled at custom-tailoring our equipment to suit your needs. We offer a full range of components and services for both uplinks and downlinks, and all our products are backed by one of the most responsive service policies in the industry.

Our 12-foot audio uplink is ideal for sports, news and data transmission—and is surprisingly affordable.



Call us today

Call our Sales Department at (904) 687-4633, and tell us what you need. We'll show you just how simple it can be to get on the air, fast. And at a cost that's easy to take.

Microdyne Corp. P.O. Box 7213, Ocala, FL. 32672 • (904) 687-4633 TWX: 810-858-0307



NEWS

When a station wants to access a story, it simply enters a code Doherty has provided by pushing numbers on a telephone. Watson reads off a list of available stories, each with a corresponding number, and the radio station chooses from them, again by punching the correct number on the phone keypad.

Watson is priced at \$698 and Doherty runs it from his Tandy 1200. He can add actualities to his stories as well, and says the finished product is relatively high-quality audio at 4000 bps. A station could improve audio quality even further by installing a Watson modem at the receiving end as well, but so far, Doherty's Dial-It local news service hasn't gone that far.

NBC Wins Olympics for \$300 Million

In second-round bidding, NBC has captured the television rights to the 1988 Summer Olympics in Seoul,



"Monday Night Football" has become the first sports series to be closed-captioned in real time. A three-person team from the National Captioning Institute, including a spotter to keep track of overall action, transcribes ABC's play-by-play commentary.

Korea. NBC will pay a mere \$300 million plus a share of ad revenues. The bargain price-advance predictions had been on the other side of half a billion dollars, and ABC paid \$309 million for the Winter Olympics-was largely attributed to the 13-hour time difference, a damper on live primetime broadcasts.

The International Olympic Committee and South Korea had rejected the three U.S. networks' original bids because all fell far short of the \$500 million or more anticipated by Seoul and the committee. NBC then reportedly lowered its \$320 million bid and won the second round, while CBS and ABC stood pat at \$300 million and \$225 million respectively. Sharing ad revenues is a new angle probably needed to placate the sponsors, but analysts expect that it will not add much to the amount NBC will pay.

The most important reason for the low price is the 13-hour time difference between Korea and the United States: but Seoul's lack of appeal to most of the U.S. audience is probably a factor also. The Los Angeles Olympics, for example, earned tremendous ratings despite the Eastern bloc boycott, and ABC obviously expects big audiences for the 1988 Winter Olympics in Calgary, Canada.

Tactics Vary Over Must-Carry Battle

Faced with being dropped from cable systems across the nation, broadcasters

INTRODUCING **THE SMART** SWITCH FOR MTS BROADCASTING

With the advent of MTS broadcasting, many TV stations are turning to stereo simulators to accomodate programming material that is still monaural.

The problem? Identifying the material and switching the simulator in and out of the broadcast chain.

The solution? Studio Technologies' new RCU-1 **Recognition Control Unit.**

The RCU-1 determines whether the audio input is mono or stereo and automatically cross-fades the stereo simulator in-circuit

when mono is detected. It can also be used as a dedicated mono/stereo recognition device when connected to a broadcast video tape recorder.

The RCU-1, used with Studio Technologies' AN-2 Stereo Simulator, is a must for stereo TV broadcasters. The RCU-1 is also compatible with other stereo simulators.

For more information and the name of your nearest dealer call Studio Technologies, Inc. at 312/676-9177.



7250 NORTH CICERO AVENUE • LINCOLNWOOD, ILLINOIS 60646

Circle 114 on Reader Service Card

Picture this for under \$25,000!

An affordable hi-resolution color graphics system outperforming others costing 3 times as much!



The Whirlwind_{TM} AT Graphics System



Whether you select the IBM-PC add-on package, or the complete turn-key workstation, you'll have at your fingertips the graphics power & features of systems costing far more. Your production/broadcast image will never again be the same!

Compare the performance:

- Simple to install & service: IBM PC-based hardware ensures serviceability anywhere.
- Programmable, completely unattended weather data reception & image generation. At air time, the images are waiting and ready.
- Receives the major weather data bases (Accu-Weather, ESD, Weather Central, WSI, & Zephyr)
- Art-in-motion (AIM) 3-D animator automatically creates smooth motion from selected scene to selected scene.





Hand drawn graphics courtesy of Saul Bernstein.

- NTSC color frame grabber digitizes images from any video source, acts as a Still-Store for up to 500 frames.
- 512 simultaneously displayed on-screen colors from a palette of 16.8 million (the largest in the industry).

For complete information or a hands-on demonstration. contact:

Circle 115 on Reader Service Card



- Entire system fits on a desk-top. No bulky equipment racks needed; travels anywhere.
- Newest technology; IBM-PC/AT with LSI-based graphics cards and internal RS-170A encoder/gen-lock circuitry saves space & cost.

ITI welcomes our newest customers: KATU-TV, Portland, OR: KTPX-TV, Midland, TX; WTVM-TV, Columbus, GA.



NEWS

are taking two approaches in dealing with an Appeals Court elimination of the FCC's cable must-carry rules. The NAB wants the FCC to rewrite the rules so that fewer stations would have to be carried, while the Association of Independent Television Stations (INTV) would like to revive mandatory carriage of all local stations in return for continuing the practice of not charging cable operators for broadcasters' programming.

NAB's strategy is based on the

court's finding that the old rules unfairly required cable systems to clog up their channels with all possible local stations without regard for the systems' capacity, the quality of local coverage, and duplication of programming on network affiliates. NAB is said to be considering a plan in which operators with 12 or fewer channels would not be required to carry any stations, while others could limit local (within 50 miles) stations to one-third of their total channel capacity.



SCHNEIDER CORPORATION OF AMERICA 400 Crossways Park Drive, Woodbury, NY 11797; (516) 496-8500. TLX: 960102 hneider Optische Werke Kreuznach GmbH & Co. KG O Box 947, D-6550 Bad Kreuznach, Fed. Rep. of Germany 🕱 (0671) 6010 TLX: 42800

INTV, on the other hand, has recommended to the FCC that cable systems be required to carry all local stations as long as copyright licensing allows them to carry broadcast signals without paying copyright fees.

Both INTV and NAB have given the FCC a list of stations that have been dropped by cable systems, told they will be dropped, or told they will be charged for carriage, including some "staggering" fees.

The NAB is also pursuing a U.S. Supreme Court review of the Appeals Court decision. INTV has put out a series of 30-second spots urging viewers to, "Call your cable company now and tell them you want this station, and all other local stations, to stay on the cable."

First Solid-State 50 kW Unit on Air

This country's first totally solid-state 50 kW radio transmitter went on the air recently with the installation of a Nautel Amfet 50 at KBMR-AM in Bismarck, ND.

The new transmitter uses RR power MOSFET transistors, which were developed five or six years ago to handle power requirements bipolar transmitters could not. The new transistors eliminate secondary breakdown, the focusing effect of bipolar transistors which makes them impossible to use at higher wattages. The new transmitter gives AM 50 kW stations the option of replacing vacuum tube transmitters and eliminates worries about replacing tubes or tube decay

Nautel believes it is the only company producing solid-state transmitters as high as 50 kW; other companies are making them in the 10 kW range. Several of the higher power transmitters were on the air in Canada, but KBMR is the first station to use a solid-state 50 kW in this country.

NAB and Exhibitors **Grapple with Dallas**

The 1986 Dallas NAB convention and the question of where to hold future shows-has become a news event even before it happens.

The Dallas convention center has added room since the NAB met there in 1981, but the show had space trouble then and has grown enormously since. Ed Gayou, NAB's exhibit director, es-



Promise Born

Promise Delivered



Circle 117 on Reader Service Card

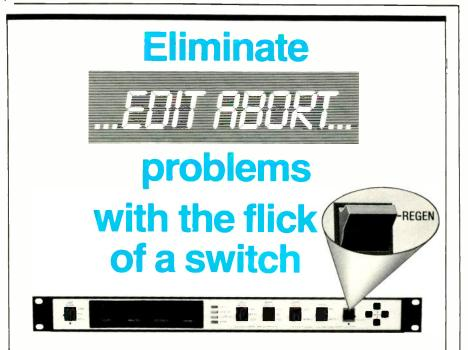
AGFA-GEVAERT 400 MAGNETIC TAPE DIVISION. 275 NORTH STREET, TETERBORO, NJ 07608 (201) 288-4100

NEWS

timates that Dallas offers 300,000 square feet net, compared to Las Vegas' 315,000. The difference is "huge," he says. "There won't be as many aisles, they'll be narrower, there will be more back-to-back booths, and practically no island exhibits," Gayou claims, predicting a five to 10 percent cut in booth sizes.

Exhibitors' trucks, vans, helicopters, and satellite dishes will probably be limited to sheltered outside parking lots. The closing of RCA Broadcast Systems (see story above), should also ease the space problem since it had reserved 11,000 square feet at Dallas. Americom and Solid State divisions, exhibiting on their own for the first time, plan to have substantial booths.

Gayou also expects a waiting list for booths. When BM/E spoke with him, 75 companies had already asked for first-time entry to the show, though many of those are expected to drop out when asked for a deposit.



IT'S SIMPLE. Add the "REGEN" option to Cipher Digital's Model 710A Time-Code Reader/Character Inserter and a majority of editing glitches are gone forever.

WHY? Most computer editing glitches relate to the quality of the Time-Code provided to the system. The Model 710A with the "REGEN" option provides the edit system with perfect, *re-timed* and *re-synced* code, irrespective of the original code quality.

Even non-synchronous, free running code will edit correctly.

Cipher Digital has even solved the "No-Code" problem. Supplied with control-track pulses, the Model 710A will continue to output error-free Time-Code *without* reading incoming data.

Think of the edit time these two features alone could salvage. But the 710A offers much more.

For detailed information or demonstration of this remarkable product, contact our **Sales Department:**



an SMI group co.

Dallas presents other difficulties, too. The exhibit area is on two floors, and big exhibitors must use the upper floor since the lower has a ceiling height of only 12 feet. An extra exhibit day discussed last spring has been dropped to allow seven days for setup; larger exhibitors often need 10 days at Las Vegas. An NAB exhibitors' advisory committee, formed this year, has asked that the hall be kept open all day Wednesday instead.

A possibly permanent change is that over the next few shows, the radio/ television exhibit division will be dropped in favor of separate areas for equipment categories such as transmission, radio, and lighting. Distributors might also be clumped separately, and possibly "nonessential" products.

Another issue this fall is where to take the NAB after Dallas in 1987. Las Vegas is generally viewed as ideal, but the NAB is worried about attendee "burnout," and the association wants different geographic regions to have the show nearby. Chicago's enormous McCormick Center is an obvious answer, but Al Fisher, the exhibitor committee's chairman and manager of marketing communications at Ampex Corp., says that many companies are "quite emotional" about not going to Chicago, where booths have been known to destroy themselves overnight if not wired by the right union personnel.

Plus, McCormick Center is booked through this decade, as are Houston and New York. Atlanta is about the only other contender for 1988 and 1989. For the immediate future, as Fisher says, "Dallas presents a lot of difficulties, but it's a fact of life."

Indies Keep Hold on Top Spot Dollars

Figures released by the Television Bureau of Advertising show that independent television stations have maintained their share of ad dollars spent by the top 25 national spot television advertisers in the first half of 1985, compared to 1984, at the same time as spending increased 22 percent.

Broken out by product category, indies gained two points over the same period, receiving 44 percent of spot dollars of the top 20 classifications. The leading category was sporting goods and toys at 91 percent of spot dollars.

Circle 118 on Reader Service Card



The competition is tough, but you'll be tougher with the all new Harris GOLD (Au) MEDALIST Audio Console. With an excellent track record of more than 300 units in operation in less than two years, the MEDALIST family has achieved a leadership position in the stock on-air console market. The new GOLD MEDALIST is the premier member of this family.

Everything about this board is competitive. Take for instance its 24-carat program performance with superb quality sound that will set you well above the rest in your marketplace, regardless of price. The GOLD MEDALIST provides features previously found only in much higher priced modular boards. Features like:

- Start/Stop of up to 36 sources
- Remote control of all 12 input channels
- Illuminated input channel On/Off switches
- Expandability to 72 sources with preselector switch
- Comfortable padded arm rest—and more ...

More features, better sound, exceptional price... from start to finish, you'll be more competitive with the GOLD MEDALIST on your team! For more information, contact Harris Corporation, Studio Division, P.O. Box 4290, Quincy, Illinois 62305. 217/222-8200.



For your information, our name is Harris.

NEWS BRIEFS

FCC chairman Mark Fowler has begun talking about **deregulating crossownerships.** He suggested that certain newspapers that have folded would have been kept going if the owners could also have owned broadcast stations.

Several people are reportedly in the running to fill ex-commissioner Henry **Rivera's seat**. Most are minority members, as is traditional since the early 1970s, and Democratic. In other FCC politics, commissioners Mimi Dawson and Dennis Patrick are said to be contenders for the agency's chair if Fowler retires; he may, however, be considering another term . . . The possibility for **television coverage of the U.S. Senate** is said to be gaining ground after hearings on that issue. Main opponent, however, is said to be Senate majority leader Robert Dole (R-KS).

It's Worth Your While Department: The FCC's Mass Media Bureau has authorized the **Field Operations Bureau** to issue "monetary forfeitures" of up to \$10,000, up from the \$2000 limit, for multiple technical rule violations. The NAB and Electronic Industries Association's National Radio Systems Committee plans to study **AM preemphasis and deemphasis** standardization proposals and hopes to set up a voluntary industry standard. The thinking is that if receiver manufacturers adopt uniform deemphasis characteristics, broadcasters will be encouraged to follow suit.

The Mexican/U.S. AM allocation agreement may be delayed due to Mexico's earthquake. The Mexican computer database used for determining the allocations may have been destroyed.

Satellite radio broadcasting got a small boost at this fall's Space WARC, where delegates agreed to look for spectrum outside the 0.5 to 2 GHz band, which was originally set aside for satellite sound but proved unsuitable.

A study by Telepicture's N.I.W.S. news service of **satellite facilities at television stations** finds that 98 percent of television stations have downlink capacity, 74 percent have more than one satellite dish, and 17 percent can uplink. Among those with more than one downlink, 51 percent have C-band only, and 45 percent have C and Ku bands; 48 percent of uplinks use C-band only, 30 percent have just Ku, and 22 percent employ both.

WTIC-TV of Hartford, CT says it is the first east coast station to add **Spanish separate audio program** (SAP) capability. A local retailer reportedly sold 500 SAP sets at \$270 each, while area Radio Shacks ran out of decoders.

Arbitron has added four **new ADIs** going into the 1985-1986 broadcast year. Three are in Montana: Missoula, ranked 176, Butte, 189, and Helena, 210. Charlottesville, VA is the one hundred and ninety seventh market. The top 10 markets haven't changed The Television Bureau of Advertising and the National Auto Dealers Association are taking entries through November 29 for "original" **auto ads** in smaller markets. Call (212) 486-1111 for entry blanks Forty weeks into 1985, **VCR sales** topped the total 1984 record of 7.5 million.

The L.A. Pro Videoshow and Video Production Conference will be held in Long Beach on May 13 to 16 next year.

200 Series On-Air Broadcast Control Console

CFAC • KORK • WAAX • CFMS • KPSI • WAJR • CISN • KQAK • WAMC • CJCA • KQIP • WAPI • CJOR • KRBE • WAPP • KACE • KRIC • WARM • KALB • KRMG • WAUP • KALL • KRNA • WAVR • KAUR • KRNT/KRNQ • WBBM • KBEQ • KRQX/KZEW • KBRW • KRZN • WBCL • KCEE/KWFM • KSMB • WBCS • KCIX • KSOF • WBNI • KCTC • KSOL • WBNS • WKQQ • WWW KDON • KSON • WBNX • KEEL/KMBO • KSPN • WBWB • KEEY • KSUI/WSUI • WBYU • KHBS • KSYZ • WVUB • WUB WCAO • KEZK • KTCU • WCKO • KHIT KFAL/KKCA • KTFX • WCKY • KFOR • KTUN • KNMQ • WCMS • KGER • KTVB • WCMU • KISS KOCY/KXXY • WCRH • KHKE • WCOL WCRT • KHSE • WDAF • KYSR • WDBI VDEX • KIDD • WDGM • KIMM • KELI • KHYL • WDEL • KLIR • WKP DNC/WDCG • KJAZ • KJCK • WOC WHLM • KOA WDVA • KJIB VDXU • KJMO • WELI • KJNE • WENC • KJOJ WENS • KKNG • WHGR • KLAK • WEOL WERC/WKXX • KLGR •

WERC/WKXX • KLGR • WFAX • KLNK/KZBS WFSS • KMEL • MOX/KHTR • IGLD • KZAP WPLO • KOGO • KUOW WHYW • WKXI/WTYX • WKZC

WFDD • WLUT • WLUP • WLUX • WLVA AGOU • WMJX • WMUB • WNAX • WNDS-TV • WNDU WLYX • WOOD • WOOK • WPCK/WIRK • WPRO • WQIS/WNSL DX • WNFL • WHOM • WHOO • WRAL • WHSB • WRDL • WHYI • WREC

WIBA • WRVA • WIBW • WRXL WITL • WSOC • WJBR • WSOY • WJMO • KGHL/KIDX • KUFM • WCOG • KGOU • KUMR • WMEE • WLAC WTLQ • WJRD • WTTS • WJRY • WTWC • WJXQ • WUFT • WKCI • WUSY • WKCR • WKDF • WVIK • WKIX/WYYD • WVJS/WSTO • WKLQ • WVMI • WKMF/WGMZ • • WWBC • WKQX • WWKX • WYST • WYSU • WZPL • WZUU • WVIC • WRNL • KLON •



auditronics, inc.

3750 Old Getwell Road Memphis, Tennessee 38118 USA Telephone: (901) 362-1350 Telex: 533356

WEYY • WGTE

WFDD • KXYL

WFTL • WSJS

WGAR • KMPX

KNMO • WHBQ •


KONO/KONO
 KHIT

WLAK • WLKI • WLLZ

WLXR • WMAG • WDIA
WNGS • WNJY • WNTQ •

WOXY/WLCS • WHO/KLYF

Only Panasonic[®] delivers a ¹/₂" recorder with color playback in the field.



Is it a "wrap" or isn't it? Now you can tell right on the spot. Because the Panasonic Recam[™] AU-220 is the only 1/2" VCR that gives you the quality of 1" color playback in the field. So you can instantly see what you've shot. Either through the viewfinder or a monitor.

Consider the facts: The Panasonic AU-220 records, utilizing the M-Format, on standard 1/2" VHS cassettes. Yet it delivers the kind of picture quality that's long been the broadcast standard. Luminance is 4.0mHz (typical). Chrominance is 1.0mHz. While the video S/N is every bit as good as 1" with chrominance better than 50dB. For total flexibility, the AU-220 includes a built-in switchable SMPTE time code generator. And it's compatible, not only with component analog video equipment, but also with YC and NTSC.

The Panasonic AU-220. 1" color quality from 1/2" tape makes it one of a kind.

For more information, call your nearest Panasonic regional office. Northeast: (201) 348-7336. Southeast: (404) 925-6772. Central: (317) 852-5973. West: (619) 941-3387. Canada: (416) 624-5010.

Panasonic Broadcast Systems

ANOTHER BROADCAST INNOVATION FROM MATSUSHITA ELECTRIC

Circle 121 on Reader Service Card

ATLANTA: (404) 351-6510 • CHICAGO: (312) 654-5300 • DALLAS: (214) 351-3221 • HOLLYWOOD: (213) 464-6131 • HONOULU: (808) 833-1661 • NEW YORK: (212) 930-7500 SAN FRANCISCO: (415) 989-843 • WASHINGTON, D.C.: (703) 558-9220 • MONTREAL: (514) 761-3481 • TORONTO: (416) 766-8233 • VANCOUVER: (604) 986-1321

"We're putting out 50 kw of AM Stereo and we've never sounded better."

Morris Blum President and General Manager, WANN Radio, Annapolis, Maryland

"As anyone who's been in this business a long time knows—if you don't move ahead, you're left behind.

"We've just upgraded WANN to a 50,000 watt, four-tower directional array. We now reach a potential market of six million people.

"That—along with a new urban contemporary sound means that WANN is moving ahead, planning for the future... and sounding better than ever.

"And Of Course, We're In Stereo"

"AM Stereo is the most phenomenal sound I've heard in 40 years of owning this station.

"We sound absolutely great in stereo—a purer, cleaner highquality signal. We even sound better in Mono.

"And you can be sure AM stereo receivers are coming. By next year, over 30% of all new cars will have AM Stereo. And we're ready to capture those listeners right now.

"Naturally, I Chose Delta Electronics"

"When I decided to upgrade to AM Stereo, I chose Delta Electronics. Why? Because Delta's been around a long time, providing precision equipment to the broadcast industry long before they came into AM Stereo. They know my business and they know what they're doing. They installed my C-QUAM[®] stereo system without a hitch.

"And Delta's C-QUAM system is rugged and reliable, built to



Delta's C-QUAM Stereo System: ASE-1 Exciter (top) and ASM-1 Modulation Monitor. FCC laboratory tested and type-accepted.

work the way it should. Literally trouble-free. Plus, it's got the numbers to back it up: over 65 systems operating in the U.S. and worldwide.

"Even better, Delta stands behind it with full technical and service support. Any problems or questions—I just pick up the phone. They're always ready to help.

"Next Time You're In Annapolis . . . "

"Stop by and I'll personally give you the deluxe station tour.

"Better yet, turn your dial to 1190 and hear for yourself the new sound of AM Stereo—and hear where your listeners are going to be."

Delta Electronics, Inc. 5730 General Washington Drive P.O. Box 11268 Alexandria, Virginia 22312 (703) 354-3350 Telex: 90-1963

C-QUAM is a registered trademark of Motorola, Inc. Manufactured under license from Motorola, Inc.

DELTA ELECTRONICS



Circle 123 on Reader Service Card

RADIO programming & production WSM Presents a Night at the Opry

By Eva J. Blinder Senior Editor

This month, the folks down at WSM, Nashville, will celebrate the sixtieth birthday of their most acclaimed show, the nationally famous Grand Ole Opry. The country music extravaganza started life in 1925 as the WSM Barn Dance and is broadcast live every Friday and Saturday night. Just one month older than the station itself, the Opry is as colorful as the Nashville music scene it represents.

The Opry's unique flavor is due to its commitment to country music as well as its freewheeling format. An average of 30 acts are presented each night in a show that is entirely unrehearsed. In fact, the lineup of performers isn't even determined until two or three days before the show. Nevertheless, the shows stay on schedule and move quickly, rarely missing a beat. A host of musicians, some known nationally, others only to diehard country fans, make up the Opry roster.

Originally held in the WSM studios, the Opry soon attracted an enthusiastic live audience that quickly outgrew the station's facilities—including the 500-seat Studio C built expressly for



Sound mixer Conrad Jones at work on the Neve console during a Friday night performance of the Grand Ole Opry.

Opry broadcasts. The show was moved to a former movie theater, then to a tabernacle, and in 1939 to the newly constructed War Memorial Auditorium. Even an entrance fee of 25 cents failed to slow audience growth, however, and in 1943 the show moved again, this time to the Ryman Auditorium, an 1891 structure with a capacity of 3000. It remained there almost 30 years.



Announcer Grant Turner prepares a commercial message during set by Little [immy Dickens.

Down-home, updated

While the Opry's roots are pure down-home country, it is broadcast out of the up-to-date Opry House, centerpiece of Opryland USA, a 400-acre complex that also houses the Opryland Hotel, an amusement park, and a broadcasting and cable television complex including the radio station, the Music Country Radio Network, and the Nashville Network. The entire complex is owned by Gaylord Broadcasting, which purchased it in 1983.

The modern, 4400-seat Opry House opened in 1974, replacing the old Ryman Auditorium, built in 1891. It is an ideal setting for the Grand Ole Opry—even if radio listeners can't see the bright red "barn door" backdrop (occasionally replaced with curtainsized ads for sponsors). Spacious backstage areas simplify lining up the 30 or so acts that appear each night, and the house itself is designed to allow a complete change of audience in the halfhour between shows.

The business of broadcasting the concerts, however, takes place in a sound booth at the rear of the Opry House orchestra section. Sound mixer Conrad Jones, a 10-year Opry veteran, took time out during a recent perform-

RADIO PROGRAMMING

ance to describe the setup during the live shows.

Live mixing

The centerpiece of the booth is a 40-input, 16-output Neve console that Jones believes "was the largest in the country for a while" after its installation. The board sits in front of a large glass window that offers a panoramic view of the stage and is flanked by large UREI Time Align monitors. A pair of Electro-Voice Sentry 100A speakers sit on the console itself.

Two multitrack recorders—a 24-track Otari MTR-90 and a 16-track Ampex—accommodate the occasional recording work done in the booth. They are supplemented by an array of processing gear, also used primarily for recording, including an Eventide 910 Harmonizer, Lexicon Model 200 digital reverb, Valley People Kepex II, and several dbx compressor/limiters. According to Jones, the broadcasts themselves use "some limiting, maybe an echo, occasionally a little Harmonizer," but otherwise little processing. "We try to keep it as clean and pure as the music will let us, due to the tradition of where we work," he explains.

Jones estimates that about half of the Opry's commercials are aired from cart via the booth's ITC three-deck cart machine. The other half are broadcast the old-fashioned way—read live by the. announcer who introduces the acts, so they entertain the Opry audience as well as WSM's listeners. Opry veteran Grant Turner shares the announcer's job with Charlie Douglas and Hairl Hensley.

Taping the breaks

The Friday and Saturday night performances are aired live except for brief recorded portions that fill in the halfhour between shows, during which the house is emptied and reseated. Chief engineer Hugh Hickerson, whose responsibilities include the Nashville Network as well as the Opry and WSM, explains that the first half-hour of Friday's show, from 6:30 to 7:00 p.m., is taped on an Ampex 440 two-track ATR. The live broadcast begins at 7:00, and the taped segment is aired between shows. Later in the evening, the final half-hour is taped and saved to be played back between shows on Saturday. Leading into Saturday's Opry broadcast is a 25-minute program of recorded music (it starts at 6:05, right after the news).

From the Opry house, the audio heads back to the station over dedicated underground lines, then to the transmitter in Brentwood, south of Nashville, via STL. In addition, the Saturday night broadcast is picked up live by WKY, Oklahoma City via satellite. WSM has its own uplinking facilities, with equipment from Scientific-Atlanta, Modulation Associates, CoastCom, and Andrew.

It's this combination of old and new that gives the Grand Ole Opry its flavor—just as country music itself is a blend of old traditions and new innovations. It's a formula for success that cherishes the past while embracing the future. BM/E



We recently surveyed a group of radio station General Managers who purchased LPB audio consoles...

TX 100kw FM—"Delighted; it simply won't stop."

NY AM--- "Great board; our second LPB. Wouldn't buy anything else."

SC AM—"Best I've ever had. It was recommended by our consultant. Have anyone interested call us."

OH FM—"Our second LPB board, because we liked the first so well!!! Never had any problem with either."

WV 50kw FM—"Couldn't be happier with it. Certainly pleased with your rep's presentation."

CA AM/FM-Our operators love it. It's a solid console. The good layout made it easy to install."

What are you saying about your console?

Call your LPB Dealer or LPB

PB[®]

LPB Inc. 28 Bacton Hill Road Frazer, PA 19355 (215) 644-1123 TELEX: 703000

©1985 LPB Inc. ® is a registered trademark of LPB Inc.

Your World is Charged Enough.

You don't need Static From Your Videocassettes.

STATIC-ATTRACTED DEBRIS ON VIDEOCASSETTE TAPE ... A MAJOR CAUSE OF DAMAGING DROPOUTS.

Electron micrograph final magnification 100x. Photographed at the University of Minnesota, Electron Microscope Service Laboratory, St. Paul, MN. ©1985 3M Co. "Scotch" is a trademark of 3M.


You're looking at an electron micrograph of videocassette tape. It dramatically shows the debris that a videocassette's inherent static charge can attract. Hair. Dust. Fibers. Cigarette ashes. Note the size of these particles in relationship to the read head. Is it any wonder they can cause dropouts and picture quality problems?

Now our patented new Scotch[™] Anti-Stat Treatment solves the problem. It's a revolutionary cassette coating that minimizes static attraction, giving our ½-inch Broadcast and ¾-inch MBR videocassettes the industry's lowest electrostatic charge levels. The result: Fewer transient dropouts. Less color noise. Better signal-to-noise. A reduction of picture problems caused by static-attracted particles.

These new Anti-Stat Videocassettes, recognizable by their distinctive red doors and hubs, are what you've come to expect from 3M. Still another example that no one in the industry is as consistently innovative. Still another demonstration of 3M's commitment to quality. Still another reason we're number one in the world of the pro.

OUR TAPE ALWAYS AN INNOVATION AHEAD.

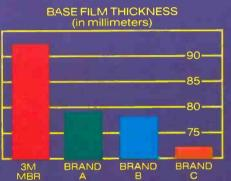




Fifteen minutes to air time, and you have six minutes of videotape to edit into thirty seconds. You don't have any time to worry about whether the machines are aligned perfectly. But you don't have any reason to worry either. Not if you have a tape you can rely on.

We know you need a videocassette that can handle the toughest editing conditions. So we created the Scotch[™] ³⁄₄-inch MBR videocassette with a thicker backing to reduce tape "crunching" and edge damage. We also gave it our exclusive Anti-Stat Treatment

for fewer transient dropouts. Less color noise and better signal to noise, too. It's available in hanger cases, including Mini U-Matics. With our red doors and hubs for easy Anti-Stat



identification. With our engineers just a phone call away. With all the toughness it takes to be number one in the world of the pro.





IDEO

ON LOCATION. DUST AND DIRT. NO PLACE FOR STATIC-CHARGED VIDEOCASSETTES,

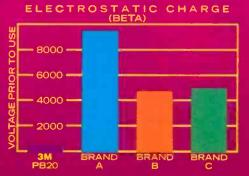
1

You've waited three hours in the dust and hot sun to get that spectacular finish, only to have your once-in-alifetime shots destroyed by transient dropouts caused by particles drawn into your videocassette by a static charge. But that's always been a risk, until now.

We know you need a ½-inch videocassette that can go anywhere without picking up static-drawn souvenirs that will destroy your picture. So we developed the exclusive Scotch™Anti-Stat Treatment, giving our new ½" Broadcast Videocassettes the industry's lowest

electrostatic charge levels for unsurpassed dropout performance. With outstanding color reproduction and signal to noise. Hanger cases are available in VHS and Beta, in 10

ANTI-STAT...AN



and 20-minute lengths. All distinguished by our red doors and hubs for easy Anti-Stat identification. All backed by our engineers, just a phone call away. All the more reason we're number one in the world of the pro.

TI-DROPOUT

3M VIDEO RECORDING TAPES. WE STAKE OUR PROFESSIONAL REPUTATION ON THEM. AND YOU CAN STAKE YOURS.

When you use 3M video recording tapes, you're on the right track.

In fact, in 1983, we won an Emmy Award for pioneering and developing video recording tape.

For over 30 years, we have been setting industry standards for excellence and quality assurance. And we back Scotch[™] Video tapes with unmatched service, nationwide. When you have any questions or problems, technical service representatives are just a phone call away. For all these reasons, Scotch[™] Audio and Video tapes are number one in the world of the pro.

For more information about our complete line of audio and video recording tapes and diskettes, call for a free brochure.

1-800-328-1684



TELEVISION programming & production

Louisiana Stations "C-Band" Together

By Judith Gross Associate Editor


When Lousiana governor Edwin Edwards went on trial in New Orleans in September, stations throughout the state were faced with the task of bringing up-to-the-minute news coverage back home, which in some cases was as far away as 300 miles.

The stations were used to covering stories in the nation's capital, Baton Rouge, and had the usual option of renting portable satellite uplinks or microwave links, as they would for major election coverage. But physically, the task of getting reports back to the station each day seemed a difficult challenge, and financially, the costs of SNG rental seemed prohibitive to many news departments, especially for a trial that was expected to drag on, perhaps for months. Enter the idea of cooperative coverage.

Six Louisiana stations, five of them NBC affiliates, and one CBS affiliate in a market where there is no NBC affiliate, decided to split the cost of SNG rental, and since NBC's Ku-band satellite system is fully operational, the logical place to go first was the network.

Ku problems

NBC was happy to cooperate, but the idea to uplink on Ku-band was frought with problems. For one thing, there is no Ku-band uplink in New Orleans, and the stations would have needed to use an AT&T line to Houston, uplink the transmission from Houston to New York, and uplink it a second time to the affiliates. Another problem, according to news director Phil Oakley of WRBT, the affiliate in Baton Rouge, is that the NBC system is not compatible with all



Six Louisiana stations shared the rental of this portable C-band uplink, set up outside the trial of governor Edwin Edwards in New Orleans.

portable Ku-band trucks, although the network is working on converters to solve that problem for the future. The Ku-band would also have meant less flexibility in the coverage, since it would have meant less available transponder time and only one package or report per day. In light of the problems, Oakley says, WRBT president Cyril Vetter suggested the stations rent a portable C-band truck, which they did, from AGC Corp. in Lafayette. They rented a 34-foot vehicle with a 12-foot dish. The dish is manual and requires hand feeding of tape into a tape machine set up on the truck, so setup time is a bit longer, Oakley says.

"But the dollar amount is about the same, and the C-band uplink is only about 10 percent less portable than the Ku-band," Oakley explains. "Plus, we have more transponder time." The staions uplink to Westar V and can send two reports per day.

There are six stations participating in the cooperative effort. In addition to WRBT, KPLC, the NBC station in Lake Charles, and KLFY, the CBS station in Lafayette, have crews at the trial every day. KTAL in Shreveport, KALB in Alexandria, and KTVE in Monroe, all NBC stations, send crews only part of the time; the rest of the time "pool" coverage is provided to them by WRBT.

KPLC and KLFY have mobile news trucks at the courthouse where the trial is taking place; WRBT has a standard news car and has set up an edit/ production room in a rented office across the street from the courthouse.

In the temporary edit facility are two

TELEVISION PROGRAMMING



WRBT-TV engineer Mike McNamee monitors a news report from the trial from inside the "Skycom" unit.

Sony 5658 edit stations, a makeshift audio room where voiceovers are recorded on BVU 50s, and a Sony 800 monitor. All Chyron supers and graphics are inserted back at station headquarters during the live reports.

Cooperative effort

There are regular telephone communications back to studios and for IFB. Each station has one ENG camera at the scene: WRBT uses a Sharp, one station has a Sony and one a JVC. Interestingly enough, even for a story as important as this one, there are no backup cameras. Instead, Oakley says, the stations will share cameras if something goes wrong with the one they normally use. In this way, it's more than just the satellite uplink that is a cooperative effort. If one station is editing and an important event requiring taping occurs at the same time, another crew will get the footage and both stations will use it.

"We trade video back and forth quite a bit," says Oakley, "it's really a cooperative effort of NBC stations in Louisiana." The stations also share artwork of the trail proceedings.

KPLC and KLFY go live with reports from the trial each day at 5 p.m. and 6 p.m. Since each station schedules

It's SHOWTIME

Just an old cliche'...until it means "no second chance."

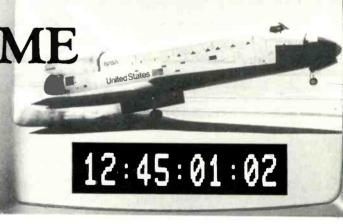
For years, we've supplied time code equipment to many customers, including NASA, who may get just one shot at success. They need instrumentation that works.

Good time code equipment can also be vital to the video editor. When post-production deadline is near, there's no substitute for reliable system components.



We build SMPTE time code products to the same rigid standards specified by our customers in the aerospace industry. In terms of overall quality and reliability, our 5300-Series processors, generators and readers are second to none.

TD 122



Our video products also include data encoders and readers. These units permit digital information to be inserted in the vertical blanking interval (VBI) of a composite video signal. The information is completely transparent to the viewer, and can be transmitted to any receiving station equipped with a reader.

The people at DATUM are among the pioneers of time code technology. We're also among the world's foremost manufacturers of time code equipment. Let us show you why.

For more information, call or write our Video Group.



Expand Your Horizons With Canon's wide-angle ENG lenses.

Now you can get a new kick—wide angle coverage like never before—with Canon's new breed of wide-angle lenses for 2/3" cameras. Never before have you been able to take so much advantage of wide-angle's larger field of view and unique perspective. For sports, electronic field production, news and more, Canon wide-angle lenses help you score extra points.

Canor J14x18 BIE High Resolution Lens Ideal for E=P and studio work. Its extraordinary resolution gives 2/3" cameras results you expect from larger cameras.

KEY SPECIFICATIONS:

Focal Length: 8-112mm (16-224 w/Extender) Max. Relative Aperture: f1.7 through 91mm, f2.2 at 112mm Angular field of view: 30.8° at 16mm, 4.5° at 112mm Minimum Object Distance: 27.6″



Canon J3x6B Ultra-Wide Angle Lens The widest 2/3" BCTV zoom lens there is. With an 8X zoom and M.O.D. of only 11" great for interviews, close-ups and tight spaces.

KEY SPECIFICATIONS: Focal Length: 6-48mm Max. Relative Aperture: f1.7 through 33mm, f1.9 at 48mm Angular field of view: 72.5° at 6mm, 10.5° at 48mm Minimum Object Distance: 11″



Optics Division

Canon USA, Inc., Head Office: One Canon Plaza, Lake Success, NY 11042 (516) 488-6700 Dallas Office: 3200 Regent Blvd., Irving, TX 75063 (214) 830-9600 Chicago Office: 140 Industrial Drive, Elmhurst, IL 60126 (312) 833-3070 West Coast Office: 123 Paularino Avenue East, Costa Mesa, CA 92626 (714) 979-6000 Canon Canada, Inc., 6390 Dixie Road, Mississauga, Ontario L5T1P7, Canada (416) 678-2730

TELEVISION PROGRAMMING

its reports around the same time, there was an initial conflict as to which station would get to use the uplink first.

"We flipped a coin the first time, and then just rotated the order," Oakley explains. His station, WRBT, only does one live report, at 5:30, so there is no conflict.

To intro the live reports, the anchors back at the studios call attention to "Channel 33's live Skycom in New Orleans" reinforced with a Chyron super saying the same thing. For graphics, WRBT will usually freeze some trial video on its DVE then label it with Chyron.

For KTAL, KTVE and KALB, who are not at the trial continuously, WRBT will produce a "doughnut" for the live shot, then WRBT reporter Robyn Ekings produces a custom open and close for each station.

Oakley says the trial is usually the top story for each station each night. He also says the magnitude of the trial, a governor accused of financial misdeeds, was enough to insure management support for the cost of the coverage. All six stations are assuming the cost, which Oakley declined to specify.

Oakley says the formation of the ad hoc network is a first in news coverage for the region.

News sharing

"It represents a breakthrough in the way local television stations organize to cover major events of statewide or regional importance." Oakley adds that they hope to put the network together whenever a major event calls for such coverage. The only other time such news sharing has been done in previous stories, according to Oakley, was in use of a Conus truck, which is also at the trial for some of its stations. The six stations involved in the Skycom effort have pooled election coverage, but usually not with portable SNG uplinks.

Banding together might have actually been more of a necessity than just a nice idea, however. Microwave links are not as numerous in Louisiana as in some states, and the cost of portable satellite uplinks would have made it impossible for each of the six stations to rent one separately. Their only other alternative would have been to physically transport tape back and forth from New Orleans to the station, which would have meant no live coverage for most of the six, and no coverage at all, perhaps, for the stations situated the farthest from the trial site.

The cooperative effort has been a learning experience for the Louisiana NBC stations, and as much as the criminal trial of the top state official will change political matters in the state for some time to come, the formation of the Louisiana Skycom should change TV news coverage in the region, probably for good. **BM/E**

Perfect reception in long yardage situations.

Shure's new FP11 and FP12 field production units help the signal come through loud and clear. The compact size and ultra-rugged design of these units make them perfect for ENG, EFP, film and even sound reinforcement situations. Lightweight, with belt clips, they'll go

anywhere to cover all the action. **FP12 Headphone Bridging Amp** The FP12 lets you check any

audio line through headphones, without terminating the signal. The unit accepts standard ¹/4" or 3.5 mm mini-plugs. Its % dB's of gain drives headphones even with a weak signal.

FP11 Mic-to-Line Amplifier

The FP11 boosts mic signals to line level by up to 84 dB, giving a clear, static-free signal over long distances. It features a precision stepped gain control, a switchable limiter, and easy access to batteries for checking or replacement. For more information on Shure's complete Field Production family, call or write Shure Brothers, Inc., 222 Hartrey Ave., Evanston, IL 60204, (312) 866-2553.



Add A Little Magic...

Intergroup Video Systems Options

Now you can boost the creative power of your production systen and cut down the number of generations required to get your final edit. Intergroup options will enhance the production capabilities of your Grass Valley 100, Crosspoirt Latch, Panasonic, Shintron, Echolab, JVC or Intergroup production switcher.



The 2031 Matrix Wipe Generator

Our 2031 Matrix Wipe Generator interfaces with any switcher having an external key input for the mix/effects system. You have sixteen basic wipe patterns to choose from, including random and rotational, and you can create hundreds of different patterns with 2031's pattern modifiers. Wipes can be controlled using either the lever arm or auto transitions.

Opt For Intergroup

Other production enhancing options from Intergroup include stand-alone encoded and RGB chroma keyers, fade-to-black with a blanking processor and a aigital pointer generator. Many of these options are contained in our 5010 rack frame which also houses some of the most affordable audio and video aistribution amplifiers in the industry. Call 1-800-874-7590 today and let us add a little magic to your production system.

The 640 Downstream Keyer

The Intergroup 640 Downstreem Keyer provides key edging capability; key borders and drop shadous with edge luminance control and color key outlines. A color matte generator supplies key jill. The 640 also has four inputs standard for key hole cutters with companion video fill inputs to accommodate full featured character generators.



"Creativity You Can Depend On"

INTERGROUP VIDEO SYSTEMS, INC. PO, BOX 1495 / GAINESVILLE, FL 32602 USA SALES: (800) 474-759C / IN FLORIDA (904) 373-6783 / TVXX 810-825-2307 Circle 128 cr Reader Service Card

THE ONLY WIRELESS MICROPHONE EQUIPPED TO TRIUMPH IN

The airwaves are bursting with interference. TV broadcasts, police emergency calls, taxi dispatches, even other wireless microphones.


All of which can make a performer look bad. and an engineer look worse. But fortunately, Sony has created an effective alternative to the anxiety of conventional wireless microphones. The VHF Synthesized Wireless System.

TÚNE YOUR WAY OUT OF A JAM. Other wireless microphones are pre-tuned to just one channel. Each electronically synthesized Sony VHF wireless microphone, on the other hand, gives D1985 Sony Corp. of America. Sony is a registered trademark of Sony Corp. Sony Communications Products Co., Sony Drive, Park Ridge, N.J. 07656. Use of Sony wireless devices is regulated by the FCC as described

you 48 channels-48 opportunities to get on the air without interference. With a mere push of a button.

In fact, with as few as 4 Sony wireless microphones and a tuner, you can reach 168 microphone channels. And the Sony Wireless System makes it possible to use up to 13 microphones in the same place at the same time. Also, Sony's tuner gives you an easy-to-read LCD display. Which is an indispensable asset when you happen to be in a big hurry.

In addition, Sony's wireless microphones won't leave you wincing at poor dynamic range. Thanks to a companding technique which yields a dynamic range



THE BATTLE OF THE BANDS.

in excess of 94dB. Well within the realm of wired microphone performance.

9

- 1

The Sony system is also designed to withstand the rigors of live recording. Besides being lightweight, it's also extremely sturdy. Including everything from the microphones, to the body pack transmitter, to the tuners, to the shock-resistant portable cases and rack-mounting brackets.

An arsenal of equipment designed to be invaluable to you in the battle of the bands. And to be an exceptional value as well—about \$3,000 for a full-diversity system. A small price to pay to keep a respected engineer's reputation from being at the mercy of a taxi dispatcher. For more information about the Sony Wireless System, call the Sony Professional Audio office nearest you. In the East, call (201) 368-5185; in the South, (615) 883-8140; in the Central

Region, (312) 773-6002; and in the West, (213) 639-5370.





PRODUCING
STEREOMTS'By Robin Lanier

Now that many stations have been equipped for MTS, the next step is producing programming with high fidelity stereo audio, which carries a new set of engineering challenges.



The first network show to go stereo.

t WCAU-TV in Philadelphia, when the stereo generator was taken out for testing and the sound returned to mono for about four hours, 400 listeners called to complain that stereo was missing. At WPRI-TV in Providence, RI when a stereo program went out with channels reversed, about a dozen listeners called to complain specifically of that fault in the short time it took the staff to correct matters.

More than 100 television stations are currently putting out stereo sound, and the cases cited show that stereo audio is gaining a foothold among TV viewers. We may be getting near the critical mass for a fast spread of stereo through the industry as MTS becomes an essential competitive tool in market after market.

As that rapid spread approaches, there are likely to be a number of broadcasters who must get into stereo sooner and faster than they had expected. They will encounter three initial problems: equipping the studio for stereo; equipping the transmitter and adjusting it; and instituting the studio practices for putting a stereo program properly on the air. Much has been discussed of the first two challenges, but when it comes to setting up stereo programming, other than that provided by the networks, many stations have had to take on the role of pioneers.

Top quality mono

Assuming the studio has been properly reequipped regarding such necessities as reducing noise and distortion to vanishing levels, and that the station meets exacting "high-fidelity" standards and is ready to handle stereo in every technical consideration, the next crucial need is to consider the mono signal. The broadcaster must put out a mono signal of high quality for that large proportion of the audience that will be listening in mono for a long time. It's important to note that the quality of the mono signal in the BTSC system does not automatically match the quality of the stereo signal. The stereo can be splendid and the mono virtually unlistenable-a guarantee of a massive audience tuneout problem.

The source of the disparity (FM broadcasters have been struggling with the problem for two decades) is that when there are phase errors (more correctly, time errors) between the L and R channels, the L + R can be subjected to comb filter effects seriously destructive of quality. There can be loss of top highs, selective cancellation of highs, mushy, thin and reedy, rough, peaky quality, or missing mid-frequencies. If there is a polarity reversal in the plant that puts the L and R 180 degrees apart,

there can be a disappearance of bass, given that the bass is strongly correlated in the two channels, as it often is.

Essential to the control of this problem is, first, monitoring that alerts the staff immediately to any marked degradation of the mono signal. Most effective for that is a three-channel monitoring system, L, R, and L + R. The operator can hear the mono (L + R)along with the stereo, or in quick alternation. Any peakiness, roughness, loss of highs, or mushiness, will stand out sharply in the mono in comparison with the stereo. An experienced operator can spot trouble in seconds. Continuous monitoring of the mono is therefore essential for TV stereo.

If trouble does turn up, the first check should be on the head alignment of the tape machines involved. Out-of-





NBC sitcoms heard in stereo.

line heads are the most common seat of the L-to-R phase errors. In FM stereo, the carts and cart machines were the locus of the trouble, with tape handling and head alignment that lacked precision. A new generation of cart equipment with far better handling of tape brought the "phase problem" under reasonable control in FM stereo. The maintenance program in a television station must therefore include a much heavier emphasis on alignment of tape heads than it usually had in the past.

There are, of course, many other points in a complex studio plant at which a time difference between the L and the R channel can be inserted. The experienced engineer will have some means of "signal tracing" to spot the offending unit (in and out checks with an oscilloscope, for instance). Correction may involve nothing more than proper adjustment of the unit; or, it may need a delay circuit in the leading channel.

Preview mono monitoring on incoming material is also a necessity. At WTTW in Chicago, the first station to broadcast stereo sound, chief engineer James Swick has put an L - R output on all tape machines used for stereo material. The operator can hear the mono at the throw of a switch. Incoming material, in fact, whether arriving on tape, by satellite, or by terrestrial line, must be previewed more carefully than ever. Television engineers report getting programs billed as "stereo" that were really mono, or that had a polarity reversal, or a channel reversal, or even serious phase errors.

The staff can put in switching for quick correction of reversals. Phase errors may be more difficult to handle, however. Eric Small of Modulation Sciences, which manufactures and markets MTS equipment, has recommended the temporary misalignment of a tape head to make the mono acceptable, if a badly out-of-phase program must be used.

Audio processing

It is becoming increasingly clear that the function of audio processing is quite different in TV stereo from what it is in FM stereo.

As Geoff Mendenhall of Broadcast Electronics puts it, in FM, the product being sold is sound. The qualities of the sound are central, and extra loudness does attract and hold listeners, at least in the view of most FM broadcasters. Hence, we have the long-running "loudness war," and loudness means heavily compressed signals, with the dynamics squeezed down to a minimum so that the modulation level can be pushed to the top.

In television, says Mendenhall, the picture is the main product, the element the audience tunes in for. The TV viewer, it now appears, is put off by sound that is distracting or very "different." Being a lot louder than other stations is one form of unacceptable distraction. If the sound has very high quality, including good projection of stereo, that is a big plus; but uncomfortable loudness means a tuneout. Stations going into stereo sound have found they must reduce the audio modulation level so it matches approximately that of other stations in the market. The two types of programming differ in another important way. FM programming to a large extent comes down to a certain type of recorded music with limited dynamics. The FM processors are very closely fine-tuned to this kind of material, so closely, in many cases, that even the announcers' voices are poorly reproduced. But TV programming covers an extremely wide range of material: interviews, voices over crowds, concert music, sports, and many others. The processing must have the variety to handle each kind of material well, bringing all to a reasonable

modulation level. Very important is sophisticated gating so that background noise does not bump up during pauses in the sound, or during a tapered falloff when the volume goes up.

Broadcast Electronics' TZ-30 stereo generator omitted audio processing with the idea that TV programming should be processed further back in the studio, under close control of the studio personnel. Modulation Sciences' TSG stereo generator included processing aimed at TV stereo sound, adaptable to many kinds of input and including gating for smooth in and out action. Bob Orban of Orban Associates adds further clarification of this important consideration. He notes that the processing used must be in some sense an average, or a compromise between the needs for top-grade, truly hi-fi receivers and the run-of-the-mill class. The latter kind need somewhat more control of dynamics to make a sound of acceptable consistency for the listener. Orban says that something on the order of 10 dB of compression is a good average for TV stereo sound, and he notes that Orban's Optimod stereo generator can be set for any need in this area.

Multichannel Programs Via Satellite

Nowhere was the need for highfidelity multichannel audio transmission via transcontinental satellite link more clearly demonstrated than at the televised Live Aid concert. Sending live music around the world and attempting to approximate the music fidelity that most listeners are used to hearing as the result of exacting multitrack recording techniques was no small task. The success of the transmission was due to a coupling of BrightStar's transatlantic satellite link with an audio modulation system developed by Wegener.

BrightStar's direct transatlantic system was constructed by linking international and U.S. domestic satellites via co-located earth stations. However, its Atlantic transponder, in common with all Intelsat satellites, transmits a video signal with an associated mono circuit for sound. There is not sufficient bandwidth to allow a second audio channel to be transmitted, but without a second, balanced audio channel, together with an overall improvement in sound quality, events such as Live Aid would never have achieved the audio fidelity needed to insure a receptive audience.

A second channel was needed, not only for the growing popularity of televised music, but also to give broadcasters the option of one channel for natural sound and a second for local commentary.

Wegener Communications had successfully developed a frequency modulation system that enabled several subcarriers above the video signal to be used for narrowband services such as audio and data. The system had gained wide acceptance in the U.S. where, on domestic satellites, up to eight subcarriers could be added to a conventional video circuit. By using very low-level subcarriers relative to the video signal and companding techniques, there is no deterioration of the video signal and the audio quality is greatly improved.

BrightStar's U.S. domestic transponder has two FM subcarriers at 6.2 and 6.8 MHz that can be used for high-quality stereo, but lacked a method of transmitting the same high-quality stereo on its transatlantic transponder that has less available bandwidth.

The Wegener Panda II audio modulator operates by combining the vision signal with separate left and right audio channels using individual, narrow bandwidth, low deviation FM subcarriers into a composite signal requiring 5.6 MHz when the vision signal is transmitted in the 525 NTSC standard. This allows BrightStar's regular associated audio circuit to be used as a third audio channel over the Atlantic.

Because of the bandwidth needed for the composite signal, transmission on U.S. terrestrial lines is not possible. However, BrightStar's satellites are linked by two earthstations in the same location, so the composite signal can be carried over the whole transmission path without using terrestrial lines and therefore without problems.

With the addition of Wegener equipment, BrightStar can provide stereo or three audio channel transmission with video between London and any point in North America. Stereo material originated in the U.K. can be received by one or several points in North America either in stereo or with mono sound depending on the preference of the receiving company. This is possible because the majority of receiving stations in the U.S. are equipped with low-pass filters for the video signal.

BrightStar transmits the modulated composite signal from London to its earthstation in Andover. A demodulated audio signal is then transmitted on one or both of the existing FM subcarriers on the U.S. satellite transponder at the same time as the composite signal. Receiving earthstations equipped with demodulators can then accept the stereo audio signal that can be used directly or may be fed into any other stereo system such as radio or cable. Earthstations without demodulators take the composite signal through a low-pass filter, which strips the vision signal clean of additional information, and take their sound from the normal audio circuits.

Stereo material originated in North America can be modulated at source and transmitted directly onto BrightStar's U.S. domestic transponder, or it can be received by the earthstation at Andover using the normal FM subcarriers.

Material originated in Europe can be fed on line as a video signal with a separate stereo audio pair of lines to BrightStar in London for modulation and transmission to North America.

Three-channel audio transmission was used in both directions between the U.K. and the U.S for the Live Aid concert and stereo sound was broadcast on FM radio on both sides of the Atlantic simultaneously with the television broadcasts.

Every console maker in the world is trying to build a better system than this:



Including Solid State Logic. And we know, better than anyone else, just how hard that is to do. Because the SL 4000 E Series is much more than just a mixing console. It is a comprehensive Master Studio System which gives the engineer command over the entire complement of control room equipment. It captures each artist's unique sound exactly, and allows the producer to perfectly shape that sound with efficiency, accuracy and the quiet confidence that only comes from working with the very best. From the start, SSL understood that studios must adapt to a constant stream of new ideas. So we created an on-going development programme to keep our clients at the leading edge. To date, this programme has produced a solid history of software updates and hardware innovations such as Total Recall[™], the SSL Integral Synchroniser, dynamically automated parametric equalisation, SSL Events Control, and the industry's most complete stereo module. All of these are field proven, retrofittable, and available today.

Solid State Logic

Special mic needs

The mic techniques for recording music in stereo are a 25-year-old story. FM stereo has not added much to that story because most of the programming for FM is recorded programming.

But television stereo seems likely to be originated by live microphoning in the studio much more often, for popular and concert music and especially for sports. In Japan, stereo sound had been extremely popular in televised sports, and also in drama. In sports coverage, the stereo gives a feeling of being "right there," in a wide space with the spectators and the players spread through it visually and aurally.

Basic principles of microphone technique familiar from music industry practice can be taken over in television stereo. The overriding need for topgrade mono imposes special requirements on TV stereo miking, aimed at preserving the time relations of the L and R signals.

The three general stereo mic techniques differ in their handling of this requirement. The first, the "spaced apart" technique, uses two micro-

Checklist for MTS

1. Make sure all tape heads that will be involved in program production, for recorded programs, are precisely aligned, for preview, for edit and for on-air playback.

2. Preview the entire program with simultaneous three-channel monitoring: L, R, and L + R, to insure the mono sound is acceptable. (Mono faults stand out clearly in contrast with L and R channels.)

3. If the program is to be aired directly from a satellite or land line, monitor it closely and be ready for fast adjustments. If possible, it is better to record satellite and line feeds prior to playback to insure highquality audio.

4. Check for polarity reversal in the channels switched together for the incoming program, and make sure there is no phase inversion or cancelling out of the L + R by monitoring it in mono. Reversals are easy in elaborate studio setups, and the inputs may have to be inverted.

5. Make sure the program channels set up for the incoming program have enough headroom, as lack of sufficient headroom in a program line as established is one of the most common sources of error. phones some distance apart in front of the music. This produces a mass of sounds that are doubled by out-ofphase repeats, because many of the sounds reach the two mics over different distances and are added to the total. This can make a wide, phasey effect, but the stereo image locations tend to be unstable because the locations are very sensitive to phase differences.

The phase differences are likely to make the L + R mono a disaster. Comb filter effects will create disagreeable qualities in the mono, as outlined earlier in this article.

The second general stereo mic technique, the multitrack-plus-mixdown, is the one most widely used in the music industry. Each track is a mono recording from one small section of the music. Stereo is produced in the mixdown.



A stereoscope like that above can be used to check channels switched together before a stereo program is put on the air. A pattern like the oval seen indicates a phase difference that must be analyzed and corrected.

This is how NBC produced July's All Star baseball game for stereo broadcast. This technique can produce firm stereo images if the separate sections of the music are well isolated acoustically from each other. Many recording specialists follow the old "Lou Burroughs Rule," which puts each section of the music at least three times as far from any other section as each mic is from its own section. Another rule of thumb is for at least 20 dB of acoustic isolation between sections.

If enough acoustic separation is maintained, the multitrack technique can produce stable stereo images. It can also produce a good L + R if the mixdown engineer monitors carefully in mono during the process, and tries to correct by ear any trouble that comes up.

The third general mic technique, coincident miking, is free of phasing dangers because the two mics are in the

The Networks' Role

Those TV stations that are affiliated with one of the three commercial networks or with the Public Broadcasting System have more motivation to provide stereo audio and less need to create their own stereo programming, although they will probably do so for a competitive edge in the market.

PBS was first in the stereo game with simulcasts, and now has multichannel audio for Austin City Limits, Compleat Gilbert and Sullivan, Evening at the Pops, Great Performances, National Geographic Special, Nature, Sneak Previews, Sound Stage, and specials such as Live from the Met.

NBC has made the strongest commitment to stereo programming with multichannel audio on its late night variety shows: The Tonight Show, Late Night With David Letterman and Friday Night Videos. Also in stereo are many of its halfhour comedies: The Cosby Show, Family Ties, Cheers, Gimme A Break, Facts Of Life, Golden Girls, Punky Brewster, 227, and Silver Spoons. Miami Vice is also in stereo, along with various specials such as The All Star Game.


The ABC program The Insiders has been offered to affiliates in stereo on a "limited basis," and CBS experimented by offering its program The Twilight Zone in stereo on WCAU in Philadelphia only.

same position in the room and all sounds arrive at the same time in the two channels. There are several coincident mic techniques, but the one of most importance to television stereo is the M-S method. It uses an "M" or "mid" mic pointed straight ahead toward the center of the music; the M can be an omni, a cardioid, or a bidirectional. A second mic, the "S" or "side" mic, is a bidirectional mounted at right angles to the M, but directly below or above it, on the same vertical axis.

If the outputs of the two mics are taken to a sum and difference matrix, the M + S will be more or less a cardioid pattern, leaning leftward (if the S mic is pointed left), and the M - S will be an identical pattern leaning right. Thus, the matrix outputs are the normal L and R signals of stereo.

M-S is an old technique, going back to Blumlein's original stereo patents in 1931. Most engineers in au-

and this:



The advent of stereo video introduced a new level of audio post-production requirements. SSL responded with the SL 6000 E Series. This provides the same high standard of audio quality and signal processing flexibility as our 4000, adding a unique matrix to simplify the creation of separate stereo music, efx and dialogue mixes. The music video producers told us they needed to move projects freely between recording studios and post-production suites. We listened, and made both systems totally data-compatible. The industry's acceptance was overwhelming. As a result, it is now possible to carry complete Total Recall [™] console setups, edit and cue lists, and dynamic mixing data between more than 250 leading music studios, post-production houses and broadcast facilities in 72 cities and 24 countries. In fact, this minor miracle happens every day. And to keep it happening around the clock, we've set up service offices and technical training around the world. Because we believe that your business deserves responsiveness, not promises.

Solid State Logic



Current microphone techniques on WNET's Live From Lincoln Center show the necessities of BTSC stereo. The broadcast is going out simultaneously with the long-standing simulcast technique and also in BTSC stereo, in order to get stereo to all listeners who want it. In the photo, a soloist mic is visible in front of the singer Kathleen Battle and violinist Schlomo Mintz. Approximately 12 other mics are in position above the various sections of the orchestra. During rehearsals mixdown to stereo is made always with three channel monitoring—L, R, and L + R, to make sure mono quality is good.

dio know about it, but it has slipped from attention in recent decades as other techniques, especially the multitrack, have taken over. The great advantages of M - S are reviving it for MTS. It can also be used today with top-grade microphones made especially for it.

The M-S stereo will have extremely stable images, spread across the space, because there are no phase differences between the two channels,

only amplitude differences. The ambience has the same spectral content in both channels but has amplitude differences because of the pattern directivity: the ambience is spread across the space for a very high realism.


On top of these advantages, M-S has one other advantage no other mic technique can offer: a perfectly true mono. When the L and R are folded together to form the mono, the S microphone is cancelled out—(M+S) +(M-S) = 2M. So, the M-S mono is from a single microphone pointed toward the center of the source. It is free of the compromises and errors that affect other L + R signals, at least to some degree. These errors have been accepted by the industry for years because the L + R mono is central to mono-stereo compatibility in FM stereo.

M-S has some good operational flexibilities, too. The stereo width and the perspective—the ratio of direct to ambient sound—both depend on the ratio of M to S output in the mix. Thus, a control adjusting the relative amounts of M and S will adjust the stereo "spread" and also the perspective—the apparent distance of the sound source.



Circle 129 on Reader Service Card

and this.

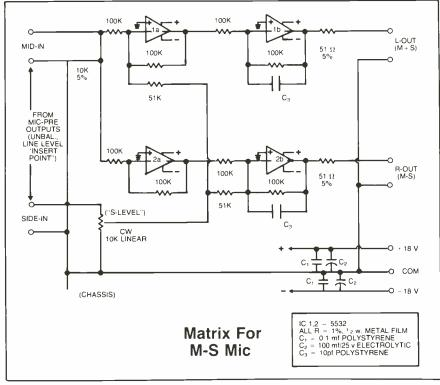


With the dawning of stereo television, broadcast audio requirements became substantially more complex. Our clients asked for SSL quality in a format that could serve a variety of highly specific applications. The new SL 5000 M Series meets these requirements with on-the-air reliability and operational ease. SSL's M Series architecture is totally modular, designed for stereo broadcast, and data-compatible with all other SSL Systems. It features electronic switching with Instant Reset[™], and is also available with Total Recall[™].

Solid State Logic

None of this makes life easier for the competition. It wasn't designed to. It was designed to make life easier for the balance engineer, the producer, the talent, the operations manager, the booking office and the maintenance department. To make life easier for the decision makers, we've put together a series of brochures describing the entire range of Solid State Logic systems and benefits. We'll be happy to send you copies, and to arrange auditions and demonstrations. We invite you to call or write to discuss your particular needs.

Oxford, England OX7 2PQ • Tel: (099 389) 8282 200 West 57th Street, New York NY 10019 • Tel: (212) 315-1111 6255 Sunset Blvd, Los Angeles CA 90028 • Tel: (213) 463-4444 22 Austin Avenue, Kowloon, Hong Kong • Tel: (3) 721-2162

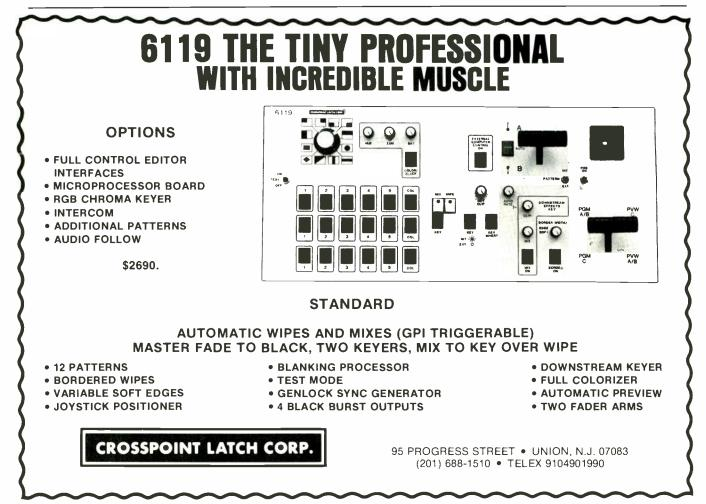


Another flexibility lies in the fact that the M and S outputs can be recorded directly, without going through the matrix. Then the stereo can be produced in post-production, allowing the operator to set the stereo width and the perspective to match the need at each point in the program.

There are a number of excellent twomic assemblies that work perfectly for M-S: Neumann, AKG, Schoeps, and MiLab are among the manufacturers. The engineer can build his own matrix circuit, using active sum and difference circuits rather than transformers for extremely low noise and distortion. A very good ready-made matrix is the M-38 of Audio Engineering Associates in Pasadena, CA.

One final word: the situation in TV stereo sound has a parallel in FM stereo in the sense that the equipment for handling tape was not originally designed with the very exacting needs of phasecoincident L and R in mind. The cart equipment used in FM had to be upgraded before an L + R reasonably free of trouble was available. We can expect further work on the audio sections of Type-C VTRs aimed in the same direction. Until this upgrading occurs, however, broadcasters who want trouble-free mono of very high quality may turn to double-system audio, using topgrade audio machines, with their precise tape handling, synchronized to the BM/E video machine.

Robin Lanier, formerly *BM/E*'s senior editor, is now an independent writer and consultant living in New York City.



ONE LESS ALLIGATOR

The Broadcast Engineer works with time-line responsibilities few of us will ever experience. He knows that equipment problems can wreck production schedules.

That's why the Otari BII is the most widely used audio machine for broadcast mix-down, news editing and production.

Three speed operation, front panel record calibrations, a microprocessor controlled tape counter



with LED display, and variable speed control, coupled with "bulletproof" reliability and high level product support all add up to one less alligator snapping at your heels. From Otari: The Technology You Can Trust.

Contact your nearest Otari dealer for a demonstration, or call Otari Corporation, 2 Davis Drive, Belmont, CA 94002 (415) 592-8311 Telex: 910-376-4890



Improve Your Image. Audibly.



731 Sansome Street, San Francisco, CA 94111 415-392-0300 Dolby and the double-D symbols are trademarks of Dolby Laboratories Licensing Corporation. © Dolby Labs 1985

S85/6495/6602



It used to be that when an engineer at the NAB said he was going to look at time base correctors, he invariably headed for the video exhibits to look at video TBCs. No longer is that the only case. More than ever, audio time base correctors are in demand, not only at the radio stations they were originally designed to service, but also increasingly for use in multichannel TV sound and satellite transmission.

There would be no need for audio TBCs if all audio transmitted in stereo was received in stereo. A survey by the NAB has revealed that as much as 60 percent of all stereo audio is actually heard on mono receivers, and that many listeners aren't aware of exactly what the difference is. Phase and time errors aren't always noticeable to the untrained ear when the reception is stereo, but when it is in mono, the L + R signal can be severely degraded.

Audio time-base correction first appeared as a solution to time delay problems such as those that occur in cart machines, but these days, some cart machines have phase correction built right into them. The next great need for time base correction in audio is in the audio chain of FM radio stations, where left and right channels with phase error or time delays can cause phase cancellation.

Time delay and phasing problems

Solutions to the widespread but often ignored problem of audio time and phase errors have come about largely as a result of MTS, AM stereo, and satellite audio.

By Judith Gross Associate Editor


are inherent to stereo, where even a slight time error between channels can be disastrous. One of the places where phase error becomes apparent is in STLs, where there are left and right microwave paths and the two signals are almost always subject to arrive at slightly different times.

Recently, other important needs for audio time base correction have come about with the emergence of MTS, AM stereo, and stereo transmission via satellite, of MTS or other audio. The need to correct phasing errors becomes even more important in MTS and AM stereo because stereo TVs and AM stereo radios are still scarce and most stereo audio from those sources is still listened to in mono. If channels are out of phase, the high frequencies, or an entire part of the sound, completely disappears.

Time delays

The most common type of phase error associated with two-channel audio is time delay. This occurs because the left and right signals are received at slightly different times. A time delay error causes high-frequency signals to be combined out of phase. As time delay error increases, the frequency at which it occurs and becomes noticeable is lower. This was a characteristic problem with early stereo records, which were incompatible with needle and cartridge pickup.

A time delay problem generally occurs in cart machines, STLs, remote phone lines, tape recorders, CD players, and satellite links with two channels. Digital to analog converters or filters such as those used in satellite transmission also cause time delay. One case where it is an unavoidable problem is in transmission of a live concert, either for recording or live broadcast. Multiple miking means that signals from two mics placed even rela-



The Howe Phase Chaser uses cross correlated signals and uses active phase correction to address time delays.

tively close to each other will invariably arrive at their destination at different times. Time delay isn't always a problem in audio; some recent digital effects equipment, such as the Eventide Harmonizer, make use of it to create unusual sounds.

While time delay is the most common type of error, Dave Howe of Howe audio has defined another phasing problem that can degrade the L+R. This is a frequency-related phase problem, caused in part, according to Howe, because a signal's velocity is a function of its frequency. Another reason this type of problem could occur is because the transmission media acts as a kind of filter, requiring a phase shift in order to "roll off."

When a phase shift as a function of frequency occurs, audio at the receiving end can be affected even though the amplitude response may be flat, Howe says. The phase can be seen to advance as the frequency increases.

The problem with frequency-related phase error is that it is never equal in the left and right channels, and when combined, as in a mono receiver, the L + Ris combining more and more out of phase as the frequency increases. According to Howe, the most common places to find frequency-related phase errors are in filters, band limiting equipment, processors, mismatched transformers, and equalizers.

A third type of phase problem is really an extreme case of time delay. Phase inversion occurs when the two channels are completely out of phase and L + Ris nonexistent, or cancelled out. One case where this has occurred more often lately is in producing stereo for MTS. Many TV audio technicians are not used to keeping track of two audio channels, and if the L + R and L - R are inverted at the inputs, the L + R signal can be cancelled out when combined for mono. Most of the time, if a complete phase inversion occurs, it will be caused by human error, or failure to modify existing equipment to accommodate two-channel audio.

Chasing phase problems

Phase and time-delay errors show up as loss or change in high frequencies, a hollowness or "whirling" effect. In stereo, good ears can hear a phase problem. The L + R sounds like a "middle" speaker, and the L and R channels are heard separately, and if there is a phase problem the L + R, or "middle," appears to be degraded, or in some cases, missing altogether.

Typically, phase problems have often remained unsolved. In the past, FM stations would live with the problem, while the recording industry was aware of the problem, but not particularly sensitive to it.

The awareness of the problem began when stereo cart machines began to be used at FM stations. Time delays began to show up, either to an engineer listening to the station or on an oscilloscope, which shows a signal's phase. The solution at that time was to adjust the azimuth of the cart machines, and other detected time delay problems were solved by aligning all equipment from source to listener. The ITC 99 cart machine can make the necessary alignments automatically, as can the Ramko Phase Master, but these will solve the problem for carts recorded on those machines only, and time or phase problems could show up elsewhere in the audio chain.

In the recording industry, time delay problems are solved first by detection with an oscilloscope, and then by making necessary azimuth adjustments to the equipment and retesting. A more recent solution to phase and time delay problems that is aimed especially at the broadcast industry is the Howe Phase Chaser, which has been on the market for about four years. Originally, only very precisely engineered radio stations would see the need for the device, Howe explains, but lately, with MTS, its use has been on the rise. The Phase Chaser employs what Howe refers to as active phase correction, inserting an audio "model" and cross correlating it with the actual program material to pinpoint discrepancies in time or phase.

For "first order" or time delay problems, the cross correlator delays one channel with a fixed time delay. Specifically, a fixed time delay is introduced into one channel, but only in the detection unit, not the correction portion. Then the fixed time delay is introduced into the second channel. The two signals are multiplied together, and the multiplied signal is fed to a synchronous detector, a full-wave detector synchronized to a local low-frequency oscillator. The oscillator signal modulates the time delay of the second channel both forward and back, similar to the way a listener tunes to an AM station, turning the dial until the "center" of the frequency is reached. Howe explains that the modulator is tuning up and down respective to the fixed time delay. If it doesn't find the center, it means there is a time delay, and the integrator feeds the second signal to another time delay device which then corrects it by mimicking the time delay error, but in reverse. By adding the same time delay to the other channel in reverse, a time correction is made. If



The Phase Fixer, a digital audio TBC, inserts a stereo pilot tone to correct time delays.

R I T Y

The purity of images attained from the absence of distortion or imperfections. Purity from using only premium magnetic materials and the most advanced production techniques. Purity resulting in a video tape of magnificent

C

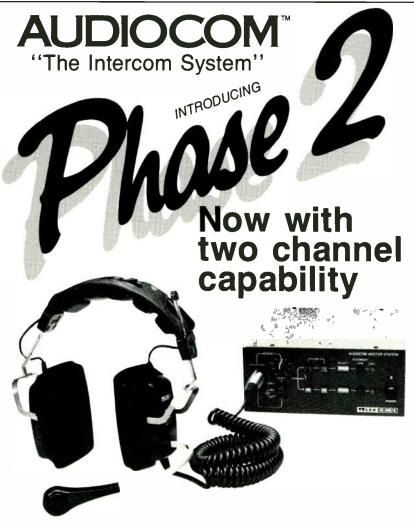




Ampex Corporation

C.

d City, CA



Intercom technology takes a giant step forward as Telex advances to PHASE 2 of its popular Audiocom Intercom System. What's more, two channel capability and a full duplex audio system for both monaural

and binaural systems is only a small part of the story! The new master station/power supply shown above features built-in IFB (interrupt feedback) and easy-to-use color coded line/ channel buttons that can correspond with the same color of optional extension cables for convenient visual reference. The master station also features a brand new 20 kHz light signaling system, interlocking pushbutton channel switches, a listen/volume control, a mike on/off/signal control and a power on/off LED indicator.



Belt-pack headset station has special features

The new two-channel belt-pack intercom station allows the operator to selectively monitor one channel or both simultaneously. It has a mike on/off switch and separate listen/volume controls for each channel as well as a special carbon headset input and separate sidetone adjustments. There is also a rack mountable version of this unit available with all the same features. Additionally, Telex has developed an entirely new line of intercom headsets to accompany these exciting Phase 2 changes. And, they are lighter and more comfortable than ever before! The new offering consists of single/dual side units, monaural and binaural units, a super lightweight and a new headset.

ANNOUNCING complete compatibility! Telex introduces the CCB-1 Clearcom/Telex interface unit. This new interface and others already in the line ends forever any problems in field compatibility between Telex and Clearcom, RTS or Telco.

For complete technical information and specifications write or call Telex today. Write Telex Communications, Inc., 9600 Aldrich Ave. So., Minneapolis, MN 55420. For quick information call toll free 800-328-3771. In Minnesota call 612-887-5550.



the output of the integrator is positive, the delay is on channel one; if negative, it's channel two, and the corrector will add the delay to the least delayed of the two. If no time delay is sensed, the Phase Chaser leaves it alone.

Quadratic phase shifts, the so-called "second order" or frequency-related phase errors, are addressed after the first order" or time delay correction. according to Howe. A different circuit 'models'' an estimate of the error, which he says appears as a phase dispersion, and takes care of residual dispersion as it goes along. Once again, Howe says, a "model" is introduced. cross correlated for discrepancies, and corrected accordingly.

"If you take care of the first order correction, which is a time delay, and the second order correction, a quadratic or frequency-related error, you've taken care of 99 percent of the problem," says Howe.

The Phase Chaser marketed by Howe for four years is the 2100. A newer version, the 2200 is a "beefed up" 2100, designed more for heavyduty professional use. It has a slightly larger time delay range as well. While the range of the 2100 is ± 300 microseconds (full signal period is 100 microseconds for 10 kHz and full phase inversion occurs at half that, or 50 microseconds), the range of the 2200 is \pm 600 microseconds. A newer model, the 2300, is the same as the 2200 except it also includes correction for automatic phase inversion by sensing the amount of power in L + R and L - R (independent of phase) and cross correlating, since the effect of a phase inversion is that the L + R ends up with insufficient power.

In addition, both the 2200 and 2300 have a missing channel feature that senses when one channel is missing completely, and mixes the other channel into the missing channel. It doesn't correct the stereo signal, but would allow for a tolerable signal in mono reception, and Howe stresses that such a correction would only occur in an extreme case.

There are price differences in each of the Howe Phase Chaser models. The 2100 costs \$1250, the 2200 is \$1795 and the 2300 is \$2395.

Problem fixer

At this year's NAB show Harris Corporation entered the audio time base correction field with a digital audio TBC called the Phase Fixer. It was de-

Circle 172 on Reader Service Card

"We selected the HK-357A for proven performance. It's a great addition to our team?"

Bill Spiegel, General Manager Multimedia Sports Productions, Cincinnati, Ohio

The critical demands of live action sports coverage is one reason why more camera people choose the reliable, proven star over rookie hopefuls.

Bill Spiegel will tell you that. And so will the many other satisfied buyers who have recently purchased their HK-357A cameras.

And why not. Out of the truck and out of the box, the HK-357A features superb performance and a wide range of automatic operational conveniences.

Plus the HK-357A can be set-up using conventional manual techniques or with optional computer assist.

Currently available for immediate shipment, the HK-357A does more than look good on paper.

Doesn't it make sense to get behind a winner?

For a complete demonstration of the HK-357A and other Ikegami cameras and monitors, contact us or visit your local Ikegami dealer.

Canon PV18x11B IE

Ikegami

Ikegami Electronics (U.S.A.), Inc., 37 Brook Avenue, Maywood, NJ 07607 • East Coast: (201) 368-9171 • West Coast: (213) 534-0050 • Southeast: (813) 884-2046 • Southwest: (214) 233-2844 • Midwest: (312) 834-9774

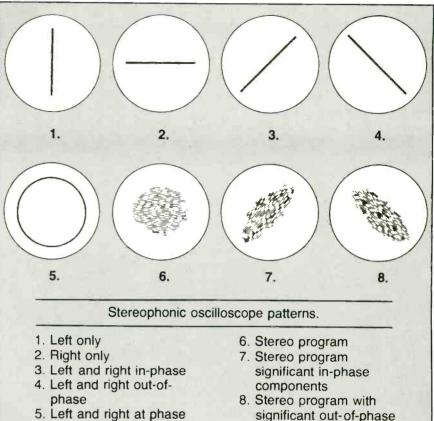
Circle 134 on Reader Service Card

veloped by engineer John Pate and is currently being marketed by Harris to radio and TV stations.

The Phase Fixer is designed to correct time delay problems, and instead of using the actual program material, it uses an encoding unit to record a 19 kHz stereo pilot tone onto tape and a decoder to detect and correct any time delay that might occur.

Pate says that the encoder is typically in the production room, and it adds 19 kHz in a complex waveform, recorded at such a low level that it doesn't show up on a VU meter, and doesn't increase S/N or affect the audio. The decoder, he explains, is inserted in program line of station, and when the pilot tone is detected it activates the time correction: where no pilot signal is sensed it leaves the audio as is.

According to Pate, the 19 kHz carrier is amplitude-modulated by a 300 Hz sine wave, and the decoder detects 300 Hz modulation in each channel, compares the phase, and detects any time error. Also, in the decoder are two digital delay lines, and the delay of those lines is served to be zero, so that the air voltage is null to zero. Pate emphasizes



angle of 90 degrees

components

WeHaveYour Expandable at any time **Console!**

7000

Our premier consoles are designed for simplicity and reliability. The 7012 and 7012A consoles continue to be today's choice, allowing broadcasters excellent sound quality with efficient VCA control, all at a cost well below what others charge for less. 12 channels, 22 inputs, full stereo, with your choice of metering functions. Clearly an excellent console for today's broadcast needs.





7512A

This console continues the Howe tradition of simple-to-operate, reliable products, but adds features to make the operator's job even easier. These include: remote control for machines, a clock and timer, 2 talkback circuits, and much more. Comprehensive operator control and superior sound quality make the 7512A an exceptional choice.


9000

The latest in the legacy of quality consoles from Howe, the 9000 is available from 8 to 22 channels tailored to your needs. There is no costly mainframe, but full modular capability is built in. 3 inputs per channel, mix-minus on all channels, sealed membrane switches for channel and machine control. and unmatched audio performance. These features and more combine to give the broadcaster outstanding flexibility.

howe audio productions, inc.

2300 Central Avenue • Suite E • Boulder, CO 80301 (303) 444-4693 • For more information (800) 525-7520 BM/E NOVEMBER, 1985 64 Circle 135 on Reader Service Card

Closed captioning and teletext are only the beginning



How installing the new Leitch VIP 1101N today gives you an edge on tomorrow.

If vertical blanking intervals only meant blanking, you wouldn't need the new Leitch NTSC vertical interval processor. But this isn't the case as you know. You'll see more and more use made of the VBI in the near future.

You couldn't be better prepared than with the new Leitch VIP 1101N. Because this is a fully programmable stand alone vertical interval inserter/deleter it will not become obsolete. This innovative vertical interval processor doesn't generate any insertion test signals. Instead it handles with remarkable ease and accuracy a number of external insertion signals. The VIP 1101N is easily programmed even from a remote location. It provides complete protection for the VBI and the all important program signal. Behind this capacity and flexibility is a combination of advanced techniques -- microprocessor control, digital technology and the most recent developments in analog circuit components.

The new Leitch VIP 1101N also offers comprehensive self-diagnostics including set-up and timing modes. Two vertical signal inputs are standard. But the VIP 1101N is expandable to nine inputs -- a feature unique to Leitch. It is also programmable up to 4 fields.

Your program signal couldn't be in better hands. Get the full information on the new Leitch VIP 1101N now. Let us show you how you can keep a sharp eye on the future while protecting your bottom line.

For further information, contact:

Leitch Video of America, Inc. 825k Greenbrier Circle Chesapeake, VA 23320 (804) 424-7920



Leitch Video of America, Inc. 12520 Loma Rica Drive, P.O. Box 1985 Grass Valley, CA 95945 (916) 273-7541



Leitch Video International Inc. 10 Dyas Road, Don Mills, Ontario, Canada M3B 1V5 (416) 445-9640 that the Phase Fixer is a closed-loop, nonprogram dependent system.

One other problem that the Phase Fixer can solve that is not time or phase error is the existence of "wow" or "'flutter"' caused by a tape not moving at uniform speed, or capstan motors not running uniformly, creating an elliptical pattern in the tape path. "Wow" is actually a low-frequency flutter, and to correct it, the Phase Fixer examines the 19 kHz pilot tone for frequency modulation. Frequency modulation doesn't exist when the pilot tone is recorded, so any subsequent frequency modulation will be caused by wow or flutter. Then through another closed feedback loop the delay is fed back and corrected like a time delay.

Pate notes that the Phase Fixer was designed primarily to deal with problems encountered with analog tape and cart machines. Its cost is higher than the Phase Chaser, with the decoder priced at \$5475, and the encoder priced at \$875. A typical configuration would be one encoder for each production room, plus one decoder for the program line.

The development of the Howe Phase

Chaser and the Harris Phase Fixer means that the audio industry is ready to take the problem of time delay and phase error more seriously. But they also represent a difference in concept and philosophy in how much of a problem phase error is and how much should be done to correct it.

The Harris Phase Fixer requires the encoding, so it would not be appropriate for time delays that occur in STLs or satellite transmission, where it is not possible to encode the signal with the pilot tone.


The Howe Phase Chaser addresses "second order" errors that are frequency-related time shifts, and have previously fallen into the realm of transmission theory. But Pate says he doesn't see how such problems could be addressed by audio TBCs, and he adds that errors which cause audio problems are all time delay errors. Pate also questions whether the Howe Phase Chaser would make corrections when they are not needed, such as in specially recorded music or effects where time delays are purposely used, or in the case of a live concert, where multiple

mics will by nature cause a slight time delay in separate channels.

Howe maintains that the Phase Chaser would only correct actual problems and not tamper with audio effects, because, he explains, time delays of that sort "would not fit the model fed into the system." He says that the device might correct severe time delays associated with live concert multiple miking, however, but believes that that would enhance the end result for monolisteners. Pate maintains such time delay correction "interferes with or destroys the original stereo image" of the audio. Basically, Howe says the bottom line aim is to improve the monosignal, and Pate agrees, but adds "not at the expense of the true stereo sound."

Their differences promise to be an ongoing debate of the purists versus those aiming for a more precision or controllable audio product.

For most broadcasters, however, the main concern seems to be putting out the best sounding audio quality they can, and phase problems are to be avoided at all costs. **BM/E**



In an unreal world it is pleasing to encounter a company dedicated to reality. GML is just such a company.

For many years they have been manufacturing some of the finest digital video equipment around – for PAL. Now that equipment is available for NTSC markets, from GML's subsidiary, GML America Inc. The first product to be available is a remarkable dual channel DVE called Proteus, which combines all the video processing needed to produce spectacular digital effects in one unit.

Dual channel TBC/frame stores, with four input switchers across each channel, freeze, mosaic, posterise, quantize, invert, reverse, compress - the list of features is long. Add to this the ability to handle component video inputs and output, a really great range of inter-channel effects, and an optional downstream keyer and you'll realise just how complete a package Proteus is.

Every Proteus sold will be installed by a factory – trained engineer and comes with a 12 month parts and labor warranty – not that you'll ever need it. GML's dedication to quality has resulted in one of the most reliable DVEs around.

And if you think that this combination of features and quality is going to be expensive, we think you'll be due for a pleasant surprise.

For the full story on Proteus and GML contact:

8150 Leesburg Pike Suite 910 Vienna VA 22180 Tel: (703) 790 0101 Or come see us on Booth 1116 at SMPTE, Los Angeles, October 27 – November 1. Circle 138 on Reader Service Card

POS BRIDGES THE GAP

With many of the capabilities of the largest post-production systems, the new mid-sized video editors are displaying their versatility.

> By Eva J. Blinder Senior Editor

As high-quality production work becomes more and more of a necessity at many television stations, interest in mid-sized video post-production systems is growing. Matching that interest is a spate of new midrange editors designed to bridge the gap between the full-featured on-line systems, usually the province of production houses and large-market stations, and the small, cuts-only controllers, relegated to news editing or simple off-line work. These new systems often incorporate many or all of the features of their larger siblings in a smaller, more affordable package. They make top-of-the-line editing available to the more modest user.

Their position in the middle of the video editing range makes these new mid-sized systems suited to a wide variety of applications. For some television stations, acquisition of such a system may represent the first step toward quality post-production of locally produced shows. Because these systems typically control four or more machines and a switcher, they give users the option of incorporating digital effects-or of controlling an audio tape recorder for more sophisticated audio work. A midsized system may also serve as the main editor at a modest post-production house. For larger production and postproduction facilities or large-market



In San Francisco Production Group's CMX 330XL editor, Richard Childs (right) of Colossal Pictures discusses an edit with colleagues Maria Rodriguez (left) and Dick Blair. Photo by Bob Hsiang.

television systems, the mid-sized editor may function primarily in an off-line mode, freeing larger systems for assembly work.

According to Christin Hardman of CMX, the company introduced its new 330XL editor "to get people into the CMX product line at a lower starting price." Hardman states that CMX "felt there was a gap in the market," with nothing in the product line between a three-machine Edge and the 340. The four-machine 330XL carries a price tag of \$29,000 complete, compared to \$27,000 for the 340XL controller plus \$20,000 for the interfaces. It is, of course, fully compatible with the larger CMX systems and fully upgradable all the way to a 3400. While many purchasers of the 330XL have been current CMX customers looking for a compatible off-line system, a number have been industrial users making their first entry into high-end editing.

One production house that recently added a 330XL is the San Francisco Production Group. Facility manager Don Ahrens says that the 330, which replaced an Edge system, is the facility's third CMX system. CMX rooms include Suite 1, with a 3400, used mostly for one-inch mastering; Suite 2, with a 340, used primarily for $\frac{3}{4}$ -inch or Betacam to one-inch work; and Suite 3, with the 330, used largely for $\frac{3}{4}$ -inch off-line work. In addition to the CMX suites, the facility has a Convergence ECS-90 editor with two $\frac{3}{4}$ -inch decks and an edit lister, used strictly for offline applications.

San Francisco Production Group was a pioneer user of the 330XL, buying CMX's demonstration model off the NAB floor last spring. According to Ahrens, the purchase was motivated by the desire for a flexible, smaller on-line editor that could double as an off-line system when needed.

"We wanted a bigger edit decision list [than the Edge offered], the ability to control more VTRs, and the ability to use I's for one-inch VTRs and audio tape decks," Ahrens explains. The room can actually control any of the facility's VTRs, including the one-inch decks, via master control, so ¾-inchto-one-inch or even one-inch-to-one inch edits are possible. Ahrens estimates that about half the work done in Suite 3 is ¾-inch to one-inch on-line editing. Three Sony BVU-800s are located in the 330 suite. In addition, the system often controls the facility's Otari MTR-90 eight-track ATRs. (One-inch VTRs at San Francisco Production are Sony BVH-1100s and BVH-2000s.)

Functional compatibility was an important reason for San Francisco Production's choice of a third CMX editor. "Keyboards for all the CMX systems are pretty much the same," Ahrens comments. Finger placement is almost the same on all three editors, so "any editor can walk into any suite" without losing speed or accuracy. The 330XL, which lacks the special function keys found on the 340 and 3400 keyboards, instead features submenus "that are easier for our junior editors to learn," according to Ahrens. In addition, the 330's CRT display is the same as that of the larger systems, "so the editors don't spend a lot of time looking around." The system's expandability was another plus in Ahrens' eyes.

Interformat uses

Also new at NAB was the ACE Micro, with all the features of Ampex's full-sized ACE editor but limited to control of four machines plus a switcher. According to Steve Smith of Ampex, one of the major applications for the Micro has been as an interformat system for producing a one-inch master from ³/₄-inch and/or half-inch originals. Both he and CMX's Hardman see the addition of a third source machine as a critical step for smaller users, since it creates the option of controlling an effects box or ATR.

ACE editors, including the Micro, have found a home at WBBM-TV in Chicago, where director of technical operations Charles (Chuck) Upton says the three ACE systems are used for editing of promos, documentaries, and local programming. In addition to the ACE systems, the station has 11 news editing booths, three with Sony BVE-3000s (two of which are 3000As), two with Videomedia Tempo editors, and the remainder with Sony BVE-800s. Because the station is in the process of converting to the Betacam format, almost all the edit booths can handle both 3/4-inch and Beta playback.

Upton states that station personnel are "ecstatic" with the performance of the ACE systems, the first of which was installed last June. The systems are in use eight to 12 hours a day, sometimes including weekends, and are interfaced to a Thomson-CSF Vidifont Graphics 4 character generator (soon to be updated to a Graphics 5). In the future, the station may interface an ADO to the editors.

At present, the ACE editors are interfaced with WBBM's 12-channel Ward-Beck Systems audio console for audio work; the editor itself has dual-channel automatic audio fading capability. According to Upton, the WBBM ACE systems in their present configuration control two BVW-40s and a BVW-800 as players, with a third BVW-40 as the recorder. The station is also considering interfacing the ACEs to its Ampex VPR-3 one-inch VTRs via RS-422.

High-end mid-range

Grass Valley/ISC's mid-range video editor, the System 41, and the smaller System 31 both control up to eight de-



Henninger Video's EECO EMME on-line edit room.

vices, half the capacity of the top-ofthe-line System 51. The 41 lacks several of the 51's features, including a film mode that interprets foot-frame information, and animation picture lock, which locks the color frame of the source machine for graphics applications. Nevertheless, the 41 has its share of capabilities. Along with the 31, it can control a graphics box via a machine port, and it has program motion, which allows control of VTR slow-mo. The 41 is a faster processor than the 31 and comes with a jog wheel as standard (it is optional with the 31).

One user of the 41 is KCNC, Denver, which installed the system last January. According to manager of operations Dave Layne, the 41 is KCNC's first computerized editor (the station has a number of ¾-inch edit bays with Sony controllers in its news department). Layne says the 41 is used to build opening and closing billboards for newscasts and local sports programs, for "heavy-duty" promotion work, and to edit material produced by GE Video, the station's in-house production arm, which produces material for various divisions of General Electric, KCNC's owner.

The editor is interfaced with two Ampex VPR-6s for playback and a VTR-2B for record, as well as a ³/₄-inch and a Betacam deck. In addition, the System 41 edit room has access to the station's ADO and has a Grass Valley 1600 switcher and a Chyron 4100 with the graphics pallette and font compose options. "Anything that's one-inch or post-produced goes through" the System 41, Layne says. "We're real pleased with it—the room just sits there and hums along."

Another System 41 user, WTIC in Hartford, CT, also bought the unit as its first and only computer editor. According to director of engineering Ted Szypulski, the 41 went into service recently for promos, commercials, and public service announcements. Szypulski says the station plans to use the editor daily and assign two full-time employees to post-production. The editor is hooked up to four Ampex VPR-3s and a Grass Valley 300-3A switcher.

The year-old WTIC has broadcast SAP and stereo programming since sign-on, and Szypulski says the System 41 will be used in preparing dualchannel material for broadcast. Presently the station is still doing its dual-language editing machine-tomachine, but Szypulski envisions a system whereby all raw videotape stock will be striped with time code and the programs dubbed to ³/₄-inch for off-line editing on the station's ³/₄-inch viewing station. From there it will go upstairs to the GVG editor and switcher for effects programming and assembly.

Expandability

The BVE-3000, Sony's midrange editor, bridges the gap between the simple BVE-800 and the high-end BVE-5000. It controls only three machines in its standard configuration, but can control an additional three VTRs with the addition of the BSBX-100 player delegation switcher. The 3000 can communicate serially with switchers such as the GVG 100 or 1600, but lacks the "effects learn" capability of the 5000. Unlike some of the other midrange editors, the 3000 cannot be upgraded to a high-end editor, although it is upgradable to the latest model, the 3000A, which adds such features as dynamic motion control (the ability to

control dynamic tracking of Sony VTRs) and an improved internal switcher.

Lorimar Distribution in Los Angeles, an arm of Lorimar Productions, currently relies upon a BVE-3000A as its sole videotape editing system. According to Bob Souders, chief videotape editor, Lorimar Distribution uses the 3000A for off-line editing and some on-line ¾-inch work. The simple configuration uses BVU-800 U-Matic VCRs and no switcher.

"We use it to syndicate and reedit prime-time shows such as *Dallas* and *Knots Landing*," Souders says. He explains that Lorimar shortens the episodes by two or three minutes by editing, then cuts a 60- to 90-second recap that runs at the beginning of each episode. This editing is done off-line on the 3000A, with the EDL taken to Compact Video or another postproduction facility for effects work and assembly.

Lack of a switcher limits Lorimar Distribution's effects capabilities, of course, but the 3000A's built-in dissolves and wipes provide more than enough flexibility for the small amount of in-house on-line work done on the system. This consists mainly of promotional tapes that stay on ³/₄-inch. Souders terms the 3000A "a very sophisticated off-line system," but adds that the company is considering upgrading to a BVE-5000 in the near future.

Convergence Corp., of course, makes a range of editors widely used in both broadcasting and industrial applications. According to Frank Jackson, the 204 editor, currently the top of the line (the eight-machine 205, introduced at NAB, has not yet been delivered), sells for \$24,000 with an 800-event edit decision list. The line has several midrange models, including the 203 and the 202, which has a 250-event memory and is priced in the \$13,000-\$14,000 range. Jackson says that despite Convergence's popularity with broadcasters (all three networks, for example, have multiple Convergence editors), most of the midrange systems have been purchased by industrial users.

"Broadcasters tend to buy either the very top of the line or the 90 [Convergence's single-source, cuts-only editor]," Jackson notes.

Interface choices

Although EECO's EMME editing system can control as many as nine machines, most of the sales have been three- and four-machine systems, according to product manager Eloy Chairez. The greatest interest has come so far from post-production facilities and high-end corporate users. EMME comes with a choice of user interfaces: the Video Editing Workstation, a dedicated-style keyboard with a variety of function keys, and the Cinemagraphic Workstation, which features a mouse controller.

Peter Martino, editor/manager of Centel Video Productions in the Chicago suburb of Oak Brook, says that Centel's three-machine EMME system probably will be expanded in the future as the facility adds one-inch and half-inch capability. Presently, a BVU-820 with slow-mo and two BVU-800s are interfaced to EMME, which is configured with the Video Editing Workstation. Centel also has a Sony BVE-800 editor, which is set up for off-line use.



Video Troupe's edit suite features the Paltex Edit-Star editing system.

According to Martino, the Centel operation "is geared toward people who are committed to ³/₄-inch," including corporate users and some small production houses. The two-year-old facility decided to add the EMME for its highend list management capabilities.

"The EMME was really the best system on the market for what we do," Martino states. He adds that EMME helps Centel make the most of its GVG 100 switcher. "It controls the entire panel of the 100 and lets you access the E-MEM registers," he explains.

A larger EMME installation is found at Henninger Video in Arlington, VA. According to Bob Henninger, the facility keeps six machines on-line in an interformat configuration that mixes one-inch, ³/₄-inch, and Betacam decks. Henninger praises EMME's ability to assign any of the decks as the recorder from the editing console, as well as its ability to directly control an ATR.

According to Henninger, his facility uses the EMME for audio work in several ways. For example, he says, "We can dedicate one of the Betacams as an audio source. We put the sound effects on it and include it in the edit." In addition, an MCI GH-110 eight-track ATR is part of the system and can be slaved to the master recorder (typically oneinch for these applications).

"We have the ability to handle a fairly large number of audio tracks," Henninger states. "One of the keys to that is being able to run several sources at once," which the EMME is capable of doing.

Star editing

The Paltex Edit-Star is an on-line/ off-line system that controls four VTRs and has most of the features of the fivemachine Esprit, the top of the Paltex line. For example, Edit-Star is available with the Esprit's Backtrac software, and comes with a HELP key that displays relevant portions of the user's manual on-screen as desired. One of the most recent Edit-Star sales was to KHJ-TV, Los Angeles, where chief engineer Buck Evans says the system is "still in the box." The station has a smaller Paltex editor for 3/4-inch news editing, but plans to use the new Edit-Star to post-produce station promos and programming on Ampex VPR-6 one-inch VTRs. KHJ has a GVG 1680 switcher and NEC digital video effects, which will be interfaced with the Edit-Star when it goes on-line early next year.

Video Troupe, a post-production house in Windham, NH, has two Edit-Stars. General manager Fred Connors, Jr., says that both systems are used online, one with three Ampex VPR-80s and one Sony BVU-800 and the other with one VPR-80 and three BVU-800s. Any of the interfaced machines may be selected for recording. Both editors are hooked up to Grass Valley switchers-a 1600 and a 100, respectively-and have NEC E-Flex efx and Chyron graphics available. Video Troupe's clientele, which draws heavily on nearby Boston and Manchester. NH, is about 80 percent industrial, with the remainder of the work consisting of local and regional TV commercials.

Connors suggests that a key element in his success with Edit-Star has been identifying the right technical support people within the company to facilitate quick question answering and problem solving. "We can't say enough good things about" Paltex's east coast engineer/sales rep, Tom Belford, Connors states. "When we have a





It works the way you do.

FUJINON's new 17X studio zoom will permanently change the way you use and feel about a lens. More than refining the studio zoom. **FUJINON** has revolutionized it to give you greater control, flexibility and efficiency than ever before.

Downtime for adjustments and repair is drastically reduced. And the need to remove a shroud is virtually eliminated. For instant access to all important adjustments, just open one of the two doors.

The new 17X zoom incorporates more "FUJINON firsts" than any lens in our history. For example, you can pre-set limits on the zoom range to match the lens' outstanding ramping characteristics to the lighting levels of every production. (If necessary,

vou can still override the limit from the pan bar.) To change the slow/fast zoom speed, you do it on the new pan bar zoom control instead of somewhere inside the lens. You also have the option of adjusting servo focus and zoom control tension-to get the exact "feel" you want.

With the new 17X studio zoom, every major component is modular to make user servicing a practical reality.

FUJINON's new 17X zoom is the first generation studio lens of the future. And it's here, now.

For more information on the P17X16.5ESM studio zoom lens and other fine FUJINON products, contact the FUJINON office nearest you.

 FUJINON INC.
 672 White Plains Road, Scarsdale, N.Y. 10583

 SOUTH
 2101 Midway, Suite 350, Carrollton, Texas 75006

 MIDWEST
 3 N. 125 Springvale, West Chicago, Ill. 60185

 WEST
 118 Savarona Way, Carson, Calif. 90746

(914) 472-9800 Telex 6818115 (214) 385-8902 (312) 231-7888 (213) 532-2861 Telex 194978



Circle 140 on Reader Service Card

Improve the sound of your "actualities" with close-up audio even when you're at telephoto range. Use our Short Shotgun or one of our Big Guns. Choice of battery or phantom powering. Easy to hand-hold, fishpole, or boom mount. Complete with full-length windscreen.

Then

But the sound is the clincher: So good every major network has bought A-T shotguns... and saved a bundle compared to older designs.

Get the facts from your A-T dealer or write for complete Audio-Technica AT800 Series catalog and dealer list today.



audio.technica.

1221 Commerce Dr., Stow, OH 44224 (216) 686-2600 problem, we'll call him and he'll fly up here two or three days after we called."

Parallel/serial choice

The Magnum editor, which Videomedia introduced at the last NAB, can handle a maximum of three parallel interface machines but up to six serial interface machines. Parallel and serial machines can be mixed in an editing setup. The record machine can be delegated from the keyboard, and the Magnum includes such features as block edit moves, slow-mo VTR control, and an eight-inch disk operating system with CMX translation. It will operate with either SMPTE time code or Videomedia's proprietary Micro-Loc.

Seattle's KING-TV recently installed a simple Magnum system for its news department (the station also runs a post-production facility that has a CMX editor). News engineering supervisor Fred Albert says the Magnum was acquired to enable the station to do more sophisticated news edits than had been possible with its previous machine-tomachine editing setup.

The Magnum uses Sony VCRs, with a BVU-820 and two BVU-800s for playback, another 800 for record, and a Grass Valley 100 switcher. "We wanted to be able to do dissolves for stories or build programs using simple effects without having to tie up our post-production facility," Albert relates. "The main reason we chose the Magnum was that for the money involved, it manipulated the 820 as an 820, with its slow-mo and still frame capability. The others we saw in the same price range wouldn't do that automatically." The Magnum had just been installed at press time, and "our editors are definitely on a learning curve with it," according to Albert. He says he was impressed with the Magnum's software control and with its "learn" function.

On the Horizon

Not only is the Horizon System Four editor new, but its manufacturer, Horizon International, is a new company that attended its first NAB last April. The System Four controls three VTRs and a switcher and is designed to be "editor-compatible" to the CMX 340, operationally and electronically. The editor interfaces directly to serial VTRs and switchers.

One of System Four's first users is Face Broadcast Productions of Burbank, CA. According to owner Ron Malvin, the System Four is the facility's only editing system at present, although they may add a second in the future. It replaced a Sony BVE-800 controller and is interfaced with two Sony BVU-820s, a Sony audio mixer, a fully loaded GVG Model 100 switcher, and a Chyron VP-2.

Although the System Four has done only a few jobs so far—a project for the *MacNeil-Lehrer Newshour* and some industrials for the Bank of America—Malvin is pleased with its features and will soon use it on *It's Showtime*, a half-hour promo piece for the Showtime cable network. "We have about 100 hours of editing to do for Showtime, so we'll really put the system through its paces," Malvin adds. He especially likes the way the system reinitializes itself after a change of serial VTRs.

New entrant

Although its systems are widely used in Japan, Elecon is just entering the U.S. marketplace and recently introduced its EM-7100 midrange editor to broadcasters here. The system can control up to four VTRs and a switcher and features intelligent machine interface with serial data transmission over distances of up to 1500 feet. One of the first U.S. users is Group W Cable in Seal Beach, CA, which got the EM-7100 about a year ago. The Elecon is Group W's main editor and is configured as a simple A/B roll system with two JVC 3/4-inch VCRs and an Omicron switcher. It is used to postproduce local origination and leased access shows as well as commercials.

Chief engineer Evan Guyer says that Elecon was very responsive in dealing with some initial problems with the system, creating interfaces for the JVC decks (the system usually works with Sonys), smoothing out some time code problems, expanding the memory to 512 events with no charge, and providing explanations as needed. "They're really taking care of us very well," Guyer states. In addition to the Elecon, the cable company has two small cutsonly editors, a JVC and a Sony.

Clearly, the availability of such a variety of midrange editors gives broadcasters a range of possibilities, from upgrading their news opens to sophisticated one-inch post-production of local shows and commercials. They bring high-quality video editing into the realm of the affordable. **BM/E**

TELEVISION FACILITY DESIGN AND CONSTRUCTION

Innovative concepts, attention to detail and competitive pricing has identified Centro as an attractive alternative for facilities planning, architectural delineation, systems integration and project implementation. With a decade of nationwide service and dedication to quality, Centro is a design and engineering firm employing the disciplines necessary to implement successful television facilities and mobile systems.

Call us today and compare our services and prices.



CENTRO CORPORATION 9516 CHESAPEAKE DRIVE SAN DIEGO, CALIFORNIA 92123

(619) 560-1578

Circle 142 on Reader Service Card

NEITHER TIGHT BUDGETS NOR SHORT DEADLINES WILL DETER THE AFA TEAM FROM DELIVERING THE CUSTOM TELEVISION FACILITY OF YOUR DREAMS!





on but effe tele mod do B you

The reasons are simple. We are experts in designing and fabricating video systems of every size and configuration from mobile units to production studios, one-inch editing suites, insert stages, corporate video systems, etc. This experience has given us the knowledge of not



only how to do it well and expeditiously but also how to do it in the most costeffective way.

The fact is, in all likelihood, AFA can build a custom-designed television facility for you for less money in less time than you can do it yourself!

But equally important, from the moment you tell us, "It's a go!"-you will know exactly when your new, custom-designed system can start earning money for you. And you can bank on that!



HERE'S WHAT AFA DOES FOR YOU:

- Project conception and consultation
- Project management
- Development of systems specifications
- Coordination with facility architect, contractor or vehicle manufacturer
- Design and engineering of video, audio, communications and control sub-systems
- Specification and procurement of equipment and materials
- Design and fabrication of custom equipment
- Mechanical installation and pre-wiring
- Custom cabinetry and metal work
- Comprehensive documentation, including electronic and systems functionals and schematics, mechanical drawings, cable schedules, floor plans and rack layouts
- Installation of completed systems
- Final systems testing
- Training of customer's personnel

A.F.ASSOCIATES INC.

ADVANCED SYSTEMS AND PRODUCTS FOR THE VIDEO INDUSTRY 100 STONEHURST COURT NORTHVALE NJ 07647 (201) 767-1000 1438 NORTH GOWER STREET HOLLYWOOD CA 90028 (213) 466-5066

omponent video, now a hot topic among U.S. broadcasters, began to attract attention a few years back with the introduction of broadcast-quality half-inch field recorders. Since then, the market has produced component production switchers, component TBCs, and other equipment exploiting the advantages of component processing. But component processing has been a critical part of broadcast plants since the introduction of RGB chromakeyers and digital effects boxes that operate in component form. Looking to the future, component processing is basic to the makeup of both digital video and high-definition television. The excellent signal quality that arises from keeping signals in component, rather than composite, form has been widely noted, as well as component's freedom from the artifacts inherent in NTSC and other encoding schemes. The mixture of analog and digital component techniques is a hallmark of today's state of the art television studio.

History

The origins of analog component video date back to 1977, when the movement to standardize digital television got underway. Digital video offered many interesting possibilities for studio equipment beyond the digital VTR. Engineers quickly saw, however, that certain kinds of digital signal processing, such as that involved in spatial manipulation of the video signal, could not function in the presence of the composite subcarrier. This realization led them away from digital composite video toward digital component. It was reasoned that as long as equipment operating in the digital domain performed its processing in component form, it made sense to interconnect equipment in component form throughout the system. Staying in component would save the expense of encoders and decoders, with the tradeoff being a slightly more complicated distribution scheme.

Engineers soon noted that the component signal resulted in significantly better picture quality. Interest in component video was further encouraged by the introduction of digital special effects devices and high-quality chromakeyers, all of which operated in component form. In the process, engineers discovered that much of the benefit of digital component video derived from its component, rather than digital, structure. That discovery prompted a closer look at analog component signal processing, which was easier to implement with current technology than digital component.

The real reason for the move to component signal processing, however, is an attempt to overcome the difficulties of NTSC. NTSC was originally developed as a transmission scheme, not for signal processing in production. Its purpose was to get the three signal components—red, green. and blue—through to a display device. It was designed to utilize minimum bandwidth in the process and to be compatible with monochrome.

NTSC artifacts

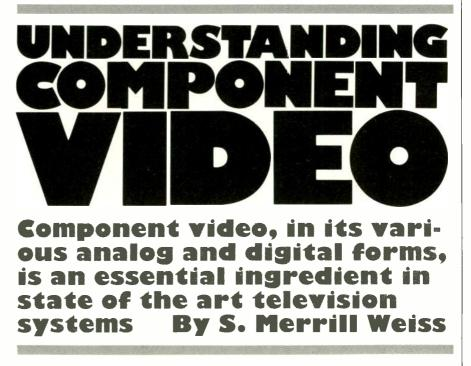
From the first implementation of NTSC for transmission, however, it was also used in the studio. Engineers felt that since video was going to be transmitted in NTSC, NTSC was the most economical way to handle the signal in the studio despite its inherent weaknesses.

The problems, or artifacts, associated with NTSC derive from its composite structure. NTSC video is generated as a luminance signal and two color difference signals. Luminance is a matrix of RGB, and the color difference signals are matrices of red, blue, and luminance. After the color difference signals are matrixed, their bandwidth is limited prior to modulating them onto a subcarrier. The subcarrier with the color difference signals is mixed, or composited, with the luminance and then transmitted.

In the process, interference is generated between the luminance and color difference signals. This interference causes cross color and cross luminance, artifacts of NTSC that are visible in the picture and cause serious problems during such processes as color matting. Cross luminance is the interference of the color signal into the luminance signal, visible, for instance, as dot crawl moving around the edges of colored letters on a colored background. Cross color is a form of interference between the luminance signal and the subcarrier that interferes with the proper demodulation of the subcarrier. In the picture, it is visible as color rainbows in areas of fine patterns in the luminance signal; e.g., the sportscaster's infamous plaid jacket. These artifacts are also known as the NTSC "footprint."

Simply decoding NTSC doesn't solve the problem because once the signal is encoded, it is very difficult to decode it with high quality. Frequency combing or filtering can begin to separate the components of the composite NTSC signal. However, the overlapping of the spectral elements of the luminance signal with the interleaved spectral elements of the subcarrier's sidebands makes it impossible to perfectly separate those signals in the demodulation process.

For this reason, component signal processing has been in use in most



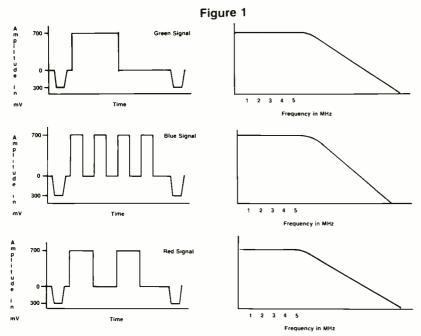


Figure 1. Color bars are shown on three channels to serve as a reference for examination of the various forms of component signals. Amplitudes are 700 mV for the video signals; 300 mV of sync is added for a total of 1 V. The spectrum of each signal is also shown. A baseband bandwidth of 5.5 MHz minimum is assumed. Interconnecting RGB signals over separate channels and circuits yields the most basic form of analog component interface.

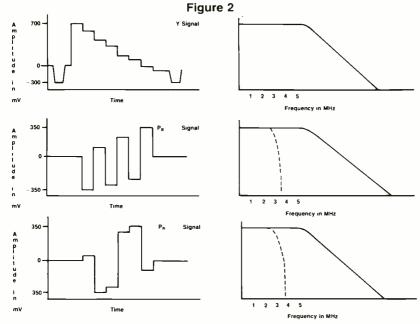


Figure 2. R, G, and B are matrixed to form luminance (Y) and two color difference signals based on B - Y and R - Y. These signals have reduced susceptibility to errors relative to RGB. The amplitudes of the color difference signals are scaled to occupy the same range as luminance—700 mW. The scaled signals are called P_B and P_R . Shown dotted are narrowband versions of P_B and P_R that have been filtered to 2.75 MHz to match the bandwidths used in several other component forms. Figures 1 and 2 represent the parallel analog component signals that are being standardized.

plants for many years, even if its recent position in the limelight has made it seem like a new process. For example, the RGB signals fed to chromakeyers or color mattes are component signals. The use of component signals to feed chromakeyers is necessary because the artifacts of the NTSC process make it impossible to get a clean chromakey or color matte with an NTSC input to the control path of the chromakeyer.

The popularity of digital video effects provides another cogent argument for component processing. Image processing for digital effects machines demands a very clean separation of the signal. The presence of the NTSC subcarrier makes it impossible to vary the size of a picture. Therefore, when a picture is resized or manipulated in a composite environment, the composite signal must be decoded into the baseband component elements. Those component signals can then be adjusted in size and must be reencoded to pass back into the composite system. Since picture manipulation often requires several layers of processing, the picture is degraded by the demodulation and remodulation process on each pass through the image processing system. This can lead to footprints on top of footprints in the resulting picture and is the principal cause of the degradation we see in image processing devices.

Another area that can benefit from the use of components is simple keying. It has been demonstrated that luminance keying of, for example, colored characters over a colored background in components for display in composite form yields far better results than doing the same key in composite form for display in composite. Furthermore, doing an RGB chromakey of component pictures yields a significantly better result than doing an RGB chromakey of composite signals when the result is displayed in composite form.

The promise of component video is in overcoming the NTSC limitations and eliminating artifacts in the final image. Component video consists of discrete elements of the signal, whether they are RGB or color difference, that are kept separated in time or space. They can be on a single channel if they are time multiplexed, or can occupy separate channels. They could, in fact, occupy different spectra within a given channel.

Analog forms

Analog component video comes in three forms: frequency division multiplex, time division multiplex, and space division multiplex. Space division, or parallel component video, is probably the simplest because the signals already exist in red, green, and blue as they exit the pickup device. The signals can easily be matrixed into luminance and two color difference signals, which is generally a better choice than RGB because it is less susceptible to distribution problems. Once the signal is in parallel form, the components are sent down three identical channels using an individual connector cable for each, or a connector with several coaxial circuits and a cable with several coaxial elements. For small systems such as edit suites or small studios, parallel

Kaleidoscope. For those whose desires exceed reality.

You create digital effects all day. But at home, images still dance through your mind: effects far more spectacular than anything you saw on the monitor.

Now your most outrageous dreams can be fulfilled. Now there's Kaleidoscope.™

If you can imagine it, Kaleidoscope DPM-1 Digital Effects Systems can help you create it with tremendous flexibility for effects creation and tremendous ease for on-line operation.

Yet when the monitor is off and the images fade, what remains is equally extraordinary: the quality, reliability and service of Grass Valley Group.

For years, you've been dreaming . . . and now reality is catching up with you.

Call or write to learn more.

Grass Valley Group®

A TEKTRONIX COMPANY



KALEIDOS COPE

THE GRASS VALLEY GROUN INC. – P.O. Box 1114 – Grass Valley, CA 95945 USA – Telephone (916) 273-8421 – TRT; 160482 OFFICES: Edison, NJ (201) 549-9600; Atlanta, GA (404) 321-4318; Elkhart, IN (219) 264-0931; Arden Hills, MN (612) 483-2594; Fort Worth, TX (817) 921-9411; Woodland Hills, CA (818) 999-2303; Palo Alto, CA (415) 968-6680. ur VPR-80 type "C" is just about the lowest cost VTR you can buy without making quality compromises. That's why top level broadcasters, post-production facilities and corporate teleproduction studios depend on it for "workhorse" reliability and virtually transparent video quality. And why smaller, but quality conscious facilities use the VPR-80 for their most important video productions.

It also makes good business sense

to consider the VPR-80 when you're ready to phase out your 3/4" or quad machines. You won't believe the improvement this small but mighty VTR can make!

You'll find VPR-80s in hundreds of record, playback and duplicating applications, and also teamed up with our ADO[™] systems, ACE[™] editors, and Ampex switchers in complete post-production editing systems. So whether you're on a tight budget, but need the best — or just need a "workhorse" that can *match* your best, call your nearest Ampex Sales Engineer for a demonstration. And remember, the Ampex product support team backs you up, everywhere.

Atlanta (404) 491-7112 Chicago (312) 593-6000 Dallas (214) 960-1162 Los Angeles (818) 240-5000 New Jersey (201) 825-9600 (In New York (212) 947-8633) San Francisco (415) 367-2296 Washington, D.C. (301) 530-8800 Canada (416) 821-8840





...or on the way up.

()



component is the cleanest and most economical technique. (A single connector to carry three coaxes, in a cable about the same size as a video cable used for NTSC, is under development and will be available in the near future.)

Another form is frequency division multiplex (FDM), in which each of the three components is put on a carrier and distributed on a single cable. The various carriers can be mixed onto that cable without interference, similar to the methods used in triax camera systems. This method requires a significant amount of bandwidth, however. It is the least expensive form of single-cable component video, but it is difficult to equalize across the bandwidth and it is not adaptable to existing plants. The widest-bandwidth routing switchers currently in use have a bandwidth of 30 MHz. This is insufficient for adequatedeemed necessary to have both color difference signals on every line, an important consideration for chromakeying and spatial image manipulation processes. To accommodate this, a compression scheme was developed utilizing a 2:1 squeeze on luminance and a 4:1 squeeze on each of the color difference signals, yielding one-half line for luminance and one-quarter line for each of the color difference signals. The result is a signal that can be transmitted in analog form. Starting with a 5.5 MHz bandwidth in luminance and squeezing it by 2:1 yields a doubling of the bandwidth to 11 MHz. Similarly, starting with a 2.75 MHz bandwidth in the color difference signals and squeezing them by 4:1 results in an 11 MHz bandwidth. A very robust picture results with this technique. The signal is virtually impervious to differ-

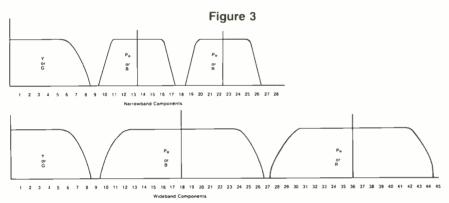


Figure 3. Spectra of frequency division multiplex (FDM) schemes in both narrowband and wideband forms. Luminance or green is carried in baseband. The other components are modulated on carriers. Amplitude modulation is shown because it minimizes bandwidth. Frequency modulation would yield better performance and would be preferable, but it would increase the bandwidth.

ly carrying high-quality FDM signals.


It was principally for the purpose of compatibility with existing facilities that time division multiplex (TDM) was developed for studio applications. With TDM, the component signals are placed sequentially on a single cable. Since those signals start out occupying the same amount of time, all three cannot fit on the cable sequentially in real time. For this reason, the signal is timecompressed via one of several schemes. The original scheme uses a 3:2 squeeze on luminance and a 3:1 squeeze on the color difference signals, with the two color difference signals occupying alternating lines. Together, the luminance and one color difference signal occupy the same amount of space as one original line. The luminance takes up two-thirds of the line and the color difference signal the remaining third. This scheme was developed for satellite transmission.

For studio applications, it was

ential phase and gain distortions and it degrades gracefully under conditions of reduced bandwidth. This type of component signal is called Multiplexed Analog Components for the Studio, or S-MAC.

Digital forms

Just as analog components come in three forms, digital components also come in three forms. The most basic form of interconnection of digital component signals involves the use of multiple pairs in parallel, with separate groups of pairs carrying each of the components. Bit-parallel digital words representing each sample point in the picture are placed sequentially on each of the appropriate groups of pairs. The luminance group operates at 13.5 megawords per second and the color difference groups each operate at 6.75 megawords per second. This scheme, however, requires the use of a mini-





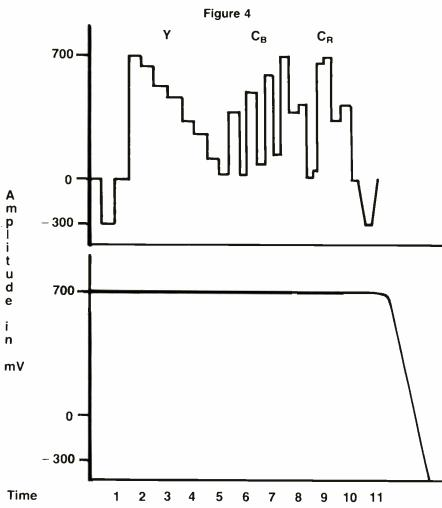


Figure 4. Waveform and spectrum for the time division multiplex (TDM) form of analog components, S-MAC. It consists of Y compressed 2:1, C_B compressed 4:1, and C_R compressed 4:1. The C_B and C_R portions of the waveforms are derived from P_B and P_R by offsetting their baselines to + 350 mV. The time compression yields a bandwidth of 11 MHz.

mum of 27 pairs (three groups of nine) and three connectors for its implementation; it is impractical for studio use because of the space that it takes and its difficulty of installation.

The next step is to time-multiplex the digital words into a bit-parallel scheme in which words of luminance alternate with words of color difference information down a single group of nine pairs. It is necessary to double the data rate on that group, however. Whereas before 13.5 MHz was the maximum bandwidth required for luminance, 27 MHz is now needed for a luminance and two color difference signals. That gives each of the color difference signals half the number of samples of the luminance for a digital 4:2:2 system.

The third technique is an extension of the scheme that multiplexes the luminance and two color difference components into a single signal. It takes the multiplexed result of the second technique and converts each parallel word into a serial word at a much higher speed. The resulting signal can then be sent down a single channel. If the original parallel signal operated at 27 megawords per second and there are eight bits of data, the resulting serial signal is at 216 Mbits per second. Because an error protection scheme is applied and adds one bit to each word (for a total of nine bits per word), the resulting data rate is actually 243 Mbits per second. This signal can be transmitted over either coaxial cables or optical fibers.

Which of the techniques is likely to be used in any particular application depends upon the size and structure of the facility. If a given plant is built as a group of "islands" that serve specific functions (such as post-production suites, graphics creation stations, or studios), it is likely to be most economical to use a parallel form of interconnection within these islands. This will be the case whether the components are in analog or digital form. When it is necessary to interconnect a number of islands, or to distribute and route large numbers of signals, then a serial form is

LA-KART® Dual-Channel Has Arrived At 1/2 The Price!

Multi-Channel Systems Starting at \$84,900.00

The new LA-KART Multi-Channel Broadcast Software Package can row address up to 28 VTR's with complete random access. For the past 3 years LAKE'S engineers have responded to the requirements of broadcasters for an automated video cart system with the following features:

1. DUAL CHANNEL

Mayflown .

- 2. MULTIPLE SPOTS ON EACH TAPE
- 3. COMPONENT PROCESSING FOR
- IMPROVED SIGNAL


- 4. CHOICE OF BROADCAST FORMATS: 3/4", 1/2" BETA OR TYPE M, AND 1" TYPE C
- 5. FAST MANUAL REQUE AND AUTO REVIEW
- 6. FRAME ACCURATE SWITCHING USING SMPTE CODE
- 7. STEREO
- 8. PROGRAM DELAY SYSTEMS
- 9. ON LINE EDITING PER EVENT OR ELEMENT OF EVENT
- **10. CATALOG STORAGE OF EVENTS**
- 11. TRAFFIC AND BILLING SYSTEM AVAIL-ABLE INCLUDING COLUMBINE INTERFACE



55 Chapel Street, Newton, MA 02160, U.S.A. (617) 244-6881

Circle 143 on Reader Service Card

T THE



likely to be more economical. The decision between the two forms can be made by weighing the additional cost of converting the signals into serial form against the cost of carrying those signals on multiple cables or pairs, through multiple connector contacts, through multiple parallel amplifiers, and through multiple switching paths. graded gradually to high-definition by extending the bandwidth of each part as it is replaced. Once a complete path has been upgraded to the wider bandwidth, it can then be used to carry highdefinition signals. Interestingly, this cannot be done with a digital component system because the digital clock places an upper limit on the bandwidth of the signals that can be carried.

Advantages, problems

Analog components can serve as a transition either to the all-digital studio at standard scanning rates or to highAnalog components are not without their problems, however. They are subject to differential timing and amplitude errors. For example, the three signals may arrive out of time with one anoth-

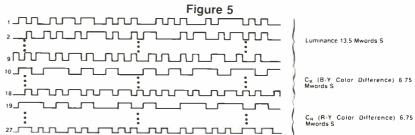


Figure 5 results from digitizing the signals from Figure 2 and sending them down eight pairs for each signal—a total of 24 pairs carrying signal data. Each group includes a ninth pair for a reference and timing signal. All 24 bits are sent in parallel, while words representing sample locations are sent serially through the 27 total pairs. The data rates are 13.5 Mwords/s for the luminance group and 6.75 Mwords/s for each color difference group.

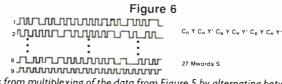


Figure 6 results from multiplexing of the data from Figure 5 by alternating betwen luminance and color difference data. Nine pairs are required: eight for data, which now include the timing signals in the data stream, and the ninth for a clock signal. The order of transmission of data is shown, with the Y* representing luminance samples with no corresponding color difference samples. The other luminance and the two color difference samples are all co-sited.

Figure 7

______243 Mbits S

Figure 7 is the result of taking the data from the eight data lines in Figure 6 and serializing them. The clock is not needed as the signal is self-clocking. A ninth bit is added to the data to provide error detection. This results in a final data rate of $27 \times 9 = 243$ Mbits/s. The signal can be sent through a single channel such as coaxial cable or fiberoptics.

definition television. The use of analog components as a step toward the alldigital studio is desirable because it allows component signals to be incorporated into existing facilities. Furthermore, it allows components to be incorporated sooner because many functions that are not yet available in digital are available in analog. Once the transition is made to components, then sections of the system can be converted to digital, as needed, with little difficulty.

The high-definition systems currently under consideration are all component systems, which so far have been demonstrated in analog form. A standard-definition analog component video system, therefore, can be uper. For the three components to be superimposed properly over each other in the picture, they must be properly timed. When RGB components are out of time with one another, the result is similar to misregistration in a camera. When color difference components are out of time with one another, the results are similar to chrominance-toluminance delay in a videotape recorder. Consequently, it is important to minimize differential timing between the components.

Other problems involve amplitudes and offsets. When dealing with RGB components, a baseline differential offset will result in improper black balance. An amplitude differential will result in improper white balance. In the



It's the DVE^{*} System 10 from NEC. The digital video effects system that puts you on-line in half the time . . . and can do as much as a system about twice as expensive.

And just wait till you see what it can do for you! The System 10 is so advanced—it's easy to use.

But it's powerfully equipped. With an off-line floppy disk storage, which stores up to 100 events. And a 16-bit microprocessor for the most transparent effects processing available. Plus three temporary memories (we call 'em scratch pads) which can recall any page immediately. A threedimensional cube maker for 3- or 6-sided cubes. Forced mohochrome. Full 3-D rotation and perspective effects. And an onboard combiner to control two systems simultaneously.

You get the most out of the System 10-on-line and off-line.

But don't forget your bottom line. That's the real beauty of this new system; it's only \$79,000.

Just call your local NEC representative for a look at our new video presentation. You really have to see it to believe it. Then you won't have to use your imagination any longer.

NEC America, Inc., Broadcast Equipment Division • 130 Martin Lane, Elk Grove Village, IL 50007 • 312-640-3792. DVE* is a registered trademark of the NEC Corporation

Circle 150 on Reader Service Card

The reflection of perfection.



Creative freedom, at a perfect price.

With AT&T Truevision ™ technology, you can work with digitized video images on a personal computer. With incredible creative freedom.

Introducing the AT&T Truevision Advanced Raster Graphics Adapter (TARGA) series. Four separate models address the spectrum of your continuous-tone imaging needs. Each single-slot TARGA digitizes and disclays electronic photographs with your AT&T PC 6300, IBM or plug-compatible PC.

TARGA captures images in real time, from NTSC composite video or analog RGB sources. And because the images are digitized files of information, you can store and retrieve them. Display them with striking clarity. And manipulate them with incredible subtlety.

Elegant engineering, in perfect sync with your needs.

TARGA is elegantly engineered for speed, performance, and reliability. Its robust gen-lock capability lets you digitize video signals from a variety of sources, including VCRs and videodisc players. TAEGA incorporates a number of sophisticated hardware features, including 2X, 4X, and 8X zoom. Smooth, independent horizontal and vertical panning. Bit plane masking. And programmable options provide unlimited flexibility in working with continuous-tone images.

All the colors in creation, to make your pictures perfect.

TARGA provides up to 512 x 480 pixel resolution at different pixel depths.

TARGA 8 (\$2,295): 256 levels

of grey, 8 bits/pixel. RS 170 compatible (black and white) input/ output._

TARGA 16 (\$2,995): 32,768 colors plus overlay, 16 bits/pixel. Analog RGB and RS 170A compatible (color) input/output. TARGA 24 (\$3,995):

16,777,216 colors, 24 bits/pixel. Analog RGB input/output.

TARGA 32 (\$4,995): 16,777,216 colors plus overlay and 128 levels of mixing for sophisticated blending of live video and stored images, 32 bits/ pixel. Analog RGB input/output.

And sophisticated software, to create the perfect touch.

Digitize images with TARGA, then put Truevision Image Processing Software (TIPS) to work. To airbrush and anti-alias. To change colors, shades, and tints. To copy portions of the screen and blend them. Smoothly. To magnify portions of the screen for detailed editing. To move elements and merge images. And to superimpose text and graphics. TIPS also lets you create your own colorful graphics, with drawing functions that put you in control of lines, arcs, circles, and polygons. And brushes, patterns and fonts.

TIPS is available for TARGA models 16 and 24, and is priced at \$1,250.

With Truevision, your images will reflect your imagination. To perfection. For additional information or to place an order, please write or call: AT&T, Electronic Photography and Imaging Center, 2002 Wellesley Boulevard, Indianapolis, Indiana 46219. **1-800-858-TRUE.**



Truevision is a registered trademark of AT&T IBM is a registered trademark of International Business Machines Corporation. Truevision design and development by: JWHCAARAKSGKANWCCCCBHBBPJKSJSSJAW © 1985 AT&T

Circle 152 on Reader Service Card

case of color difference components, a baseline offset will result in black balance error, although less than in the RGB case. An amplitude differential will result in hue and saturation changes, but will not affect white balance. This is one reason among many that recommend the color difference form of components over RGB for distribution.

The potential errors just outlined can be overcome through careful plant design and/or maintenance. Modern distribution equipment is very stable and, if carefully adjusted, can yield very high quality results. In development currently are special control signals to permit automatic correction of timing and amplitude. This will allow the construction of adjustment-free analog component facilities once equipment utilizing the control signals becomes available.

Standardization efforts

The full realization of component technology's potential is dependent upon the creation of standards that simplify the implementation of systems and allow for easy translation of signals from one form into another. Two working groups within the Society of Motion Picture and Television Engineers have been developing four interrelated standards for component video. These include two parallel standards, one analog and one digital, and two serial standards, one analog and one digital. The parallel digital standard has been fully approved and is in effect. The two analog standards have been approved by the working group that developed them and are on their way through the approval process. The serial digital standard will soon begin wending its way through that process as well. In addition, the two working groups are jointly developing other supporting standards, such as a sync scheme that can be used for both analog and digital component systems. They are also jointly studying the problems of interfacing NTSC signals into the component environment, in particular the problems caused by setup in NTSC.

The goal of the two working groups is to create a series of complementary standards that will allow selection of the most appropriate techniques for each part of a facility, and easy interconnection with parts for which other choices are more appropriate. This goal largely has been achieved. The techniques that have been standardized provide the ability to move signals from one form to another with minimum complexity and cost and maximum signal fidelity.

The use of components in studio applications eliminates the interference of NTSC artifacts with the production process. This promises to yield improved picture delivery to the viewer, even when he or she views the production through an NTSC window. **BM/E**

At the time of writing, **S. Merrill Weiss** was president of Imagex of Emeryville, CA. He recently moved to NBC as director of broadcast systems engineering. Weiss is chairman of the SMPTE Working Group on Component Analog Video Standards and member of the Working Group on Digital Video Standards.



Circle 151 on Reader Service Card

When the Hitach HR-230's real-time diagnostic system spots a potent al problem during operation, it tells you what happened, and exactly where it happened. And it tells you in plain English.

The HŘ-230's computer controlled self-diagnostics continually monitors 49 d fferent operational, maintenance, and troubleshooting parameters during both playback and recording. And it gives you the whole story up front on a console display and on the monitor.

Plus, you don't have to keep your eyes glued to the machine. Because the HR-230 stores it all in memory— along with the exact location— so you can go back and check later on.

But the HR-230 has a lot more going for it than just a great memory. Our retracting tape guides and tension arms —along with a non-cortact







air scanner system dramatically reduce head and tape wear. It's compatible with all major editing systems. And such features as master/ slave operation of up to 48 VTRs through its built-in editor, complete autosetup, prealigned replacement scanner, and a built-in TBC save you a lot of time and trouble.

And the HR-230 will save you money. Because nobody offers you so complete a machine for so modest a price.

For a demonstration in your studic, contact Hitachi Denshi

America Ltd., Broadcast and Frofessional Division, 175 Crossways Park West, Woodbury, NY 11797. Or phone (516) 321-72C0 or (800) 645-7510. In Canada, contact Hitachi Denshi Ltd. (Canada), 65 Melford Drive, Scarborough, Chtario M1B 2G6; (416) 299-5900.

Circle 153 on Reader Service Card

THE FIRST I-INCH VTR THAT TELLS YOU WHERE TO GO.



Telecine Techniques Retain Film Subtleties

Technological differences between the broadcast and film media have always complicated the airing of shows produced on film. Now, new transfer techniques allow for fewer losses in translation.

By Russell McMurtray

From the earliest days of the usually happy marriage between the filmmaking and broadcasting communities, one of the biggest frustrations has always been the television system's inability to translate the rich subtleties of the "film look" to the video screen. There are variances in line resolution, contrast ratios, luminance, chroma, and even sound, to name just some of the main areas where these two media simply see things differently.

Many visual niceties that directors of photography painstakingly paint with light in order to render a mood or to make a story point are lost when film imagery is transferred to videotape, which is then displayed on a television system. Many a director and cinematographer has suffered much anguish when the lustrous black hair that helps to define a character turns dull brown, or a lush pinstriped suit loses its air of authority and comes across as chalky, solid gray.


And that doesn't begin to touch the emotions arousedwhen objects and characters simply disappear in shadow areas. Many a remedy has been tried, and some have worked better than others. During an earlier period, a serious attempt was made to restrict the lighting ratios that camera operators could use when shooting film for TV. That was something like trying to cut down on a home run hitter's strikeouts by taking his bat away. This strategy quickly proved to be impractical since so much television film is also shown in theaters, where optical projectors can make good use of the broad range of the tone scale.

Nevertheless, film is looking better on television today as a culmination of various efforts that have been in the making for a long time. ABC, NBC, CBS, and the cable television networks are all making extensive use of the latest generation of production telecines, which are designed to preserve the intentions of the filmmaker during the video transfer process.

Both ABC Television and CBS Television have installed Bosch CCD telecines at their respective facilities in the Los Angeles area, and these machines are seeing heavy-duty use for transferring prime-time evening programming to videotape for airing.

NBC Television is encouraging producers to provide them





Edward P. Ancona, director of film/tape post-production for NBC Entertainment, stands besides the network's Rank Cintel flying spot telecine.

with one-inch videotape transfers made at any of a number of post-production houses equipped with Rank Cintel flying spot telecines. These video transfers are made under the direct supervision of Edward P. Ancona, director of film/tape post-production for NBC Entertainment. Not uncommonly, the show's producer or director of photography is also present.

"The objective is to obtain the most faithful reproduction of the original intent of the production team," Ancona says.

He estimates that Los Angeles area post-production houses alone operate some 75 advanced design production telecines, the large majority of which are Rank Cintel flying spot scanners. The network specifies one-inch transfers for all the theatrical features it airs and gives producers the option of providing either 35 mm prints or one-inch tape for movies-of-the-week, miniseries, and episodic TV.

In contrast, ABC specifies that if a program is produced on film, an airready film print must be delivered. The video transfer is then made with the network's own Bosch telecine.

New film stocks

Another significant development that is favorably affecting the look of film on network television is the rapid acceptance of Eastman low-contrast color print film 5380. Robert B. Hudson, Jr., director of network film services for ABC Broadcast Operations and Engineering in Los Angeles, refers to this as "telecine-optimized film." This product was introduced in late 1982 and is already in wide use for film destined for videotape transfer.

Both Ancona and Hudson specify this procedure, and Eliot Bliss, director of quality control at CBS for films for TV, recommends it in most cases. This low-contrast print film was designed for the specific purpose of making high-quality video transfers. It is exactly the same as Eastman color print film 5384 in all respects except that it has about 15 percent less upper scale contrast.

This reduced upper scale contrast keeps the shadows from getting so dark the telecine "eye" can't see through them. It does not hurt the images recorded on film, and in most cases it allows the telecine to transfer shadow details almost as clearly as they would appear during projection of a "normal" contrast print. The timing is exactly the same for the two print films, which saves both time and money; some timers, however, claim the tracking is not always identical. Bliss beleives this may be an experience problem that time will solve as the changes to be made in timing differ, at least in degree, for the low contrast print stock as compared to the normal contrast stock.

Hudson points out that when ABC Television produced the movie *Silkwood* a couple of years ago, the same timing instructions were used to make both theatrical release prints and a TVoptimized master on LC stock for release to the home video marketplace, where it became a very big hit.

Gus Dato, general manager of broad-

cast operations for ABC Television in Los Angeles, points out that people who own VCRs have high expectations for the cassettes they buy and rent.

"For both network prime-time programming and VCR releases, we specify that we want to make the video transfer from an LC print which was made from the original negative," he states.

Transfers from negative

Not all film transfers are made from prints, however. Many film commercials are transferred directly from negative with a Bosch, a Rank Cintel, or another advanced telecine as part of the post-production process. This tactic has also been used with both episodic TV and movies of the week, including *Fame, After MASH, Partners in Crime*, and a handful of others.

"It's a great look." says Bliss. "You can preserve shadow details, highlights on hair, and eye catchlights exactly as they are recorded on the original film, but it is not necessarily the classic 'film look' that some people may want."


"You can get remarkable image quality [with this method]," Ancona comments. "However, the extended luminance scale may make it difficult to maintain midtones."

So, with this kind of results, why isn't more negative-to-video transfer work being done on prime-time productions? The reasons are both subjective and practical.

"When you are shooting a commercial, you have a director who is also often the cameraman sitting there looking over the telecine operator's shoulder.' Bliss says. "He knows exactly what he was looking for when the film was exposed, and what he wants now, so nothing is lost in the process." For example, the hit miniseries, George Washington, contained a scene in which Martha walks through a dark hall illuminated only by the flickering candle in her hand. Bliss recalls that the first time a test transfer from negative was made, Martha appeared to be walking down a sunny hallway at 10:00 a.m.

"We need to be very careful to maintain the integrity of the artist," Ancona agrees. "Very often, the people who are shooting film are dealing in subtleties rather than absolutes."

These subtleties may include such things as the small, flickering light on a paneled wall that allows viewers to "feel" the opulence of an interior, or



Four minutes ago there was a fire in this room.

When fire began moments ago, this situation could have been disastrous.

Expensive, irreplaceable assets could have been lost. Water, foam or dry chemical extinguishants could have damaged equipment. Business could have been shut down.

But none of these things happened.

Instead, the situation remained basically business as usual because Halon 1301 put out this fire.

A Halon 1301 automatic extinguishing system is the only type that effectively protects against all three major classes of fire, is safe to humans, and doesn't damage equipment and irreplaceable assets.

Halon 1301 completely fills the room, so fire can't hide. It evaporates cleanly, leaving no residue. So downtime is minimized.

And Halon 1301 is so safe that people can remain in a room without harm for a period after a Halon 1301 discharge.

Take a close look at this picture. If this is how you would like your fire scene to look, you need a Halon 1301 system. Circle the reader service card number. Or write the Customer Service Department, Great Lakes Chemical Corp., P.O. Box 2200, West Lafayette, Indiana 47906. Or call 317-463-2511.

Halon 1301 is the clean extinguishant. It destroys fire. Nothing else.





Heroic Support For Engineering Lines Video Systems

1986 Catalogue

Find out how Lines Video Systems supports you. Our 1986 catalogue features everything you need: complete studio installation, studio modernization, LPTV station equipment, production facilities, remote ENG systems, mobile production vans and more.

Send five dollars for the industry's most comprehensive video and electronics catalogue. The catalogue price will be rebated with your first order!



Or call:

Send \$5.00 to: Lines Video Systems 219 South Jefferson Springfield, MO 65806

1-800-641-4674 and ask for Connie

The first 100 orders will receive a personalized copy of our "Engineering to the Rescue" poster!

Circle 155 on Reader Service Card

BM/E NOVEMBER, 1985 92

the shadow passing over an actor's face as an expression briefly changes, indicating the character's momentary thoughts. Ancona observes that a talented cinematographer, working in conjunction with a sensitive director, is like a painter. The problem, he notes, is that they are taught to paint for a display on a theatrical screen, while television presents a whole set of comparative physical limitations.

Ancona believes, however, that some cinematographers are now lighting and shooting for the video system, though this isn't feasible for television programming produced originally for theatrical release. A larger part of the answer is finding ways to improve the technology for video display.

Cost savings

There are other important reasons why the great majority of prime time network programming is taking the negative to LC print to video release route. "There are places in the syndication market where you need film prints," Bliss observes, "though tape is being accepted more and more each season." Another reason, CBS finds, is that reprocessing tapes for reruns when placement of commercials is changed is more costly than with film, as Moviola/editor time is less expensive than video edit room time, at least at this point.

If you time and color-correct film and then make an LC print for video transfer, you are set to release in any format, Bliss points out. You can make a theatrical release print, or LC prints for TV markets that prefer film, or a video transfer.

Hudson says ABC prefers to receive edited, timed, and color-corrected LC prints. "That saves us a lot of time in making the transfer." he explains. "Often we can make our transfers in real time, since the low contrast print almost automatically resolves any problems with contrast."

"It would quadruple our transfer time if we did color timing and corrections with the Bosch," Dato claims. "Our objective in making our own transfers is to eliminate scratches and handling problems and to faithfully replicate the images recorded on film."

Just about the only regular ABC program scheduled in prime time that is not following this route is The Love Boat. "They have a well-established look that the producer wants to preserve," says Hudson. These video transfers are

made from Eastman color print film 5384.

As an incentive for producers, who after all retain long-term distribution rights after the original network run, ABC will allow them either to duplicate the original tape or buy it at a moderate cost.

Ancona estimates that it takes approximately four hours to transfer and time a 96-minute made-for-TV movie from an LC print, presuming that there are no "problems" with the cinematography, such as extreme contrast ratios and so on. In comparison, he notes that a theatrical film released on TV typically takes three to four days to transfer because of the editing that needs to be done to meet the sex, language, and violence standards of the broadcasting industry.

As a point of reference, he adds, it typically costs \$300 per hour to rent telecine time at a broadcast-quality post-production house.

Bliss believes that over the longer term, as more and better equipment becomes available for video postproduction, we will see more programming shot on film and transferred directly from negative to tape for post-production as well as distribution. "I think that this will happen with episodic TV first," he says, "because they will have the opportunity to gain familiarity with the electronic postproduction system and learn how to make it work for them."

It will be longer before many miniseries and movies-of-the-week are handled this way, he adds. "Some of the people who have tried this have found that costs are higher than they expected," Bliss says. "I think that it will be some time before there is a base of video editing equipment, and people who know how to use it, to support this aspect of the production industry."

Meanwhile, the broadcasting industry has considerably improved the look of film on TV, though it hasn't been easy for people like Dato, Hudson, Bliss, and Ancona. They have had to deal with a lot of anxious producers, directors, and cinematographers who originally had a hard time believing that everything would be okay the first time they looked at LC prints.

"I remember sitting in a screening room with one guy who was just pounding the desk screaming, 'That's gray; it's never going to be black!' " says Hudson.

It has been a educational process, and both camps-the producers and the

Do you have a crystal ball to help you maintain your camera?



The LDK 6 on-line diagnostics warn of deviations from normal value and approaching out-of-tolerance conditions. It also advises when the deviations are recovered, thereby facilitating correction of 'intermittents'. RS232 Printer output provides hard copy of camera adjustment settings.

The LDK 6 off-line diagnostics (available on demand using signal injection techniques) and back-up LED indication system, complete the industry's most extensive diagnostics.

Probably not. The LDK 6 with total computer control offers you a more practical solution with on-line 24 hour surveillance of the total camera system. Costly downtime is minimised and maintainability is enhanced.

> The LDK 6 total computer control system, one bus architecture allows physically locating the small master control panel at the camera head or CPU. This permits one technician vs two to maintain the system.

And there are more total computer control operating features that clearly separate the new-generation LDK 6 from all other partial control systems.

• The computer system automatically adjusts for tube ageing. Pictures from a two year old LDK 6 look as good as day one. This is proven caily in the field.

• A pickup tube can be replaced 15 minutes before air time with no tweaking ... and a matched tube is not required. Studio light levels can be reduced by 40%, 50% or more, without sacrificing operating flexibility or picture quality.

These and many other LDK 6 and LDK 26 features are why the LDK 6 family are the fastest selling cameras in their class, with over 350 sold world wide.

Prove the total computer difference for yourself. A demonstration will prove why the LDK 6 family is years ahead in design, performance and cost effectiveness. Call or write for demonstration or request the descriptive LDK 5 or LDK 26 ($\frac{3}{2}$ inch) technical brochure.

PHILIPS TELEVISION SYSTEMS, INC.

900 Corporate Drive Mahwah, New Jersey 07430 (201) 529-1550

LDK6-the total computer control camera.



Broadcast Equipment

PHILIPS

Reliability through Quality

TV technologists-have been party to the learning. Ancona tells of the time he was with a producer looking at an answer print for a movie-of-the-week. The scene was shot in a bar. It was dark: the lighting was best described as psychedelic: the camera operator had used diffusion filters that caused the practical lights to flare; and the producer asked for the print to be made a little more red. "We were sitting there looking at that print, and I was wondering how we were ever going to get the look that he wanted on a TV screen, when the producer asked the lab's color timer if he could give him some more jellybeans," Ancona recalls,

Translating terminology

First he had to find out what "jellybeans" looked like. More recently, Ancona was looking at an LC-to-video transfer with John McPherson, the talented cinematographer who shot *Hot Pursuit* for NBC. "John was saying that he wanted a more 'creamy' look, like something else that he shot," says Ancona. "I finally figured out that he was talking about a commercial shot at 30 frames per second [instead of the 24



Author McMurtray with ABC's Bosch solid-state production telecine.

fps used for conventional film production], which was then transferred directly from the original negative.

"My own perception is that for dramatic and action-adventure shows the LC-to-video look has advantages over negative-to-tape, and certainly over dupe negative or interpositive to tape." he says.

The main point, Ancona insists, is that "we aren't buying color bars. We are buying a creative product from innovative people. Our job is to get that product on the air the way that they made it to be seen, as faithfully as possible."

To achieve this, he believes, more work has to be done to improve the dialog between filmmakers and the technical people, as well as manufacturers and labs, all of whom make a contribution toward putting the product on the air. "We speak in gammas, densities, chromas, and pedestals, and filmmakers are talking an entirely different language.

Does it really matter? The network representatives contacted for this article all agreed with Ancona's view. "I don't think that the average viewer sits there and says. 'I can't see the pinstripes in that suit,' "Ancona says. "However, I believe that at least subconsciously, the viewer is aware that he or she isn't seeing texture. They have a feeling that something isn't right with these pictures. It may not be much. But it's enough. You don't ever want that to happen." BM/E

Russell McMurtray is an electronic specialist in the Motion Picture and Audiovisual Division of the Eastman Kodak Co.

Eliminate Ni-Cad battery pack problems!!

PACO KD-120 can solve problem and give you Maximum performance with the Ni-Cad battery packs.

PACO BATTERY DEMEMORIZER

 By connecting with SONY BC-210 or Panasonic AU-B120. KD-120 will automatically switch the charger for quick charge after dememorizing the packs.

KD-120 trickle charging system will also be engaged after quick charging.

As the automatic switch to quick charge engages immediately after dememorizing channel one, overall dememorizing 'charging time is not much longer than charging only.

(SPECIFICATIONS)

● MODEL CODE ····································
●DEMEMORIZABLE BATTERY PACK·····Ni-Cad battery pack 12V 1.5Ah-6Ah
● CONNECTABLE CHARGER
●INPUT POWER
CHARGING POWER Trickle charge 100mA
DISCHARGE CURRENT 44 (Fixed current)
OPERATIONS Sequential discharge mode
Automatic switching to quick charge mode after discharge
mode, then to trickle charge mode
●EXTERNAL DIMENSIONS··································
• WEIGHT



'Our Ikegami Telecine Cameras give us so much and require so little?'

TKC-990 COLOR FILM CAMERA

TKC-970

SIG SIL

T. Arthur Bone, V.P. Engineering Knight-Ridder Broadcasting, East Providence, Rhode Island

You can't help but be impressed with Ikegami's TKC-970 high quality and TKC-990 fully automated Telecine Cameras. In fact, Mr. Bone was so impressed with the first one he bought, he purchased three more for other Knight-Ridder stations and had this to say about them:

"We set them up every month whether they need it or not. They usually don't."

Ikegami's TKC-970 is a professional color Telecine camera using photoconductive 1 inch Vidicon tubes (Saticons® are optional). Suitable for "on-line" applications such as local viewing or direct on-air broadcast and off-line applications where the video signal is recorded, the TKC-970 provides top quality pictures and high reliability.

The TKĆ-990 is a fully automated high performance telecine camera using the same optics and pick-up tubes as the TKC-970. Consistent, highest quality performance is achieved by automatic set-up of the camera operating parameters, as well as automatic set-up of registration, level, shading and detail correction for up to three input projectors.

Both the TKC-970 and TKC-990 utilize a built-in large image field lens, neutral density disc for automatic light control and automatic color balance circuitry. A six vector color corrector option is available for each camera.

With the TKC-990, a programmable scene by scene color corrector is available for sophisticated off-line color correction.

For a complete demonstration of the TKC-970 and TKC-990 and other Ikegami cameras and monitors, contact us or visit your local Ikegami dealer.



Ikegami Electronics (U.S.A.), Inc., 37 Brook Avenue, Maywood, NJ 07607 • East Coast: (201) 368-9171 • West Coast: (213) 534-0050 • Southeast: (813) 884-2046

• Southwest: (214) 233-2844

VIDEO CANTANTA CONSOLES - VIR/VER RACKS - CABINET CONSOLES - VIR/VER RACKS - CABINET CONSOLES - DUBBÍNG RACKS







For a **FREE** copy of the **STANTRON VIDEO CENTER CATALOG #200**, please write or call.

MAILING ADDRESS: P.O. Box 9158VC • No. Hollywood, CA 91609 U.S.A.





STANTRON

Unit of Zero Corporation

FACILITIES DESIGN AND ENGINEERING 16

PLANNING THE NETWORK RADIO PLANT BY MAURICE W. WASSERMAN, AIA, AND JANET WATERHOUSE, AIA

This summer, NBC Radio Networks completed the relocation of their radio facilities from their old home at 30 Rockefeller Plaza to 1700 Broadway. The final move capped two and a half years of planning, design, and construction work, supervised by our firm and a team of four consulting firms, working in concert with each other and with a group of extremely competent people at NBC.

As with any architectural project, careful preplanning and communication among all concerned played a paramount role during all phases of construction. With a project of this complexity, planning is especially crucial to success. NBC Radio Networks' new home occupies four areas at 1700 Broadway: the 16,500-square-foot ninth floor, devoted to NBC Radio Networks and the broadcast facilities; the 16,500-square-foot third floor, occupied by the Radio Networks' executive administrative and sales offices; the cellar area housing the emergency generator and fuel storage; and a portion of the roof, with antennas and a prefabricated building for receiving equipment.

During planning and construction, we collaborated with several key NBC people: John Bailie, director of engineering, NBC Radio; Craig Simon, director of operations and engineering, NBC Radio Network; Warren Vandeveer, project design engineer; Ray Weiss, manager of technical operations; and H. Delaney Young, project coordinator. It was this collaboration that led to the successful completion of this project.



The NBC Radio Networks newsroom area was designed for efficiency in both arrangement of equipment and placement of staff.

Our role began in December 1982, when John Bailie contacted our firm to prepare a construction budget report 'on NBC's utilization of an existing broadcast facility, recently offered for lease, on the ninth floor at 1700 Broadway. This facility had been designed by our firm and constructed during the spring of 1982 for the proposed ABC Radio Enterprises Network. That service never came to fruition, and the ninth floor proved attractive to NBC, which had grown beyond the limits of its home at 30 Rockefeller Plaza.

Equipped with a thorough knowledge of the floor and the building's services, a suggested layout prepared by

Maurice W. Wasserman, AIA, was principal architect for the NBC Radio Networks project. Janet Waterhouse, AIA, served as project manager.



NBC, and preliminary input from NBC staff, we developed a schematic design and prepared a construction budget. The facility already had sufficient power, as well as a supplementary heating, ventilation, and air conditioning (HVAC) system to serve 50 percent of the floor, required because the building system shut down at 5:30 p.m. each day and over the weekend. It was immediately clear that NBC would require supplementary HVAC for the remainder of the floor as well as an emergency generator. In addition, over half of the floor required partial or full reconstruction, including the demolition and replacement of all utility power, technical power, and lighting.

NBC Radio Network evaluated the project and proceeded with lease negotiations during the spring of 1983. At this time, we provided NBC Radio Networks with architectural requirements and documents to be incorporated within the lease.

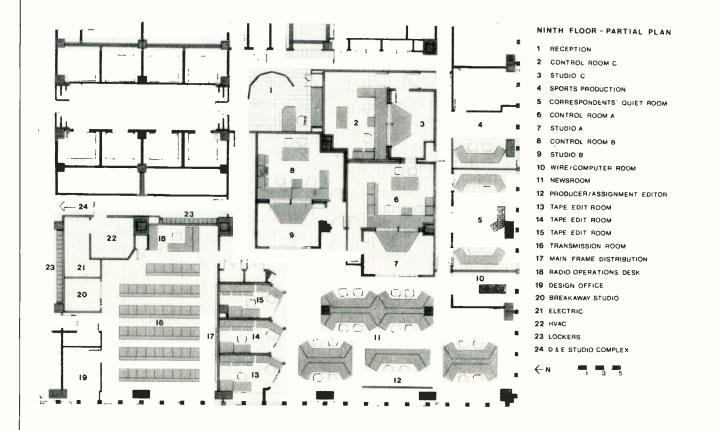
EXECUTIVE OFFICES

While the complexities of the ninth floor lease were being ironed out, NBC's Architectural Planning and Construction Department contacted us to design and monitor construction for the recently leased third floor space at 1700 Broadway—the future home of the executive, administrative, and sales departments of NBC Radio Networks, then scattered throughout 30 Rockefeller Plaza. The project was a challenge. We were to bring together disparate departments with varied functional and storage requirements, utilizing a modular "open office" approach.

As the project progressed, we incorporated a system of energy efficient direct and indirect lighting and central storage shelving mounted on ball bearing rollers. Since vertical wireways and underslab wiring were not permitted, we developed an intricate routing of utility and communications wiring from conduit in columns or perimeter convector enclosures to runs of "raceway" through interconnected workstations. From these positions the wiring would run to 30 Rockefeller Plaza and to the ninth floor at 1700 Broadway.

DESIGN CONSTRAINTS

As the working drawings for the third floor were completed in June 1983, we received formal notice from NBC Radio Network to begin our preliminary design studies for the ninth floor broadcast facility. At this point we called in our team of consultants: Goldman Sokolow Copeland (mechanical, electrical, plumbing); Hayden McKay, AIA (lighting design); Robert Silman (structural); and Robert Hansen (acoustical). During these early months of the project, our efforts were directed to obtaining a thorough understanding of the project requirements and the available building space. We completely surveyed the existing site, visited the existing broadcast



Floor plan for the broadcasting and technical areas of the ninth floor at 1700 Broadway.

Make Great News. For on-the-spot news reporting, here is the action tripod you can set up in seconds and be ready to shoot while others are still setting up. Release the central lock layer and the layer autend arts

is the action tripod you can set up in seconds and be ready to shoot while others are still setting up. Release the central lock lever and the legs extend automatically into a stable position, even on steps, a ramp, or any uneven surface. Level the camera in seconds with the fineadjustment lever. You can also raise the quick-locking center-column to 6.6 feet, to put your image right up front, even when you are in the back. Tear down is just as fast as set up. Grab the centrally located handle for easy carrying. The Hot Pod. It's quick, reliable and professional, the perfect complement to the guaranteed leakproof Sachtler Panorama and Video 20 fluid heads.

That's what we are known for. Worldwide. For further information, please contact us.

Sachtler. The System.

Sachtler GmbH Dieselstr.16, D-8046 Garching/München, West Germany.

> Sachtler Corp. 400 Oser Avenue Hauppauge N.Y. 11788 Phone (516) 231–0033

3316 W. Victory Blvd. Burbank, CA 91505 Phone (818) 845-4446







facility at 30 Rockefeller Plaza, and discussed the needs of the technical and news staffs.

The surveying quickly revealed several constraints with which we would continue to struggle throughout the project. Due to the uniform depth of beams and girders, the maximum vertical dimension on the ninth floor was nine feet, 10 inches. In several critical areas, existing ductwork and conduit runs brought the vertical clearance to a very tight seven feet, six inches. Column bays were 22 by 20 feet. Since 1700 Broadway was constructed as an office building, the existing floor slab was four inches deep and the allowable live load 50 pounds per square foot. The future floor loading was constantly checked throughout the design process as each new piece of equipment was introduced and located.

The greatest obstacle proved to be the routing of vertical conduit runs from the cellar to the ninth floor and on to the roof above the forty-second floor. The original shaft



Producer's desk, foreground, has a clear view into Studio A and Control Room A.

space was inadequate, and we knew from our previous experience during the construction of ABC Radio Enterprises that the vertical runs were extremely tight. Our engineers, with the aid of the building manager, explored the building in order to locate the required number of vertical runs prior to preparation of working drawings.

WORK PATTERNS

At this time, we carefully observed the functioning of the existing NBC Radio Networks facility, constructed in 1955 at 30 Rockefeller Plaza. This study and ongoing discussions with staff members revealed critical circulation patterns and sight lines that became the basis for the area's layout. We also determined desirable locations for equipment and local storage requirements.

We quickly decided that the large masses of newsroom, control room/studios, and transmission area would control the layout within the U-shaped geometry of the floor. The newsroom itself is positioned at the southwest corner of the floor, permitting daylighting of the area and a view of lively Broadway. (This exterior location is unusual for New York broadcast facilities.) The three control room/ studio complexes, after additional studies, were placed at the interior of the building. This location was advantageous for security as well as sound control.

At this point, sight lines from the newsroom, particularly the producer's desk, to each of the studios and control rooms were carefully studied and window openings established. The area was laid out with tape edit rooms flanking the north side of the newsroom. Sliding doors, a window, and 30-degree angling of the rooms permit views of both the producer and newsroom traffic. The transmission room was sited directly adjacent to the newsroom, permitting the shortest wire runs to equipment.

The newsroom workstations, designed by NBC, allow maximum utilization of two adjacent surfaces. Each station is equipped with a TV, clock, timer, cart machine, terminal for the Basys newsroom computer, telephone, and output of the 125-input Nemo audio switcher for monitoring.

The Basys system is a major functional hub for the network operation. Through it, correspondents at each station can compose and edit stories and access wire service copy. At various locations on the floor, laser printers produce hard copy. The central computer equipment is separately located in the computer/wire room with its individual system of environmental controls. This room is also linked to 30 Rockefeller Plaza and the NBC News computer.

It is from the control room and Studio A that the news is broadcast on a daily basis. The B studio serves as a support area; the C studio is the sportscasting facility. The dimensions and layout of each room are similar, altered only by the imposition of the building's structure. The equipment in each area is identical: McCurdy consoles, ITC Delta cart machines, Rodgers Studio 1 monitor speakers powered by Bryston amps, and Sony 5002 reelto-reel tape decks.

The studios and newsroom, as well as the remainder of the broadcast facility, are raised five inches by the installation of computer flooring. Each floor pedestal is grounded to building steel. The newsroom ceiling is composed of 12-inch-square acoustic tile, installed tightly to the labyrinth of ducts running across this area. This system was continued in the studios with an additional sound isolated ceiling.

LIGHTING DESIGN

The quality of lighting, lighting control, and glare through multiple panes of control room/studio window glass was identified as a major issue. We brought our lighting consultant, Hayden McKay, to the existing facility at 30 Rock to observe these problems and for staff discussions regarding desired lighting and control.

Glare and lighting problems in the three studios were solved by installing three separate systems of lighting. In each studio, six-inch recessed fluorescent fixtures, covered with half-inch black egg-crate louvers, were placed directly above each work surface. One side wall surface was washed with light from a continuous recessed fluorescent fixture, again with black louver. Indirect light was bounced off the wall above each window so that the announcer's facial expressions could be read easily. All fluorescent lighting ballasts were remotely located and the

EIGHT QUESTIONS YOU SHOULD ASK WHEN BUYING WEATHER RADAR.


Where does the data come from? The National Weather Service is now fully operational with a series of radar transmitters called RRWDS: it's their primary precipitation detection tool. The Alden C2000R is the color radar display system which allows its subscribers to access any of these RRWDS transmitters, on a direct line or dial-up basis.

2. What if I only want three or four sites?

With the Alden system, there's no need to pay for access to the whole country if you only need data from a few radars. You specify the sites you want, and we program your auto-dialer phone to receive these sites. You pay only for the sites you need.

3. Will I get busy signals? Probably not. The system is designed so multiple users can call simultaneously. And because we know who has access to each radar, we can expand the system as subscribers increase.

4. Of course the transmitters are maintained by on-site government technicians. And for Alden equipment, we maintain a nationwide



service network for reliable operation.

5. What features are included? The Alden C2000R has a number of built-in features that are costly options in other radar display systems. Zoom, range rings, sweep line, NTSC/RGB

Alden Electronics, 127 Washington Street, Westborough, MA 01581, (617) 366-8851			
	nformation on:	□ C2000R/S	
Name			
Title			
Company			
Street			
City	State	Zip	

compatibility, time lapse and level flashing are included in the standard C2000R. And there's no hookup charge to connect to any radar.

6. Are there options?

You can add additional memory, clutter blanker, alarm, customized backgrounds even a high-resolution printer for color print or transparency. And for a surprisingly small additional cost, you can convert the C2000R

to the C2000R/S, which lets you receive color weather graphics from private data bases.

7 Can we afford it? The Alden C2000R is far less expensive than other similarly equipped radar display systems. If you don't need all the features of the C2000R, the cost is even less for our C2000M radar monitoring system. If you've looked at weather display systems in the past, you will be pleasantly surprised at the cost, lease or purchase, of an Alden system.

8. Just fill in the coupon, or call Alden, and we'll be happy to set up a demonstration.

Our C2000R/S adds weather graphics from private data bases, such as these from Accu-Weather" and WSI SUPSAT"



Circle 161 on Reader Service Card





FOR ACR & TCR QUAD CARTS

VISA

Vertical Interval Stereo Audio

Upgrade any ACR or TCR to record and play stereo audio without transport modifications.

Separate encoder and decoder modules are used; multiplexing the two stereo chan-

nels into the vertical blanking portion of the video signal in Record and retrieving them during Playback.

MERLIN ENGINEERING WORKS

2440 EMBARCADERO WAY, PALO ALTO, CA 94303 (415) 856-0900 • TWX 910-3731782 TOLL FREE (800) 227-1980

Circle 173 on Reader Service Card

A SIGHT FOR SORE EARS.



If ears could talk, they'd scream for SONEX. The only patented acoustic foam with a specially sculptured anechoic design can replace traditional studio materials for a fraction of the cost. SONEX absorbs sound,

controls reverb, eliminates stray reflections, and kills standing waves. What's left is true sound. Your ears know. Listen to them. Simple to apply and economical to buy, SONEX blends with almost any decor and looks clean, sharp, professional. Call or write us for all the facts and prices.

SONEX is manufactured by Illbruck and distributed exclusively to the pro sound industry by Alpha Audio.



Richmond, Virginia 23220 (804) 358-3852 Acoustic Products for the Audio Industry

Circle 174 on Reader Service Card





A workstation in the correspondents' quiet room.

light systems controlled by individual dimmers. In addition, the color of each wall surface and the plastic laminate on the work surfaces were selected for specific light reflectance; the reflectances varied between 20 and 70 percent, effectively controlling glare. In the newsroom, light and glare are controlled by vertical blinds and Mylar reflecting shades, particularly important during the afternoon hours.

ACOUSTICAL CONSIDERATIONS

The acoustical design criteria for the studios, control rooms, edit rooms, and adjacent support areas was established by John Bailie for NBC and Robert A. Hansen. Acoustical separation was defined as the value of noise reduction at 125 Hz, V_3 octave band measured between contiguous spaces. In his work, Hansen has found 125 Hz to be the critical design frequency for rooms of this size because at this frequency, room partitions are efficiently excited and actually act as loudspeakers, rather than deadening sound as intended.

A particular challenge arose from the close proximity of the mechanical room to Studio C and its control room, mandated by the location of the building's fresh air shaft in this area. To isolate the studio from the air conditioning units, an acoustic plenum lined with four-inch fiberglass insulation was installed. Ducts into Studio C, Control Room C, and Control Room B were lined with two-inch insulation. All other ductwork was lined with one-inch insulation. Air volume dampers were deleted from room interiors and airflow was controlled upstream of each area by motorized dampers.

The effectiveness of the acoustic design was insured by close monitoring during construction. The sound-barrier system was tested before construction of the isolated ceilings, and at completion of all sheetrock work. Finally,



We wouldn't give you an inch until it was perfect.

Maxell perfects the 1" tape. Introducing Maxell Broadcast Quality 1". Superior videotape technology to satisfy the perfectionist in you.

Perfect for mastering.

Maxell's exclusive epitaxial formulation provides clean, dropout-free video, with RF output consistent to within 0.2dB from head to tail. We've even licked the stiction problem, with uniquely effective resistance to high humidity and other harsh environmental conditions.

Perfect for editing.

Maxell Broadcast Quality 1" is made tough to resist stretching, scratching and head clogging....yet it's made gentle to minimize head wear. So you can keep it parked in STILL for well over 3 hours, without taking the typical toll on the tape, video output or your sensitive heads.

Circle 170 on Reader Service Card

Give me an inch.

- Give me more information on Maxell Broadcast Quality 1".
- Give me the name of my nearest Maxell Distributor.
- Give me a sales call so I can see for myself.

PROFESSIONAL / INDUSTRIAL DIVISION

Maxell Corporation of America 60 Oxford Drive, Moonachie, NJ 07074 (201) 641-8600

Perfect for broadcast.

Our superior 1" tape stays that way for up to 2,000 passes. So not only can ycu achieve perfection in production, but you get more of your money's worth when ycu take it on the air.

Find out for yourself. Just clip and mail the coupon below. But keep in mind: If we didn't think it was perfect, we wouldn't have called it Maxell.

Name		
Title		
Company		
Address		
Ci _y	State	Zip
Tel. ()		
BM85-11		

TIME AFTER TIME

Quality. Dependability. Affordability.



T-220 FIT ™

Component design...keeping pace with the future

- Three Channel Component Processing for Clean, Transparent Performance
- Multiformat Capability Inputs: 1/2" YIQ Type M[™]; Y688 Dub; or NTSC Composite Outputs: 1/2" Y, R-Y, B-Y Beta; Y688 Dub; and NTSC Composite
- □ VARI-TRAKTMOperation for -1x to +3x Speed When Used with Sony BVU-820*
- Interpolated Field Freeze for Flicker-Free Pictures
- Unlimited Correction Window Handles VTRs with or without Advanced Svnc
- Full 40x Forward and Reverse Search Performance
- Built-In Color Drop-Out Compensator

\$11,900

Time after time, Microtime has just the TBC you'll ever need



A Subsidiary of ANDERSEN GROUP

Microtime, Inc. 1280 Blue Hills Avenue Bloomfield, CT 06002 Tel: (203) 242-4242 TWX: 710-425-1165

Microtime continues to be the industry's major supplier of digital video time base correctors.

T-100

Unparalleled TBC performance for the price

- 16 H-Line Memory
- 4x Subcarrier, 8 Bit Digital Sampling
- 3.58 MHz Subcarrier Feedback
- Averaging Velocity Correction
- □ VITs, VIRs & Teletext Pass Unaffected

\$5490

T-120

Best performer in its class

- 16 H-Line Memory
- 4x Subcarrier, 8 Bit Digital Sampling
- VITs, VIRs & Teletext Pass Unaffected
 Auto Trac 3[™] Circuit to Steer VTR
- Stand-Alone Heterodyne or 3.58 MHz Feedback

\$6990

T-120D

A dynamic TBC

- 16 H-Line Memory
- □ 4x Subcarrier, 8 Bit Digital Sampling
- □ VARI-TRAK[™] Operation for -1x to +3x Speed When Used With Sony BVU-820®
- □ E-120 Interface for Digital Effects & A/B Roll Editing
- Stand-Alone Heterodyne or 3.58 MHz Feedback
- ☐ Auto Trac 3[™] Circuit to Steer VTR

\$7990



Northeast, Ray Bouchard (609) 896-3716 Central, David Everett (312) 934-9191 Southcentral, Steve Krant (214) 644-0232 Southeast, Jerry Rankin (404) 979-4437 West, Daniel Sofie 1-800-243-1570

Circle 163 on Reader Service Card



acoustic readings were taken at the conclusion of the project after the installation of acoustic panels within each room, identifying a number of substandard panels that were replaced.

POWER AND TRANSMISSION


At the core of the NBC Radio project are the transmission room, the electric power system, and the backup emergency generator. The power is divided into three distinct systems: emergency lighting, technical power, and general building power (lights and utility). The technical power is conditioned by a Liebert 75 kVA unit that handles all technical requirements for the ninth floor. All technical power is distributed through conduit below the computer floor to hospital-grade isolated ground outlets throughout the facility. These individual grounds ultimately tie to an isolated ground from the basement. Audio grounding is via homeruns of 3/0 copper insulated cable that tie directly to building steel. Continuous operation of the power system is insured by the Cummins 150 kW generator in the cellar.

Heavy structural loads imposed by the generator and fuel tank necessitated installation of dunnage beams set on grout beds and cut into wall pockets at the perimeter walls. The generator was then mounted on a system of vibration isolators. Since cooling air was not available at the cellar level, a heat exchanger system was installed, working off the building's cooling tower 42 stories above. In



Stepped panels of glass bricks provide a dramatic entryway to the NBC Radio Networks facility.

THE TRUE MEASURE OF PERFORMANCE



ASACA/SHIBASOKU TA35A MULTI CHANNEL TV SOUND SIGNAL GENERATOR

The TA35A Generates the signals of the Zenith Television Multi Channel Sound System used in the United States

The Main(L + R), 1st Sub Channel (L - R), 2nd Sub Channel (SAP), Telemetry, and Pilot Signals may be used independently or in any combination.

A dbx Noise Reduction Circuit has been built into both the 1st Sub Channel (L - R) and the 2nd Sub Channel (SAP).

A specially designed filter to compensate for delay characteristics due to the dbx circuit has been built into the Main Channel Section (L + R).

Remote Control Operation

Measure Your Performance With The Best ASACA/SHIBASOKU TA35A MULTI CHANNEL TV SOUND SIGNAL GENERATOR

For complete specifications, write:




ASACA/SHIBASOKU CORP. OF AMERICA 12509 Beatrice Street, Los Angeles, California 90066 Sales, Service: (800) 423-6347 • (213) 827-7144

Circle 164 on Reader Service Card



Imagine a powerful 35kw system, the PCN-1435. It's one of 7 brand new PCN-1400 Series VHF transmitters: 100% solidstate to 10 kw, only one tube to 35kw. Imagine exciters with 30% fewer parts, giving you 50% improvement in MTBF (now 30,000 hours). And capable of stereo sound without modification. Now . . . imagine what the new VHF transmitters from NEC can do for you. For more information call Joe Engle at 1-800-323-6656.







the event of power failure, the system can be on-line in four seconds. Due to space constraints on the ninth floor, an uninterrupted power system was not installed.

The transmission area is monitored by the radio operations supervisor. From this position the supervisor can also observe remote annunciator panels for the generator and security system as well as temperature and security alarms from the prefabricated Bally building on the roof. The operations desk, designed by NBC, is a model of efficiency that contains a computer, printer, typewriter, four video monitors, clock, counter, intercom, Nemo monitor, and a Jerrold selector. Seated at the desk, the supervisor has quick access to the first and second row of racks---the transmission area where audio patching is performed. Via the two side aisles he can easily reach the remaining racks, which hold the mainframes for the 125x125 Datatek Nemo routing switcher and the Datatek channel switcher, Ward-Beck intercom/IFB system, and RCA DATS equipment.

ADDITIONAL AREAS

When plans for the newsroom complex were approved in September 1983, we were able to develop the remainder of the floor—reception, offices, shop, storage, conference, and employee lounge—as well as the technical systems. Warren Vandeveer laid out the transmission room and the newsroom complex while we, in turn, refined plans and sections to accommodate. At this point actual power requirements could be defined and engineered, lighting designed, and cooling loads calculated.

With the beginning of 1984, the final design drawings were approved by NBC and we entered an intense eightweek period of working drawings production. Daily conferences among our office, Goldman Sokolow Copeland, and Warren Vandeveer facilitated this process. The drawings and project manual were delivered to the NBC purchasing department in time for the March 5 deadline. The bid was awarded one month later to general contractor James E. Mitchell and Son, and we held our first job meeting on May 15, 1984. By February 23, 1985, Phase One construction was substantially complete, and the facility aired its first broadcast at 11:54 p.m. that evening. Plans for Phase Two, construction of Studios D and E, were produced during construction of Phase One. With careful phasing of work and construction of temporary partitions, this work proceeded within the occupied space and was completed by September 1985.

This brief glimpse of the NBC Radio Networks illuminates the great complexities of this project. Thorough work at the planning stage provided a strong base. The successful integration of the project was a result of the excellent collaboration between NBC, our firm and consultants, and all of the construction workers who helped to build the facility. **BM/E**

All photos by John William Farrell

Circle 165 on Reader Service Card

RPJD A5

Radio '85 Scores Some Successes in Dallas

Staff Report

Some 2500 radio broadcasters, of an estimated 6000 conventioneers registered, gathered in Dallas for the 100 exhibits and 82 workshops devoted entirely to radio for the annual RMPC in mid September. It was generally regarded as a success; but the convention was not without its problems.

The main complaint from exhibitors was that workshops and seminars were scheduled to conflict with exhibit floor hours, forcing broadcasters to choose between the two---to the detriment of the manufacturers, who pay premium dollars to exhibit at the show. Many manufacturers threatened not to return to the show next year if the scheduling is not improved. To counter this situation, the NRBA showed a spark of creativity in sponsoring a "free lunch" on the second day of the show. A rousing marching band led broadcasters into the exhibit hall where tables of Mexican food and hot dogs were set up, and where food and drink were given away without charge. The exhibit hall saw its biggest crowd flock in for the food, and stay to look at the booths.

The workshops covered topics from sales, to on-air talent, to transmitter maintenance, and the ongoing hot topic, now that the furor over ads for beer and wine has all but receded into the background, was how much action should be taken to warn parents about so-called "pornographic" song lyrics, and how involved radio stations who air such songs should become.

AM stereo came under discussion, again, as always. A panel attended by representatives of Motorola along with Leonard Kahn, who market competing systems, rallied radio broadcasters to the cause for AM stereo as a way to improve an AM signal overall. A multimedia presentation made a strong case for AM stereo with clear and impressive audio recorded from actual stations. That presentation, produced by panel moderator Ron Frizzell, whose WLAM in Maine is broadcasting AM stereo, is now being used by the NAB in presentations to state broadcasting associations and other groups to help champion AM stereo's cause.

The NAB also had an AM stereo demonstration on the exhibit floor.



Some 100 companies exhibited their wares to station general managers, program directors, and in a few cases, engineers, during Radio '85 at the Dallas Convention Center, which most agreed was an improvement over last year's show.

with mono receivers by Yamaha, Jensen and Sony compared with a Sony multisystem AM stereo receiver, a Kahn receiver, and Pioneer and Panasonic C-Quam AM stereo receivers. The idea, according to Michael Rau, from the NAB's science and technology staff, was to show that even nonstereo AM signals sound better on the AM stereo receivers, and that stereo represents an improvement of the overall AM signal. That was the main point made at the panel discussion as well, and it appeared to be well supported among broadcasters. Unfortunately, panel moderator Frizzell pointed out that most of those who attended the panel discussion were already won over to the cause of AM stereo, and he would have liked to see more of those who have not yet switched in attendance at the discussion.

Neither Kahn, nor Motorola representatives were involved in the actual panel, but Kahn brought along a prototype of a Sony multisystem AM stereo receiver for cars, which he says is being marketed in Japan and will be in the U.S. in the future. Motorola, meanwhile, had cars with C-Quam AM stereo receivers and other receivers from its several dozen receiver manufacturers, on the exhibit floor.

Other topics focusing on AM im-

provement were also discussed. In response to the NAB's AM Improvement Subcommittee, the National Radio Systems Committee, a joint NAB-EIA effort, announced just prior to the convention that it will study proposals to standardize AM transmission preemphasis and AM receiver deemphasis with the objective of establishing an industrywide voluntary standard for both.

The Radio convention is not generally considered a very equipment- and technology-oriented show, however, that appears to be changing somewhat, as several manufacturers brought along new products to exhibit, and others generated interest in equipment shown at the April NAB.



Fidelipac Corp. introduced the CRT 10 Series cart machine, a "no-frills" version of its CRT-100.

() * Fidelipac introduced the CTR 10 Series cart machine, a no-frills version of its CTR 100. There will be four models in the series: the CTR 11, which features mono playback, the CTR 12 which has stereo playback, the CTR 13 which is a mono rec/play, and the CTR 14, which is stereo rec/play. It takes "A" size carts, and three stereo recorders can be mounted in a 19-inch rack.

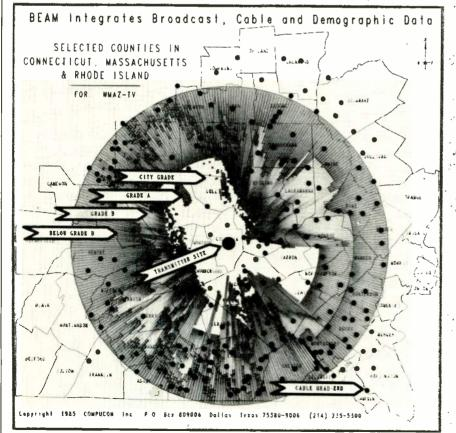
The new machine has the same mechanics and is basically an evolution of the CTR 100. Both include cart scan, and can vary the cart speed. The CTR 10 also features fast forward, secondary and tertiary cue tones, audio and test metering, 1 kHz defeat on the front panel, and a built-in audio switcher. The CTR 10 will be available for delivery in the first quarter of 1986.

Broadcast Audio introduced the IV Series Extender, which is related to its IV Series console and has the same mixing cards. The extender adds four inputs to a larger mixer, or can feed all four inputs of the extender into one output of a larger mixer. It can be used with any Broadcast Audio mixer and is an upgrade to the IV Series that was introduced at this past NAB.

ATI (Audio Technologies Inc.) had a new console, their aim being to manufacture one console for those who need five or eight inputs, in mono or stereo. It has dual stereo outputs, and a summed mono output. It also features a raised, silent, tactile feedback back-lighted membrane switch control panel, digitally scanned and stored. Five-color graphics are protected by a poly-carbonate overlay on the panel. There is an optional expander to raise the number of inputs to 12. It's cost is low at \$2995.

One of the products exhibited at the show may be able to play a role in the preemphasis of AM signal issue. Potomac Instruments showed its Quant Aural QA-100 audio program analyzer. It successfully quantifies what has previously been left up to the engineer or station manager's ear, and tries to make comparison of the station's sound less subjective.

The QA-100 can compare a station to others in the market, or measure it against an "ideal" or "target" sound of the station itself. The device takes audio from any source: receiver, tape recorder, production output, processor, and measures: maximum peak level (which is subject to FCC limits), the average level, or overall effectiveness of processing; the peak density, or tightness of sound; the total balance, with a four-band real-time analyzer; the L - R



Compucon's BEAM service shows a computer-drawn map detailing broadcast, cable and demographic data.

to L + R ratio; preemphasis; and "punch," with aural intensity measurements. Potomac has geared it toward improving a station's bottom line. The QA-100 was introduced at the NAB and quickly sold out; there was much interest at the Radio show, as well.

LPB introduced a new all-digital console. Its prototype received lots of interest at NAB, and the company is in the process of making it smaller, with a production model scheduled by the end of the year.

At the Marti booth, there was interest in what the company is calling "Telco Busters": using STL and microwave equipment where radio stations used to use phone lines.

Radio Systems has new LED meters, that it developed as part of its other equipment but is now selling separately. The red, yellow and light green indicators show L and R channels in horizontal patterns, and monitor both peak and average levels at the flick of a switch. The company says they aren't new for radio stations but are generating interest at stereo TV stations, where audio monitoring is being taken more seriously than before.

Also from Radio Systems is the DCX, a dc external series of small utility amps: preamp, mic amp, all modular, which fit into common boxes and share a common dc supply.

Although not introducing new products, most of the RF and antenna manufacturers reported much interest in equipment that allows several stations to combine on one tower, mostly because of new rulings regarding antenna radiation, and because of 80-90 docket considerations. Dielectric, Tennaplex, and Shively Labs each reported much activity in this area.

Also kept busy at the show were companies which specialize in information or consultation on new station builds or upgrades. Dataworld and Antek were featuring a menu of each of their services, and Compucon, in addition to showing its other services, introduced BEAM: Broadcast Engineering and Marketing. Computer drawings of maps show a station's signal, demos, and other information on transparent map overlays. It can be used for any broadcast technology, and is especially suited to stations concerned about the recent demise of must-carry legislation since Compucon can plot cable coverage and illustrate how much coverage would be lost through lack of "must-carry." BM/E

THE ONLY COMPANY THAT DIDN'T HAVE TO IMPROVE ITS LAVALIER MICS JUST DID.

As the world's leader in lavalier microphones, we've just taken some very important steps to ensure that we retain that distinction.

For one, we've taken our mics in a new direction with the addition of the Sony ECM-66 unidirectional. Its wide-angle cardioid pattern provides better off-axis frequency response than the classic pattern—while also providing an unprecedented level of isolation from ambient noise.

We've also made the least of a good thing: The new ECM-77 is the smallest microphone in Sony history. We've even made our new cable housing smaller—and more durable.

We've made more of some good things, too. The new ECM-55, for one: the latest refinement of our successful ECM-50 series.

And we've expanded our line of accessories with new color windscreens; pencil-type, safety-© 1985 Sony Corp. of America. Sony is a registered trademark of Sony Corp. Sony Communications Products Company. Sony Drive. Park Ridge. New Jersey 07656.

pin and necklace-type clips; and a power supply holder that clips to your belt.

Sony lavalier microphones operate on either a single AA battery or phantom-power. You also have a choice between black or satin-nickel finishes; and XLR, pigtail or Sony wireless-compatible output configurations.

So to see (barely) and hear (very clearly) the results of Sony's refusal to rest upon its laurels, call your Sony representative: Eastern Region, (201) 368-5185; Southern Region, (615) 883-8140; Central Region, (312) 773-6000; Western Region,

(213) 639-5370. Or write to Sony Professional Audio Products, Sony Drive, Park Ridge, NJ 07656.

SONY Professional Audio

DYNAMIC DUO

DRAKE



THE DRAKE PROFESSIONALS

Thousands of CATV, SMATV, and broadcast operators everywhere have placed their trust in DRAKE's professional equipment and for good reason. Our name has been synonymous with excellence and reliability in the communications field for many, many years.

And this proud tradition continues with our professional VM2410 Modulator and ESR2240 Earth Station Receiver. Operated together or separately, the VM2410 and ESR2240 are an unbeatable choice for solid dependability and performance.

The DRAKE VM2410 Modulator

With the Drake VM2410 a single modulator provides 60 channel frequency agility. A simple push of a button will set the VM2410 output to any VHF Broadcast, Mid-Band, Super-Band and Ultra-Band channel up to 400 MHz.The VM2410 also features video low pass and IF SAW filtering for reliable operation in the most crowded systems. A full 57 dBmV output ensures maximum performance.

The DRAKE ESR2240 Earth Station Receiver

A true step ahead in design technology. Some of the ESR2240's outstanding features include fully synthesized transponder and subcarrier selection, block down conversion with our BDC-24 Block Converter or LNB, IF loop-through for easy multiple receiver installation, SAW filtering for maximum interference rejection and adjacent channel performance, full signal metering on front panel — and much more.

When the bottom line is reliability, long-term service, and simple peace of mind — demand a DRAKE!

R.L. DRAKE COMPANY



Call or write us today for more information.

Circle 169 on Reader Service Card

©COPYRIGHT 1985 BJ DRAKE COMPANY .

540 Richard St., Miamisburg, Ohio 45342. USA Phone: (513) 866-2421 • Telex: 288-017



Staff Report

Satellite newsgathering and newsroom computers stole the show at September's RTNDA Convention, the largest ever for that organization. The 2000-plus attendees were greeted by a significantly expanded equipment exhibit that spilled into the parking lot, where satellite dishes sprouted in almost NAB-like numbers.

The growth in the RTNDA exhibit area-with many first- or second-time exhibitors and many others returning after a long hiatus-reflected the increasing ability of news directors to control their own budgets and specify purchases. With news becoming a profit center at many stations, managements are seeking the competitive edge that state of the art equipment can give.

In the satellite field, Conus Communications and Hubcom shared the largest indoor exhibit, promoting

At Expanded RTNDA Show, **Spotlight Shines on Computers**, Satellites



Cluster of SNG vehicles in outside exhibit area resembled a mini-NAB.



Basys showed a newsroom system based on the Compaq personal computer.

tions. Almost 30 stations have joined Conus so far. The booth featured a Hubcom SNG truck built for Omaha TV station WOWT, a recent Conus affiliate, along with a microwave van for WGN-TV, Chicago, constructed by Hubcom and Wolf Coach. Outside, Hubcom's SNG truck built for Conus member WTVF, Nashville, stood next to a Hubcom SNG trailer.

Other makers of SNG vehicles showed up in force. Dalsat exhibited two SNG-25 satellite vans, one for WWL-TV. New Orleans, and one for KSL-TV, Salt Lake City. Microlink System showed its SNG Series satellite vehicle. Comsat General featured a prototype Ku-band van with a roofmounted antenna for 360-degree azimuth and maximum interior space. In addition, GEC McMichael featured its transportable Ku-band SNG system, which can be carried in a truck or on an airplane. Scientific-Atlanta described its satellite equipment and services.

Inside, microwave vehicles



Centro's ENP microwave van.

abounded. Centro's booth featured its ENP (electronic news production) vehicle, first seen at NAB, while Midwest showed a spiffy black microwave van built for a nearby television station. Both companies, of course, build SNG vehicles as well. Television Equipment Corp. brought a microwave van with telescoping mast built for Nashville's WTVF, while Wolf Coach showed a van built for WGN, Chicago. Other microwave vans were displayed by MZB & Associates and by E-N-G Corp.

New technology for gathering news was matched with the latest technology for handling it in the newsroom. Newsroom computers are finally coming into their own, with interest high on the floor and in the sessions. At a panel on radio news technology, news directors praised the efficiency and usefulness of newsroom computers, but cautioned that they should not be seen as a means of reducing staff. The main benefits of newsroom computers, panelists suggested, are information management, especially of wire service reports, and better writing.

Newsroom computer manufacturers made several significant announcements during RTNDA. ColorGraphics Systems said it had increased its installed base of NewStar systems from 20 to almost 40 systems during the preceding eight months, and had since received \$1.5 million in new orders from eight major stations. This year's NewStar installations included electronically linked systems at CBS Network News in New York and Washington, seven systems at the CBS O&Os, and a system at CFPL-TV, London, Ont. In addition, ColorGraphics announced a new option for NewStar, the Attached Database Processor, or ADP, to be available next spring.

The other major player in the field, Basys, also announced a coup: the sale of a Basys newsroom computer system to ABC network news. This system will be Basys' fiftieth installation and gives Basys the edge in networks, if not affiliates. Basys systems are already installed at NBC and CNN, along with BBC Radio and ITN in the U.K., RAI television and radio news in Italy, and the Macquarrie radio network in Australia.

The new Basys system for ABC will supplement and enhance an already existing television newsroom system designed by the network and will be linked with that system's IBM mainframe computer. For radio, the Basys system will provide all newsroom capabilities.

Although it announced no sales, Data Communications Corp. promoted its BIAS Newsroom system, a modular computer system for both television and radio applications. The system provides full news automation capabilities, including wire service management, word processing, automatic reading time calculations, and producer's rundown. DCC also emphasized its BUYLINE electronic information service, linking stations and reps for efficient spot sales. These services are now available through DCC's Mini-Pak, Inc. (MPI).

A new player in the newsroom field, TUI, showed its NewsTech system, designed especially for election reporting on TV stations. Information is fed into the system through a high-speed card reader, which tallies votes quickly and accurately. The system interfaces directly with the Chyron IV for on-air display of results. NewsTech has been on-air at Channel 2, Nashville, for two years.

Other companies showed a wealth of equipment for news departments, including a scattering of brand-new equipment. Integrated Technologies premiered the Weatherwand, an electronic "draw-on-screen" device for live newscasts, for use with any weather graphics system. JVC introduced the CR-850U 3/4-inch editing recorder, seen as an engineering model at NAB. Sony, Grass Valley Group, Quantel, Chyron, Kavouras, Abekas, NEC, Fujinon, Canon, A.F. Associates, Angenieux, Panasonic, Ikegami, and others took aim at the burgeoning news market. **BM/E**



Ikegami's camera display featured the HL-79E and the SC-500.

TERMS: Payment—In Advance or COD Cashiers Shipping: FOB Mount Prospect, IL



Quantities Limited All Prices Subject to Change

All Sales Final

		and the second second			And the first the second second	SISTER OF	
NATIONALLY COMPETITIVE PRICING,		OFFER NOVEMBER'S SPECIAL			MICROTIME		
FACTORY A	LIVERY, AND UTHORIZED VICE		SONY		T-100 16H Line Window-3.58 MHz Subcarrier Feedback 	S-230 TBC/Frame Synchronizer Genesis Digital	
the line of the line of the line of the	yen	VP-5000 ³ / ₄ " Player 	PVM-1271Q 12" Multi- Standard/RGB/ IBM-PC Compatible Monitor \$656 SONY DXC-M3AK	NEW PVM-8020 Portable 8" Color Monitor w/Pulse/Cross. Under- scan and Biue Gun	Window-Standalone or 3.58 MHz . \$5550 T-220 Format Inter- change TBC \$9199.	Video Effects System 	
"AUTOMATIC" 3066 SYSTEM INCLUDES: 3066 Cine/Video Fluid Head with Two Handles 3051 Automatic Tripod 3067 Dolly \$392	Video Tripod 3067 Dolly \$382 /C BR-6200U Portable VHS Recorder . \$849	er/Feeder \$3210 VO-5850PAC Editing System includes VO-5850, VO-5800, RM-440 Controller and Cables \$9295 VO-5850 ³ a' Edit Recorder \$5175 VO-6800 ³ a' Portable Recorder \$2660 RM-440 Edit Controller 	SONY BC-1WA Battery Charger (4) SONY NP-1 Battery PORTABRACE C-6800 VCR Case SPECIAL SYSTEM	Uses NP-1 Battery S485 NEW PVM-8220 8" Rack- mountable Color Monitor w/Pulse/ Cross. Underscan and Blue Gun \$435 NEW PVM-8221 Super Fine Pitch 8" Rack mountable Color	AG-2200 VHS Player/ Recorder with Tuner/ Timer	Sonic TR-930 9" Black and White Monitor \$124 TR-932 Dual 9" Black and White Monitor \$268 WV-5203B Triple 5" Black & White Monitor \$555 BT-S702N Studio Dual/Rackmount Color Monitor with	
RECORDER PACK- AGE Lightweight Portable System Combines BY-110UP 3-Tube Color Camera	BR-8600U/BR-6400U/ RM-86U VHS Edit System \$4375 CR-4900U Portable U-Matic Recorder	Receiver/Monitor	PRICE \$9595 INCLUDING 10 FREE 3M UCA-20S VIDEO- CASSETTES	Monitor w/Pulse/ Cross, Underscan and Blue Gun. 400 Line Resolution \$605	Sync \$1310 BT-S1300N 13' Studio Color Monitor with Pulse/Cross. Under- scan and Blue Gun	Pulse/Cross and Underscan Blue Gun \$807 CT-110MA 10" Color Monitor \$342	
and BR-1600 VHS Recorder with KA-130 VTR Adaptor, Includ- ing Battery and Charger \$4095	S2465 GXS-700U Single Tube Color Camera with Genlock . \$1385	DVW TAPE SALE	3M ½ VHS COLOR PLUS T-30	3M 3/4 COLOR PLUS-BDCST UCA-10 \$11.33 UCA-10s \$10.75		CT-1330M 13" Color Monitor \$356	
	OFESSIONAL TRECORDER Interval Head Switching, and Many Other Features November Special: FREE JVC TM-13U 13" Color Monitor with purchase of every CR-850 U	SONY K-SERIES KCS-10K \$9.79 KCS-20K \$11.00 KCA-30K \$13.45 KCA-60K \$17.50 SONY ³ / ₄ BRK SERIES KCS-10BRK .\$11.30 KCS-20BRK .\$12.49 KCA-30BRK .\$14.95 KCA-60BRK .\$19.40	T-120 \$6.75 3M ½ BETA COLOR PLUS \$5.20 L-250 \$5.20 L-500 \$6.00 L-750 \$7.60 SONY ½ BETA DYNAMICRON \$250 L-250 \$4.81 L-500 \$5.76 L-750 \$7.12	UCA-20 \$12.90 UCA-20s \$12.14 UCA-30 \$12.14 UCA-30 \$19.15 MBU-5s \$19.15 MBU-18s \$14.17 MBU-30 \$17.44 MBU-45 \$21.21 TAPES SOLD IN CASE QUANTITY ONLY (10 PER CASE). MINIMUM ORDER - 1 CASE.	Nova 500 Times Base Corrector Designed for heterodyne 14 and 1. VTR's that accept subcarrier and advanced sync for full bandwidth picture correction. The Unit features: • Large Correction Window – 32 Lines	Transparent Picture Performance — 8 bits, 4 times subcarrier sampling, 58db S/N Still Mode Editing — processes signal in pause Small, Compact. Energy Efficient — 13/a" high, 11 lbs., 50 watts Untouchable Bargain Price\$3995	
ENDURA T	V TABLES	Laird 1500 Character Generator • 35 Nanosecond	POPULAR Library Contains 70 Different Fonts & Sizes, all Loadable	pose Kit (Scheduled for Late 1985) • Two 31 2" Micro	Also Available from Nova: 490-32H Line Win- dow-Standalone Only TBC	510-32H Line Window- 3.58MHz or Standalone TBC \$5150	
MOBILE TABLE 34" h x 24"w x 18" d. 111/4" top to center shelf: 111/4" center to lower shelf. 4" anti-shimmy casters, two with brakes. LE-34V . 573 42" HIGH ENDURA CABINETIZED MOBILE TABLE 42" h x 24"w x 18"d. One cabinet with locking door. 4" anti-shimmy casters two with brakes. LE-42-C.\$135	MOBILE TABLE 42" h x 24" w x 18"d. 141/a" top to center shelf, 161/a" center to lower shelf. 4" anti-shimmy casters, two with brakes. LE-42 \$75 34" HIGH ENDURA CABINETIZED 34"h x 24"w x 18"d. One cabinet with locking door. 4" anti-shimmy casters, two with brakes. LE-34-C.\$132	Resolution • Over 65 Thousand Foreground & Back- ground Colors to Choose From • 21 Full Fonts Included with Each Unit (Upper & Lower Case). Laird's FA-400 Standalone TBC with Freeze Frame \$4735	with DOC \$5950		C-4900/HB-20 Recorder Case for JVC CR-4700/ CR-4900 and Pana- sonic NV-9450 with Heavy Duty Strap S132 C-6200 Recorder-Case for JVC BR-6200 _ \$109	ABRACE C-6800 Recorder Case for SONY VO-6800 S121 QUICK DRAW CAMERA CASE for Single Tube Camera S127 QUICK DRAW CAMERA CASE for Three Tube Camera S228	
P.O. Box 36 Mount Prospect, IL 60056 Now IN ALASKA & HAWAII 1-800-448-0354 In Illinois Phone (312) 299-5258							

Circle 171 on Reader Service Card

Your Wings to the World's Airwaves

The World's Leading Portable TV Standards Converter <u>Bar None</u>

Professionals demand an uncommon level of picture quality and smooth image reproduction in TV standards conversion. The LT1210 is the world's smallest converter able to handle NTSC, PAL and SECAM, with PAL-M conversion as an option. The image enhancement function ensures a high-definition picture with outstanding image clarity. This converter is also a totally

integrated unit so no adaptor or changing of encoder/decoder modules is required for conversion between NTSC, PAL and SECAM. The cost-performance of the LT1210 is nothing less than outstanding. The LT1210. Check it out. Anywhere.

Oki also produces the high-end LT1015[°] Digital TV Standards Converter.



In the U.S.A. and Canada, contact: Oki America Inc. (Oki Telecom) One University Plaza Hackensack, New Jersey 07601 U.S.A. Tel: (201) 646-0011-0015

Tel: (201) 646-0011-0015 Telex: (25) 710-990-5004 OKI ELEC HAK

TTT IC IC I

OKI LT 1210 TBC

In other areas, contact: Head Office: Overseas Marketing & Sales 10-3, Shibaura 4-chome, Minato-ku, Tokyo 108, Japan Tel: (03) 454-2111 Telex: J22627 Cable: OKIDENKI TOKYO



Oki Electric Industry Co., Ltd. Tokyo 108, Japan



Circle 179 on Reader Service Card

interpreting the FCC rules & regulations

Important Actions

By Harry Cole, FCC Counsel

In July, the FCC concluded that radio licensees really don't need to file their network affiliation agreements with the Commission or place copies of those agreements in their local public records files. Television licensees (including low-power television licensees) were not so lucky. They must continue to send to the FCC copies of their affiliation agreements with national networks, and they must continue to place copies of those agreements in their local public records files; the Commission did, however, eliminate the need for TV licensees to file copies of transcription agreements or contracts for the supplying of film or videotape recordings which specify option time.

The rule requiring the submission of network contracts was first adopted more than 15 years ago. At that time, the Commission thought it would be a good idea to make available, both to the Commission itself and to the public, network affiliation contracts. In the FCC's view, the availability of such information could enhance competition between the networks and their affiliates. The Commission also thought that it would be nice and handy to have the information in its files, in the event that such information proved useful in any of its policy-making activities.

Now, however, the Commission has changed its tune, based on a number of observations. First, the FCC has acknowledged that it has not used the information in the agreements to any great degree. Second, the FCC has noted that radio network affiliation agreements are pretty standardized, and that it really doesn't make that much sense to have 3400 different radio network affiliates submit to the FCC separate copies of more or less identical contracts. While the availability of the information may still prove useful in some cases, the Commission has decided that any limited usefulness is far outweighed by the hassle of requiring stations to submit the forms, which then leads only to the Commission having to maintain them in its files.

Television licensees should note, however, that this decision does *not* extend to them. The FCC concluded that there are fewer national TV networks and program sources, and that TV networks tend to provide more programming to individual stations than do radio networks. Thus, according to the Commission, "there can be significantly more dependence of the television station on the national network for programming and . . . closer scrutiny of national network/affiliate relationships is warranted at this time." TV licensees should be sure to understand that the filing requirement involves only national networks. Those are defined by the the Commission as companies (or individuals, for that matter) that offer "an interconnected program service on a regular basis for 15 or more hours per week to at least 25 affiliated television licensees in 10 or more states."

As far as your local public records files are concerned, radio licensees will no longer need to place new or updated affiliation contracts in their public files; television licensees will still have to do so. The change in the rule for radio stations is not, however, retroactive. Thus, if you have affiliation agreements in your public file already, you should leave them there for as long as the rules require (although you may wish to consult with your own communications counsel as to how long that might be).

This change is something of a mixed blessing for radio stations. While the filing of network contracts may have been a source of annoyance, it was certainly not a massively burdensome chore. And, on the bright side, it assured that everyone else's contracts would be available for review, a factor that could be useful at renegotiation time. Now, stations will not have that easy access to others' agreements.

FOB fining authority

The Commission has, within the past year or two, started issuing fines to broadcast licensees again. This followed a brief hiatus during which virtually no such fines were issued. As we noted about a year ago, the Field Operations Bureau (``FOB``) has authority to issue fines almost on-the-spot following an inspection that turns up violations of the Commission's rules. In exercising this authority, the FOB was previously limited to the issuance of fines of no more than \$2000. However, the FOB has determined that its inspections frequently turn up multiple violations for which the appropriate fine often exceeds the \$2000 limit; in such cases, the FOB must then refer the violations to the Mass Media Bureau for handling.

The impact of this change should be apparent to all licensees. The FOB, whose representatives are generally the ones who actually conduct on-site inspections, will now have the power to issue \$10,000 fines. This development obviously raises the stakes substantially when the FOB inspector arrives (usually unannounced) at the station. Substantial fines used to be referred to the Mass Media Bureau, and ultimately to the Commission, for final resolution. This tended to add a buffer of time and procedures which often served to soften, if not eliminate, the seriousness of any violations uncovered by the FOB. Now, that buffer has been removed for fines up to \$10,000 (which, it bears noting, used to be the highest fine even the Commission itself could levy). If a licensee decides to gamble on his ability to convice the inspector (as opposed to the Mass Media Bureau or the Commission) that no fine is warranted, it's no longer a game.

Probably every licensee, at one time or another, has



There are only two reasons to buy an Acrodyne TV transmitter. Putting you on the air. And keeping you there.

These are Acrodyne's top priorities. That's why we can give you more than just a few reasons to buy our state-of-the-art TV transmitters, known worldwide for their dependability:

- A modular upconverter featuring broadband amplifiers, synthesized L.O. and phase-locked VCO
- Extensive built-in diagnostics and metering
- IF modulation and low level diplexing
- Single (Class A) solid-state, broadband driver module
- Overall AGC
- Single Thomson 347 tetrode

All this plus application and custom engineering, installation and start-up help are your assurance that all your broadcasting requirements will be met. Write or call Acrodyne today at 1-800-523-2596 or 1-215-542-7000 for more information on our TRU/1KAC and TLU/1KAC 1 kW UHF TV transmitter/translators or any of our TV transmitter products and services.

Global Dependability



Acrodyne Industries, Inc. 516 Township Line Road Blue Bell, Pennsylvania 19422 215/542-7000 800/523-2596 Telex: 846358

FCC RULES & REGULATIONS

had to ask the Commission for a Special Temporary Authorization ("STA"). These are necessary when, say, a tornado blows your tower over and you have to operate with an unauthorized antenna system until you can get your station put back together again. In essence, an STA permits you to operate in an otherwise unauthorized manner. In order to obtain an STA, you usually have to send a letter request to the Commission setting forth the circumstances justifying the STA; the FCC's staff will then review the request and act on it by telegram, often within days of the filing of the request. Except in very limited, emergency-type situations, you cannot begin operating with the unauthorized facilities until you have received the STA.

Obviously, some STAs arise from unforeseeable events beyond the control of the licensee or the FCC. However, the Commission's rules themselves also created the need for certain STAs. For the most part, such situations involved directional AM stations. In July, however, the FCC sought to make life easier for directional AMs, at least in the STA department.

For example, AM stations operating directionally during the daytime previously had to request an STA to permit them to operate nondirectionally during the daytime for the purpose of performing a nondirectional proof of performance. The same was true of stations operating directionally at night who wished to perform a directional proof during daytime hours. The Commission has now eliminated the need to obtain an STA for such proofs (as long as power is reduced to a level specified in the rules).

In the same vein, directional AM licensees who were (pursuant to a construction permit) modifying their existing facilities were required to request an STA before they could operate with temporary facilities. FM, TV and nondirectional AM stations in the same circumstances could, by contrast, simply notify the Commission and then operate with such temporary facilities for 30 days. The rule has now been changed to permit an AM licensee holding a construction permit that involves directional facilities and which does not involve a change in operating frequency to utilize temporary (i.e., for 30 days) facilities and modes of operation upon notification to the Commission. This does not extend to stations that are changing their frequency, however; such licensees must still request and obtain an STA before commencing temporary operation.

All permittees of AM stations, whether or not directional, used to be required to conduct equipment tests during "experimental hours." Since "experimental hours' are those between midnight and local sunrise, this was not the most convenient rule in the world. In order to conduct such tests at other, more convenient times, AM permittees had to request an STA. Such requests were routinely granted by the FCC's staff. Because of this, the Commission decided it was not necessary to require the filing of STA requests in such circumstances. The rule has now been changed to permit AM permittees to conduct equipment test during daytime hours as long as they first notify the Commission in Washington that they are going to undertake such tests, and also as long as their antenna systems are first substantially tuned during experimental hours.

By and large, the Commission's other STA-related

FCC RULES & REGULATIONS

rules and policies remain intact (although the rules themselves have been streamlined somewhat). The irony here is that, despite the adoption of these new rules to make life easy for AM (and especially directional AM) stations, the new rules were, during their first month, apparently generally ignored. As a result, the Commission continued to receive requests for STA where no such requests were necessary. Before filing for an STA, you should be sure that you do, in fact, need one.

Female preferences rejected

Those of you who read September's column concerning the comparative hearing process may recall that, in evaluating an applicant's comparative position, the Commission has historically awarded enhancement value to female owners who propose to be integrated into station management on a day-to-day basis. Also, those of you familiar with the FCC's lottery processes for low-power television and multichannel MDS authorizations probably recognize that an applicant's gender is not considered in determining what, if any, preferences that applicant might be entitled to in the lottery. These two positions are, of course, inconsistent. In August, the inconsistency was resolved, but not the way one might have expected.

For openers, the Commission decided that it does not have the authority to accord women any preference in the lottery process. This conclusion was based on the FCC's reading of the Congressional action which gave the Commission the power to adopt a lottery system in the first place. While Congress's language was open to various conflicting interpretations, the Commission opted for the interpretation that precluded any female lottery preference.

The Commission's decision in that regard did not, however, alter its policy according to women some "comparative enhancement" credit in the comparative hearing process. But as it turned out, that policy proved not to be long-lived: in late August the U.S. Court of Appeals for the District of Columbia threw out the female comparative enhancement in *Steele v. FCC*, Case No. 84-1176. In the court's view, the female preference policy exceeded the FCC's statutory "public interest" mandate, since that mandate does not, according to the court, constitute "a license to conduct experiments in social engineering conceived seemingly by whim and rationalized by conclusory data."

At the time of this writing, the court's decision is subject to reconsideration or appeal to the Supreme Court. However, it does not appear likely that the Commission that has, after all, just concluded that it does not have the statutory authority to give women any preference in the lottery—will pursue either reconsideration or further appeal. And, in light of the Commission's own decision relative to lottery preferences, reversal of the court's decision seems equally unlikely (although not altogether impossible).

It is ironic that the court is now in effect scolding the Commission for going too far down the road that the court itself put the Commission on, and it remains to be seen whether the court's apparent about-face on preferences will be extended any further. **BM/E**



Grass Valley Group is seeking:

Field Service Engineer

Applicants should have several years' technical experience in television post-production with emphasis on editing and one-inch video tape systems. Systems design is a plus. Position will be based in Los Angeles or New Jersey area and will involve 50% or more travel.

Service Product Engineer

Contact for customers of editing systems. Also involved in NPI, product teams and general support of service dept. Must be familiar with Ampex and/or Sony tape machines and at least one computerized editing system. Based in Grass Valley with approx. 10% travel.

Division Engineering Manager

Will direct several design and support groups developing broadcast television production and editing systems. Candidate will have a background in analog/digital broadcast technology, experience in H/W and S/W project management and a strategic business outlook.

Qualified applicants send resumes to The Grass Valley Group, Inc., Dept. AA123, P.O. Box 1114, Grass Valley, CA 95945. An equal opportunity employer, m/f/h/v.

The Grass Valley Group, Inc. A TEKTRONIX COMPANY

Circle 178 on Reader Service Card

QUANTEL A totally integrated lending library at your fingertips

Step Closer to the Digital Studio

QUANTEL

Capture and present your stills with the expandable Quantel Library System. Create your graphics on Paintbox. Interchange images from one to the other and manage up to 100,000 pictures with the totally integrated Central Lending Library. Totally digital. Only from Quantel.

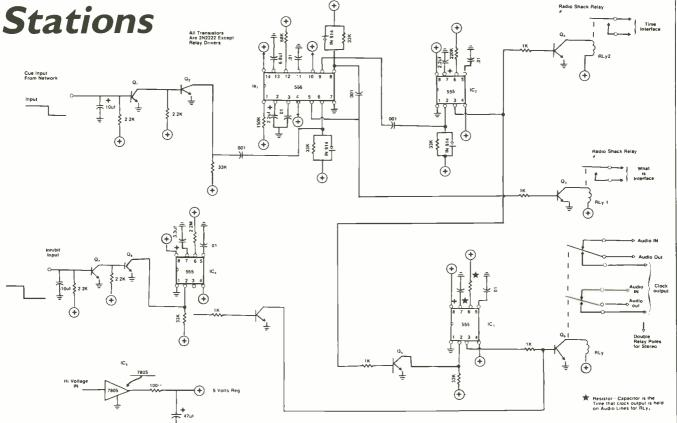
(DROFOII

MCI/QUANTEL PO Bcx 50810 3290 West Bayshore Road Palo Alto, California 94303 Phoner (415) 856-6226 Telex: 334420 MCI PLA Fax: (415) 493-5262

Circle 175 on Reader Service Card

GREAT IDEA NOTEBOOK

Exact Time Check for Automated



By Gary Street CE, WNRG-AM, WMJD-FM Grundy, VA

ſΘ

Since the advent of satellite service to radio stations, automation has again become a very popular and profitable system for small stations. But there are certain drawbacks to any automation system, and one of the problems we have is local time announcements. The network gives the time in minutes before or after the hour, but never the actual hour, since it is a service to all time zones. An automatic "time announcer" is a very simple solution to this problem.

I purchased a Radio Shack Duo Fone (cat.#43-165) and with some modification was able to interface it with our automation equipment and network. The voice that gives the time sounds mechanical, or computerized, but it gives the local time in hours and minutes a.m. or p.m.

The Duo Fone keyboard has two

keys for obtaining time: one labeled "what is," and the other simply "time," I brought the Duo Fone's connections out to screw terminal of these two keys. I also brought out the positive (not regulated) and negative voltage, which I use to power my circuit. The circuit was built using NE555 and NE556 time chips (although all 556 can be used). These perform the same function as a finger pushing the keys on the Duo Fone. The circuit has a small time delay built into it to equal the amount of time it would take to move a finger from one key to the next. I use a tone, the #1 sent by the network, to trigger the time announcements.

How the #1 tone works to activate the time is simple. When the tone comes down the line from the network, the input to Q1 goes low, causing Q2 to give a negative going pulse to IC 1-A, which starts the timing cycle. When the output—pin 5, IC 1-A, goes high it biases Q3 on and Rly 1 contact closes, making connection to the "what is" key for a split second. Then pin 5, IC 1-A goes low, causing a negative going pulse to turn on IC 1-B, which is a short time delay circuit. When the outputpin 9, IC 1-B, goes low, it causes IC 2 to turn on and biases Q4 on, closing the contacts on Rly 2, which is connected to the "time" key. Q4 and Q5 are biased on at the same time, and this turns on IC 3 of the Duo Fone to give the time in hours and minutes, a.m. or p.m. The time announcement lasts approximately five seconds. The Q6 is biased on by the output of IC 3, which switched the clock audio onto the program lines. The circuit of Q7, Q8, and IC 4 is an inhibit for Q6, in case someone wants to inhibit the time announcer. A low condition is placed on the base of Q7.

The Duo Fone can also give the temperature, but unfortunately its temperature range is not low enough for our area. In addition, the alerts could be used to monitor other equipment, such as the EBS monitor in the event of activation. The Duo Fone can also call up to eight preprogrammed numbers until one is answered. It's a unique device, and it's helped solve our station's problems with automated time checks. BM/E

Improved sensitivity and system range, with ultralow noise.

Cetec Vega's top-of-the-line PRO PLUS R-41 and R-42 wirelessmicrophone receivers have quickly become the worldwide standard of excellence. Overall quality of the PRO PLUS wireless system is equal to wired microphone systems, with respect to dynamic range, signal-to-noise ratio, distortion, etc. *We invite your comparisons*. Check these features of the new, improved PRO PLUS receivers:

• GaAsFET front end.

Provides the highest achievable sensitivity for maximum system range. Also incorporates a highperformance helical filter.

• Lowest distortion.

0.25% maximum, 0.15% typical.

• Measurably the highest signalto-noise ratio and widest dynamic range.

Quiet as a wire. With DYNEX II (a new standard in audio processing), SNR is 101 dB (108 dB A-weighted). System dynamic range is 133 dB including transmitter adjustment range, from input for maximum nondistorting gain compression to noise floor.

- "Infinite gain" receiver. Improved performance in the critical threshold region, superior handling of multipath conditions, better SNR, and constant receiver audio output level.
- **Professional audio circuits.** Output is adjustable from +20

dBm to -60 dBm in four ranges. Also featured are selectable phasing and 0.2-watt independent headphone amplifier.

• **True dual-receiver diversity.** The R-42 diversity system is the most reliable method to avoid dropouts. The R-41 nondiversity receiver has all of the other features of the R-42.

PRO PLUS wireless-microphone systems achieve the highest performance possible with today's advanced technology.

Write or call for further information and location of your nearest dealer: Cetec Vega, P.O. Box 5348, El Monte, CA 91734. (818) 442-0782.

The best wireless gets even better.





Circle 168 on Reader Service Card

broadcast EQUIPMENT

New Grass Valley DVE

Grass Valley Group has introduced a new DVE system, the Kaleidoscope DPM-1. It can create up to five channel effects, with rapid access to effects for real-time use. In addition, systems can be configured to allow assignment of channels among as many as four positions.

The system's keypath has full luminance resolution, and it has a full 4:2:2 signal path. NTSC systems include a hybrid active decoder.

The DPM-1 can select video or key inputs during an effect, and allows selection of two videos (front and back) and two associated key signals in each frame. The Kaleidoscope can perform translation, rotation, scale and perspective effects, and some effects previously possible only by multipass, or not possible at all are included in the repertoire of a single channel of the system.

The DPM-1 accepts composite video and analog component (R,

Mitsubishi Digital Recorder

The Mitsubishi Pro Audio Group formally introduced the Model X-850 32-channel digital audio recorder at the AES show. Its recording format complies with the recently-agreed-to PD pro digital format standard betwen Mitsubishi, AEG and Otari.

The X-850 provides a total of 45 tracks on one-inch tape, including two analog cue tracks, two digital auxiliary tracks and one time code track, in addition to the 40 tracks used to provide 32 channels of digital audio. It features cut-and-splice editing and overdubbing over the mechanical splices.

Other features include the RS-422/RS-232 serial interface to other recording or synchronizing systems, and the ability to accept sync inputs on 9.6 or 8 kHz, 50, 60 or 59.94 Hz, and composite video. The X-850 ac-



R-Y, B-Y and RGB) as well as SMPTE/EBU parallel digital component standards. Input types may be mixed, and the input format is automatically accommodated. Full in-

cepts up to 14-inch reels of tape providing more than one hour recording capability per reel. With its digital output ports, master multitrack tapes can be digitally dubbed for copying purposes without generation loss.

Circle 239 on Reader Service Card

New Intercom Features from Telex

An expanded and improved line of Audiocom intercom products is available from Telex. The line is called Phase 2 and consists of modular components to be purchased separately, allowing expansion of existing intercom systems. The line is compatible with all major intercoms, including Clear-Com.

The new IC-2M/A two-channel master station allows a PD to run an auxiliary program feed over one channel while using the other for

tegration with Grass Valley's 300 switcher is standard, and an optional tally interface is available for other switchers.

Circle 238 on Reader Service Card

communications, either selective, or with the entire system. It has a full duplex audio system for simultaneous talk and receive functions, and an IFB button for broadcast cueing. The master station can support up to 50 headset stations, 16 speaker stations or a combination, and can operate from external power supply. Its cost is \$630 pro net.


The IC-2A belt pack is a new twochannel headset station which allows selection of either one or two lines at the remote stations. The IC-2B adds binaural headset capability. Each has a pro net price of \$240.

The new JB-2 junction box enables the intermixing of twochannel intercom stations in installations dominated by singlechannel units.

Also new in the line are four headsets in single and dual muff/ monaural and binaural models.

Circle 240 on Reader Service Card

STEREO AUTOMATION



Was designed for the TV broadcaster who demands the ultimate stereophonic converter. With many years of audio research in the motion picture industry, Kintek has developed the KT-903, which automatically provides continuous dynamic conversion of mono to stereo and yet bypasses stereo originated programs. Its cognitive speech circuitry centrally focuses the dialogue, making it sound credible. Some additional features are:

- Dynamic Voice And Stereo Width Processor
- Mono/Stereo Sensing Bypass Switch
- Remote Control And Monitor Circuits Easy Installation And Operation
- Self Diagnostic Circuits
- Mono Integrity

- Fully Compatible With **Broadcast Standards**
- Rugged Broadcast Service Design
- 2 Year Warranty

The Kintek KT-903 for quality, reliability, and performance.



Kintek, Inc. 224 Calvary St. Waltham, MA 02154 617 - 894-6111

Circle 180 on Reader Service Card



- Musicality
- Serviceability
- Low Distortion
- Balanced XLR Outputs
- 27dBm RMS 600 ohms balanced
- Cartridge load adjustment
- High Overload Threshold
- Linear Frequency Response
- Reliability
- Low Noise
- 1 Space Rack Mountable
- Accurate RIAA (±.05dB)
- 21dBm RMS 600 ohms unbalanced
- Non-reactive Phono Stage
- Fully Discrete Gain Blocks
- Drive Loads as low as 300 ohms

SOLUTION



BRYSTON BP-1

(BP-5 also available with 3 switchable high level inputs)

In the United States:

CONTRACTOR VERMONT RFD #4, Berlin, Montpelier, Vermont 05602 (802) 223-6159

In Canada:

JERSEOD MARKETING LTD. 57 Westmore Dr., Rexdale, Ontario, Canada M9V 3Y6 (416) 746-0300

Circle 181 on Reader Service Card

TekSPANS Software from Tektronix

The Frequency Domain Instrument Division of Tektronix has introduced TekSPANS, the first in a line of application software packages for portable spectrum analyzers.

TekSPANS (Tektronix Spectrum Analyzer Software) enables engineers and technicians to automate many measurements now done manually. The packages are designed to run on the IBM PC and compatibles, the Hewlett Packard 200 Series (9826 and 9836) Controllers, and the Tektronix 4041 Controller.

GRASP, the first menu-driven software package, enables an engineer or technician to automatically make a variety of spectrum analysis measurements such as swept frequency, signal analysis, harmonic distortion, S/N ratio, amplitude modulation, and frequency response. It also provides for filter tests and signal search routines. In addition, GRASP allows the user to graph, store, manipulate, analyze, and compare data.

The first three software packages are priced at \$875 each, and will be available for shipment on November 15.

S26RF00 Options 1 and 1A have been designed to operate on the IBM/PC and PC compatibles that have had a TEK GURU interface installed. The Option 1 provides the software on a high-density floppy for the IBM/PC-AT. Option 1A is a double density floppy for standard PCs and compatibles.

S26RF00 Options 2 and 2A are for the H-P Series 200 controller. Option 2 supplies the software on a double density floppy and Option 2A provides a 3.5-inch micro diskette.

S26RF00 Option 3 supports the Tektronix 4105A Color Graphics Terminal and the Tektronix 4041 System Controller.

Circle 241 on Reader Service Card

Magni has Measurement Equipment

Magni Systems has entered into the broadcast and professional video

markets with the introduction of the 1520 Integrated Measurement Package (IMP), the 1525 IMP Display Monitor, and the 2015 Personal Computer Aided Television Synthesizer (PCATS).

The 1520 IMP combines a waveform monitor, vectorscope, and precision test signal generator in a single package, and offers an optional display device. It can be used with the Magni 1525 IMP Display Monitor or with an oscilloscope with appropriate bandwidth. Other features include an automatic "signal follows measurement" mode, 14.3 MHz, 10-bit digitally synthesized test signals, source identification through 12-character overlay of test signals, and an optional audio reference tone.

Magni's 2015 PCATS utilizes the power of the IBM and compatible personal computers to generate test signals. It offers television system flexibility, and can generate test signals from 525/60 NTSC to 1125/60 HDTV and beyond. In addition, the 2015 is able to generate test signals for all new formats (SMPTE Parallel, Betacam, and M) as well as NTSC. It has two softwareselectable clock frequencies—108 MHz and 114.5 MHz—both higher than any other NTSC-compatible test signal generator.

Circle 242 on Reader Service Card

Clear-Com Introduces IFB System

Clear-Com has introduced a new Program Interrupt System (IFB) that provides on-air talent with audio program monitoring and director/ producer cueing.

Configured in "building block" modules (four channels each), the IFB System permits up to 96 talent people to monitor program and to be accessed from up to 50 locations. The system includes noisecancelling gooseneck microphones, tally lights to indicate which talent is being cued, and an ALL IFB function that simultaneously accesses all talent.

The IFB System's interrupt capability insures that fast-breaking stories are communicated immediately to the talent. It is also available with optional split-feed operation to allow use of binaural headsets for news and sportscasting applications.

A basic four-channel system with one control position, one program controller, four talent receivers, a power supply, and all necessary cables has a list price of under \$2000.

Circle 243 on Reader Service Card

CMC Introduces DPT Head for VPRs

CMC has developed a new Dynamic Parallel Tracking (DPT) head for one-inch video recording. It features a proprietary cantilevered spring assembly designed to support the playback head, permitting the tip to remain consistently perpendicular to



Transmit 4 ITFS Channels On One Antenna

With the 4630(4) Combiner

 Channel filter outputs are combined with less than 1 db loss to any channel

- Available for any ITFS channel group (4 channel)
- Special models available for extreme temperature environments
- Two and three channel combiners also available



4630(4) - (Group) Only \$4135 Delivery 30 days or less

The four channel combiner is detailed in free catalog BTV/85 which also includes information on bandpass filters, traps, diplexers and channel combiners for:



Circle 182 on Reader Service Card

the recorded tape, which should improve tracking.

The DPT head is designed for use with all Ampex one-inch VPRs, and replaces the three separate heads Ampex requires for its five VPR models.

The DPT concept can be useful in slow-motion editing where skewing or incomplete tip contact can degrade the picture. Because the head remains perpendicular to the tape at all times, it produces a more uniform response across the RF bandwidth. It also eliminates the jitter during "audio only" edits. DPT heads are fully compatible with all VPRs.

Circle 244 on Reader Service Card

Data Precision Unveils Waveform Synthesis

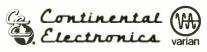
The Data 2020 from Data Precision is a Polynomial waveform synthesizer that generates arbitrary waveforms quickly and easily and replaces a computer, signal genera-

DAY and NIGHT SERVICE FOR Continental AM & FM TRANSMITTERS

Continental Electronics offers 24hour professional engineering service and parts for Continental and Collins AM & FM transmitters. Whenever you need service or parts for your Continental or Collins equipment, phone our service numbers day or night.

(214) 327-4533 (214) 327-4532 parts

Continental Electronics Division of Varian Associates. Inc. Box 270879 Dallas, Texas 75227 Phone (214) 381-7161



1 kW thru 50 kW AM & FM transmitters and related equipment © 1985 Continental Electronics / 6082

Circle 184 on Reader Service Card

tors, custom filters and switching gear previously needed to do so.

The unit allows front panel entry of mathematical formulas to define waveshape and duration, keyed in simply. The Data 2020 will also accept IEEE-488 buses for waveform entry, and data can be stored in a computer that can also be downloaded into the system to generate waveforms.

Sine, square, triangle wave and white noise are all available functions. Ten different three-pole lowpass filters can be selected prior to noise summing to provide a rolloff in noise amplitude at frequencies of 20 kHz and 20 MHz.

The Data 2020 has 64K bytes of waveform output memory that can be extended by memory management. It is especially suited for automated device testing and its 25 MHz version sells for \$7990.

Circle 245 on Reader Service Card

FOR MORE INFORMATION on these products, use the Reader Service Card.

New 3M Broadcast Cartridge

3M has introduced the ScotchCart II broadcast cartridge which offers new high output, low-noise lubricated tape for recording at high levels without performance loss and with a longer average life.

The ScotchCart II uses a new temperature-stable, nonrotating hub to eliminate mechanical irregularities, and uses no pressure pads, to eliminate problems with tape steering, wear, and excessive audio side-band noise.

A patented dynamic tension control system provides constant tension and controls the tape loop inside the cartridge. The tape exits from the hub center instead of curling up over the pack like convential cartridge designs. There is also an adjustable cam to control tape loop.

The cartridge cover is made of break-resistant, rugged polycarbonate. The new tape is designed for high frequency response .

Circle 246 on Reader Service Card



Circle 185 on Reader Service Card

OMAC

BUSINESS BRIEFS



ISC Technologies' new computerized editing suite features the Paltex Editstar computerized editor, Hitachi HR-230 one-inch, two Sony BVU 800s, Chyron RGU-2, Harris HDE-100 digital effects unit, and Yamaha's M512 audio mixer.

CMX Corp. has received an offer from Chyron, its largest shareholder and principal lender, to purchase up to 10 million shares of CMX stock. If the purchase is approved, Chyron's equity position would be increased from 39.5 percent to approximately 83 percent.

Ampex Corp.'s Magnetic Tape Division recently signed a three-year contract to supply MTM Enterprises with its professional broadcast quality videotape.

The entire API Audio product line has been purchased by Wolff Associates. The new company is called **API Audio Products** A joint oneyear marketing agreement has been reached between **CompuSonics** and **AT&T**, calling for the promotion of CompuSonics' telerecording equipment and AT&T's ACCUNET Switched 56 service **Modulation Associates** will provide the satellite data system for the MultiComm Satellite Service.

Roscor will design and fabricate two remote televison production vehicles for the Korean Broadcast Station for use at the 1988 Olympic Games in Seoul, Korea . . . Broadcast Electronics of Quincy, 1L has received a \$135,000 contract from Radio Free Europe/Radio Liberty to supply 110 3000 Series Tape Cartridge Machines and accessories . . . Century Precision Industries has acquired Los Angeles-based equipment case manufacturer Stanley Cases . . . Also in California, Johnston Broadcasting has sold KMBY-FM of Seaside to C&C Communications for \$1,100,000.

Ampex is offering a free ADO 2000 to buyers of its AVC "Super" Series production switchers. To receive an ADO, the customer must order the switcher by November 15 and pay list price . . . WLBT/TV-3 of Jackson, MS recently purchased Shook's Omega van Model 10-20 for ENG and location work Microdyne Corp. has received a \$500,000 order from M/A-Com for 3.7-meter Ku-band television receive-only antennas Soundcraft has sold a TS24 console to Saturn Sound of New York City. The console is a fully-automated 40-channel TS24, the first of its kind to be sold in the Manhattan area.

Positive Video of Orinda, CA has installed a Grass Valley component switcher into the facility's multiformat editing suite . . . In New York City, Compugraph Designs recently installed an Abekas A-62 Digital Disc Recorder to its 3D animation system Allied Film & Video of Detroit has introduced EFLM/CTAP (Edit Film/Conform Tape), a process that blends film and video production and post-production techniques, does not require the presence of the producer or the editor during the video conforming stage, and results in a one-inch master Domain Telemedia, Carol Stream, IL has added its fourth postproduction suite that features a CMX

3400 Phase Two computerized editing system and a latest revision ADO for special effects . . . National Video Center/Recording Studio of New York City will renovate its Edison Hall, adding a Solid State Logic SL 6000 E console, two Otari 24-track recorders, and Ampex ATR-100 recorders . . . Needham Heights, MA's Multivision now offers four full-time networkquality ENG crews, each with a complete ENG/EFP rig, as well as three one-inch edit rooms and duplication facilities Roscor Video Rentals was on hand at the recent Farm Aid concert, supplying two separate equipment packages and crews to tape 18 hours worth of interviews for MTV and VH-1.

Fuji Photo Film U.S.A. will move its corporate headquarters from Manhattan to Taxter Corporate Park, Elmsford, NY by early next spring **Peter Dahl** has moved into new facilities at 5869 Waycross Avenue, El Paso, TX 79924 (915) 751-2300 **Peirce-Phelps** has moved its western office from Santa Ana to 575 Anton Blvd., Costa Mesa, CA 92626 (714) 432-6305 San Francisco's **Aurora Systems** has opened two regional sales offices in Wantagh, NY (516/783-3650) and Atlanta, GA (404/365-0844).


Among the personnel changes this month. Michael Brinks has been appointed sales manager for the Equipment Sales Division of **Television Associates** . . . At **RCA Broadcast**, Nick Hudak, Richard Boyland, and James Gimbel have been appointed director of domestic sales, manager of marketing operations, and manager of marketing programs, respectively . . . **Lake Systems** has appointed Walter Kelly VP of Audio-Video Sales.

Audiotronics has promoted G.C. Oyama to assistant vice president, New Product Development . . . At Fortel, George Wicker has been named southeast sales manager . . . Broadcast Electronics has selected Bill Harland as its national sales manager, RF products . . . At AKG Acoustics, S. Richard Ravich has been appointed VP and general manager . . . Herman Schkolnick is now the new director of marketing and sales at Panasonic.

ADVERTISERS INDEX

Circle No.	e Manufacturer	Page No.
143 117 161 174 145 133 151 164 152 141 137	Acrodyne Adams Smith A.F. Associates Products Agfa-Gevaert Inc. Alden Electronics Alpha Audio Ampex AVSD. Ampex MTD. Applied Research Technology Asaca Corp. of America AT&T Audio Technica USA, Inc. Audio Technologies Inc, Auditronics, Inc	76 23 101 102 80 61 .87 105 86 .72 .66
	Belar Electronics Lab. Inc Bryston Manufacturing Ltd	
126 142 168 146 149 118 110 185	Camera Mart, Inc	43 75 122 .81 .84 .24 .16 .iion .126 .56
125 123 171 132 169	Datum Inc	30 115 . 58
122	Eastman Kodak	8-29 107
	Fidelipac Fujinon Creative Services	. 1
138 144 178 154	GML America Inc Grass Valley Group, Inc. Grass Valley Group, Inc. Great Lake Chemical Corp	
119 153 135	Harris Broadcast Products Div Hitachi Denshi American Ltd Howe Audio Productions, Ltd.	. 88
134 158 115 128 BM/E	Ikegami Electronics USA, Inc. Ikegami Electronics USA, Inc. Integrated Technologies Inc. Intergroup Video Systems Div.	95 21

Circ No		age Io.
111	U.S. JVC Corp 17	7
1 8 0	Kintek	1
148 136 1 5 5 124	Leitch Video Ltd 65 Lines Video System 92	5 2
170 173 176 113 163 182 109 106 107	3M/Magnetic Tape Div.33-40Maxell Corp of America102Merlin Engineering102Merlin Engineering115Microdyne12Microtime, Inc12Microwave Filter Co. Inc.125Midwest Corp15Mitsubishi Pro Audio Group5Moseley Associates, Inc12	3 2 9 9 4 5 5 9
129 150 165	5 5	5
179 131		
157 121 184 159	Panasonic/Industrial.2Potomac Instruments.12	7 6
175	Quantel . 12	0
1 12	Ross Video Ltd	8
160 11 6		
127 	Shure Bros Inc.44Solid State Logic55Solid State Logic55Solid State Logic55Sony Broadcast2-Sony Pro Audio46-4Sony Pro Audio11Stantron96Studer Revox America, Inc. Cover	4 1 3 5 3 7 1 6 2
104 172 101	Telex Communications 6	
	Ward-Beck Systems, Ltd Cover	4
105	Yamaha Combo 6-	7



To renew your FREE SUBSCRIPTION to BM/E or to obtain your own personal copy each month, please fill out completely the card on right AND RETURN TODAY!



Vidifont[®] Graphics V. Performance that's picture perfect.

Picture crisp, clean, coordinated graphics that capture attention, provide information and create a distinct perspective that sets you apart.

Picture the Vidifont Graphics V. Combining the features and functions of character generation, graphics, animation and information displays into a single integrated system. All the creative tools you need for news, dial-up services such as satellite weather and sports, commercial spots, promos, elections and special programs. Vidifont Graphics V allows multiple-user access of up to eight channels. On-line creativity is combined with off-line input, making it easy to update and display new information.

Vidifont. The picture of performance in over 500 TV and production studios around the world. Call or write Thomson-CSF Broadcast, Inc., 37 Brownhouse Rd., Stamford, CT 06902. Tel. (203) 965-7000. TWX (710) 474-3346. Telex 6819035-Answer Back 6819035 TCSB UW.

🙏 THOMSON-CSF BROADCAST, INC.

MASHINGTON 257 REDSKINS 257 MIAMI DOLPHINS 177







