BROADCAST engineering



KCBS Electronic Newsroom

Edit Controller Roundup

Digital at KQED



High marks in everything

The ratings are in on our ST Series AM/FM Broadcast Consoles—and they're number one. They rate high for versatility, reliability and overall excellence.

But we know that even the finest products can be made better—that's why we've introduced the new ST Series II. These new consoles incorporate even more features to insure greater capability and performance.

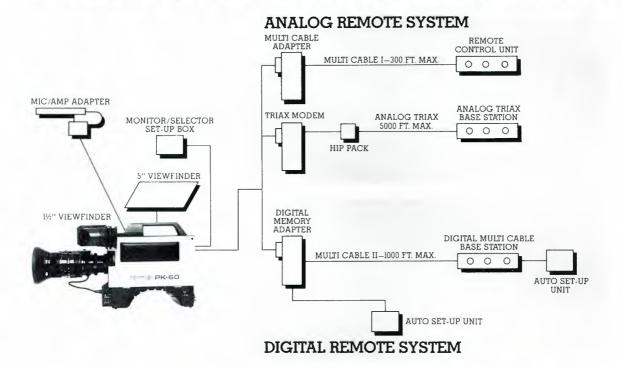
The new ST consoles offer a series of modular frames that can be equipped to meet your specific needs. A wide range of input, output and signal processing modules is available to cover your present requirements and provide for future expansion.

At ADM we're never content to stand still—the new ST Series II consoles are impressive proof of that. We're so confident of their excellence that they're backed by an exclusive 5-year warranty.

Contact us now! ADM Technology, Inc.—<u>The Audio Company—</u> 16005 Sturgeon, Roseville, Michigan 48066. Phone (313) 778-8400. TLX 23-1114. West Central Sales Representative, Gordon Peters. Phone (817) 467-2990. West Coast



MEET THE SMALLEST, LIGHTEST, MOST VERSATILE ENG/EFP BROADCAST COLOR CAMERA. THE PK-60 FROM TOSHIBA.



Introducing Toshiba's PK-60 ENG/EFP Color Camera. These drawings tell the story of the camera's digital and analog modularity. It features a separate digital memory with an internal microprocessor, an automatic setup unit with an 8-bit microprocessor, a digital base station and triax/wireless transmission with base station. The monitors also detail the PK-60's very modest dimensions.

But what the drawings and monitors don't tell you is that on top of all this you get a camera that offers amazing stability thanks to some advanced new circuitry plus unbeatable overall performance and Toshiba's unsurpassed quality.

And with all these new digital features, along with dimensions and weight that beat them all, the PK-60 is priced with ENG/EFP cameras offering fewer features. Even better, it's available now.

11.0" long 9.0" high 3.7" wide

20.6 watts 9.2 lbs.

Digital Analog Modularity



TOSHIBA

In Touch with Tomorrow

Toshiba America, Inc. Broadcast Electronic Systems Division 292 Gibraltar Drive/Sunnyvale, CA 94086/(408) 734-9172

Circle (2) on Reply Card

BROadcast engineering

The journal of broadcast technology

July 1981 □ Volume 23 □ No. 7

- 4 FCC Update
- 6 News
- 10 The low-power freeze and how to deal with it.
 By Harry C. Martin, partner, Midlen & Reddy, Washington, DC
- 20 KCBS: The electronic newsroom


 By Larry D. Cooper, associate director, News and Programming, KCBS, San Francisco
- 26 Videotape edit controller roundup By Art Schneider, post-production consultant; Carl Bentz, engineer, KCPT, Kansas City, MO; and Bill Rhodes, editorial director.
- 44 Sony unveils its High Definition Video System
- 52 Digital audio: A KQED experience
 By Fred Krock, technical supervisor, KQED, San Francisco
- 54 Digital video: Working toward a worldwide standard
- 58 PRC '81: A conference replay
 By Brad Dick, chief engineer, KANU, Lawrence, KS

Field report

- 64 Digital Automatic Video Measuring:
 The Tektronix 1980 ANSWER
 By Les Dunn, assistant chief engineer, KBTV, Denver, CO
- 72 Advertising Sales Offices
- 75 People
- 76 New Products
- 77 Index of Advertisers
- 79 Classified

©Copyright 1981, by Intertec Publishing Corporation. All rights reserved. Material may not be reproduced or photocopied in any form without written permission of publisher.

BROADCAST ENGINEERING (USPS 338-130) is published monthly by Intertec Publishing Corporation, 9221 Quivira Road, P.O. Box 12901, Overland Park, KS 66212. Postmaster, return form 3579 to the above address.



THE COVER this month shows members of the KCBS staff using their computerized newsroom system.

- A. Jim Cullen, editor, lines up his stories for an upcoming hour newscast.
- B. Larry Cooper (right), and Clancy Kasell discuss the program log.
- C. Two character sizes are available to suit the needs of the system operator.
- D. A desk assistant can assemble the latest updates and can route them to any terminal or booth with a simple command.
- E. Three members of the KCBS news staff at different stages in preparing their airstrips.

The complete story of this station's system is discussed in "KCBS: The electronic newsroom," on page 20.

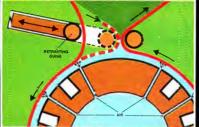
NEXT MONTH

The August issue will be devoted to audio processing for radio and television. There will be a major, in-depth article on audio processing by Bob Orban of Orban Associates. An Equipment Round-up will provide thorough coverage of audio processors that are available. Also included will be a preview of the NRBA Convention scheduled for Hollywood, Florida.

Hitachi-5 Competition-O

That's the score in one-inch VTR technology.

We've gone the first generation of TYPE Cn achires five better...to help you get a I the potential of one-inch out of your video installation. Here's what the compet tion doesn't give you.



eliminates head contact in shuttle/standby mode

Retracting Tape Guide

Retracts for imequalled case of threading; repositions with one micron accuracy for up to two million threadings. Provides the reliability of a quad thread system in a one inch format

2. "PRO" Tape Path

The protective reverse oxide ("PR...") configuration of the tape path means only the video and audio heads toach the oxide surface. All other transport mechanisms guide the tape by its reverse side. Result: noticeably reduced dropouts; longer tape life.

3. Instant Head Replacement Pre-aligned head design permits easy replacement of video heads in three minutes. No adaptors or jigs; nor djust ments required.

4. Audio and Video Confidence The others only let you see what you're taping. We let you see and hear is exy thing being recorded...simultar cousty.

Non-contact Tape Shuttle O System

In shuttle and standby modes, & perides on a cushion of air. Increases her dand tape life immeasurably. Cuts frational

resistance vielding shuttle times of only 80 sec ⋅ ds end to end.

We cou d go on. With impressive features lize microprocessor control; breadcastable slow motion; one-touch souttle and jog: front access circuit boards; at vio spote ise; and on and on. But whe run up the store, when it's already no zon test? S== the Hitachi HR-200, it's equally impressive portable HR-100 model, and compa no i TC-200 Time Base Corrector.



"tage path reduces dropouts · "PR"





Tomorrow's Technology Today

175 Crossways Park West, Woodbury, N. ⁹, 11797 (516) 921 72 00 • New York • Chicago • Los Angeles • Atlanta • Cincinnati • Lallas • Derver • Scalle • Washington, D.C.

Circle (3) on Reply Card



FCC Chairman Mark S. Fowler

Mark S. Fowler was sworn in as a commissioner and assumed the chairmanship of the FCC Monday, May 18, in a ceremony performed by Judge Roger Robb of the US Court of Appeals for the District of Columbia Circuit.

Fowler was confirmed by the Senate May 14. President Reagan designated him chairman, to be effective as soon as he assumed office as a commissioner, at the time Fowler's nomination was sent to the Senate for confirmation.

Fowler was formerly a senior partner in the Washington, DC, communications law firm of Fowler & Meyers. He was legal counsel for communications to the Reagan for President Committee in 1979 and 1980 and the Reagan-Bush committees during the 1980 campaign, as well as the 1975-76 Reagan campaign committee. He headed the transition team that studied FCC operations after the election and also was co-director of the legal and administrative agencies transition group.

As chairman, he succeeds Commissioner Robert E. Lee, who was designated by the President April 13 to serve as chairman until Fowler took office.

Fowler had 10 years of experience in broadcasting before he began practicing law. While still in high school, at age 17, he worked as a part-time announcer, first at station WABR-AM, now WAJL, Winter Park, FL, and later at WHOO-AM-FM, Orlando. He entered the University of Florida, Gainesville, in 1959 and worked as an announcer at WDVH-AM there.

After graduating in 1963, he became a full-time announcer at WKEE-AM-FM, Huntington, WV. From 1964 to 1965, he worked as an announcer and full-time sales representative at WMEG-AM, now WMEL, Melbourne, FL. Entering the University of Florida College of Law in 1965, he rejoined WDVH as an announcer and later became a sales representative, program director and production manager. He received his law degree in 1969

In 1970, he became an associate with the communications law firm of

Smith & Pepper in Washington. With David Meyers, he formed Fowler & Meyers in 1975.

Born in Toronto, Ontario, on October 6, 1941, Fowler had dual citizenship through his mother, a US citizen. He grew up in Orlando, FL, and at age 17 elected US citizenship, which then became retroactive to his birth.



Fowler

Fowler, following the swearing-in ceremony, named the following people to serve on his personal staff: Willard R. Nichols, administrative assistant; Lauren J. Belvin, legal assistant; Jerald N. Fritz, special assistant; and Edward J. Minkel, special assistant for management.

Nichols has served as chief of the FCC's Cable Television Bureau since May 1979. He joined the FCC in 1974 as an attorney-advisor in the Legislation Division of the Office of General Counsel. Between March and October 1977, he was special assistant to FCC Chairman Richard E. Wiley, and between October 1977 and June 1978, special assistant to FCC Chairman Charles D. Ferris. From June 1978 to January 1979, Nichols was in private practice with Kirkland and Ellis, a Washington, DC, law firm. In January 1979, he returned to the commission and served as legal assistant to the Chief of the Common Carrier Bureau. From September 1969 to July 1971, he served in the US Army.

Belvin has been legal assistant to the chief of the FCC Cable Television

Bureau since 1979. She joined the FCC in 1973, and worked in the Cable Television Bureau as a staff attorney in the Certificates of Compliance Division (1973-75) and as a staff attorney in the Policy Review and Development Division (1975-78). In 1978, Belvin became an attorney-advisor in the Legislation Division of the FCC Office of General Counsel, returning to the Cable Bureau in 1979.

Fritz has been associated with the Washington, DC, law firm of Pierson, Ball & Dowd since 1979. He also is an adjunct professor of communications law at George Mason University Law School. In 1975, Fritz served as legal clerk to FCC Commissioner Robert E. Lee, returning to the FCC in 1976 where he served as an attorney-advisor in the Broadcast Bureau's Renewal and Transfer and Hearing Divisions.

Minkel has served as the Deputy Division Chief of the National Oceanic and Atmospheric Administration. National Weather Service Communications Division since 1980. In 1976, he was the Chicago regional manager of the FCC's Safety and Special Radio Services Bureau (now Private Radio Bureau), being named head of that Bureau's Land Mobile Spectrum Management Division in 1977. A veteran of World War II. Korea and Vietnam, Minkel retired from the US Army Signal Corps in July 1976 with the rank of Colonel. He headed the Department of the Army Spectrum Management Division before his retirement.

Station Totals

The commission has announced the following totals for broadcast stations:

	March 31 March 31	
	1980	1981
AM Radio	4558	4609
FM Radio	3168	3315
FM Ed.	1035	1096
UHF Comm. TV	229	239
VHF Comm. TV	517	522
UHF Ed. TV	162	162
VHF Ed. TV	105	106

Broadcast Complaints

A total of 19,894 complaints from the public was received by the Broadcast Bureau in March 1981, a decrease of 2830 from February 1981. Other comments and inquiries of March totaled 953, a decrease of 1319 from the previous month.

DATAMETRICS TOOK THE TIME TO LISTEN TO YOUR TIME CODE NEEDS



Nobody knows better than production engineers how important equipment flexibility is in the efficient use of SMPTE Time Code. So Datametrics listened to engineers, and designed a comprehensive line of time code equipment to meet every need.

Rugged portable code readers. Highly legible displays. Low-profile readers and generators. Even comprehensive systems that incorporate complete generate, read and video display capabilities in one compact case. Datametrics has the package you need, but that's only the beginning.

Even our most cost-effective units incorporate features you'd expect to find on higher priced models.

For example, Datametrics' lowest cost studio code reader offers video insertion capabilities for monitor viewing and code burn-in to work prints. And we added options that offer even greater flexibility ... at lower cost.

But we didn't stop there.
Datametrics leads the industry in innovative features that greatly extend the potential of time code. Our newest code reader offers automatic segment duration calculation. Video titling capabilities. And it decodes and displays Time and User data ... simultaneously.

Contact Datametrics. From basic time code management to the most technically advanced

computer-compatible systems, we make time code work to your advantage. Time after time after time.

Ask for a free copy of the new SMPTE Time Code Handbook, and learn how to make more effective use of time code in your facility.



Datametrics Inc. 34O Fordham Road, Wilmington, MA C1887 Tel. (617) 658-541O/TWX: 71O-347-7672

Circle (4) on Reply Card

26 countries agree to videotext standards

Following extensive discussions, the 26 member countries of the CEPT (European Conference on Posts and Telecommunications) have reached agreement on a unified approach to videotext (viewdata) standards.

The following is the text of a statement issued jointly by British Telecom, Direction General des Telecommunications and the Deutsche Bundespost, which represented British, French and German interests at the meeting.

"The Telecommunications Commission of the CEPT meeting in Innsbruck has agreed on a recommendation describing a unified standard for basic alpha-mosaic videotext. The existing European systems, namely the British Prestel system, the French Teletel system and the German Bildschirmtext system, have been merged into a single standard which incorporates the advantages of each of them. The new system has a high degree of compatibility with these existing systems and incorporates features which enhance the behavior of these systems. This result, which is the culmination of technical discussions over a period of three years, especially in CEPT, is a major achievement for European cooperation."

The two internationally recognized viewdata display systems in current usage are termed alpha-mosaic, because displays are constructed using a mosaic of dots, and alphageometric because displays are constructed using geometric drawing elements such as diagonal lines, arcs and circles. The two recognized standards pertaining to the alphamosaic technique are those employed by UK's Prestel service and France's scheduled Teletel trial.

The variant employed by Prestel and by most of the world's trial systems uses "spacing serial attributes." This means that any change of attribute, for example, color, flashing or height, takes up a character location on the screen that generally appears as a space.

The alternative alpha-mosaic method employed by Teletel uses a "parallel attribute" method whereby each character, when stored in the terminal, carries its own attributes thereby usually avoiding the need for an intervening space on the display. However, the Teletel transmission coding system does not provide the editing flexibility or interactive and dynamic frames that Prestel's serial

method allows.

The newly agreed standard specifies how a future generation of alphamosaic viewdata terminals will be capable of combining the best features of both systems. A terminal built to the new standard will have the capability of receiving serial and parallel transmission codes and will not require a space on the screen when attributes change. The new terminals will receive the existing Prestel and Teletel codes in addition to a number of more advanced features that are not possible with current Prestel terminals.

Developments to open **North American** videotext marketplace

With technical capability between the French and Canadian videotext systems already achieved, officials from both systems have signed a new agreement for worldwide development of Antiope (French) and Telidon (Canadian) teletext and videotext systems and products along compatible lines.

The agreement was revealed at Videotex '81, where earlier AT&T had unveiled its own videotext system, which is compatible with both Telidon and Antiope. This announcement was made by Jean Guillermin, general manager of Telediffusion de France (TDF), and Francis Thabard, deputy director of Directorate for Telecommunications (DGT).

The Antiope broadcast teletext system has already been adopted in the United States by three major commercial broadcasters: CBS, NBC and Group W (Westinghouse). The broadcasters are part of a large teletext trial in the Los Angeles and San Francisco

French executives said that this important trend toward clarification of the standards for North America, together with European recommendations, will open the marketplace to fair competition. They said they believe that the Antiope-based systems and products will be instrumental in bridging the North American and European markets for broadcast teletext and interactive videotext services.

French manufacturers said that they were well-prepared to take advantage of this breakthrough on standards because of Antiope's capability of being extended, offering a full range of products from the low-cost and mosaic terminals to the most sophisticated alphageometric and picture terminals.

BROADCA

Editorial, advertising and circulation correspondence should be addressed to P.O. Box 12901, Overland Park, KS 66212 (a suburb of Kansas City, MO); (913) 888-

EDITORIAL

Bill Rhodes, Editorial Director Rhonda L. Wickham, Managing Editor Karen Arnhart Booth, Associate Editor Mary Thornbrugh, Editorial Assistant Pat Blanton, Directory Editor

Dudley Rose, Senior Art Director, Joy Viscek, Art Director

TECHNICAL CONSULTANTS

Dennis Ciapura, Technology Howard T. Head, FCC Rules Harold L. Kassens, FCC Rules Donald L. Markley, Facilities Art Schneider, A.C.E., Post-production

CORRESPONDING ASSOCIATIONS

American Society of TV Cameramen Association for Broadcast

Engineering Standards National Association of Broadcasters National Radio Broadcasters Assn.

CIRCULATION

John C. Arnst, Director Evelyn Rogers, Manager Dee Manies, Reader Correspondent

ADMINISTRATION

R. J. Hancock, President Cameron Bishop, Publisher

ADVERTISING

Mary Birnbaum, Production Manager

Regional advertising sales offices listed near the Advertiser's Index.

American Business Press



Member. Business Publications Audit of Circulation



BROADCAST ENGINEERING (USPS 338-130) is published monthly by Intertec Publishing Corporation, 9221 Quivira Road, P.O. Box 12901, Overland Park, KS 66212. Postmaster, return form 3579 to the above address

BROADCAST ENGINEERING is edited for corporate management, engineers/technicians and other station management personnel at commercial and educational radio and TV stations, teleproduction studios, recording studios, CATV and CCTV facilities and government agencies. Qualified persons also include consulting engineers and dealer/distributors of broadcast equipment.

SUBSCRIPTIONS: BROADCAST ENGI-NEERING is mailed free to qualified persons in occupations described above. Nonqualified persons may subscribe at the following rates: United States, one year, \$25; all other countries, one year, \$30. Back issue rates, \$5, except for the September Buyers' Guide issue, which is \$15. Rates include postage. Adjustments necessitated by subscription termination at single copy rate. Allow 6-8 weeks for new subscriptions or for change of address. Controlled circulation postage paid at Kansas City, MO.



©1981. All rights reserved.

Intertec Publishing Corp.



And when it comes to Tape Equipment products, it's Telex

Write us today, and we'll tell you why.

Quality products for the audio professional



TELEX COMMUNICATIONS, INC.

9600 Aldrich Ave. So., Minneapolis. MN 55420 U.S.A. Europe: 22, rue de la Légion-d'Honneur, 93200 St. Denis, France

Circle (76) on Reply Card

If we had set out to give you only the features our competition gives you, this is where we'd be today.



Most VTR units give you only a fraction of the features you might want from a video tape recorder. So we didn't stop where our competition did. We kept on adding features. Until we developed the most versatile 1" machine on the market.

Compare the 3M TT-7000 VTR and NTC-10 Time Base Corrector to the competition. Nobody puts together more of the features you want than 3M. And once you see our unit, we think you'll agree that buying anything else is like getting half a machine.

The 3M TT-7000 Video Tape Recorder gives you:

- Auto track following (ATF) ¼ reverse through 2x forward (optional).
- Video and sync confidence heads.
- Three channel audio confidence heads.
- Video sync channel.
- All DC motor and servo tape transport.
- 19" rack mountable with full dust cover.
- Front panel plug-in modules.
- Frame accurate insert and assemble editing.
- Dual tape timer with zero memory.
- Tape speed override on front panel.
- Stop tone and cue-up (0, 3, 5, 7 sec. preroll).
- Contact closure and TTL external interface.
- Variable speed forward/reverse shuttle.
- Still frame jog.
- Autochroma and color framing.
- Audio 3 record in play mode (built-in speaker).
- Instant stop action from play or slo-mo (with ATF option).
- Instant audio bias level adjust.
- Video level calibrate marker.
- Preset/Manual tracking select on front
- Fixed precision rabbited drum tape
- And low RF, high temperature and low voltage alarms.

Our Time Base Corrector comes complete with its own list of standard features:

- Sixteen line correction window.
- Ten bit quantizing.
- Four times subcarrier sampling.
- 65 dB signal-to-noise ratio.
- Velocity compensation.
- Digital one line drop out compensator.
- Compact size (8¾" high by 17½" deep by 181/2" wide).
- 45 pounds total weight.
- Portable cabinet or rack mountable.
- And front panel plug-in modules.

Add it all up, and you've got the most complete VTR/TBC package on the



market. For a free demonstration, call (612) 733-7914 or write 3M/Mincom Division-Video Products, 223-5E 3M Center, St. Paul, MN 55144. In Canada contact 3M Canada, Inc., P.O. Box 5757, London, Ontario, N6A-4T1. In Alaska contact 3M Company, 5331 Minnesota Drive, Anchorage, AK 99502. Get the complete picture.

3M Hears You...



The low-power freeze and how to deal with it

By Harry C. Martin, partner, Midlen & Reddy, Washington, DC

The FCC imposed its low-power "freeze" April 9, 1981. Until further notice, applications for new TV translator and low-power stations may not be filed. Pending UHF applications already accepted for filing will be considered mutually exclusive, and ineligible for further processing, if, translator-to-translator, they do not meet the mileage separation standards for full-power TV stations. Applications that were on file before the April 9 freeze will not be put on cutoff lists until the freeze ends. The freeze applies to all communities that receive two or more Grade B TV services.

The commission's April 9 order constitutes a de facto reversal of the FCC's decision of September 9, 1980, to begin interim processing of lowpower TV applications. This is its effect because only a handful of the UHF low-power applications now cutoff satisfy the full-power TV mileage separation requirements (and related

UHF taboos) applicable during the

Under these interim spacing standards, an application for a low-power station on Channel 60 at Denver is now "frozen" if there also is pending an application for the same channel at any location within 155 miles of the Denver applicant's site. This is true regardless of the fact that the Rocky Mountains may geographically separate the two sites. Under these standards, most of the applications now cut off are mutually exclusive with at least one other application and will not be processed until after the low-power rulemaking is concluded.

Why a Freeze?

The reason for the freeze is the commission's inability to deal with almost 5000 applications that were filed in response to its September 9 invitation. There are only three FCC staff engineers assigned to the job of reviewing all the applications. Because the Notice of Proposed Rulemaking in the low-power docket did not set interim translator-totranslator mileage separation criteria, the only way the commission could decide who is mutually exclusive with whom would have been for the three engineers to review manually each of the applications and estimate its interference potential vis-a-vis the

Such case-by-case processing worked well when the FCC had only a handful of existing translator stations and pending proposals to take into account at any given time. Applicants generally knew at the outset who to protect, and did so. But with 5000 proposals on file, the system has broken down. No one knows whom to protect, and the commission has vet to offer any guidance. Waivers for protection to existing full-power stations are not available because there are too many cases to consider. As a result, no processing of applications has even been attempted. For the past few months, the FCC's 3-man engineering staff has been spending most of its time just logging in the 5000 applica-

The FCC's "Solution"

The commission plans to deal with



Cinema Products' unique film/video camera prompting system: low-cost, compact, light-weight, easy to set up and simple to operate!

> ■ Bright, easy-to-read script. Ultra-silent operation. ■ The Camraprompter* utilizes a clear acrylic optical flat (set at a 45° angle in front of the camera lens) which acts as a mirror reflecting the back-lit script "scrolls." The system functions with virtually no light loss to the lens.

A small remote control unit provides continuously variable speed control (forward or reverse). Permits convenient self-pacing by "on camera" subject. Script can also be easily read and controlled from the side of the Camraprompter unit.

Entire system is powered by standard 12V battery pack or belt.

For further information, please contact:



2037 Granville Avenue, Los Angeles, California 90025 Telephone; (213) 478-0711 • (213) 477-1971 • Telex: 69-1339

Patents pending





Picture shows Model 5462/16 TV Audio Console.

Surprise!

Neve TV audio consoles are surprisingly price competitive and often available on short delivery. In addition to attractive pricing, Neve can offer you the best selection of purpose designed TV audio consoles to suit your

application. We pride ourselves on building the finest products in the world, which are simple to operate with unequaled technical performance and reliability. And we are the only console supplier with factory sales and service offices coast-to-coast, in New York (Connecticut), Nashville, Los Angles and Toronto. Please write or call for our comprehensive TV audio console information package, so you can put Neve in your budget now. You'll be joining the Neve world of excellence!

Rupert Neve Incorporated Berkshire Industrial Park, Bethel, Connecticut 06801 Tel: (203)744-6230 Telex: 969638 Rupert Neve Incorporated 7533 Sunset Blvd., Hollywood, California 90046 Tel: (213)874-8124 Telex: 194942 Rupert Neve Incorporated P.O. Box 120907, Nashville, Tennessee 37212 Tell (615)385-2090 Rupert Neve of Canada, Ltd. 2721 Rena Road, Malton, Ontario L4T 3K1, Canada Tel: (416)677-6611 Telex: 983502 Neve Electronics International, Ltd. Cambridge House, Melbourn, Royston, Hertfordshire, SG8 6AU England Tel: (0763)60776 Rupert Neve GmbH 6100 Darmstadt Bismarckstrasse 114, West Germany Tel: (06151)81764



All Wireless Microphones Are Not Created Equal

This One is a Telex

Wireless mics aren't new, and sometimes it seems as if all systems are basically the same. However, Telex and its Turner and Hy-Gain divisions have combined their 100 years of cumulative experience in microphone, antenna and rf development to produce a DUAL DIVERSITY WIRELESS SYSTEM THAT COSTS AS LITTLE AS SINGLE ANTENNA INSTALLATIONS. The FM receiver can be operated with one or two antennas. When two antennas are used, a unique automatic phase summation network (patent applied for) provides superb dual diversity reception.

The Telex wireless sounds as good as a hard wired mic, offers plenty of options and is economically priced. If you're interested in a wireless system that is more than equal—write us today for full specifications.

Quality products for the audio professional



TELEX COMMUNICATIONS, INC.

'9600 Aldrich Ave. So., Minneapolis, MN 55420 U.S.A. Europe: 22. rue de la Légion-d'Honneur, 93200 St. Denis, France.

Circle (8) on Reply Card

Low-power

the low-power problem in a series of steps that will permit a small number of applications to be granted during the next year, but which will cause delays of many years in the processing of most of the others.

The first step will be the issuance of a new notice of rulemaking in which translator-to-translator mileage separation standards will be proposed. According to the staff, this will be published in June or July. It is hoped that before the end of the year, final mileage separation criteria will be adopted. Then, the previously cut-off applications that failed to meet the full-power TV separations, but which comply with the new, less strict separation standards, will be pro-

It must be recognized, however, that most mutually exclusive applications now pending involve proposals for a single location. Consequently, only a few applications not granted under the full-power (for example, 155-mile, etc.) separation requirements will become eligible for grant when shorter spacings are adopted. The remainder of the applications will remain in pending status because no action on those that are mutually exclusive will be taken until after comparative criteria are adopted.

Post-freeze conditions

The commission may or may not lift its April 9 freeze at the time it adopts translator-to-translator mileage separation criteria. This is only of academic interest, however. All the remaining pre-freeze applications not previously dealt with will be placed on cutoff lists and processed before any new applications will be considered. If you filed before April 9, 1981, the date for facilities not previously cut off, your application probably will be cut off some time in 1982. But if someone then files an application that conflicts with yours, your application will be put on indefinite hold until comparative standards are adopted.

It is unlikely that the commission will be able to deal effectively with mutually exclusive TV translator and low-power applications in the foreseeable future. The comparative criteria and procedures now proposed are controversial. Certainly they will be challenged in court by those who end up with a comparative disadvantage.

Even if comparative criteria and procedures were adopted tomorrow, there is no way the commission could

The New

Improved In Four Important Ways!

No. 1 Cart Machine

Today, one out of every two broadcast cartridge machines purchased worldwide is an ITC Premium Line machine. Now, four new features make this first-choice line an even greater value.

Improved Frequency Response

The head is new. The open-faced design is cylindrically shaped rather than hyperbolic. MuMetal laminations are surrounded by epoxy filler impregnated with aluminum oxide particles for shielding and durability. Core windows are wider than conventional designs. The end result is

greatly improved frequency response without low end humps and bumps.

New Cart Hold Down



New Head Design

Removable Head Module

True center pivot design. Azimuth. zenith and height adjust independently. Locking one does not affect the others. Steel ball pivots and longer azimuth arms permit finer tuning.

Improved Tape-Head Alignment

New cartridge positioning system assures precise, rigid alignment of tape to head even when insertion is hurried or careless.

Long-Life Pressure Roller

The 525K pressure roller offers twice the pulling power and extended life. Tolerates

common cleaning chemicals. Holds its durometer even in high humidity.



New Pressure Roller



New Removable Head Module





To place a no-risk order **CALL TOLL-FREE** 800-447-0414

From Alaska, Hawaii, Illinois call collect; (309) 828-1381)

Circle (9) on Reply Card



International Tapetronics Corporation, 2425 South Main Street, Bloomington, Illinois 61701

LPTV support: A note of caution

By Donald A. Markley, facilities editor, D. L. Markley & Associates, Peoria, IL

administer them. There are only four attorneys assigned to process the 5000 applications now pending. These persons cannot possibly even read all 5000 pending applications and related pleadings, much less evaluate them. Thus, meaningful progress in processing mutually exclusive low-power proposals will not occur until the commission establishes workable comparative criteria and provides the manpower needed to process contested applications through hearings.

Not since the advent of citizen's band radio has anything brought forth such a crop of self-proclaimed experts and "consultants" as has low-power TV. It seems that many chief engineers, maintenance technicians, system installers and assorted fringe "experts" have decided that this is a good time to enter the consulting field. After all, if no one knows just what a service will be, anyone can claim to be an expert.

The old warning of caveat emptor has never been more applicable than in the case of the current rash of those who would feed off the low-power TV applications. While there are some who are wellinformed and capable engineers, there are many who are not. The low-power TV field will require careful, detailed design for each facility. The problems of impedance match, line loss, antenna pattern, etc., will be the same as for a standard TV station, even though the power level will be lower. In fact, this reduced power level will be the reason for more care to be taken in the construction of some aspects of the facility. These problems demand the input of knowledgeable, experienced engineers.

When shopping for engineering services, examine the background and qualifications of those who would offer such services. Look at formal education and training; evaluate their experience; ask what equipment they have to perform installations if such services are considered; ask if they are registered professional engineers. It is not legal to advertise as a consulting engineer in any state if one is not registered or if registered engineers will not oversee the work and applications. An unregistered engineer performing consulting design services is no different than a lawyer who has not passed his bar examinations. There is need for a minimum level of competence, and one should be suitably cautious.

There are those in the industry who offer technical services who are not registered but do provide highly competent work. These services usually are most involved with installations, field service work and related services - as opposed to heavy design, detailed applications and the more sophisticated requirements of applications for complex systems. These firms provide a needed and valuable service to the industry and do so without the requirement or need for registration. It is not about these firms that we speak, but about those who have now offered design services in this new field.

This is not to imply that a new firm is not acceptable simply because of its newness. This would cast unnecessary suspicion on a qualified individual or firm trying to get started in the consulting business, a difficult enough endeavor in itself. We simply wish to advise those who would enter the LPTV field to be careful in their selection of an engineering firm because it appears that there are those who would offer design services that may not be suitably qualified.







Low-power

Such a commitment is unlikely given the present internal climate at the FCC, where low-power TV is seen by many as another Citizens' Band nightmare. The last hope—a real long shot—is an amendment to the 1934 Communications Act to permit selection by lottery.

Any application that is opposed in a "petition to deny," regardless of the merit of the arguments raised, also will be put on indefinite hold. This is because of the staff shortages mentioned above. Thus, even if you sur-

vive cutoff, you will be delayed indefinitely if a timely petition is filed against you.

Dealing with the Freeze

There are two ways to deal with the freeze other than dismiss the application. The first is to wait and take whatever comes, even though it may take years to process the application. Because the commission is planning to permit translators to originate pay TV and commercials, it may prove to be worth the wait if you eventually secure a frequency. Further, even if a station is mutually exclusive with other applicants, it is always possible

to resolve the conflict and obtain a construction permit through a negotiated settlement. For those who plan to file, but have not yet done so, there at least will be a clearer picture of what is left to apply for once mileage separation criteria are developed and the freeze is lifted.

The second alternative is to use a low-power engineering study as the basis for a regular full-power TV allocation to a community. In many areas of the country, a channel found to be suitable for low-power use under the rules also may meet the separation requirements for a standard UHF allocation. Indeed, the translator-to-TV station separations set forth in Section 74.702(c) (2) of the FCC's Rules are the same as those for new UHF channel allocations in "Zone I" (See Section 73.610(b)).

From start to finish an uncontested TV allocation proceeding now takes less than a year to complete. Thereafter, an application for CP may be filed specifying the same—or better—facilities as previously proposed for low-power use. Even if it takes another year, an unopposed application for a regular TV station probably would be granted in advance of most of the low-power proposals caught up in paperwork described previously.

A key advantage of this alternative is that a regular TV station, regardless of its power and antenna height, must be carried by local cable TV systems. Carriage of low-power stations is not similarly required.

Also, low-power service is secondary to regular service. Thus, if a low-power operator's channel were assigned to the same or a nearby community for use by a regular station, the low-power operator would have to vacate the frequency.

An applicant willing to pay the costs involved may wish to pursue both angles simultaneously and wait to see which one is first to bear fruit. Because the commission will not be adopting multiple ownership rules for low-power TV for some time, a low-power and conventional TV proposal may be pursued at the same time for the same community. Even radio licensees will be able to pursue both angles in some instances, because of the expected end, this summer, to the current moratorium on the creation of new aural-UHF combinations.

Regardless of what one's particular interest in these matters may be, anyone who follows the FCC will continue to find the evolution of low-power TV to be a fascinating study of the government in action. Who knows, maybe the new Reagan-appointed commissioners and their staffs will focus on the problems of low-power TV and find workable solutions.

Case History #437

Electronic News
Gathering is one of
the toughest
environments a
microphone will
ever encounter.
Every mike we've
seen has com-

indestructibility.

Electro-Voice DO56 Shock-Mounted Omnidirectional Microphone

resulting in a final product that doesn't accurately reflect the broadcaster's professional standards. NBC discovered that the DO56 takes the

pushes, the shoves, the rubs and finger taps in stride. And when handling really gets rough, the DO56's unique internal shock mount virtually eliminates the bell-like clang transmitted by other shock-mounted mikes.

Congratulations to the NBC Electronic Journalism Department in New York. You found the solution—the DO56.

For an in-depth description of this and other case histories, get on the Electro-Voice "Mike Facts" mailing list. Write on your letterhead to Mike Facts, c/o Electro-Voice, 600 Cecil Street, Buchanan, MI 49107.


Credit the NBC Electronic Journalism Department/Operations and Engineering in New York for putting the Electro-Voice DO56 shock-mounted omni in the field. Although originally designed as an on-camera entertainment and MC's microphone, N3C found the DO56 to be the microphone that provides an audio signal commensurate with video in real-life crisis situations. In these situations audio often takes a back seat to video,

promised the demand for low handing

noise, fine audio quality and virtual



Circle (12) on Reply Card



"It's not enough to be morning D.J. at K-FAZ radio. No, sometimes I feel like I'm running the Johnny P. Shift School of Broadcasting.

"First, I have to educate Uncle Bobby, my station manager, about PhaseMaster, the first cart machines to electronically eliminate phase shift, so he'd get me one for Studio A. Now ol' Johnny has to teach our fledgling engineer, Connie, about consoles. Until recently she thought a console was something you lean across in a sports car.

"So I take the Big Con to Studio B and I explain the difference between ordinary consoles (like ours) and Ramko's DC controlled consoles. I got my eye on the DC38.

"I carefully explain that our current consoles get all this hum and RF pickup, but Ramko's "silent series" consoles eliminate audio wiring from the inputs to the various controlling elements—and the result is reduced external

interference. I tell her to listen to that sucker hum. Connie wonders if it's humming because it doesn't know the words.

"I tell her all the audio switching and mixing is done through DC control so it's less prone to mechanical malfunctions from scratchy pots or noisy switches. And, it provides more inputs per channel than a mechanically switched type console.

"Also, all the inputs are solid state balanced. No transformers to degrade those sweet sounds I send my fans.

"I go on about how only one pot



is needed to control both left and right channel audio simultaneously, eliminating tracking error. And how I can cue by potting down or by simply pushing a button.

"Then I explain how all the function lights make my job easier by telling me how the console is programmed...about the solid-state VU meters that are faster than a mechanical meter so we can keep a tighter, cleaner sound on K-FAZ.

"You know, I really feel like it all sank in. She went to Uncle Bobby and suggested he order a DC38 for me once she figured out what to do with all the switches and dials from our old console."

All of the 14 different Bamko Research Consoles, single or dual channel, feature DC controlled operation. Get a free two week trial or more information by calling your nearest Ramko sales representative or (916) 635-3600. Collect.

RAMKO



Introducing the only 3/4" time code editing system that performs 20 automatic edits from multiple sources. The Panasonic 700 B-2 Series Time Code Editing System.

Now Panasonic B-2 adds a new unmension to the adds a new di-

speed and accuracy of time code editing with our new 700 B-2 Series Time Code Editing System. The AU-700 editing recorder, the AU-A70 programmable editing controller, and the AU-J10 multiple source adapter. Together they let you do what other time code editing systems don't: Perform up to 20 automatic, multiple-source insert and assembly edits. And the 700 B-2 Series is packed

with outstanding performance features

> The precision of direct drive.



Check out the excellent stability and

precision of the AU-700's direct-drive video head cylinder and capstan servo motor. The superb performance and durability of our crystal-oriented HPF™ heads. All combine to produce an outstanding picture with horizontal resolution of 260 lines color, 330 lines

monochrome and S/N ratio of 46 dB color, 50 dB monochrome. You'll also get an edit with less video noise because video head switching has been moved to the vertical interval so it never shows up in the picture. At the same time, we incorporated DUB IN and DUB OUT connectors with separate Y/C signals and a flying erase head. And to keep that good-looking picture looking good, all circuitry is mounted in a durable annealed aluminum die-cast chassis.

The speed of microprocessors.



Another touch of ingenuity is the AU-700's

microprocessor controls. Designed to work perfectly with the AU-A70 editing controller, they give you the speed, accuracy and versatility of full-logic, modeto-mode switching. The AU-700 will accept SMPTE time code on a separate track or on audio track one as well as standard CTL pulses. And its electronic



Shown from left AU-700 editing recorder, AU-A70 programmable editing controller.

digital tape counter displays LED readouts of CTL pulses in minutes and seconds—even in fast forward and rewind.

Multiple source versatility.



With our AU-A70 editing controller

not only can you generate and read time code pulses, microprocessors let it perform up to 20 time code edits automatically. Add an AU-J10 time indicators are included multiple source adapter and it will accept inputs insert programming and overflow indication. For editing convenience, septiating convenience, septiate address time and lap time indicators are included. The AU-A70's error codes pinpoint any procedural

from two source decks and one live line plus perform A/B rolls. Microprocessors also let you automatically go to specific tape locations. You can also search both ways at speeds of 1/20X, 1/5X, 1X, 2X, 5X plus pause with picture. Other features include program check, program exchange, insert programming and overflow indication. For editing convenience, septime indicators are included. The AU-A70's error codes pinpoint any procedural

errors to avoid incorrectly programmed edits. The AU-A70 can also be used with any Panasonic solenoid-operated 3/4" and 1/2" VHS™ decks. For world-wide versatility, there is a built-in voltage selector that is compatible with 100V / 120V / 220V / 240V AC, at either 60 Hz or 50 Hz.

Total service capability.



When it comes to servicing and maintaining the

700 B-2 Series, Panasonic backs you with a full net-

work of B-2 dealers, equipped with total service capability. Each has the parts and technical expertise that professionals require. For further information, call your nearest Panasonic office: Northeast—(201) 348-7620 Southeast—(404) 923-9700 Midwest—(312) 364-7936 Southwest—(214) 258-6400 West Coast—(213) 655-1111 The new 700 B-2 Series Time Code Editing System. Only from Panasonic.

Panasonic VIDEO SYSTEMS DIVISION

Circle (14) on Reply Card

KCBS: The electronic newsroom

By Larry D. Cooper, associate director, News and Programming, KCBS, San Francisco

KCBS NewsRadio began using a computer to edit and collect its news in August of 1977. The experiment was begun to determine the broadcast benefits of an electronic system that was designed primarily to do away with typesetters in newspapers. Could a modified system serve the constant deadlines of all-news radio and the changing line-ups of TV newscasts?

United Press International enthusiastically joined KCBS in the experiment. UPI rented KCBS files in its New York computer data base and set up two dedicated circuits using current UPI loops. KCBS leased a circuit from American Satellite for the data transmission and terminals identical to those being used in the UPI

In effect, KCBS became a UPI Bureau. The radio station was limited by outages in the many links and its dependence on UPI files only. But it was proved that there were broadcast applications of the system. In fact, although the experiment was slated initially to last only 120 days, KCBS remained with UPI until December 1980. There were many problems with line outages and equipment breakdowns through no direct fault of UPI. But, whenever the system was available, the KCBS staff quickly left their typewriters for the computer terminals.

The UPI experiment gave KCBS a chance to experiment with a computerized newsroom and to research through on-the-job use the features needed for a broadcast newsroom. Fortunately, KCBS and CBS found David Cunningham, a software engineer, and Greg Endsley, a hardware engineer, to help with the project. The two formed Integrated Technology, in Kansas City, with the

primary ambition of developing a broadcast news computer. Close cooperation among KCBS newsroom management, CBS data management and Integrated Technology quickly brought about the design requirements for the new computer.

The first item on a long list of needs was speed. It was essential that the final system give the information from the data base without hesitation. The current system allows retrieval of any item in the data base within one tenth of a second.

Also, the capability of retrieving information from a number of wire services was necessary, as well as from the local input. The new system allows the input of 15 separate wire services or other similar types of input. KCBS needed the text editing capability similar to the current newspaper systems, in order to quickly prepare news for on-air applications. This capability is supplied with the new KCBS computer, allowing the preparation of a 1-hour newscast in approximately one hour. Using typewriters, as in previous operations, it took at least two hours.

Other items desired and obtained in the current KCBS electronic newsroom were message routing and storage, archives filing of major news items, instant access to material used on a repetitious basis (weather forecasts, sports scores, etc.), without the need for an initial directory, bulletin notification at the terminal, a clock on the screen, back-timing and internal scratch pads. KCBS also demanded and received the capability of updating a news story and having that update appear within the air script or line-up before the writer. Also, the computer is capable of typing the supply of tape cart labels used

daily by the newsroom.

In the KCBS computerized newsroom operation, a strong editor occupies a key, pivotal position. However, the computer is basic enough to allow for other types of newsroom management and formats. KCBS inputs AP Datastream, AP TV, AP Broadcast, UPI Broadcast, UPI Datanews, Reuters, Bay City News Service (San Francisco City Wire), and a call-up port for the KCBS bureaus.

The editor reviews the wire reports periodically, selecting material to be used in the newscasts. The editor can select material as desired, generally by subject or category. The information can be taken out to move it out of the current portion of the wire file, which is equivalent to throwing a typed story into the wastebasket. The same procedure is followed with incoming stories from the KCBS bureaus or inhouse reporters.

Using the system

To prepare a newscast line-up, the editor splits the terminal screen, putting the line-up skeleton on one side and the current file of stories being used on the air on the other side. Electronically, copies of each story are transferred to the line-up skeleton. The completed line-up is stored under the writer's initials, the time in which it is to run and its specially designated "instant access" key.

If any story needs to be updated, the editor makes the change and depresses the "update" key. All stories in newscasts and line-ups are changed to reflect the new information. The writer or anchor-writer then calls up the line-up and can retrieve the stories one at a time, rewrite the item (including any sound) and then either store the completed newscast in one



The old manual filing system for newsroom stories. The new updated system replaces both the manual filing system as seen here and in the lower right hand corner the UPI CRT and printout facility.



The latest newsroom facility consists of eight terminals similar to the one seen here (in the foreground) and a distributed processor in the corner of the room. This is one of two stations in the newsroom, each having three terminals. The assistant editor (back to camera) tapes an interview preparing for a new update. Editor Jim Cullen (right) checks a new story on one of the other terminals.



Jim Cullen, editor, selects stories from the current file, building the lineup of stories for an hour-long newscast.



The desk assistant assembles the latest updates in the weather report that will be read in the booth on another terminal. When he's finished with this update, he can route it to any terminal or booth with a simple command.



Wilson Van Alst, KCBS reporter, checks the news wire service for updates on the MGM fire in Las Vegas. As he selects a particular story line to research, he can hit an abstract key and get an immediate abstract of the story to see if he wants to enter it into his news program or make it available to the editor. The abstract, in this case, is the first few lines of the story or the first paragraph as provided to the wire service.



Three members of the KCBS News Staff at various stages in preparing their airstrips, working at one of the two islands. (Note: The wire machines in the background have since been removed.)



Larry Cooper, anchorman, (sitting at the console) and Don Mosley, newsman, check the weather on the CRT. Cooper is reading the latest weather report over the air.



Larry Cooper (right) and Clancy Kasell discuss the program log between commerciais.



For convenience the system operator can select one of two character sizes for terminal display.

KCBS newsroom

of the computer's files or route it to a printer for a hard copy.

The above description explains only the basic operation of the Electronic Newsroom. It required only about three days training for the KCBS staff to learn the system, but mastering it depended on the individual. Some people wanted to know everything the system could do; others wanted only the basics to get a newscast produced. In any case, it worked well for all concerned.

It is safe to claim that the KCBS staff is sold on a computerized newsroom. Morale in the newsroom has improved considerably as the noise level was reduced by the removal of typewriters and Teletypes. With all the wire and current story information at their fingertips, no one can complain about a lack of available information on a late-breaking story. Also, the environment has improved with considerably less dust in the air. Desks are not cluttered with piles of wire copy and carbons.


The computer has allowed greater control by the editor, who can now be constantly aware of what is being generated by the wires and reporters.

The editor can even check progress on stories and newscasts. Closer culling of the wires by the editor has prompted KCBS to consider the need for fewer wires than are currently be-

The text editing functions allow for better use of personnel. With writers and anchor-writers spending less time with the mechanics of a newscast, they can concentrate on a better product. However, KCBS discovered that, initially, system-users tend to use it as they would use an electronic copy machine, but this attitude disappears with user confidence.

Introducing...

The New Dimension In Lighting Control



Technology Advances



Early station operation at KCBS. Note phonograph for broadcasting music and early instruments for power measurement.



The plaque dedicated to station KCBS, San Jose, in 1959 by the San Jose State chapter of Sigma Delta Chi.

The May 1979 issue of BE was a historical salute to broadcasting. On page 98 of that issue, the above two photos were included to commemorate the founding of the world's first radio station, "Doc" Herrold's station, to which KCBS traces its lineage.

MOBILE TELEVISION UNITS

If your future plans include a mini-van, a full scale production truck, or something in between, Lerro can develop your ideas into a complete television production vehicle. An experienced

staff designs and engineers into your vehicle the needs of authorized representatives for leading manufacturers, Lerro provides turnkey installations of state of the art technology anywhere in the continental United States. To find out more about Lerro and how they can provide your mobile unit, contact Bob McTamney at (215) 223-8200.



COMMUNICATIONS SYSTEMS DIVISION 3125 North Broad Street, Philadelphia, PA 19132

Serving the Continental United States

Adding up Cetec's CP/FM antenna score

It's a score of years - more than 20 years of design and performance progress in CP/FM signal transmission. Now we offer the entire antenna range, from very low to very high power. Omnidirectional or directional; with radomes or deicers; very well-built and carefully tested; and with Cetec's two-year warranty.

For the ultimate in CP/FM antenna performance, Cetec also performs pattern optimization.

When it comes to CP/FM, CP/TV or HP/TV transmitting antennas, Cetec has the best score in broadcasting!



Cetec Antennas

6939 Power Inn Rd, Sacramento, CA 95828 (916) 383-1177 Telex: 377321 Circle (16) on Reply Card

Cetec CP/FM star performer.

KCBS newsroom

Ancillary newsroom personnel are now used to a higher degree of efficiency. With the computer taking care of the wires and label printing, these people can be used for more closely targeted items relating to the final news products: elements such as police beat calls, initial phone interview contacts and, in some cases, actual story preparation.

Morale vs. cost

The improvement in morale and working conditions is considerable, but, for those who are faced with management demanding a hard cost savings with the use of the computer, the results are less tangible.

There is a considerable savings by not using the wire service printers. Paper costs plummet dramatically, as do charges for machine copies. Although it could be argued that fewer personnel are needed as efficiency improves, the KCBS newsroom management prefers to allow personnel now on the job the luxury of taking more time to develop their product-be it a news story, feature or newscast.

The computer costs can be argued on a competitive basis. Just the simple process of getting a bulletin on the air or the latest information on a story quickly, gives the listener the perception that indeed the news does break on KCBS. For example, without the use of computers, bells ring when a

bulletin breaks on the wires. The desk assistant goes to the wire room and looks for the wire that rang. When the story is printed on the wire machine, the desk assistant takes it to the editor. The editor approves the story for air. It is rushed to the booth and read by the newscaster.

With the KCBS system, the bulletin breaks on a wire service high-speed circuit directly into the computer. Every terminal screen flashes the bulletin alert. The newscaster hits the bulletin key, and it is on his screen in one tenth of a second. Using a similar method involving category and slug lines, KCBS scored a 10-minute beat on the competition in the Duran-Leonard fight.

The system is designed to allow its use in TV newsrooms with the addition of several TV-related forms within the software.

Being at the forefront of the computerized broadcast newsrooms has been an exhilarating experience for the staff and management of KCBS. Their experience can be an asset for the industry.

There are several computer systems now available for the broadcast newsroom. When looking over the various systems, keep in mind the KCBS experience and look to the end product-not just the wonderment of using a computer. The individual reporter and writer still produce the newscast, but the computer can be used to enhance that product.


KCBS Open House





Following NAB '81 in Las Vegas, KCBS held an open house to celebrate the operation of its electronic newsroom. In photo A, Emerson Stone, (left), vice president of Radio News, CBS News Department, and Ray Bennett, vice president and general manager of KCBS are shown joining in the festivities. In photo B, Dixie Mitchell-Clow, KCBS writer, describes word processing capabilities at the console of the KCBS electronic newsroom terminal.

Compare



you to compare the newest member of the KY family of 3-tube color cameras to any other camera you may be thinking of...and to others you may have eliminated because of their high prices.

COMPARE **PERFORMANCE:**

The KY-2700 holds registration specs to a tight 0.1, 0.2, and 0.4%, for crisp clean pictures. That's stability!


The KY-2700 has dual-edged vertical and horizontal contour correction for the detail and sharpness you require, 500 lines resolution, and for virtually noisefree video, 54db signal to noise. That's performance!

COMPARE FEATURES:

A fast, 14:1 Servo zoom lens, Automatic Beam Control (ABC), Automatic White Balance with memory, Automatic Black Stabilizer circuit (ABS), a low 18 watt power consumption for extended battery operation, "Instant On"

© 1981, US JVC Corp TV reception simulated

The new **(Y-2700**



That's a lot.

COMPARE VALUE:

No other professional 3-tube color camera can match these specifications at a price even near the KY-2700.

That's a pleasure. Compare it at your JVC Professional ideo Dealer NÓW! For more information,

call toll-free 800-821-7700, Ext. 7005.

(in Missouri, 800-892-7655, Ext. 7005) Or write US JVC Corp., Dept. BE7/8t 41 Slater Drive, Elmwood Park, NJ 07407. Available in Canada from JVC Canada, Inc., Ontario.

Your choice. Now. US JVC CORP.

Circle (17) on Reply Card

Videotape edit controller roundup

By Art Schneider, post-production consultant; Carl Bentz, engineer, KCPT, Kansas City, MO; and Bill Rhodes, editorial director.

In researching new edit controllers. the authors visited manufacturers displaying equipment at NAB '81/Las Vegas in April. The following roundup includes reflections on trends occurring in the industry as seen at NAB '81, as well as descriptive information about the product.

Data from specific manufacturers may be obtained by using the reader service card.

The 1981 NAB equipment exhibits brought out many new innovations in edit controllers that give users more freedom during the editing process. Some of these technical improvements, both in software and hardware, have given the user more

flexibility-especially in areas of edit list management. This, of course, allows the editor more creative flexibility to concentrate more effectively on the aesthetics rather than on the mechanics of editing.

One new feature observed at NAB, which is offered by several manufacturers, is variable speed motion control editing. It permits the user to vary the speed of a 1-inch helical scan VTR forward or reverse at varying speeds and to incorporate this non-linear edit in the final master tape. Another new and interesting concept is that of "touch control" editing offered by Ampex.

This roundup of videotape edit controllers that was seen at the show includes manufacturers' specifications outlining many new features. Because this is only a brief look at what is available, the manufacturers can be contacted for more detailed information. All features described herein are not necessarily standard with the system.

It will be difficult to find the "ultimate" editing system because it is nearly impossible to please every user. That's why there are so many manufacturers of editing systems-each one trying to design that elusive, perfect editing system. It should be noted, however, that each system described provides the capabilities that may fit into a specific type of operation. Look carefully at the features and options offered by these manufacturers, as well as price, delivery, support and software updates.

Ampex



ACE (Ampex Computer Editing)

New this year was Ampex's ACE editor (Ampex Computer Editing). This edit controller features a unique "touch screen" (TM) finger control editing system using an infrared grid in front of the edit monitor. The user merely touches a command on the face of the monitor with a finger and the system instantly responds, performing whatever function asked for. Also, one may custom design the edit screen display in any configuration to suit the user and retain this information on a floppy disc so that the system need not be re-configured each time the editing process is begun.

For dyed-in-the-wool button pushers, there is also a dedicated keyboard and joystick control available that may be used in the conventional manner.

- Controls up to 16 VTRs
- Auto assembly with full look ahead
- PAL, SECAM or NTSC formats

- Interfaces with 1-inch, 34-inch or 2-inch VTRs or ATRs
- Interfaces with multiple mix/effects banks on switcher
- Serial device communication
- Built-in diagnostics
- User bit and time code/control track editing.

Also available from Ampex are the EC-2/RES-1: HEP-1, and TRE-2.

The EC-2, the heart of the EC-2 RES-1 system, allows stand-up editing control of up to eight AVR-2s equipped with the unit. The RES-1 is the sit-down remote console using the EC-2 electronics. The total edit interface system is capable of controlling up to eight VTRs, four as individual machines and four as slave recorders. Any combination of AVR-2s and VPRs can be controlled by the RES-1, including variable speed and jog capability for the VPRs.

The HPE-1 Series C is a microprocessor-based, table-top system for on- or off-line videotape editing with up to four Ampex VPR series recorders. System design flexibility allows the user to specify any of a variety of configurations. Options include single-source programmable fades, soft wipes, A/B rolls, in- and out-edit point loading, simplified split edits, trimming, audio pitch compensation and an animation accessory.

The TRE-2 is a remote helical editing system for use with two Ampex VPR-2s or VPR-2Bs and is designed to exploit the built-in capabilities of both systems. The TRE-2 is packaged in a table-top enclosure for sit-down operation. It

allows the edit point to be trimmed through the use of forward/reverse jog control and all edit decisions to be previewed easily. Operating features include search-to-cue, auto edit and variable shuttle control.

Circle (250) on Reply Card

CMX/Orrox

Since 1970, CMX has been building editing systems. The 340X being the latest in the state-of-the-art editing systems, uses I2s (I square) that are programmable for a specific device or VTR. Since 1976, CMX has been using distributed processing that assigns the detailed editing commands to the I2 unit. The central processor talks to the I2 device and essentially tells it what

The new M2 (M-square), which was shown this year at NAB, allows variable motion events to be created and stored in memory and to be learned and replayed as a previewed or recorded event.

- Interfaces up to eight devices at one
- Full list management
- Color-coded dedicated keyboard
- Operates in NTSC, PAL or SECAM
- CMX offers the "GISMO" which provides both position and speed control for precise visual editing
- Multiple record masters
- GPI (General Purpose Interface) to operate non-time code devices.

The CMX Edge Editing System is uniquely designed for a 3-VTR system. with the user able to select either of



THERE'S A NEW PRODUCTION TOOL IN TOWN




Model 1200 Audio Time Compressor automatically reduces or expands the play time of recorded material... gives you "time-tailored" programming at the push of a button ... preserves original pitch and voice quality.

● With the remarkable new Lex con Model 1200, you can now eliminate time-consuming retakes to fit commercials or other material into available time slots. For the first time, you can speed up tapes or slow them down — and get broadcast-quality sound free of distortion. ● You simply connect the 1200 with virtually any variable-speed tape recorder, set the timer for the on-air or play time you require, and you're in business. Material that runs too long can be compressed up to 25%. You can time edit to add tag lines or heighten the energy of the message. In TV applications, the Model 1200 can be teamed with a variable-speed film projector and/or a videotape recorder. ● The Model 1200 — a product of Lexicon's eight years of leadership in digital audio processing — marks a breakthrough in bringing time-processed audio to the level of quality necessary for radio and TV use. Based on sophisticated computer technology and proprietary intelligent digital processing techniques, the 1200 has been thoroughly field-tested in the production of nationally broadcast commercials by 19 of the top 20 advertising agencies. Write for detailed information and application notes.

60 Turner Street, Waltham MA 02154 USA (617) 891-6790 TELEX 923468 Export Gotham Export Corporation, New York, NY 10014

Circle (19) on Reply Card

www.americanradiohistory.com



There's nothing fancy about the Knox K50.

It's reliable; it's economical; it's basic; the simplest machine we make.

Come to think of it, it does have an independent preview channel... and shadow-edged characters... and a flash function ... all as standard features.

Maybe it's fancier than we thought.



A DIVISION OF COMPUTER OPERATIONS, INC.

5001-J Forbes Boulevard, Lanham, MD 20801 301/459-2106 Telex 89-8327

Circle (20) on Reply Card



Knox calls it Multifont, and it's built into each Mod-16 character generator.

It's upper and lower case. It's accented letters. And it's resolution down to a single scan line.

It's just one of the features standard with every Mod-16.

It's also by Knox. Plain enough?



A DIVISION OF COMPUTER OPERATIONS, INC.

5001-J Forbes Boulevard, Lanham, MD 20801 301/459-2106 Telex 89-8327

Circle (21) on Reply Card

Broadcast Engineering July 1981

Edit controllers



The Edge

two play VTRs and the record VTR. Desk-top by design, the Edge has a 5-inch edit screen display with only 22 key functions. When editing, one may use either SMPTE time code or control track pulses. The SMART keys are used to select the functions opposite each key. These, along with the five mode buttons, the four mark keys and the stop button are all the editor needs to work with. Two rotary joystick knobs allow smooth motion control of the VTRs.

- Variable pre-roll time
- Reaction time compensation
- Wipes, dissolves and fades
- · Split edits
- Edit list storage on paper tape or floppy disc.

Circle (251) on Reply Card

Cezar International Ltd.



The Controller

Cezar introduced its line of edit controllers with new names and expanded features to the press at a special hospitality event and to the conferees on the convention floor. Included this year were the Controller, the Executive, the Editing Centre and the Decision Maker.

The Controller (formerly known as the EA-2X), is a microprocessor-based editing system featuring VTR remote control, cue, rehearse, perform, review and search capabilities; event memory; mark edit points on-the-fly, in the still frame mode, or automatically; extend edit command and Micro-Loc compatibility. The unit is also capable of operating without transport modification with the following VCRs: Sony 2260, 2860, 2860A, BVU Series; Sony Beta 383; JVC 8200, 6600, 5500; JVC VHS BP-5300, PR-6400; Panasonic AU-700, 9240, 9600; and Panasonic VHS NV-8200. Complete with a set of 6-foot VCR remote cables and service manual. Price: \$1995.

The Executive (formerly known as the EA-3X), is a microprocessor-based editing system including all the features and capabilities of "The Controller" plus numerical entry of in/out/duration times and frame-byframe animation; a set of Executive functions to provide ways to set preroll and post-roll, enable or disable auto-tag, manual/auto animation, drop frame, auto next, and ganged remote, etc. An optional decision lister is available; the unit will operate without transport modification with any one of the decks for the Controller. Complete with a set of 6-foot VCR remote cables, power cord, internal audio monitor and speaker, audio monitor cable and service manual. Price: \$4995.



The Editing Centre

Cezar introduced "The Editing Centre" at NAB '81 which is an expanded version of the microprocessor-based EA-3X ("The Executive"), offering all of its standard editing features, plus a unique set of advanced editing capabilities and a variety of options designed to provide flexibility, reliability and operational time and cost savings to every editing application.

"The Editing Centre" will control any combination of two ¾-inch or ½-inch VTRs (as listed for the Controller, plus others), using a set of multipin remote control cables which do not require VTR modifications.

A 7-segment LED display provides all of the numeric data required to monitor the execution of an edit. An optional CRT display is available to present all of the data for an event on the face of a status monitor.

Complete remote control of all available VTR functions can be per-





Edit controllers

formed individually or simultaneously from "The Editing Centre" keyboard. A special feature of "The Editing Centre" permits the operator to cruise at various speeds without operator supervision. Single frame analysis is possible with the action of the shuttle arm, and all edit commands are simple, fast and comprehensive. Price: starts at \$5295, depending on options.

"The Decision Maker" is virtually identical in operation to The Editing Centre, but configured for off-line decision-making operation. As standard, it includes two SMPTE readers, CRT display, CMX 300 cuts only edit decision list, plus one other Decision Lister to be chosen from the following: Cezar Int'l EDL; CMX 340; Datatron/Vanguard; or newly proposed SMPTE EDL. Price: \$9995.

Circle (252) on Reply Card

Cinema Products Corporation



Newsmaker

Cinema Products announced the immediate availability of its new Newsmaker Video Edit Controller designed primarily with the newsroom editor in mind.

The Newsmaker is also ideal for use in educational and industrial in-plant video editing facilities and similar installations. It is a full-featured edit controller, specifically humanengineered to provide a physically comfortable, bright color-coded keyboard with simplified operation for fast, accurate editing.

Moderately priced at \$3700, the Newsmaker provides many sophisticated features such as: variable speed search of each connected VTR from still to 5X normal speed with picture in either direction; in and out point marking with return to any point at the mere push of a button; insert editing of video, audio 1 or audio 2, or any combination thereof; and TAG edit with either or both playback/source and record side VTRs. The unique auto function makes it possible to perform basic simple edits with little training and allows the novice editor plenty of room for growth in mastering the full capabilities of the system.

Other outstanding features include 16 switch-selectable pre-roll cue times (1-15 seconds); stop frame accuracy of ± 2 fields; plus a unique trim device that permits the engineer 0-7 frame adjustment for either player or recorder ballistic errors in a matter of

Designed to interface with most 1/2-inch and 3/4-inch VTRs currently in use, the Newsmaker also features unique expansion capabilities through the addition of the optional "Half-Pac" for multimachine operation from either or both playback and record

For further information: write Cinema Products Corp., 2037 Granville Ave., Los Angeles CA 90025.

Control Video Corporation

Another new entry into the field of touch screen editing, called the "Lightfinger," is a microprocessorbased, multimachine editing controller. It uses a software-based control system making it expandable, according to the manufacturer.

By using edit screen control, "Lightfinger" gives the editor all the features of a keyboard system without the need for hardware. The system eliminates unnecessary functions from the edit screen and displays them only as they become a part of the editing process.

Circle (253) on Reply Card

Convergence

Convergence demonstrated several models of microprocessor-based videotape editing systems, both singlesource and multisource: ECS-90, ECS-103B, ECS-103C and the ECS-104 List Management editing system.

New for Convergence this year is its new ECS 104 editing system. Edit list management is a standard feature along with the "409" list clean program-both an integral part of the ECS-104. Also more than 800 edits may be stored in its internal memory. Included in the ECS-104 are nine new features that give the user much greater flexibility and performance than ever before. A few of these features are:

- Joyscrol-allows the edit list on the screen to follow as the editor joysticks the VTR in either direction
- Timesearch-provides direct automatic access of the list to any known time location on the record or play VTR
- Cleanit eliminates overlaps during
- Actionmatch—automatically calculates the required edit points to match picture or sound anywhere in

Editing starts with CMX

If you think you can't grow from absolute simplicity to total performance look at the world standard for editing.

Editing starts with the CMX 340X because it performs exactly the same simple functions competitors' limited systems do. Two machine cuts editing, for instance, requires the same number of keystrokes. But for you that's only the beginning. The expandability of the 340X will not restrict its simplicity at any point in your growth.



CMX 340X keys are grouped conveniently, color coded, dedicated and easy to reach. That's one reason it's as easy to operate as most limited capacity editors.

Editing never ends with CMX because the 340X is the most expandable and sophisticated editing system in the world. All the new techniques in post-production developed over its five-year

history have been added to the earliest 340X systems. The simplicity of the 340X does not restrict its expandability at any point in your growth.

Editing starts with CMX because every 340X system installation includes basic

training in operation and maintenance. CMX has the world's largest staff of editing system specialists to keep you going. These experts are available to install and train you on new features as they become available.

Editing never ends with CMX because our staff editors provide complete 340X training that never stops. This training is supported by advanced seminars, newsletters, an editors' advisory panel, plus worldwide experience in post-production that only the editors at CMX

have.

Editing starts with CMX because it did. CMX built the first simple,

practical, computerassisted editing system

over ten years ago. Along with our original customers we



have continued to grow and to lead. While others have come and gone, CMX continues to be the world standard for editing. We have the ten-year track record to support you now

and in the future.

Editing never ends with CMX because your initial investment is protected from absolute simplicity to total performance. Before you invest in post-production, look at the

difference in total investment between competitors' limited systems and CMX.



The 340X has replaced many other systems; and every CMX user has stayed with us when he expanded his system. Editing never stops with CMX when editing starts with CMX.



Orrox Corporation 3303 Scott Blvd., Santa Clara, CA 95050 (408) 988-2000 Telex 910-338-0554/Chicago (312) 325-8488/Los Angeles (213) 980-7927/New York (212) 371-1122 International Representatives: Magna Techtronics, Australia/Totsu, Japan/Sight and Sound, Hong Kong/TeknoMerica, Mexico City/Arvid, Argentina/F.W.O. Bauch, United Kingdom/Thomson, France/GTC, W. Germany/Video Promotion, Belgium/Communications Consultants, South Africa

Provides

both position and

speed control for

editing



Edit controllers

The ECS-103 series is available in three models. The ECS-103A is a multisource cuts-only videotape editing system. The ECS-103B is a multisource editing system with switcher effects and A/B rolls. The ECS-103C is a multisource, autoconforming videotape editing system.



ECS-103

The ECS-90 unit is a microprocessor-based editing system that is plugin compatible to most 34-inch and 1/2-inch videocassettes. Accessories include 2-channel time code reader. Options include LL-90 Liplock, audio pitch corrector and BL-90 black generator and fade control.



SM-90

The SM-90 is a professional, lowcost, single VTR controller designed for post-production and on-air broadcast use. This system provides fast, accurate live program rolls, and the capability of prescreen and log scenes. Options for the SM-90 include the LL-90, Liplock, the BL-90 Blade, the TCR-90 Time Code Reader and the LST-20 Lister. (Availability: Fall, 1981).

New accessories now available from Convergence include the CG-100 Command Generator, the DD & DX-100 Dual and Single Disc Drives, the ME-110 Mix Effects System and the CP-110 Control Panel for the ME-110.

Circle (254) on Reply Card

The Vanguard is a high performance, microprocessor-based editing system. It may be used effectively to edit on-line or off-line. The latest in a line of editors from Datatron, the Vanguard offers efficient editing with up to five VTRs and interfaces, as well as interfacing with film chains and



Vanguard

other non-time code devices.

New this year for Vanguard is the optional Smart Scan motion control device that allows the user to "learn" variable speeds on a 1-inch helical scan VTR. The Smart Scan makes full use of a play VTR's ability to produce recordable video at speeds ranging from about 1/30th to two times normal speed in forward, to 1/30th to 1/2 play speed in reverse as well as freeze frame.

- · On the fly auto assembly
- PAL or NTSC format editing
- Edit with time code or control track
- 5-tier scratch pad memory and time code calculator
- Sync roll real time switching and editing
- Full edit list management.



EDITT/PLUS

Datatron also announced at NAB '81 the addition of a new microprocessor-based Off-Line editing system designated the EDITT/PLUS. It features a unique set of advanced editing capabilities with options designed to provide opera-tional time and cost savings for editing applications.

The Off-Line editing system will control 34-inch or 1/2-inch VTRs with no modifications. Complete remote control of all VTR functions can be performed individually or simultaneously from the systems keyboard. Also, the system features reel number assignment, full effects notation including wipe pattern numbers and effect durations, and from and to source deck assignment. The SMPTE time code operation provides frame accurate editing. A precise edit decision list can be produced on hardcopy



Tempo 76

printout, punched paper tape or flop-

This editing system with que, review, tag, recall and go-to functions allows time code or control track operation and CRT display of edit data.

The system is directly compatible with the professional Tempo and Vanguard editing systems at a price between \$6000 and \$10,000.

The Tempo 76 series consists of four edit controllers: the 7620, 7630, 7640 and 7650. The units are microprocessor-based expandable systems using control track and/or SMPTE time code editing modes. By adding features to the basic Tempo 76 editor, various editing systems can be assembled. The most elementary configuration is a 2-machine editing system. This can be expanded into a 3-machine system with auto assembly, a 50-event memory and split edits, and text editing; or a 3-machine system with all the above plus remote control of a special effects switcher.

Circle (255) on Reply Card

Fernseh Inc.

The Mach One software-based dedicated keyboard system allows inexperienced users to quickly learn the system. Look ahead search builds edits as fast as the VTRs can locate the material and will assemble them in a cluster fashion-switching, making optical transitions, switching audio and video all in real time as long as the material is available. Full look ahead and cluster editing work together to speed up the editing process.

- · Keyboard is color coded and commands are in simple English
- Multiple record capability
- Up to six VTR and ATR interfaces with most 2-, 1- and 3/4-inch VTRs as well as a variety of ATRs
- · High speed data display digests data as fast as the editor can type it, eliminating typing delays waiting for the screen to refresh itself
- · Alpha-numeric reel numbers
- · Built-in list clean as a standard feature
- PAL or NTSC format
- · Text or other notes are included in

"the Controller"




Write us on your Company letterhead for a free evaluation at your own facility or call your favorite distributor . . .chances are he's one of ours. (Don't forget to ask for a complimentary copy of our "Editing Process" poster).

Cezar International, LTD.

1026 W. Maude Ave., Sunnyvale, CA 94086 Telephone (408) 733-1436



Circle (25) on Reply Card



TAPETIME REAL TIME CUE MARE -**EXCLUSIVE DUAL-CUE EDITING** BUILT-IN COLOR STABILIZER

The VPR-20 Edge. Total Performance in the Field.

Post-production in the field becomes an option when you take the VPR-20 on assignment. Its capabilities are so complete that you can return with a finished production.

Advanced Editing Technology. From Ampex, Of Course.

The intelligent design that went into our VPR-2B videotape recorder was also applied to our smart, rugged 1" portable.

For example, our exclusive dual-cue editing gives you studio-type control. Four edit-related functions give you the edge: From "let's see it" reviews, and precise returns to the next edit point, to total control when replacing undesired material, and even mid-segment edits to new material. All in one, easy to use portable.

The VPR-20 remembers through its exclusive tape timer and servo system, so your "cue-ups" are accurate and fast, and your edits are clean and color-frame accurate.

The VPR-20's performance continues with a video confidence feature that plays the picture back from the tape into the camera viewfinder during recording. You can use any color television receiver for playback. And thanks to our exclusive built-in color stabilizer, you can leave the time base corrector behind and still show full color in the field.

A Portable Should Be Portable.

The VPR-20 is. Even with non-battery use you'll be free of the burden of cumbersome additional equipment.

Unlike other portable recorders, the VPR-20 has a simple-to-use, plug-in AC power pack. It replaces the battery in our portable and allows you to forget the bulky external power supplies necessary with other portables.

The VPR-20 from Ampex. Total performance in a 1" portable videotape recorder.

Call your Ampex representative today. Tell him you're ready for the VPR-20 edge.

Get the Ampex Edge.



Ampex Corporation, Audio-Video Systems Division 401 Broadway, Redwood City, CA 94063 415/367-2011

Circle (26) on Reply Card

PLUG-IN AC POWER PACK

Edit controllers


the list and stay with each edit

· Relay closure interface to operate non-time code devices.

The EES-9 controller is equipped on all BCN-50s and BCN-51s and is designed for simple machine editing. The unit will control two machines; one record and one play. In- and outedit points are selected during playback of the record VTR. The edits can then be previewed and trimmed one frame at a time by a plus or minus trim key on the front panel of the VTR.

Circle (256) on Reply Card

Harris Video Systems



The Epic

The HVS Epic is a software-based, central processing system that provides on-line or off-line editing with multiple VTRs from quad and 1- to 34-inch videocassette units. The basic three VTR system can be expanded to eight VTRs or more by the addition of plug-in interface cards and can be interfaced to almost any computercompatible video switcher. Standard functions include look ahead, jam code editing, color framing, user bit identification and adjustable cue time. A major feature of the HVS Epic is multi-tasking. This feature enables the editor to perform several functions simultaneously. With multitasking, the editor can edit on one VTR, write time control on another and print an edit list on the optional printer.

New this year for Epic is the new film and videotape editing software and hardware allowing film producers to shoot on film, edit on tape and conform the film in the usual manner.

According to Harris, the Epic system is designed to carry out editing decisions instantaneously. Commands and the edit screen display are in plain English. The integral list management allows the user to modify edits within the list, and the results are seen and verified immediately.

Other features of the Epic are:

- Master/slave option—to synchronize of up to eight VTRs
- · On-the-fly sync roll
- · Auto assembly with look-ahead
- Time sharing capability gives greater flexibility

- Full edit list management
- · Editing may be done with SMPTE time code, control track or user bits
- Jam sync time code
- Mixes drop and non-drop frame time codes
- Notes are recorded with each event. Circle (257) on Reply Card

ICS (Interactive Systems Company)

ICS offers to the editing industry a variety of editing software designed to offer alternatives to the computer editing systems user.

Super Edit is a software program designed to be used in any CMX system-in essence, upgrading older systems to the latest software available. Super Edit was designed by David Bargen independently of CMX, but is offered to CMX users and offers many features not found in current CMX software. Some of these features are:

- · Auto track-keeps play and record times in sync
- · Auto clean-cleans up the edit list as you go
- · Events that have been recorded are marked with an "R"
- · Preset allows the user to generate a custom program suited to the user, eliminating needless initialization operations.
- Fast display—allows user to scroll up to 20 events per second
- Auto assembly either sequentially or in checkerboard fashion
- Master slave
- · Edit storage on floppy disc or paper
- 17 constant registers
- Complete list management and text editing
- For NTSC or PAL editing. ICS also offers expanded general interface hardware.

Other software editing programs offered by ICS include:

- 409 cleanup program
- Trace program
- Punch card converter program
- Videotape duplicator
- Animation program
- Utility programs

Circle (258) on Reply Card

IVC Professional Video Div.



RM-88U

The RM-88U editor can control any combination of three 1/2-inch VHS or

34-inch VCR units, feeding a master recorder. It features a number of editing functions that are automatic, including independent entry for editin and edit-out points for both the player and the recorder in the system. This allows complete automatic start/stop control on edits. There is also a counter display of these edit-in and edit-out points. It also has edit point correction, so a user may shift and correct edit points with frame-byframe accuracy. The indicators on the RM-88U may be used to display edit lap time. Also, the unit has both preview editing and automatic preroll editing for successive assemble

Additional features include: frameaccurate videotape editing and FM-to-FM dubbing capability; simplified editing control sequence, full-function counters for both the player and the recorder in the editing system (counters indicate tape travel in hours, minutes, seconds and frames on a 7-digit florescent display); preview capability for rehearsal edits and selectable assembly or insert editing; and split insert editing capability. Either of two audio channels or the video channel may be replaced in the editing process, independent of any other signal.

Circle (259) on Reply Card

Jatex Inc.

Jatex exhibited its VSEC-62TMX A/B Roll Edit Controller that is interfaceable with virtually any combination of video players and recorders without modification to the VTRs, with interfaces for 1- and 3/4-inch available. Scene-Dex code gives frame accurate automated editing with every function a SMPTE editor does, including match frame special effects. Separate VTR transport controls allow a complete range of variable speed jog and search functions. Options include SMPTE/EBU interface, up to 999-event memory, single or dual floppy disc operation, CRT status display and edit decision list with event ripple.

The VSEC-42T is microprocessorcontrolled and capable of working with any combination of capstan servoed VTRs without modification of the VTR, handles remote control functions for the VTR and uses Scene-Dex time code for addressing edit points.

VSEC-42TD, designed around the 42T, is compatible with it and offers increased capability using remote control on the source and record machines.

Circle (260) on Reply Card

Panasonic Video Systems

The NV-A960 is an automatic editing controller for insert and assemble edits. Both entry and exit

Dolby

Plug Better Sound Into Your Picture

The Dolby* Cat. No. 155 or 255 module allows you to plug the benefits of a Dolby A-type noise reduction directly into your Sony* BVH-1000/1100 or Ampex* VPR-2 1 'VTR* Operation is fully automatic. And at long last the audio performance of your VTR will rival that of professional audio tape recorders.

Dolby A-type noise reduction has been accepted for years throughout the world for high-quality tape recording and other audio transmission and storage media. It provides 10 dB of noise reduction from 30 Hz upwards, increasing to 15 dB at 9 kHz and above, without the audible side effects (such as noise modulation and overshoot distortion) assoc ated

with more conventional techniques. Dolby noise reduction can also lead to lower distortion, as it permits more conservative recording levels to reduce the risk of tape saturation.

Today wide audio bandwidth and low noise are becoming commonplace in many parts of the television origination/transmission chain. Contact us to find out how Dolby noise reduction can prevent the VTR audio track from being one of the weak links.

*Outboard Dolby noise reduction units are available for use with virtually any other video or audio recorder. Circle (28) on Reply Card



Dolby Laboratories Inc.

73° Sansome St San Francisco, California 94111 415-392-0300 TE_EX 34409 346 Cla±ham Road London SW9 9AP Englanc 01-720-11 TELEX 919109

Edit controllers

points are found through the controller's search function that can memorize specific tape points along the entire length of the tape. The unit displays control pulses on LED laptime/address time indicators in hours/minutes/seconds/frames.



NV-A970

An editing controller, which incorporates ease-of-operation, system versatility and SMPTE time code accuracy, was introduced by Panasonic at NAB '81. The NV-A970 editing controller is equipped with microprocessor-based logic control to allow insert and assembly editing on Panasonic ¼-inch B2 and G2 models AU-700, NV-9600, NV-9240, NV-9500A and NV-9200A and also permits ½-inch VHS assembly editing using Panasonic models NV-8170 and NV-8200.

The NV-A970 ensures editing accuracy through specifically referenced in and out points. The controller reads CTL pulses as well as SMPTE time code information. LED indicators are provided to display lap time and address time in hours/ minutes/seconds/frames. With the NV-A970, exact edit points are located using sequential speed dials that permit searching at 1/20x, 1/5x, 1x, 2x and 5x speeds in both forward and reverse as well as pause for a still picture on a monitor when used with AU-700/NV-9240/NV-9600.

The Panasonic editing controller has a length-of-tape memory for entry and exit points of video and audio with edit entry and exit for both source and editing decks individually selectable. A pre-roll function backspaces each recorder so both will be up to speed and locked in sync when the edit point is reached. Preroll time is a short 4.5 seconds. Additional features on the NV-A970 permit checking and numerical trimming (+ and -) of entry and exit points on both source and editing decks, plus single field shift (+ and -) buttons when used with the Panasonic AU-700 recorders. The NV-A970 is also capable of onthe-fly cue.

One of the highlights of NAB '81 for Panasonic was the introduction of an innovative video recorder/camera (VRC) combination system and its full-feature studio editing system. The



The new editing system consists of two editing VTR machines and one editing controller.

system uses a ½-inch videotape cassette and 3-tube color TV camera to produce broadcast-quality program material.

The new Pansonic system editor handles the controlling functions for two ½-inch VCR machines for insert and assembly editing, with capability for search in forward and reverse at up to eight times play speed. Other features include individual edit point selectors, preview, review, return and go to functions with LED time/lap indicators for accurate control. Individual machine shuttle controls speed edit point location.

Circle (261) on Reply Card

RCA Broadcast Systems



HE-I Edit Controller (left). HR-2 Studio VTR (right).

One of the big items for RCA this year at NAB '81 was the combination video recorder/camera (VRC)—the Hawkeye HR-1—and its companion HE-1 Edit Controller and HR-2 studio VTR ChromaTrack ½-inch HVS cassette system.

The HE-1 is ideally suited for use in news or production and is a control track edit controller, providing microprocessor control of two HR-2 VTRs.

Precise edit points are located quickly, using the search control dial. Ten dial-selectable speeds permit moviola-type editing, at speeds from ±8X, 2X, 1X, X/4, X/16, and still, with viewable pictures at all speeds. Fast, simple and precise edits become routine.

Edits can be made using either the playback or record VTR as a decision point reference. Decision points also can be located "on-the-fly." The HE-1 performs split audio-video edits routinely, as well as automated insert and add-on edits. Automatic preview and review functions are also included

The AE-600 is capable of controlling one record and up to any combination

of eight playback TR-600 quad or TH-200 1-inch VTRs. The system uses SMPTE/EBU time code in either drop frame or non-drop frame modes. Editing capability includes complete lockup, color framing and synchronization of all TR-600As and TH-200s in the system within four seconds, split audio only, audio-video edits and as many as three independent edits on the same tape pass. Other features of the AE-600 when used with the TH-200 recorders include five different preview modes. automatic update mode, master recall mode and a special mode for anima-

The SE-1, a built-in editing device for the TR-600A VTR, counts control track pulses to provide both in- and out-edit point selection. Features include automatic re-cue, variable preroll time and programmable relay closure. Edit points may be shifted over a range of \pm 99 frames in single-frame increments.

The RCA AE-800 editor is designed to be used with its TR-800 1-inch VTR only. The unit offers all of the same features as the AE-600, plus it offers six preview modes, built-in printer output, the capability of editing all of the channels of the 1-inch machine, field edit capability and selectable post-roll up to 10 seconds. The unit will also synchronize and edit in variable play.

The SSE, a built-in editing device for the TR-800 VTR, will work with control track or SMPTE/EBU time code. Features include 9-point search to cue, out-transfer mode, store-direct mode and unlimited edit point shift. Other features include automatic recue, variable pre-roll time and programmable relay closure.

Circle (262) on Reply Card

Sonv

Rounding out its complete line of professional broadcast editing systems, Sony Video Products Company's Broadcast Division unveiled its new BVE-3000 editing system at NAB '81

The Sony BVE-3000 is a 3-machine editor with a built-in SMPTE time code generator. An optional module is available for VITC read capability. If time code is selected but tape signals are missing, CTL control is automatically selected.



BVE-3000

Introducing... the Editor-in-Chief.



Stickler For Details

Fast, accurate decisions and a "mind" for details, that's why Z-6 editing systems are in demand by broadcast newsrooms throughout the country.

With a Z-6 system, you get frame accurate editing, plus all the useful functions of the SMPTE Time Code, without all the problems.

What's more, a Z-6 can track SMPTE Drop Frame or Non-Drop Frame, 24-frame film rate, or any other time base. And, it will "translate" codes for you, adding or subtracting real, decimal or mixed numbers for precise scene and program length computation.

Easy to Work With

Dissolves, wipes, animation, effects, split edits and text editing. The more arduous the editing session, the more you'll appreciate working with a Z-6. Since each key on the Z-6 has a definite, single function, the entire system is easy to use and understand.

Its Auto Edit feature and full lookahead/behind logic simplify the handling of complicated editing tasks. With a Z-6, you can pick in or out points on-tne-fly; maintain "lip sync" throughout the entire tape during all editing procedures; and do A, B, C external rolls on one pass.

Then, when you're finished editing, you won't have to make a dub—because the Z-6 can automatically edit an exact duplicate tape for you.

Knows Who's Boss

When you're working with a Z-6 editing system, you are Chairman of the Board. Its microprocessor-based controls were developed by editors for editors. And, its features are designed to take the drudgery out of editing.

For example, the Z-6 automatically loads edit point locations so you can edit pictures instead of numbers. Its ability to randomly locate single frames on any tape in the system saves you time. And, its operator prompting messages are intended to prevent the type of errors which could result in the need for major re-editing.

Stays in Budget

Best of all, a Z-6 editing system is a financially sound investment. Just purchase the version that meets your present requirements.

If you don't need features like multiple source, effects or multi-event memory, you won't be penalized for not buying them.

Since every Z-6 editing system is fully upgradable, all you pay is the difference between the price of the model you own and the price of the model you want.

For details on the entire line of Z-6 systems, call or write today:

Wideomedia

Professional Television Systems 250 North Wolfe Road Sunnyvale, CA 94086 Telephone: 408-733-6500

Circle (29) on Reply Card

Edit controllers

The BVE-3000 offers selectable reaction trim and automatic pre-roll times. Its color frame "learn" system will automatically check for repeated time code offset between record and play machines. A color frame lamp blinks if conditions are not met.

A numberless editing system allows edit points to be marked and executed using only visual information on monitors. In, out and tape time registers can be blanked to permit edits to be marked, previewed and executed without reference to numerical information. Full audio and video split in and split out-point editing is an additional feature of the BVE-3000.

Sony's exclusive register design enables data to be transferred from any source to any destination by pressing two buttons, eliminating the need for address copying from a keyboard. Additional features include:

- A/B roll capability
- Built-in switcher effects for preset of cut, dissolve or wipe at transition points
- Auxiliary video/audio inputs
- TTY interface to list and punch edits
- A port for controlling an external switcher/effects generator. A complete set of maintenance diagnostics are included with the system software.

Sony's BVE-5000 Precision Computer Editor has been improved this year with new features such as variable speed motion control editing. Improved software also contributes to the BVE-5000's efficiency. This system combines a microprocessor and interactive software to make editing easier and faster. Vertical interval time code adds the capability to precisely locate frames and store edit data in the list with a minimum of effort on the part of the user. Other features:

- Editing by a combination of SMPTE time code and vertical interval time code
- More than 500 edits may be stored and executed
- Look-ahead search and auto assembly
- Safeguard logic alerts user to possible errors
- Up to six VTRs or ATRs interfaced at one time
- Color-coded keyboard
- Edits may be stored on paper tape, floppy disc or be printed out.

The BVE-1000 2-machine editing console is an advanced machine designed to operate on SMPTE time code with any combination of Sony BVH and BVU studio recorders. Emphasis has been placed on human

engineering and operator convenience so that all machine functions and registers that define activity are logical and clear.

With the BVE-1000, editing may be performed by reference solely to the video on the picture monitor or by reference to numbers on a complete array of clearly visible display registers. Pre-roll, search and cueing operations may be accomplished even though time code is missing or discontinuous.

The BVE-500A unit is a controltrack controller designed for use with Sony Broadcast's BVU-200A series of recorders. The unit features Sony's Bidrex search control, self-returning search dials that replace push-button speed selectors and permit forward and reverse search at tape speeds of 2X, 1X, 1/5X and 1/20 normal speed; a decision prompting system; automatic return to out edit point; extended time counter capable of \pm 79 min/59 sec/29 frames; and the capability for editing video, audio/channel 1 and audio/channel 2 separately or simultaneously.

Circle (263) on Reply Card

UNEMCO International



RES-QI

The EDITMASTER controller is a microprocessor-based unit requiring no modification of the VTRs. Remote control capability includes bidirectional search, variable pre-roll cue times and time display readout in either EBU/SMPTE time code and user bits or control track. Modular design distributive processing permits growth. Options include color graphics data, CRT/Video monitor and CMX compatible edit decision list with more than 1000-event memory. Programmable audio-follow-video switcher or manually lockable search with separate variable speed controllers for source and record machines, serialized communications with single wire interconnect and control of up to 14 VTRs. A, B, C, D rolls plus record 1 and record 2 in any one event.

Circle (264) on Reply Card

United Media

The Commander II computerassisted editing system is capable of multiformat masters, with any combination of 2-inch quad, 1-inch and 4-inch VTRs (up to eight). Combining



Commander I

keyboard, computer, CRT, SMPTE/EBU readers and generator, VTR interfaces and automatic switcher control, the internal memory retains 500 edit decisions, a single floppy disc expands memory to 10,000. When decision list is completed (paper tape and reader are available), the controller may take over, automatically looking up each edit in "Auto Assembly."

- Interfaces up to eight VTRs
- Intermixes any combinations of ¾-inch and 1-inch VTRs and ATRs
- Memory storage of up to 500 events internally or up to 10,000 events stored on a floppy disc
- Sync step mode allows "on the fly" real time editing
- Controls up to three mix/effects buses on video switcher
- Full look ahead search and cue for real time assemblies
- List management an integral part of software
- · Automatic color framing.

The Commander I incorporates computer, keyboard, display, 25 edit decision memory, two SMPTE/EBU readers and two VTR interfaces with paper tape interface for split-end edits and "on-the-fly" in/out marks on Audio 1, Audio 2, or Video; automatic assembly of events stored in memory or on paper tape; automatic and manual color framing. This modular system features separate motion controls for each VTR, including variable speed, yet is compact, self-contained, and portable. Features include:

- Self contained desk-top editor
- Two VTR interfaces
- Built-in time code readers or control track editing
- Split edits
- Auto assembly from internal memory or paper tape input
- Interfaces with most ¾-inch U-Matic or 1-inch VTRs.

Circle (265) on Reply Card

Videomedia

Videomedia offers a series of "Z" editors ranging from the Mini-Z to the Z6B, Z6C, Z6D and the current Z6E. All feature micro-lok code reading. Some versions also include SMPTE and control track editing as well. Other interesting features of the Z6 family include:

- · Mixed time code editing
- Edits may be stored on the edited master tape in a digitally encoded form at the rate of six events per field of video

The Trend Setter

When It Comes To Professional Editing, VANGUARD Creatively Does It All

Controls 5 VTRs plus switcher and DVF

Performs A/B rolls and A/B/C/D sync'd rolls

NTSC'PAL/SMPTE/EBU code or control track operation, insert or assembly o

Interfaces for over 40 types of tape decks and film chains

Dual VaraScan [™] variable speed tape search controls

999 everet edit list memory

Uncomplicated, powerful edit list management

Auto-assembly from up to 4 sources

- Paper tape or floppy disk edit list I/O in industrystandard formats
- Five-tier time code scratchpad memory
- Built-in scratchpad time code calculator performs mixed drop/non-drop frame addition and subtraction
- Edit and split times can be marked on-the-fly cr keyboard-entered
- Auto-tag, with override
- Well organized editing status display on eye-sootning green CRT screen; cedicated function, color-coded keyboard
 - Selectable prenall, postroll and reaction time

dalan, ne

rguard leads the way in giving creative editing prosionals innovative new editing system features that dinew dimensions to the editing creft. Latest in a glist of Datatron firsts is SmartScan TM learn ode variable motion editing. This feature opens door to a dazzling array of slow-mo, highed and freeze-frame edit effects. SmartScan syou speed the action up, slow it cown, freeze or change directions, all with a sing e slide cont; every move you make is memorized by the nguard system, faithfully repeated in your next, and reflected in the edit decision list. Perform eze-frame edits automatically, with or without

EDITING EXCELLENCE

subsequent learned motion; compress or expand edit segments to fill time slots — automatically; select exact, calibrated play speeds for your VTRs over their full speed range. All this and more can be accomplished quickly and easily with Vanguard's SmartScan feature. There simply isn't another editing system you can buy that comes close to Vanguard's capabilities. BE A TREND SETTER; GET A VANGUARD

Datatron, Inc./Video Systems Division 2942 Dow Avenue, Tustin, Calif. 92680 (714) 544-9970 TWX 910-595-1589

Circle (30) on Reply Card

datatron, inc.

MAKING CREATIVE EDITING AFFORDARIE



Circle (41) on Reply Card



Stereo Outputs

8 or 12 Channels Up to 24 Inputs □ All Inputs & Outputs Balanced - QM-8P, 4 Stereo Channels standard, 0, 2 or 6 optional

QM-12P, 4 Stereo Channels standard, 0, 2, 6, 8 or 10 optional.

Input Channels: 3 Knob EQ

with In/Out Switch

Echo. headphone and Cue Send □ Channel On and Remote Start - High Quality

Conductive Plastic Faders.

Output Channels: 4 Balanced - Low Noise, Low Distortion

May be Stereo or Mono.

Monitoring: 4 Independent Monitors ☐ Flexible Control Room Selection ☐ Talkback to Studio Muting

OUANTUM offers the following options for the QM-8P and QM-12 P: Phantom Power Supply □ 104 Point Patchbay □ 8 or 12 Channel Input Expander.



1909 Riverside Dr., Glendale CA 91201 Telephone (213) 841-0970

Quaritum Audio Labs is an independent manufacturer and is not affiliated with any retail store.

Circle (75) on Fieply Card

Edit controllers

- · Auto assembly with look-ahead
- Animation from camera or VTR
- Split edits
- · Auto edit tag
- · Cruise control of VTRs.

All Z6 series controllers are upgradable to higher levels at any time.

The Mini-E Post-Production System was developed for 34-inch only users who need A/B roll systems with switcher control but who have budget constraints. Without Z-600 interfaces required, the Mini-E includes a computer-controlled special effects generator and a 99-event memory.

The Mini-M Editing System allows user control of three 34-inch machines and performs all functions of the Mini-E except control of a special effects unit. Optional 6X1 audio-followvideo cuts only switcher provides offline editing for a Mini-E or Z6E by producing the edit decision list from an RS-232 printer port.

The Mini-Z system single-event editing system is frame accurate with Micro-Loc coding, random access to the frame on either VTR, event backtiming, upgradable to any Z system, edit trims, rehearse, perform, and review, as well as full VTR remote control and bi-directional shuttle for each machine.

The Z6B incorporates all of the features of the mini Z and 99-event memory, auto edits, split ends, animation and recall features.

The Z6C incorporates all the features of the Z6B plus the capability for tracking and converting SMPTE non-drop-frame and drop-frame code.

The Z6D includes all of the features of the Z6B plus dump to tape, dump to printer, drop frame and non-drop frame capabilities.

The Z6E includes all of the features of the Z6D, plus switcher control, A/B/C external rolls, text editor and individual microprocessor-controlled interfaces.


The Z6-M editing system allows control of virtually any transports via the Z-600 interface and performs all functions of the Z6E except special effects switcher control. An optional 6X1 audio-follow switcher for "cut only" use is available.

The Z6000A was introduced this year. The newest member of the Z6 family includes the following standard features:

- A/B rolls
- Up to 4-way split edits
- · Auto extend
- Auto edit tag
- Full VTR status verification
- Four Z-80 microprocessor controllers.

Circle (266) on Reply Card

SIX OUTPUTS!



VDA-661 Video Distribution Amplifier **VEA-660** Video Equalizing Amplifier VCA-660 Video Clamping Amplifier SVD-660 Switchable Video Delay Amplifier

PDA-660 Pulse Distribution Amplifier

FR-660 MOUNTING FRAME

- Two rack units.
- Two plug-in power supplies.
- Looping inputs.
- Any mix of up to ten amplifiers.

FR-661 MOUNTING FRAME

- One rack unit.
- One plug-in power supply.
- Looping inputs.Any mix of up to four amplifiers.

Full compatibility with 600 Series mounting frames and amplifiers.





Progressive Concepts in Television Technology

Leitch Video Limited, 705 Progress Avenue, Scarborough, Ontario, Canada M1H 2X1 Tel: (416) 438-5060 Telex: 065-25420

Leitch Video Inc., 1051 Clinton Street, Buffalo, N.Y. 14206

Tel: (716) 852-1535 Circle (31) on Reply Card

Sony unveils its High Definition Video System

In an industry surprise move following NAB '81, the Sony Corporation announced in Japan that it had developed a new, high-standard video recording and playback system called Sony High Definition Video System (HDVS) to expand the uses of video and television toward the new image requirements of the 21st century. Sony claims to have become the first company in the world to demonstrate a high-definition TV system that incorporates video recording capabilities. This high-definition video system is a result of Sony's research and development work in future-oriented visual information technology.

The prototype HDVS by Sony features 1125 scanning lines and 60 fields per second with a frequency band width of about 30 MHz, which can contain five to six times more information than the present NTSC standard color TV system. The NTSC system used in Japan, the United States and some other countries uses 525 scanning lines and 60 fields per second with a maximum bandwidth of 4.2 MHz.

Based on the recording and processing of wide-band video signals, this is a total video system to meet the requirements of high-definition images, including a new video camera, VTR, display unit and other video-related equipment.

With the standard TV system, which uses 525 scanning lines, it is impossible to obtain pictures of high resolution approaching the quality of 35mm film. However, supported by the rapid

advances in video technology in recent years, there has been a growing interest in high-definition pictures among the TV broadcasting, cinema and other image-handling industries in the world. This global interest in high-definition images has already stimulated the reassessment of the present broadcasting systems.

In the meantime, Japan Broadcasting Corporation (NHK) conducted research and development in this field for the first time back in 1968. The NHK system, which also uses 1125 lines, was demonstrated at the SMPTE conference in San Francisco in February, 1981. (See **BE** April, 1981, pp. 100-102.) NHK showed its high-definition TV system at an FCC



Photo print of a picture produced by Sony's HDVS (1125 lines, 60 fields/sec.) (Courtesy of Sony Corp.)



Photo print of a picture produced by the standard TV system (525 lines, 60 fields/sec.) (Courtesy of Sony Corp.)



COMMUNICATIONS INC.

proudly presents . . .

WILK ENGINEERING



VIDEO DA



RACK FRAME ASSEMBLY



AUDIO DA

PULSE DA

MODULAR VIDEO AND AUDIO DISTRIBUTION EQUIPMENT For Demanding Broadcast, CATV and Industrial Systems Applications

MODULES AVAILABLE (From Stock)



PULSE DELAY

- *AA-350 **Audio Distribution Amplifier**
- *AP-350 **Audio Power Amplifier**
- *BG-350 Colour Background/Black Generator Ext. Drive
- *BG-351 Colour Background/Black Generator Int. Drive
- *CG-350 Colour Bar Generator, External Drive
- *CG-351 Colour Bar Generator, Internal Drive
- *PA-350 Pulse Distribution Amplifier
- *PA-351 Pulse Delay/Distribution Amplifier
- *SA-350 Subcarrier Distribution Amplifier
- *SG-350 Sync Generator
- *SG-351 Sync Generator with Gen-lock
- *S1-350 Source Identifier
- *TG-350 **Tone Generator**
- *VA-350 Video Distribution Amplifier
- *VA-351 Video DA with Differential Input
- *VA-352 Video DA with Diff. Input & Clamper
- *VE-350 Video Equalizing Amplifier
- Video Presence Detector *VP-350



TONE GENERATOR



POWER SUPPLY



SOURCE IDENTIFIER



SUB CARRIER DA

COLOUR BAR **GENERATOR**

VIDEO AND/OR AUDIO ROUTING SWITCHERS VR-, AR-, or VAR-0602 (6x2) or -1201 (12x1), REQUEST DETAILED DOCUMENTATION ON STANDARD **AND SPECIAL ROUTING SWITCHER PRODUCTS**

COLOUR BACKGROUND **GENERATOR**

(DEALER INQUIRIES INVITED)



COMMUNICATIONS

2431 Forest Ave., San Jose, CA 95128 7171 Torbram Road, Unit 4, Mississauga, Ontario L4T 3W4 3445-12th Street N.E., Calgary, Alberta T2E 6S6

(408) 247-6152 (416) 677-2232 (TWX) 610 492-4356 (403) 276-5755 (TWX) 610 821-6400

Circle (33) on Reply Card

gathering in Washington also. With remarkable features, the NHK system is attracting the keen interest of the world's broadcasting industry as an initial step toward the coming era of high-definition visual information.

Based on NHK's HDTV technology, Sony has developed this highdefinition video system by adding video recording, time base correction and other capabilities. Sony expects to play a significant role in promoting and enhancing the high-definition technology as proposed by NHK, and providing a direction for the new image industry of the coming era.

Sony has demonstrated this HDVS prototype so as to substantiate its feasibility as a highly potential video system in the coming age of highdefinition pictures. The new system is expected to improve dramatically the economical efficiency and expand the production techniques of motion picture production with its electronic shooting and editing capabilities. The system ensures that the picture resolution is the same as the present 35mm film

The 1125-line Sony High Definition Video System mainly consists of the following equipment:

- · High-definition 3-tube TV camera, which incorporates a newly developed 1-inch Saticon high-resolution pickup
- · 1-inch wide-band RGB VTR, which employs a new high-density recording format.
- · Wide-band digital time base corrector, which features a new wide-band A/D converter.
- 20-inch and 32-inch high-definition Trinitron monitors with a fine-pitch Trinitron picture tube.
- 100-inch high-definition TV projector with a wide-band picture tube for projection use.

The HDVS incorporates a 3-channel component signal system that processes three different color signals (red, green and blue) separately from the input to the output of video signals. This new signal system accommodates a wide band width of about 30 MHz for each of the three color channels.

Main specifications of the Sony High Definition Video System

Signal system RGB component 3-channel system Horizontal scanning lines 1125 lines Number of fields 60 fields per second Interlace1:2 Aspect ratio . . 1:1.33 (Standard) (1:1.85 (Vista (CinemaScope)

Numerous possibilities of HDVS

channel

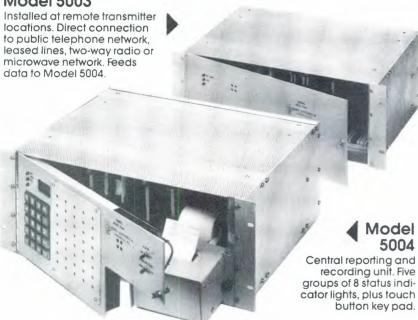
Band width: . . . About 30 MHz per

Sony's 3/4-inch video system has been used in Electronic News Gathering (ENG) by TV stations in the last nine years, steadily replacing 16mm film because of its economy, efficiency in program production and convenience in editing. Video is used not only in news events, but also in production and editing of programs. Now, the Type C 1-inch VTR developed by Sony is widely used for producing, editing and broadcasting TV programs.

However, the present standard TV system, which uses 525 lines and 60 fields per second, cannot provide a picture resolution as high as that of

Unattended Transmitter Monitor, Alarm & Control

Model 5003



Remote Supervisory Model 5003

Capable of monitoring and controlling up to 5 transmitters at one remote site plus building status. It connects directly to dial-up public telephone, radio, or microwave. Stand by battery power supply is standard.

Central Model 5004

Displays the status of up to 40 remote contacts and has the hard copy data logger to provide the permanent record of time of day, date and status for up to 64 contacts.

These two units can be equipped to provide building security with recordings to notify local security forces.

Send for full color, 4-page brochure.



MONROE ELECTRONICS, INC.

211 Housel Avenue, Lyndonville, NY 14098 Phone: (716) 765-2254

Circle (32) on Reply Card

ARRI HMI LIGHTS:

AC configurations: 575W, 1200W, 2500W and 4000W, plus

a 200W battery-powered unit. Shown here: the 4000W.

ARRI HMI lights are available in the four standard

since quartz halogen. ARRI HMI lights designed to make the most effective use of the HMI bulb's efficiency. HMI is the first new light are also new: specifically

y now it's common knowledge 102 lumens per watt at 5600 degrees that a 4K HMI bulb puts out tered for daylight balance puts out between 15 and 20 lumens per watt. Kelvin; whereas a tungsten bulb fil-

But that's the bulb's output. How much of that light gets onto the the lamp-head. How many watts are drawn depends on the efficiency of subject depends on the efficiency of That's astounding efficiency. the distribution system. HMI bulb efficiency has made it worthwhile to overcome the draw-

good ground. if you have a Connectors switches on ballasts are ground test ARRI HMI recessed. A yellow lights up button K K

on that early. We've been making since the Thirties. In the Sixties, we backs - notably flicker. ARRI began motion-picture lighting equipment we pioneered the use of HMI for began experimenting with HMI's forerunner, Radium street lights. In 1972, filming, at the Olympic Games.

obvious: Since efficient output was the HMI bulb's claim to fame, the delivery system must, above all, be as But at the Olympics we were the HMI bulb, one thing became still plugging the new HMI bulbs into conventional lamp-heads designed for tungsten point sources. (HMI. of course, is an arc.) As Osram perfected efficient as possible. That meant new ighting designs.

adapt. Their new lamp-head designs Fresnel lens. Most other 4K HMIs ARRI's engineers didn't have to take maximum advantage of the HMI for example, has a 19.7 inch diameter bulb's characteristics. The ARRI 4K, use a 14 inch.

the Society of Television Lighting Peter Edwards is Chairman of Directors, Canada; and he is Supervising Lighting Director at CFTO-TV

adjustable position is altered center of gravity. protects ignition as floor stand. housing, acts Tube frame Fresnel lens ight shown safety grid. with wire 19.7 inch nere has

in Toronto. He has won two Emmy sured 150 foot-candles; the ARRI measured 200 foot-candles," says Awards for lighting. He ran side-byside tests of the ARRI HMI 4K and two other brands of imported HMI 4K ights. "At 40 feet and full flood position, the best of the other two mea-Mr. Edwards.

IMAGING EQUIPMENT SINCE 1917 Canada: ARRI/NAGRA Inc., 6467 Northam Mississauga, Ont. L4V 1J2. (416) 677-4033

500 Route 303, Blauvelt, New York 10913. (914) 353-1400. And 600 No. Victory Blvd.. Burbank, California 91502. (213) 841-7070.

Circle (35) on Reply Card

35mm film because of its technical limitations. At present, therefore, 35mm films (occasionally 16mm films) are used for shooting and producing TV movies and motion pictures for theater projection. 35mm film provides about one million picture elements.

Sony's High Definition Video System, however, equals the 35mm film capabilities in definition and color fidelity, as it uses 1125 lines (with 60 fields per second) and the RGB 3-channel signal system. The HDVS, therefore, is expected to change the production and distribution methods of motion pictures dramatically in the future, challenging the dominance of 35mm film.

Some of the advantages of using video in movie making are:

Economy and production efficiency. The use of video in motion-picture production will lead to drastic reductions in raw film consumption, film developing, editing and other related costs.

A story can be perfected progressively and efficiently because video enables repetitive recording and playback of any segment of the story for on-the-spot preview and trial editing at the time of collative reading (of a dialogue script) or rehearsing. Thus, the HDVS will reduce production time greatly by simplifying the work involved, including automation.

The new system can expand the range and scope of special effects by producing special effects through electronic processing with accompanying cost reduction.

As such, the use of video technology will reduce the total cost of motion picture production. Called Electronic Cinematography and enthusiastically promoted by Joseph Flaherty, CBS vice president, Hollywood film directors, Francis Coppola, George Lucas and other leaders, this kind of movie production is expected to change the conventional filmmaking techniques dramatically.

Picture quality. The Sony HDVS ensures as high picture resolution as 35mm film even on a VistaVision-size screen (aspect ratio 1:1.85), as it provides a wide band width of about 30 MHz for each of the three color fred. green and blue) channels. Also, because of its high definition, the new system ensures a wide range of color reproduction and fidelity characteristics unique to video.

Distribution. Electronic cinematography is expected to change the conventional method of film distribution

What is produced in video can be transferred onto 35mm film by an electron beam recorder, or by means of laser recording, and then distributed to movie theaters. Also, the video production can be distributed in 34-inch cassettes to socalled mini-theaters that are becoming popular in the United States and Europe, after converting it to an interim signal system (using, for example, 800 lines) between the HDVS and the NTSC standard systems.

Uses of the HDVS can be further expanded through satellite broadcasting, cable TV, or fiber optic transmission in the future.

In addition to the expansion of motion picture production techniques through video, the HDVS is expected to enhance the techniques of TV program production and broadcasting by the present NTSC system.

 Such special effects as electronic zooming and trimming can be easily provided in the post-production process, without degrading the picture quality.



 EASIER TO INSTALL
 EASIER TO USE EASIER TO PAY FOR

FARRTRONICS MANUFACTURES QUALITY INTER-COM SYSTEMS, AUDIO PATCHFIELDS, DISTRIBU-TION AMPLIFIERS AND AUDIO CONSOLES.

Ask for our customer list.



151 BENTLEY ST., UNIT 1, MARKHAM, ONTARIO, CANADA L3R 3X9, (416) 495-6720

Write for our free folder of Product Data

Circle (36) on Reply Card

STL Offers The Most

Complete Selection

Of Test Tapes

Available Anywhere

STL can serve all your needs with precision test tapes for frequency alignment, level set, azimuth set, flutter & speed tests, sweep frequency tests and pink noise analysis. Also available is the Standard Tape Manual & the Magnetic Tape Reproducer Calibrator.

Phone for fast delivery or free catalog



STANDARD TAPE LABORATORY, INC.

26120 EDEN LANDING ROAD #5, HAYWARD, CALIFORNIA 94545 • (415) 786-3546

Thermodyne has it all, product, price and delivery.



We've moved to larger facilities, added a third shift plus a custom foam department and expanded our standard product line from 82 to 98 cases. So what does this all mean to you?

It means you can order the state-of-the-art SHOK-STOP cases you need, at prices you can't afford to pass up and get a delivery date that's easy to live with.

For our latest product catalogs and price sheet, send in the quick response coupon in this ad or call Thermodyne International Limited at (213) 603-1976.

-QUICK RESPONSE

Send me your latest catalogs and price sheet. I'm interested in cases for:

Call me. I need a price and delivery quote for these items:

Send to:

THERMODYNE INTERNATIONAL LIMITED 20850 S. Alameda, Long Beach, CA 90810



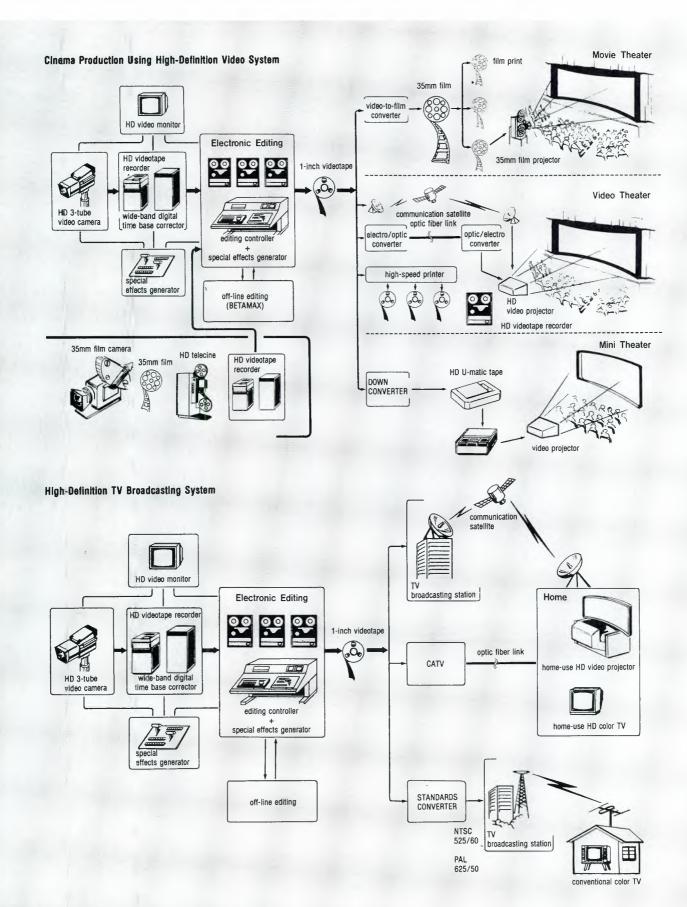
Superiority in every case.


Laurel and Hardy® Larry Harmon Pictures Corporation Licensed by Larry Harmon Pictures Corporation

HDVS

 Image enhancing, noise reduction, conversion to PAL or SECAM, besides NTSC, and other operations can be done easily through digital image processing before broadcasting of programs that are produced by the HDVS.

The demonstration of its prototype High Definition Video System puts Sony definitely on a firm technological base for this advancing technology, and Sony plans to continue its research and development in the field for the coming era of high-standard visual information.





Verify your RS-170A with a dynamic, easy to read video display that's light years ahead.

The new RS-170A Video Line Output specifications are designed to insure a consistent relationship between video burst and sync phase, particularly during tape record and playback.

The specifications are relatively easy to achieve; however certifying and timing the signals is a different story.

We at Lenco have taken a careful, thoughtful approach to the challenge. We have developed the Videoscope.

The Videoscope will display a full cycle of subcarrier and will tell you when correct SC/H phase is (or isn't) on the mark.

In addition to certifying, you can phase compare sync and burst of two video signals. Now you have a truly usable system analysis device.

Another plus. The Videoscope can give equally accurate results in source-to-source timing in a Non "A" System.

And because it is viewed on a standard video monitor—any monitor—you can look at the Video-scope display and quickly relate it to what is actually happening in your system. No more looking at faint lines on scopes in dark corners. To certify your RS-170A, all you need is Videoscope. Anywhere in your plant. Light years ahead.

Want to know more about the Videoscope? Write on your letterhead for a complimentary copy of "An Accurate Method for Certifying, Timing, and Analysis of RS-170A."

THE PROFESSIONAL'S CHOICE



Lenco, Inc., Electronics Division
300 N Maryland St., Jackson, MG 63755



Digital audio: A KQED experience

By Fred Krock, technical supervisor, KQED, San Francisco

KQED-FM has been using Sony PCM digital audio recording since last September. Its San Francisco Opera broadcasts Saturday afternoons on NPR were digital recordings.

This article will take a look at the elements of digital audio recording for a radio station. Although it will not cover the theoretical operation of digital audio, it will look at practical ways to integrate PCM recording into a radio operation.

There are many different models of videotape recorders on the market. Although the PCM system can be used with most of them, the general information about video recorders that follows may not apply to the particular machine being used. Radio stations associated with TV stations or with schools probably have easy access to video recorders already.

The Sony system offers broadcasters many advantages, but there are limitations that must be considered. The KQED-FM experience shows that it is worthy of serious consideration by NPR stations.

The sound quality

The Sony PCM system sounds superb. It allows stations to go digital immediately, at modest cost. Up to four hours can be recorded on a single cassette, so operators do not have to monitor the feed to find tape change points in long programs. This means that tape stock costs and storage space can be reduced up to 75% over 71/2 ips analog tape recordings.

Digital recording and broadcasting offer some challenges to the radio engineer: Editing is electronic,

A version of this paper was presented at the Public Radio Conference '81 held April 27 – May 1, 1981, in Anahelm, CA. Highlights of this conference are car-



(Photo courtesy Norm Howard)

The author, on remote with the PCM 100, backstage at the San Jose Center for the Performing Arts at a performance of the San Jose Symphony.

allowance must be made for prerolling tapes, sequeing of digital tapes is more sophisticated than analog, and certain additional test equipment is

The Sony PCM system converts two audio channels into a standard NTSC video signal with the audio information digitally encoded. Sony uses existing video recording technology to obtain the required bandwidth. The system comes in three levels of sophistication:

- The PCM 1610 uses 16-bit quantization and costs \$28,000.
- The PCM 100 uses 14 bits and costs
- The PCM 10 records with 14 bits nonlinear and will play back 14 bits linear at a cost of about \$2500.

All systems can use the same 44.056kHz sampling frequency. The more sophisticated models give a larger signal-to-noise ratio, but they also require higher quality video recorders.

KQED-FM's first experiments were with a PCM 1600, an earlier version of the model 1610. Sony specified a BVU-200 (34-inch U-matic recorder) as the minimum quality recorder for this device. When KQED used a cheaper 34-inch U-matic recorder with synchronous capstan, the playback intermittently broke up at the TV field rate. Tapes recorded on the synchronous capstan machine would play back perfectly on a servo capstan machine.

The biggest drawback of the 34-inch U-matic machines is the 1-hour maximum playing time of the U-matic cassettes. Wagner and others wrote opera acts longer than one hour with no pause to change tapes.

In order to seque digital tapes using only one PCM processor, two servo capstan VCRs, a video editor to synchronize the transports and a vertical interval switcher had to be used. If the switch was not made during the vertical interval, or if the two recorders were not synchronized, the digital decoder would usually crash when switched. It would mute and require about two seconds to recover.

The PCM 100 works with any Betamax, 34-inch or VHS machine except at the slowest speed. The tape running time problem is solved because a single cassette can provide up to four hours recording.

The recordings made on the PCM 100 sound superb, and playback sound is identical with input. The biggest improvement is not the greatly increased signal-to-noise ratio. Rather, the most striking feature of the digital recordings is how clean the high-level passages sound. This is probably caused by the total absence of noise modulation and the extremely low distortion levels of the digital signal.

People who have not recorded live music probably do not realize how much the signal is degraded by being recorded on tape. Virtually all the music played on the air or on phonograph records has been tape recorded somewhere in the process already degraded. demonstrate what happens, make an analog recording of a good digital or direct-to-disc phonograph record. Make an A-B comparison of the recorded sound with the original. The better the playback system the more dramatic the difference will be. Try the same experiment with a tape recording or with a phonograph record made from an analog tape recording. The difference between the tape and original source will be much less marked.

In a comparison of original music and that recorded by the Sony PCM digital recording system, the difference in sound is almost undetectable. The improvement in fidelity of the digital recording is startling.

KQED-FM uses the PCM 100 with a Quasar VHS recorder, a machine that happened to be available from the TV station that owns KQED-FM. The choice was not the result of extensive research.

KQED-FM uses 250-meter RCA cassettes that provide either two or four hours playing time. At the slower speed, the PCM 100 indicates more dropouts and a higher degree of error correction, but no audible changes oc-



KQED Digital In Use

The author (left), demonstrates the Sony PCM 100 digital audio processor to Victor Ledin, KQED's music director. The station has been using the Sony system for recording and delayed "live" broadcasts of symphony performances. The complete season of the San Francisco Opera, as well as all tape-delayed broadcast performances of the San Francisco Symphony, San Jose Symphony and the San Francisco Concert Orchestra are included in KQED's programs. Programs are uplinked via satellite to the NPR network and carried nationally.

cur. However, the radio station had two cases in which manufacturing defects in the cassettes caused the PCM 100 to mute for about one-half second.

The RCA cassettes are not top-price cassettes. In fact, local dealers sell them as loss leaders. Whenever a local dealer had a particularly attractive sale price, the radio station would stock up below the wholesale cost, usually paying less than \$14 for each cassette.

The PCM 100 will mute when no signal is present or when the signal is too defective to decode properly. The PCM 100 is specified to correct for dropout errors of up to 32 TV horizontal lines and to compensate for errors up to 64 lines. Once the signal starts, the decoder requires about two seconds to synchronize and un-mute. The VHS recorder requires about five seconds to produce signal after pushing the start button. To allow both the recorder and decoder time to synchronize, the recorder must be started 10 seconds before the actual on-air cue for both recording and playback.

The pause button should not be used to reduce start-up time. Leaving the recorder in pause for a very long time can cause tape damage, which produces a dropout at that point when the tape is reused. Some video recorders have a timer that will switch the machine from "pause" to "off" after a fixed period of time. When analog tapes are mixed with digital tapes on the same program, KQED-FM put a strip of aluminized sensing tape on the back of the analog tape 10 seconds before the end as a visual cue mark. Subsonic tones could be used for the same purpose with reel-to-reel machines. Tertiary control tones could be used with cartridge machines. The same sensing tape could be used to automate switching.

The pre-roll requirement has not caused any major problems. It does require the operators to plan ahead more carefully.

Electronic editing

The digital tapes cannot be edited without using an electronic editor. As a minimum, two video recorders that can be synchronized and an editor to control and edit PCM tapes are needed. Sony also makes a digital audio editor for this purpose. A tape requiring extensive editing can be assembled electronically almost as rapidly as by using a razor blade and splicing block on analog tape.

A tape requiring a single edit, or just a few edits, in a long program is a different story. Removing 10 seconds from the middle of a one hour program, for example, will take at least one hour to be done electronically. Tapes edited electronically must be played all the way through in real time so the minimum editing time is the length of the program.

Digital tapes that have been dubbed or edited electronically are identical with the original tapes. The big advantage of the digital process is that the tape may be dubbed or edited many times without causing any signal degradation.

Another use for the PCM system is to provide extremely high-quality stereo audio using a single video microwave link. Even a link path too noisy for good pictures will produce

good audio. A PCM 100 can be used as an encoder and a PCM 10 as a decoder. Although the PCM 100 contains separate independent encoders and decoders, they share too many components to separate them.

At last a recorder is available at a reasonable price that matches the audio quality of the NPR satellite system. Sony gives off-the-shelf delivery of the PCM system. At its present stage of development, the Sony PCM system works extremely well. It is ideally suited to recording, with superb fidelity, long continuous programs typical of much NPR opera-

Available from AFA!



Monitoring selection and TBC controls in a single unit!

- Compatible with all Ampex VPR-1, VPR-2 and VPR-2B; Marconi MR1 and MR2 1" machines
- All the features of a consol plus more!
- Complete waveform displays
- Waveform-on-picture superimposition

- All in a 3½" high x 19" rack unit
- Built-in remote chroma, SC phasing, video and black level controls
- Built-in high quality audio monitoring
- Complete with all necessary interconnect cables.

Call us today for additional information...(201) 767-1000



A.F. ASSOCIATES, INC. 100 Stonehurst Court, Northvale NJ 07647

Circle (40) on Reply Card

Control system Contro

	CONTROL 16	CETEC 7000	9000 Series	IGM BASIC A	
Immediate full-English description of reason for aborted event.	YES	NO.	NO	NO	
Monitor display of program log printout during normal system operation.	YES	NO	NO	NO	
System assignments programmable from keyboard.	YES	NO	YES	YES	
Interchangeable processors for emergency back-up automatic operation.	YES	NO	NO	NO	
One type of source card for all source interfacing	YES	YES	NO	NO	
All audio specifications are from 40 to 20,000 Hz	YES	NO	NO	NO	
Circuit board redundancy for ease of servicing	YES	NO	NO I	NO	
Non-ASCII keyboard for easy, simple operation	YES	NO	NO	NO	



When you compare Control 16 to other program control systems you'll prove to yourself that it CAN do, and DOES do what the other systems can't do. For more detailed information on Control 16 - the "Intelliger One", call John Burtle at (217) 224-9600 or write for brochure. You'll understand what Control 16 CAN DO for you!





4100 N. 24th STREET, P.O. BCX 3666, QUINCY, IL 62305 (217) 224-9600, TELEX: 25-0142

Circ e (42) on Reply Card

Digital video:

The Society of Motion Picture and Television Engineers (SMPTE), in preparation for the 1981 meeting of CCIR scheduled for September, has gathered and considered a great deal of information internationally on the subject of digital video. This effort is directed to encourage standards that have worldwide compatibility. Work on this effort has been progressing since February 1980 and has included many meetings nationally and internationally and practical demonstrations and assessments performed last February (See **BE**, April, pp. 92-102).

Most recently, the society's experts have met with the EBU in Brussels and the Japanese Ad Hoc Committee on Digital Video in Tokyo. At the Brussels meeting, the EBU Working Party V recommended use of the 13.5MHz sampling frequency to its technical committee as the basis for a worldwide compatible standard. At the same time, the task force of the society recommended that the Working Group on Digital Video Standards consider a similar proposal.

Members of the group, and others with a direct interest, were asked to consider the proposal and its impact on the NTSC TV system and, thus, to prepare statements for a meeting April 15 in Las Vegas. (See Blair Benson's digital update from NAB '81, BE, pp. 54-56, June, 1981). The statements were presented and discussed in detail. Although the majority of the statements presented at the meeting favored the 13.5MHz recommendation, when polled, the members of the Working Group present could not agree to include it in the recommendation to the United States Study Group for CCIR (USSG-CCIR). An Ad Hoc Committee chaired by Stan Baron was then established to study the issue further, with an emphasis on the effect of sampling frequency of the NTSC code in the interface with the digital system.

The Ad Hoc Committee finalized the first stage of its work in a series of meetings May 4 and 5, and presented to the meeting May 6 of the Working Group a report on the major issues of the equipment compatibility differences related to the choice of sampling frequency and anticipated performance level. After some discussion, it was confirmed that the Ad Hoc Com-

^{*}The material included here is from a recent formal statement by the SMPTE.

Working toward a worldwide standard

mittee had satisfactorily addressed the major issues. A poll of the members present then indicated a majority favoring the recommendation of 13.5MHz be forwarded to the USSG 11E for CCIR to be included in the digital video proposal from the United States. This recommendation was based on the condition that it result in a worldwide standard.

The society recognized the significance of the Japanese concerns raised at the meeting April 15 and was fortunate to receive an invitation to meet with the Japanese Ad Hoc Committee on Digital Video to exchange views on the key parameters of the component coded digital TV system. The results of this meeting in Tokyo are summarized in a joint statement (below) issued May 14.

The Working Group continued its discussion in a series of meetings held at the Montreux Television Conference, and a further meeting that took place June 16 in San Francisco.

Joint statement meeting on digital television SMPTE/EBU/Japanese Ad Hoc Group

The Japanese Ad Hoc Study Group on Digital Video hosted delegations from the European Broadcasting Union and the SMPTE at the NHK Technical Research Laboratories in Tokyo for two days of discussion on the subject of digital video. OTI (Ibero-American Television Organization) was also represented in the discus-

Through discussions and exchanges of documents, the four groups were able to obtain a clearer understanding of the various views concerning the evolution of digital technology in the TV field.

The participants discussed the important technical parameters of future digital TV systems and the approaches that might be followed to bring such systems into use. In the meetings, the importance of achieving a worldwide compatible standard for digital video was stressed.

As new results are obtained from the continuing work in the various organizations, it is expected that further discussions and exchanges of information will take place among these groups.


Editor's Note

The SMPTE, at its Toronto winter conference in February 1980 christened the '80s as the digital decade. This meeting has been followed by a series of worldwide meetings on digital standardization.

Behind the scenes, the action is fierce as participants try to form a worldwide acceptable digital video standard. With this in mind, the preceding statements by the SMPTE seem mild. The important thing for broadcasters to realize is that progress is being made toward a digital standard, but that the final results may be years away.

Until the negotiations are concluded, and the standard actually written, the SMPTE can be expected to maintain its position of great care in issuing formal statements concerning the steps toward that goal.

An FM Exciter with Fewer Parts



BFM-8000

Gives You More

Lean. Efficient, Responsive. That's the kind of worker you get when you put a McMartin BFM-8000 exciter in your FM transmitter. The secret is skillful use of the latest integrated circuits to produce an FM exciter with nearly half the total parts count of leading competitors.

Fewer parts mean fewer breakdowns. The BFM-8000 will keep you on the air longer with less "down" time. And that's not an idle claim. It's backed up by a five year warranty so you know the reliability has got to be built in.

You get performance matched to the needs of today's FM broadcaster. Its loud, clear signal demands attention. The McMartin BFM-8000 has an extremely high signal-to-noise ratio in both the main and SCA channels. DC coupled inputs provide fast rise times and excellent low frequency stereo separation.

Stereo processors and generators that will enhance your FM operation. The McMartin BFM-1514R, stereo processor, for precise control over the FM modulation and the McMartin BFM-1521R, stereo generator, for producing a very high quality signal are available. You can get the whole performance story on the BFM-8000 by writing or calling for catalog information.

1956 • Twenty-five year anniversary • 1981

MCMARTIN

McMartin Industries, Inc. • 4500 S. 76th St. • Omaha, NE 68127 • (402) 331-2000 • Telex 484485

Circle (43) on Reply Card

"YOU CAN'T RUN A 24 WHEN YOUR EQUIPMENT IS



HOUR NEWS NETWORK THE FAST-BREAKING STORY"



"I chose Sony for its advanced technology, but also because I knew I could get maximum performance out of it." says Jim Kitchell, Senior Vice President of Operations and Production for Cable News Network.

CNN has its headquarters in Atlanta, with bureaus in major cities in the U.S. and abroad. All bureaus have Sony equipment. In fact, CNN owns about 53 BVU-200A editing recorders. 17 BVE-500A editing consoles, and 28 BVU-110 field recorders.

"Our 200A's and 500A's get a real workout in the studio," says Kitchell."We run them 24 hours a day, week after week. And they're trouble-free. Occasionally we send 200A's out on the road, and they take even more of a beating. knocking around in the back of a truck for hundreds of miles. But we haven't had any problems.

"As for the field recorders, the 110's, Sony equipped them with more functions at a lighter weight than anything previously available. They're the mainstay of our ENG operations.

"Another thing I like about Sony is that the equipment is operator-oriented. Easy to use without a lot of super-technical know-how.

"Sony's U-matic technology is state of the art. That's because the company responds rapidly to the needs of broadcasters. When I have an idea on how to develop the equipment further, I talk to Sony. And Sony listens. That's good news in our business."

Of course. Sony makes a full line of 34" and 1" broadcast equipment, including cameras, recorders, editors, and the BVT-2000 digital time base corrector.

For more information, write Sony Broadcast, 9 West 57th Street, New York. N.Y. 10019. Or call us in New York at (212) 371-5800; in Chicago. (312) 792-3600; or in Los Angeles, (213) 537-4300.

Broadcast Sony and U-matic are registered trademarks of Sony Corp.

Circle (44) on Reply Card

PRC '81: A conference replay

By Brad Dick, chief engineer, KANU, Lawrence, KS



Tony Warren, Coastcom, explains digital telephone transmission equipment.



Roger Karwoski (left), of KBIA, inspects the Eumig FL-1000 cassette deck, one of several decks on display at PRC '81.



Desk-top computers drew interest from the participants.

- April 27 May 1, 1981
- Anaheim, CA
- 720 Attendees

The annual Public Radio Conference (PRC) allows public radio stations to gather and discuss common concerns and learn of the latest technology and techniques applicable to noncommercial broadcasting.

For many of the participants, this is the only conference they attend during the year, making the intensity of many sessions quite high. The technical sessions are directed toward problems encountered by noncommercial stations. Because some of these problems are unique to those stations, the topics would go unaddressed without the PRC.

One of the major concerns of this public radio conference was the recent funding difficulties coming from the Reagan budget. Not only was the future of funding for the Public Broadcast System (PBS) in doubt, but the possibility of losing the 3-year advance appropriation loomed ominously. Although public broadcasters were willing to take their lumps with everyone else, the subject of the advance appropriations was of even greater concern.

Currently, the PBS is funded for three years in advance of the current fiscal year. The intention of this process is to keep politics from interfering in public broadcasting by isolating the system from political motives. Public broadcasters saw the proposal to change the process as a devastating blow to the freedom that the system currently enjoys. Frank Mankiewicz, president, National Public Radio, saw the problem as serious enough to possibly eliminate NPR and all national distribution of programming. As he put it, "Public radio colleagues, we have less than six months to learn to live under water."

The engineering personnel attending the conference left such topics to the managers and devoted their time to better understanding technical matters. There were many seminars held on technology, some beginning as early as 7:30 a.m. and others continuing until 9:00 p.m. The subject covered a broad range of topics including: satellite uplink problems; microphone production seminar; FM transmission

One of the papers presented at PRC '81, which describes the digital audio efforts at KQED, is included elsewhere in this issue

It Stands Alone

The Rohde & Schwarz Precision TV Demodulator
Type EKF2/D



Unique 2-Way Tuning:

One Channel Crystal For High-Accuracy

plus

PLL Tuning Across The Complete Broadcast Range (Channels 2-83) (All included! No plug-ins or modifications necessary!)

- 20 mV-1.5V Input For Precision Off-Air or Transmitter Site Monitoring:
- All Demodulation Modes:

Switchable Envelope/Synchronous Demodulation Switchable Sound-Trap Zero-Reference Pulse

Built In Speaker For Direct Audio Monitoring Available From Stock

The EKF2/D is the world's new standard for precision TV Demodulators ... price/performance is unequaled ... because it's from ROHDE & SCHWARZ — leaders in precision, quality video products.

Write For New 6 Page Brochure



World Leader in Test Inst. 4 Communications for Over 40 Years

ROHDE & SCHWARZ

14 Gloria Lane, Fairfield, N.J. 07006 = (201) 575-0750 = Telex 133310

Circle (45) on Reply Card

PRC'81

performance; desk-top computers; peak program meters; SCA/stereo mobile laboratory; Walt Jung seminar on op-amps; and first/last mile distribution.

Many other topics were covered in sessions dealing with mobile recording vans, FCC topics with John Reiser, Sony PCM recording, and satellite maintenance. Of the many seminars presented at PRC '81, only four will be covered in Parts 1 and 2 of this article.

FM performance seminar

Bob Gonsett, president of Communications General Corporation, led off the FM performance seminar by addressing the often talked about, and little understood, topic of intermodulation interference. Having a great deal of experience in the area, Gonsett was able to provide specific examples of how intermodulation problems can cause severe trouble for broadcasters.

Intermodulation problems in the RF area are similar to those encountered in audio. The frequencies mix and produce sums and differences in frequencies, some of which create problems with the stations' coverage. Typical complaints resulting from IM interference are: "Weak signal downtown," "Lots of multipath, especially downtown," and "Your station has a picket fence sound on my car radio-why?" Most station engineers have heard these complaints before and may not have known what caused them.

Gonsett described how the products of two FM stations can mix and produce the interference. Although all IM products are possible, and most exist, only the third order products are common troublemakers. The products are described by the number of factors in the equation: (general form) ± aB ± $bB \pm ...nN = IM(a + b + ...n)$. In practice the equation simplifies to: $a \pm aA$ \pm bB + IM(a + b).

Because no second order products exist in the FM band, we usually only need to be concerned about the third order types. Examples of IM products:

- 2A-B = 3rd order mix
- 3A-2B = 5th order mix
- A + B + C = 3rd order mix
- 9A-B = 10th order mix.

Assuming an interference problem exists for station A, let's see how this theory might be applied. Assume that station X is on 96.1MHz and station Y is on 100.1MHz and that these stations are near each other, about 17 miles away from a town with three other stations. Those stations (A,B,C) operate 92.1MHz, 91.5MHz and 105.3MHz, respectively. The manager for station A finds that he can hear his competitor, station Y, in the downtown area as well as the other stations (B,C,X), but his signal seems to fade in and out with severe multipath. Looking at the situation with an eye toward IM problems, it is obvious that there exists a real possibility of IM interference to station A. Applying the formula for third order mixes, interference can be found occurring at 92.1MHz. It turns out that 2A-B when used with 96.1 and 100.1 results in a 3rd order product being generated at exactly 92.1 MHz, the frequency of station A.

One might assume that because the X and Y stations are 17 miles away from the downtown area, and that the A, B and C stations are closer, that the IM interference would not be objectionable. There is, however, another factor to add to the problem. Figure 1 shows how the signal levels of the stations might be viewed if measured over a distance. Note that the multipath results in a notching of the signal strength of the primary station, in this case, station A. Also the intermodulation level is relatively constant over the same distance. The reception problem occurs when the notch (weak



Mobile van or studio, you'll choose BEI Marquee 2000 over all the others.

When you look at "all the other" character generators on the market, you'll like our style. Beginning with a compact size (14 inches of rack space), and a multi-font (up to 4) display capability combined with a 150 page disc memory that's accessible at the touch of a button. Care to hear more?

Well, there's the Marquee 2000's double load capability (up to 128 scan lines), 31.5 nanosecond resolution, RS232 interface, full surround or drop-shadow edging, proportional spacing with true character overlap, character insert & delete and automatic row centering.

Maybe you need some options. The Marquee 2000 offers dual channel capabilities, a special camera font compose unit and even a memory recall keyboard.

Want more? Contact BEI. We offer what they offer and more... much more.



P.O. Box 106A-Olathe, Kansas 66061 Toll Free 1-800-255-6226 In Kansas 913-764-1900 TWX 910-749-6401

Circle (67) on Reply Card



"A **NEW** IMPROVED METHOD OF SELECTION"



COMPUTER PERIPHERAL **FURNITURE**



IODULAR ECTRONIC CABINETS

6914-6918 BECK AVENUE, NORTH HOLLYWOOD, CALIFORNIA 91605 (213) 875-0800 TWX 910-499-2177

PRC '81

signal) of the multipath falls below the intermod level. The receiver then sees only the intermod signal, not the primary station signal. This is a typical occurrence that most stations can expect to encounter.

One of the first steps toward a solution might be to consult with a company familiar with this type of problem. There are many factors that need to be considered, and the consultant could not only save you money, but also could improve your chances

for a success by being more familiar with possible solutions.

Usually a set of field strength readings are taken in a cluster area, and the values are averaged. This gives a field strength figure that can be used as a basis for further interference predictions.

One also needs to examine the possibility that another transmitter could be retransmitting an interfering signal. Figure 2 shows a graph developed to plot turnaround loss vs. frequency for a station. Turnaround loss is the amount of coupling that a transmitter has through the PA cavity of an interfering signal. The level of this signal is plotted as dB attenuation vs. difference in transmitter frequencies. The graph was developed based on a number of tests performed by Robert Silliman of Silliman, Moffet & Kowalski. By plotting the level of the spurs in the output of the transmitter on the graph, one can judge how significant the amount of coupling is in relation to the interference problem. The amount of coupling is determined by several factors, including the type of transmitter and total power output of the transmitter.

Silliman suggests that his data is based on older transmitters, and newer ones will present significantly different amounts of turnaround loss. Gonsett performed a series of tests more recently that seem to support this view. The reason for the increase in coupling of spurious signals, according to Silliman, is that new transmitters tend to be more broad-band than older ones. The manufacturers' emphasis in broad-banding has made the transmitters less critical in terms of tuning, but perhaps more susceptible to intermodulation problems in some

If we assume a total power output of 100kW and a turnaround loss of 50 dB to the next transmitter, then you have 1W in the PA cavity of transmitter B. In this case, the second harmonic of transmitter B does not have to be that strong for the mix to take place. If, for example, you had two transmitters, one operating at 94.1MHz and one at 99.3MHz, the output could include products at 88.9MHz and 104.5MHz. Both of these products fall within the FM band and could cause interference to other stations.

The best way to reduce those interfering signals is to mount a trap on the output of the transmitter. Typically, a type 902 notch filter will be mounted on the transmitter and field tuned for maximum rejection, usually about 30 dB. The filters are threequarter wavelength filters and capacitively tuned. It is important to leave about 4 feet of room at the end of the filter to allow for the field trimming of the capacitor. The location of the filter in the line is also important, especially if the line has VSWR problems.


The area of IM interference is becoming more important as the band fills with stations. Should the FCC approve closer spacing of stations, even more interference will exist. Station engineers should spend time becoming familiar with the effects of IM on reception and be prepared to outline the options to management if needed.

PRC '81 coverage of FM transmission, SCA/Stereo labs and the Satellite Operating System will be presented in the August issue.

No Problem!

That's what we at Videotek say to your needs. Our color monitors are available in 35 different models, nine different sizes, rackmount or desk top, and attractively priced with options to satisfy your various requirements. Our series of test equipment includes our popular TSM-5 waveform monitor and new VSM-5 vectorscope. All of our products carry a one year warranty and we get them to you when you want them.

IT'S NO PROBLEM.





125 North York Street, Pottstown, Pennsylvania 19464 / (215) 327-2292 TWX 710-653-0125 9625 North 21st, Drive, Phoenix, Arizona 85021 / (602) 997-7523 TWX 910-951-0621

Circle (73) on Reply Card

Put your money where your Heart is.



WE'RE FIGHTING FOR YOUR LIFE

Command Performance!

United Media's new line of SMPTE/EBU video editing equipment offers the superior quality, outstanding performance and the preside that is commanded by today's sophisticated user.

Our streamlined COMMANDER I & COMMANDER II computer controlled electronic video editors offer a variety of standard features which inspire confidence in their quality of edits and associated functions by providing continuous reliability and ease of operation.

COMMANDER Series were designed with the creative operator in mind providing:

- Uncomplicated keyboards and display
- · A real-time control system for video or audio tape recorder
- Micro-processor controlled with an electronic memory tokeeping track of edits.
- Totally complete with features that may only be offered as options by other manufacturers.
- Less technical skill required to set-up, operate and edit with UM products.

Accessories such as Time Code Readers, Generalors and Character Generators were also designed with the user in mind, providing features such as user-bits, 24, 25, and 30 frame rate selection, deep frame and non-drop frame selection and much more



You Control the Performance with the COMMANDERS.

UNITED MEDIA, Inc.

4075 Leaverton Court • Anaheim, CA 92837 • 714/630-8020

Circle (49) on Reply Card

Digital Automatic Video Measuring: The Tektronix 1980 ANSWER

By Les Dunn, assistant chief engineer, KBTV, Denver, CO

The engineering management of our station is committed to technical quality equal to or exceeding FCC re-

Editor's Note:

The field report is an exclusive **BE** feature for broadcasters. Each will be prepared by the staff of a broadcast station, production facility or consulting firm. The intent is to have the equipment tested on-site. The author is at liberty to discuss his research with industry leaders and to visit other broadcasters and/or the manufacturer to track down pertinent facts.

In each field report, the author will discuss the full applicability of the equipment to broadcasting, including personal opinions on good features and serious limitation. If you

serious limitation – if any.

In essence, these field reports are prepared by the industry and for the industry. Manufacturer's support will be limited to providing loan equipment and to aiding the author if support is requested in some area.

It is the responsibility of Broadcast Engineering to

It is the responsibility of **Broadcast Engineering** to publish the results of any piece tested, whether positive or negative. No report should be considered an endorsement by Broadcast Engineering for or against a product.

quirements. Therefore, KBTV, in Denver, CO, was happy to accept Tektronix's offer of a demo unit of their 1980 ANSWER Automatic Video Measurement Set for test and evaluation.

The ANSWER system is a versatile tool that may be used in the studio for checking camera, film, videotape and switching equipment; for measuring and comparing STL and ENG equipment; and at the transmitter site for complete in-service system measurements as well as some off-air types. It is a microprocessor-controlled automatic video monitoring instrument, all digital except for the digitizing front end. It is designed to make video measurements faster, more accurately and with better repeatability than a

good operator could using a waveform monitor, vectorscope, noise measuring equipment and a camera to record the results. Figure 1 shows a typical test setup.

This set makes its measurements on either VITS/VIR or full-field signals so that either in-service or out-of-service tests may be made. The baseband video is immediately converted to digital form and processed to reduce the effects of most noise. Timing and signal relationships are easily measured, as well as the amplitude of all relevant parameters.

The system supplied by Tektronix was a rack-mount unit occupying 14 inches of rack space in a 24-inch-deep rack. A terminal is needed to communicate with ANSWER, and a Tek



CABLE AVAILABLE

Fesco can also furnish 600 volt + cable from sizes #4 thru 4/0 in 25, 50 & 100' lengths and also in 500, 1,000 or 10.000' reels.

MADE UP UNITS

Fesco has in stock or will make to order any quantity of cable with any Cam-lok connector, vulcanized or mechanically connected.

These connectors meet OSHA requirements and are approved by Madison Square Garden.

1634 COLC 1NC. (2

WEST COAST STOCKING WAREHOUSE 1634 COLORADO BL. LOS ANGELES CA 90041 (213) 254-9131 • TELEX: 69-6239

Circle (50) on Reply Card

We love the same country. We care about the same things. We dream the same dreams. 1981. The International Year Of Disabled Persons.

President's Committee on Employment of the Handicapped Washington, D.C. 20210 The School of Visual Arts Public Advertising System

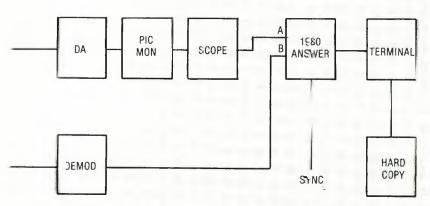


Figure 1 Typical 1980 ANSWER system test setup.

```
APPLICATION PROGRAM INIT (V1.01)

REQ'D 1.0 APL
OPT'L 2.0 VIDEO SOURCES
OPT'L 3.0 CUSTO-4 MEAS. LIMITS
OPT'L 4.0 TERMINALS
OPT'L 5.0 MODEN PHONE 0'S
OPT'L 6.0 TITLE
OPT'L 7.0 MONITOR SCHEDULING
REQ'D 8.0 POMER-UP PROGRAM SELECTION
REQ'D 9.0 CHROMA GAIN

MOVE KEY TO NUM WRITE ENABLE (IF POSSIBLE)
AND ENTER (CR) - ALL SECTIONS
OR 4 CEX 4) - TO RUN THAT SECTION CMLY
OR E - EXIT FROM INIT
```

Figure 2 Information to be supplied to the system.

```
MANUAL GROUP MEASUREMENTS
(NON-RESIDENT GROUPS ( ) TAKE MORE TIME)

(R) 1 COMPOSITE UITS
(R) 2. MULTI-BURST/COMBINATION UITS
(R) 3. UIRS
(R) 4. ZERO-CARRIER UITS
( ) 5. NOISE
( ) 6. H&U TIMING
( ) 7. OUT-OF-SERVICE MEAS
( ) 8. SAMPLE & GRAPH
( ) 9. SCAN UERTICAL INTERVAL
( ) 10. QUICK FOCHAU BLANKING
( ) 11. LIST CHANNELS (= A0 CHANNEL A)
(R) 12. CHANGE TIMING STANDARD (= FCC)

ENTER & (AHD ,FIELD,LINE IF DESIRED)
OR CHANNEL (A0 DR BB):
```

Figure 3. L st of measurement groups available.

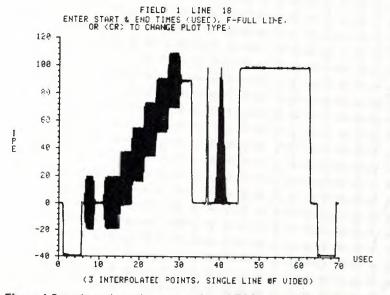


Figure 4 Sample and graph presentation of FCC composite VITS signal.

SMOOTH • SAFE • SURE 6 to 60 FT. **STOPS AND STAYS AT ANY** LEVEL • WITH PUMP OFF. 150 to 350 LB. LIFT WITH SINGLE MAST. INSIDE OR OUTSIDE MOUNTS SMALL OR LARGE VANS. ■ MICRO ADJUSTABLE • TO THE FRACTION OF AN INCH. CONTINUOUS ROTABILITY 1, 2 or 3 SPEED PUMPS. 12, 24 or 120vac CLEAN AND DRY NO MAINTENANCE. NO SUDDEN STARTS OR SLAMMING STOPS. FACTORY INSTALLATION (We pickup and deliver) REMOTE CONTROLLABLE TRAILER MODELS FOR STAKE OUT. CUSTOM DESIGN WELCOME CALL OR WRITE. 1022 Hazelwood Dr. P.O. BOX 604 OREGON CITY, OR. 97045 656 - 5500 (503)6 5 7 - 5 8 0 0 Circle (5) on Reply Card

потината П

Video for business. That's our business.

More and more businesses are turning to video as a vital part of their communications arm. Because video has so many important applications.

We, at Camera Mart, have believed in video from the beginning. And just as video has grown, we've grown. Because we

always had up-to-date equipment, and the people who could help you get the greatest benefits from video. And save you money while you're doing it.

We carry virtually every important equipment name you could name. And all at competitive prices, whether you buy, lease or rent.



456 West 55th Street, New York, 10019 · (212) 757-6977/Telex: 1-2078 Sales · Service · Rental

Circle (52) on Reply Card

When accuracy Counts...Count on Belar







BELAR CALL ARNO MEYER (215) 687-5550 **ELECTRONICS LABORATORY, INC.**

LANCASTER AVENUE AT DORSET, DEVON. PA. 19333 • BOX 826 • (215) 687-5550

Circle (53) on Reply Card

The AUDIO • FOLLOW • VIDEO PASSIVE SWITCHER You've always needed . . . but couldn't find anywhere.

WITH BALANCED, STEREO AUDIO • TALLY • TIME-CODE SWITCHING, TOO

4, 6, 8 & 12 input-stations requiring but 1 RackUnit space. BNConnectors for video & time-code (or balanced video or 2 standard, isolated video sources per station). Screw-terminal audio strips. 3-24 v.d.c. external tally power (inexpensive accessory UAPower Supply, UL-approved). Changeable designation strips. VA-series Switchers for rackmount or tabletop. Video sources internally terminated 75 Ω except the pushbutton pressed.

P.O. BOX 921 • BEVERLY HILLS CA 90213 • 213/276-2726 Illian Audio Pixtee A DIVISION OF AUDIO INTERNATIONAL, INC.

Circle (54) on Reply Card

Field report

Tektronix 1980 ANSWER Automatic Video Measurement System

The 1980 is an automatic digital measuring set, capable of a broad range of baseband video measurements. Measurements are made using in-service test signals (Vertical Interval Test Signals, for NTSC, or Insertion Test Signals, for PAL) or full-field signals. Also, timing and signal element relationship measurements are easily made by the 1980. Test results may be displayed, logged (printed out) or used on a selected basis.

Conversion from the analog video signal to digital code is accomplished by an 8-bit 20MHz analog-todigital converter (ADC). Signal averaging provides significant noise reduction; averaging of 32 lines reduces noise by 15 dB. Also, 1980 measurement accuracy is increased through signal offset, dither, and gain adjustment.

Digital processing in the 1980 is accomplished by a microcomputer with a 16-bit microprocessor as the central element, supported by read only and non-volatile memory. The accessible non-volatile memory is 8k words, of which about 7.5k can be used for user program storage. The other memory in the instrument is the working memory, which has a capacity of 32k words. About 5k of the working memory is consumed in system overhead.

A real-time clock is used to automatically make measurements at user-specified time intervals; the time reading can be recorded along with the measurement results. The clock is crystal controlled but an external 1MHz reference signal, such as the output of a rubidium standard, may also be used.

Programming language for the 1980 is Tek ANSWER BASIC. It is especially structured to meet the unique measurement requirements of the video signal.

Communication with the 1980, through RS-232-C ports, is in standard ASCII code. The user may opt to use teletype or graphic terminal for input/output communication with the 1980.

An Operator's Documentation set, provided with the system, consists of:

- · Operator's Manual.
- 1980 Applications Manual.
- TEK Answer Basic Programmer's Reference Manual.

- 1980 Terminal (TTY) Driver Manual.
- TEK Answer Basic Graphics Manual.
- · Measurements Application Program Reference Card.
- · TEK ANSWER BASIC Programmer's Reference Card.

ANSWER Programs

The following in-service measurements (Amplitude and Phase) are factory programmed in ANSWER:

- *Bar Amplitude
- *Sync Amplitude (VITS not required)
- *Average Picture Level (VITS not reauired)
- *Reference Black Level
- *Line Time Distortion
- *Pulse to Bar Ratio
- *T Step Ringing
- *Relative Chroma Gain
- *Relative Chroma Time
- *Amplitude/Frequency
- *Luminance Non-Linearity
- *Chrominance Non-Linear Gain
- *Chrominance Non-Linear Phase
- *Differential Gain
- *Differential Phase
- *Chrominance-Luminance Intermodulation
- *Signal-to-Noise Ratio (VITS not required)
- *Low frequency periodic noise (VITS not required)
- *Relative Burst Gain
- *Relative Burst Phase.

In addition to the above in-service measurements, the following outof-service NTC 7 measurements may be performed with ANSWER:

- *Field Time Distortion
- *Long Time Distortion
- *Dynamic Gain Distortion
- *Color Burst Width
- *Breezway Width
- *H Sync Rise and Fall Times
- *Equalizing Pulse Width
- *Serration Width
- *Vertical Blanking Width.

The following measurements may be made at the Demodulator Output when the carrier reference pulse is presented:

- *Blanking level (VITS not required)
- *Reference White Level.

FCC AND RS-170A TIMING **MEASUREMENTS**

For all timing measurements, blanking level is 0 IRE. VITS are not required for timing measurements. RS-170A information, where different, is given in parentheses.

- *H Sync Width
- *Front Porch Duration
- *Sync to Start of Video Duration
- *Sync to Burst Start Duration
- *Sync to End Burst Duration
- *H Blanking Width.



Circle (55) on Reply Card



Circle (56) on Reply Card

NOW! CONTINENTAL'S 50 KW AM



Completely transparent. What you program in is what goes out. Faithfully reproduces the most sophisticated audio processing. Automatic Program Peak Controller gives you maximum loudness without overmodulation. Ready for AM stereo. Proven "On-Air" reliability.

Write for brochure on 317C-2 Continental Electronics Mfg. Co. Box 270879 Dallas. Texas 75227



Circle (57) on Reply Card



Circle (58) on Reply Card

Field report

4006-1 was supplied, although others may be used.

Because this was intended for use in several different areas, it was mounted in a portable short rack on wheels, making it easy to move from place to place. With ANSWER weighing more than 50 pounds, it can be placed with easy access to the signals that are to be measured.

For transmitter measurements, a precision broadcast-type demodulator is essential. ANSWER will measure exactly what it gets, whether it's a clean studio signal or a degraded offair signal. Also, if the signal to be measured is an off-air signal, a good

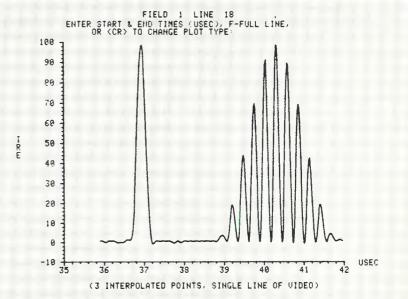


Figure 5 Composite VITS expanded to show 2T and 12½ pulses. Note that the V scale has been changed, and the H scale also changed to show relationships in microseconds—automatically.

MANUAL INDIVIDUAL MEASUREMENTS (NON-RESIDENT FUNCTIONS () TAKE MORE TIME

```
MEASURE
MNEMONICS LIST
SAMPLE & GRAPH
SCAN UERTICAL INTERUAL
LIST CHANNELS (= A@ CHANNEL A)
CHANGE TIMING STANDARD (= FCC )
CHANGE MEASURE MODE (= CONTINUOUS (TYPE S<CR>> TO STOP>)
        ENTER # OR CHANNEL (A# OR B#):
     Figure 6 List of individual measurements of information desired
KBTV CHAN.9 X-MITTER
CONTINUOUS (TYPE S(CR) TO STOP)
                                                                                      21-FEB-81 16:36:31
                                                             T. STD = FCC
                                                                      SOURCE:
SYNC:
                                                                                  AS CHANNEL A
LIMIT FILE: FACTOR.LIM
APL = 36 % (IRE)
                                                                                      UIGLATED LIMITS
                            98.5
39.9
39.7
BAR FINEL
SYNC AMPL
BURST AMPL
SYNC AMPL
EURST AMPL
BAR AMPL
SYNC AMPL
BURST AMPL
 BAR AMPL
BURST AMPL
```

Figure 7 Sample of Manual Individual Measurements with bar, sync and burst being measured continuously (group readouts are approximately 15 seconds apart.)

SYNC AMPL BURST AMPL

dedicated receiving antenna is necessary. This became readily apparent to KBTV during the initial setup and checkout. It should also be noted that some transmitter measurements should be made with envelope detection, and others are more accurate using synchronous detection. A Tek 1450-1 demod, which came as a part of the test unit, has a switchselectable choice.

Understanding the system

Training in the operation of the system began with a 2-hour session, with the assistance of our local Tek field engineer, covering the four basic routines, how they are developed and how best to use them. Another hour of hands-on use with a few questions here and there, and the operator begins to feel more comfortable with

The four main routines give the operator a wide range of control and choice. The first is Application Initialization (Figure 2). This describes the video inputs as composite or noncomposite, internal or external sync, reviews or changes limits, addresses the Automatic Call (option), assigns a heading for the readouts for an input channel, date and time of day, Monitor and Report scheduling and others.

The second, Manual Group Measurements (Figure 3), permits the operator to look at a group of related measurements. They may be timing, amplitude or vertical interval content. Also included is a Sample and Graph selection that will graph a particular line of either field and will also expand the graph both vertically (amplitude) and horizontally (timing). (Figures 4 and 5.)

The third mode is Manual Individual Measurements (Figure 6). Here, the operator may scan one or several measurements continuously while



The Author with the Tektronix ANSWER system.

Get rid of unwanted noise from carts and transmission systems.

With dbx Type II Noise Reduction, you get a full 40 dB increase in dynamic range. The new dbx Model 140 provides two channels of encoding and two channels of decoding-usable separately or simultaneously. Provision for Jensen output transformers. Active balanced inputs and other good stuff. See your dbx Pro dealer, or write for complete technical information.

Manufacturer's suggested retail price.



Model 140 Type II Noise Reduction System

dbx, Incorporated, Professional Products Division, 71 Chapel St., Newton, Mass. 02195 U.S.A. Tel. (617) 964-3210, Telex: 92-2522. Distributed in Canada by BSR (Canada) Ltd., Rexdale, Ontario.



Circle (59) on Reply Card



Circle (60) on Reply Card

REPLACEMENT TRANSFORMERS GATES, COLLINS, RCA, CCA



PLATE TRANSFORMERS

COLLINS 20V
COLLINS 20V-1, 20V-2, 20V-3
CCA FM-4000E
GATES BC1E, BC1F
GATES BC1G, BC1H
GATES BC1J\$400
GATES BC1T \$400
GATES BC5P 3 Phase\$1050
GATES BC500T
GATES FM-250\$200
GATES FM-1B
RCA BTA1G, BTA1H
RCA BTA1R, BTA1S
RCA BTA5G, BTA5H (Main or Teaser) \$750
RCA BTA10H (Main or Teaser)

MODULATION TRANSFORMERS

BAUER 707 Series										,			. \$550
COLLINS 20V Series								٠		,			.\$550
COLLINS 21E Series								·					\$1000
GATES BC1 Series .													.\$550
GATES BC5 Series .												v.	\$1000
RCA RTA1 Series													\$550

MODULATION REACTORS

GATES BC1 Series, 40 Hy @ 600 MA DC	\$400
GATES BC5 Series 35 Hy @ 1.4 AMP DC	\$650
10 KW Universal, 20 Hy @ 2.5 AMP DC .	385G

FILTER REACTORS

3 Hy @ 2.5 AMP DC, 10 KV INS								.\$200
5 Hy @ 1.0 AMP DC, 10 KV INS								
10 Hy @ 1.0 AMP DC, 10 KV INS	١.							.\$200
10 Hy @ 2.5 AMP DC, 10 KV INS	٠.							. \$350
15 Hy @ 1.0 AMP DC, 10 KV INS								. \$225

Many other transformers also available. Call us for free quotations. Large stock and fast delivery. 12 Month Guarantee on all items.

PETER W. DAHL CO., INC.

4007 Fort Blvd., El Paso, Texas 79930 Telephone: (915) 566-5365

Circle (61) on Reply Card


Even employees who have been with you for years can still learn something new.

Tell them about Direct Deposit. It's a quick. dependable way to have their Social Security or other Government payments sent straight to their personal checking or savings account. For more information write: Dept. of Treasury-OPRS B3. Annex 1. Room 226. Washington. D.C. 20226.

DIRECT DEPOSIT







KBTU CHAN.9 X-MIT	(REPORT TTER FCC MULTIBURST		21-FEB-81 16:27:05
LIMIT FILE: FACTO		71 217	SOURCE: AO CHANNEL A SYNC: INTA
APL = 22 % (IRE)		UIGLATED LIMITS LOWER UPPER
MHITE FLAG AMPL MB 500 KHZ MB 1.25 MHZ MB 2.0 MHZ MB 3.0 MHZ MB 3.58 MHZ MB 4.1 MHZ	98.5 IRE 59.0 % FLAG 58.0 % FLAG 60.0 % FLAG 60.0 % FLAG 60.0 % FLAG		

KBTU CHAN.9 X-MITTER (REPORT) FCC H. TIMING LIMIT FILE: FACTOR.LIM APL = 42 % (IRE)	21-FEB-81 16:29:43 SOURCE: AO CHANNEL A SYNC: INTA UIOLATED LIMITS LONER UPFER
H. BLANK 4 11.68 USEC SYNC MIDTH 4.69 USEC SYNC RISETIME 140.0 NSEC SYNC FALLIIME 120.0 NSEC SYNC-SETUP 8.81 USEC	** 10.46 11.19 ** 9.2 1000.0
SYNC-SETUP 8.81 USEC FRONT PORCH 2.88 USEC SYNC-BRST END 7.74 USEC BURST MIDTH 8.0 CYCLES BREEZEMAY .82 USEC	* 8.5 1899.0
KBTU CHAN.9 X-MITTER FCC U. TIMING LIMIT FILE: FACTOR.LIM	21-FEB-81 16:30:22 SOURCE: A0 CHANNEL A SYNC: INTA
APL = 66 % (IRE)	VIOLATED LIMITS LOWER UPPER
U. BLANK 4 F1 20.4 LINES U. BLANK 4 F2 21.7 LINES EQUALIZER HIDTH 49.9 % SH SERRATION WIDTH 4.93 USEC	** 18.3 21.1

Figures 8-11 Typical readouts taken from Monitor and Report programs, with errors introduced to show caution (*) and violation (**) of established limits.

Field report

making equipment adjustments (for instance, differential gain, differential phase, bar, sync, burst). Any number of some 50 measurements may be entered via a mnemonics list and ANSWER will continuously measure and read them out. In practice, only two or three would usually be read at a time. Figure 7 is an example of this type of operation, and the groups are approximately 15 seconds apart.

Fourth is the Monitor and Report mode. (Figures 8 to 11.) In this mode, the system continuously monitors both inputs for more than 20 different parameters, timing and amplitude. At the Initialization, specified times of day may be entered for a Report to be made. For example, this could be early morning, mid-afternoon and late evening. While in the monitor mode, no Report is made until the specified time, or a limit is exceeded. When a limit is exceeded, this program will continue to Report until the parameter is corrected. In Figures 8 to 11, errors were introduced to show Caution (*) limits or Violation (**) of limits. Options are available for such out-oflimits measurements to activate an alarm or to originate a call to one of several telephones.

We learned that a valuable option would be a hard-copy unit to receive and print out the Reports, for providing documentation of measurements at any time, or for A/B comparisons. Furthermore, with the date, time of day, APL, field and line and all pertinent parameters of the measurements being printed out, a certified document is provided.

ANSWER is particularly useful in the studio for measuring or monitoring H and V blanking widths, pulse rise and fall times, and timing relationships. Figures 12 and 13 illustrate some timing measurements. Figure 14 is a measurement of a line selected at random with a full field multiburst

The transmitter at KBTV is normally unattended, operating with a Tek 1440 pre-correction unit in a closed loop around it. Monitoring the demod on one channel and the transmitter input on the other gives a world of information on what the transmitter is doing. Or, monitoring bar, sync and burst, as in Figure 7, is an efficient way to accurately set modulation depth quickly.

Installation

Installation of ANSWER is simple and straight-forward. All it really needs to know is the date and time, and zero and 100% APL. From this, it will take over because the batteryoperated memory only needs this the first time. However, the A and B inputs should be identified, along with the station call letters, channel number and any other information that you may want included.


Violation and Caution limits are factory pre-programmed, but may be changed by the user. Measurements may be made showing FCC, NTC-7 or RS170-A limits-or any other desired

It would be nice to be able to chart the length of time it takes to call up a particular program or run a set of measurements. The fact is that the user has such a wide choice of measurements and programming options that this is difficult. A user with a need for a small number of measurements to be made at frequent intervals may program the unit to make just those in a matter of seconds, while another wanting a full group may have to wait for as long as a minute.

It takes no time at all to begin to fault this machine for taking 30 seconds to make a measurement, and failing to remember how long it formerly took to do it manually using a scope and vectorscope with a camera. A fair idea of the maximum times that might be involved would be about one and a half minutes to call



NOW! **CONTINENTAL'S**



High performance. Offers you high fidelity, dynamic balance, good stereo separation, extremely low noise and distortion; excellent frequency stability. Easy installation. Low power consumption. Proven exciter. Available with fully automatic exciter and combiner control.

Write for brochure on 817R-1 Continental Electronics Mfg. Co. Box 270879 Dallas, Texas 75227



Circle (64) on Reply Card

engineering

Advertising Sales Offices

NEW YORK, NEW YORK

Joe Concert, Phone: (212) 888-1977 Tom Palmisano, Phone: (212) 888-7696 4 West 58th St. New York, NY 10019

KANSAS CITY, MISSOURI

Jan Winters. P.O. Box 12901 Overland Park, KS 66212 Phone: (913) 888-4664

LOS ANGELES, CALIFORNIA

Herb Schift. 3055 Wilshire Blvd.. Suite 630 Los Angeles, CA 90010 Phone: (213) 387-0639

LONDON, ENGLAND

John Ashcraft & Co., John Ashcraft, 12 Bear St. Leicester Square, London, WC2H 7AS

England Phone: 930-0525 Telex: 895-2387

AMSTERDAM, HOLLAND

John Ashcraft & Co., John J. Lucassen. Akerdijk 150A, 1171 PV-Badhoevedorp. Holland

Phone: 0-2968-6226 Telex: 11640

TOKYO, JAPAN

International Media Representatives, Ltd. 2-29, Toranomon 1-shome, Minato-ku

Tokyo 105. Japan Phone: 502-0656

NORWOOD, AUSTRALIA

Williamson & Associates, John Williamson, No. 2 Edmund St., Norwood, S.A. 5067 Australia Phone: 42-7074

Field report

up or change from one program to another, about two minutes to go through a full Monitor and Report, a Sample and Graph display in less than a minute, and roughly twice that for a 3-point interpolated trace.

System construction

Construction is of the usual Tek high quality. The boards are made by Tektronix and the microprocessors are by Texas Instruments. A circuit board map, board versions and options are outlined on the inside of the front door. This information is necessary in the event of a call for technical support. There is a key lock for the front access door and a key switch for writing access to the memory.

Quality control is said to be rigorous, and a detailed examination of the chassis and boards bears this out. According to Tek sources all com-

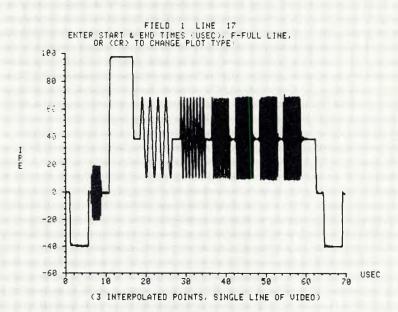


Figure 12 Sample and graph presentation of F1/L17

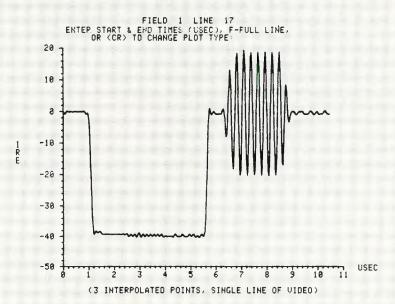


Figure 13 Sample and graph of F1/L17 expanded to show sync to burst timing.

ponents are spot checked on receipt. Boards are individually tested under hot and cold conditions, and finally the entire unit is similarly tested as well as shake-tested. The equipment that KBTV received was well-packed and could have withstood rough handling. Unless a customer requests otherwise, all units are shipped by air.

Documentation and software

As with most Tektronix equipment, manuals and full documentation come shipped with the unit. Complete programming information is also supplied for the user to modify or write any new programs for a particular need.

Software support is vital to software-controlled equipment, and Tektronix's experts provide several resources. Updates would be issued annually to correct known bugs, and to incorporate enhancements found desirable. New software would be guaranteed to run on any operating system provided that it has been kept updated. A monthly newsletter would keep the user up to date with helpful hints. A library of program listings would be set up and available to those subscribing to it. (These are all in addition to the telephone hotline for specific problems.)

Special purpose software will not be available from Tektronix. They prefer that the user contact a programmer familiar with ANSWER to handle special requirements. An alternative for a station with strong programming talent available is a 1-week Tekinstructed class at the factory to train those wanting to learn how to program the system. It was interesting to note that a competent programmer, without prior knowledge of the instrument, was able to communicate with it within a few minutes.

Technical support is as vital as is software support. The first 90 days of use is the period most errors or interface problems might occur. If there are problems that cannot be immediately rectified either over the phone by conversation, or via modem, Tek promises to have a specialist onsite anywhere in the country within 48 hours. Users not able to or desirous of maintaining the equipment over a long period of time have the option of a maintenance contract. These con-

THE MATCHMAKERS

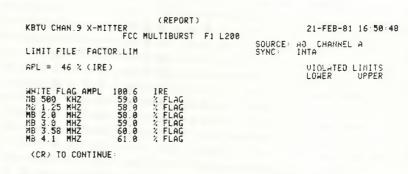
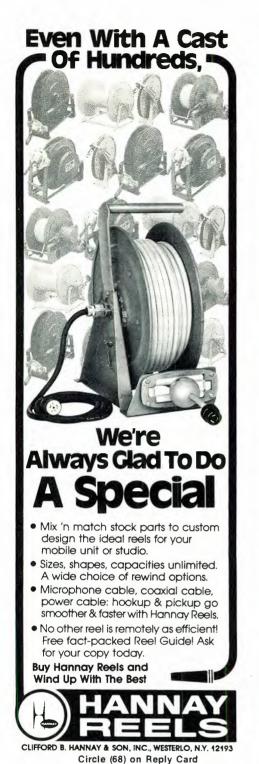


Figure 14 F1/L200 (selected at random) for full field test signal.





Circle (46) on Reply Card





DA 2-6 DISTRIBUTION AMPLIFIER \$275.00, cwo

- Two One Input, Six Output DA's
- Active Balanced Inputs and Outputs
 Individual Level Control each output
- + 24 dBm Maximum Output
- < 0.1% Total Harmonic Distortion

Excalibur Electronics, Inc. 5645 Mount Burnside Way, Burke, Virginia 22015 Write for Info on Other Products

Circle (69) on Reply Card

Field Report

tracts are individually negotiated, as the distance for a service call is a factor. Also, there are three different levels of service, depending on the urgency of the need. All repairs are made on-site, not on a ship-to-factory arrangement.

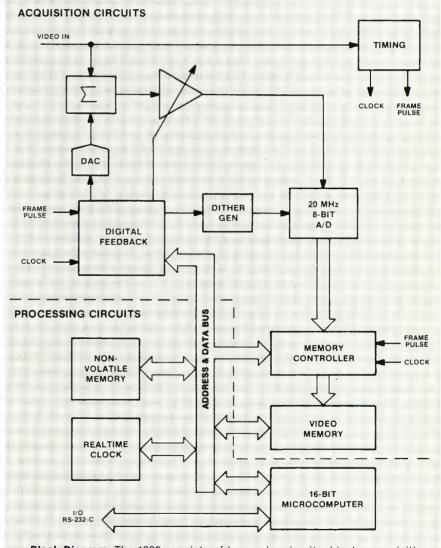
Locating the system

One of the first questions asked was about the best place to locate this type of equipment. Having worked with it extensively at both transmitter and studio locations, my feeling is that the master control area is the most practical. The transmitter can always be monitored off-air with a demod. If it is portable, it is that much more useful.

This is an impressive and powerful piece of test equipment. It is well-

designed, sophisticated, highly specialized, state-of-the-art and expensive. During our tests, it performed well and did everything asked of it. For what it can do, it is money well spent: the larger the operation, the more efficient it becomes.

The future of automatic digital measuring techniques seems to be limited only by imagination. The technology is already here for highly accurate RF measurements with the programmable spectrum analyzer. It would seem to be only a matter of time and packaging before an entire TV proof of performance can be done almost automatically. A combination of a state-of-the-art programmable spectrum analyzer, automatic digital measurements and frequency measurements could make the time-consuming proof a thing of the past.



Block Diagram. The 1980 consists of two major circuitry blocks: acquisition and processing.

The Analog-to-Digital Converter (ADC), along with the Comparator, Variable Gain Amplifier, Digital-to-Analog Converter (DAC), Dither Generator, Acquisition Memory, Memory Controller, and Digital Feedback comprise the acquisition circuitry.

The Non-Volatile Memory, Real-Time Clock, Microcomputer, and the Data and Address Bus structure are the processing circuitry.

people

COMSAT General TeleSystems Inc., has named **Richard W. Jahnke** vice president, marketing. As vice president he will be responsible for TeleSystems' day-to-day marketing operations, including domestic and international sales and product planning. Jahnke has over 20 years' experience in the telecommunications industry, including management positions with the Pacific Telephone Company and RCA Corporation.

John Edward Pritchett, president of Quantam Audio Labs in Glendale, CA, died January 29, 1981, age 41. Pritchett had a controlling interest in the company and had been with them since 1975. Prior to that he worked for Fender Music, Altec Lansing, and the James B. Lansing Company.

Microwave Associates Communications Company, CATV/satellite division, announces the organization of their new sales force that will focus on the sale of satellite and FM microwave products to the CATV, institutional and commercial markets. Sales managers for indicated regions: northeast, **Don Sicard**; mid-Atlantic, **Gary Deaner**; southeast, **Phil Cass**; midwest, **Dave Headley**; southwest, **Jim Rushing**; Rocky Mountain, **Gary Atkins**; western, **Al Gillingham**; Canada, **Bob Trowhill**.

Frank B. Logan has moved to national marketing manager for Datatron Video Systems, Tustin, CA, from a similar position at Convergence Corporation.







Rhodes

Herb Schiff, Broadcast Engineering's West Coast marketing manager, received the 1980 BE Marketing Achievement Award during the NAB. The award was presented for his record market share and sales increases during 1980.

Bill Rhodes, editorial director of Broadcast Engineering magazine, is shown with the 1st annual Intertec Publishing Electronics Group Editorial Excellence Award presented during NAB for the editorial content of the December, 1980, issue of BE, "Broadcast Technology: Update 1981."

Perfect Timing

MASTER CLOCK SYSTEMS



If seeing the same time on all your clocks is important, select **ES 192** - Line Frequency timebase, for only \$312.

If a guaranteed accuracy of three seconds per month is what you want, choose **ES** 160-\$1,005.

How about <u>one</u> second per month? **ES** 160/1-\$1,179.

Or National Bureau of Standards accuracy! **ES 190** is synchronized to Radio Station WWV to provide a Master with unquestioned accuracy. \$1,179 with receiver and antenna.

For a Time/Temperature Master, ask for ES 196-\$737.


ESE Master Clock Systems are simple to install. All Masters have a Serial Time Code output, able to drive twenty slave displays without buffering. Slaves range in size from .3" LED to 2" gas discharge displays, priced from \$152 to \$432

IF YOU ALREADY HAVE A SYSTEM AND WANT TO EXPAND IT, get the **ES 167** Serial Time Code Generator (\$141), then add any number of our low cost slaves.

Many, many options and accessories are available. Ask us about them. Our brochure tells the whole story, but not for long. We keep adding new products.



Write, Wire or Call: (213) 322-2136 142 SIERRA STREET •EL SEGUNDO, CALIFORNIA 90245



Circle (71) on Reply Card



Circle (72) on Reply Card

Live and help live

Children all over the world are fighting cancer and other killer diseases that have invaded their young bodies. Please help the research continue so the cure can be found.

Give and help live.



For further information or to make a tax-deductible gift, write 539 Lane Avenue, Memphis, Tennessee 38105.

Danny Thomas, Founder

ST. JUDE CHILDREN'S RESEARCH HOSPITAL

new products

News/production camera

A small, light and portable broadcast news/production color TV camera, the PK-60, has been introduced by **Toshiba America**. The PK-60 weighs 9.4 lbs. and measures 11x9x3.7 inches. Minimal power consumption of 20.6W allows more than two hours of camera operation with a NiCad battery. The camera can be set up at the studio and used on remotes with no additional setup required.

Circle (201) on Reply Card

Varactor chips

Microwave Associates has announced development of the MA-45200C series of silicon microwave tuning varactor chips. The new devices are specifically designed to obtain high Q and large capacitance changes with bias voltages by an essentially abrupt junction. High density glass passivation techniques promote high reliability and low reverse leakage. Close capacitance tracking between chips is maintained. Metalization on the top and back surface of each chip is closely controlled to guarantee minimum contact resistance and to assure reliable bonding with conductive epoxy, thermal compression, or solder. Custom designs available.

Circle (202) on Reply Card

Consoles for recorders

Two floor-standing consoles have been made available for Tascam recorder/reproducers. The CS-600 is for use with the model 35-2B 2-track mastering recorder that has separate housings for transport and electronics. The CS-800 is for use with either the model 80-8 8-track multichannel recorder or the model 40-4 4-track multichannel recorder. Provisions are made to accommodate the optional dbx processors, model DX-8 or model DX-4. Both consoles are made of metal and feature heavy-duty casters and padded arm rests.

Circle (203) on Reply Card

Noise reduction system

dbx Inc. is introducing the model 140, a 2-channel simultaneous encode/decode Type II Tape noise reduction system for broadcast applications. This 1¾-inch high rackmountable unit features RFI protected active balanced inputs, single-ended outputs with on-board provision for Jensen output transformers, barrier

strip termination for inputs and outputs and dbx encoded disc playback capability.

Circle (204) on Reply Card

Tunable converter options

The tunable down converter from Tektronix provides precision frontend RF to IF frequency conversion for Tek's new 1450-2 and 1450-3 demodulator mainframes. Known as TDC1 and TDC2, the tunable down converters, with options, may be used for demodulator applications. The TDC1 supports the System B VHF band and is tunable over channels 2-12 (but not Channel 2A). TDC2 supports System G and I UHF bands and is tunable over channels 21-69. Either of these two converters gives users precise channel demodulation, and both feature several high performance capabilities.

Circle (206) on Reply Card

Digital reverb system

Ursa Major presents a new digital reverberation system, the model 8X32 that produces a range of natural and artificial reverberation effects suitable for studio, broadcast, live performance and other applications. The microprocessor-based front panel has separate LED read-out and control for each adjustable reverberation parameter. The 8X32 also features a bank of 32 non-volatile storage registers that allow users to store and recall 32 complete reverb set-ups, and to edit them at will. Four basic programs are available.

Circle (205) on Reply Card

To INTELSAT specifications

Mitsubishi Electronics America (MELA) is marketing dual conversion down converters for satellite communication earth stations and IF filter/equalizers for INTELSAT earth stations. The down converters series U-4536 - operate in the 4GHz (3.7 to 4.2) down-link frequency band and can receive all carriers specified in INTELSAT B.G. specifications. Although so compact that two can fit side by side on a 19-inch rack shelf, the down converters offer six options, including frequency synthesized HLO Type 1 (in 125kHz steps, fully automatic and applicable for FM-FDM carriers), and Type 2 (in 1MHz steps with mechanical cavity tuning and ultra-low noise characteristics suitable for SCPC traffic).

Circle (207) on Reply Card

ad index

ad index	
A.F. Associates	53
ADM Technology Inc	IFC
Ampex Corp	
Andrew Corp	
Arriflex Corp	
Beaveronics	71
Belar Electronic Lab	
Berkey Colortran	
Beston Electronics Inc	
Broadcast Electronics	
CMX Orrox	
Camera Mart Inc	
Cetec Antennas	24
Cezar International Ltd	
Christie Electric Corp	
Cinema Products Corp	10
Continental Electronics	
Mfg. Co	
dbx, Inc.	
Peter W. Dahl Inc	
Datametrics Inc	
Datatron Inc	
Dolby Labs	
ESE	
Electro Voice Inc.	16
Excalibur Electronics Co	
Farrtronics Ltd.	
Fesco Inc.	64
Clifford B. Hannay & Sons	7.4
Inc	
Hitachi Denshi America Ltd	
Howe Audio	
International Tapetronics Kelcee Communications	
Knox Video Products	
Leitch Video Ltd	
Lenco Electronics Inc	
Lerro Electrical Corp	
Lexicon Inc.	
McMartin Industries	55
Microtrak	
MiLab	
L. Matthew Miller	
Associates Ltd	62
Monroe Electronics	
N-Pro	
Rupert Neve	
Opamp Labs Inc	
Panasonic	
Polyline Corp	
Potomac Instruments	
Quantum Audio Labs	
Ramko Research	17
Rohde & Schwarz	59
Sennheiser	42
Sescom	76
Sigma Electronics	60
Sony Video Products	
Standard Tape Lab Inc	
Stantron	
System Concepts	
3M Mincom	
360 Systems	
Telex Communications Inc	7, 12

professional services

VIR JAMES P.C. CONSULTING RADIO ENGINEERS Applications and Field Engineering Computerized Frequency Surveys 4940 E. 39th Ave.

Phone: (Area Code 303) 393-0468 DENVER, COLORADO 80207

Member AFCCE & NAB

STEIGER, HURRAY & ASSOCIATES INC.

Broadcast Technical Consultants
ANTENNA SYSTEM

SPECIALISTS 6816 Westview Drive Cleveland, OH 44141 (216) 526-7187

RALPH E. EVANS ASSOCIATES CONSULTING COMMUNICATIONS ENGINEERS

216 N. Green Bay Road
Suite 208
Thiensville, WI 53082
Phone: (414) 242-6000 Member AFCCE

R. L. HOOVER

Consulting Telecommunications
Engineer
11704 Seven Locks Road

11704 Seven Locks Road Potomac, Maryland 20854 301-983-0054

Member AFCCE

MIDWEST ENGINEERING ASSOCIATES

Consulting Engineers
150 Wesley Hd.,
Creve Coeur, IL. 61611,
309-698-3160.
Meniber AFCCE

Radiotechniques

STATION DESIGN & CONSTRUCTION
TECHNICAL SERVICE • APPRAISALS
EQUIPMENT DESIGN & MANUFACTURING
402 Tenth Avenue, Haddon Heights, NJ 08035

(609) 546-1841

SMITH and POWSTENKO

Broadcasting and Telecommunications Consultants

2000 N. Street, N.W. Washington, D. C. 20036 (202) 293-7742

G.A. GILBREATH ASSOCIATES INCORPORATED

AUDIO/VIDEO BROADCAST CONSULTANTS

6357 LAWTON AVENUE LAS VEGAS, NV 89107 (702) 878-8313

Lechman, Colligan & Associates Telecommunications Consultants Applications – Field Engineering General Radio Science Domestic and International Suite 205

2033 "M" St. N.W. Washington, D.C. 20036 (202) 775-0057 or (301) 229-5577 LAWRENCE L. MORTON, E.E.
And Associates
Consulting Telecommunications Engineers
AM, FM, TV and Low-Power TV
Applications and Field Engineering
Computerized Frequency Searches
1747 South Douglass Road, Suite D
Anaheim, California 92806
(714) 634-1662

D. L. MARKLEY

& Associates, Inc. CONSULTING ENGINEERS

206 North Bergan Peoria, Illinois 61604 (309) 673-7511 Member AFCCE

McCLANATHAN & ASSOCIATES, INC. Consulting Engineers

APPLICATIONS & FIELD ENGINEERING TURNKE (INSTALLATIONS - RADIO & TV DIRECTIONAL ANTENNA DESIGN

P.O. Box 750 PORTLAND, OREGON 97207 Phone: 503/246-8080 Member AFCCE TWX 910-484-6112/Frontler

Yamaha......15

dataworlding

AM • FM • TV

Translators/Low-Power TV
Directories
Allocation Studies/Antenna Design
1302 18th St., N.W., Suite 502
Washington, D.C. 20036
(202) 296-4790

CHARLES F. KOCHER, P.E.

Consulting Radio and TV Engineer
Allocation Engineering
Antenna Systems
27235 Berkshire Drive
Southfield, Michigan 48076
(313) 357-2304
Member AFCCE

classified

Advertising rates in Classified Section are 50 cents per word, each insertion, and must be accompanied by cash to insure publication.

Each initial or abbreviation counts a full word.

Minimum classified charge, \$4.00.

For ads on which replies are sent to us for forwarding (blind ads), there is an additional charge of \$5.00 per insertion, to cover department number, processing of replies, and mailing costs.

Classified columns are not open to advertising of

any products regularly produced by manufacturers unless used and no longer owned by the manufacturer

HELP WANTED

TELEVISION BROADCASTING **TECHNICIAN 5**

Menomonie, Wisconsin Location: University of Wisconsin-Stout Teleproduction Center, Menomonie, Wis. Menomonie offers local outdoor recreational opportunities as well as a major metropolitan cultural center 60 miles to the west. Duties: Complex and emergency maintenance adjustment of all television production equipment; equipment modification/construction. Special requirement: FCC first class license. Apply to Pamela Thornburg, Personnel Office, UW-Stout, Menomonie, WI 54751. An Equal Op-7-81-1t portunity Employer.

Put your money where your Heart is.



WE'RE FIGHTING FOR YOUR LIFE

TRAINING

ELECTRONICS DEGREE by correspondence. Earn A.S.E.T., then B.S.E.T. Free brochure. Grantham College, 2550 South La Cienega, Los Angeles, California

FIRST PHONE through cassette recorded lessons at home plus one week seminar in Boston, Philadelphia, Detroit, Atlanta or Seattle. Our twentieth year teaching FCC license courses. Bob Johnson Radio License Preparation, 1201 Ninth, Manhattan Beach, Calif. 90266. Telephone 213-379-4461. 8-78-tf

ONE STOP FOR ALL YOUR PROFESSIONAL AUDIO REQUIREMENTS. Bottom line oriented. F.T.C. Brewer Company, P.O. Box 8057, Pensacola, Florida 32506.

HELIAX-STYROFLEX. Large stock—bargain prices—tested and certified. Write for price and stock lists. Sierra Western Electric, Box 23872, Oakland, Calif. 94623. Telephone (415) 832-3527.

MOTOR REBUILDING: Your Cart Motor rebuilt to new motor specifications. 1 year guarantee. Any make, any model. Introductory price, \$75.00 F.O.B. factory. We pay return shipping. Sorry, no C.O.D.'s. NEAL WHOLESALE DISTRIBUTORS, 7216 Robin Road, Fair Oaks, CA 95628. 7-81-1t

BROADCAST ENGINEERING SERVICE COMPANY: TV-FM-AM field engineering emergency mainte-nance – turnkey installation system design – survey and critique interim maintenance or chief engineer. B E S Company, 100 Star Trail, New Port Richey, Fla. 33553. (813) 868-2989. 7-81-6t

EQUIPMENT FOR SALE

FOR SALE: 3-RCA TR3 Players, 2-TR4 Players, 1-TR5 Recorder. All high band. 1 Dynair 1400 Series Routing Switcher, 20x20. Jim Moore, KADN-TV. (318) 237-1500.

FOR SALE EQUIPMENT - Used Equipment Bargains: FOR SALE EQUIPMENT — Used Equipment Bargains; GE T157 30 RW UHF Transmitter \$85,000; Complete GE Film Island \$18,000; RCA TR-22 Hi-Band VTR \$12,000; Ampex 1200B VTR, AFA Rebuild, Editor, \$16,000; IVC 500 Color Camera \$4,500; CVS 504B Time Base Corrector, \$5,000; CDL VSE-741 Switcher \$2,500. Hundreds of Ather Island 20 Repeat and several sections. dreds of other items. 30 Brands new equipment. Call Bill Kitchen or Jim Herring, Quality Media Corporation, (404) 324-1271. Remote Production Cruiser: Beautiful condition, full air-conditioning, camera platform on top, new diesel engine and drive train. Equipment includes: (3) GE PE-350 cameras (can upgrade), minicam, motorized cable reels, full monitoring, full audio and video switching. Quad VTR and 3/4" editing system. \$146,000 takes it all. Call Bill Kitchen, or Jim Herring, Quality Media Corporation, (404) 324-1271. New 5 KW Hi-Band VHF Transmitter: Never used, in factory crates. Standard electronics model No.'s AH653, TH652, TH613. Tuned to Channel 10, can be tuned to any hi-band channel, \$30,000. Bill Kitchen Couling Media Corporation. Kitchen or Jim Herring, Quality Media Corpora-tion. (404) 324-1271. Used ENG Equipment: Sony DXC 1600 Cameras, 4 avail. \$1,200 ea.; Sony RM-400 Editor \$800; Convergence ECS-1 Joystick Editor \$2,500; Sony VO3800 34" VTR \$1,500; Sparta A15 Audio Console \$400. Call Bill Kitchen or Jim Herring, Quality Media Corporation. (404) 324-1271. 7-81-1t

COMPLETE PARTS INVENTORY for RCA TV Transmitters and TTU1B/TTU25. Call (408) 757-8886.

FOR SALE: Tayburn Helicopter ENG electronics package; includes TBT-202 2GHz transmitter and 12-watt amplifier, TBR-202 receiver, transmit and receive antenna systems including actuators, control and annunciator panel and cables. Equipment installed on Hughes 500 1½ years ago and has been working excellently since. Contact: Pete Ford, WTSP-TV, P.O. Box 10,000, St. Petersburg, FL 33733, (813) 577-1010.

FOR SALE: BARCO Professional Monitors (discontinued models under full warranty) at the unbelievable price of \$1,500 each. Contact Alan Davis at Rohde & Schwarz (201) 575-0750.

NTSC CHROMA KEYER 7000. CBS Laboratories Composite Keyer like new — \$2,200. Tabb Consultants, 843 Holbrook, Simi Valley, CA 93065, (805) 526-5638.

4 RCA TK-44A color cameras with lenses, nearly new PbO's and extensive spare modules, and 2 Schneider 30x20 with RCA TK-44-45 mount. Applied Electronics Ltd., Toronto (416) 252-3761.

BROADCAST CRYSTALS: for AM, FM or TV transmitters, frequency change, repair or replacement of oven types. Also vacuum types for RCA, Gates, Collins, CCA, etc. transmitters. High quality products, reasonable prices and better delivery! Don't be without a spare crystal. Frequency change for FM and AM nomitors. Over 30 years in this business. Eidson Electronic Co., Box 3751, Temple, Texas 76501. Phone (817) 773-3901.

EQUIPMENT FOR SALE (CONT.)

GLITCH AWARD! Give this humorous, framable award to fellow video workers for errors, production goofs, missed shots, etc. \$2.95 + 1.00 handling. Also, funny Color Camera Registration Charts. Specify: FUZZY or CURVED lines. \$2.00 + 1.00 handling. Send check to:
AaRLO Enterprises, 109 Minna St., Suite 254, San
Francisco, CA 94105.

RCA-TK-76 camera with lense. Excellent condition, low hours, \$24,000,00, 206-392-3011. 6-81-6t 6-81-6t

LATE MODEL SATICON equipped Hitachi SK-90 color camera with 12-1 Fujinon/AC/batteries/high speed charger/case. One owner. (412) 765-3910 days, (412) 231-7573 nights. \$20,500. 7-81-2t

HL-77 IKEGAMI CAMERA w/Cinema Products digital control unit, 41/2" viewfinder - \$19,500.00. (213) 843-

RAYTHEON KTR-II TV-Microwave Relay – 7GHz including one audio channel. Good condition, Available now \$5,000. Contact Jim Chadwick (207) 945-6457 7-81-1t

GATES 250 RS CAROUSEL, RA 1 random access selector. Two 500' Andrew F HJ2-50A 1/4" Hiliax (new). One 190' LDF4-50 1/4" Heliax (new). Best offer. WIYD, P.O. Box 640, Palatka, Florida 32207. (904) 325-7-81-1t 4556

REMOTE PRODUCTION VEHICLE. 27 foot of production length on roadworthy Ford chassis and cab. Entire unit custom built by Ampex for Transmedia. Aluminum body by Montibello with welded steel drop-frame storage compartments. Originally configured for 6 cameras. All original cabling in place and excellent. Three phase/single phase, all voltage patchable with Stabiline regulators. Air conditioning and heating functional. Four Hampay electric cable role heating functional. Four Hannay electric cable reels and dual voltage power cable reel. The unit is panelled and carpeted with all racks in place. Present equipment includes two TKP 45 cameras complete with Plumbicon tubes, lenses and O'Connor Hydropeds. The switcher is a CDL VS10. Audio console is Collins 212T-2 sixteen input with 4 Ward Beck AA601 distribution amps. Monitoring includes 2 Tek 527 WFMS and a Conrac RHA19. Intercom all operating stations and two 5 line phones each position. Telephone bay. Extensive external connector panel. 400 feet of TV81 camera cables, air compressors and other items. CONTACT DIRECTOR OF ENGINEERING, WYES-TV, (504) 486-5511. NO COLLECT CALLS. SERIOUS IN-QUIRIES ONLY.

RCA TK 76C CAMERA. In service 6 months. Angenieux 15 to 1 zoom lens, pistol brace, range extender. Large and small viewfinders. Plumbicon tubes. Carrying case. \$33,500. WYES-TV, (504) 486-5511. No collect 6-81-2t

TRANSMITTER TUBES REPROCESSED - Save 40 to 50%. 3CX2500, 4CX5000, 4CX15000 and many others. Write for details. FREELAND PRODUCTS CO., 3233 Conti St. N.O., La. 70119. (504) 822-9222. 6-79-tfn

HELP WANTED

TELEVISION MAINTENANCE ENGINEER needed for small market CBS affiliate on California's north coast. Capable of advancing to chief engineer position, familiar with transmitter operation, microwave, quad, 3/4" and mini-cam. Pleasant coastal living, great hunting and fishing. Excellent benefits. Write Don King, Operations Manager, KIEM-TV, 5650 S. Broadway Eureka, CA 95501.

BROADCAST MAINTENANCE ENGINEER wanted for growing ABC affiliate in South Florida. Must be capable of maintaining engineering equipment, studio cameras, QUAD, and video cart machine. Two years maintenance experience required. Send resume and salary requirements – Personnel, WPEC-TV, Fairfield Drive, West Palm Beach, FL 33407. EOE m/f.

VIDEO SYSTEMS & MAINTENANCE ENGINEER for teleproduction and audio-visual equipment. Requires 2nd class FCC license and a minimum of one year experience in an engineering position. Must be proficient in all aspects of industrial video repair/maintenance & system design. Experience in repair of audio visual equipment preferred. APPLICATION DEAD-LINE: July 13, 1981. POSITION BEGINS AFTER July 20, 1981. SOUTH OKLAHOMA CITY JUNIOR COLLEGE, Personnel Services, 7777 South May Avenue, Oklahoma City, Oklahoma 73159. EQUAL OPPORTUNITY TUNITY EMPLOYER.

Field Service Engineers

The Grass Valley Group, Inc., a leading manufacturer of television broadcast equipment, is looking for people who want challenging professional positions. Openings exist in California, Indiana, New Jersey, and Georgia.

These challenging positions combine chances for U.S. travel plus marketing and engineering career opportunities. Individuals with experience designing and/or maintaining television broadcast systems are required to provide after-sales support for our wide variety of complex systems.

Interested and qualified candidates are invited to send a resume in confidence to Sylvia Smith, The Grass Valley Group, Inc., P.O. Box 1114, Grass Valley, CA 95945. An Equal Opportunity Employer M/F/H.

The Grass Valley Group, Inc.

A Tektronix Company

TELEVISION HELP WANTED—TECHNICAL: \$40,000 + FIRST YEAR GUARANTEED. Our company has grown so quickly in the past 5 years, we are in desperate need of a very special person who knows broadcast equipment intimately and has aggressive sales ability. We are diversifying into other areas and need someone to take over the equipment sales division. Responsibilities include sales of new and used broadcast equipment and further development of equipment sales division as business demands. We are a first rate company and believe in paying top dollar for the right person. Call Bill Kitchen, Quality

ENGINEERS, TV Systems Engineers, Electronic Technicians, Technical Supervisors, Maintenance. Immediate openings. Experienced. Full time. Full benefits, plus Pension. Excellent salary plus commissions. Send resume to Technical Operations, Inc., P.O. Box 840, New Hyde Park, N.Y. 11040, or call Personnel Mgr. (516) 352-2238.

Media Corp., (800) 241-7878.

9-80-TFN

WE'RE IN THE MARKET for a qualified maintenance engineer with aspirations to become assistant chief. Needs background in studio and transmitter. Offering good salary and benefits package and the Monterey Peninsula to live. Send resume to Ken Warren, Chief Engineer, KMST-TV, 46 Garden Court, P.O. Box 1938, Monterey, California 39340. A Retlaw Broadcasting station. EOE. 3-81-4t

HELP WANTED TECHNICAL: Radio Stations WEOK-AM and WPDH-FM, Poughkeepsie, New York, has an immediate opening for a Chief Engineer. Minimum 2 years experience, first phone, state-of-the-art equipment. Salary negotiable based on experience. Checkable references...Equal opportunity employer. Call Ralph Arrigale at (914) 471-1500. 7-81-11

WJBF-TV IS LOOKING FOR AN EXPERIENCED broadcast engineer. Applicants must have ENG maintenance experience and some transmitter experience would be helpful. Duties will include studio maintenance on RCA and Ampex equipment. An excellent opportunity to be with the market's leading station. Excellent salary and benefits. Send resumes to: Doug Moore, WJBF-TV, P.O. Box 1404, Augusta, GA 30903. An equal opportunity employer.

ASSISTANT CHIEF ENGINEER for medical video production facility. Innovative staff. Type C-1" and ¾". Requirements: Two years university or technical school in electronics and three years experience in television broadcasting. \$1510/month plus excellent benefits including 5 wks. paid vacation. Deadline: August 1, 1981. Contact Personnel Office, Southern Illinois University School of Medicine, P.O. Box 3926, Springfield, Illinois 62708. Affirmative Action/Equal Opportunity Employer.

LIGHTING EQUIPMENT SALES: Bardwell & McAlister needs sales engineers, sales reps., dealers, and agents for full line of TV and motion picture lighting and grip equipments. Many U.S. Territories and overseas open. Please write to Arthur Florman, President, Bardwell & McAlister, 7051 Santa Monica Blvd., Hollywood, California 90038.

TECHNICAL SUPERVISOR-PRODUCTION: Responsible for all technical aspects of studio production from pre to post. Knowledgeable and capable in all areas including camera, 1" and 2" VTR, SMPTE editing and audio. Consult on lighting. Must be capable of delivering consistent high quality product. Limited field work, maintenance. Supervisory experience required. Salary commensurate. Contact Director of Finance, WYES-TV, P.O. Box 24026, New Orleans, LA 70184. An equal opportunity employer.

\$20,000/PART TIME. Several engineers needed for unusual field project. South, east, mid-west. Keep your present job. Flexible hours; many benefits. Requires degree or equivalent work experience plus ability to deal with people. Resume to Mr. Melear, 3615 Saxon Way, Marietta, Georgia 30062.

MAINTENANCE WIZARD WANTED—Maintenance Engineers imagine this: a sleek modern videotape production facility that produces national spots for major agencies as well as non-broadcast projects for large corporations. Staffed with young, energetic, dedicated personnel. If you qualify in the maintenance of RCA and Norelco cameras, Ampex 2" and 1" type C videotape, CVS EPIC computer tape editing, Vital Squeezoom, and would like to work in the Chicago market, call or write: John Gebhard, Chief Engineer, Telemation Productions, 3204 W. Westlake Avenue, Glenview, Illinois 60025, (312) 729-5215.

HELP WANTED REGIONAL SALES MANAGER

Manufacturer of Broadcast Microwave systems seeks Regional Sales Manager in Midwestern Region.

Applicants should have broadcast sales experience. R. F. systems knowledge an asset. A reputation for reliability and fair dealings is essential.

Excellent compensation includes salary, commission and expenses. Reply in confidence to J.A. Smith, Vice President, R.F. Technology, Inc., 2016 Tondolea Lane, La Canada, Calif. 91011; 213-790-4393.

ELECTRONICS TECHNICIAN (TV Maintenance). The Veterans Administration Center for Endoscopic Program (VACEP), VA MEDICAL CENTER, LAKE CITY, FLORIDA, announces an opening for an Electronics Technician in the television engineering department. This career Civil Service position is at the GS-9 level with an annual salary starting at \$18,585. VACEP is a fully equipped two-studio, television production center which utilizes latest state-of-the-art equipment including computer editing, 2-inch high band, full-frame videodisc, computerized routing switcher, and studio and low-light level cameras. Applicants must have experience which has demonstrated the knowledges, skills, and abilities to perform scheduled and preventive maintenance, digital equipment repair, line operation of all equipment, and operational testing and set-up of equipment. Candidates' directly related experience must demonstrate competence in the maintenance of 2-inch quad/helical VTR's general broadcast experience, and general maintenance experience in digital and analog video equipment. Send Personnel Officer, Veterans Administration Medical Center, Lake City, Florida 32055. An equal opportunity employer.

REMOTE ENGINEERING SUPERVISOR—New 32' Truck, Ikegami Cameras, Ampex & Sony 1" Type C, Ross Switching, and much more, needs qualified engineer to maintain and operate. Salary open. For more information call: John Gebhard, Chief Engineer, Telemation Productions, Inc., (312) 729-5215. 6-81-2t

MARKETING SPECIALIST position with growth potential to Product Manager. Requires 3-5 years experience with technical products, preferably relating to electronic communications and video technology. BSEE degree preferred. Selected candidate will be involved in all aspects of marketing. Some travel. Send resume to G. Vanasek, P.O. Box 659, Santa Ana, CA 92701. Equal Opportunity Employer MIF/H. 7-81-11

CHIEF ENGINEER WANTED

Our client, a television group broadcaster, is seeking a very special person with strong management credentials to become chief engineer at one of their network affiliated VHF television stations in a top 75 market. Prior supervisory or management experience is mandatory and labor relations experience is highly desirable.

This is a turnaround situation. The task is not easy. The challenge is great. But the opportunity for a bright, ambitious individual to establish a strong track record and be recognized throughout the industry, as an outstanding engineering manager and leader, is even greater.

Our client is an equal opportunity employer and your name will not be discussed with our client without your permission.

If you have what it takes, and would like to discuss this position in total confidence, send us your background profile or call today.

Joe Sullivan & Associates, Inc.

Executive Search and Recruitment

1270 Ave. of the Americas, N.Y., N.Y. 10020 (212) 765-3330

TV MAINTENANCE ENGINEER. Central California NBC affiliate is looking for an engineer to fill a vacancy on a 6-person maintenance staff. Prefer computer experience and first phone. State-of-the-art equipment, good hours and top pay in an area with a low cost of living. Send complete resume to Personnel Manager or call Bob Hess, Chief Engineer, KSEE, P.O. Box 12907, Fresno, CA 93779, (209) 237-2424. An Equal Opportunity Employer. 7-81-2t

MAINTENANCE ENGINEER: Growing independent in Atlanta offers competitive compensation to a person with maintenance experience and with RCA equipment; digital experience/education desirable. Send resume and salary requirements to Manuel Marquez, WANX-TV, P.O. Box 98097, Atlanta, Georgia 30029. EEO/AA Employer. 7-81-2t

MAINTENANCE TECHNICIAN: WBZ-TV seeks an experienced broadcast ENG maintenance technician. Applicants must be experienced in the testing, repair, and installation of ENG and other types of broadcast equipment and systems. A First Class FCC license and a background in digital electronics is required. Send resume to WBZ-TV, 1170 Soldiers Field Road, Boston, Massachusetts, 02134, attention Joseph Blake, Assistant Engineering Manager. WBZ-TV is an equal opportunity employer. 781-1t

HELP WANTED (CONT.)

CHICAGO BASED religious production company needs video maintenance engineer for 4-camera remote unit. Entry level considered. Contact: Bob Billman, H. S. Productions, Inc., 137 Kingston Rd., Bolingbrook, IL 60439, (312) 972-0078. 7-81-2t

BROADCAST MAINTENANCE TECHNICIAN

Immediate opening for individual with experience repairing state of the art ENG equipment, including Sony ¼ and 1 inch tape machine, RCA TK76, and IKEGAMI HL79, and Sony BVP300 cameras.

> Qualified applicants send resume to: Richard W. Roberts Corporate Personnel Director P.O. Box 1410 Tampa, Fla. 33601 WFLA-TV

An Equal Opportunity Employer M/F

FIRST CLASS BROADCAST ENGINEER for WQUE/WGSO, New Orleans. Take charge of FM studio and transmitter operation. Able to assist AM directional operation. Contact Herb Korté, Insilco Broadcasting, P.O. Box 85, New Haven, Connecticut 06501. Phone 203/281-9600. Affirmative Action/Equal Opportunity Employer.

HELP WANTED - TECHNICAL: SOUTHERN CALIFOR-NIA OPPORTUNITY. Experienced videotape maintenance engineer for rapidly expanding successful post-production facility. Knowledge of 2" Quad, 1" VTR's and CMX editing systems required. ALSO SEEKING qualified CMX editors and 1" videotape operators. Salary negotiable. Send resume or call Dick Wellman or Rich Thorne, The Post Group, 6335 Homewood Avenue, Hollywood, California 90028, (213) 462-2300.

TELEVISION MAINTENANCE ENGINEERS: First-Class FCC License. Strong Background in all phases of TV maintenance required. Famous year around Colorado recreational area. Contact A. L. Ladage, DOE, XYZ Television, Inc., P.O. Box 789, Grand Junction, CO 81502, 303/242-5000.

REMOTE VEHICLE SUPERVISOR experienced in remote operations to oversee construction in 43 ft. state-of-tipe-art vehicle and take charge of same upon completion. Heavy field experience, ability to maintain and control operations of vehicle and certain public contact required. Ability to meet uncompromising technical standards under difficult conditions. Salary commensurate. Position available immediate-Ly. CONTACT: Director of Finance, WYES-TV, Box 24026, New Orleans, LA 70184. WYES-TV IS AN EQUAL OPPORTUNITY EMPLOYER. 5-81-3t

INDEPENDENT DALLAS UHF STATION has immediate opening for full-time experienced VTR editor technician. Rush resume and salary requirements to KXTX-TV, 3900 Harry Hines Boulevard, Dallas, Texas 75219, or contact Harold Nash (214) 521-3900. Equal Opportunity Employer.

TV MAINTENANCE ENGINEERS: Need 2 good engineers with 2-3 years maintenance experience on TR-600's, TK-28's, TK-45's, and/or TT30FL. Mid-west location, good benefits and pay. Send resume to Dept. 541, Broadcast Engineering, P.O. Box 12901, Overland Park, KS 66212.

EXPANDING POST-PRODUCTION FACILITY for advanced consumer entertainment and industrial video varied consistent entertainment and industrial value disc programming has the need for: MAINTENANCE ENGINEERS, TECHNICAL OPERATIONS MANAGER and CMX EDITORS/OPERATORS. Excellent salary and benefits. Send resume to: D. Leverett, DISCOVISION, P.O. Box 6600, Costa Mesa, CA 92626. An Equal Opportunity Employer. 7-81-1t

VIDEO ELECTRONICS DOCUMENTATION ENGI-NEER: to document video production switchers. Must have at least three years of video electronics design or repair experience and have technical writing skills. Career opportunity. Send resume to: Industrial Sciences, Inc., P.O. Box 1495, Gainesville, Fla. 32602 Attn.: Documentation Dept. 7-81-1t

ENGINEERING AND TECHNICAL SALES POSITIONS

We specialize in the placement of Technical Engineers with Television Stations, Cable TV, Satellite Programmers & Networks, Pay TV. Manufacturers, Industrial TV, CCTV, Production Houses & Dealers, Also, technical sales with Manufacturers & Dealers. All levels, positions & locations nationwide. Employers pay all fees - confidential, professional. Over \$3.000,000.00 in Salaried Positions Placed. Employee & Employer inquiries invited.

PHONE/RESUME - Alan Kornish (717)287-9635

KEY SYSTEMS

106 new bridge center, kingston, pa. 18704

SITUATION WANTED

RADIO ENGINEER seeks a secure position with a non-commercial educational entity. Multi-faceted with a desire to do live recording/remotes, especially jazz. Also enjoy board shifts, and can do any routine studio/transmitter maintenance. Strong background in analog/digital technology. Quality oriented attitude with ear for high grade sound. First class radio-telephone. Willing to relocate for the right job. TV and commercial stations need not reply. Contact T. Leifert, 1102 Catalpa Circle, Madison, WI 53713. 7-81-1t

FOR LEASE

COMPLETE AIR PAC SYSTEM: 2 Hitachi SK 90's, Ross Switcher, RTS, Sony BVH 500, Full Monitoring, All Accessories. Lease to Own. O.W.C. Call (213) 541-9488.

WANTED TO BUY

WANTED: Pre-1928 radio equipment and tubes. August J. Link, Surcom Associates, 305 Wisconsin Ave., Oceanside, CA 92054, (714) 722-6162. 3-76-tf

HIGHEST PRICES PAID for 112 Phase Monitors and for clean, 12 year old or less, 1 KW and 10 KW AM Transmitters. All duty and transportation paid. Surplus Equipment Sales, 2 Thorncliffe Park Dr., Unit 28, Toronto, Ontario, Canada. M4H 1H2, 416-421-5631.

INSTANT CASH FOR TV EQUIPMENT: Urgently need transmitters, antennas, towers, cameras, vtrs, color studio equipment. Call toll free 800-241-7878. Bill Kitchen, Quality Media Corporation (in Georgia call 404-324-1271). 6-79-tfn

PRIVATE COMPANY would like to purchase a used RCA TK-76B or Ikegami HL-79A. Contact Glenn Przyborski (412) 765-3910 or (412) 231-7573 after 5 P.M. Eastern Standard Time. 7-81-2t

INSTANT CASH for Broadcast Equipment: Urgently need UHF transmitters, microwaves, towers, weather radar, color studio equipment, AM & FM transmitters. Call Bill Kitchen, Quality Media. 404-324-1271. 7-81-1t

WANTED: Radio Transcriptions 16" E.T.'s, any Eddy Arnold, or other Country 15" or 12" Transcriptions. Will consider others. Interested in Radio Station Libraries to purchase, all speeds of records. Boyd Robeson, 2425 W. Maple, Wichita, Kansas 67213, (316) 942-3673, 722-7765 Eve. 9-80-tfn

WISH TO PURCHASE Thompson CSF Micro Camera MC 602, NTSC. May be second hand/good condition. Please contact Zane Bair, 10100 Santa Monica Blvd., Suite 1075, Los Angeles, CA. 90067. Telephone 212-553-3345 6-81-1t

WANTED: USED RECORDING EQUIPMENT OF ALL AGES AND VARIETIES. MICS, OUTBOARD, ETC. DAN ALEXANDER, (415) 441-8936.

Broadcast Engineers

• Camera • Transmitter

Bored With Your Job Or Career?

If you feel confined in your present job, sitting behind a desk or trapped in a day-to-day routine with no future in sight, then a career with RCA Service Company may be your ticket out.

RCA Service Company's Broadcast Engineers travel all over the world to install, maintain and service television cameras, television tape recording equipment, and/or transmitting systems. A digital background, and experience in the maintenance of television broadcast and related equipment are necessary, RCA equipment experience is a real plus

We are looking for a few of the best Broadcast Specialists, who are able to work without close supervision and who would enjoy working from home to travel throughout the U.S. and occasionally to many foreign countries

Naturally we provide excellent salaries and Company paid benefits including medical and life insurance, vacations, holidays, and income savings, dental and retirement plans.

For immediate consideration, call collect, or send a letter or resume to: John Thayer, (609) 778-0770, RCA Service Company, 102 Gaither Drive, Mt. Laurel, NJ 08054.

Equal Opportunity Employer



For Better Results Use Reader Service Card



The Evolution of the Ultimate Standard.

Chosen by major television stations and production centers for its extensive range of standard features, the M2484B Broadcast/Multitrack Console combines total engineering integrity with legendary Ward Beck performance.

Carefully blending the characteristics necessary for television production with those inherent in 16 track recording, the M2484B has evolved into the ultimate standard console for broadcast production.



Ward-Beck Systems Inc., 6900 East Camelback Road, Suite 1010, Scottsdale, Arizona 85251.