

January 1999 A PRIMEDIA Intertec Publication www.beradio.com

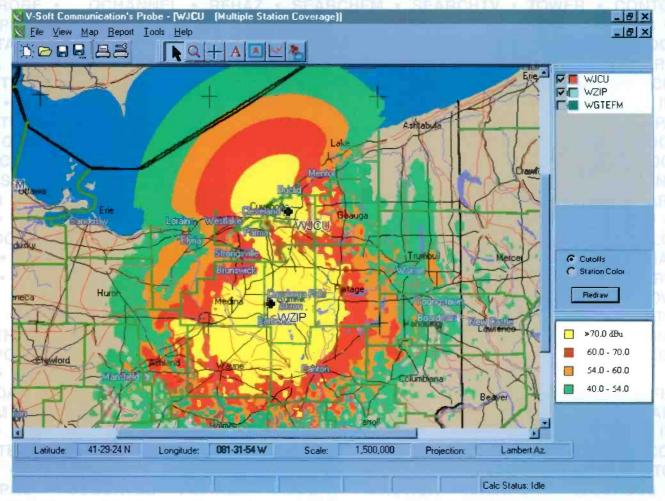
ç

Engineering Consolidation Drawing Up The Plans

Also:

- Digital Consoles Mixing Bits
- Antenna Series Part One

Ever wonder exactly where your coverage goes?



V-Soft Communications' visually stunning presentations answer that question and many more.

Professional software packages for preparing FCC applications and coverage/interference analysis

- **Probe™** ALL NEW! Expert level propagation prediction with integrated population using 03 sec terrain elevation. Studies include Longley-Rice, TIREM, PTP and others
- LRStudy[™] Longley-Rice "real-world" coverage analysis; full color or signal based gray scale
- InterDLG[™] FCC coverage and interference mapping for FM, TV, DTV, LPTV with population, tower & airport databases SearchFM[™] - Frequency search using FCC minimum
- spacings, Locate "drop-ins", upgrade your station
- SearchTV[™] LPTV, TV & DTV frequency search program with full TV databases, pattern development routines
- Contour™ New Windows Version! FCC & PTP distance to contour tables, radial truncation and more
- PlotPath[™] Radio path analysis integrating 03 & 30 sec terrain elevation databases... and more!!!

COMMUNICATIONS Broadcast Communications Software and Engineering Consulting (800)743 - 3684

"25 years of service to the broadcast WWW.V.SOT.COT community'

For more product

The Best Digital Audio Delivery System Just Got Better More Powerful, Less Cost! Make the

Library & Playlist Modification Module
EZ-LIB
Great For PD's. MD's, Traffic
Multiple Cart Walls Module
EZ-ARRAY
Unlimited Instant Access-Customize Each User
Automated or Live Assist Player Module
EZ-PLAY
Up to 4 Available Per Workstation
MasterLog Live Assist Player Module
EZ-MLOG
Second Generation Interface for Advanced Lisers
Quad Player Module
EZ-QPLAY
Multi-Deck Cart Player
Enhanced Quad Player Module
EZ-4PLAY
Multi-Deck Player With Scheduling

The DAD_{PRO}32 Digital Audio Delivery System already has a widely established and enviable reputation as the most versatile and reliable system on the market. Now configuring a DAD System is as easy as picking your favorite tunes. New EZ Modules permit selection of only the features and functionality required for optimization of any Workstation, typically at a significant cost savings.

EZ-TRKR The Easiest & Most Powerful Voice Tracker Available Recording & AutoRecording Machine Module EZ-REC Up to 4 Avai able Per Workstation Graphic Waveform Cut & Paste Assembly Editor Module EZ-EDIT Fast Non-Destructive Editor Script Display Module EZ-SCRIPT Prompting Display With Embedded Audic Wire Capture & Editing NewsDAD32 Complete News System Comprehensive Multichannel Editor STRATA Embedded DAD Application

LAN or WAN - LIVE ASSIST or AUTOMATED MAJOR or SMALL MARKET DAD_{PR0}32 DELIVERS WHAT OTHERS ONLY PROMISE Applicable Play and Record DSP boards will need to be added cepending on module selected. The full DAD_m32 system is recommended for operationally intensive facilities.



For Information/Demonstrations, Call Don Backus, Digital Systems Manager 1-800-999-9281

www.abg.com



24555 Hallwood Court, Farmington Hills, MI 48335 USA Tel: 800-362-6797 or 248-476-5711 Fax: 248-476-5712 • www.enco.com

Circle (104) on Free Info Card



FEATURES

- **28** Engineering Consolidation By Ben Brinitzer Staffing the consolidated station.
- **34** Digital Consoles By Chip Morgan Digital on-air consoles are moving in.
- **48** Antennas By John Battison Part 1: The AM radiator
- **58** Remote Broadcasts By Skip Pizzi Technology for the road

DEPARTMENTS

O6 Viewpoint By Chriss Scherer The envelope, please.

- **O8** Contract Engineering By Kevin McNamara Keep the computers running.
- **12** Managing Technology By Kirk Harnack Be prepared when a crisis strikes.
- **16** RF Engineering By John Battison Modulation is the speed limit in broadcasting.
- 24 Next Wave By Chriss Scherer DAB update
- **26** FCC Update By Harry Martin New rules for construction permits
- **63** New Products
- **70** Classifieds
- 72 The Last Byte

by Skip Pizzi The integrated environment

CURRENTS

61 Business/People 62 Online survey results


The digital transition

ONLINE AT WWW.BERADIO.COM

Online Survey Technical staffing for tomorrow Studio Spotlight KSMU, Springfield, MO



www.beradio.com January 1999 Volume 5, Number 1







24



ON THE COVER: Engineering consolidation can mean consolidating the technical staff or making the facility consolidation a success. Both are important today. Cover design by Michael J. Knust. Studio photos are of KRES-FM/KIRK-FM, Moberly, MO.



W he

hen you compare the all-digital Omnia.fm from Cutting Edge to other audio processors, is it apples to apples? Not quite. Unlike other audio processors, the Omnia is designed for today-and easily upgradable so you're always on top of the technology you'll need tomorrow.

Only the Omnia offers:

A 48kHz sampling rate. The outdated 32kHz digital processors have a Nyquist rate that's too low for clean dynamics processing, resulting in aliasing distortion. But the Omnia solves this problem by combining 48kHz operation with 192kHz virtual-upsampling and an anti-aliasing final limiter.

A digital stereo generator with a built-in composite clipper and low-pass filter for subcarrier protection and added loudness. Plus, the Omnia interfaces with D/CETTM,

the world's first digital composite interface, for even more loudness and transparency.



Programs and presets stored on a PC Card for convenient storage, sharing and future upgrades.

Put it all together and there's just no comparison. Only the Omnia delivers crisp, clean highs. Tight, thundering bass that really rocks. Digital precision that's as smooth and fluid as analog. Awesome loudness, with rock-solid peak control and positively no grunge.

Then compare the Omnia's 60-day, rIsk-free, money-back guarantee* and a price that's below the other processors. So is it apples to apples? No way.

Omnia. The promise of digital...delivered!



2101 SUPERIOR AVENUE CLEVELAND, OH 44114 TEL: + 1 (216) 241-3343 FAX: + 1 (216) 241-4103 E-MAIL: INFO@NOGRUNGE.COM WWW.NOGRUNGE.COM

Audio Broadcast Group 3665 Roger B. Chaffee Blvd. Grand Rapids, MI 49548 Tel: +1 (800) 999-9281 Fax: +1 (616) 452-1652 e-mall: support@abg.com
 Bradley Broadcast Sales 7313G Grove Road Frederick, MD 21704 Tel: +1 (800) 732-7665 Fax: +1 (301) 682-8377 e-mall: Info@bradleybroadcast.com
 Broadcast Supply Worldwide 7012 27th Street West Tacoma, WA 98466 Tel: +1 (800) 433-2105 Fax: +1 (800) 231-7055 e-mall: Info@bradleybroadcast.com
 Crouse-Kimzey Company P.O. Box 155999 Fort Worth, TX 76155 Tel: +1 (800) 433-2105 Fax: +1 (972) 623-2800 e-mall: sales@proaudio.com
 Radio Communications Unlimited 5509 Barrington Ooltewah, TN 37363 Tel/Fax: +1 (416) 438-1065 e-mall: bab@caveco.com
 Radio Communications Unlimited 5509 Barrington Ooltewah, TN 37363 Tel/Fax: +1 (416) 438-1065 e-mall: bab@caveco.com
 Marce Vallee 1067 ChemIn St. Lambert St. Sauvear de Monts, QE [OR 1R1 Tel: +1 (804) 945-5652 e-mall: lalelec@dowco.com
 All Electric 487 Caribou Crescent Coguitian, BC V3C 4X7 Tel: +1 (604) 945-5651 Fax: +1 (604) 945-5652 e-mall: lalelec@dowco.com

*Contact your dealer for details on this demo program. Demo requests must be accompanied by a purchase order so our dealers know you're really serious about some serious

Circle (105) on Free Info Card

The envelope, please

any of us have plenty of things we really don't need. Mattress tags. Electric shoe polishers. Tasteless neckties. The pink envelope of EAS Authenticator Codes.

The FCC has done away with the pink envelope. The item that originally sat in the pocket of the orange EBS checklist and carried over to the EAS standard has been abandoned. Finally.

The Emergency Alert System (EAS) is going into its third year of operation. The EAS concept is markedly better than the EBS (which, of course, was better than Conelrad,



but that's a conversation we have all had at SBE meetings). While its execution has been less than perfect, and many areas do not yet have the details together, the potential benefits are clear. (Never mind the pleasant sound of the data bursts for now.) The system can be automated to warn the listening public of emergencies and disasters almost as quickly as the information can be entered into the system from an emergen-

cy management office or, if need be, the White House.

When properly implemented, the system flawlessly passes information. This level of performance is vital when an instant can make a substantial difference. Some types of activations, like an Emergency Action Notification, require no manual intervention. Some Operational Area plans also call for certain weather-related messages to be immediately relayed. For some of the more routine situations, a station operator can simply forward the message within a specific time window.

The authenticator codes in the pink envelope were to serve as a safety measure for national emergencies. In the EBS standard, there was an obvious place for this step, which was intended to keep someone from creating a false message and taking over the system.

For EAS, this step does not exist. The appropriate FIPS codes are set to automatically and instantaneously relay the emergency information. The pink envelope was unnecessary. (Besides, most operators had no clue what to do with the envelope anyway — despite all the memos and training they had received.) To verify a message's authenticity, the operator had to open the envelope, find the correct code words and decide if the pending situation were a real emergency. Whoops. By the time the

operator has determined whether or not it's an emergency, the message has already entered the system and has been transmitted to the world. It's too late to do anything about it; the damage is done.

This is not to say that the EAS is flawless. There is still the possibility of breaching the system, but elimination of the pink envelope was a good step. The envelope was an antiquated effort that no longer had a useful place with the new system. The FCC's elimination of some requirements has been unwise (like operator licenses), but this is not one of them. Besides, most of the envelopes at stations were probably out-of-date anyway.

Other improvements could also be made. The EAS was built around the WRSAME alert codes of the National Weather Service. Since EAS was adopted, these codes have been modified. The EAS codes and SAME codes need to work together. National Weather Service, an integral part of many EAS Operational Area plans, must work with the LP stations to provide accurate, understandable information, and the NWS stations must also understand their role in the process.

Another area for improvement deals with educating the air staff. I'm sure you have already spent a considerable amount of time teaching your staff the details of EAS. Most operators, however, still look at it as an unnecessary waste of time. I continue to hear weekly and monthly tests that are less than perfect.

As the FCC undergoes its own self-inspection process, it will no doubt find other potential improvements in more areas than just EAS. Eliminating the pink envelope was a good step. Others need to be taken.

Chriss Scherer, editor

A complete EAS update will appear in the February issue of BE Radio.



ISDN Simplicity.

Broadcasting on ISDN doesn't have to be complicated or expensive.

The Nexus has everything you need for full-fidelity, low delay, mono audio on ISDN. And it is extremely easy to use. With a list price of only \$2,300, there's no need to wait any longer to sound great.

808 237-1776

Comrex Corporation, 65 Nonset Path, Acton, MA 01720 Fax: (978) 635-0401 Fax-on-demand: (978) 264-9973 Email: info@comrex.com



Contact Engineering

Computer maintenance By Kevin McNamara, CNE

t's a new year and, if your responsibilities include handling the company PCs, this may be a great time to establish a preventive maintenance program for your growing list of desktop, laptop, network and server computers. With facilities owning upwards of one hundred systems these days, it's almost impossible for timestrapped engineering departments to keep up a proper

maintenance routine. PC maintenance falls into three basic categories: 1) physical maintenance; 2) preventive maintenance; and 3) maintaining sufficient and current configuration information to recover from crashes.

Physical maintenance

The actual physical maintenance required for a PC is minimal, since the mechanical devices are not generally serviceable in the field and, in fact, are usually cheaper to replace. The primary goal is to be sure there is enough airflow through the cabinet. Unless the system is sitting in an environmentally controlled space, chances are the cabinet is loaded with dirt and dust. After removing the cover (turn off the power first), use canned air for clearing dust from the cabinet interior and motherboard (especially the cooling fins on the CPU). If the

CPU has a cooling fan attached to it, make sure it still works when power is applied to the system — these never seem to last long. You may also want to remove and reseat each plug-in board. Do the same for any other plugs, such as those attached to ribbon cables.

Hard-drive basics

Most PC problems result from the loss or corruption of data on the hard drive. By most standards, hard drives are very reliable, but they are still mechanical devices with a finite life. If the CPU is the heart of a PC, the primary hard drive is its lungs. Though space doesn't permit a thorough discussion of hard drives, it is important to understand how data gets corrupted under normal conditions.

When a hard drive is formatted, small sequential areas, called *blocks*, are created. The capacity of the drive and the operating system's formatting options determine the amount and size of the blocks. When files are copied to the disk, they are parsed into smaller segments that fit into these

individual blocks. If the drive is relatively empty, the data may be written to contiguous blocks. However, as the drive fills up and files are modified, added or deleted, the blocks of data containing a file may be scattered around the drive. This is called *fragmentation* and leads to errors and slow performance.

Hard drives reserve several blocks for the file allocation



Physical maintenance is not as common as other tasks, but hardware upgrades can be routine. Always document any system changes.

table (FAT). The FAT keeps track of the specific blocks that make up a particular file.

Operating systems like Windows 95/98/NT make extensive use of the primary (boot) hard drive. They also uses a large portion of the drive (usually the boot drive) as additional "swap" memory in addition to the system's RAM. Damaged blocks used for swap memory can slow system operation and will likely cause a system crash. Also, any of the operating system or system support files (i.e., configuration or device drivers) stored in

damaged blocks will also cause a system crash.

Drives used for audio storage and production purposes tend to have the most potential for damage because of their extended usage and many read/write operations.

Preventive maintenance

Your best line of defense for recovering any critical files is through the regular use of backups. A reasonable highcapacity backup drive can be purchased for as little as \$150. Backups of all critical data should be made once a day, then transported to an off-site location. If you have any T1 links between the studio and a transmitter (or another studio site) you can transmit the information to a remote PC at that location. Windows 95/98 comes packaged with a set of disk-repair and diagnostic tools. Also, several inexpensive, third-party software products provide disk maintenance as well as powerful system diagnosis, repair and performance-tuning functions. These utilities can be scheduled to run automatically, such as



Radio Has Changed A Lot In 70 Years.

Neumann Has Been The First Choice From The Beginning.

Since the early days of radio, Neumann has been the leader in broadcast audio microphones. We have continued to evolve, developing new products with a single purpose in mind – capturing all the nuances of the human voice.

Our new TLM 103 gives you the full, rich sound and natural presence Neumann is famous for. Utilizing a large-diaphragm capsule derived from our world-standard U 87, it has the lowest self-noise of any condenser mic in the world – important in today's low-noise and digital broadcast environments.

And now, having a Neumann as part of <u>your</u> sound has never been easier...for less than \$1000 US, you can acquire the most important piece of equipment you'll ever use.

Upgrade to the real thing – Neumann... the choice of those who can hear the difference.

 Neumann
 Ward

 One Enterprise Drive • PO Box 987, Old Lyme. CT 06371 Tel: 860.434,5220 • FAX: 860.434,3148
 West Coast: Tel: 818.845.8815 • FAX: 818.845.7140

 Canada: Tel: 514-426-3013 • FAX: 514-426-3953 • Mexico: Tel: 52-5-639-0956 • Fax: 52-5-639-9482
 World Wide Web: http://www.neumannusa.com



NEUMANN-M

Circle (117) on Free Info Card

Contract Engineering

overnight. They also provide a set of timesaving tools that permit you to create specialized backups of critical system areas such as the following:

• For troubleshooting, *re-covery* disks to boot your system without the hard drive.

• *Image* of the hard drive's FAT to recover a damaged drive.

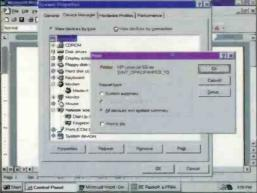
• The system BIOS and hardware-configuration settings.

Make these backups for each machine and keep them labeled, updated and stored in a safe place. Some day, you'll be thankful.

Document your systems

Individual folders can be

used to maintain system information. Identify and document all PC systems and significant external devices (e.g., printers, monitors, drivers, UPS). If you don't already maintain current records, this will be the most timeconsuming step, but it will save you aggravation when the time comes to repair a unit. Use a simple form to record the basic unit information such as type (e.g., PC, printer), make, model, location, primary user and other pertinent information. Next, print the detailed system information, either from the *system* panel (in Windows 95/98) or use one of the above-mentioned utility programs. This printout will give you written documenta-



A detailed report of the system's settings and parameters can be invaluable for keeping systems running.

tion of the PC configuration and specific information about the various plug-in cards.

Keep the forms and printout in individual folders for each PC and server. You may want to keep the individual system recovery disks in the respective folders as well. You can also keep original manuals, copies of invoices and records of the software used on the individual units in the folders as a way to track software licensing information or maintain version data. It is always possible to use ei-

ther one of the many system-documentation databases available to record the same information, but I've found that having all the historical documentation in one place is much more efficient.

Kevin McNamara, CNE, BE Radio's consultant on computer technology, is president of Exegesis Technologies, a consulting firm in New Market, MD. He can be reached at (888) EXE-GESIS; e-mail: exegesis@unidial.com.





SE M

ROTIFICIA

PEAN

EFT

Logitek

8.8.B

Logitek

Logitek digital with a better difference!

3320 Bering Drive, Houston, TX, 77057 e-mail info@logitekaudio.com Voice: North America 800.231.5870 Fax: 713.782.7597 Others 713.782.4592

Visit our home page at www.logitekaudio.com for more information

Technology

Prepare for an emergency By Kirk Harnack

B roadcast engineers respond and react to emergencies every day. Problems may range from a roof leak at the transmitter to recovering the program director's favorite Internet links in his browser. Addressing urgent problems — both important and not so important — is a necessary skill for successful engineers.

Plan the strategy

One of the most common emergencies broadcasters face is loss of electrical power. Most stations in the largest markets are equipped with backup power generators. It's easier to justify the cost of a generator when half an hour of lost airtime can result in \$100,000 or more in lost revenue and can affect station ratings. Medium-sized and smaller markets often have a more difficult time justifying the cost of a backup power generator. This is especially true if commercial AC power is fairly reliable and the prospect of being dark for an extended period seems remote.



A weather-related emergency is just one situation for which you should have contingency plans in place.

What would your station do if commercial power were out for a week — or even a month? It can, and does, happen. Even if a generator is installed or available on loan, can it handle the load and operate continuously as long as necessary? What about generator power at the studio and perhaps an STL hop site? Some radio stations require AC power at three or four separate sites in order to be on the air. By and large, engineers are aware of and concerned about emergency and disaster preparedness, especially as it impacts equipment, facilities and redundancy. But there is also the people factor. In a disaster, would your fellow employees know how to keep themselves from harm? Injured or missing staff members can't help the station stay on the air or provide on-air disaster relief.

When developing an emergency plan, keep in mind the station's goal: to maintain a high level of on-air service to our communities during and after the emergency.

True emergencies are not everyday occurrences. That's why determining risks and planning responses beforehand are important steps. The American Red Cross outlines four basic steps common to all disaster-planning efforts. Adjusted slightly to address the particular concerns of the broadcast industry, the plan comprises the steps listed below.

Determine likely disaster scenarios

Scenarios may include the following: extended loss of electrical power at studio, STL relay or transmitter sites; wind damage to studio roof, STL tower, and transmitter building roof or transmitting tower; water damage from localized or widespread flooding; heavy snowfall or accumulation of snow over time; ice accumulation on towers and antennas and subsequent ice shedding; severe lightning damage; and fire at an office, studio or transmitter site.

A building evacuation plan should be part of the overall disaster preparedness program. And, with any scenario, the safety of employees must be paramount.

Create a disaster plan

Meet with station department heads to discuss disaster preparation. Determine the most likely disaster scenarios, and set goals for basic levels of broadcast service both during and after a disaster. Formulate plans for safely meeting those goals.

If several consolidated stations are involved, prioritize which ones will receive the highest level of attention. Make sure all departments agree on a hierarchy for reviving offair stations.

Pick two places to meet if the disaster warrants vacating the building. One location should be outside the office or studio facility. The other should be a specific part of your city or county in case employees can't return to the office.

Write guidelines for dealing with disasters. Include a list of general instructions, and designate it required reading

Meet the "Morning Show Team".



Instant Replay 2.0

HARD DISK DIGITAL AUDIO

Instant music, instant sound effects, instant fun.

- Holds up to 1,000 "carts" of any length, from milliseconds to hours.
- 10 banks of 50 programmable Hot Keys. It's like having 50 cart machines pre-loaded and ready to fire.
- Up to 24 hours of total on-line audio storage.
- "Find" button locates any cut instantly.

There is nothing faster, easier, or cooler! You can finally let go of your analog cart machines and associated maintenance headaches. Or, if you're running automation, now you have the perfect compliment for those times when you need to play something, and you need it <u>now</u>.

Fast and easy editing for news and listener call-ins.

- Instant record feature captures incoming audio manually, or from popular phone systems and network downlinks.
- Real cut/copy/paste editing with a large waveform display.
- Portable enclosure includes speakers and mic preamp; great for remotes.
- No razor blades, no tape, no learning curve, and no maintenance!

Now you can quickly capture and edit incoming audio. Realistic "scrub" editing, plus standard tape machine controls let you kiss your reel-to-reel machines goodbye.

Ask for a test drive and put them through their paces at your station. It's on us.

Short/cut™ PERSONAL AUDIO EDITOR

Attention call letter stations.* You're only a phone call away from a free 10-day Test Drive. So try it out. We'll understand if you don't give it back.

(818) 991-0360

PROFESSIONAL DIGITAL AUDIO

For more Information call (818) 991- 0360 / Fax (818) 991-1360 / e-mail: info@360systems.com / Website: www.360systems.com @1997-360 Systems 'Offer good in U.S. and Canada only.

Circle (120) on Free Info Card

Managing Technology

for all station employees, including part-time staff. Include specific information, such as key telephone numbers and reminders about hazardous conditions. In these guidelines, make it clear that employees should not put themselves in danger during an emergency or disaster. Include guidelines about supplies, such as where stores of food, water, blankets and first aid supplies will be kept.

Keep an up-to-date list of each employee's home phone,

pager and cell phone numbers. Place the list at the front desk next to the fax machine. Attach the most recent list to the disaster plan guidelines.

Make a checklist

Your checklist may include the following items: 1) Update the disaster plan, distribute copies to every employee, and post in key areas, including control rooms, the kitchen and the engineering shop. 2) Review the disaster plan with employees at

semiannual meetings. Identify employees with special skills (e.g., CPR and first aid certification) or equipment (e.g., a four-wheel-drive vehicle). 3) Show staff how to turn off and restore electricity, natural gas, and water to studio and offices. 4) Review insurance coverage, especially when purchasing or consolidating facilities. 5) Check fire extinguishers. 6) Stock emergency supplies for personnel who may be stranded at a studio or transmitter site.

7) Annually, invite a Red Cross representative to speak about disaster management. 8) Discuss escape routes and evacuation procedures. Include weekend and overnight staff in these discussions. 9) Designate safe places in the studio and offices for different types of disasters. 10) Semiannually, have engineering staff perform reviews of equipment preparedness and thoroughly test generators, fuel systems, backup studios, STLs, transmitters and



antennas.

Review the checklist twice a year, and report to management any shortcomings in the disaster plan.


Practice your plan

Most people think they would know what to do in an emergency. However, nothing can substitute practice, and evacuation drills

may point out problems never before considered.

Disaster and emergency preparedness is like good insurance: You don't realize how valuable it is until you have to use it.

Kirk Harnack is president of Harnack Engineering Inc., a contract engineering firm, and is vice president of engineering for Delta Radio Inc., a MississIppi-based group of six radio stations.



So, We did.

They liked what they saw in our fine furniture:

Bumpers to keep chair legs from gouging...wood trim to keep edges from delaminating...sloped racks to keep equipment safe. Round corners to give their rooms today's custom look.

They paid for quality, and they got it.


How do you make certain you get everything you pay for in your rooms? Opt for the sure thing in studio furniture design–specify Murphy Studio Furniture.

 A 4153 N. BONITA STREET ▲ SPRING VALLEY, CA 91977 ▲ TEL (619) 698-4658 ▲ FAX (619) 698-1268 ▲

 STUDIO FURNITURE

 Wood Trim Corners • Passive Ventilation • Built-In Wireways • Multiple Access Panels • Ease of Installation

Circle (121) on Free Info Card



THERE'S MORE.

At Shure, we put the "audio" into audio/video. Contact your local Shure dealer for a catalog full of microphones, circuitry products and problem solvers for all your broadcast and production needs.



The Sound of Professionals... Worldwide® www.shure.com



Circle (106) on Free Into Card

Engineering

Modulation By John Battison, P.E., technical editor, RF

imiting the degree of modulation to prevent overloading power tubes with the distortion that results in adjacent-channel splatter led to the development of methods for measuring modulation. Thus modulation monitors came into being.

As broadcasting grew, AM and FM requirements increased. Several companies manufacture AM and FM modulation monitors today. These monitors differ from the old vacuumtube units. Their circuitry is far more complicated, but technology has made it easy to provide much more information, with facilities for remote indication and control. Today's AM monitors show 125% positive modulation and excess of 99% negative modulation, along with other refinements that were not available in the tube age.

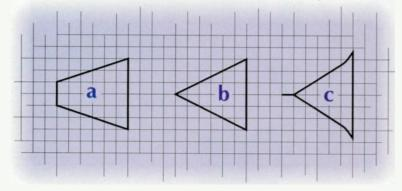


Figure 1. Trapezoid measurement of modulation.

a) 50% modulation-negative peaks indicated by side that shortens.
b) 100% modulation, pointed on negative side and twice carrier on broad side.
c) Overmodulation, nonlinearity and distortion shown by curved sides.

AM modulation

Understanding AM modulation requires knowing that the presence or absence of modulation does not change actual energy appearing at the carrier frequency. However, the total power radiated with 100% modulation is 1.5 times the unmodulated power, and RMS current increases by the square root of 1.5, or 1.225. When a carrier is modulated 100%, and the amplitude of the sidebands compared with the carrier is measured, the sidebands have half the amplitude of the carrier.

The creation of federal regulations specifying the maximum and minimum amount of modulation allowed for commercial broadcasters led to the 100% maximum and 85% minimum limits for AM broadcasting. As broadcasting progressed and audio processing improved, stations demanded more presence. The commission allowed an absolute maximum modulation of 125%, not to be exceeded under any circumstances. Further, 100% negative modulation, with its attendant distortion as final power amplifier current goes to zero, was forbidden. Figures 1 and 2 illustrate modulation on an AM carrier.

The heart of a modern AM modulation monitor is an extremely linear biased diode detector that accurately demodulates AM signals. It is important to maintain the calibration of a monitor with regular trips to the manufacturer, although it is possible to perform a reasonably accurate self-calibration if accurate test equipment is available.

Several years ago the FCC discontinued the requirement to have an accurate modulation monitor. Since that time, many stations have operated without accurate knowledge of their modulation levels, relying solely on previous transmitter settings. Undermodulation is almost always

discovered after a frantic call from the program director who wonders why the signal doesn't sound as loud as it should. Overmodulation is indicated by a visit from the FCC.

FM modulation

With the introduction of stereo, SCAs and digital audio, the FM monitor has become an essential part of station operation. Accurate monitoring is essential, especially with subcarriers. The 110% modulation rule for SCA use gives a little *apparent* leeway in levels.

The FCC and CCIR's definition of occupied bandwidth of a frequency-modulated signal is that bandwidth which contains 99% of the power. The problem engineers argue about is how to measure

this bandwidth when modulated by a stereo signal. Also, the more audio processing used, the greater the occupied bandwidth, and the greater the possibly of overmodulation. The Commission's rules concerning subcarrier (SCA) operation and stereo modulation standards are given in 73.319 and 73.322 of the *FCC Rules*. Normal limits of 100% modulation correspond to 75kHz deviation. Under no circumstances can modulation exceed 110%. This percentage corresponds to 82.5kHz deviation. The general rule for modulation with subcarriers is an increase of 0.5% total modulation for every 1% of subcarrier modulation.

Today, FM modulation monitors range from those that simply show right and left channel data, pilot level and overall modulation to more complex systems that allow the user to define peak values and set alarm limits. Peak-pulse duration limits can be set and counted. These are a far cry from the simple FM monitors of the past: One unit in *Continued on page 22* 65123

ogram-1 -

Frogram-2/3

A digital PR&E console starting at just \$11,010.

(So advanced, even the price is digital.)

Airwave" Digital. Three program busses. Two mix-minuses. One remarkable board.


\$11,010. Now there's a string of binary code anyone can understand. So if you're budgeting to go digital—and running tight on budget—take a close look at a 12 or 20 input Airwave Digital on-air console. Its familiar layout flattens the digital learning curve. And with 3 program busses, talent can be playing Madonna, time shifting a Dr. Laura feed, and laying down voice tracks—all at the same time. So you can squeeze more production out of your payroll.

Airwave's flexible, too. One or two telco modules and B-side logic are among a host of available options. And unlike some digital consoles, you can reconfigure input modules from analog to digital—or vice versa—at your studio, just by changing a card.

Best of all, Airwave Digital comes with that "no-need-to-rationalize-to-anyone" PR&E quality. Want to know more? Call 760-438-3911, visit www.pre.com or email sales@pre.com.

PACIFIC RESEARCH & ENGINEERING

*12 input maniframe, standard clock/timer, monitor and output modules, standard 5-mic preamp module, 3 analog inputs 4 digital inputs and one telephone input/output module.



The one partner who lets you lead.



Converting? Consolidating? Confused? You need a partner who knows all the intricate steps necessary to take you to your next level without stepping on any toes. You need a partner who can take your lead and support you with 77 years of broadcast leadership. You need Harris Broadcast Systems. From studios to mobile systems, from transmitters to antennas, from components to networks, Harris is your single-source provider for TV, radio, and systems integration. So when you're ready to take those next steps, give us a call. We'll be more than happy to put you on our dance card.


1-800-622-0022 • www.harris.com/communications

next level solutions

WIRELESS BROADCAST

COMMUNICATIONS PRODUCTS

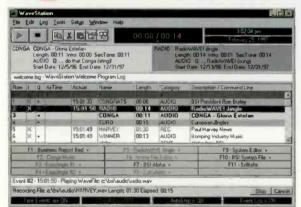




Email: ktl@kintronic.com Web Site: www.kintronic.com

Circle (109) on Free Info Card

Affordable Digital Automation



Broadcasters around-the-world are discovering our easy-to-use WaveStation automation. Instail our software on your PC and you have a powerful, versatile music-on-hard drive or satellite automation system. WaveStation comes with its own digital audio editor and uses standard or compressed WAV files. Full automation, voice track or live assist. Win 3.1 or 95.



VISA

888-BSIUSA 1. Try Before You Buy. Download the Actual Software!

www.bsiusa.com

RF Engineering

Continued from page 16

particular can perform its own self-calibration by connecting to the manufacturer via a modem.

Digital FM stereo monitors are software-based. Digitizing the signal renders it more or less impervious to changes in component tolerances, temperature or component aging. Digital signal-processing (DSP) techniques provide very close tolerances and filtering, which eliminate phase distortion.

Some FM modulation monitor designs use a fixed oscilla-

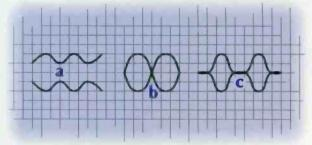


Figure 2. The AM carrier waveform with modulation. a) RF envelope 50% modulation shown as 50% at trough. b) 100% modulation peak power twice unmodulated power. c) Overmodulation, cut-off, distortion and spurious radiation.

tor that generates an offset IF signal which is passed through a limiter, then effectively converted to a square wave to provide metering information. Again, thanks to the implementation of DSP, monitors are able to capture, display and analyze more information than ever before.

FCC engineering activities

The area of FM monitors has become increasingly complex. In 1968 the Commission issued specifications governing their design and operation. In 1983 the Commission deregulated its rules: The argument for doing so largely concerned the definition of occupied bandwidth.

In 1993 the FCC issued a Notice of Inquiry (NOI) concerning an amendment of Part 73 to clarify the definition and measurement of aural modulation limits. Information was collected, but nothing happened. Engineers are still arguing over an issue concerning the length of a monitor's response time as well as the ability to regain modulation depth that is lost when an SCA is used. Everyone is awaiting an FCC ruling that may never come.

Engineers have been discussing the problem of different methods of FM modulation measurement. Almost every manufacturer has its own circuit. The FCC uses a simple oscilloscope connected to an FM receiver's discriminator and calibrating the scope in terms of excessive deviation. The Commission has used this method for some time. The long-overdue NOI should be completed and final rules issued so all monitor manufacturers can march to the same drummer.

E-mail John at: batcom@bright.net.

FOR MORE INFORMATION Circle (201) on Free Info Card

Circle (110) on Free Info Card

ir owner's manual was the best that I have ever id and very easy to understand. MK. Santa Monica CA • : best part of this unit is its sound quality. RM, Bet redible feature set, pristine performance, outs nstruction. SJ, Landsale PA · After using the CR1604-V now how powerful a mixer can be. Great product Irlando FL • Love the features, price and size. JH, St. eat mixer. The best for the money and then a Fergus Falls, MN • Finally, a nice, quiet unit wit atures that a musician can appreciate u Mackoids really outdid yourselves the best board for our needs. DB, Virginia Beach VA • 04-VLZ is loaded with features I like and need. PL ervone seemed to rave about them. Bigger stud commended them. It's perfect — small and tota 'e to cope with pro recording. MW, London England • I ar y pleased with this mixing unit. Mackie has don 'eat job of providing a lot of features and audio lity in a compact unit. BB, Calgary Alberta • I'm an ann use your board to record and produce radio sp y happy with it. JC, Fallston MJ · Great design. JM, Wen at features and so compact and durable. FS. Grand inks for such a great mixer at such a great price ckie rules. ST, La Grange, GA • I love you. From home de :hart-busting platinum sellers, there is no bett urn on investment than the CR1604-VLZ. JS. Pasade produce IMAX films and have your mixer in our tup with an Avid Film Composer 8000. EC, Santa Barba : CR1604-VLZ is absolutely the best I've ever hea sound quality. WH, Green Forest, AR • A quality product



rice. PV. San Francisco. CA • As an electric by the mixer's ruggedness and almost perfect human interface. JH, We do hip hop and jungle with booming bass. The CR1604-VLZ sounds CW, Vienna Austria • Incredible quality, low noise and high headroom for a p this price. AD, New York NY • I can honestly the CR1604-VLZ is e the hest desk out there. Sound quali CL, London, England · Bou iout how good the a drum submixer. After n meralls can sounded, our crew replaced ur hand ha ed better. DG, Winnepeg, Manitoba

mention clean sound? MG, Plymouth MI

circle (111) on Free Info Cand did vourselves on this one! TM. South Lake GA · Great feature set. Can't thi

console has everything and more. Yo WOODINVILLE, WAR, USA 800/898-3211 www.mackie.com

CR1604-VLZ°

t's in more pro recording studios and on more major tour stages than any other compact mixer.

It's created more albums and demos, produced more TV and radio spots, taken sound for more major motion pictures, and broadcast more network news and sporting events than all of its competition combined.

Yes, there are compact mixers with more channels, compact mixers with even redder, whiter and bluer knobs, and compact mixers with ads that are almost as wordy as our own.

But the CR1604-VLZ® 16x4x2 mixer has one important thing that sets it far ahead of the pack:

Tens of thousands of extremely satisfied owners. In fact, all the comments in this ad came from a single week of product registration cards!

Why not join them?

PI

vents a year a PR1604-VI7 isr the middle of t • 88 ner MF • Gre ow noise. No other **nare. Utter dise.** BH. Bloomfiel nol mixer and wiet. MW Albume ats off to the LZ. Does every need, DC New Yor ove the big con eatures on thi nixer! AS. Richards Super beard. Cl ight, rugged ar R. Dauphin MB • Tha the amazing fea and sonic integ ederal Way WA • Mai **unbelievable di** n the sound of N. Pensacola FL • Vei in MS degree. I a

v CR1604-VLZ. You gu

This board is g

Exactly what I D. Grafton OH · We c



DAB update By Chriss Scherer, editor

he development of IBOC and S-DARS is moving along — this is the story you have heard for some time now. While the IBOC discussion is showing smaller advances, the S-DARS licensees are getting close to their deadlines.

IBOC

The NRSC subcommittee on DAB met in early December and approved the first of a series of documents to begin reviewing the current IBOC technology. The first wave of DAB test results was released in 1995. The data reported that the IBOC technology at that time was premature and that further work was needed. Since then, Digital Radio Express and Lucent Digital Radio have entered the field as additional independent system developers and competitors with USA Digital Radio.



The dashboard of the future? This is what XM Satellite Radio sees as the next car stereo you will buy.

The previously gathered data looked at several different types of systems, not just IBOC. The subcommittee is now focusing strictly on IBOC technology.

The guidelines allow for the fact that the three proponents are in different development stages and outline the plans for system submissions, subjective evaluations and test-result reporting. The next step for the subcommittee is to develop field-test guidelines and evaluation procedures.

S-DARS

CD Radio and XM Satellite Radio (formerly American Mobile Radio Corporation) have made numerous agreements for programming content that will fill the 100 channels each will be offering. The hardware side is also seeing developments. XMSR has agreements in place with Alpine, Pioneer and Sharp to manufacture home and automobile receiver hardware for its service.

CD Radio began deployment of terrestrial repeaters in the San Francisco area last September. The terrestrial repeater idea has always been part of the plan for the S-DARS providers, and the FCC is currently setting up the rules for these repeaters. CD Radio also began building the studio facilities for its headend in New York City last October. Satellite launches for both are planned in the near future, with services beginning around 2000.

Another S-DARS?

In November, a third S-DARS provider popped up. WCS Radio Inc. made application to the FCC for authority to construct, launch and operate a system that will compete with CD Radio and XMSR. WCS Radio is not a single entity, but is a collective of several licensees that were awarded licenses through an auction. The collective's name comes from the service band in which it is licensed: Wireless Communication Service. The band was created in 1997.

WCS Radio has two frequency spans, 2.31 to 2.32GHz and 2.345 to 2.36GHz, for a total of 25MHz of spectrum — as much as CD Radio and XMSR combined. (CD Radio and XMSR span 2.32 to 2.345GHz, each occupying 12.5MHz.)

Eighteen licensees hold 128 individual licenses in the frequency range WCS Radio covers. Most of these licensees have joined with WCS Radio.

One interesting note is the amount paid at the auction for this spectrum. CD Radio and XM Satellite paid \$83.3 million and \$89.9 million for their licenses. All of the WCS licenses combined went for \$13.6 million. Totaled, the WCS spectrum cost less than one-tenth of the S-DARS spectrum.

Will it work?

WCS Radio Inc. does not yet have all of the licensees committed to working together across its spectrum, but the company does state in the application that it will work around this as needed. There is also a problem with frequency coordination with Canada. The U.S. and Canada agreed to the usage of the spectrum, which includes reassigning some Canadian users from frequencies within the CD Radio and XM Satellite spectrum to adjacent frequencies, some of which are now in the WCS band.

Another consideration is financial feasibility. The other services have economic plans that depend on subscribers. A third service may not be able to compete.

LISTEN.



COMPET

VECTOR

POTS CODEC

15 KHZ TWO-WAY AUDIO ON ONE STANDARD PHONE LINE.

BGS IS NOW ACCEPTING ORDERS.



Circle (122) on Free Info Card







New rules adopted for unbuilt stations By Harry Martin

s part of its "streamlining" initiatives, the FCC has substantially revised its rules governing broadcast construction permits as follows:

• Permits will be issued for three years, in lieu of the current two years for full-power television stations and 18 months for other broadcast facilities.

• Restrictions on for-profit sales of unbuilt construction permits have mostly been eliminated.

• Permits will terminate automatically at the end of their three-year terms, with no opportunity for extension.

The new rules, which will become effective in February, apply equally to construction permits for new stations and construction permits for changes in the facilities of existing stations. Having concluded that a three-year construction period provides an adequate and realistic time to construct, the FCC will not afford opportunities for extending construction permits at the end of their three-year terms. Instead, unbuilt construction permits will automatically terminate on their expiration dates without further notification from the FCC. The current practice of providing additional time for construction after a permit has been transferred or modified has been eliminated.

The only form of relief will be the "tolling" (suspension) of the three-year construction period during periods of time when construction is impossible because of an act of God (e.g., hurricane, earthquake) and during the pendency of the following: 1) a petition for reconsideration or application for review of the grant of the permit; 2) an appeal to a court of such an FCC decision; or 3) an appeal to a court relating to a federal, state or local requirement for construction or operation of the station. As a result, the three-year deadline can be suspended during the pendency of a court appeal of a final zoning determination, but not during the pendency of a zoning application before a local body. For the three-year deadline to be suspended, the permittee must notify the FCC of circumstances warranting suspension within 30 days.

The new rules also apply to existing construction permits. Existing permits will be extended to three years from the date of the initial grant if requested by the permittee no later than 60 days prior to the expiration of the permit. In addition, the permittee may notify the FCC of circumstances warranting suspension of the three-year construction period. No additional time will be allowed for construction when the permittee has had at least three years to construct.

Ownership reporting changed

The FCC has decreased the frequency of ownership reports to every two years. In addition, the agency has conformed the ownership report filing dates for commercial and noncommercial stations. The FCC also is requiring that ownership reports for commercial stations identify the gender and race/ethnicity of each individual having an attributable interest in the licensee or permittee. The FCC plans to use this information to assess the need to promote opportunities for businesses owned by women and minorities to participate in the broadcast industry.

Effective in February 1999, both commercial and noncommercial stations will file ownership reports in the following instances: 1) when filing license renewal applications and every two years thereafter; 2) within 30 days of consummation of an approved assignment of license or transfer of control; 3) within 30 days of the grant of the initial construction permit for a new station; and 4) at the time the initial license application for a new station is filed.

Noncommercial stations will no longer be required to file supplemental ownership reports within 30 days of any change in previously reported information. All stations may continue to file certifications of continuing accuracy of previously filed reports in lieu of new ownership reports whenever ownership reports are due. Stations licensed to individuals (sole proprietorships) or partnerships comprised entirely of natural persons remain exempt from filing ownership reports.

Commercial stations will be required to identify the race or ethnicity and gender of each individual having an attributable interest in the licensee or permittee (i.e., officer, director, stockholder, member, partner, trustee, executor, administrator, receiver). Sole proprietorships and partnerships comprised of natural persons, which are exempt from filing ownership reports, are encouraged to voluntarily file gender and race/ethnicity information.

Harry Martin is an attorney with Fletcher, Heald & Hildreth, PLC., Arlington, VA. E-mail martin@fhh-telcomlaw.com.



It just *looks* like we came out of nowhere.

Out of the heartland comes the AudioWizard CFS[™] for Windows[™] the most complete digital production and delivery system available

Within the last few years, the AudioWizard from Prophet Systems Innovations has been chosen by the broadcast industry's big boys, small groups and individual stations to become a leader in digital audio delivery.



AudioWizara

But, we're not new. We have decades of experience in digital audio radio. In fact, a number of us joined the PSi team after successfully relying on the AudioWizard in day-to-day broadcast situations. Our programming department continues to anticipate not just your needs for today, but for the months and years to come-both in updates to AudioWizard CFS and in the development of AudioWizard CFS³². Our Academy is ready to teach you all the AudioWizard's extensive capabilities. And our tech support is standing by with expanded service hours and a more comprehensive offering of support options.

The innovations continue as we improve and refine our products to give cost-effect digital audio to single stations, huge groups and everyone in-between.

Count on us. Together, let's make great radio.

'nuff



Circle (123) on Free Info Card



WANCASTING

n Web: www.prophetsys.com

Managing Engineering Consolidation

By Benjamin Brinitzer, CSRE

Your former competitor is now your sister station. What happens next?

ith the passage of the Telecommunications Act of 1996, most employees now work for large companies that have multiple facilities in one geographic region. Nontechnical and technical broadcast management alike are facing the task of creating new, combined facilities. Challenges include determining who will remain on staff or join the management team. Long-time rivals or, worse yet,

friends who worked for different companies may suddenly occupy the same job with the same job description. What can you do when faced with a high probability that your job will be redefined — or even eliminated? Prepare and excel.

General management

construction and excessive expenses.

It is often difficult for nontechnical management to agree on proper direction when faced with managing several different staffs or determining the abilities of engineering staffs. After the decision to consolidate is consummated, it is crucial for a general manager or the management staff to decide who will lead the combined engineering department. Experience has shown that you cannot have more than one chief leading a single tribe. To put it another way: How can you have two engineers running the same locomotive? They will both want to take different tracks to get to the same town. This scenario is untenable. The consolidation of the leadership role must be executed before any major projects get underway. Ultimately, making these tough decisions early in the consolidation process will help the company avoid unorganized Obviously, the first step in consolidation is planning the new facility and determining how the consolidation



The previous owner's capital budget determines how the new sister station studios appear to the untrained eye.

will take place. This step naturally falls under the engineer's responsibilities. When choosing a new local director of engineering, good organization skills are an obvious requirement. The engineer will have to be business savvy and, most importantly, have a thorough understanding of broadcast operations. He must understand the engineering department's routines and budget requirements. Ideally, the engineer will also have excellent people skills. It also helps matters if peers and co-workers like and respect him.

There are two criteria general managers may examine when assessing an engineer's ability to lead a company into the next millennium:

• The trans-

mitter site. General

managers may check to see that the site is clean and well-organized, and that there's a transmitter-maintenance log that spans the engineer's tenure. Though it is possible to find a very good engineer who is not neat, the

> individual controlling the engineering department must be wellorganized and keep the site neat in appearance. If this is not the case, chances are the engineer is not wellorganized in his professional environment. (The transmitter site is a good location to review because it is removed from sight; thus it will be the most like-

ly place to see an engineer's true organizational skills, or lack thereof.)

• The staff at the new stations. How do they feel about the engineer? Does he do a good job? Is morale high? (In most cases, the engineer will have had little control over the previous capital budget, and it is that capital budget which determines how those studios appear to the untrained eye. Thus general managers will judge the engineer according to the morale of the staff, rather than the condition of equipment.) Do others view him as dependable? Are there attitude problems? As much as engineers may not want to admit it, they are there to support the broadcast staff and technologies. By definition, a good engineer is one who designs systems that support the station.

Almost every engineer has a specialization. It will be up to the engineering manager to determine and schedule his people in such a way that each individual's specialty and abilities are effectively used. Because of the number of studios and transmitter sites and (in most cases) limited personnel, promotional tasks, such as remotes, are removed from the engineering department's responsibility list altogether. Instead, the promotions department staffs the remotes. Engineering is obviously still responsible for proper maintenance of the vehicle fleets and all associated electronics. However, leaving the building to go do a remote for hours at a time is better left to promotions personnel. Of course, this will result in a small labor increase in the promotions department. However, that can be easily addressed with appearance pay. If you feel this is not an option for your company and would rather maintain control of promotional events, a slightly larger engineering staff will be required. The additional staff will most likely be part-time personnel.

Preparing for consolidation

If you have not already done so, take time to examine the quality of your work and the state of your facility. You will soon be working with others in your chosen field on a day-to-day basis. This means you will be dealing with more than one individual working on the same project or task. Since engineers are no longer working alone,



Making tough decisions early in the consolidation process will help the company avoid unorganized construction and excessive expenses.

you may need to learn new ways to interact with those around you. Communication skills are essential to your survival in engineering management.

Document everything you can about your facility. Get as much as possible down on paper or in a computer database so other engineering team members will be able to troubleshoot problems in a custom-built circuit. Communication and organization are the keys to preparing for consolidation. After consolidation, there may be fewer people doing more work. Therefore, you must improve your efficiency and time-management skills. Conversely, you may find that there are several qualified people working together, aspiring to achieve the same position and goals. You will need to keep an open mind about designs and suggestions. As a former mentor once

Engineering Consolidation

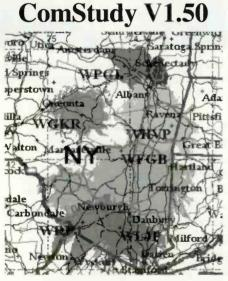
told me, "There are many different ways to do a project the right way, but only one way to do it wrong, and that is the wrong way." Listen to those around you, even nontechnical staff



A good understanding of safety and financial issues is an asset in an engineer.

members. Even though their ideas may not match your own, nontechnical staff may provide input that helps you achieve your goal.

In most cases, your company will have a director of engineering. He or she will handle many stations within a region or even within the entire com-



RadioSoft *ComStudy* V1.50, shows a Most Likely Server map of 8 FM's. It is the hottest, most advanced software ever created for Broadcast and Land Mobile applications.

PRICED RIGHT! "UPGRADES" FOR ANY SOFTWARE USERS! Call now for demo or information RadioSoft, 888-RADIO-95. 109 W. Knapp Ave., Edgewater, Florida 32132 Seeing is Believing!

> Email: pmoncure@america.com Circle (124) on Free Info Card

pany. Perhaps for the first time, an experienced engineer - one who understands your operating environment and the requirements of your job — will judge your performance and appearance. In the past, it was difficult at best for a general manager to accurately determine your abilities as an engineer. Most general managers had to take their best guess and a gamble. The smart general manager looked for accreditations, certifications, mannerisms and proficiency when judging an engineer. The Societv of Broadcast Engineers (SBE) offers the only certification available for a general manager to gauge an individual's abilities (see "SBE certification," p. 32). While the SBE is an excellent way to judge an engineer's technical abilities, it is not a guarantee that the certified individual will blend with the new organization. The adept

engineer will develop skills that buttress his SBE credential.

It is in your best interest to run a very tight ship, keeping extensive documentation on the operation of your facility. Start a transmitter-maintenance log for each of your transmitter sites, if one does not already exist. If you do not already have a

computerized maintenance database for your studios, build one. Assess your abilities, then overcome your weaknesses and refine your strengths.

From all accounts, the engineer of the future will have multiple abilities, ranging from management

information systems (MIS) tc RF



engineering. The truly valuable engineer will possess a good understanding of business and the financial side of broadcasting as well as the technology that drives the business. Radio is, after all, a business. If you have not already done so, take time to learn new technologies (e.g., harddisk automation, hard-disk editing, and Microsoft and Novell networking). If all of this seems like too much. or consolidation is imminent, the best you can do is refine your current skills and advertise yourself. If you work all night wiring the new automation and have created a device to facilitate the operation, tell someone. Now is not the time to downplay your contributions.

Operations after consolidation


Once management has determined who will lead the engineering depart-



Transmitter site appearance will help you analyze the work ethic of the engineer.

ment, operations can begin to return to normal. Great benefits can result from the new combined engineering operation. In most cases, engineering will diverge and specialize, and there will be one director of engineering. An individual may handle just the transmitter sites (i.e., the RF engineers). There will be a new addition to the staff to handle MIS. Perhaps one or two part-time people will handle promotions and vehicles. In most cases it is advisable for the engineering manager to manage the MIS department, since the two have cross-platform responsibilities. However, other methods can be successful. Probably the greatest advantage of the new, larger engineering department will be the way emergency calls are handled.

When two innovative companies join, the game has just begun.



Harris and Intraplex Synergy Continues Harris, the leader in advanced broadcast systems, is pleased to welcome Intraplex, the leader in digital transmission solutions, to the Harris Communications family.

Whether you are outfitting a new station, networking a group of stations, or upgrading your equipment, Intraplex Transmission Solutions from Harris Broadcast Systems will take you there. Call us today.

Harris and Intraplex Transmission Solutions. Welcome to the next level.



next level solutions

WIRELESS

BROADCAST

COMMUNICATIONS PRODUCTS




1-877-468-7275 • www.harris.com/communications

On-call method

Most consolidated engineering departments now operate emergency services using an engineering botline as a primary contact for all on-call emergencies. The hotline presents a single number and contact for the entire staff to use. In most cases, the hotline is a cellular phone, which is transferred or forwarded to rotating pager numbers on a scheduled basis. With this contact method, no one person is left out of the loop regarding project status. Other crucial information is effectively communicated to everyone. Proper communication will ensure that an engineer will successfully complete

Engineering Consolidation



Accurate staffing will determine the physical condition of the broadcast operation.

his tasks. By rotating on-call status between individuals, it is very difficult for the rest of the staff to develop a favored status with one individual. An added benefit is the obvious matter of rest. When an engineer is not carrying the hotline, he or she is either on secondary or is not on-call at all.

Finding new talent

The staffing changes made during a consolidation must be carefully managed. Finding new engineering talent is probably the most difficult task managers face today. If you are looking for qualified engineering talent to fill positions within your company, besides taking them from your competitors within a local market, you can try recruiting from local universities and tech schools as well as advertising with the SBE job line and on the World Wide Web. One such service is www.headhunters.net. Trade publications like BE Radio are also tremendous assets.

With the consolidation of stations into larger groups, there are not many places to look for qualified help. Let this shortage serve as a call to all professional engineers in this industry to do everything in their power to recruit and train engineers now

in preparation for the future. Employers can also help by increasing benefits for engineers (e.g., profit sharing, stock options and other nontraditional bonuses). As we add more technology, replace traditional labor and improve efficiency, we must also add technical staff to support these technologies.

Ben Brinitzer, CSRE, is regional director of engineering for SeaStar Communications Inc., a division of Capstar Broadcasting Inc., Raleigh, NC. Reach him at 919-876-1061 or e-mail benb@interpath.net.

You Handle the Caller, We'll Handle the Audio!



INLINE PATCH Telephone Audio Interface

Simply connect Inline Patch between your telephone and the wall jack. This new power ool will give you separate control over your voice and the caller's voice. Not just another hybrid, Inline Patch works with (or without) your telephone for simple desktop reporting.

List Price \$270.00



JK Audio Remote Broadcast Gear

800-JK Audio (815) 786-2929 www.jkaudio.com 800-552-8346 Fax: (815) 786-8502

Circle (126) on Free Info Card

SBE Certification

Chriss Scherer, CSRE, editor, and member of **SBE Certification Committee**

The Certification Program is a service of SBE that contributes to the advancement of broadcast engineering for the general benefit of the entire broadcast industry.

The objectives of the program are to raise the status of broadcast engineers by providing standards of professional competence in the practice of broadcast engineering and related technologies; to recognize those individuals who, by fulfilling the requirements of knowledge, experience, responsibility and conduct, meet those standards of professional competence; and to encourage broadcast engineers to continue their professional development.

To remain valid, certification status must be renewed every five years, thus ensuring that the value of the individual and the program will continue. The annual salary survey conducted by BE Radio also shows that SBE certified engineers earn higher salaries than non-certified engineers see the July issue of BE Radio for the latest results).

For more information on SBE certification, contact the Society of Broadcast Engineers at 317-253-1640, lgodby@sbe.org or online at www.sbe.org.

----When you need to nail the sound

COURIER, the portable recorder from Sonifex, is the breakthrough in portable digital audio recording that journalists and sound recordists have been waiting for. The Courier records to and plays bock from a PCMCIA hard-disk or flashcard. It records standard mpec compressed, linear .wav, or broadcast .wav files. With the use of a scrub-wheel, graphical LCD waveform and undo actions, non-destructive editing is the easiest in the business with the Courier. The Courier uses standard camcorder batteries or AA cells, and comes with a power supply/charger that can be used in any country. It's light weight 1.5kg (3lb), so it's not going to be a burden in daily use, and has professional XLR connectors.

www.independentaudio.com (ph)207.773.2424 (fx)207.773.2422 - 4

NDEPENDENT AUDIO



SONIFEX

independentaudio.com or 43 Deerfield Rd. Portland, ME 04101-1805 (207)773-2424 Fax (207) 773-2 Circle (112) on Free Info Card

Buying a digital broadcast console


Will your next on-air console be digital? There are several choices to make and options to consider. By Chip Morgan

e all know the advantages of digital technology — it can make on-air work faster and more flexible. It can reduce the workload of engineers, programmers and radio personalities. And it can give us what we really want: a reliable, technically sound investment.

Engineers have been watching the development of digital consoles for many years, waiting for this technology

which will serve as the heart of the broadcast

studio to be built, tested and proven. The day has finally come when engineers can feel comfortable about specifying and using a digital console in radio broadcasting. Just as news writers made the progression from manual typewriters to electronic word processors, air talent is now making the transition from analog to digital consoles. The shift to digital occurred first in the production room, where editors, with new workstations, taught the value of digital editing. Now there's a need to mix and broadcast the digital audio itself, and on-air consoles are ready.



As with their analog predecessors, digital consoles have already undergone substantial testing and research to make them practical solutions.

The missing link

Manufacturers have been doing their homework. They've designed and built consoles with a careful balance of new systems and familiar features: Air talent needs a familiar work surface to ease the transition, and engineers need simplicity and reliability. The good news is that engineers benefit from a plethora of new interconnection and integration concepts. Some digital broadcast consoles are tightly integrated, with the inputs and outputs right at the console; others separate the console work surface and the I/O connections at a router. Whether you choose an integrated digital mixer or a distribution/routing-type system,

both provide advantages.

With traditional analog systems, the space between studios and master control rooms is filled with cables. With digital systems, fiber optic interconnections or digital data cables between rooms can minimize the cable count and eliminate audio ground loops. Compact digital routers can usually handle in-

hto terconnections for five or more stations.

Usually, the only cables that run to the actual board surface are the RS-422 (or other serial connection), monitor, meter, cue and headphone feeds. With a centralized location such as this, you can

take advantage of even greater integration. Air talent will appreciate the fact that engineers can remotely access digital consoles, avoiding interruptions in the show. In turn, engineers won't have to deal as often with temperamental talent.

Modification or alignment of digital broadcast consoles will be as easy as upgrading a computer. This is espe-

cially valuable in the age of consolidation, with several

Get Better Jocks for Less Money

Decrease costs, *increase profits* and run your station more efficiently. Outside of drive time, why pay your talent to sit around *waiting* to talk? A Scott digital System can put all your songs, spots and prerecorded Voice Trax together smoothly and easily—without anybody in the air studio!

For years, Scott Studios' client stations have been successfully pre-recording incredibly live sounding fully localized 4 hour music shows in just 10-20 minutes. If you have a hub and spoke cluster of stations with similar formats and names (like Mix, Magic, Kiss or Kicker), you can sound great and save even more.

Scott Breakthrough: Free Software!

Thanks to Scott Studios' new *free* Voice Trax Via Internet (VTVI) software, announcers can record timely localized shows from anywhere. All they need is a good microphone, mic pre-amp and processor, Internet connection, any Windows[®] computer with sound card and Scott Studios' *free* VTVI!

Simply schedule your station's music. With the touch of a button, your log and latest local copy points are automatically e-mailed to your announcers. And Scott's VTVI works seamlessly with all music schedulers and traffic/billing programs.

Live tags, trivia and copy are displayed automatically on the screen. Announcers don't need a clumsy copy book or liner cards. They can talk as early as they want before songs fade and over intros or in the clear. VTVI is so simple to use: a touch of the space bar triggers the next song or the next spot. Voice Trax are recorded with the computer's regular sound card with exceptional digital quality.

Unlike live radio, any or all of the Trax can be reviewed and possibly improved by re-recording. With the VTVI's Segue Editor, announcers can fine-tune their timing of song intros, back sells and donut spots without rerecording.

VTVI is Goof Proof!

VTVI includes Scott Studios' exclusive Voice/Music Synchronizer. Whenever the announcer mentions song title or artist, he or she turns on the link so the back sell or intro plays *only* with the correct song.

You Can Even Do Time Checks!

If all the station's spots have been scheduled when the log is e-mailed to the announcer, Scott's VTVI displays accurate time for use in any Voice Trax.

\$10,000 a Year Cheaper than WANs

When the announcer is done, a click on the VTVI Auto-Send button dials the Internet over a standard phone line and uploads the entire show to your



Here's Scott Studios' Voice Trax Via Internet (VTVI) software, shown with the optional Segue Editor. VTVI allows a distant announcer to pre-record a 4 hour show in about 15-20 minutes with nothing more than a Windows computer with an ordinary sound card, an Internet connection and a good microphone.

Scott Studios digital audio system automatically. Transfer does take a long time, but your announcer can be answering e-mail, writing copy or creating promos on the VTVI computer while the show transfers.

VTVI isn't limited to music announcements. It gives high quality audio to recorded spots, remotes, weather, stock reports, news and election returns.

Your station will sound great with Scott VTVI! The only thing you need is an Internet connection on each end, a \$29 a month FTP transfer site and the Scott NT System with Remote Recording Router.

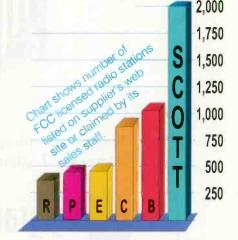
Voice Trax play seamlessly without anyone back at the station. And if the announcer forgets to record something, or if songs or spots get changed at the last minute, Scott's Voice/Music Synchronizer automatically substitutes a generic Voice Trax with the same voice for the day and hour of that break.

3 VTVI Models: Good, Better, Best

Scott Studios also offers a \$500 VTVI+ that sends your distant announcer telescoped song intros and endings via the Internet. With VTVI+, a telescoped aircheck can be previewed and finetuned in the context of starts and ends of songs and spots.

Or with VTVI Deluxe, your announcers record their Voice Trax *while listening to song and spot intros and endings* in context!

VTVI is just one of several ways Scott Studios digital systems can improve your sound *and* your bottom line.



It's a fact: More U.S. stations use Scott Studios than *any* other major digital audio system. 2,000 radio stations use 4,400 Scott digital workstations, including *major* groups like CBS, Chancellor, Disney/ABC, Clear Channel, Emmis, Citadel and many more. Last year, 414 U.S. stations bought new Scott Systems. That's more than chose some other "major" digital systems in many years! Call 800 SCOTT-77 to find out why Scott Studios are chosen the most.



13375 Stemmons Freeway, Suite 400 Dallas, Texas 75234 USA (972) 620-2211 FAX: (972) 620-8811 Internet: www.scottstudios.com (800) SCOTT-77

Digital broadcast consoles

stations operating under one roof. (For more information on consolidation, see "Engineering Consolidation," p. 28.)

Show control

Digital broadcast consoles offer the advantage of fast and simple console reconfigurations for different show requirements. With analog, what you see is what you get. In the digital world, there is quite a bit beneath the surface. The digital console has far more power than is obvious on the surface. Certain shows work better with a different arrangement of channels, and digital broadcast consoles allow reconfiguration of special settings, either automatically or manually. Some stations simul-

<text><image><text><text>

Circle (115) on Free Info Card

Web: http://www.digigram.com



cast with the same or different commercials and music. Others may have a special scenario for morning drive. At the press of a button, you can change the console's personality, with all of the console channels set up for specific show requirements. You can then quickly switch to a regular music show or go automated overnight.

Since digital broadcast consoles are usually modular, you can begin with a digital console that has both analog and digital capabilities. You don't have to change from analog to digital all at once. Channels can be added or changed as the budget allows or as technology progresses.

Industry attitude

During research for this article, one manufacturer commented that changing consoles is like going to the dentist — you don't want to do it unless you have to.

Many believe that going digital is inevitable and is simply a matter of time. There seems to be a shift among those in the industry from reluctance to readiness. The only question is, should the move be done today or tomorrow?

Currently, only two to three percent of the stations in the U.S. have digital broadcast consoles. One concern is that, being a processor/computerbased device, it can crash. The manufacturers of some of the better consoles address the issue of crashing with redundancy, smart logic and bypass systems. Many studio designers provide analog redundancy in digital facility design to overcome this potential problem. Any critical system should have redundancy.

Cost is a major issue as well. Digital technology is obviously the future, but until now, professional digital consoles have been out of reach of all but the larger radio stations. The cost for a digital console is typically higher than that for an analog counterpart, and the vast improvement in quality may not justify the increased cost.

These days, when building new studios, the true cost of going completely digital is about the same as a

Rich, vibrant sound Symetrix 628 voice processor



If sound were color, wouldn't it be great if it were rich and vibrant like the colors of a tropical bird straight from paradise. With the Symetrix 628 Voice Processor, vocalists and voice talent can achieve such brilliant, resonant sound.

Over a decade ago, Symetrix introduced the voice processor that became a standard to the audio industry. Now with the 628 Digital Voice Processor, Symetrix goes further. By combining proven digital signal processing and an easy to use analog-like interface with factory and user programmable presets, Symetrix has created one of the most versatile yet reliable pieces of processing equipment on the market today.

Voices are as different as the colors of the feather. So each voice needs a unique palette of functions to make it sound its best. With its powerful processing, programmable presets and digital output, the Symetrix 628 is the complete palette.



next level solutions

WIRELESS

BROADCAST

COMMUNICATIONS PRODUCTS



Digital broadcast consoles

comparable analog system. This is not an accident. Console manufacturers know what the market will bear, and thus design accordingly. The systems are now mature and well-developed, and there's no particular reason to not make the move now.

The proof is in the sound quality. Owners, engineers and program directors love digital broadcast consoles if for no reason other than their purity. These state-of-the-art consoles typically provide a better signal-to-noise ratio than analog consoles of equivalent cost.

Digital broadcast consoles alone won't fix everything. Although considered the heart of the system, digital consoles are

only one of many components. Your system will only sound as good as its weakest link. Make sure you're playing the highest-quality audio available, whether music or talk, and that the studio transmitter links are as solid as possible.

Technical aspects

As already pointed out, digital consoles fall into two basic categories: One design uses a stand-alone con-



Some console designs use an external audio engine for I/O and DSP functions. Shown here is the Logitek Audio Engine.

sole with all the connections going into it; other designs rely on an outboard audio engine to handle the I/O and DSP. The console surface acts like a computer keyboard, simply controlling the functions within. Most of the consoles available are

capable of sample-rate conversion on the digital inputs, which is helpful since there usually isn't a single, common standard frequency in use.

Summarv

Although going from analog to digital can be a little scary, it's a sign of the times. As you design studio systems for the next millennium, keep in mind what impresses listeners --- crystal-clear sound. Do your research and don't hesitate to really demo the products. Pay special attention to your programming goals, and look for features and signal flow that will accommodate these needs. Digital broadcast consoles should provide stations with

stable performance that remains consistent over time. They should be easily upgradable and reconfigurable as the station grows and technology progresses. Buying a new console can be your chance to grow into new creativity --- and new markets.

One Dealer, One Focus, One Call

Trust ABG

Call us, and put our people to work for you.



MAIN/MIDWEST OFFICE

Grand Rapids, Michigan Voice: 800-999-9281 Fax: 616-452-1652 E-mail: support@abg.com NORTH CENTRAL OFFICE

Duluth, Minnesota Voice: 800-788-8759 Fax: 218-525-0455 E-mail: cgrace@abg.com

SOUTHEAST OFFICES

Voice: 800-369-7623 Fax: 828-697-2691 E-mail: cindy_edwards@abg.com E-mail: jgeorge@abg.com

www.abg.com Circle (128) on Free Info Card

Mountain Home, North Carolina Lexington, South Carolina Voice: 800-951-7443 Fax: 803-951-3123

SOUTHWEST OFFICE Palmdale, California Voice: 800-858-9008 Fax: 805-273-3321

E-mail: tmezey@abg.com

38 **BE Radio** January 1999

Confiability with Life Time Warranty 1 No

EDUCATIONAL CIRCULAR SERIES

Model	Bays	Power	Gain	Price
MP-1	1	600W	-3.3	\$250
MP-2	2	800W	0	\$680
MP-3	3	800W	1.4	\$980
MP-4	4	800W	3.3	\$1,280
MP-2-4	4	2,000W	3.3	\$1,820
MP-3-5	5	3,000W	4.1	\$2,270
MP-3-6	6	3,000W	5.2	\$2,740

LOW POWER CIRCULAR SERIES

Model	Bays	Power	Gain	Price
GP-1	1	2,000W	-3.1	\$350
GP-2	2	4,000W	0	\$1,350
GP-3	3	6,000W	1.5	\$1,900
GP-4	4	6,000W	3.4	\$2,600
GP-5	5	6,000W	4.3	\$3,150
GP-6	6	6,000W	5.5	\$3,700

MEDIUM POWER CIRCULAR SERIES

Model	Bays	Power	Gain	Price
SGP-1	1	4,000W	-3.3	\$690
SGP-2	2	8,000W	0	\$2,690
SGP-3	3	10,000W	1.4	\$3,595
SGP-4	4	10,000W	3.3	\$4,500
SGP-5	5	10,000W	4.1	\$5,300
SGP-6	6	10,000W	5.2	\$6,100

e freque

The antenna gain may vary w please, make the request to prothe frequence

OMB also Manufactures: FM transmitters **TV transmitters** FM and TV Links TV antennas Medium power FM antenna

Connectors Circle (129) on Free Info Card ers up to 20 KM ation



OMB America 3100 NW 72 Ave #112 Miami, Florida 33122 Phone: 305-477 0974 305-4770611 Fax: **Toll free: 888-OMB4USA**

Digital broadcast consoles Going on-air



Auditronics NuStar 3001

Four stereo program buses with stereo cue in a modular. familiar layout. Analog/digital I/Os in a separate DSP, rackmounted unit that can be upgraded. Sample rates of 32, 44.1 and 48kHz. The out-

board audio engine allows for flexible DSP reconfiguring. Available in 24 or 30 fader frames. 901-362-1350; fax 901-365-8629; bdcast@bdcast.com; www.bdcast.com Circle (203) on Free Info Card.

Call the Pioneers!



broadcast industry, there were fewer than 1,500 VSAT terminals in the USA. Today there are over 150,000! Over the years, we've installed more than 150 uplinks and over 2,800

Back in 1988 when NSN introduced VSAT satellite technology to the

remote sites worldwide. And we've blazed a few trails including the first ComStream ISO/MPEG VSAT digital audio and data networks in the USA, Venezuela, and the Bahamas; the first "store & forward" localized satellite audio networks in the USA: and the first VSAT SCPC. paging data distribution network in Hong Kong.

NSN's unmatched integration experience has made us the nation's preferred choice for VSAT networks. We are the largest authorized distributor of ComStream digital audio equipment. The recent addition of Wegener's digital audio product line provides us with an extensive array of the finest satellite equipment and broadcast communications products to meet your needs. NSN offers complete, turnkey networks with spacetime for coast-to-coast stereo audio starting at just \$1,595 per month! Look to us for:

- 8 Satellite Data Networks
- 2 Satellite Internet Connectivity
- 8 Network Design & Licensing
- 2 Domestic & International Spacetime

E-mail: kelly@nsn.net

- 2 24-Hour Technical Support
- 9 Installation & Training

Fax 970+949+9620

2 Lease Financing



SERVICES

analog consoles.

Following is a list of currently available digital consoles.

Fidelipac MX/D

Today, several manufacturers offer digital consoles. Each offers various functions and features, just as with



The eight-channel surface accepts up to 16 stereo inputs and has two stereo and one mono output. 24-bit internal processing. Inputs can be AES-3, SPDIF or analog. Flip-top front allows easy internal access. Graham-Patten Systems is the manufacturer of the internal electronics.

(Fidelipac continued on page 42.)

8728

800+345+VSAT

Circle (130) on Free Info Card

970 + 949 + 7774

Not All Digital Systems Are Created Equal.

(AT MEDIATOUCH WE JUST HAPPEN TO MAKE THE BEST.

:0	6 Auto On	10 50 24 PM 52FCloudy+Windy	2.6 - P.W. 2	iry Int		De tian 04 17		LOG
DONE	TURN ON YOUR 06:00:00 REAL: 1 0/9	RADIO 22:49:59 RUN: 00:12	Done DRQ0014	MOVE				HITS NOW 0:15
AIR-2 03:33	WILL SMITHIGE 00:00:12 REAL: 1/9	TTIN JIGCY WIT IT 22:50:11 RUN: 03:40	Playing DAP6605 :19/0	STOP 00:13	TURN RADIO 0:11	MORE U WANT 0:05	TURN IT UP 0:07	YOUR ST'N 0:05
		OYS/GET DOWN 22:53:57 RUN: 03:59	Ready DAP2019 00/F	===	THE Q C92 E94		0.82 0.02	Q-92 HITS 0:05
	CHI CHI MEXICA 00:07:48 REAL: 1 3/9	AN RESTAURANT TP 22:57:48 RUN: 00:29	COM4002	CUED	TO ALL OF YOU CO6	ONTHE LOOSE 0:03	SOME THING	GET READY 0:06
START	DUNKIN DONUT 00:08:17 REAL: : 4/9	8 22:58:18 RUN: 00:31	COM6009	-	EXCLU SIVE C03		GROOVE ON 0:06	NEW MUSIC 0:05
START	GIVIN' THE PEO 00.08:48 REAL: 1 5/9	IPLE 22:58:49 RUN: 00:07	Ready DR00001	E HD	BACK 2 BACK C07	FOCLOC SHOW 0:39	CONC- ERT 0:03	MORE HITS 0:04
START	00:08:55 REAL: 1 \$/9	ALTUBTHUMPING 22:58:57 RUN: 03:26	Rend - DAP 1243 :00/F		Heads & Tails			UP
DEL	FADE BO			в	Load Heaks	Pick N ² Play		DOVA

Better Software

Ease of Use: The MediaTouch OpLOG[™] Control Panel, copyright in 1984, is the most copied touchscreen in the radio industry today because t places all crucial things your jocks need at their fingertips. Our new OpLOG2000[™] Air Controller for Windows[™] gives your jocks even more live assist power.

Windows 95 and Windows NT are

Open Standards: MediaTouch since inception, has always maintained an open architecture in its hardware, software interfaces and operational protocol designs. This means MediaTouch can easily adapt to your style of format, and internal or wide area operations. Other proprietary and boiler plated systems restrict your purchasing flexibility, growth potential and force you into inflated prices when it's time to upgrade.

W.A.A.N.TM Wide Area Audio Networking: Other systems are now adapting their sofwtare to connect your stations near and far together. MediaTouch has been using W.A.A.N.TM since 1992! Talent may share the same AIR log in the same building, in a different building, or even in another city! Is wide area traffic and music scheduling, production, talent and remote control between stations what you want in your digital system? With MediaTouch, it's easy.

Better Suppo • Call us today at (800)636-0123 of [888)665-0501 and get in touch with MediaTouch for the Best in digital audio.








2430 S.E. 52nd Street Ocala, Florida.34480-7500. Tel: 1-352-622-7700 Fax: 1-352-629-7000 trademarks of Microsoft Corporation

CALL FOR YOUR FREE INTERACTIVE CD ROM • DEMO OF OpLOG-2000(TM)

When your work relies on play... rely on Antex.





Introducing the Broadcaster™ series from Antex.

With up to 4 inputs and 8 outputs all playing on top of each other, you have near-unlimited options for broadcast creativity. Record, edit, produce spots, take calls, do program feeds-all while playing back as many as six stereo programs on the air. All with one PCI card. For the highest quality, purest 20-bit sound ever to come out of an Intel or Alpha based PC.

Best of all, you have the confidence of choosing an ISO-9001 rated industry leader that's been defining the standard for PC digital audio for over a dozen years. When you're choosing Antex, you're choosing the best.

Model LX-24M

Model BX-44

- · 20 bit A/D and D/A converters
- MPEG layer I/II, 8 or 16 bit PCM
- PCI bus, WIN 98/NT
- · 96dB dynamic range, 0.003% THD+N
- 2 inputs/4 outputs/balanced
- · 3 virtual stereo devices
- 20 bit A/D and D/A converters MPEG layer I/II, 8 or 16 bit
- PCM PCI bus, WIN 98/NT
- 96dB dynamic range, 0.003%
- THD+N
- 4 inputs/4 outputs/balanced
- 3 virtual stereo devices AES/EBU/SPDIF digital I/O
 - MIDI interface
- Video sync/time code

- Model BX-12 · 20 bit A/D and D/A converters
- MPEG layer I/II, 8 or 16 bit PCM

Find out how Antex is setting new standards

for broadcasters. Visit

us at www.antex.com

or call us toll-free at

1.800.338.4231.

- PCI bus, WIN 98/NT
- 94dB dynamic range, 0.003% THD+N
- · 4 inputs/8 outputs/balanced
- 6 virtual stereo devices
- AES/EBU/SPDIF digital I/0
- · Independent sample clocks
- Convertible from analog to full digital I/O
- Optional, opto-isolated digital I/O

Digital Consoles Fidelipac (cont'd) **BA1230**



A 12-channel, low-profile control surface. Accepts up to 16 stereo inputs. Metering/monitor select panel can be mounted on the left or right side. Graham-Patten Systems builds the internal electronics. Input connections are XLR.

215-464-2000; fax 215-464-1234; gkuchmas@fidelipac.com; www.fidelipac.com Circle (204) on Free Info Card.

Harris **DRC2000**



The second generation of this console (the DRC1000 is still available) offers 11 stereo inputs per audio processing unit (APU) with AES-3ID (75 Ω) or analog connections. Seven stereo outputs are provided. Each channel has a five-band parametric equalizer and dynamics processing.

800-622-0022; fax 765-966-0623; ceicher@harris.com; www.broadcast.harris.com Circle (205) on Free Info Card.

Klotz



Up to 24 inputs can be controlled and assigned to any of the eight faders on the work surface. The LCD screen displays time and timer information and is used for console setup. Options include a dual fail-safe power supply and profanity delay.

(Klotz continued on page 44.)

GLOBAL BROADCASTING SOLUTIONS



Exciters

Celebrating 50 years of continuous service

Continental Electronics Corporation 800.733.5011 • Dallas, Texas 75227

800.733.5011 • Dallas, Texas 7522 www.contelec.com

Continental Censa Santiago, Chile

TELEFUNKEN Sendertechnik

Berlin, Germany

For over 50 years Continental Electronics has been building the most powerful transmitters for broadcast and communications installed throughout the world. Let us assist you with Engineering, Designing and Commissioning your Studios and Transmitter Facilities.



ISO9001 Certified

Circle (140) on Free Info Card

Digital broadcast consoles Klotz (cont'd) Logitek

Vadis D.C.



Vadis is a digital routing switcher that serves as the audio engine for the Vadis D.C. console. Inputs can be analog, AES3, ADAT or MADI format. Fully loaded, the system can handle 1024 inputs and 1024 outputs. Change configurations at the press of a button.

Spherion

Available in 12 and 20 fader-control surfaces, the Spherion is built around the Vadis 3D router technology. DSP is available on any input for EQ and dynamics control. Inputs can be routed to any control fader with full

machine-control logic following. 678-966-9900; fax 678-966-9903; sales@klotz-digital.de; www.klotzdigital.com Circle (206) on Free Info Card.

ROC-10, ROC-5

The 10- and five-fader surfaces have a 16 character LCD display per I/O channel and separate on/off buttons. Remote start functions





can be done without turning off the console. Flex configurations, three monitor sections, VU meters. Outboard audio engine allows for flexible DSP reconfiguring, factory support, short learning curve, low price point. Non-modular surface. DB connector I/O.

NuMix

These modular wedges work with the same audio engine as the ROC series and offer an incremental way to build a control surface.

800-231-5870; fax 713-782-7597; info@logitekaudio.com, www.logitekaudio.com



Circle (207) on Free Info Card.

Superior Broadcast Products Quality Products at Reasonable Prices					
FM Transi		FM Antennas			
High Performance Solid State Exciter Solid State IPA Amplifier One Year Limited Warranty Factory Service On site check out by factory personal available 1,000 watt \$5,990.00 2,500 watt \$11.990.00 5,00 watt \$22,990.00 10,000 watt \$22,990.00 15,000 watt \$29,990.00 20 Watt Solid State Exciter - \$995.00		All Power Levels 500 watts to 20,000 watts per bay			
Solid State FM Transmitter	s with Digital Exciter	* RF Coaxial Patch Panels			
300 watt \$3,500.00 3,000 watt \$19,990.00 FF Coaxial Patch Pane 1,000 watt \$7,990.00 5,000 watt \$29,990.00 *FM Combiners					
FM AMPLIFIERS 100 watt. \$995.00 300 watt. \$1,790.00 500 watt. \$2,990.00	FM STL Both Transmitter and Receiver \$3,500.00	FREQUENCY AGILE FM TRANSLATOR \$2,500.00			

Contact Jimmie Joynt 17194 Preston Road, Suite 123-297 • Dallas, Texas 75248 Ph: 972/473-2577 • 800/279-3326 • Fax 972/473-2578 • 800/644-5958

Create. Communicate. Innovate!

You do it every day. How can you do it better?

NAB99 NAB99 is your one-stop shop for ideas, innovations and solutions. If you've never been to the NAB in Las Vegas, ask anyone who has and you'll learn just how much there is for Radio! Regardless of your market size or your role in your station, there's something for you. Explore the convergence markets and uncover new opportunities.

Celebrate creativity. Spark innovation. Discover real business solutions. And decide what technology, products and services to buy, and from whom — all in one place, all at one time.

This is the power and spirit of NAB99!

Start planning today! www.nab.org/conventions/ Or call 1.800.342.2460 or 1.202.429.4194



Coaxial Dynamics'

NEW Line of Liquid/Air **Terminations** are quickly becoming the choice of "Chief Engineers" for testing, adjusting and alignment of R.F. Transmitters.

The NEW design of the Coaxial Liquid/Air Cooled Loads gives you the capability to handle requirements from 1 Kw to 10 KW.

COAXIAL DYNAMICS SPECIALISTS IN RF TEST EQUIPMENT & COMPONENTS

15210 Industrial Parkway, Cleveland, OH 44135 216-267-2233 800-COAXIAL FAX: 216-267-3142 E-Mail: coaxial@apk.net VISA" Web Site: http://www.coaxial.com

Circle (142) on Free Info Card

Generate *new income* with sponsored information lines!

Audio OnLine[™] is ideal for...

Concert info... Weather/ski/surf reports... School closings... Traffic updates... Voting lines... Contest rules... Sports scores...



503 Key Vista Drive Sierra Madre, CA 91024 USA TEL (626) 355-3656 FAX (626) 355-0077

Digital consoles

PR&E Integrity

Console surface is very lowprofile. Sixteen programmable inputs with fullcolor LCD screen to displays audio levels and



clock/timer. Analog or digital I/O and multiple monitors, fader start, automated mix-minus, split mix recording. Outboard audio engine allows for flexible DSP reconfiguration either locally or remotely and has automatic, redundant backup systems. 25-foot limit between electronics enclosure and control surface. Accepts AES3 and SPDIF inputs.

760-438-3911; fax 760-438-9277; sales@pre.com; www.pre.com Circle (208) on Free Info Card.



Studer **On-Air 2000**

Channel-related touchscreens are used for configuration. Analog/digital I/Os in 6-, 12-, 18- or 24-input sec-

tions (six faders per section) with XLR connections for up to 48 inputs. Total recall of all parameters, administration lockout capabilities. Well-designed monitoring system. 408-542-8880; fax 408-752-9699; studer.sales@harman.com; www.studer.ch Circle (209) on Free Info Card.

Wheatstone D-500

Completely modular design. Modules can be hot pulled/plugged. Four stereo buses, digital/analog out-



puts with output sample rates of 32, 44.1 or 48kHz. Familiar layout (like an analog console) has a short learning curve. New version incorporates a hard-wired approach instead of the previously used TDM bus.

252-638-7000; fax 252-637-1285; sales@wheatstone.com, www.wheatstone.com Circle (210) on Free Info Card.

Chip Morgan is President of CMBE Inc., Sacramento, CA, a broadcast design and integration firm specializing in high-performance engineering. Reach him at 800-801-2623 or via e-mail at chip@cmbe.com.

Thanks to Logitek, PR&E, Studer and Wheatstone for their assistance in preparing this article.

Circle (143) on Free Info Card

ENGINEERING

LOW COST TOP QUALITY FM TRANSMITTERS AND POWER AMPLIFIERS

DTTER

TRANSMITTERS/EXCITERS

- 10W
- 10W 25W

IN STOCK READY TO SHIP

TRANSMITTERS/POWER AMPLIFIERS

- ISOW IN STOCK READY
- 500W
- 1000W
- 1.5kW
- 2.0kW
- 2.5Kw
- 3.0kW

CALL (TOLL FREE) 1-888-411-5174



1814 SCHOOLDALE DRIVE, SAN JOSE CA 95124: 408-448-3342 FAX 408-448-5951



By John Battison, P.E., technical editor, RF

The antenna is the last link in the broadcast chain.

This is the first in a series of nine articles on basic broadcast antennas.

The antenna is the last link in the chain from microphone to listener. It is the broadcaster's last chance to make sure the best possible signal leaves the station. This series of articles will provide guidance for engineers moving into the field of broadcast RF radiation. It

RF engineer should also be familiar with Part 73 and, if remote control equipment is used, Part 74.

AM antenna fundamentals

The purpose of an antenna is to radiate an RF signal into space without changing its form or character in

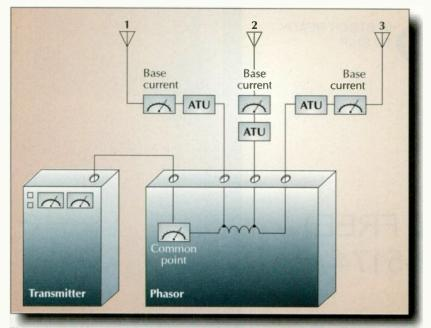


Figure 1. Directional antenna arrays are common in AM facilities. Shown here are the basic phasor system, tuning networks and ammeter circuits.

will also help engineers maintain full power output and top quality under all conditions, transmit the sound that the studio has produced, and satisfy the FCC inspector — in fact, it is the RF engineer's work with which the FCC is most interested.

The FCC requires every station to have a copy of the *FCC Rules*. Every

the process — similar to the audio engineer's aim in the studio (except that original audio will be processed into a sound that pleases the program director).

Today, all broadcast AM antennas in the U.S. are vertical. Experience has shown that vertical propagation produces the best coverage and signal in most receivers, and usually requires less ground space. These towers are massive steel devices anywhere from 12 inches on a face to 36 inches or more and almost any height from 120 to 1000 feet above the ground.

They may be self-supporting or guyed. The guy wires consist of steel cables broken up by insulators to prevent parasitic re-radiation, or pattern distortion, from cable lengths that have a harmonic relationship with the station's frequency. In some cases, when there is possible pattern distortion or interference to a directional antenna, nonmetallic guy wires (e.g., *Phillystran*, a nonconducting resin) are used.


Most antennas are *series fed*. This means that the base of the antenna is insulated from ground by means of a large insulator. This glass base insulator is usually about 4 feet above ground. A 4-inch copper strap should run from its bottom down each of the four concrete base sides to connect to the ground system around the antenna. Antennas that are not series-fed are called *sbunt fed*. (Shunt-fed antennas will be discussed in a later installment of this series).

A copper rod or tube, from the *antenna tuning unit* (ATU) to a tower leg, connects the RF drive and the antenna. This drive connection should use at least 1-inch material to provide a good low-loss connection. The RF drive connection must contain one or two turns of a loop to provide a high impedance to lightning strikes. The

We're thinking "in the box."

With all the "out-of-the-box" thinking going on these days, we thought it was time someone put some thought in the box.

That's what we've been doing at Crown. The result? An improved FM exciter. An exciter that delivers the clean, accurate audio quality that you expect from Crown.



Performance

You've got to see our latest specifcations. You'll find wide stereo separation, a low signal-to-noise ratio, and a host of other specs we've not previously published.

New, impressive specs! Call for all the details.

Power Levels

Crown exciters are available in 30–watt, 100–watt, 250–watt, and 500–watt versions—each in an attractive, compact, and rugged chassis.



Customer Corner

"Everytime I open up a Crown box, I am amazed at the reliable and elegant design. P.S. The new exciter board looks great!" —Glenn Finney, Chief Engineer, Macon, Georgia

Quality FM Exciters

Applications

A Crown exciter makes an ideal link in your broadcast chain. Whether your installing a new system or replacing the driver stage of your tube transmitter, these boxes can do it all.

Service/Support

We put more in our boxes than a quality product. Each one comes with a 3-year warranty and fast, friendly technical support (24 hours a day).

In-the-box Innovations. Out-of-the-box Solutions.




800–294–8050 or 219–294–8050 Fax: 219–294–8222; Email: broadcast@crownintl.com; Web: www.crownbroadcast.com Circle (131) on Free Info Card



http://www.hnat.com

Circle (133) on Free Info Card



Circle (132) on Free Info Card

BROADCAST ANTENNAS

loop should be 18 inches to 2 feet in diameter.

Sometimes this copper connection is split, and each leg receives a drive connection. This split may produce better power distribution in the ironwork. It is common for the electric line for tower lights to be run through the hollow copper antenna connection, which is large enough to carry it comfortably. Such a system eliminates the need for lighting chokes or Austin ring transformers. Lighting chokes are merely RF chokes in series in the power line in the ATU to prevent the electric connection from shorting the RF to ground. The ATU is placed as close to the antenna base as possible, and the fence required by the FCC is placed around it and the antenna.

Usually, antennas less than 199 feet overall height above ground (OAG) do not require lights. Also, the FCC often requires only one tower in a multiple antenna array to be lit. This can save money, and it's worth looking into if you have several towers.

Ground system

The ground system normally consists of 120 #8 copper wires buried about 8 to 12 inches below the surface. Their length depends on the station's frequency, which is also related to the height of the antenna. These ground radials are equal in length to the antenna height above the base. A preferred antenna height is 90° (i.e., one-quarter wavelength). This value makes for easier antenna calculations and provides reasonably good radiation efficiency.

It is good engineering practice to install an expanded copper screen around the base of the tower. The screen is usually 24'x24', though under some circumstances it may be as large as 48'x48'. This screen is made an integral part of the ground connection system and the 120 radials are connected to it.

If you have just joined a station built 15 years ago, you may inherit complaints that the signal is down. After checking station documents,

Windows to the Web



www.neutrikusa.com

NEUTRIK USA, Inc.: The NEUTRIK USA, Inc. website features direct links to various sites including Authorized Distributors, Sales Representatives, NEUTRIK USA, Inc. offices and our parent company's website for on-line access to spec drawings through WHIP files. Viewing includes a What's New section for new product introductions and a Trade Show section so that you can come see our products in person!



www.omt.net

OMT Technologies: MediaTouch by OMT Technologies provides radio stations with state of the art digital audio systems for live assist or full automation use. With over 14 years of broadcast experience, MediaTouch has innovative software solutions starting as low as \$995. Surf to MediaTouch, see our exciting new products, and find out how our clients sound better and save money with our unsurpassed quality, reliability, and support.



www.prophetsys.com

Prophet Systems: Discover true digital audio with the Audio Wizard CFS32 from Prophet Systems Innovations.



www.contelec.com

Continental Electronics: Things to find on the www.contelec.com Web site are: District Sales Manager's contact data; Factory Marketing & Sales personnel contact data; E-Slide - FREE engineering software; Product Line Descriptions and Specifications; Links from Broadcast Supply Division to vendor Web sites.



Dataworld: Dataword is an industry-leading information services company founded in 1971. Twenty-eight years of software development and data processing experience allows Dataworld to set trends in information services and solutions. Click on Dataworld's home page for exciting information on our Flag Service, the production of DataXpert and our new line of digital television services.



www.beradio.com

BE Radio: BE Radio gives radio station managers and engineers the information they need to make critical equipment purchase decisions. In this era of accelerating technology and increased competition, radio broadcasters face a dizzying array of decisions daily. BE Radio presents need-to-know technical Information to help readers solve the challenges of technology and equipment problems they face.

BROADCAST ANTENNAS

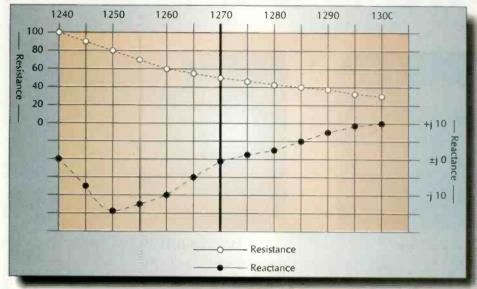


Figure 2. This figure shows a typical antenna base operating impedance chart of the type the FCC requires to be present in every AM station.

especially the antenna operating parameters, inspect the ground system. A deteriorated ground often causes a poor signal. Radials can corrode or be broken by cars driving across muddy antenna fields. It is not even unusual to find that the copper has been stolen. You can make a rough check by taking a pocket radio, reducing transmitter power, and walking out the radials while listening for sudden or poor signals. A better way is with a field strength meter. If you find bad problems with a ground system, the best thing to do — if money allows — is install a new one.

Part 73 of the FCC Rules includes two figures that make it easy to determine wavelength, required antenna height and efficiency. Although the FCC basically requires that antennas meet their height specifications, the Commission will also accept differing antenna designs provided they meet the radiation efficiency requirements. It is important to be aware of this because an engineer may join a station and find that. when becoming familiar with the station design and

layout records, the antenna does not apparently meet the *Rules*,

Antenna current

A critical quantity in AM RF engineering and broadcast-station operation is the ancenna base current. Confusion

Lightning Fast Information

For you, the Internet is a tool, not a toy. You don't have time to fill out cards, send it out via snail mail and then wait and wait and wait. But what else can you do?

Now get your inquiries answered "aster with BE Radio's NEW online reader service "cards." Your request is automatically e-mailed to the companies who have the product, or you can link directly to Web sites for the service information you need.

Quick, easy and lightning fast. Check it out on:

www.beradio.com

BROADCAST ANTENNAS

sometimes occurs because several terms are used: (antenna) base current is the most common, and the

terms operating base current and loop current are also used. Figure 1 shows a basic phasor unit and the location of the

ammeters.

A deteriorated around often causes a poor signal.

graph, like that in Figure 2, showing the relationship between antenna resistance and impedance

inspected. There should also be a

for ±30kHz each side of the station's frequency in 5kHz steps. If you have a directional an-

tenna, more data will be required (this topic will be discussed later in this series). ļ

E-mail John at: batcom@bright.net.

The upcoming installments in this ninepart series will appear monthly in BE Rad o throughout 1999. Once all the installments have been published, the series will be available as a single document for easy reference. For more information, or to reserve a copy of the complete series reprint, contact Jenny Eisele at 913-967-1966.

FOR MORE INFORMATION

Circle (202) on Free Info Card



Don't change a good thing (everyone loves his RS-Series consoles).

But even I have to admit-these new fancy Radio Systems Millenium models are better! They tell me that the soft-touch keypads are rated for 1,000,000 operations, the LED's won't burn out, and there is a microprocessor in charge of each channel for extra remote control.

And of course such perfect sound!

What do I know—except it looks so beautiful and costs S1,000 less than the old one!

601 Heron Drive, Bridgeport, New Jersey 08014 (609) 467-8000 | fax : (609) 467-3044 | www.radiosystems.com

The base current ammeter is connected via a make-before break switch. To read base-operating current, the meter is switched into circuit and the current is read without modulation. There are various ways

of doing this; often current can be read during a break in speech. You may come across one of the longestablished stations that still has a remote-control line from the ATU to remove modulation for a few seconds while base current is read. Hotwire ammeters are used, as are Delta toroidal transformers. The latter consists of a toroidal coil slipped over the antenna feed line just before it leaves the ATU. The output from the transformer is read on a DC meter. To avoid lightning damage if an actual ammeter is used, the meter is never left in the circuit between readings.

Base current and base operating impedance are vital figures in transmitter maintenance. We all are familiar with the power equation from Ohm's Law:

 $P = I^2 R$

Where

P = power output (watts)

I = antenna base operating current (amps)

R = antenna base operating resistance, obtained from the antenna base operating impedance measurement (ohms).

This antenna base operating impedance must be on file at the station in the engineering department documents. If you can't find a recent one, you must make one (or have one made if the station does not have the necessary equipment). This data is one of the first things an FCC inspector looks at when a station is

Circle (134) on Free Info Card

SYSTEMS

REMOTES On the road and in the public eye

By Skip Pizzi, executive editor

Being out of the studio doesn't need to be complicated. In fact, it's never been easier.

ith this issue, *BE Radio* launches a series of features that consider remote and studio facilities of radio stations throughout the U.S. Each installment of the series will focus on a particular aspect or case study of facility design or remote operations.

affect the production and backhaul components of remote operations.

Remote options

As in the past, the radio remote still takes a variety of forms. The simplest puts a station personality at a remote site, with occasional reports from the



Remotes can be held from many different locations. Some are more exotic than others. Local establishments are common sites for remotes, like this one of KMBZ, Kansas City, with Danny Clinksdale at the mic.

We'll start with an overview of how new technologies are affecting the radio remote. It should come as no surprise that digital systems are making the radio remote easier and more cost-effective. These enhancements scene. Traditionally, the talent simply called in on a POTS (plain old telephone service) line, but today a POTS codec or an ISDN feed can be used for higher-quality audio from the site. POTS codecs offer up to 15kHz mono audio on a standard dial-up telephone line. ISDN codecs provide full-bandwidth mono or stereo audio via Basic Rate Interface (BRI) ISDN circuits (more on these later).

More elaborate remotes include the origination of other program material (besides talent continuity) from the remote site. This necessitates the use of portable mixing and storage devices on site for the production of live events from the scene and/or live assembly of recorded programming there. The latest offerings in portable mixers are extremely small in size and high in quality, and many are robust yet inexpensive. Often, the most difficult piece of the puzzle in these cases is adequate monitoring on site. Ideally, an IFB system allows talent and crew to hear either the local program mix or an off-air monitor, with interruptible communications from the remote coordinator on site and the board operator or engineer back at the station. Independently addressable headphone feeds are also helpful.

However, off-air monitor feeds at the remote site are not as simple as they used to be. The digital processing time required by backhaul codecs can introduce a delay long enough to distract or confuse on-air talent when hearing their own voices off the air in headphones. (Other items in a station's air chain, such as a compressed digital STL, may also add to this delay.) For this reason, a local program monitor feed is often used instead.

Another option is the ability to control the station's automation system in the live-assist or manual mode from a PC at the remote site. In this case, the talent or operator can run the sta-

tion's programming from the remote location using a laptop interfaced by modem to the station's LAN. The user interface is identical to that used in the studio, so operations are familiar and comfortable.

A recent trend in radio is the live onlocation talk show (particularly of the sports variety) that includes call-ins. In many cases, calls are screened and selected to air at the studio rather than at the remote site. This means that the phone hybrid(s) at the studio must be properly interfaced with the send and receive feeds to/from the remote site, which requires multiple mix minus busing capability on the studio console (see Figure 1).

Backhaul systems

POTS and ISDN codecs come in a variety of hardware configurations, some of which incorporate small mixing and monitoring facilities. Others are pure codecs requiring external mixers and monitoring equipment. For quick and simple remotes, the integrated variety can allow a "onebox solution," while more complex setups may benefit from the smaller size and flexibility of the codec-only devices. A few systems now offer both ISDN- and POTS-codec capabilities in a single unit.

A number of companies offer POTS codecs, with each codec using a proprietary system. ISDN codecs, on the other hand, use a variety of *standard* algorithms, allowing units from different manufacturers to be employed on either end of a backhaul path, in many cases. To increase this versatility, most ISDN codecs today implement multiple data-compression algorithms, so the

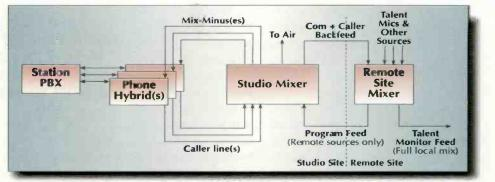


Figure 1. Live call-in remotes often use studio facilities to accept and interface calls, using an arrangement like the one shown above.



Live Assist/Cart Replacement

The first truly user friendly digital aucio system. A perfect replacement for those aging cart machines. Operate manually like a six deck cart machine or use Script Automation for advanced live assist features. You won't need a staff of computer wizards to operate it either. Because CartWcrks is designed to lock and operate like traditional broadcast equipment, it's easy to learn and use

Satellite Automation

All the features of our Live Assist workstations plus advanced Satellite Automation. Includes 8X2 stereo audio switcher and everything you need for live, local sounding satellite automation.

CartWorks' powerful Script Automation provides more than just the standard features. Extended control capabilities tackle even the most demanding applications. And there's no macro language to learn. It's all controlled from a simple Windows' point and click interface.

Music-On-Hard-Drive

Designed after the original CartWorks friendly user interface, here's a professional Music-On-Hard-Drive system that's simple to operate yet powerful.

Sound live 24-hours a day with pre-recorded, In-context voice tracks that match what's actually on the air.

To keep things simple, Spot sets are played from a familiar cart deck. Music log events are played from a music log.

CartWorks MHD accepts logs from most any of your favorite music schedulers. Or use our included Quick Scheduler.

Switching between automated and live assist modes is as simple as pressing a single button.

And options are available to easily add Satellite Automation. CartWorks MHD won't drain your budget or your brain.

Like all CartWorks products, it's backed by 24-hour technical support.



For information call: 1-800-795-7234 Or visit us on the web: www.cartworks.com

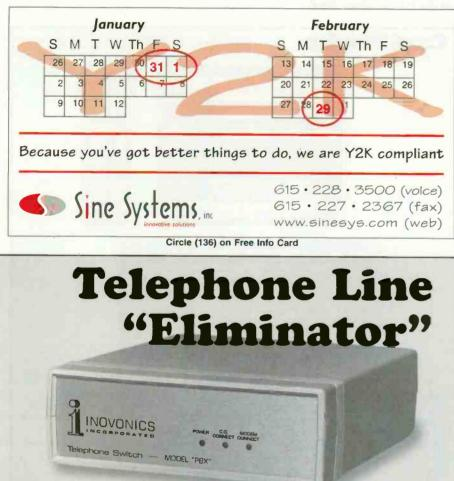
Circle (135) on Free Info Card

REMOTES

likelihood of compatibility with codecs from other manufacturers is almost always ensured. (The February 1998 issue of *BE Radio* will present a comprehensive rundown of thesedevices.)

Probably the most commonly used coding algorithm in radio remote backhaul today is ISO/MPEG-1 Audio Layer 3 (also called Layer 3). Layer 3 offers excellent results for mono voice at 128kb/s (using both of the B-channels in an ISDN BRI, via *inverse multiplexing*, also called IMUXing). Layer 3 can be used for voice on a single Bchannel (64kb/s), with good results. For

optimal results in high-quality stereo backhaul, inverse multiplexing of multiple ISDN-BRIs is recommended. Using two full BRIs (four B-



7 DIAL-UP DEVICES CAN SHARE ONE CENTRAL-OFFICE LINE

novonics' PBX is a cost-saving alternative to the multiple telephone lines otherwise needed for modems, alarms and other dial-up apparatus installed at remote equipment sites. The PBX allows as many as seven devices to share a single central-office line, for outgoing calls and with selective incoming access as well. The PBX finds immediate application with the expanding use of unattended remote equipment:

Broadcast Transmitters/Translators

www.inovon.com

PBX

\$420

- Cellular/2-Way Radio Facilities
- Microwave Relays
- Geophysical Monitors
- Pumping Stations
- Security Systems

Inovonics, Inc. 1305 Fair Ave., Santa Cruz, CA 95060 USA TEL: (408) 458-0552 • FAX: (408) 458-0554

Circle (137) on Free Info Card

A new coding algorithm called ISO/ MPEG-2 AAC will begin to appear on popular codecs in 1999. channels, 256kb/s), excellent results can be obtained for fullfidelity stereo using MPEG-1 Audio Layer 2 or Layer 3. Layer 3 can do well in the joint-stereo mode at

192kb/s (three B-channels), leaving the fourth B-channel as a spare or for other utility applications (e.g., communications and computer data). Where multiple BRIs are not available, Layer 3 can be used for stereo audio on two B-channels (128kb/s), also providing fine results.

Note that most current ISDN codecs include all the terminal hardware required for connecting directly to an ISDN line (unlike earlier units, which often required external adapters). Nevertheless, many units still require external hardware for inverse multiplexing over multiple BRIs, or they may not support such operation at all. Explore this issue carefully when shopping for a codec, if your requirements include frequent high-quality stereo backhaul via ISDN.

Progress continues in audio codec development, spurred by the need for high-quality audio at the very low bit rates involved in online audio. A new coding algorithm called ISO/ MPEG-2 AAC (Advanced Audio Coding) will begin to appear on popular codecs in 1999. This will allow hi-fi mono on a single B-channel (64kb/s) and hi-fi stereo on two B-channels (128 kb/s), thus eliminating the need for ordering, installing and IMUXing of multiple BRIs for most critical stereo applications.

One other area of development involves wireless digital backhaul via unlicensed spread-spectrum devices in the S-band. These units are designed as digital RPUs for relatively short-haul remote pickups with high audio quality.

In future issues, this series as well as other *BE Radio* columns will consider the changing environment of the radio remote in greater detail.

FOR MORE INFORMATION Circle (275) on Free Info Card



Business/ People

Business

Telos Systems demonstrated the world's first commercial MPEG-2 AAC (Advanced Audio Coding) codec at the Tonmeistertagung conference held in November in Germany. The encoder is the first to use AAC, the most advanced audio codec technology endorsed by MPEG. AAC is the joint development of the Fraunhofer Institute IIS, AT&T, Sony and Dolby Laboratories. In recent tests, AAC performed two times better than MPEG-2 Layer 2, and about 30% better than MPEG-2 Layer 3. This means fewer bits may be used in order to achieve a given audio fidelity or that fidelity may be improved at a given bit rate. The encoder is expected to ship in the first quarter of 1999.

Wheatstone has settled into its new facility at 600



Industrial Drive, New Bern NC 28562.

Harris has signed a master purchase

agreement (MPA) with **Chancellor Media Corporation** to supply radio broadcast equipment and related services to all Chancellor-owned radio stations on a non-exclusive basis.

Harris has also acquired **Intraplex Inc.** Intraplex has become part of Harris' Broadcast Systems Division, but will remain at the facility it recently moved to, located at 59 Porter Road, Littleton MA 01460-1410. Intraplex will now be able to leverage the systems expertise, market leadership, and worldwide distribution and support structures available through Harris. This acquisition expands Harris' ability to offer STL and program-transport solutions for the rapidly changing broadcast industry.

Orban has been joined by **Prophet Systems** in a effort to develop software that will allow finished production to go directly from production workstations, such as Orban's Audicy, to on-air delivery systems, such as Prophet System's Wizard For Windows. Orban engineers have proposed the new software as an extension to the existing Broadcast .WAV File (BWF) standard. The software would allow workstation users to imbed continuity information required by on-air delivery systems in broadcast .WAV files.

CD Radio Inc. has awarded **Globecomm Systems Inc.** a contract valued at approximately \$2.9 million by to provide a main origination earth-station facility in New York City. The facility is expected to be operational by December 1999. CD Radio Inc. has also announced that affiliates of **Apollo Management, L.P** will purchase \$135 million of newly issued preferred stock in the company. At CD Radio's option, Apollo will also purchase \$65 million of newly issued preferred stock prior to September 30, 1999. The transaction, which is subject to antitrust and CD Radio stockholder approval, is expected to close by the end of December.

XM Satellite Radio Inc. has made agreements with leading radio manufacturers Alpine Electronics Inc., Pioneer Electronic Corporation and the Sharp Corporation to manufacture and distribute XM-capable radios ands audio systems for the U.S. market. The equipment will enable consumers to receive XM's coastto-coast, multichannel satellite-delivered digital radio service. STMicroelectronics will design, build and market computer chips to process the digital signal for the XM radios.

Telect Inc. recently announced it is formally launching a new division, the Signal Management Group, to focus on marketing the company's comprehensive audio/video product line to the broadcast and entertainment industries (audio/video signal management, or AVSM) as well as the emerging home area network (HAN) market.

People

John DeSana has been promoted to group president, HELIAX products,



DeSana

president, HELIAX products, Andrew Corporation. Alan Haase, also at An-

► Alan Haase, also at Andrew, has been named vice president, terrestrial microwave products.



Haase

Harris has promoted **Cam Eicher** to manager of the Broadcast Center, the U.S. sales and telemarket-

ing hub for the Broadcast Systems Division's line of distributed audio and studio products.

Also in the Broadcast Systems Division of Harris Corporation, **Don Sprage** has been

Jackson

named AM radio product manager.

✓ Ned C. Jackson has been appointed president and chief executive officer of Telex.



Spragg

Online Survey

The digital transition

By Chriss Scherer, editor

or radio, the transition to digital started several years ago. For many stations, the first digital device was a CD player. Since then, computer-based audio storage and playback systems, DAWs, audio processors and now consoles have made the switch. It is possible to have a completely digital air chain — from mic (post A/D of course) to exciter input.

Some stations have made the switch to a completely digital air chain. Other stations have yet to start, except for a few small pieces.

Survey question

What percentage of equipment in your on-air signal path is fully digital (using digital inputs and outputs)?

or stations that are not completely digital, making the complete transition is likely part of the plan. In some cases, the transition has been controlled by budget considerations. Replacing perfectly good analog equipment is not logical. For others, a plan is in place and will be completed over time.

A large portion of the respondents (40%) indicated that their stations will make the transition to digital over the next five years. This percentage stands to reason, since almost as many respondents (36%) do not yet have any digital equipment in their air chains.

Survey question 🔻

If your signal path is not yet fully digital, what time period is planned to make it such?

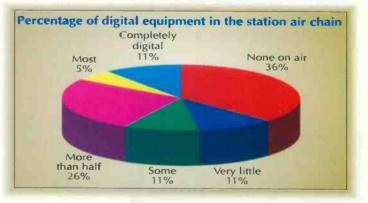


Next Survey: Technical staffing for tomorrow

Participate now: www.beradio.com The next survey results will appear in the March issue.

This month's survey looks at how much equipment in the respondents' broadcast chains is digital.

The survey asked respondents to give their answers in percentages. The categories in the pie chart were derived from these percentages. The categories are based on the percentage of the signal path that is digital: very little - 20%, some - 40%, more than half - 60%, most - 80%. Naturally, some rounding was necessary. If only one digital device is in use, respondents answered 0% (none on air).











Digital solid-state recorder Maycom

← Easycorder: Maycom's second-generation solid-state recorder with onboard editing, using both internal memory and removable PC cards; an internal memory facility that enables direct usability of the recorder (without PC cards) is standard; audio files are quickly copied to desktop or notebook, without loss of quality, using the parallel port or a PC card; frequently used functions are within easy reach, and all settings and actions are permanently visible on a large, illuminated LCD display; the unit derives versatility from digital and analog mic/ line inputs and outputs and linear or compressed digital audio

storage, which guarantees excellent exchangeability of audio files with other systems. +31 481 377740; fax +31 481 3777360; e-mail sales@maycom.nl; www.maycom.nl Circle (251) on Free Info Card


Satellite antenna filter Microwave Filter Company

Meeting The Broadcaster's

Present And Future Needs

▶ Model 12086: eliminates harmonic interference at the C-band receive antenna with a low loss of 0.5dB to the passband (3.7 to 4.2GHz); installs between the feedhorn and low-noise amplifier to suppress the 5.925 to 6.425GHz band with a minimum rejection of 50dB; has a VSWR of 1.08:1; grooved flanges are standard, and other connectors are available upon request.

800-448-1666; fax 315-463-1467; e-mail mfcsales@microwavefilter.com; www.microwavefilter.com Circle (256) on Free Info Card



Modulation Monitors

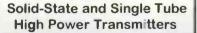


Digital STL / TSL Systems



Transportable Pre-Built Transmitter Sites





Fax (609) 629-1751 Emergency Service (609) 728-2020

Web Site: http://www.qei-broadcast.com

Toll-free Sales (800) 334-9154



Low Power Transmitters

QEI Corporation One Airport Drive, P.O. Box 805 Williamstown, NJ 08094 e-mail: qeisales@qei-broadcast.com

For More Information Call Us Toll-Free At (800) 334-9154

Circle (145) on Free Info Card

QEI

Wonder

The miraculous DPA 4060 Miniature Microphone tops the bill in wireless systems for theatre and television. Not only does the 4060 offer outstanding audio performance under difficult conditions, it is also extremely robust in operation. Unique connection adapters ensure compatibility with a wide variety of VHF and UHF systems. A range of sensitivities encompass the vast majority of applications where high quality audio, near invisibility and lightness is required. Developed from many years of professional audio experience, the 4060 is just one of the high quality products from the renowned 4000 series - available now from DPA Microphones.

Series 4000 Microphones from DPA

Hejrevang 11, 3450 Allerød, Denmark T: +45 48142828 F: +45 48142700 North American Distributors: TGI North America Inc. 300 Gage Ave, Unit I Kitchener, Ontario N2M 2C8, Canada T: 519 745 1158 F: 519 745 2364

www.dpamicrophones.com



New Products



Compact disc recorder TASCAM

CD-RW5000: reads/writes to all currently available media, including CD, CD-R, CD-RW, CD-R-DA and CD-RW-DA; key features include XLR balanced and RCA unbalanced analog I/O, an AES/EBU digital input, S/PDIF

coaxial and optical digital I/O, a sync-start function, auto or manual trackincrement capability, a sample-rate converter, an erase function and parallel control I/O capability; integrates into the most sophisticated production environments; provides XLR balanced analog inputs and outputs and, for managing signal levels, includes an output level trim control.

213-726-0303; fax 213-727-7635; e-mail tascamsales@tascam.com; www.tascam.com Circle (253) on Free Info Card

Low-priced connection boxes Independent Audio

Redbox: five models comprise the series — the RB-DA6, a 6-way stereo, 2x6way mono, or 1x12-way mono distribution amp; the RB-MA2, a dual-microphone amplifier; the RB-SM2, a dual stereo-to-mono converter; the RB-BL2, a balanced-to-unbalanced bidirectional converter; and the RB-SL2, a twin mono or stereo limiter; all are housed in red anodized aluminum boxes that can be screw-mounted to any surface such as the undersides of desks and studio furniture, or rackmounted for conventional wiring; units can be either 115V 60Hz or 230V 50Hz and have front-panel LED power indicators.

207-773-2424; fax 207-773-2422; e-mail la@gwi.net; www.independentaudio.com Circle (261) on Free Info Card

High-performance tubes Svetlana

► 3CX2500A3 and 3CX2500F3: these tubes are ceramic/metal power triodes; a modern mesh filament replaces the old-fashioned hairpin construction; the mesh filament design ensures better mechanical rigidity and long-lasting concentricity of the filament, providing lin-

earity, less noise, reduced warmup variation and longer life; the



3CX2500F3 has flying leads for the filament and grid connections. 256-882-1344; fax 256-880-8077; e-mail sales@svetlana.com; www.svetlana.com Circle (262) on Free Info Card

Digital on-air/production console Pacific Research & Engineering Corp.

AirWave: a digital companion to the AirWave analog radio console introduced last year; priced for all radio markets; available in two mainframe sizes (12- or 20-input modules) and configurable to fit virtually every application; comes with a host of standard features, including three stereo program buses, onboard sample rate and A/D-D/A converters, a dedicated split-track telco record feed and control-room and studio monitoring; offers optional digital or analog remote line selectors for extra input capacity, up to two telephone I/O modules with mix-minus generation, B-side input logic and additional microphone preamplifier modules with built-in phantom power; the unit's digital input modules can be easily reconfigured from analog to digital, or from digital to analog, by swapping a unique input-configurator card on the module.

760-438-3911; fax 760-438-9277; e-mail sales@pre.com; www.pre.com Circle (264) on Free Info Card

New Products



Dual MD recorder/ player Denon Professional

DN-M2300R: a dual mini-disc player and recorder; suited for custom-editing songs and creating dance compilations; features two inde-

pendent MD drive units — one record/playback and one playback-only; besides its full-feature editing and dubbing capabilities, the machine permits multiple levels of undo and redo for correcting mistakes or A/B-ing different mix ideas; when dubbing MDs, the DN-M2300R can internally dub the disc name as well as track names and cue points, eliminating the need to rename tracks.

973-575-7810; fax 973-808-1608; www.denon.com Circle (254) on Free Info Card

Tapeless audio directory SYPHA

► Tapeless Audio Directory: now in its seventh edition, the audio directory is an independent and international buyers guide dedicated to professional audio random-access recording, editing and replay systems; it aims to help potential purchasers establish what is on the market, so they can begin the process of selecting the most suitable products for their particular needs; with more than 500 entries, the edition includes virtually every existing professional audio product aimed at random-access applications; it also shows those products that are no

longer in production; where possible, detail on the hardware required for a system is provided as well as information on standard and optional features. +44 1817 611042; fax +44 181 244 8758; e-mail sypha@compuserve.com Circle (260) or Free info Card




Connector products Neutrik

COMBO: a coaxial combination of an XLR and a ¹/₄" jack, fully furnished with all applicable normalling contacts; features include a new V-shaped contact design, gold plating and a less protruding design.

BNCs: a completely redesigned concept of the BNC cable connector; includes three versions (a non-locking "budget," a bayonet with easy accessible locking, and a pushpull) that feature in common a new comfortable cable-clamp principle; an absolute constant wave propagation resistance (75 or 50Ω) is guaranteed throughout the connector into the mating chassis connectors up into the lower GHz area; fully compatible with all existing BNCs.

732-901-9488; fax 732-901-9608; e-mail neutrik@neutrik.lol.li; www.neutrikusa.com Circle (250) on Free Info Card





The finest in Modular Studio Furniture



endless combinations ... precision quality ... attractive design ...



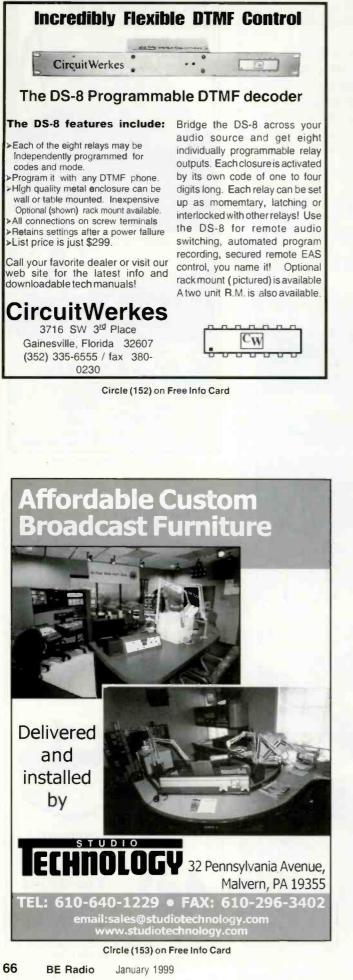
starting at... \$1098!



1545 N. Washington Ave, Loveland CO 80538 Phone: 970-663-4123 Fax: 970-663-6338 Email: afs@mail.omn.com Website: www.omn.com/afs

Circle (148) on Free Info Card

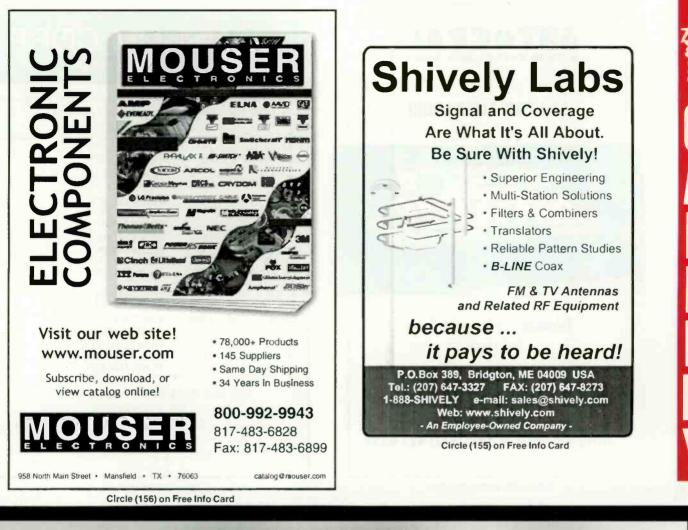






WebSite: www.btsg.com Ph: 281-812-2384

Circle (151) on Free Info Card






Designed for "Precision Timing", ESE Master Clocks & Accessories have been meeting industry needs for more than 25 years. Whether using GPS, WWV, Modem, internal crystal or line frequency accuracy, all ESE Master Clocks can drive digital or analog slave clocks, as well as interface with video or computer based systems.



PRACTICAL SOLUTIONS SINCE 1971 42 SIERRA ST., EL SEGUNDO, CA 90245 USA • 310-322-2136 • FAX 310-322-8127



TRANSCOM CORP. Serving the Broadcast Industry Since 1978

Fine Used AM & FM Transmitters and Also New Equipment. For the best deals on Celwave products,


Andrew cable and Shively antennas.				
100 W 100 W	FM FM	1985 1985	Harris FM 100K Harris FM 100K	
2.5 KW 2.5 KW	FM FM		Harris FM 2.5H3 Continental 814R1	
5 KW 5 KW 6 KW	FM FM FM	1988 1983 1994	Harris FM 5K1 Harris FM 5K Henry 6000D	
10 KW 20 KW 25 KW 25 KW	FM FM FM FM	1962 1970 1981 1981	RCA BTF 10D Harris FM20H3 Harris FM 25K Harris FM 25K	
1 KW 1 KW	AM AM	1979 1978	Harris MW1A Collins 820D1	
5 KW 5 KW	AM AM	1980 1978	CSI T-5-A Collins 828E1	
50 KW 50 KW 50 KW	AM AM AM	1978 1982 1981	Continental 317C-1 Harris MW-50B Harris MW-50B	

P.O. Box 26744, Elkins Park, PA 19027 800-441-8454 • 215-938-7304 • FAX No. 215-938-7361 VISIT OUR INTERNET SITE-WWW.TRCORP.COM SEND YOUR E-MAIL REQUESTS TO: TRANSCOM@TRCORP.COM

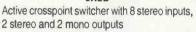
Circle (159) on Free Info Card

Switcher tools

Designed by broadcast engineers for broadcasters, our audio and digital audio switchers offer excellent sonic quality, removable I/O connections, contact closures and serial remote control capabilities and flexible mounting accessories.



8X2D





6X1G Passive switching/routing with 6 stereo inputs and one stereo output, or vice-versa.



3X2B Active crosspoint switcher with 3 stereo inputs and 2 stereo outputs.

> Check out our web site for product information, list pricing and a list of distributors!

> > Voice: 360 . 428 .

Fax: 360, 428



SS 3.1 Passive switching/routing with 3 stereo inputs and one stereo output or vice-versa.



Passive switching/routing with 2 composite audio, video, or AES/EBU inputs to 2 composite audio, video, or AES/EBU outputs, or vice-versa.



SS 2.1/TERM Passive switching/routing with two stereo inputs to one stereo output or vice-versa.

BROADCAST

Internet: www.broadcasttools.com E-mail: bti@broadcasttools.com

Circle (160) on Free Info Card

GET IN ON THE GROUND FLOOR!

Advertise in BE Radio's section called "The Gallery" and expose your products and services to more than 12,500 product buyers every issue. It's easy . . . it's cost effective . . . and it's only a phone call away! Contact your sales manager for all the details today!



GALLERY

Circle (150) on Free Info Card



JOHN H. BATTISON P.E. CONSULTING BROADCAST ENGINEER. FCC APPLICATIONS AM, FM, TV, LPTV Antenna Design, Proofs, Fleldwork 2684 State Route 60 RD *1 Loudonville, OH 44842 419-994-3849 FAX 419-994-5419

D.L. MARKLEY & Associates, Inc. CONSULTING ENGINEERS 2104 West Moss Ave. Peorla, Illinois 61604 (309)673-7511 FAX (309) 673-8128 Member AFCCE

Your Best Source for Rules FCC Rules! covered: Pike & Fischer, Inc. 17.25

Available in loose-leaf print. disk, and CD-ROM. Call 800-255-8131.

RUSS BERGER DESIGN	BERGER RECORDING & BROADCAST FACILITY	
GROUP	ARCHITECTURAL ACOUSTICS, NOISE & VIBRATION CONTROL, & TECHNICAL SYSTEMS DESIGN	75001 972/661-5222 FAX 972/934-3935



Radio • TV • HDTV • Digital Satellite LAN • WAN • ISDN •Frame Relay•T1•T3•Microwave

Kevin McNamara

1, 11,

27

Phone: 301.865.1011 Toll Free: 888.393,4374 Fax: 301.865.4422 Fax: 301.865.4422 E-mail: excgests@unidial

Promote your company and products! Advertise in BE Radio's Classifieds! **Call Brian Huber at** 1-800-896-9939

HELP WANTED

Director of Engineering

Jefferson-Pilot Communications Company's Radio Group is looking for a Director of Engineering. Successful candidate should have 5 plus years of radio broadcast engineering experience and be capable of taking responsibility for the technical operation of a major market multi-station facility; be well versed in the operation, maintenance and installation of high power AM/FM transmitting equipment and modern studio equipment, including digital delivery systems and must know microwave and satellite systems. Computer literacy is required with LAN network knowledge a plus. Must have FCC general class license, SBE certification, or documentable comparable educational credentials. Requires a hands-on selfstarter with good communication skills who will answer to the VP and GM. Must be able to set priorities and supervise the work of subordinates. This position has great growth potential with a stable and prestigious family friendly broadcasting company. Excellent salary and benefits. Jefferson-Pilot Communications is an equal opportunity employer. Minorities and Women are encouraged. Send resume in confidence to:

Cathy Lockhart Cloud Jefferson-Pilot Communications One Julian Price Place Charlotte NC 28208.

Or Call: 704-374-3606 Or Fax to: 704-374-3626 Or E-mail to: ccloud@jpc.com

FOR SALE

Tower Space Available Oklahoma City market 780 foot extra-heavy duty structure (405) 974-2415 Fax: (405) 974-3844 E-mail: kcscfm@aol.com

Will you take part in industry change or watch from the sidelines?

Do you know your stuff?

Prophet Systems, the leader in digital audio broadcast systems, might be the place for you. We have opportunities for tech support. programmers, engineers and sales. Great salary and benefits.

Check out listings on our web site: www.prophetsys.com or call us at (308)284-3007.



Classified advertisng questions?

Call Brian Huber at 1-800-896-9939.

e-mail: brian huber@intertec.com

Tired of being on call 24 hours a day?

Project Managers Systems Designers Installation Supervisors Installation Technicians

RDA Systems, Inc., the leader in radio broadcast systems integration, is accepting resumes from seasoned radio technical professionals who will be given consideration to join our team in building advanced radio station systems coast-to-coast. Please send cover letter and resumes to:



Human Resources RDA Systems, Inc. P.O. Box 7152 Systems Chesterfield, MO 63006 Fax: 314-391-9655 Idearborn@rdasystems.com www.rdasystems.com

Post a job opening and promote your company! Advertise in the Help Wanted section of BE Radio.

Call Brian Huber at 1-800-896-9939 to reserve your advertising space today!



Advertiser Index

	Rizder Service Adventiser Number Hotine	
Advanced Furniture Systems 65	148 970-663-4123	L
Antex Electronics	139 310-532-3092	N
Audio Broadcast Group	128 800-999-9281	N
Autogram Corporation	158 800-327-6901	N
Broadcast Software Intl 22	110 888-BSI-USA1	N
Broadcast Technical Serv 66	151 281-812-2384	Þ
Broadcast Technology	133 719-336-3902	Þ
Broadcast Tools	160 360-428-6099	P
Cartworks	135 601-853-9976	¢
Circuitwerkes	152 352-335-6555	P
Coaxial Dynamics, Inc	142 800-COAXIAL	F
Comrex Corp	116 800-237-1776	P
Comrex Corp	122 800-237-1776	ς
Continental Electronics 43	140 800-733-5011	F
Crown Broadcast	131 800-294-8050	F
Custom Business Sys. Inc 73	102 800-547-3930	s
Cutting Edge	105 216-241-7225	S
D H Satellite	147 608-326-8406	S
Digigram	115 703-875-9100	s
Digital Audio Labs	118 612-559-9098	S
DPA Mics/TG1 N.A. 64	146 519-745-1158	S
Enco Systems Inc	104 800- 362-6797	S
ESE	157 310-322-2136	S
Gorman Redlich Mfg. Co 69	150 740-593-3150	S
Harris Corp	108 800-622-0022	1
Harris Corp	127 800-622-0022	ι
Henry Engineering 46	143 626-355-3656	1
tnovonics	137 800-733-0552	1
Intertec Publishing		Y
Intraplex, Inc	125 978-692-9000	V
J K Audio 32	126 800-JKA-UDIO	1 12
Kintronic Labs Inc	109 423-878-3141	

	Page Number	Reader Service Number	Adventiser Holline
Logitek	11	119	800-231-5870
Mackle Designs	23	111	800-258-6883
Mediatouch	41	138	204-786-3994
Mouser Electronics	67	156	817-483-6814
Murphy Studio Furniture	14	121	800-307-1060
NAB Broadcasters	45		202-429-5350
Neumanh	9	117	860-434-5220
NSN Network Services	40	130	800-345-VSAT
OMB America		129	305-477-0974
Pacific Research	17	107	760-438-3911
Prophet Systems Inc.	27	123	800-658-4403
PTEK	47	144	408-448-3342
QEI Corporation	. 62-63	145	800-334-9154
Radlo Soft	30	124	888-RADIO95
Radio Systems	57	134	609-467-8000
Scott Studios	35	113	800-726-8877
Shively Labs	67	155	. 207-647-3327
Shure Brothers	15	106 8	300-255-HURE
Silicon Valley Pwr Amplifier	36	114	. 408-986-9700
Sine Systems	60	136	. 615-228-35 00
Sonifex	33	112	207-773-2424
Studio Technology	66	153	. 800-676-0216
Superior Broadcast Prod	44	141	. 972-473-2577
S.W.R. Inc.	50	132	. 800-279-3326
Transcom Corp.	68	159	. 800-441-8454
Universal Electronics Inc	66	154	614-866-4605
V-Soft Communications	2	101	800-743-3684
Wheatstone Corporation		103	252-638-7000
Whirlwind	69	149	. 888-733-4396
Windows to the Web	51		
360 Systems	13	120	. 818-991-0360

Sales Offices

NATIONAL & INTERNATIONAL

Steven Bell 9800 Metcalf Avenue Overland Park, KS 66212-2215 Telephone: (913) 967-1848 FAX: (913) 967-1900 E-mail: steven_bell@Intertec.com

CLASSIFIED ADVERTISING

Brian Huber Telephone: (800) 896-9939 (913) 967-1732 FAX: (913) 967-1735 E-mail: brian_huber@intertec.com

WESTERN U.S.

Sue Horwitz 809 South Orange Drive Los Angeles, CA 90036 Telephone: (213) 933-9485 FAX: (213) 965-1059 E-mail: 76345.2624@compuserve.com

LIST RENTAL SERVICES

Lori Christie Telephone: (913) 967-1875 FAX: (913) 967-1897



EDITORIAL

Chriss Scherer, CSRE, Editor Skip Pizzi, Executive Editor John H. Batison, P.E. Technical Editor, RF Dana Guthrie, Associate Editor Tom Cook, Senior Managing Editor Deborah Dickson, Directories Manager

ART

Michael J. Knust, Art Director

BUSINESS

Dennis Tilola, Group Publisber Kathy Lewis. Advertising Coordinator Sandra Ferguson, Classified Advertising Coordinator Barbara Kummer, Circulation Director Leann Sandifar, Circulation Manager Customer Service: 913-967-1711 or 800-441-0294

TECHNICAL CONSULTANTS

Harry C. Murtin, Legal Kevin McNamara, CNE, Computer Technology Reven Micramuta, Cick, Computer Technology Russ Berger, Broadcast Acoustics Donald L. Markley, P.E., Transmission Facilities Jerry Whitaker, OPBE, Contributing Editor Yasmin Hashmi, International Correspondent Stella Plumbridge, European Correspondent

MEMBER ORGANIZATIONS

Sustaining Members of: • Acoustical Society of America Audio Engineering Society
 Society of Broadcast Engineers
Member, American Business Pres
Member, BPA International s Press



PRIMEBIA INTERTEC

Raymond E. Maloney, President & CEO Cameron Bishop, President, Communications & Entertainment Dicision Stephanie Hanaway, Div. Dir. of Marketing Doug Coonrod, Corporate Creative Director

PRIMEDIA Information Group Curtis Thompson, President/CEO

PRIMEDIA Inc.

William F. Reilly, Chairman and CEO Charles McCurdy, President Beverly C. Chell, Vice Chairman

Beverly C. Chell, Vice Chairman BE, RADIO (ISSN 1081-3357) is published monthly (except blmonthly in May/june and November/Decem-ber) and mailed free to qualified recipients by PRIMEDIA Intertec, 9800 Metcalf, Overland Park, KS 66212-2215. Non-qualified persons may subscribe at the following rates: USA and Canada, one year, \$30.00 gair other countries, one year, \$35.00 (surface mall), \$70.00 (air mail). Single copy price, \$10.00. Periodicals postage paid at Shawnee Mission, KS, and additional mailing offices. Canada Post International Publications Mall (Canadian Distribution). Sales Agreement No. 0956244. POSTMASTER: send address changes to BE Radio, P.O. Box 12937, Overland Park, KS 66282-2937. BE Radio is edited for corporate management, technical minagement/engineering and operations and station minagement at radio stations and recording studios. Qualified persons also include consultants, contract engineers. BUGTICENEY BICHTE

PHOTOCOPY RIGHTS

PHOTOCOPY RIGHTS Authorization to photocopy items for internal of per-sonal use, or the internal or personal use of specific dients, is granted by PRIMEDIA Intertee provided that the base fee of U.S. \$2.25 per copy, plus U.S. \$00.00 per page is paid to Copytight Clearance Center, 222 Rose-wood Drive, Danvers, MA 01923. The fee code for users of the Transactional Reporting Service is ISSN 1081-357/199652.25+00.00. For those organizations that have been granted a photo-copy license by CCC, a separate system of payment has been arranged. Prior to photocopying Items for educa-tional classroom use, contact CCC at 508-750-8400. Organizations or individuals with large quantity photo-copy or reprint requirements should contact Jenny Ekele, 912-967-1966. Microfilm copies of *BE Radio* are rysailable by calling/writing UM1, 300 North Zeeb Rd, P.O. Box 1346, Ann Arbor, MI 48106-1346. Phone: 313-7614700 or 800-521-0600.

CORRESPONDENCE

Editorial and Advertising: 9800 Metcalf, Overland Park, KS 66212-2215, Phone: 913-341-1300; Edit. Fax: 913-967-1905, Advt. Fax: 913-967-1904. © 1998 by PRIMEDIA Intertec. All rights reserved.





Future games By Skip Pizzi, executive editor

s the millennium begins to wind down, perhaps the most fundamental question broadcasters face is how future audiences use their services. Will the passive, real-time channels of today still rule, or will interactive services such as on-demand streaming and downloads dominate? The answer depends on the hard-

ware consumers will have access to and how they will prefer to use that hardware.

From today's perspective, it seems that the possibilities for tomorrow's audio receivers fall into two categories: the radio appliance and the computer-based platform. But, over



time, each of these devices will differ from

its current configuration. Radio receivers will likely incorporate the expanded capability of displaying auxiliary data via graphical screens. Some will include new band(s) for DBS radio reception. Meanwhile, computer-based systems will evolve into dedicated, portable browser devices with wired and/or wireless online ac-

cess. In other words, the two classes of device will begin to appear more like each other.

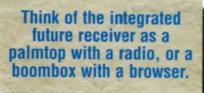
It's a logical extension to assume that these devices will also integrate each other's features. This means that tomorrow's radio receiver will be a combination broadcast tuner and web media-browser/player, offering access to local broadcast channels, new DBS services, new broadcast data services and wired/wireless online interactive media. Think of this future integrated receiver as a palmtop with a radio, or a boombox with a browser.

When this integration happens, the distinction between platform and appliance, or computer and radio, will be erased. Listeners won't really care about the melding of these technologies; they will use the new devices to effortlessly change between media types at will, just as they move between AM and FM bands on the same radio today. (Remember, AM and FM signals were originally received on separate, and very different, devices.)

A universal process

Other technologies are already undergoing this kind of evolution or convergence. "Smart" home appliances are emerging at a rapid pace, with devices like dishwashers incorporating several multiprocessors. Most of today's automobiles also incorporate microprocessor-based technology. The next generation of televisions and set-top boxes will include more computer-processing power than many of today's desktop PCs.

While the user interface generally defines how we



identify a device, the reality is that computers are simply taking on other forms and dedicated applications — instead of the general-purpose model used for desktop computers today. (Certainly, desk-

top systems will continue to exist, but these too will migrate toward their specific applications — as workstations used primarily for the administrative and creative processes the worker at the desk requires.)

Everyone wins in this scenario: The reliability of the appliance model will be merged with the flexibility and cost-effectiveness of the computer model. Complex appliances will be produced more cheaply and computer platforms will become more robust. In the end, the line between these product types will largely disappear. Again, like AM and FM, old media (broadcast) and new media (online) will be housed in a single box. The distinctions that we see as so profound today will practically evaporate in this integrated environment.

How will broadcasters fare?

In their role as content providers for these new media receivers, broadcasters will have a major transition of their own to manage. The first change will involve the transmission of greater amounts of auxiliary data, some of which will be associated with audio programming.

The other area broadcasters will enter is the world of ondemand programming. While on-air channels will continue to be locked to a real-time clock, the broadcaster of the new millennium will also offer a menu of programs that listeners can sample or assemble whenever and however they desire.

Just as future receivers will blur the boundary between appliances and platforms, future broadcasters will provide a package of real-time and on-demand programming-plus-data as a diverse yet coherently branded multimedia offering. Tomorrow's audiences will expect nothing less.

How much audio does your digital system throw away?

It's time we stopped fooling ourselves. Compression is not just a smaller and more efficient kind of audio. It's less audio.

Every time you air a compressed signal, regarcless of the algorithm you use you discard a large portion of the audio. Literally throw it away. Forever. Sooner or later, that means a serious loss of audio quality.

If you're tired of throwing away audio with your digital system, listen to Digital Universe.

Digital Universe gives you 25 simultaneous stareo signals from a single PC. Uncompressed.

That's more than four times the Lncompressed channels of any other system. With every bit of the signal intact.

You'll appreciate Digital Universe's robust, client-server architecture that carries æven ycur heaviest multi-studio load without slowdowns. Your operators will like the clean, uncluttered screens and having just one PC in each studio. And the boss will sign off on the star dard Windows™ NT hardware and open systems approach.

Sound too good to be true? Call CBSI today and get the whole story.

With Digital Universe from CBSI, you don't have to sacrifice quality *or* capacity.




P.O. Box 67 • Reedsport, Oregon 97467 Telephone 541 271-3681 • FAX 541 271-5721 E-mail: info@cbsi.org • www.cbsi.org

800 547-3930

Circle (102) on Free Info Card



DIGITAL is HERE



Resistance is FUTILE

It's just a matter of time—you're going digital anyway. Digital is cost effective, low maintenance and high performance. So why not go with a console that has it all worked out for you? The Wheatstone D-500 is the first digital console to bring you top-notch features and performance in a form totally familiar to your station. It's all set to plug in and go on-air handling both your digital *and* analog needs. *Make the DIGITAL move!*

tel 252-638-7000 / fax 252-637-1285 / sales@wheatstone.com

Wheatstone Corporation

Circle (103) on Free Info Card