DIGITAL SALVATION or SMOKE & MIRRORS?

THE EQUIPMENT AUTHORITY

APRIL 1996

### TESTED

YAMAHA A/V RECEIVER & AC-3 DECODE

SURROUND SOPHISTICATION FROM CITATION

### ALSO TESTED

HAFLER AMP, THETA CD/LD TRANSPORT & D/A CONVERTER AND MORE



US \$3.50 UK £1.95 CAN \$3.95

#### Inside Definitive's Revolutionary BP2000



"Definitive's new BP2000 absolutely kills most more-expensive speakers!"

# Definitive's New BP2000 Brings You the Ultimate Listening Experience!

"The first speaker I have been able to audition in my own familiar surroundings that has given me that special thrill that usually costs ten or more times its price to obtain."

-Julian Hirsch, Stereo Review

"Frankly, if circumstances allowed, I would choose these speakers for myself." -Julian Hirsch, Stereo Review

#### Speaker of the Decade

Now, with the BP2000, Definitive literally reinvents the loudspeaker. We have combined a six-driver dual D'Appolito bipolar array with a built-in (side-firing) 300-watt powered 15" subwoofer. (Yes, a complete powered subwoofer built into each speaker!) The result is extraordinary sonic performance beyond anything you've ever heard.

Both music and movies are reproduced with unequalled purity, transparency and lifelike realism. And the astounding high resolution imaging and awesome bass impact totally envelop you in sonic ecstacy. They are an amazing achievement!



Definitive's complete AC3 ready BP2000 Home Theater System is the perfect choice for ultimate music and movie performance.

CIRCLE NO. 10 ON READER SERVICE CARD

#### The Ultimate Home Theater

In addition to being an audiophile's dream, the BP2000s are also the main speakers in Definitive's AC-3 ready Ultimate Home Theater System. This astonishing system is absolutely the finest sounding available. It recreates a "you are there" spatial reality that actually puts you into the soundspace of the original cinematic action.

The complete system combines the BP2000s (\$1499 ea.) with a C/L/R 2000 center (\$650 ea.) and BPX bipolar surrounds (from \$399 ea.). Of course, dual 15" powered subwoofers are already built into the sleek BP2000 towers. Truly the ultimate listening experience! Visit your Definitive dealer today.

11105 Valley Hts. Dr. • Baltimore, MD 21117 • (410) 363-7148 Visit us at http://www.soundsite.com/definitive.

See our dealer list on page 42

APRIL 1996

# VOL. 80, NO. 4

Golden Sound Cones, page 96





Yamaha	١
AC-3 Decoder,	
Citation	
A/V Preamp/Processor,	
and Yamaha	
A/V Receiver	
	o,
60	ı
	ı
	I
	ı
The same of the sa	ı
	ı
	ı
	-

#### FEATURE

DIGITAL DELIVERANCE: NOISE SHAPING, HDCD, AND OTHER ALTERNATIVES D. W. Fostle . . . . . 26

#### EQUIPMENT PROFILES

HARMAN KARDON CITATION 7.0 HAFLER TRANS-NOVA 9505 AMPLIFIER Bascom H. King. . . . . 44 YAMAHA RX-V2090 A/V RECEIVER 

#### AURICLES

THETA DIGITAL DATA III CD TRANSPORT AND DS PRO GENERATION V-a D/A CONVERTER A. H. Cordesman ...... 70 NuREALITY VIVID 3D THEATER SRS PROCESSOR J. Sunier..... 74

#### DEPARTMENTS

FAST FORE-WORD Michael Riggs 4
LETTERS/ERRATUM6
WHAT'S NEW
AUDIOCLINIC Joseph Giovanelli 12
MONDO AUDIO Ken Kessler16
SPECTRUM Ivan Berger 20

#### RECORDINGS

CLASSICAL						7				٠		<b>78</b>
ROCK/POP												82
JAZZ & BLUES												

Cover Photographer: Bill Kouirinis Studio Cover Equipment: Yamaha DDP-1 AC-3 decoder, Harman Kardon Citation 7.0 A/V preamp/processor, and Yamaha RX-V2090 A/V receiver

Audio Publishing, Editorial, and Advertising Offices, 1633 Broadway, New York, N.Y. 10019

Subscription Inquiries: Phone, 303/604-1464; fax, 303/604-7455



#### PLAYBACK

AUDIO ADVISOR ELFIX AC POLARITY TESTER. AUDIO BY VAN ALSTINE ΩMEGA III 440hc AMP AND FET VALVE EC PREAMP, AND GOLDEN SOUND DH CONES ...........96






# Adcom's GFP-565 Preamp: Pure and Simple.



#### In Search of Sonic Perfection, Adcom Took the Path of Least Resistance

The fewer circuits a musical signal encounters on its way to your loudspeaker system, the greater its muscial purity will be. Now, through obsessive attention to detail and design ingenuity, Adcom has created the GFP-565 the world's first affordable preamplifier with direct, linear gain path circuitry. By combining the GFP-565 with any of Adcom's power amplifiers, you can experience the exceptionally lifelike sound which has astonished even the most demanding critics.

# From Input to Output, the Signal Path is as Direct, Pure and Simple as Possible



By gold plating all input and output jacks, and then directly mounting all jacks, switches, potentiometers and other laboratory grade components on a double copper-plated, glass epoxy printed circuit board, signal losses and noise are dramatically reduced.

#### Three Sets of Outputs for the Perfect **Balance of Performance and Flexibility**

You can use one or more sets of outputs: 1) BYPASS direct-coupled before tone controls, filters, etc. for the most direct path to your power amplifier while retaining control of volume and balance. 2) LAB - direct-coupled with no output-coupling capacitors yet with tone, filter and loudness controls. 3) NORMAL - same as LAB but with highest quality output capacitors for use with amplifiers needing the extra protection of ultra-low-frequency roll-off.

Bi-amped and tri-amped systems are easily accommodated by this flexible arrangement.

#### **Pure Convenience**

The minimalist aesthetics of the GFP-565 are deceptive in their simplicity. Without being overly complicated to use, this preamplifier is able to integrate and control all of the components in the most sophisticated of music systems. There are five high-level inputs as well as a phono input. A separate front-panel switch allows the use of an external processor, only when needed, leaving both tape circuits free. And, of course, you may listen to one input while recording from another.

#### More Sound, Less Money

Adcom stereo components have a reputation for sounding superior to others costing two and three times more. Keeping faith with this tradition, Adcom took the path of least resistance. Why not do the same? Ask your authorized Adcom dealer for a demonstration of this remarkable stereo preamplifier. Please write or call for a fully detailed brochure. You'll discover the best value in high performance

preamplifiers. Pure and simple.

#### FORE-WORD FAST

very once in a while the audio business serves up a real headscratcher—something that manages to provoke a lot of interest or controversy without, on careful examination, actually amounting to much. The most prominent recent examples I can think of are the alleged consumer version of the DTS multichannel audio coding system (I say "alleged" because it gets talked up relentlessly in some quarters without ever materializing in products people can buy and use) and HDCD. Both have seemed from the beginning to be solutions in search of problems.

HDCD, which gets close scrutiny this issue in "Digital Deliverance" (page 26), does have a leg up relative to DTS because it is a real product. There are a handful of HDCD recordings on the market, and a growing number of outboard D/A converters and highend CD players either incorporate the HDCD decoder or make it available as an option. But what does HDCD doand why? Considering how much attention the process has received, it's been astonishingly hard to get answers to those questions. HDCD's developer, Pacific Microsonics, will tell you that it eliminates distortions present in conventional digital audio, that there's a compander in the system, and that decoder operations are regulated by control codes buried in the dither noise. Beyond that, it gets pretty murky. It's not even clear what the distortions that supposedly are eliminated might be. Promotion of HDCD rides on the back of the idea that there is something basically wrong with digital audio as we know it, which some audiophiles and writers now seem to take as an article of faith. (This attitude also fueled some of the early, effusive press on Super Bit

Mapping, which was often treated like some sort of magical sonic elixir rather than, accurately but mundanely, a potentially useful technical development in requantization of digital recordings possessing exceptional dynamic range.)

The HDCD recordings I've heard have sounded good when decoded but no better than other good recordings made without the process. They sound different when undecoded, which makes sense given that HDCD is supposed to be (ideally) an encode/decode process. That difference is pretty much by definition a distortion, however. And therein lies HDCD's most troubling aspect. It's a bit like somebody throwing a rock through your front window and then offering to repair the damage for a fee. The system is compatible with conventional CD equipment only in the sense that you can still get passable sound from HDCD releases on non-HDCD players. But if you don't have an HDCD decoder, no HDCD recording will ever have a chance of sounding the way it's really supposed to on your system. In the absence of a clear, compelling benefit, is that something we really want?

I don't doubt the sincerity of the folks at Pacific Microsonics or their belief in the system they've created. But I think that HDCD, as it stands now, demands too much for too little return.



EDITOR-IN-CHIEF Michael Riggs

ART DIRECTOR Cathy Cacchione
ASSOCIATE ART DIRECTOR Linda Zerella

TECHNICAL EDITOR Ivan Berger MANAGING EDITOR Kay Blumenthal

ASSOCIATE MANAGING EDITORS Douglas Hyde, Scott Van Camp

DIRECTORY EDITOR Tom Cannon, Jr.
ASSISTANT EDITOR/MUSIC Michael Bieber ASSISTANT EDITOR/DIRECTORY Gerald F. McCarthy

SENIOR CONTRIBUTING EDITORS D. B. Keele, Jr., David Lander, Edward M. Long

CONTRIBUTING EDITORS/ARTISTS Edward Tatnall Canby, David L. Clark, Anthony H. Cordesman, Ted Costa, John Diliberto, Frank Driggs, John Eargle, Edward J. Foster, John Gatski, Joseph Giovanelli, Dawn Joniec, Ken Kessler, Bascom H. King, Robert Long, Paul Moor, Jon W. Poses, Jon R. Sank, John Sunier, Michael Tearson, Jon & Sally Tiven, Michael Wright

> V.P./GROUP PUBLISHER Tony Catalano 212/767-6061

V.P./ASSOCIATE PUBLISHER

GENERAL MANAGER Greg Roperti BUSINESS MANAGER Christine Z. Maillet PRODUCTION DIRECTOR Patti Burns PRODUCTION MANAGER Dana L. Rubin
PROMOTION COORDINATOR Dominique A. Leupi RESEARCH MANAGER Dru Ann Love OFFICE MANAGER Aline J. Pulley
OPERATIONS MANAGER Sylvia Correa AD COORDINATOR Linda Neuweiler

ADVERTISING REGIONAL V.P./AD DIRECTOR, EAST COAST Charles L. P. Watson
REGIONAL ACCOUNT MANAGER 212/767-6038 Christine B. Forhez 212/767-6025 ACCOUNT EXECUTIVE Penry Price 212/767-6077 MIDWEST ADVERTISING MANAGER Jerry Stoeckigt
REGIONAL V.P./AD DIRECTOR, WEST COAST 312/923-4804

Bob Meth 213/954-4831 WESTERN MANAGER Paula Mayeri 213/954-4830 NATIONAL RECORD LABEL SALES

MAG Inc. Mitch Herskowitz Steve Gross CLASSIFIED ADVERTISING

212/490-1715 212/490-1895 800/445-6066



CHAIRMAN Daniel Filipacchi PRESIDENT, CEO, AND COO David J. Pecker EXEC. V.P. AND EDITORIAL DIRECTOR

Jean-Louis Ginibre
PRES.. HACHETTE FILIPACCHI NEW MEDIA
Paul DeBenedictis
SR. V.P./GLOBAL ADV. Paul DuCharme
SR. V.P./DIR., CORP. SALES Nicholas Matarazzo
SR. V.P./CFO & TREASURER John T. O'Connor
V.P., GENERAL COUNSEL Catherine Flickinger
V.P., MFG. & DISTRIBUTION Anthony R. Romano
V.P., CIRCULATION David W. Leckey
V.P., RESEARCH & MKTG. SERVICES Susan Smollens
V.P., COMMUNICATIONS & SPECIAL PROJECTS
V.P., COMMUNICATIONS & SPECIAL PROJECTS

V.P., COMMUNICATIONS & SPECIAL PROJECTS Keith Estabrook
V.P., MAGAZINE DEVELOPMENT Marcia Sachar

V.P., DIR., CREATIVE SERVICES, CORP. SALES Lynn Chaiken
CREATIVE PRODUCTION DIR., GLOBAL MKTG.

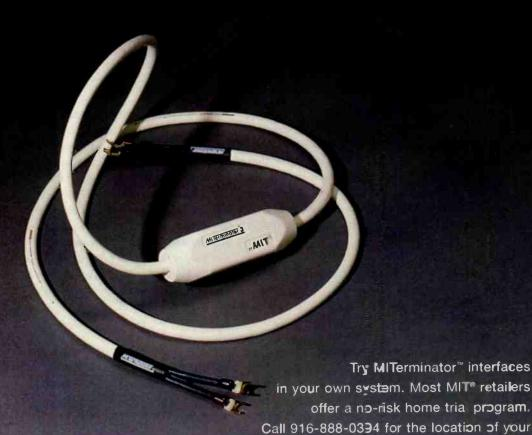
Jean Pierre Labatut SR. V.P./CORP. SALES, DETROIT H. E. (Bud) Allen V.P., FINANCIAL OPERATIONS Margaret Carroll

# More Than Just Cable!

Why hook up your audio system with "just cable?" Try MITerminator™ products from MIT® and hear what you've been missing. Providing better bass, cleaner midrange, more realistic imaging and smoother highs, the MITerminator™ Series sets a new level of performance that cable alone cannot equal.

At MIT® we've discovered that standard audio cables are not efficient conductors of musical information, especially in the lower frequencies. No matter how expensive the materials used, there are limitations that cable alone just cannot overcome.

MIT's solution is the Terminator network. This patented technology was designed to overcome the limitations of "just cable." mproving tonality and signal efficiency, the Terminator delivers more of the music signal for better sound and a more satisfying overall listening experience.



Better Rass

Clearer Midrange

Smoother Highs

Enhanced Image and Focus



MUSIC INTERFACE TECHNOLOGIES\*\*

3037 Grass Valley Highway Auburn, CA 95602

> MIT products are manufactured and sold by CVTL, Inc. Phone: 916-888-03E4 Fax: 916-888-07E3

Distributed in Canada b<sub>√</sub>:
Aralex Acoustics at
(604) 528-8965

nearest authorized MITerminator™ dealer.

#### **LETTERS**

#### TheaterMaster Made Easier

Dear Editor:

Right after Edward J. Foster's "Equipment Profile" of the EAD TheaterMaster Dolby AC-3 surround processor appeared (March), we introduced the System Controller. This touch-screen remote puts even the most complex operation of the Theater-Master, and almost all other infrared-operated home theater equipment, a single keystroke away. All operating modes and setups of the TheaterMaster, our new TheaterVision laserdisc player, and our aboutto-be-introduced SwitchMaster video switcher are handled by this remote through a series of 18 linked screens. Simplified GUI (graphic user interface) techniques guide the user through even the most complex procedures.

Alastair Roxburgh V.P., Engineering Enlightened Audio Designs Fairfield, Iowa

#### Kudos to Cordesman, King, and Crew

Dear Editor:

Thanks to Anthony H. Cordesman's informative "Auricle" review of Vandersteen's 3A speaker (June 1995), I auditioned and later bought a pair. Their soundstage and overall range, especially in the deep bass, is a big improvement over my Dahlquist DQ-10s.

At first I was quite upset when the 3As didn't sound as good at home as they did in my dealer's demo room. I then reread the Vandersteen review, noting Cordesman's mention of careful setup, a break-in period of about 100 hours, and that his pair of 3As was equipped with Sound Anchor braces. I bought the braces and, after installation, heard a remarkable difference. The sound-stage opened up, and the imaging improved immensely.

I did find the Vandersteens to be less efficient than the DQ-10s. Considering I was driving them with a GAS Son of Ampzilla, I thought more power was needed. After reading Bascom H. King's "Equipment Profile" of the Legacy High-Current amp (April 1995), I bought it along with Lega-

cy's preamp. Although my Legacy amp/preamp combo overshadows the 3As in price, I'm quite happy with the sound.

Thanks again to Cordesman, King and the rest of the staff for helping me assemble my best system to date.

> Jeffrey C. Dyer Columbus, Ohio

#### **Bad Connections**

Dear Editor:

I must take issue with Ken Kessler on the subject of connectors ("Mondo Audio," January). The connectors used on audio equipment are at least 50 years behind the state of the art. As Kessler says, the only suitable connector is the so-called XLR Cannon, and that is because it was intended for a battery box used with a movie camera.

Connectors I have used on military and medical equipment were chosen because of their utility, not because of custom or cost. A suitable connector always has a hood to protect the male pins, has a strain relief to protect the wire-to-contact junction, and is shaped to allow insertion only with the proper mate and orientation. It should also have a locking device to prevent accidental removal. The contacts should be gold on gold, mated at high pressure to force a cold weld, or used above 24 volts.

Look at the connectors used on computers, telephones, cellular phones, automobiles, and professional equipment of any sort. They are as safe and reliable as they can be made. It is ridiculous to hook up high-end equipment with RCA jacks and banana plugs; they are just not reliable or safe. And there still isn't a standard speaker connector!

Gilbert A. Johnson Minnetonka, Minn.

#### **Simple Solutions**

Dear Editor:

Several months ago, I bought a couple of JBL Control One Plus speakers for the RCA 27-inch TV in my bedroom. Being lazy, I just hooked these speakers to the TV's speaker jacks directly instead of feeding them through an outboard power amp. Lo

and behold, the TV cranks rather well, sans external amp! My wife and grandchildren can detect no distortion at really loud levels.

Last Thanksgiving, I put one of the JBLs atop our small 13-inch TV in the kitchen and got a similar result. Lots of folks are listening to their bad little TV speakers when they can upgrade, via the earphone jack, without going to the trouble of hooking up a power amp. Sometimes less is better.

Along these same lines, my son mounted a fine old JBL D123-4 12-inch speaker in an Altec wall cabinet several years ago. He stuffed it with fiberglass and sealed it up. The result was a speaker that has become a family legend. It's the best-sounding single speaker for vocals that any of my son's cohorts had ever heard. And it's very efficient in the bargain. This speaker system is too big for most uses but remains the family standard for testing out a source of audio.

Don Helgeson Evanston, Ill.

#### We Can See for Myles

Dear Editor:

I was stunned recently by a bargain classical CD made with Sony's Super Bit Mapping recording technique. Where can I find information discussing the various labels' recording techniques, as well as an education on analog-to-digital and digital-to-analog conversion?

Cliff Myles Cleveland, Ohio

Editor's Reply: Compiling individual recording techniques of each label is difficult because they often vary, depending on the artist and producer. However, we can recommend our series by D. W. Fostle on the latest CD mastering technologies ("19 Bits in a 16-Bit Sack," March, and "Digital Deliverance," this issue), which discusses Sony Super Bit Mapping and other similar techniques.

A good reference for A/D and D/A conversion is Ken C. Pohlmann's book, *The Compact Disc Handbook* (A-R Editions, 800/736-0070).—S.V.C.

#### **Erratum**

An incorrect company phone number was given for JoLida in the "Equipment Profile" of its SJ 302A integrated amplifier (March issue). The correct number for JoLida is 301/953-2014.

# **Kotel** Report



Rotel's RSP-980 provides Dolby® Pro Logic® and THX® certified surround-sound decoding, video switching, and audiophile quality preamp functions for two independent zones.

#### BUILDING SYSTEM

#### **Building Blocks for Home Entertainment**

Are you a bit daunted by the choices involved in putting together a high performance yet affordable home entertainment system? We have a suggestion for you - Rotel.

Since 1963, we've concentrated on one thing: Building the finest, most cost-effective audio and audio/video components available. Judging from the praise we've received from reviewers and magazines around the world, we've done fairly well at it.

Consider, for example, our RMB-100 power amplifier. It's a single-chassis, monoblock amplifier, superbly compact in size and elegant in style. But the real story behind this amplifier is its remarkable power, clarity, and musicality.

An oversized toroid transformer increases efficiency and minimizes noise. Slit foil capacitors enhance power supply speed and purity. The unique dual complimentary differential input/ buffer stage (with balanced and unbalanced connectors) includes remote turn-on to simplify system operation. The output stage features matched pairs of MOSFET transistors that combine the warmth of tubes with the punch and detail of conventional bipolar devices. You'll hear the advantages in the subtle overtones of a orchestral triangle or the whomp of a bass drum chasing a Fender Strat across a rock concert stage! And, with 125 watts at  $8\Omega$  and over 200 watts at  $4\Omega$ , you'll have all the power you'll ever need.



The RCC-945 - convenience and performance in a six disc CD changer

THX is a registered trademark of Lucasfilm Ltd. Dolby® and Pro Logic® are trademarks of Dolby Laboratories Licensing Corp. © Copyright 1996 Rotel of America. All rights reserved.

#### RSP-980 Processor/Preamp

We won't leave you holding the bag trying to control all this power either. Our RSP-980 provides all the sound quality, convenience, and system expansion capability you'll probably ever need.

In the Rotel tradition, the RSP-980 is built around a multi-segment power supply that provides ripple-free operating voltages thanks to high capacity rectifier and regulator ICs. Careful circuit board layout assures that filter capacitor banks are located near associated active circuitry. Analog stages benefit from precision metal film resistors, low ESR capacitors, and high current operational amplifiers.

System flexibility? Seven source inputs and an indepen-

dently controlled Zone 2 output allow you to choose one source for your main system and another for remote rooms!

The Rotel RSP-980 is an ideal choice for future system expansion. With Dolby Pro Logic decoding, THX

certification, video switching for composite and S-video sources, and an on-screen display, the RSP-980 is fully equipped to effortlessly take you into the world of total home entertainment. How's that for painless transition?

RCC-945 6-disc CD Changer

And, lest you forget that convenience and quality extends throughout the Rotel product line, take a look at our new RCC-945 Compact Disc changer.

The RCC-945 combines a single-play drawer loader with an internal six disc "elevator style" storage bank so you can use it as a single disc player or in multi-disc mode for uninterrupted long term listening enjoyment.

Technically, the RCC-945 is a standout, too. Advanced digital processing includes the same Delta Sigma converters and second order noise shaping digital filter that's earned high praise in our single disc models. The dual D/A converters feed a "no compro-

> mise" analog section featuring the acclaimed Burr-Brown 2604 operational amplifiers. And, of course, the entire audio circuit has been optimized through extensive listening



say that it's musically balanced, detailed, and unusually transparent. Not what you might expect from a CD changer. But, quite in keeping for Rotel. After all, we've been building on that tradition for over thirty years.



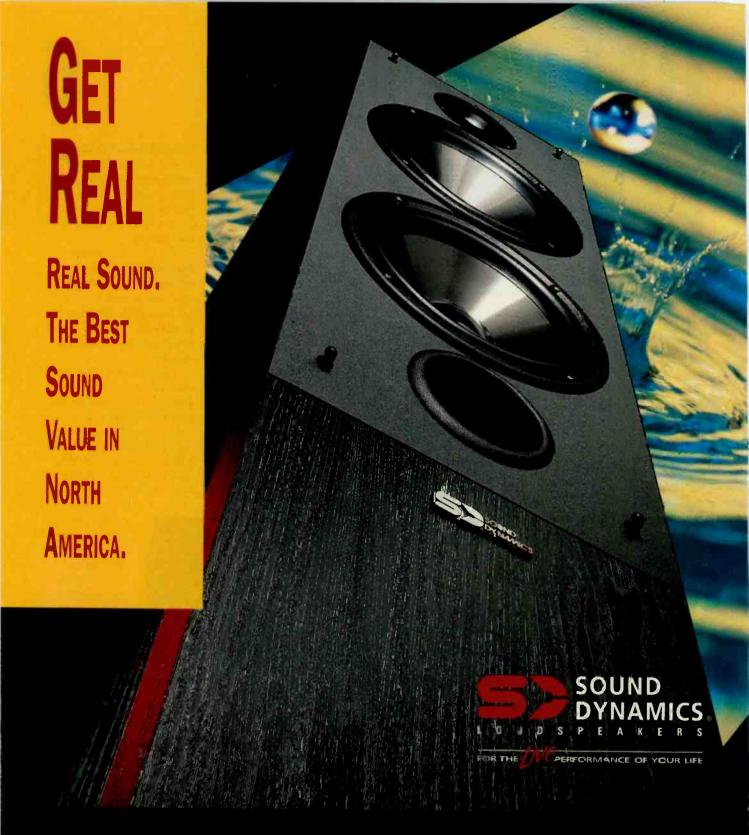
"The Rotel RMB-100s deserve serious consideration." Dayna B., The Audio Adventure, Vol. 2, Issue 2, Dec. 1995

Rotel amplifiers and processors feature a 5-year limited warranty. Rotel CD players have a 2-year limited warranty.



#### **Rotel of America**

54 Concord St. North Reading, MA 01864-2699 tel 508-664-3820 fax 508-664-4109



**REFERENCE SERIES LOUDSPEAKERS.** For over twenty five years Sound Dynamics engineers have been making great sounding loudspeakers, at prices you can afford. Critics worldwide have raved about their unmatched versatility. Their outstanding accuracy and imaging makes this series the number one choice for home theater or audio systems. Audition the Reference Series today. Insist on full value for your audio dollar!

# WHAT'S NEW



nstead of a woofer, tweeter, and crossover, the California Cube, from Ambiance
Acoustics, uses four full-range 4½-inch drivers plus an external equalizer.
This equalizer features a 64-Hz bass rolloff filter with an 18-dB/octave slope, an EQ bypass switch, and a tape monitor. An optional "purist" upgrade replaces

the standard speaker and equalizer wiring (including circuit-board traces) with silver wiring and adds premium ICs. The California Cube is available in a laminate or painted finish. Prices: \$1,995 per pair, including equalizer and prepaid shipping; upgrade, \$200 for two speakers and one equalizer.

For literature, circle No. 100

#### MB QUART SPEAKERS

Emulating quick-change artists, the speakers in MB Quart's Domain line have



detachable grilles and trim panels. Ten different finishes are offered; depending on the model, the trim you select (and change yourself) will cost from \$49.95 to \$123.95 per pair (\$53.95 each for subwoofers). Shown are the D20 satellite and D1000S powered subwoofer, in honey burl. The D20, with a 51/4-inch woofer and 1/2-inch titaniumdome tweeter, has a rated frequency range of 70 Hz to 22 kHz. The range of the D1000S, with a 10-inch woofer in a ported cabinet, is specified as 28 to 200 Hz; its amp is rated at 100 watts. Prices: D20, \$299 per pair; D1000S, \$649 each. For literature, circle No. 101

#### AudioSource Subwoofer

he AudioSource SW 8 powered subwoofer is rated to deliver response down to 20 Hz from an 8-inch driver in a vented cabinet measuring only 111/2 x 15 x 14 inches. The built-in amplifier, rated at 50 watts rms, has both line- and speaker-level inputs and outputs. Adjustable crossover frequency (50 to 180 Hz) and subwoofer level controls help you match the SW 8 to a wide variety of speakers, as does a polarity switch. The electronics automatically turn on when signal is present and turn off a few minutes after the music ends. Price: \$299.95 each. For literature, circle No. 102



#### TDL Speaker

Standing 4 feet tall, the Studio Monitor M is among the latest transmission-line speakers from TDL. The transmission line provides loading for an 8 x 12-inch oval woofer with a glass-reinforced polystyrene diaphragm. The other drivers are a 6-inch aluminum-diaphragm midrange and a ferrofluid-cooled 1-inch magnesium-alloy dome tweeter. Rated impedance is 8 ohms; sensitivity is 87 dB for 1 watt at I meter. Walnut and black-ash finishes are available. Price: \$6,500 per pair. For literature, circle No. 103



### SAPDEVAEKNETR

At the top of Advent's new B<sub>2</sub>R (Bach to Rock) line, the Jade is a two-way speaker with a shielded 8-inch long-throw woofer and 1-inch dome tweeter. Overall frequency response is rated as 43 Hz to 21 kHz, ±3 dB. Sensitivity is 89 dB, and recommended power is 10 to 125 watts (400 watts peak). Price: \$449 per pair. For literature, circle No. 104



# DVD Is Where It's At.





# Toshiba Is Where It's From.

If you've been reading about DVD, you've seen a lot of references to Toshiba. That's no coincidence. Toshiba led the way in developing DVD technology. Technology that includes a component video signal, which means a picture better than laser disc, and three times better than VHS. Six discreet channels of Dolby AC-3 digital surround sound and up to eight languages. Multiple aspect ratios (16:9, letterbox, pan and scan). And the versatility of

multiple subtitles, camera angles and rating edits. All on one disc. So, if you enjoy being on the leading edge of home entertainment technology, you know that DVD is where it's at.

When you're ready to experience the brilliant picture and the extraordinary sound that DVD delivers, won't it make sense to get the technology from its source? Toshiba is the source of DVD technology. And DVD is the future.

In Touch with Tomorrow
TOSHIBA

The Leader In Digital Video Technology

http://www.toshiba.com/tacp

#### AUDIO CLINIC

#### JOSEPH GIOVANELLI

### Midrange Output from a Subwoofer

Even though my subwoofer is fed frequencies only below 125 Hz, I can still hear most of the information above this point, albeit at much lower levels. I tested this by passing a 1-kHz tone from a test CD through the sub alone, and I was able to hear it clearly. Do I need to use an electronic crossover network rather than the passive networks I now use in order to prevent these frequencies from being heard?—Paul Hanley, Jersey City, N.J.

Crossovers don't chop off frequencies above or below the crossover point; they roll those frequencies off. If your crossover is a first-order type, which rolls off at 6 dB per octave, the signal fed to your subwoofer would be only 18 dB lower at 1 kHz than it is at 125 Hz (though the woofer may have some additional rolloff of its own). With a fourth-order crossover, which rolls off at 24 dB per octave, the level at 1 kHz would be down 72 dB, but even that might be audible if the original signal were loud enough. If you feel the need for a steeper rolloff than you're getting, you'll need a steeper crossover; you can use either a passive or an electronic type. On the other hand, if the leakage through the subwoofer is apparent only when the main speakers are disconnected, there may be no real advantage to changing

#### **Shielding TV Sets**

In the past, you've discussed how to shield a TV set from nearby speakers by using thin sheet iron or sheet steel. I bolted four pieces of 16th-inch sheet metal to the underside of the shelf that holds my center-channel speaker. That gave me an undistorted picture, but only if I moved the speaker nearly all the way to the back of the shelf. I wanted to put the speaker as far forward as possible.

When I wrote to you about this, you suggested magnetizing these sheets with a permanent magnet (first moving the shield and the TV apart, of course). Your advice was right on target. I magnetized the bottom plate

with a magnet from a hefty 10-inch woofer, which cleared up 80% of the problem; I still got a bit of picture distortion when I moved the speaker back and forth on the shelf. But tilting the rear of the loudspeaker up, to aim it at the listening position, eliminated the picture distortion and put the speaker at the front edge of the shelf, right where I wanted it. Thank you for your advice.—Wayne A. Pflughaupt, Katy, Tex.

The reason this works is that magnetizing the sheets increases their permeability to magnetic fields, which improves the shielding.

### High-Output Cartridge into MC Input

I want to add a second turntable and use a mono phono cartridge whose rated output is 22 millivolts for a 1-kHz recording at 10 cm/sec. My preamp's moving-magnet phono input is already in use. I have a moving-coil input available, but its sensitivity is 100 microvolts. The MC input's impedance is 50 ohms; the cartridge's required load depends on the type of equalization needed. What kind of network could I use to match the cartridge to this MC input?—Name withheld

I'm not at all convinced you can do this without serious overload, but here's a possibility: Use a Y connector to feed your cartridge's mono output into both the left and right MC inputs. Then put a 47-kilohm resistor in series with the "hot" lead from the cartridge. This should form a voltage divider with the preamp's 50-ohm input, reducing the signal going to the preamp. It should also satisfy the cartridge's load requirements, flattening its response so you can use your preamplifier's RIAA equalization.

If this doesn't work, you'll have to make a shielded switchbox that lets you select either your regular stereo cartridge or the mono cartridge to feed to your MM input. If you like, you can wire the mono cartridge so that its output feeds both channels. Paralleling the two channels this way will alter the frequency response a bit, giving you a

peak followed by a rather fast rolloff; if you're playing 78s, this could be desirable, however. If you want flat response from the cartridge, put a series resistor of about 22 kilohms between the cartridge's hot lead and the switch. You'll lose about 6 dB of signal, but chances are that will also be to your advantage.

#### **Equalizing 78-RPM Records**

I'd like to transfer my 78-rpm records to tape. I think I could really do a good job if I had information about the various recording curves used by record companies when they were producing these discs. (Most of my records are from the '40s and '50s, with a sprinkling of discs from the '30s.) Where can I find this information, and can I use my stereo third-octave equalizer somehow?—Harry R. Porter, Louisville, Ky.

I don't know of any books that include the information you're seeking. But I can tell you from experience that published curves won't be very useful, because you can tell just by listening that many companies' curves varied from record to record within the same time frame. On the other hand, once you have a setting for a given record company, you will need to depart from it only occasionally.

When I transferred my 78s to tape, I started with my preamp's standard RIAA curve, which was designed for LPs. I fed my preamp's output to a graphic equalizer and, listening for the most lifelike sound, made adjustments by ear for each record. If you try this, you might want to have a friend listen with you, to get a second opinion.

Since there's probably no bass below 40 Hz on any of your discs, you can turn your equalizer's lowest band all the way down, which will reduce rumble quite a bit. If this low-frequency cut intrudes into the next octave, you might need to boost that octave just a bit. In many cases, you may need to reduce bass between 100 and 200 Hz in order to avoid boominess. Keep in mind that you will also be starting with the RIAA

If you have a problem or question about audio, write to Mr. Joseph Giovanelli at AUDIO Magazine, 1633 Broadway, New York, N.Y. 10019, or via e-mail at JOEGIO@delphi.com. All letters are answered. In the event that your letter is chosen by Mr. Giovanelli to appear in Audioclinic, please indicate if your name or address should be withheld. Please enclose a stamped, self-addressed envelope.

## "Polk's SRT System will give you a thrill a minute"

David Ranada, Stereo Review, January, 1996

The most influential audio journals of Europe and America agree, the Polk Audio Signature Reference Theater system is a stunning achievement.

"The sound was extremely clean and extremely powerful, I was scared... an amazing

combination of flatness and low frequency extension we have never before measured in our listening room... the effects produced by SDA had to be heard to be believed... spectacular directional and spatial effects..."


David Ranada, <u>Stereo Review</u>, January, 1996


#### "...better than real cinema."

"... this is cinema shakeup, cinema shakedown, cinema turn-it-upside-down. You're not on the edge of your seat, you're forced back into it. The realism is intense... this is a system which can excel with music sources... breathy and clear... admirable speed and grace... totally absorbing"

What Hi-Fi?, Great Britain. February, 1996

For more information and the location of a Polk SRT dealer near you, call (800) 377 - 7655.





The SRT system consists of 35 active drive units housed in seven enclosures (including two 300 watt powered subwoofers) and a Control Center with wireless remote.

Matthew Polk
Co-founder, Polk Audio

WARNING: THIS SYSTEM IS CAPABLE OF EXTREME SOUND PRESSURE LEVELS. SRT SYSTEMS ARE SUPPLIED WITH A SOUND PRESSURE LEVEL METER TO HELP YOU DETERMINE SAFE LISTENING LEVELS.

Dealer Locator Number

1-800-992-2520 Ad code: 20014



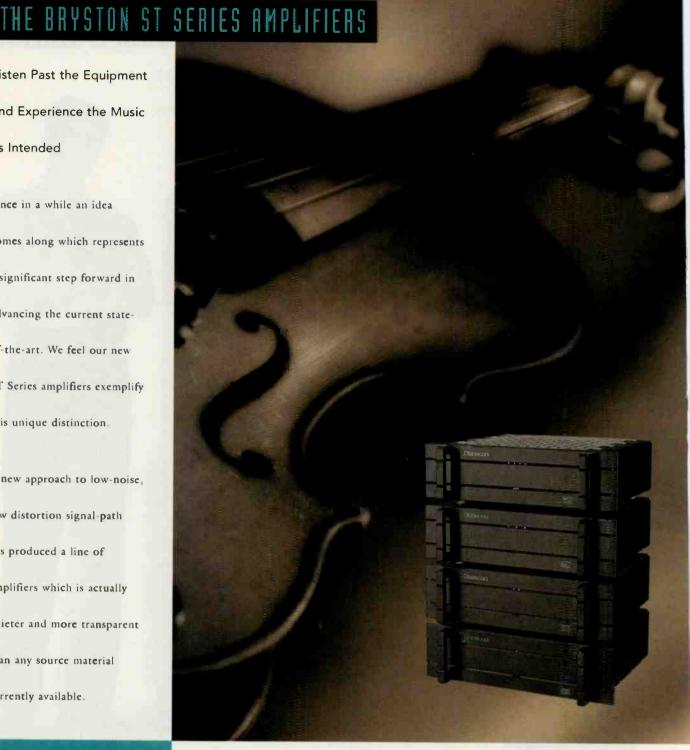
5601 Metro Drive, Baltimore, Maryland 21215 USA (410)358-3600.

### Listen Past the Equipment and Experience the Music

as Intended

Once in a while an idea comes along which represents a significant step forward in advancing the current stateof-the-art. We feel our new ST Series amplifiers exemplify this unique distinction.

A new approach to low-noise, low distortion signal-path has produced a line of amplifiers which is actually quieter and more transparent than any source material currently available.



Bryston ST amplifiers, from the top: 3B ST 4 channel 120 wpc, 5B ST 3 channel 120 wpc, 4B ST 250 wp: stered 7B ST 500 watt: mono. Not shown is the 3B ST 120 wgc stereo.

Music

Generation

The Eryston ST innovation: our ultra-inear "input buter-withgain" substantially lowers the distortion and inherent noise floor - hearing is believing.

Completely separate power supplies for each channel eliminate any crosstalk to ensure firm focus and completely accurate imaging of musical instruments.

Switchable god plated RCA unbalancec and XLR-1/4 inch balancec rputs, with equal gain, allows lexibility cr multichannel system configurations.

Bryston Ltd, P.O. 3ox 2°70, 677 Neal Drive, Peterborough, On ario, CIRCLE NO. 5 ON READER SERVICE CARD



curve, which boosts bass—often more than is needed for 78s.

I roll off highs above the highest frequency on the discs (usually 10 or 12 kHz), to minimize background noise. You may wish to boost highs somewhere below this cutoff point.

You may find that you'll be reducing frequencies in the region of 2 to 3 kHz, to compensate for the record producer's idea of what sounded good on phonographs of the day.

Experiment! It's amazing what a small change in settings, sometimes just 2 to 3 dB, can make.

This technique of equalizing for the difference between a record's correct playback EQ and the RIAA curve is also the basis of a commercial product from Esoteric Sound (4813 Wallbank Ave., Downers Grove, Ill. 60515). The Re-Equalizer (\$310) comes with data on suggested settings for various companies' recordings (and was reviewed in the November 1985 issue).

#### Slow Preamp Warm-Up

When I first turn my preamp on, the left and right channels fade in and out but not in unison. It takes approximately 5 minutes for the unit to operate properly. There is no reliable repair shop in my area, and I am reasonably good with electronics; should I repair the preamp myself?—Grant W. Prokop, Winnipeg, Manitoba, Canada

This sounds to me like a real challenge, because your problem has many possible causes. I would not proceed without first getting your preamp's service manual.

Dirty controls or poor solder connections can cause this problem, as could a defective IC.

If your amplifier has a volume or gain control, you may be able to use it as a signal tracer. Connect a test lead to the amp's input through a capacitor of about 10 microfarads. Use this lead to check various stages of the preamp, working from input to output, until you find the one that's acting up.

You might also want to measure voltages, to see if they change during warm-up. Perhaps the power supply is slow in coming up to voltage on one channel. If you get really frustrated, you might want to replace ICs without regard to which one is causing the problem. But this is easier said than done if

the ICs are soldered to the board rather than socketed, and it is often difficult to obtain the proper ICs.

#### Turntable Safety

While I admire the sonic qualities of belt-drive turntables, I worry that those thin little belts will let go, allowing the heavy platter to spin across the room at a wicked 33½ rpm. Do you know of a turntable I can rely on not to do this?—B. Wildered, Fanwood, N.J.

I have recently been informed that Lirpa Laboratories is developing a turntable that will offer the utmost in security, thanks to a revolutionary belt-and-suspenders drive.

#### Static "Pops"

On cold winter days when the air is dry, I have noticed static buildup that causes a popping noise when I touch my components. Is this harming any circuits?—Sal Rosselli, Leominster, Mass.

A I don't think you have anything to worry about. And if you touch a grounded object just before you touch your components, the problem will go away.

#### Improving Car-Speaker Gaskets

The gaskets I've seen supplied with car speakers are thin, hard, and cardboard-like. These gaskets don't readily conform to the often irregular surfaces surrounding typical loudspeaker cutouts and can't keep speaker vibrations from being transmitted to the mounting surface. Worse, some drop-in speakers have no gasket at all.

When I heard considerable buzzing from my rear-shelf car speaker, I removed it and applied a liberal thickness of silicone rubber around its periphery, to form a resilient gasket. I used a layer about 1/4 to 3/8 inch thick and about 3/8 inch wide, mounted on top of the original gasket. This eliminated the vibration. It also created a really air-tight seal, which is important for good bass response. The same approach could be applied to dropin car speakers by forming a silicone gasket on the underside of the speaker rim. I wouldn't be surprised if this same technique might improve the performance of some home loudspeaker installations. It seems to me that manufacturers could supply better gaskets, maybe even just as add-ons.-Ken Massey, Indianapolis, Ind.



# FREE Audio Catalog

At Cambridge SoundWorks we make unique, critically-acclaimed speakers and music systems designed by Henry Kloss (founder of AR, KLH & Advent). We sell them—and components from companies like Sony, Pioneer, Philips, Carver and others—factory-direct, with no expensive middlemen. Call today and find out why *Audio* magazine said we may have "the best value in the world."

- · Call toll-free for factory-direct savings.
- Save hundreds on components and systems from Cambridge SoundWorks, Sony, Pioneer, AIWA, Harman Kardon, Philips, Carver and more.
- Audio experts will answer your questions before and after you buy, 8AM-Midnight (ET), 365 days a year-even holidays.
- 30-Day Total Satisfaction Guarantee on all products.
- 7-Year Parts & Labor Speaker Warranty.



1–800–FOR–HIFI
Critically-Acclaimed. Factory Direct.

CAMBRIDGE SOUNDWORKS

311 Needham Street, Suite 104, Newton, MA 02164 Tel: 1-800-367-4434 Fax: 617-332-9229 Canada: 1-800-525-4434 Outside U.S. or Canada: 617-332-5936 ©1995 Cambridge SoundWorks



onsumer Electronics Shows might rightly be all about new products ready for the shops, but an aspect that's rarely covered in hi-fi magazines is industry maneuvering. Whether or not it means anything to you if you don't earn your living from hi-fi is another matter, but certain events that took place in January at the Las Vegas CES just might influence your audio future. Such affairs occur in and around the Show, often after hours, or-in the case of the AAHEA meeting-before hours.

The Academy for the Advancement of High End Audio is one of the only organizations in the world that exists solely to promote highend audio beyond the audience of the converted. You don't have to

think hard to realize why we need it. The home entertainment scene has changed radically since digital technology stripped away the soul, the

hobby element, and the passion. The advent of home cinema? Yet another attempt to turn audio equipment into run-of-the-mill appliances, di-

vorced from any semblance of quality or intellect. Meanwhile, AAHEA is fighting a rear-guard action designed to keep pure audio-that is, soundonly, music-for-music's-sake hardware-in front of the public. Pure audio will never again have the

glamour it possessed in the '60s and '70s. It can never compete in the minds of the knuckle-draggers who want five channels' worth of Arnoldinduced explosions, but some of us still like our music without cinematic accompaniment. Which almost explains why the most oft-heard demo laserdisc at the Winter CES was The Eagles' Unplugged in soundonly mode.

Whatever, the AAHEA breakfast meeting was a real ear-opener after a couple of years of ho-humminess. Ordinarily, one asks one's self, "Why on earth did I get up for an 8 o'clock meeting to listen to self-serving drivel about room prices at CES and parallel importing into Bucharest?" Good question. But invariably you always answer, "Because I care about the high-end audio industry." And so you rationalize your way through another 90 minutes even more boring than your typical Merchant-Ivory flick. Except this year's meeting was a shocker, and not just because the Academy's president stood up and spoke like a leader rather than an apologist.

Previously discussed in this column (January) are the CE regulations, the European directives designed to turn hi-fi into, well, crap. But safe crap. It emerged that the EIA (Electronic Industries Association), AAHEA, and all manner of industrious individuals have been doing their best to assist any American

> manufacturers who didn't understand what these regulations meant. how they could be addressed. how the testing was to be undertaken, and

whatever else was involved in ensuring that American-made high-end equipment would still be available in Europe after January 1, 1996.

One day, a statue will be erected in honor of Mike Elliott of Counterpoint, who (unpaid and barely as-

**CONCERNS SHOWN FOR** THE STANDARDS APPLIED TO THE SOUND CARRIER OF THE FUTURE ARE VERY REAL.

AUDIO/APRIL 1996

#### PARADIGM BIPOLARS CAN BE EXPERIENCED AT THESE FINE DEALERS:

AL: BIRMINGMAN: LIKIS AUDIO - HUNTSVILLE:
BEDDINGFIELD AV - MOBILE: CUSTOM AUDIO MONTGOMERY: COHENS - AR; FAVETEVILLE:
STEREO ONE - FORT SMITH: STEREO ONE - AZ:
MESA HI FI SALES - TUSCON WILSON AUDIO - CA:
AUBURN WOODEN SHIP STEREO - BURKERSFIELD
MISON AUDIO: CHICCO SOUNDS BY DAVE - COSTA
MESA ATLANTIC STEREO - EUREDA: SOUND ADVICE
MOLLISTER FORTINGS - INDIO SATCOM AV - LOS
ANGELES: AVEAD STEREO - LA AV - MERIO PARK
SOUND PERFECTION - REDDING: CLYDON
REDONO SEACH SYSTEMS DESIGN - RIVERBIOZ.
REDONO SEACH SYSTEMS DESIGN - RIVERBIOZ.
DEGG. SOUND COMPANY - SAN FRANCISCO-

REDONDO BEACH! SYSTEMS DESIGN - RIVERSIDE.
SPEAKRECART - SACRAMENTO, PARADYME - SAM
DEGG SOUND COMPAN - SAM JOSE - CENTURY
STEREO - SAM LUS OBESPO AND GEST - CENTURY
STEREO - SAM LUS OBESPO AND GEST - CENTURY
STEREO - SAM LUS OBESPO AND GEST - CENTURY
STEREO - SAM LUS OBESPO AND GEST - CENTURY
STEREO - SAM LUS OBESPO AND GEST - CENTURY
STEREO - SAM LUS OBESPO AND GEST - CENTURY
STEREO - SAM LUS OBESPO AND GEST - CENTURY
STEREO - SAM LUS OBESPO AND GEST - CENTURY
STEREO - SAM LUS OBESPO AND GEST - CENTURY
STEREO - SAM LUS OBESPO AND GEST - CENTURY
STEREO - SAM LUS OBESPO AND GEST - CENTURY
STEREO - SAM LUS OBESPO - CENTURY
MAINT CREEK SOUND OSHOR - CENTURY
STEREO SHOWCASE - VISALLE LES STEREO
STORE SHOWCASE - VISALLE LES STEREO
SHOWCASE - VISALLE LES STEREO
SHOWCASE - VISALLE LES DES STEREO
SHOWCASE - VISALLE LES DES STEREO
SHOWCASE - VISALLE LES STEREO
SHOWCASE - SHOWCASE - VISALLE LES STEREO
SHOWCASE - VI

## PARADIGM BIPOLARS WIN PRODUCT OF THE YEAR AWARDS

Paradigm's Eclipse/BP and Esprit/BP have both received prestigious **Grand Prix Product of the** Year Awards from Audio/ **Video International!** With 7 new awards this year, Paradigm has now received over 70 awards since 1990. The critics resoundingly agree. Paradigm is the #1 choice for critical listeners!

- Stereo Review on the Export/BP

### "Stunning!"

- The Inner Ear Report on the Esprit/BP


#### 'Awesome!

- Audio Ideas Guide on the Eclipse/BP

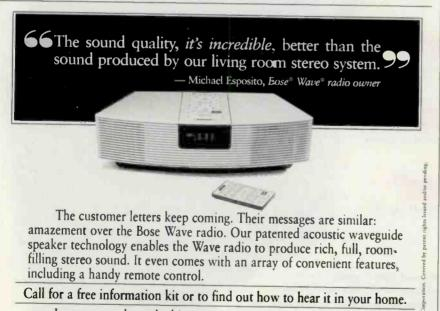
ARADIGM'S spectacular bipolar speakers are an engineering and sonic marvel! With years of design expertise and our highly advanced R&D facility, PARADIGM engineers and acousticians set out to build the world's finest bipolar speakers, regardless of cost! PARADIGM Bipolar Speakers set the highest standard of technological excellence and deliver breathtaking performance! So don't settle for less, listen to these sensational speakers today!



For more information on PARALHGM BIPOLARS as well as other fine Paradigm speakers visit your nearest AUTHORIZED PARADIGM DEALER or write: AUDIOSTREAM, MPO Box 2410, Niagara Falls, NY 14302 (905) 632-0180 In Canada: PARADIGM, 101 Hardan Rd., Woodbridge, ON L4L 3P5 (905) 850-2889



CIRCLE NO. 2 ON READER SERVICE DARD



Learn more about the big stereo sound of the Bose Wave radio and our satisfaction guarantee. Return the coupon or

Call 1-800-845-BOSE, ext. R387.

Name (Please Print)			Dayrime Telephone
Address			( ) Evening Telephone
City	State	Zip	BOSE
Or mail to: Bose Corporation, Dept. Cl to 508-485-4577. Ask about FedEx® di	DD-R 187 The Mountain Fr		-9168, or fax Better sound through research

sisted) set out to make certain that any of his colleagues—and that means his competitors—in need of assistance could turn to him for lucid explanations and guidance. Mike provided an update at the meeting while exhorting those present not to ignore the threat that the CE directives pose to all hi-fi manufacturers wishing to trade in Europe. Honestly, the man should run for office. And any who heard him who still choose to ignore the warnings will deserve what they will get, which is a total loss of access to a market of 300 million people.

During the show, I talked to a number of manufacturers that I know have a serious European presence and asked them if all of their products were CE-approved. As I'd hoped, the larger and more professional manufacturers had everything covered: Counterpoint (as you would expect, given Elliott's crusade), Audio Alchemy, Krell, Madrigal (the Proceed and Mark Levinson brands), and dozens more assured me that their wares would be wearing the requisite certificates. Ironically, it was a British manufacturer (who shall remain nameless) who told me that he discontinued a handful of models rather than modify them for CE approval because the mods would have ruined the products and the cost was prohibitive: It would have pushed the models' retail prices up into the next level.

I was even treated to a glimpse of a CE-ready alternative to the conventional and probably-to-be-banned multiway binding posts by Stu Wein of SW Marketing; he produced from his box of samples a neat chassis-mount binding post that offers full compliance with CE standards, along with a neat side-entry slot to accept spade connectors. Manufacturers who are worried about connector status vis-à-vis the CE rules should contact Stu by fax at 215/953-7483 or via e-mail at swmktg@ix.netcom.com.

And leave it to Dan D'Agostino of Krell to go all the way, by designing a new speaker terminal for the next generation of Krell amplifiers. This stout binding post features what looks like the center section of a Mercedes emblem as the screw-down portion. Lastly, on the matter of CE regs, Karen Sumner of Transparent Audio said she was ecstatic about CE regulations if it meant that she could terminate all of the company's speaker cables with spades; she, for one, detests banana plugs. (Sumner,

by the way, is in charge of AAHEA's longoverdue drive for foreign members. It's about time the organization realized that the world does not end at the Golden Gate Bridge and Long Island.)

But it was Bob Stuart of Meridian who alerted the assembly to what might be perceived as the biggest threat to the future of

high-quality music playback: the forthcoming setting of standards for the audio-only version of the DVD. Bob is the chairman of Acoustic Renaissance for Audio (ARA), an organization founded by Hirokazu Negishi of Canon. The ARA's purpose is to act as an independent watchdog, trying, for example, to keep the major corporations from settling on shamefully low standards for new formats, as is their wont. The current target of the ARA's scrutiny is the audioonly application of DVD, also known as the High-Density Au-

dio Disc, or HDAD. While conspiracy theorists love to wallow in such stuff, the concerns shown for the standards applied to what probably will be the sound carrier of the future are very real. There are four proposals on the table, not all of which are available for public scrutiny, and the headlong rush to quickly establish the standard smacks of the kind of political machinations that really happen only in the movies. Indeed, by the time this issue

reaches the street, the standards will have been set, and heaven help us if the lobbying of a certain giant Japanese firm is enough to shove the poorest one down our throats.

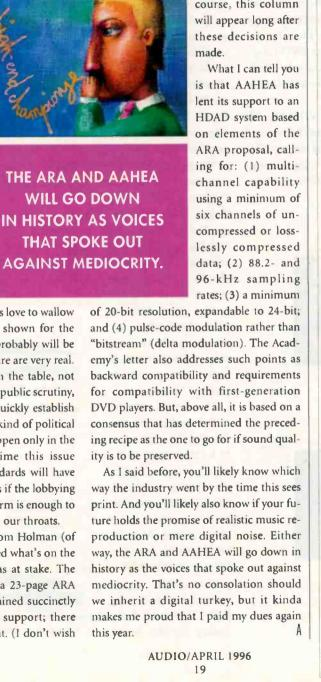
Bob Stuart, along with Tom Holman (of THX fame), briefly explained what's on the table; we all knew what was at stake. The necessary background fills a 23-page ARA document, but Stuart explained succinctly what the high end should support; there was remarkably little dissent. (I don't wish

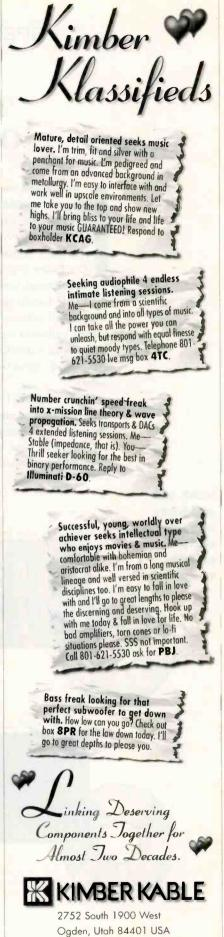
to identify the guy who sat behind me, grumbling and muttering under his breath. Suffice to say, the words "vested" and "interest" spring to mind.) Stuart's plea was for AAHEA to draft a letter stating categorically what format the high-end manufacturers want to see implemented, the urgency created by a March deadline. The

> curious nature of publishing means that I have a copy of the proposed letter from the Academy before me, but it's not supposed to be made public yet. Of course, this column

of 20-bit resolution, expandable to 24-bit; and (4) pulse-code modulation rather than "bitstream" (delta modulation). The Academy's letter also addresses such points as backward compatibility and requirements for compatibility with first-generation DVD players. But, above all, it is based on a consensus that has determined the preceding recipe as the one to go for if sound quality is to be preserved.

As I said before, you'll likely know which way the industry went by the time this sees print. And you'll likely also know if your future holds the promise of realistic music reproduction or mere digital noise. Either way, the ARA and AAHEA will go down in history as the voices that spoke out against mediocrity. That's no consolation should we inherit a digital turkey, but it kinda makes me proud that I paid my dues again this year.





(801) 621-5530

#### SPECTRUM

IVAN BERGER

#### THE BUZZ OF THE BIZ

f you'd asked me last year what buzzword would dominate the 1996 Winter Consumer Electronics Show (WCES), I'd have said AC-3. I'd have been wrong. The Dolby Digital 5.1-channel surround format, based on the company's AC-3 audio compression system, was all over the show. But the biggest buzzword was DVD (originally Digital VideoDisc, now unofficially called Digital Versatile Disc by some).

I hadn't expected DVD to take this show by storm because, for most of last year, two mutually incompatible DVD formats were vying for support. Both the Sony/Philips MultiMedia CD (MMCD) and the Toshiba/Time Warner SD systems could pack about seven to 25 times as

much data as a CD onto a CDsized disc. Each had its own technical advantages, so the battle could have gone on for years (remember LP ver-

sus 45? CD-4 versus SQ? VHS versus Beta?). But for once, the opposing sides managed to work out a compromise format, and quickly.

The January show brought DVD promises, prototypes, and prepro-

duction samples from Onkyo, Panasonic, Philips, Pioneer, RCA, Sony, Toshiba, Zenith, and several others. The players should arrive later this year, at prices variously quoted from \$500 to \$900. About 400 to 500 movies should be available on DVD at launch time; even pessimists predict 125 titles.

This far exceeds the initial enthusiasm for CD. But DVD promises to be the single media system that can replace everything: laserdisc, CD, CD-ROM, and ultimately perhaps even videocassette. As a replacement for laserdisc, DVD will offer higher picture quality, digital surround sound (using Dolby Digital AC-3 ensemicoding in this hemi-

sphere and other NTSC markets), more compact storage, the convenience of complete movies on one side of the disc, and more. For audiophiles, DVD players will be able to accommodate audio CDs, with the possibility of super-audio discs to come. In computer use, DVD-ROM drives will play today's CD-ROM discs as well as new discs with much greater data storage capacity and the ability to deliver substantial amounts of high-quality, full-mo-

tion video. And recordable DVD, due later, may eventually let us time-shift programs, the way we now do with our VCRs, and permanently

archive our camcorder footage (after editing, I hope).

In part, DVD's immense capacity stems from the use of shorter laser wavelengths, shallower disc substrates, and dual-layer technology.

The laser reads through the outer layer of a dual-layer DVD to read its inner layer.

**DVD PROMISES TO BE** 

THE SINGLE MEDIA SYSTEM

THAT CAN REPLACE

EVERYTHING.







Substrate

Reflective layer

0.6mm

1.2mm

0.6mm

0.6mm

In DVD, high data density starts with small pits and tight track spacing.

Leading to the spacing of the spacin

DVD



We've spent 10 years connecting people to the greatest advancement in Home Theater technology.





1996 marks the 10th anniversary of Yamaha's introduction of our unique digital sound field processing technology. Many years in development, this technology was the first of its kind and remains unique to this day.

1986 Yamaha introduces the DSP-1 digital sound field processor. For the first time, a component recreates digitally sampled music halls in the

home. It includes a setting for

Dolby Surround. Critics call DSP "the most significant advance in the control of auditory space since stereo." The show begins.

There's DSP. And then there's DSP.

From the very beginning, Yamaha digital sound field processing has been different than digital signal processing.

Rather than simply creating a computer model

for what a performance venue might sound like, Yamaha engineers literally travelled the world digitally analyzing very specific venues. A stadium. An intimate jazz club. A gothic cathedral. A concert hall. And many others. We used four microphones, carefully

located in each venue to precisely measure the level, direction and exact timing of individual sound reflections. The result is perhaps the most realistically accurate reproduction of live performances ever devised. But right there in your living room.

1988 The DSP-3000 is introduced. Many of the venues sampled in 1987 are incorporated as new programs, computer-modeled sound fields specifically designed for home theater applications are added. On-screen

display and master volume control are also incorporated for the first time.



1987 Yamaha engineers embark on a new United States sound field

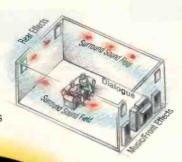
sampling tour. Meticulously setting up a battery of carefully placed microphones and digitally sampling the sound fields of Anaheim Stadium and the Roxy Theater in California. The Village Vanguard, Village Gate and Riverside Church in New York. Orchestra Hall in Chicago, among others.

1995 Headlined by the RX-V2090, Yamaha introduces a new series of A/V receivers, with five models featuring DSP and Cinema DSP and ranging in price from \$1,499 to \$399. The flagship, RX-V2090, is the company's first 7-channel A/V receiver and is ready for the next step–Dolby Surround AC-3. All five units receive critical acclaim, with the RX-V2090 lauded as "A blockbuster product!"

And now, the next generation of Cinema DSP. AC-3, very simply, is the spectacular home version of Dolby Digital Surround found in the best movie theaters. Technically, it includes five discrete, full-bandwidth channels plus a sixth subwoofer channel. Yamaha combined Dolby Surround AC-3 with our own unique DSP to create "Tri-field processing," including presence and left and right surround fields, reproducing movie sound tracks with unequalled positioning, depth and realism. Essentially, Yamaha's DSP acoustically enlarges the listening room to that of a large movie theater. What you hear is exactly what a film's director intended you to hear. The new generation Cinema DSP represents the absolute state-of-the-art in taking the movie theater experience home.

#### Then came Cinema DSP.

Yet another milestone in audio history. Only Yamaha Cinema DSP (a combination of Digital Sound Field Processing and Dolby Pro Logic) creates phantom speakers to fully replicate the rich, full, exciting sound of a multi-speaker movie theater. Which means you'll hear sounds coming from virtually every place in your room. Even in places that have no speakers.



Phantom Speaker Effect

1990 The 7-channel DSP-A700 is introduced. For the first time DSP is included with on-board amplifiers. Dolby Pro Logic is added for more realistic movie surround.

1993 The DSP-A2070 is introduced, with newly developed IC chips for greater sound resolution, and more 70mm Cinema DSP movie modes. Critics hail "simply the best!" "Does everything." "The best integrated A/V component ever created." Four new A/V receivers are also added, all featuring 35mm Cinema DSP and two with 70mm Cinema DSP modes.

1991 The DSP-A1000 breaks new ground. Hailed as "the only electronics you'll ever need for surround or home theater," the A1000 provides the most versatile control and switching vet on a Yamaha product. It's also the first Yamaha component to provide digitally processed Dolby Pro Logic and Cinema DSP with "Pro Logic Enhanced" and "70mm Theater" settings. Additionally, our RX-V1050 and RX-V850 become our first 5-

channel A/V receivers with DSP.

1994 Yamaha's DSP-A780 provides the versatility and processing of 7-channel processor/amp in a 5-channel format.

Anniversary of DSP with a spectacular new product. The DSP-A3090.

A 7-channel DSP processor/amplifier which, for the first time, includes built-in Dolby Digital Surround AC-3 and Yamaha's own DSP enhancement to truly make the home theater as spacious as a movie palace. Using the power of DSP, five additional AC-3 programs are engineered, including AC-3 Enhanced and AC-3 Spectacle. The next decade in DSP is under way.





RX-V2090 7-Channel A/V Home Theater Receiver. 100 watts output L/C/R channels. 35 watts x 4 Front and Rear Effects. Multi-room, multi-source capability. Discrete 5 channel input for Dolby Surround Digital AC-3. 10 DSP programs.



DDP-1 Dolby Surround Digital AC-3 Processor. Built-in AC-3 RF demodulator for AC-3 laser disc players. For use with the Yamaha RX-V2090 Receiver.



RX-V890 5-Channel A/V Home Theater Receiver, 100 watts output L/C/R channels, 25 watts x 2 Rear Effects, 10 DSP programs.



RX-V690 5-Channel A/V Home Theater Receiver. 80 watts output L/R/C channels. 25 watts x 2 Rear Effects. 10 DSP programs.

The new DSP-A3090 Digital Sound Field Processor. Incorporates Dolby Digital Surround AC-3. Provides the 5.1 channels of AC-3 surround as well as the 7 channels of Yamaha's Cinema DSP surround settings for Dolby Pro Logic



sources. Five new modes that combine AC-3 with Yamaha DSP to deliver the most spectacu-

lar home theater experience possible today. 30 different surround modes in all. 80 watts output L/C/R channels, 80 watts x 2 Rear Effects, 25 watts x 2 Front Effects. 11 analog audio, 1 AC-3 RF, 5 optical, 1 coaxial, and 6 video inputs with S capability.



RX-V590 5-Channel A/V Home Theater Receiver. 75 watts output L/C/R channels. 20 watts x 2 Rear Effects. 8 DSP programs.



RX-V490 5-Channel Receiver. 70 watts output L/C/R channels. 15 watts x 2 Rear Effects. 6 DSP programs.



RX-V390 5-Channel Receiver. 60 watts output L/C/R channels. 15 watts x 2 Rear Effects. 4 sound fields.



DSP-E580 3-Channel Digital Sound Field Processor. Use as complete add-on to existing stereo system or as processor only. 25 watts for center channel and 2 Rear Effects. 16 DSP programs.





CDV-W901 CD/LD Player. Dolby AC-3 Laser Disc Player. 2 sided play. Plays LD, CD and CDV discs.



DSP-E390 3-Channel Digital Sound Field Processor. Use as complete add-on to existing stereo system or as processor only. 60 watts per channel for center channel and 15 watts x 2 Rear Effects. 5 DSP Programs.

Yamaha Digital Sound Field
Processing has most assuredly
changed the way the world
listens to its music. Watches
its movies. And we fully expect
the newest generations of this
revolutionary technology to
make the next ten years every
bit as exciting as the last.
For the dealer nearest you,
please call 1-800-4YAMAHA.



The wavelength of the new lasers' red light is only about 15% shorter than the infrared light used for CDs now (blue lasers, which have very short wavelengths, are not yet practical). But that and new optics let DVD makers shrink the pits that carry the data, and the spacing between them, enough to increase data capacity about fourfold. More efficient modulation and error correction increase capacity by half again, letting a DVD store 4.7 gigabytes of data, about seven times a CD's capacity—for openers.

Use of a 0.6-mm plastic substrate, half as thick as that used for CDs, cleans up the optical path by giving the laser beam half as much plastic to work through. A second 0.6-mm substrate is bonded to the back of this, to protect the recording's reflective layer, stiffen the disc, and maintain compatibility between the new players and conventional discs. But the second substrate can also carry data, turning the DVD into a double-sided disc whose capacity has doubled once again, but which must be flipped over to play its second side. (Label information for double-sided DVDs will be on the unrecorded ring around the center hole.)

The short-wavelength laser, new optics, and thinner substrate also make it possible to put two layers of recording on each side of a DVD, raising capacity to 8.5 gigabytes per side (17 gigabytes for a double-sided disc). The outer recorded layer is semitransparent, so the laser can be focused past it to reach the inner layer.

Massive capacity? Not for the DVD's main application, digital video. Getting a single-sided, single-layer DVD to hold 133 minutes of video instead of just 15 minutes calls for massive compression. But by using the MPEG-2 compression scheme, DVDs can even have room for multiple versions of a video program. This will let you match wide-screen movies to your video screen by showing them in letterboxed form, in 4:3 pan-and-scan form, or, if you have a widescreen set, in 16:9 form. DVD can also carry multiple versions of a film, so parents will be able to lock out an "R"-rated version for their kids. DVDs can carry soundtracks and subtitles in multiple languages. Some discs might let you choose camera angles.

What about audio? Right from the start, the DVD standard provides for three digital audio formats. The first is CD-type 16-bit two-channel linear recording (stereo or



Dolby Surround); this can be used with relatively short video programs or even full-length features, though at the sacrifice of multiple-language and discrete multichannel capability. But most sound-tracks will be 5.1-channel Dolby Digital with AC-3 encoding, in our part of the world, at least. (In Europe and other PAL/SECAM markets, the standard compressed-audio format will be two-channel MPEG-2, with Dolby Digital as an option.) The third provision is for playback of MPEG-1 audio, for compatibility with the

CD-V format.

DVD also has potential for audio-only applications. Today's CDs hold enough music (about 75 minutes) to satisfy most listeners, but many audiophiles think they don't hold enough bits. They would like to see the sampling rate and sample size increased and would like multichannel capability—without AC-3, MPEG, or any other form of data reduction. With DVD, we can have it all—if proper standards are set and followed from the beginning.

A group called Acoustic Renaissance for Audio has proposed just such standards for what various proponents call the High-Quality Audio Disc (HQAD) or High-Density Audio Disc (HDAD), as discussed by Ken Kessler in "Mondo Audio" in this issue. A particularly interesting aspect of the ARA proposal is its flexible allowance for "tradeoffs between precision, frequency, bandwidth, number of channels, and playing time." Through these trade-offs, a 93minute disc could carry a 7.1-channel, 24bit program with 48-kHz sampling or eight channels of 16-bit audio at 96 kHz, to name just two possibilities. And an archive disc could carry 472 minutes (nearly 8 hours) of 16-bit stereo with 48-kHz sampling.

As for AC-3, it probably will be all over next winter's CES. But it won't be a buzzword: Within weeks of the 1996 WCES, Dolby Laboratories announced that the system's name will be "Dolby Digital AC-3" for laserdiscs and laserdisc equipment, but for DVD (which is where it should really catch on), its name will be just plain "Dolby Digital."

#### Music, but Not Sound, by Wire

Yamaha plans to distribute music by wire in Japan, but that music will be in the form of MIDI commands rather than recorded sound. Visitors to any of 200 shops in Japan will be able to download MIDI sequences onto floppy disks, for playback on MIDI-compatible home PCs or MIDI sequencers. Signals will be distributed to the stores via ISDN (Integrated Services Digital Network) lines; if such lines ever become common in homes, direct MIDI distribution might become practical.


#### Remote Possibilities

Two multiroom A/V distribution systems that require no new wiring were introduced at the Winter CES this past January. They are similar in principle but connect differently: Elcom's EZ system transmits via your home's AC wiring, whereas the Terk Technologies HomeNetwork will use telephone wiring. Either way, a basic system of one transmitter and one receiver should cost less than \$200. The cost should come down further if either HomeNetwork or EZ gets popular enough that makers of other home electronic devices incorporate the technology in their own equipment.

NEW RECORDING TECHNOLOGIES SUCH AS NOISE SHAPING AND HDCD PROMISE MUCH, BUT DO THEY REALLY LIVE UP TO THEIR HYPE—AND ARE THERE BETTER ALTERNATIVES?



D. W. FOSTLE



n last month's examination of 20-to-16-bit noise-shaping techniques ("19 Bits in a 16-Bit Sack?"), real musical signals record-

ed on practical systems were shown to contain enough noise to swamp the effect of the noise-shaping filters. Recordings with noise floors approaching even the 16-bit theoretical limit, without noise shaping, prove to be rare, and it can be safely stated that the "19-bit equivalent" performance predicted by both digital theoreticians and

D. W. Fostle is the author of The Steinway Saga (Scribner, 1995). His techniques for computer-based measurement of musical signals, developed in researching that book, form the basis of this article. For their technical services in making the test recordings, the author wishes to thank Marc Aubort. Elite Recordings; Jerry Bruck, Posthorn Recording; Keith Johnson, Pacific Microsonics; and Chris Rice. A debt is also owed to pianist Jerome Lowenthal, producer Joanna Nickrenz, and piano tuner Tali Mahanor, who prepared "Penelope" (a.k.a. Steinway Model D, 56 290).

advertising copywriters has not yet been achieved.


If noise shapers as a class are typically defeated by noise in the signals on which they operate, the question arises as to whether their use is otherwise benign. Do these devices alter the musical information that passes through them, or are their operations confined solely, if largley ineffectively, to noise?

To gain insight into the issue, 20-bit "test" recordings were made. Assembled was a high-quality recording system comprising two Schoeps CM-65 microphones with 958 capsules, a Hardy M-1 microphone preamplifier, a Wadia Digital 4000 20-bit analog-to-digital (A/D) converter, and a Nagra D 20-bit digital recorder. With this system, Marc Aubort recorded performances by Jerome Lowenthal, a concert pianist and chairman of the Juilliard School piano department.

The main purpose of the recordings was to document the amazing variety of timbres and musical effects produced by Steinway pianos built over a period of 140 years, but the 20-bit masters also provided material having low noise, a musical dynamic range in excess of 60 dB, a complex reverberant field, and daunting transients. Some piano attacks contained instantaneous energy beyond 20 kHz, and even at moderate levels. "sprays" of energy up to 16 kHz were commonly measured.

#### Noise Shaping or Sound Shaping?

To audit and measure the effects of the noise shapers, I created a 20-bit edited master on a digital workstation and then transferred it back to the Nagra D. Using the Nagra's built-in error-logging facilities, I monitored digital error rates and found



none. I then used the edited 20-bit data, now on tape, as a source to feed each of several noise-shaping devices (a Weiss SFC-1, a Meridian 618, and a Sony K-1203), whose outputs were transferred to a Marantz CD recorder.

The final result was a CD, playable on any system, that contained the various noiseshaped versions of the original 20-bit recording. On audition, I found that the different noise shapers yielded differences in instrumental timbre, reverberation color, and stereo presentation of the piano. As a

#### PHOTOGRAPHS:

#### MICHAEL GROEN

class, the noise shapers tended to "harden" or "brighten" the sound, particularly in the reverberant decay. Though difficult to describe, the effect was similar to that of increasing the area of the performance space covered with plaster or stone and reducing the area covered with wood. The timbral corollary of this is a "brightening" of the piano, particularly in the top two octaves.

That the noise-shaping filter plays a role in these effects can be demonstrated with the Meridian 618, which has several in-

creasingly powerful noise-shaping selections. Moving from the milder to the steeper curves causes a progressive brightening of both the piano and the reverberant field.

The noise-shaping devices also influenced the stereo image, sometimes in unexpected ways. The apparent size of the piano was noticeably smaller with the Sony Super Bit Mapping (SBM) processor than with other processors. This could be described as a more defined image or, if one does not prefer a smaller piano, as a reduction in

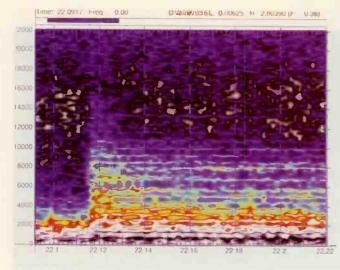


Fig. 1-"Threedimensional" spectrogram of a piano-attack transient after passage through a Sony K-1203 SBM noise shaper. Time is charted horizontally in seconds, frequency vertically in hertz; amplitude is indicated by color (see color key below). Note the slight bulge, or "puff," from the left edge of the attack's vertical structure, between about 6 and 8.8 kHz.

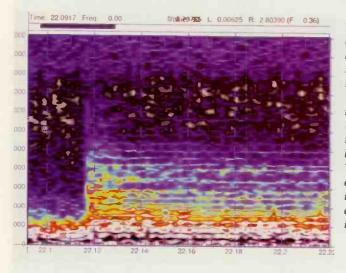
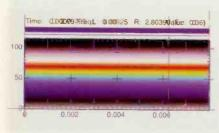


Fig. 2—Spectrogram of the same piano attack in Fig. 1, this time processed through an Apogee UV-1000, which uses the company's UV-22 20-to-16-bit redithering process but no noise shaping. The slight "puff" of energy visible in Fig. 1, ahead of the attack, is absent here.



scale. I also noticed that the Weiss SFC-1 seemed to "push" reverberation toward the speakers when compared with the other noise shapers.

There remained the question of how reproducible these effects would be on other systems in other rooms. To explore that issue, the comparison CD was auditioned through the same digital-to-analog (D/A) converter on two other systems, both owned by audio professionals. Although rendered differently in degree, the effects were sustained. The most robust effects were on piano timbre and the general

brightening of reverberation. Stereo presentation, while consistent in direction, had markedly different scale among the three systems. (And in general, the sonic differences among the noise shapers were much smaller than the variations among the systems on which the recordings were played.)

A specific and measurable case can be seen in Fig. 1, a spectrogram of the piano-attack transient produced after passage through the Sony K-1203 SBM processor. The single, sharply struck mid-treble note, with a peak level 11.9 dB below digital full scale (0 dBFS), pops from a softly played bass figure in Paderewski's Minuet in G. Note the "puff" of energy between 6 and 8.8 kHz prior to the main attack's vertical structure. This manifests itself as something like a click, the reproduction of which was found to depend on the playback system.

On one system the puff was very sharply rendered, producing a sound similar to an

instantaneous digital overload, a clear impossibility given the levels involved. On another playback system a light tick was heard, which could easily be confused with the click of the artist's fingernail accidentally contacting a piano key. On a third playback system the puff emerged as a low-level "thock" sound, which, in that instance, listeners might well have identified as a sticking piano action or as other mechanical noise from the instrument itself.

When the same signal is passed through a processor that doesn't use noise shaping, in this case the Apogee Electronics UV-1000, the puff is absent and there is better overall alignment of the attack transient. The Apogee's reproduction of the attack can be

# Some piano attacks contained 20 kHz, and "sprays" up

seen in Fig. 2. The puff is an artifact produced by the SBM processor and was not present on the master recording when played back directly from the original 20-bit tape. Since each playback system rendered the artifact differently, listeners could easily come to different conclusions as to its cause. Without reference to alternative 16-bit masterings through other processors or a 20-bit original, the listener would not realize the sound was actually created by a noise-shaping process.

Caution is in order, however, with regard to generalizing from these observations. They emerged from experiments with only one class of program material, and a particularly daunting one at that. A signal having less natural reverberation would make it harder to distinguish between the various noise shapers. And the alterations to stereophonic imaging would likely have been reduced, if not obliterated, had more than a simple stereo pair of microphones been used, as is sometimes done even on classical piano recordings and which is the essence of multitrack recording.

It is nonetheless evident that noise shaping can have sonic effects, and those effects may alter not merely the noise floor but other aspects of the presentation as well. Of those detected, the alterations of the piano's timbre and attack transients are perhaps the most important musically. Classical pianists are judged, in part, by their "touch" and their "tone," both of which can be modified by effects such as those introduced by the noise shapers. Since the general tendency of the process is to harden transients and brighten the overall piano sound (the two phenomena are correlated in the instru-

phenomena are correlated in the instrument), it is offset rem

# instantaneous energy beyond to 16 kHz were common.

possible that subtleties of musical meaning or judgments of artistic capacity will be altered. That is not *necessarily* adverse; for example, the effect of transient "sharpening" might be to increase the definition of individual notes in a complex musical passage. But any such aesthetic application of a noise shaper, which effectively transforms it into a very peculiar form of equalizer, is separate from its design goal.

The connection between equalization and noise shaping is not as farfetched as it might seem, noise shapers being a specialized permutation of a larger class of devices that includes equalizers and tone controls. In fact, the well-known tendency of filters to "ring" may possibly be relevant. Since the shapers examined can introduce alterations of 20 to 50 dB in the signal, it seems possible that they may alter transient waveform shapes. I advance this notion not as a finding but as an informal speculation as to the physical cause of some of the phenomena heard. Whatever the reason, however, it appears that noise shapers can, at least under some conditions, "shape" music as well.

#### The Apogee Alternative

One special alternative to noise shaping in converting 20-bit masters to 16-bit CDs

is Apogee Electronics' UV-22 redithering system, incorporated in the company's UV-1000 mastering processor and, more recently, as a built-in function in its 20-bit A/D converter. Apogee reports wide adoption of the UV-1000 in mastering facilities. Intended as a "final step" mastering processor, the UV-1000, like some of the other devices examined, has other capabilities. In the case of the UV-1000, they include DC-offset removal, signal generation, left/right

channel reversal, and an ability to slightly reduce digital signal levels to prevent overload.

In the UV-1000's manual, Apogee says that the UV-22 process "adds an inaudible, high-frequency 'bias' to the digital bit stream, placing an algorithmically-generated 'clump' of energy around 22 kHz." Figure 3

shows the spectrum of the Apogee's output (green curve) in comparison to that of the Meridian 618's "flat dither" (red curve). Until about 14 kHz, the Apogee's noise level is 4 to 5 dB below that of conventional dither. This is generally consistent with Apogee's claim that the process's noise floor is the same as the theoretical 16-bit minimum. By 16.5 kHz the energy in the Apogee's output is equal to that of the Meridian, and the small peak at 19.5 kHz is about 23 dB above the Meridian's noise. A second peak occurs at 20.9 kHz and a third, smaller peak at 21.8 kHz.

Apogee's claim that UV-22 is "not a new flavor of dither noise" is confirmed by Fig. 4, a spectrogram of 1 second of the UV-22 signal. It shows multiple frequency modu-

lations that, over time, tend to center at the spectral peaks of Fig. 3 but vary as much as 1 kHz in either direction. If this signal were conventional random-noise dither, the spectrogram would show only small lacy patterns of blue and white. Underlying this unusual signal is a very complex, statistically based theory (not entirely explained in published papers) as well as extensive listening tests. The question is, does UV-22 work?

The Apogee's noise floor itself, when digitally multiplied 60 dB, had the least unpleasant sound of any of the processors examined. The 4- to 5-dB reduction in noise below flat dither was readily apparent, and

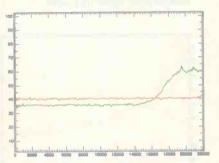


Fig. 3—Spectrum of the Apogee UV-1000 processor's noise floor (green curve) compared with that of the Meridian 618 mastering processor in its "flat dither" mode (red curve). The bulge in the Apogee spectrum at extremely high frequencies results from its concentration of dither energy in the near-ultrasonic range, which reduces noise at lower frequencies. (As on most of the amplitude-versus-frequency graphs, the decibel scale to the left is strictly for evaluation of relative levels and is not based on any absolute reference.)

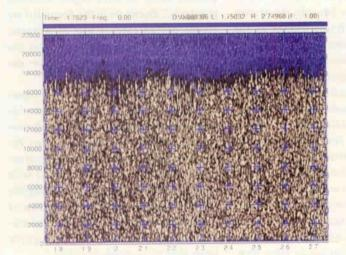


Fig. 4—Spectrogram of the Apogee UV-1000's noise floor. Visible in the band at the top are multiple frequency modulations that, over time, tend to center at the spectral peaks of Fig. 3 but vary as much as 1 kHz in either direction.

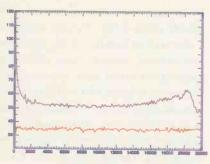


Fig. 5—Spectrum of the noise floor at the beginning of cut 6 on the first Reference Recordings HDCD sampler (purple curve). Shown for comparison is the noise spectrum of a Meridian 618 in its "flat dither" mode, fed by a Lexicon 20/20 20-bit A/D converter with no input signal (red curve).

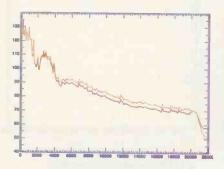


Fig. 6—Spectra of the opening 1.7 seconds from two versions of "Lux Aeterna" on the second Reference Recordings HDCD sampler. The purple curve is for the HDCD version, the orange curve for a version recorded through a conventional Sony 1630 16-bit A/D converter. Note the slight high-frequency rolloff in the HDCD spectrum, starting a little below 2 kHz.

the signal was devoid of the strong "hissy" quality of flat dither. Notably absent were the crackling and frying sounds or the strangely hollow noises produced by some noise shapers. If a noise floor is to be heard, the Apogee's seems the most benign.

The Apogee is notable for what it does not do to music signals. There was no detectable alteration of the piano's timbre or its attack transients. No "hardening" of reverberation was perceived, nor was any stereo image alteration detected. In sum, the Apogee UV-1000 seems to go about its word-length reduction chores in a minimally intrusive manner. As with the other processes, however, caution is urged in generalizing these observations to other types

of program material and other recording techniques.

#### HDCD (Unplugged)

Apogee's UV-22 is a low-profile process. Although there is a UV-22 logotype, it is rarely, if ever, seen on CDs, and few people outside the trade seem to know of its existence. Precisely the opposite is true of Pacific Microsonics' HDCD, or High Definition Compatible Digital, process. Prestigious publications such as The Economist ("uncannily realistic"), Fortune ("captures important aural cues"), and The New York Times ("fully flowered music") have covered HDCD. Specific information about how the process works is in short supply,

Elsewhere in the patent document it is claimed that "signals lacking the encoding process [that is, conventional CDs] are provided some overall enhancement." In sum, according to these claims, everybody wins, and more than compatibility is provided. Play an HDCD disc in your car, and it will sound better. Play a conventional CD through an HDCD decoder, and it will be better too. But best of all is supposed to be the combination of HDCD encode and decode, with its promise of "increased apparent bandwidth and resolution" and an implied 19- or 20-bit dynamic range.

To summarize the dense aggregate of techno-speak and legalese in the 88 pages of the international patent document, which

> claims, it appears that there are a number of methods by which HDCD may operate on an incoming music signal.

> > The first of these is

includes 107 specific 0\_0 00000

but a document filed by Pacific Microsonics and published under the Patent Cooperation Treaty gives some insight into HDCD. The system's principal benefits are claimed to be "ultra-low distortion" and "improved apparent resolution" while maintaining compatibility with standard CD players. "The overall system of the invention," states the international application, "makes possible a more accurate reconstruction of the original analog signal than would have been possible using the same digital recording standards." Elsewhere in the document are claims of "an extra 4 bits of dynamic range" and "better spatial sense and less brittleness" as well as improved "inner detail perception."

The "smart optimization" techniques used in HDCD are also claimed to provide "improved sonics for portable and automotive playback when not decoded." That, Pacific Microsonics says, is because "conventional decoding. . .yields a signal with slightly less dynamic range and only slightly higher background noise." But, because of "lower quantization and slew induced distortions," the music will "sound equal to or better than an unencoded product."

boosting low-level signals and attenuating peaks. This compress-during-recording, expand-during-playback function of HDCD appears conceptually similar to conventional compander-based analog schemes (such as Dolby and dbx noise reduction), but it is also stated that the process reduces distortion.

Amplification of low-level signals during HDCD encoding is claimed to "maintain a minimum LSB [least-significant bit] dither-like activity" that reduces distortion.

### The noise shapers or "brighten" particularly in the

It is also asserted that the higher average recording levels permitted by peak compression further reduce distortion, albeit at the cost of increased distortion on "infrequent" peaks. Whereas conventional noise reduction usually relies on fixed and known signal levels for both the encode and decode operations, HDCD tells the decoder how to vary its gain via a code embedded in the least-significant bit as a part of a pseudorandom dither noise. The gain increase on low-level signals helps conceal the code insertions, which for classical music are said to last for about 1 millisecond and occur several times per second "at most."

It seems that the codes can, at least potentially, control at least two other HDCD functions. One of these is filter shape during playback. The document lists three types of interpolation filters—one for highlevel signals, another for low-level signals, and a third for transients. The HDCD decoder, if this function is implemented, switches between filter types according to signals in the control code. Pacific Microsonics claims that this technique removes the need to "compromise" filter design and that both "extended high-frequency response" and "improved transient settling" are obtained.

A third potential operation of HDCD is "wave synthesis." When the HDCD encode processor detects a waveform with distortions "known to occur at the reproducer," another waveform can be substituted. The new waveform is either looked up in memory, amplitude scaled, and then substituted, or, alternatively, data is sent via the control subchannel to enable the HDCD decoder to synthesize the signal. The "restructured" waveform is said to have more data points and therefore reduced distortion. Pacific Microsonics says the wave-synthesis feature is not used now, however, as it was found to be unnecessary.

It is clear that HDCD potentially involves very large amounts of signal processing.

### tended to "harden" the sound, reverberant decay.

Most of this appears to occur during encoding. The encoder incorporates an A/D converter running at an 88.2-kHz sampling rate and generating 24-bit words, 20 bits of which are devoted to the audio signal. Its output feeds a buffer memory that stores the signal while the encoding logic analyzes

for its salient characteristics. Another system performs the actual HDCD operations, such as compression, and then generates the control codes that are embedded in the output signal.

At the receive end, a Pacific Microsonics LSI chip, which includes a digital interpolation filter along with the decoder, performs the "conjugate" operations, thereby producing a signal incorporating whatever improvement the entire process provides. Independent of its HDCD decoding capabilities, the Pacific Microsonics PMD-100 chip is considered by some to be a very good filter that is adaptable to many D/A converter designs, and it is now used in equipment from roughly three dozen manufacturers. Those desiring HDCD should budget a substantial sum, as the average retail price of 42 D/A converters using the HDCD chip is now about \$3,200, with a high of \$15,950 and a low of \$599. An outboard converter is almost a necessity, as only six integrated HDCD players—with an average price of more than \$2,700 and none below \$1,995—were available in late 1995.

Beyond the cost issue is the fact that HDCD-encoded program material is still scarce. That is at least partly because there was no commercially available version of the HDCD encoder until recently. Consequently, most HDCD recordings have come from the San Francisco-based Reference Recordings label, with which Keith Johnson, one of the HDCD developers, has long been associated.

Reference Recordings has released two HDCD samplers containing examples of recordings made in the format. Since almost all of that material was originally captured on an analog tape deck without noise reduction, the recordings themselves tend to be somewhat noisy. This is seen in Fig. 5, which shows the quiescent noise floor for about a quarter of a second at the beginning of cut 6 on the first Reference Recordings HDCD sampler (RR-S3CD), Mike Garson's version of Miles Davis's "All Blues" (purple curve). The plot was made directly from the digital signal on the CD, ported into a Silicon Graphics computer workstation. Shown for comparison is the noise spectrum from a Lexicon 20/20 A/D converter feeding a Meridian 618 processor, presented in last month's measurements, with the 618 set to "flat dither" (red curve).

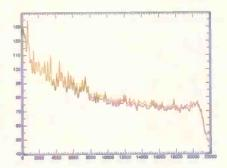


Fig. 7—Spectra from alternative masterings of "Moonglow" on the second Reference Recordings HDCD sampler. As in Fig. 6, the HDCD version (purple curve) rolls off slightly above about 2 kHz relative to the Sony 1630 version (orange curve).

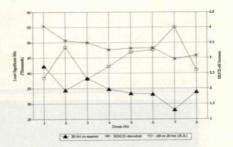


Fig. 8—Peak levels, in LSBs (left scale), of eight drum hits from two masterings of Jimi Hendrix's "Gypsy Eyes," one a conventional 20-to-16-bit remastering, the other an HDCD remastering. A third curve plots the energy difference between the two, in decibels (right scale).

In the region of greatest aural sensitivity, roughly from 3 to 5 kHz, the noise in the Garson recording is 17 to 18 dB above the noise floor of the Lexicon/Meridian combination. That's equivalent to about 3 bits of resolution. Had the original recording been made digitally, roughly similar noise levels would have been produced by a 13-bit analog-to-digital converter.

Also seen in Fig. 5 is HDCD's use of dither, possibly of a high-pass form but definitely noise. The dither accounts for the rise in the noise floor beginning at about 13 kHz. Since Pacific Microsonics claims in its patent papers that dither "creates new distortion," its presence on these and other HDCD recordings is as interesting as it is enigmatic. This, however, is only the first of a number of surprising behaviors by the HDCD process.

Notwithstanding the relatively high noise levels and the very strange shift in piano

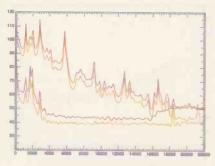


Fig. 9—Spectra for the "heads" (upper pair of curves) and "tails" (lower pair) of a high-treble piano note. The purple curves are for the HDCD-encoded version, the orange curves for an unprocessed 16-bit recording of the same event.

perspective that occurs in the first part of the recording, the Garson "All Blues" is a sonic confection with plump but not overbearing bass, well-delineated brushwork, and a large (though still crisp) saxophone sound. If there is a "process" at work here, it is difficult to detect it.

A word is in order about the influence of D/A converters on this recording. The reference converter—an Apogee DA-1000 that is widely used in professional recording, mastering, and some instrumentation applications—has no HDCD-decoding capability. It produced a particularly pleasing rendition of the Garson. When played through two different HDCD-capable converters, one from Proceed and another from EAD, and with sound-pressure levels adjusted for equality in the opening bars, the presentation turned out to be audibly different.

In comparison with the Apogee, both HDCD-equipped converters sounded rolled off in the high treble—particularly evident in percussion—and, at the same time, the Garson recording took on a "wetter," more reverberant quality, as if the walls of the space in which it was recorded were moved back and the microphones placed further from the musicians. It is a personal matter as to which presentation is preferred, but the difference is distinct.

In a separate test I found that this difference was due in part to the characteristics of the PMD-100 chip, not as a decoder but as an interpolation filter. Through the courtesy of Madrigal Audio Laboratories, a demonstration was mounted in which the same Mark Levinson No. 30.5 D/A converter was alternately fitted with an NPC filter chip and the PMD-100. With conventional recordings and precise level matching, the

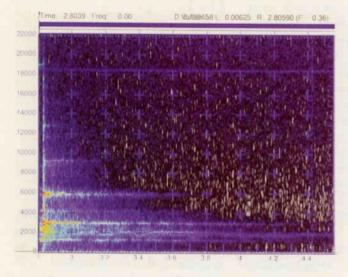


Fig. 10—"Three-dimensional" spectrogram of the unprocessed 16-bit recording of the entire piano note depicted in Fig. 9.

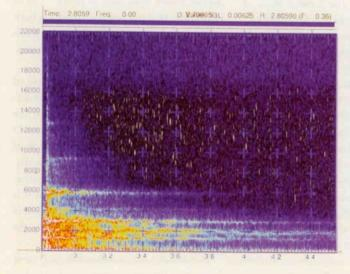


Fig. 11— Spectrogram of the HDCD-encoded rendering of the piano note. Note how the tails of the partials are lengthened and intensified.

# The HDCD rendering "wetter," and both the and its timbre

PMD-100 exhibited a different high-treble characteristic. Whereas the NPC filter had a certain "glisten" or "edge" when presenting choral voices and strings, this effect was absent when the Pacific Microsonics chip was installed. In comparing the Apogee to either of the HDCD-equipped D/A converters, playing conventional recordings, the alteration of treble was more pronounced and was particularly apparent on the ride-cymbal figures common in jazz recordings. Potential adopters of the HDCD technology, particularly those with single-box CD players that are sometimes "bright," should carefully audition HDCD decoders to ascertain that their performance on conventional recordings suits their taste and system characteristics. The HDCD-capable converters I auditioned have, to my ears, an inclination toward the mellow.

Given the current paucity of HDCD titles (and even if HDCD is wildly successful, encoded discs will be a small fraction of the total catalog for many years to come), the issue of the rendering of conventional recordings is certainly pertinent and largely a matter of personal taste. With regard to HDCD itself, the issue is more clearly one of performance. The record there might be described as mixed, all puns intended.

A second Reference Recordings sampler (RR-905CD) contains HDCD versions and conventional Sony 1630 masterings of the same performances. I examined two of these, again by the all-digital method. The spectrum of the opening 1.7 seconds of "Lux Aeterna," a choral work from tracks 12 and 13, is seen in Fig. 6. In this section, peak levels nearly match, with the Sony 1630 version (orange curve) having a slightly higher peak level (+0.24 dB), measured in LSBs. Observe that at 1 kHz, the energy in the two versions closely matches, but as the frequency rises, the curves diverge. By 9 kHz the HDCD version is 3 dB down relative to the Sony 1630 version. That difference is maintained to about 18

# was noticeably sustain of the piano were altered.

kHz, where the HDCD curve starts to rise slightly; by 21 kHz it is up 1.7 dB relative to the 1630 curve. This rise at near-ultrasonic frequencies is probably due to dither noise. Except for that rise, the signal spectrum of the HDCD version of "Lux Aeterna" appears to have a substantial rolloff that begins before 2 kHz (roughly three octaves above middle C) and continues far into the range of musical partials. Comparative listening with both HDCD and conventional converters, as well as with two single-box CD players, demonstrated that the spectral difference was readily apparent in all cases.

On another pair of tracks from the Reference Recordings sampler, alternative masterings of "Moonglow," the HDCD version's peak level measures 0.4 dB higher at the piano/percussion "hit" that begins the track. I also found a rolloff similar, but not identical, to the one on the "Lux Aeterna" cut, as seen in Fig. 7. At 2 kHz, the energy in the HDCD version is 0.1 dB below that in the Sony 1630 version, descending to -2.6 dB at 6 kHz. After rising slightly, about 0.3 dB on average, the HDCD signal is again

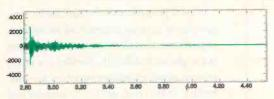


Fig. 12—Energy-versus-time plot of the unprocessed 16-bit recording of the piano note, as depicted in Figs. 9 and 10.

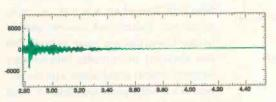


Fig. 13—Energy-versus-time plot of the HDCD-encoded recording of the piano note, as depicted in Figs. 9 and 11.

down 2.5 dB at 13 kHz. As in the case of "Lux Aeterna," there is a sharp rise at extremely high frequencies.

Once again, the difference in the spectra of the two versions was easy to hear through a variety of converters. Among the discernible effects of the HDCD process was an alteration in the timbre of the trumpet solo and a shift in the position of the piano. Apparent reverberation grew greatly, and the position of the trumpeter moved back with respect to the rest of the ensemble. These effects were audible in both conventional and decoded playback. A general and further darkening of the sound field occurred when the recording was played back through an HDCD converter on four otherwise entirely different systems.

In a demonstration conducted by Pacific Microsonics with the "Moonglow" tracks, a distinctly concave sound field was created by the HDCD version: The horn ensemble was forward and roughly at the longitudinal axis of the speakers, while the trumpeter seemed far to the back. The Sony 1630 version did not exhibit this "warpage." Although an interesting presentation, the HDCD "Moonglow" violates convention, which usually has the soloist in front. The measurable reduction in treble energy on this recording is probably the prime cause of the imaging changes relative to the standard track.

Another HDCD comparison is possible between a European HDCD release of Jimi Hendrix's *The Ultimate Experience* (Polydor 517 235) and a conventional, 20-bit-mastered domestic version (MCA MCAD-10829). Detailed analysis is confounded by both a speed difference (the HDCD being slower) and a po-

larity inversion. In comparison to a third, older version, *The Essential Jimi Hendrix* (Reprise 9 26035), the HDCD release again appears inverted but is of similar speed on the track examined, "Gypsy Eyes." Subjectively, both the HDCD and the "20-bit" CDs are substantial improvements over the older release. The reason is unclear, but there is a slight rolloff above 12 kHz, as well a small bass boost, in the oldest version.

Right from the start, the HDCD rendering of "Gypsy Eyes" delivers a subjectively startling presentation of Hendrix, whether decoded or not. One reason is found in Fig. 8, which shows the peak levels, in LSBs, for the first eight drum figures (a bass drum and hi-hat combination in which the bass drum naturally dominates the peak measurement). The data was taken from the balanced analog outputs of an HDCD-capable Proceed Digital Audio Processor (D/A converter), converted again from analog to digital by an Apogee AD-1000 running in 16-bit mode and transferred to the computer. There were substantial differences in both peak and relative levels.

On the first beat (reading the difference curve against the right-hand scale of Fig. 8), the HDCD version is 2.3 dB higher than the 20-bit-mastered version. This difference grows to 3.3 dB on

the second beat, drops by

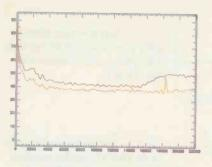


Fig. 14—Noise floors of HDCD-encoded and unprocessed 16-bit recordings (purple and orange curves, respectively).

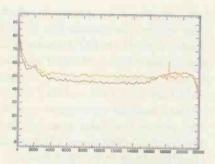


Fig. 15—Noise floors of decoded HDCD and unprocessed 16-bit recordings (purple and orange curves, respectively).

about 1 dB, and then climbs to a 4-dB differential by the seventh event. The eighth "hit" drops back to a 2.6-dB advantage for HDCD. The increased level is probably one reason for the subjective power of the HDCD version of this track. Since the relative level keeps changing, it is impossible to make a level-matched comparison.

If one thinks of the shapes of the 20-bitmastered and HDCD curves (which read to the left-hand scale in Fig. 8) as musical indicators, it is clear that there is a rhythmic difference between the two versions. This is most apparent at the second and seventh events, but the overall shape of the curves is also different. As to which of these is "correct," the answer is unknowable: Both may have been subjected to other processes. It seems, however, that in the HDCD mastering the engineer may have taken advantage of the "gain interplay" features of HDCD, in effect using it creatively. The "oldest" version of "Gypsy Eyes" (not shown) yielded yet a third set of levels. The philosophically or musicologically inclined may wish to ponder the question: What did drummer Mitch Mitchell really play?

#### The Ultimate Comparison

As you probably have recognized by now, analysis of existing commercial recordings, even those released for formal comparison, is fraught with difficulty. Needed is a stable process in which known variables are controlled. To that end, an HDCD encoder and Pacific Microsonics personnel ventured to New York City, where a superb recording venue was rented and concert pianist Jerome Lowenthal was again engaged. We also obtained an exquisite 19th-century Steinway concert grand, along with the services of a concert-piano technician. A small platoon of engineers with a large complement of equipment was in attendance, along with me and both the Editor and Publisher of Audio.

The purpose of the exercise was to obtain directly comparable master recordings, all fed simultaneously by the same microphones and microphone preamplifier. Master media comprised a Nagra 20-bit digital recorder, an HDCD encoder feeding a 16bit Sony DAT machine, a Stellavox professional 16-bit DAT deck, and two analog recorders, one a Studer 1-inch transport with custom tube electronics designed by Tim de Paravicini and the other a standard Studer quarter-inch, solid-state model. (A CD containing all versions of this comparison recording will be offered to Audio readers in the near future for evaluation on their own systems.)

I later made measurements comparing the digital information in the HDCD-encoded and 16-bit Stellavox recordings. (This was straightforward and avoided any need to process a 20-bit recording.) In listening to the two recordings, I noted the most marked differences at relatively low levels, particularly when using the Apogee D/A converter. With respect to the Stellavox DAT, the HDCD rendering of passages in the region of -20 dBFS was noticeably "wetter," and both the sustain of the piano and its timbre were altered. The first impression was similar to that created by the "rolled-off" HDCD tracks on the Reference Recordings samplers, particularly with respect to the sense of greater reverberation. In this case, however, no high-frequency rolloff was apparent, as short-interval measurements of the signals yielded essentially similar spectra on typical events when adjusted for level.

Refer to Fig. 9 for the likely solution to the mystery. The upper pair of curves shows the spectrum of the HDCD rendering of the "heads" of two high treble notes (purple curve) and just below it the DAT rendering (orange curve). This event is "out in the open" and sustains for about 1.75 seconds. At all of the many points measured, there is a 5-dB differential, ±0.1 dB, which is reasonably linear for the comparative deviations of two separately recorded signals.

Now examine the lower pair of curves in Fig. 9, the spectra of the "tails" of the same event over a period of 330 milliseconds. Here deviations at the peaks range from 9.5 dB at 1.25 kHz to 8.7 dB at 2.85 kHz. By 5.8 kHz the HDCD signal is into the noise floor, which is about 5 dB above the DAT noise floor until the HDCD dither starts pushing it further up at about 16 kHz. (The 6-dB spike in that DAT signal at 18.3 kHz is a recording artifact rather than part of the signal.) What this indicates is that HDCD raises the tails of musical events dynamically and probably introduces a time-varying frequency and amplitude response. Implied by this behavior is the ability to distinguish signal from noise, which might possibly be done by autocorrelation. In any case, this

HDCD is the

and obvious of the

example shows that HDCD encoding materially alters signal dynamics in audible ways. Listeners are invited to decide for themselves if this is an acceptable trade-off for the claimed HDCD benefits.

Figures 10 and 11 are full "three-dimensional" (time, frequency, and amplitude) spectrograms of the straight 16-bit DAT and HDCD versions of the entire event. You can see the tendency of HDCD to lengthen and strengthen the tails of the partials. The partial at 5.8 kHz, for example, is about a quarter of a second longer in the HDCD recording than in the unencoded DAT recording. Substantial increases in the low-level partials are also evident; locally, these variations can exceed 10 dB between the two signals.

The energy-versus-time plots (all frequencies summed) corresponding to Figs. 10 and 11 are shown in Figs. 12 and 13. Interestingly, there is little difference except in the tails. Without knowing the behavior of HDCD, one might attribute the fattened tail on the plot to the roughly 5-dB difference in large-signal amplitude.

Decoding does improve HDCD's behavior. The curves in Fig. 14 show the relative quiescent noise performance of undecoded HDCD and the straight 16-bit recording. In this condition, HDCD's measured noise is clearly higher (typically between 5.7 and 4.5 dB from 3 to 5 kHz and dropping slightly, to between 4 and 5 dB, from 7 to 15 kHz, after which the floor rises because of HDCD's dither). But since HDCD's companding action raises the recorded level by about 5 dB at low to moderate inputs (-20 dBFS or below), an undecoded HDCD disc can still have a signal-to-noise ratio roughly equivalent to that of the conventional 16-bit recording.

The curves in Fig. 15 indicate the comparative noise levels for the same recordings but with the HDCD segment decoded. This data was captured by taking the balanced analog output of the Proceed D/A converter

most aggressive

processes examined.

and taking it back to digital with an Apogee AD-1000 A/D converter operating at 16 bits. (To keep the Apogee converter's own noise from confusing the measurement, I used its gain controls to raise the input level about 13.5 dB.) The curves show the quiescent noise of decoded HDCD is below that of the straight 16-bit recording, which suggests that the process is providing some noise-reduction effect. But whereas the undecoded HDCD signal was 5 dB above the straight 16-bit level, the decoded HDCD signal is 1 dB below the 16-bit when measured at the same point. Although the signal level swings 6 dB between the two formats, the noise level drops somewhat less.

A MASA MASSON OS

At 4 kHz the noise of HDCD is about 4 dB lower than the straight 16-bit; at 5 kHz this difference grows to 5 dB in favor of HDCD and then drops to about 4 dB until 11 kHz, where it again approaches 5 dB. Even given potential differences introduced by the decode to analog and return to digital, it does not appear that HDCD provides a large noise advantage over conventional 16-bit recording on this program material, even with an exceptionally quiet source such as that provided for the test recordings.

The significance of that fact becomes evident when you consider that the test recordings are substantially quieter than any material yet released in HDCD. This implies that HDCD is not getting much closer to true 18- or 19-bit equivalent performance than the noise shapers. At least in part, that is because HDCD is no more able than other processes to overcome the limitations of hall, microphone, and microphone preamplifier noise.

# The Bottom Line

It is clear that HDCD encoding audibly changes the spectra and envelopes of piano tones. Decoding the signal largely eliminates this problem, however, which is to say that the levels within spectral peaks on the heads and tails of notes are the same (within about 0.5 dB) in decoded HDCD recordings and conventional digital recordings of the same passages. Examination of the spectrograms for the two signals

also reveals much greater similarity after decoding of the HDCD version. (These spectrograms are not shown because the dif-

ferences are so small that they would probably be obliterated in reproduction.)

Decoded or undecoded, HDCD has a signature sound, some portion of which is attributable to the encoding process, the rest to the decode side and, particularly, to the sound of the digital filter incorporated in the HDCD chip. Perhaps this characteristic follows from a certain reverence for analog on the part of HDCD's designers. Of all the processes examined, HDCD is the most aggressive and obvious in operating on the incoming signal. Pacific Microsonics undoubtedly would say that such operations are necessary to overcome the limitations of the digital medium. There is no

clear evidence to support such a claim, however, at least in the test recordings or other material currently available, and the nature of the process raises other issues.

In particular, there is the matter of undecoded playback. The way in which HDCD operates on a piano signal has strong musical implications. The rate of sustain, which is altered by HDCD in the example presented, has been the subject of intense development by piano makers for two centuries or more. The "singing" quality for which some pianos are renowned emerges during sustain, and artists modify sustain through subtle manipulations of the piano's pedals. Measurable modification of sustain, whatever its motive, is not likely to yield a faithful reproduction of either the instrument or its use by artists who create refined performances in any genre.

The effect seen and heard on the grand piano is probably not confined to it. Any instrument that continues to sound after it is struck-be it a plucked string on a violin or guitar, a drum, a cymbal, or a vibraphonehas a characteristic decay that is probably susceptible to modification by HDCD. When altering such signals, the process also modifies the associated reverberation. That may possibly account for at least some of the tendency for HDCD recordings to sound "wetter" than conventional recordings. For those who prefer a recording style built around large spaces and a relatively distant perspective or who believe analog recordings are somehow "richer" than digital recordings, HDCD may well be deemed an aural success. If, however, the criterion is accurate reproduction of a musical event, then HDCD's signal-processing operations are less successful, particularly when they're not decoded.

Most remarkable, though, are the wide spectral variations evident among various recordings that are all claimed to represent "good" sound. The 15-kHz energy found in the cymbals on the Super Bit Mapped Sony Mastersound Kind of Blue and the HDCD version of "Moonglow" might easily differ by 15 dB or more. Digital technology is clearly being used to serve greatly varying aesthetic objectives and preferences. And if SBM and HDCD represent the future, or perhaps alternative futures, the traditional canons of recording and high fidelity are in need of revision.

# EQUIPMENT PROFILE

EDWARD J. FOSTER

# HARMAN KARDON CITATION 7.0 A/V PREAMP/PROCESSOR





Harman Kardon has been introducing some impressive products in its upscale Citation line, the flagship of which is the Model 7.0 A/V preamp/surround processor. According to the company, the 7.0 is the culmination of more than three years of intensive research and development and incorporates the most recent versions of Jim

Fosgate's movie and music modes. Among these Fosgate innovations is a new "six-axis" technology, which derives a pair of stereo-like surround channels from Dolby Surround's mono surround track. Fosgate, for those who may not know, championed surround sound well before there was such a thing as Dolby Surround and, over the years, developed a number of highly acclaimed surround sound processors under the Fosgate•Audionics label.

The Citation 7.0 is so novel that I don't expect to be able to describe it fully here. The owner's manual runs some 125 pages, which gives you an idea of its complexity. Fortunately, it is well written, and the 7.0's microprocessor and on-screen menus are designed adroitly enough to make the system usable in reasonably short order—even if mastering its potential takes some time.

The 7.0 accepts eight audio/video inputs. Four connections can be in S-video or composite-video form; the remaining four video connections are in composite form only. You can record composite- or S-video signals on two recorders, and both main and auxiliary video outputs also are carried on composite- and S-video jacks. In addition to stereo audio feeds for each recorder, there are line-level outputs for the main front and center channels, for stereo and mono subwoofers, and for two sets of surround channels (side and rear). If Citation's

Dual-Drive dipole speakers are used in the surround channels, both sets of surround outputs are used, and the speakers switch between bipole and dipole operation under the 7.0's control. Which outputs are active and which are not is determined during initial setup, when the microprocessor is programmed. On the rear panel are 42 gold-plated RCA jacks for the audio and composite-video inputs and outputs; the S-video connectors are base metal. A calibration microphone, supplied with the 7.0, plugs into a rear-panel jack.

Three trigger outputs are provided: One to control room lighting, another to raise and lower a projection screen, and a third to activate compatible Citation power amplifiers. (Interface boxes are usually required to control screen motors, room lighting, et al.; the necessary switching interfaces are built into some Citation power amps.) The projection-screen trigger can be programmed to activate whenever the Citation 7.0 is on or only when specific inputs are selected. A "Custom Install" menu (which contains specialized commands for complex programming of trigger signals) is provided but is accessible only to specially trained dealers and installers. An RS-485 bus jack provides an expansion port for such options as multiroom controllers and external multichannel digital audio decoders, which Citation may introduce in the future.

The Citation 7.0 has two power switches: a master switch on the rear panel, which is normally left on, and an activating switch on the front, which brings the system to life. Although the 7.0 can be operated from its seven front-panel buttons (which select surround mode and source, raise and lower volume, and toggle muting on an off), operation is easier from the remote. With the remote, you can call up any of the eight sources, the eight factory-set surround modes (Dolby Pro Logic, THX, "70 mm,"

Dimensions: 17½ in. W x 5¼ in. H x 14½ in. D (44.5 cm x 13.3 cm x 36.8 cm).

Weight: 18 lbs. (8.2 kg).

Price: \$3,950.

Company Address: 26046 Eden Landing Rd., Suite 5, Hayward, Cal. 94545; 800/787-6766.

For literature, circle No. 90


Photos: Michael Groen

# Details, details...



Every detail of THIEL loudspeakers, from the shape of the driver diaphragms to the construction of the form-follows-funct on cabinetry, is thoroughly engineered with innovative design techniques and premium materials to provide the highest level of sonic realism and an extraordinary musical experience.

For music and home theater sound systems.



THIEL speakers are carefully hand crafted in these and other custom finishes from the world's finest woods.



\$1,350 to \$12,300 per pair

# THIEL

Ultimate Performance Loudspeakers

Call or write for our 32-page full-line brochure, review reprints, and the name of your necrest **THIEL** dealer. **THEL** • 1026 Nandino Boulevard, Lexington, Kentucky, 40511 • Telej hone: 606-254-9427

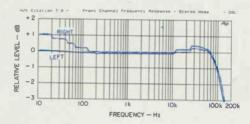


Fig. 1—Front-channel frequency response, stereo mode.

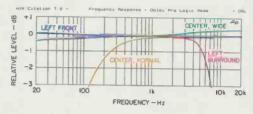


Fig. 2—Frequency response, Dolby Pro Logic mode.

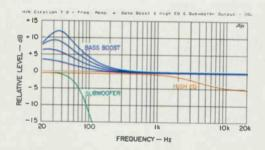


Fig. 3—Effects of bass boost and "High EQ" and response of subwoofer output.

"6-Axis," classical, "Jazz," "Rock," and "Mono"), and four surround modes that you can configure. Needless to say, the remote controls power, volume, and muting. It also permits you to revert the system to factory parameters ("Reset"), switch in equalization, and disable surround processing ("Stereo Only"). For equalization, your choices are "Bass EQ" (in four steps) and "High EQ" (THX-like front-channel reequalization for use in modes other than Home THX).

The remote has a switch for a sibilance filter ("SIB. Filter"), which reduces leakage of center-channel dialog to the surround channel, and a panorama circuit ("PAN."), which widens the soundstage and creates a wraparound effect. (Neither function is available when you're using Pro Logic or Home THX processing.) A "Center Speaker" button turns that channel on and off,

chooses between center-normal and center-wide operation, and enables you to boost center-channel level by 4 dB.

The remote's "Venue" button controls surround-channel DSP. Your choices are "Night Club," "Cinema," "Concert Hall," "Stadium," and a "Custom Venue" mode that you can configure. The remote's "Panel Dim" key turns off the front panel's vacuum-fluorescent display and its steering-logic and input-level indicators. The display wakes up for a few seconds when you press any remote-control key and then goes back to sleep.

The owner's manual refers to some of the remote's controls as "direct access functions," since each of these buttons performs a specific function. Other buttons on the remote are referred to as "menu call functions," which bring up menus, and "navigational controls," which you use when you're making choices. Four of the navigational controls are directional arrows that move an on-screen cursor. Another, "Select," lets you choose control options or advance to the next menu level. "Cancel" aborts changes to the current menu, and "Exit/OK" confirms a selection and exits the current menu.

Of the remote's four menu call buttons, "System Setup" is of primary importance. Using its menus and submenus, you can program the microprocessor for the sizes and types of all your loudspeakers, the number of subwoofers you have in your system, whether you're using a center-channel speaker, whether you have one or two sets of surround speakers (and whether they're direct radiators, Home THX dipoles, or Citation's Dual Drive types), and so forth. With the second option in the "Speakers" menu, you can calibrate and balance levels automatically or manually. The third option calls up submenus for instructing the microprocessor how far your listening position is from the center speaker and each surround speaker. Based on the information you've entered, the Citation 7.0 automatically sets itself up for your viewing room and speaker arrangement.

So far, I've discussed only the first level of the "System Setup" menu; I'll not discuss the other options in such detail. Suffice it to say that the "Video CONFIG" menu selects the way video is routed from the 7.0 to your TV, while other menus enable you to personalize the system with your name and to lock and reset settings. You can check the setup status on-screen by tapping "System Setup" once and exiting the menus without changing them.

With the remote's "Options Set" menu button, you can review such settings as how the two record output circuits are set up, which video output (or both) will carry the on-screen messages, the front-panel display's brightness level and time-out period, and the volume level at power on. You can change the options as desired and even defeat the subwoofer output if you don't want to use your subs when you're listening in stereo.

The remote's "Source Edit" menu button lets you check and customize the settings automatically selected for each input source. It gives you control over input level and balance, each adjustable manually or automatically. You can choose to display on-screen warnings, select the background color for on-screen displays, configure and customize the projection-screen trigger for each source, and customize the name of each source.

AS MUCH FOR
MUSIC CONNOISSEURS
AS IT IS FOR
CINEMA AFICIONADOS.

The remote's final menu call button, "SURR. Mode Editing," is covered in the manual's "Advanced User Operation" section. I think I'll let you find it there yourself, because fully describing its possibilities will open Pandora's box. With these menus you can program the surround DSP almost from scratch and adjust it for room type, size, and acoustical brightness and reflectivity. You can choose among low-pass filter cutoffs for the surround channel and even change the speed of the steering logic. Fortunately, the manufacturer tells you how



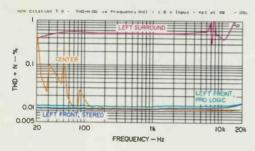


Fig. 4—THD + N vs. frequency.

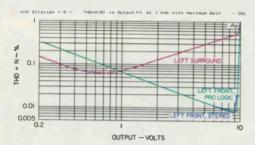


Fig. 5—THD + N vs. output.

the system is set when it leaves the factory, which gives you a road map if you find you've strayed too far.

## Measurements

I tested the Citation 7.0 rather fully in its stereo and Dolby Pro Logic modes but checked only surround-channel noise in the other surround modes. For the most part, the readings in "Measured Data" and in the graphs were taken on the left channel, with the factory settings for gain and seating distance. Except for the test of subwoofer frequency response, I set the system up as if no subwoofer were used. I switched the center channel to the appropriate mode for each particular test I was running and set up for Home THX dipole speakers in the surround channels. The volume was set to "48," the Home THX reference point.

Frequency response in stereo is shown in Fig. 1. I have no explanation for the stair-case-like curve shapes (especially noticeable on the right channel). But even worst-case response within the audio band, for the right channel at 20 Hz, is up less than a decibel, which I guess is reasonable. The -3 dB points are well beyond the audio band, below 10 Hz (the bass limit of the measurement) and at 130 kHz.

Figure 2 shows frequency response in Dolby Pro Logic mode, plotted on the same scale as Fig. 1. The response of the left front

channel is flatter here than in stereo. In the center-wide mode. there's an overall tilt in the response that amounts to a 0.35-dB boost at 20 kHz and an equal cut at 20 Hz. In the center-normal mode. which you would use with small center speakers, the treble rise does not appear and all bass below 110 Hz is shifted to the main front speakers. Surround-channel frequency response parallels that of center-wide response in the bass and midrange; it then rolls off sharply above 7.5 kHz, as dictated by Dolby Labs standards.

Figure 3 again shows front left frequency response, this time with a more compressed scale so that you can see the effect of "Bass EQ" when it's set to its four boost options (+3, +6, +9, and +12 dB). There's a close match between the

settings and the maximum boost each setting yields. However, each 3-dB increase in boost slightly raises the frequency at which the boost peaks, too. I expect this is purposeful, since it's dangerous to apply excessive boost in the infrasonic region.

In Fig. 3, I've included a frequency response curve taken with "High EQ" switched in. This setting is automatically activated when Home THX processing is selected but can also be applied when the 7.0 is in other surround modes. The curve meets Home THX re-equalization standards reasonably well, although its initial slope could be somewhat steeper. I have also included the response taken at the subwoofer output; it is down 3 dB at 60 Hz and is about –8 dB at 80 Hz. As the THX standard demands, the curve has a slope of 24 dB/octave.

Figure 4 shows total harmonic distortion plus noise (THD + N) versus frequency, in Dolby Pro Logic mode. This set of curves was taken using a 1.5-volt input and a volume setting of "48." I also ran curves using a 0.5-volt input and a volume setting 12 dB higher. The THD + N was higher in the front channels with the lower input level and the higher volume setting but was lower in the surround channels. However, since the readings at the high volume setting were more noise than distortion, I have not included those results. Either way, distortion

in the front channels is unusually low for a Pro Logic processor.

I measured distortion versus output at 1 kHz, using various volume settings. It soon became clear that the maximum output level was limited by input overload, not by output-stage clipping, and that all channels overloaded at pretty much the same point. Thus, Fig. 5 reflects performance with the volume set to maximum but does not include a curve for the center channel. Obviously, there's more than enough output to drive even the least sensitive power amplifier into clipping.

With the factory gain settings, input overload occurred at 2.27 volts, which is typical of many processors. Although this level is usually considered adequate, it's actually somewhat marginal because the D/A converters in some new laserdisc and CD players put out more than the standard 2 volts. This need not be a concern with the Citation 7.0, however. I found that if I reduced the input gain (a function available on yet another menu), the 7.0 could accept nearly 4.5 volts before running into trouble; that's more than enough for any current source.

Input impedance was adequate, and output impedance at the main front terminals and recording outputs was nice and low.

I'VE NEVER HEARD
A PRO LOGIC PROCESSOR
THAT COULD
SEPARATE SOUNDS
SO BELIEVABLY.

Spectrum analyses (not shown) unearthed power-line-related components at 60 and 180 Hz, but they were quite low. Over most of the spectrum, there was only white noise; there was also a noise spike at 100 kHz, presumably related to the digital sampling rate.

On an A-weighted basis, noise was approximately 83 dB below the 0.5-volt reference in all channels. Since typical power amps reach full output with an input of about 1.5 volts, you can count on a usable system dynamic range of about 93 dB. The Citation's own dynamic range, referenced to its maximum output, approached 110 dB! The A-weighted noise in the surround

Master Craftsman Jacob Albright



THE LEADER IN SPEAKER TECHNOLOGYTM

3021 Sangamon Avenue Springfield, Illinois 62702


(217) 544-5252 FAX (217) 744-7269 800-283-4644



TOP TEN REASONS

NOT TO BUY LEGACY SPEAKERS

- 10. Our cabinelmakers are too linicky.
- 9. Neighbors might think you play the violin.
- 8. You can't pronounce kevlar. titanium and neodymium.
- 7. Buying direct saves you money.
  You already have too much money.
- 6. You won't buy anything with a warranty longer than your first marriage.
- 5. LEGACY is the critic's choice. What do they know?
- 4. Your friends may not go home.
- 3. Feeling Clapton draw a quick breath between licks is too realistic.
- 2. LEGACY customers have that smug. satisfied look.
- 1. Our toll free number is too damn hard to remember.



We know speakers inside and out



# Get Real . . . Get LEGACY

Call 1-800-Audio-Hi FOR YOUR FREE COLOR BROCHURE



CIRCLE NO. 14 ON READER SERVICE CARD

# Definitive Technology

# Authorized Dealers

dio: Juneau Pyramid: Anchorage. Electronics: Montgomery Kingaid's TV: Tuscaloosa

aponis. Zeeni Sound: Overland Park\* Advance Audio: Wichita\* Junetion: Junction City, Manhartan. ration Audio: Lexington, Louisville. Iorman Audio: New Orleans, Metaine - Lake Charles Music: Lake s- Sound Advice: Baton Rouge\* Wright's Sound Gatlery:

ort. ikin'; Chestnut Hill, Saugus• Goodwins Audio: Boston,

Nantuckel Sound: Hyannis.
 uys: Annapolis, Gaithersburg, Laurel, Rockville, Waldorfe: Balt., Ellicott Citye Soundscape: Baltimore.

car's: Detroit,Troy+ Classical Jazz Holland+Classic Slereo: 1200, Grand Rapids+ Front Row AV: Flint+ Court St. Listenir

o: Amherst, Buffalo. Sounds: Ok City• K Labs Premium Audio: Tulsa• sovile• Ultimale Electronica: Tulsa.

nl: Beno. Audio Junction: Pittsburgh• Gary's Elect.: State College Siereo: Lancaster• Hart Elect.: Blakely, Kingston• Hi Fi House: ngton. Broomall. Camp Hill Harrisburg• Listening Post: Pittsburgh• mer Audio: Allentown• Pro Audio: Bloomsburg• Stereoland: na Heights-Sudio One: Erie-The Stereoshop: Greensburg. tereo Discount Cir.: Providence. VV Dasign: Charleston-Custom Theater & Audio: Myrtle Beach-airs Audio: Columbia.

airs Audio: Columbia.

Audio King: Sioux Fails.

College HTFI: Chattanooga• HI FI Buys: Nashville• Now Audio

S. Knoxville• Modern Music: Memphis• New Wave Elect.

Son- Sound Room: Johnson City,

dome Entertainment: Dallas, Houston, Plano.• Audio Tech:

ole, Waco• Audio Video: College Station• Brock AV. Beaumont•

ley's Sd. Systems: Ablence Bjorn's: San Antonio• High Fidelity

n- Krystal Clear. Dallas• Marvin Electronics: Ft. Worth•

d Bay: San Angelo Sd. Ouget: El Pors St. San Antonio• nd Bot. San Angelo-Sd. Quest: El Paso-Sd. Systems: Amarik Towne: Tecafkana. Alpine Elect; Provo-Audio Works: Salt Lake City-Crary Bob's: eorge-Slokes Bros: Logan-Ultimale Elect.: Layton, Murray,

Sake City. Buys: Arlington, Fairfax, Falls Church, Manassas Buys: Arlington, Pairfax, Falls Church, Manassas

ancouver- StereoLand; Windsor- Treble Clef: Contact Grupo Volumen; Mexico City.

channels was 2 to 3 dB higher with the "70 mm," "6-Axis," "Jazz," and "Rock" settings than in the Pro Logic or THX modes. Steady-state channel separation at 1 kHz in Pro Logic mode averaged about 43 dB; that average would have been better but for a leakage of -21.7 dB from the surround channel to the right front.

# Use and Listening Tests

It may seem strange to speak of the Citation 7.0 first as a surround processor for music, but when I hear one of Jim Fosgate's creations, I never fail to be awed. What I find most impressive about his algorithms is how unimpressive they are—until you turn them off! It's easy these days to program a DSP system to wow people with a hot demo of an all-enveloping soundstage. But live with such a DSP system for a while, and the wow will probably wear off.

I don't want my head inside Itzhak Perlman's violin (it wouldn't fit), nor do I want to live in a piano (much as I like its sound). I want to be in the audience. I want the performer in front of me, not surrounding me, and I want a natural and believable sense of ambience. This is precisely what the Citation 7.0 creates in its classical music mode. It provides a solid front image and a remarkably natural hall acoustic. Even the "Jazz" and "Rock" modes are not overly aggressive. (Unlike the classical mode, by the way, they use the center channel.) When the Citation 7.0 was in my home theater, I began listening to music in the various soundfield modes for the sheer enjoyment of it. Normally, I take my music in straight stereo, thank you, and in my listening room, not in my theater.

Some readers will view the Citation 7.0 primarily as a processor for home theater rather than for music. There's nothing wrong with that; it does a remarkably fine job for both. It's not a system that knocks you off your chair but, rather, one that reveals subtleties other Pro Logic and Home THX decoders miss. I've not heard another Pro Logic processor distinguish the raindrops hitting Gene Hackman's umbrella from the surrounding downpour (Crimson Tide) as well as this one does. (AC-3 does it better still, but relatively little material is available in that format yet.) Nor have I heard others that can separate left-side helicopter flyovers from right-side flyovers

quite so believably as this one (Clear and Present Danger). Why is the 7.0 superior? I'm really not sure, but I suspect it has to do with the speed of Fosgate's steering logic. Whatever the reason, the results are terrific!

The Citation 7.0 is a surround processor designed as much for the music connoisseur as for the movie aficionado. Its subtlety is unsurpassed, its surround effects the most natural I've heard short of a true discrete-channel system. The Citation 7.0 gets my citation for excellence and rides high on my recommended list.

# MEASURED DATA

Maximum Gain, Stereo Mode: 14.3 dB. Gain to Recording Output: -0.16 dB. Input Overload: With factory settings, 2.27 V; maximum, 4.5 V.

Output at Clipping, 1 kHz: Stereo, 9.85 V; Pro Logic, more than 9.65 V for all channels.

Frequency Response, Stereo Mode: 20 Hz to 20 kHz, +0.26, -0 dB (-3 dB below 10 Hz and at 130 kHz).

Frequency Response, Pro Logic Mode: Main front channels, 20 Hz to 20 kHz, +0.12, -0 dB; center channel (wide mode), 20 Hz to 20 kHz, ±0.35 dB; center channel (normal mode), -3 dB at 110 Hz; surround channels, -3 dB at 7.5 kHz; subwoofer output, -3 dB at 60 Hz.

THD + N, Stereo Mode: Less than 0.0133%, 20 Hz to 20 kHz.

THD + N, Pro Logic Mode: Main front channels, less than 0.0135%, 20 Hz to 20 kHz; center channel, less than 0.03%, 100 Hz to 20 kHz; surround channels, less than 0.867%, 100 Hz to 7 kHz.

A-Weighted Noise re 0.5 Volt, Stereo Mode: -83.2 dB.

A-Weighted Noise re 0.5 Volt, Pro Logic Mode: Main front channels, -83.2 dB; center channel, -83.4 dB; surround channels, -82.9 dB.

Channel Separation: Stereo, greater than 46.3 dB, 100 Hz to 10 kHz; Pro Logic, 43.16 dB at 1 kHz (average), 21.7 dB at 1 kHz (worst case).

Input Impedance: 16.6 kilohms.

Output Impedance, Left Front and Record Outputs: 300 ohms.





# Just playing this CD will make your system sound better!

It's true! The **all new** XLO/Reference Recordings Test & Burn-In CD really will make your system sound better!

Special fully surround-sound compatible XLO technical tracks will burn-in new stereo and home theater components and demagnetize existing ones, to ensure peak performance and freedom from electronic "glare." Detailed liner notes and the actual voices of XLO's Roger Skoff and Reference Recordings' guru Keith Johnson (possibly the most famous recording engineer alive today) will guide you in quickly and easily getting the most from your system and your acoustical environment—including verifiable proof that you've got it right! And, once your system is fully dialed-in, six sensational Reference Recordings music tracks will put your system through its paces so you can experience the amazing realism of HDCD sound!


Fifty six minutes eight seconds playing time. Better sound for as long as you have your system. Only \$29.98. Get yours today.





State-of-the-art audiophile 24K gold pressing for even better sound! It's HDCD, and it's surround-sound compatible, too.

# HAFLER TRANS-NOVA 9505 **AMPLIFIER**



he Trans-Nova circuit design goes back to about 1984, when it was introduced by Acoustat (later bought by Hafler) in two solid-state power amps (the Models TNT120 and TNT200), "Trans-Nova" is a contraction of Transconductance Nodal Voltage Amplifier (U.S. Patent No. 4,467,288). When I first examined the circuits for these

Rated Power Output: 250 watts per channel into 8 ohms, 375 watts per channel into 4 ohms.

Dimensions: 19 in. W x 51/4 in. H x 121/2 in. D (48.3 cm x 13.3 cm x 31.8 cm).

Weight: 50 lbs. (22.7 kg).

Price: \$2,200.

Company Address: 613 South Rockford Dr., Tempe, Ariz. 85281; 602/967-3565.

For literature, circle No. 91

amplifiers, I was most impressed with the topology of the output stage. Other aspects of the original circuit design were quite elegant also.

The 9505, a third-generation Trans-Nova design, is aimed primarily at the profes-

sional audio market. It is the larger of two otherwise similar pro models and is rated at 250 watts per channel into 8-ohm loads. (The smaller 9303, rated at 150 watts per channel into 8 ohms. is priced at \$1,300.) A

reasonably sized package for its power output, the 9505 has a front panel graced by a single on/off rocker switch. An indicator in the switch glows when the amp is turned on. Both balanced and unbalanced input connectors are provided on the rear panel.

The interesting XLR connectors will accommodate either the usual mating XLR connector or a 1/4-inch phone plug. Speaker connections are made via two pairs of fiveway binding posts. Three recessed slide switches select balanced or unbalanced input mode, stereo or mono (bridged) operation, and connection or disconnection of the chassis to the third-wire ground. The AC line connection is via an IEC socket and mating power cord.

Inside the 9505 is a main p.c. board in a "C" shape, oriented with its long side to the rear. A large, rectangular, UI-lamination power transformer is situated in the opening of the p.c. board. The main filter capacitors for each channel are mounted on the short sides of the board, adjacent to the heat sinks. All of the input connectors and slide switches on the rear panel are mounted to the rear portion of the p.c. board. This is the first power amplifier I've seen that uses surface-mount parts for most of its signal circuitry and the low-power parts of its power supply.

If one considers the power supply as part of an amplifier, the standard "half-bridge" output-stage topology is actually a full bridge, consisting of four elements. These elements are the two output devices (or the equivalent, where multiple devices are paralleled for more power-handling capacity) and the positive and negative power supplies. In the usual arrangement, the center point of the power supplies is grounded, and the load is connected between this ground reference point and the midpoint between the two output devices. In most designs, these output devices are driven as followers, with their input driving voltage

> slightly higher than the output voltage.

> In the Trans-Nova design, the load is still connected between the same two points in the bridge. What's radically different is that the Trans-Nova uses the midpoint be-

tween the output devices as its ground reference and lets the center tap of its power supply move with the signal. In this arrangement, the output devices (MOS-FETs in the 9505) are operated as commonsource amplifiers with voltage gain, and a

**THE 9505 USES** THE THIRD GENERATION OF HAFLER'S IMPRESSIVE TRANS-NOVA CIRCUIT.



# EXPERIENCE THE ALMIGHTY POWER AND PUNCH OF A KLIPSCH SUBWOOFER!

Now more than ever, no matter what size budget you have, there's a Klipsch sub just waiting to shake you up and out of your chair.

Klipsch powered subs are built to deliver home theater thrills. From the opening credits through every second of earth shattering special effects, Klipsch subs make blockbuster movies even better. And for tight reproduction of recorded music, Klipsch subs are engineered to go down deep and smooth.



Choose the powered subwoofer honored by Audio Video International

for 3 years running! 1-800-KLIPSCH













@ 1996 Kilpsch, Inc.

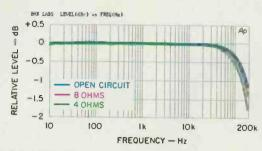


Fig. 1—Frequency response.

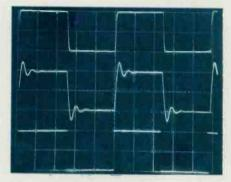


Fig. 2—Square-wave response for 10 kHz into 8 ohms (top), 10 kHz into 8 ohms paralleled by 2 µF (middle), and 40 Hz into 8 ohms (bottom).



their input driving signal is referenced to ground. The input signal required is much smaller, so the front-end driving circuitry can be operated from a much lower supply voltage than that needed for the output stage. As the 9505's excellent owner's manual points out, the output stage's voltage gain gives this stage approximately 10 times the power gain of a conventional follower circuit using exactly the same MOS-FET devices.

Negative feedback is taken from the output point back to the input gates of the MOS-FETs. This inverting feedback converts what would be a high-impedance in-

put to a low-impedance input. In other words, the output stage has been made into a transimpedance stage, or current-to-voltage converter. This stage is fed by the driver circuitry, which is configured as the output stage's complement, a voltage-to-current (or transconductance) circuit.

The driver stage is a newly developed circuit, DIABLO (Dynamically Invariant A-B Linear Operation), that is designed to provide up to 14 dB greater headroom than the usual Class-A driver stage. This extra headroom is needed because the output stage has four pairs of MOS-FETs per channel, used in their commonsource mode. The appreciable input capacitance of this arrangement calls for a driver stage that has more output current at high frequencies than the usual Class-A stage, with its limited 2-to-1 ratio of peak to quiescent current, can provide. To get around this limitation, the DIABLO circuit uses a complementary common-base first stage, direct-coupled to a complementary cascode-connected second stage.

At the input of the 9505, the phases of the signal are each buffered by a discrete circuit that consists of an N-channel J-FET source follower with a bipolar current source. This is coupled into a complementary bipolar emitter follower. Grounding one phase of this buffer input changes the input

from balanced to unbalanced; the balanced/unbalanced switch merely ungrounds (or grounds) the negative input phase for balanced (or unbalanced) input configuration. For bridged operation, the stereo/mono switch establishes an inverted-polarity signal path from the left channel's input (which doubles as the mono input) to the right channel's. An op-amp servo circuit monitors the amplifier output's DC level and applies any error to the ground end of a signal-voltage divider that feeds the positive input of what I consider the power amplifier proper (i.e., everything that follows this buffer).

As is often the case, the amplifier proper is embedded in a four-resistor, differential-to-single-ended circuit that incorporates two voltage dividers, one for each signal phase. The input of the power amplifier proper is a differential amplifier using a matched pair of N-channel J-FETs. The J-FETs' sources are connected to a bipolar current source whose drain outputs are coupled to a bipolar current mirror. One of the differential amplifier's outputs is direct-coupled to the input of the driver stage.

THE MORE I USED
THE TRANS-NOVA 9505,
THE MORE I LIKED
ITS HIGH RESOLUTION
AND SMOOTHNESS.

Overall negative feedback is taken from the output to the inverting input of this differential amplifier.

The power transformer is somewhat unusual, having separate primary and secondary windings for each channel; each of the long sides of the transformer's UI core carries one such primary-secondary pair. This reduces the capacitive coupling between the high-current secondary windings as they move with the signal in respect to ground and to each other.

## Measurements

The test results cited here are for the left channel with unbalanced input. Any significant departure, for the right channel or balanced input, is noted.

Frequency response for open-circuit, 8-ohm, and 4-ohm loading at a nominal level of 2.83 volts (1 watt into 8 ohms) is plotted in Fig. 1. Bandwidth is very wide; further, the curves are very close together over the audio range, indicating a very low output impedance and consequent high damping factor. Rise and fall times measured 1.1 microseconds for an output level of ±5 volts into 8 ohms, yielding an equivalent bandwidth of about 318 kHz. Squarewave response is shown in Fig. 2. For 10 kHz (top trace), rise time is sharp and fast. The addition of a 2-microfarad capacitor across the 8-ohm load (middle trace) causes ringing, typical of most solid-state am-

# CIRCLE NO. 15 ON READER SERVICE CARD

# The DC-1 Digital Controller: Total System Control.



The simple, clean lines of the DC-1 house a programmable A/V switcher with multi-channel digital crossovers, eight D/A converters, and legendary Lexicon DSP for music and film sound. Its stunning sound quality is matched only by its remarkable ease of use. Over 25 years of digital audio research and development have created a new



industry benchmark, one that will persevere into the next century, thanks to our upgradeable software and internal digital discrete card bus. With capabilities including Dolby Pro Logic®, THX®, Concert Hall Simulators, Ambience Extraction, AC-3® and Digital EQ, the DC-1 is the heart of any state-of-the-art multichannel system.

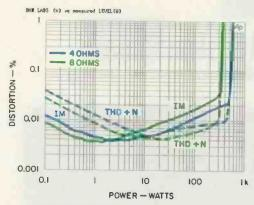


Fig. 3—THD + N and SMPTE IM distortion vs. power output.

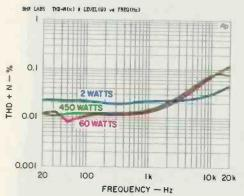


Fig. 4—THD + N vs. frequency.

plifiers. The absence of tilt in the low-frequency trace (bottom) is indicative of excellent, extended infrasonic response.

Figure 3 shows total harmonic distortion plus noise (at 1 kHz) and SMPTE intermodulation distortion versus power. With the balanced inputs (not shown), THD + N was about the same as seen in Fig. 3, but IM distortion was a third to a half as much from 10 to 400 watts. Figure 4 shows THD + N versus frequency for low, medium, and high power into 4 ohms. Spectrum analysis (not shown) revealed that the second harmonic was the dominant distortion component over much of the power output range. When the second harmonic is dominant, harmonic distortion level is relatively constant with change in output, as can be seen in Figs. 3 and 4.

With the unbalanced inputs, crosstalk was more than 100 dB down up to 2.5 kHz; there was remarkable similarity between the right-to-left and left-to right directions. Crosstalk then increased at 6 dB/octave,

reaching -86 dB at 20 kHz. With the balanced inputs, the symmetry between directions was not as good; the amount of crosstalk was some 2 to 10 dB worse, depending on frequency and direction.

For the 9505's balanced inputs, common-mode rejection ratio (CMRR) rose by approximately 6 dB/octave over the audio range. It started at -106 and -110 dB at 20 Hz for the left and right channels, respectively; it ended up at -54 and -60 dB at 20 kHz.

Output noise levels for the right (worse) channel were 314 microvolts wideband, 252 microvolts from 22 Hz to 22 kHz, 131 microvolts from 400 Hz to 22 kHz, and 130 microvolts A-weighted. The results for the left channel were about 10% to 20% better. The unit's A-weighted signal-to-noise ratio was -88.2 dB for the left channel and -86.7 dB for the right, relative to a 1-watt output into 8 ohms. The noise was satisfactorily low, mainly hum components induced by power-transformer flux. (There was also some audible mechanical hum emanating from the transformer.)

Output impedance was very low in both channels. Damping factor, referred to 8 ohms, was 670 from 20 to 500 Hz, decreasing to 615 at 1 kHz and to 100 at 20 kHz. Voltage gain into 8-ohm loads was slightly greater than 28.7 dB.

In the test of dynamic power, the 9505 produced 390 watts into 8 ohms at the beginning of the tone-burst signal and 380 watts at its end; dynamic headroom was 1.9 dB. For 4-ohm loads, output was 666 watts at the start of the burst and 648 watts at its end, corresponding to a dynamic headroom of 2.5 dB. Maximum undistorted output into a 1-ohm load with one channel driven was 48 volts at the start of the burst and 44 volts at its end, equivalent to peak currents of 48 and 44 amperes, respectively.

Power attainable at the visual onset of clipping was 345 watts into 8 ohms and 553 watts into 4 ohms. Clipping headroom was therefore 1.4 and 1.7 dB, respectively.

The 9505's AC line draw was about 2 amperes. The current remained quite constant

from cold turn-on to the point where the amplifier became quite hot during the power tests; this indicates excellent output-stage thermal stability.

# Use and Listening Tests

During the review period, the equipment in my system included an Oracle turntable fitted with a Well Tempered Arm and an Accuphase AC-2 moving-coil cartridge, used with a Vendetta Research SCP-2C preamp. A Counterpoint DA-11A CD transport drove a Museatex Bidat or a Sonic Frontiers SFD-2 MKII D/A converter. Additionally, a Genesis Digital Lens jitter-reducing device was placed between the CD transport and the D/A converter. Other program sources were Nakamichi's ST-7 FM tuner, a Nakamichi 250 cassette recorder, and a Technics 1500 open-reel recorder. I used a Forssell balanced tube line driver with the Sonic Frontiers D/A converter and a Quicksilver preamp with the other components. Power amplifiers on hand were a Crown Macro Reference, a pair of Quicksilver M135s, an Arnoux 7B digital switching design, and a JoLida SJ 302A integrated tube unit. Loudspeakers used in the tests were B&W 801 Matrix Series 3s, each of which was augmented from 20 to 50 Hz by a subwoofer.

The Hafler Trans-Nova 9505 impressed me right away with its smooth presentation. The more I used this amplifier, the more I liked it. I found its ability to deliver excellent resolution and detail, without producing much edginess or irritation, endearing. Space, dimension, and air were excellent, as were tonal balance, bass definition, and impact.

"Resurrection," track 6 of Bourbon & Rosewater (Waterlily Acoustics WLA-CS-47-CD), yielded a sound so sweet, clear, and realistic that it was hard to imagine it sounding better. Similarly, on Mendelssohn's "Die Tageszeiten," track 7 of The Times of Day (Reference Recordings RR-67CD, an HDCD-encoded disc), the sound of an orchestra playing and men singing in a chorus was very palpably present.

Both in the lab and in my listening room, the Hafler Trans-Nova 9505 behaved just about flawlessly. I liked it very much. And although I didn't audition the less powerful 9303, I expect its sonic character is very similar to the 9505's.

# Our speakers speak for themselves.



# And they're not the only ones talking.

The critics agree, our amazing LX5 speakers pack a powerful punch! "... the new Optimus® PRO LX5 is the best-sounding \$300 pair of loudspeakers I have ever heard." —Video Magazine, March 1995. "... an astonishing hi-fi bargain if there ever was one." —Audio, July 1995. And now, Video Magazine has honored the Optimus PRO LX5

as one of the 20 best products of the year! Come in and find out what all the talk is about. For a store near you, call 1-800-THE-SHACK.



# NSM 10S SPEAKER



r. Erol Ricketts has received many awards as an expert in urban poverty and public policy (about which he's written a book) and the spread of venereal disease and AIDS. And since 1991, he's been president of NSM Loudspeakers, a high-end company he founded and named after his children, Nsombi, Sekou, and Makeda. The company now makes more than 10 speaker models, ranging in price from \$495 to \$6,495 per pair. NSM also manufactures sand-filled speaker stands, called Sandbags (30-inch Matador stands, which cost \$295 per pair,

were supplied for this review), and a line of amplifiers under the GREO brand name.

The Model 10S is the smallest (though not the least expensive) speaker NSM manufactures. Although the 10S speakers were submitted for review as stand-alone systems, the company primarily intends them for use with a companion subwoofer, the Model 15-EXP.

The 10S is a two-way, closed-box design. Its cabinet, tightly constructed of half-inch MDF, is strengthened with an internal shelf that divides the enclosure into two equal parts. A large hole in the shelf lets the

woofer use all of the box's internal volume. The cabinet is finished on all six sides. The grille frame, of molded plastic, is covered with black grille cloth. The grille attaches to the front of the enclosure via four pegs that mate with rubber-lined holes in the corners of the cabinet's front panel.

The drivers are centered on the front of the cabinet, with the tweeter above the woofer, and are flush with the cabinet. The tweeter's large faceplate keeps the centers of the tweeter and woofer separated by a significant 41/2 inches. The 1-inch soft-dome tweeter is magnetic-fluid cooled and incorporates a large ferrite magnet, 3 inches in diameter and 0.6 inch thick. The 41/2-inch woofer is a long-throw unit. Its inch-diameter voice coil is attached to a molded-plastic cone with rubber surround; its magnet is the same size as the tweeter's.

The crossover is a minimalist design, containing only three components. A hefty 3.1-millihenry air-core inductor, wound with large-diameter wire, is in series with the woofer, and a series combination of a high-quality, 5-microfarad capacitor and 24-ohm power resistor drives the tweeter. These components form first-order (6dB/octave) high- and low-pass filters. The series resistor effectively attenuates the tweeter level to match the woofer's relatively low sensitivity. The crossover is mounted on a small piece of fiberboard attached to the back of the cabinet, behind the tweeter. The NSM's internal connections are soldered and use audiophile-grade, large-diameter stranded wire. Connections to the speaker

Rated Room Frequency Response: 55 Hz to 20 kHz, ±3 dB.

Rated Sensitivity: 84 dB at 1 meter, 2.83 V rms applied.

Impedance: 8 ohms, nominal.

Recommended Amplifier Power: 50 to 200 watts per channel.

Dimensions: 10 in. H x 51/2 in. W x 61/2 in. D (25.4 cm x 14 cm x 16.5 cm).

Weight: 6 lbs. (2.7 kg) each.

Price: \$695 per pair in satin black, \$795 per pair in walnut; single-wire version (Model 10), \$595 per pair in satin black or white.

Company Address: P.O. Box 326, Garden City, N.Y. 11530; 516/486-8285. For literature, circle No. 92



"The HCA-2200" has all the features and flexibility any audiophile could want...," notes Stereophile.

Sure, it's nice to be hailed as a "benchmark." But what, exactly, does that mean? Well, let's read the quote in context:

"While the HCA-2200" has virtually unlimited brute power, it has enough finesse to let the music come through largely unscathed. Over the last six months it has proven, with a variety of speakers in both my listening rooms, that it's a benchmark

product against which other amplifiers can be measured. If an amp of equal or greater price isn't at least as good as the HCA-2200", it doesn't cut it."

It's clear that Mr. Stone has discovered the virtues of our amplifier. And while we're pleased he found the process so enjoyable, we aren't surprised. It's all part of our design philosophy, whose essence he captures nicely when he says, "...a middle-class audiophile like myself no longer has to take out a second mortgage on his house to afford a musically satisfying amplifier."

# "...A BENCHMARK PRODUCT AGAINST WHICH OTHER AMPLIFIERS CAN BE MEASURED."

- STEVEN STONE, STEREOPHILE, VOL. 17 No. 3, MARCH 1994

But what did surprise us, as well as flatter us, was being thrown into the ring with \$12,000 monoblock behemoths. The result of this apparently absurd comparison? Not carnage, but rather: "...the Parasound HCA-2200" gives them all a run for the money, and even beats 'em in flexibility and price." He continues, "...a pair of HCA-2200"s performed with Apogee full-ranges on a par with a pair of

Boulder 250 AEs and four VTL Deluxe 300 amps. Dynamic impact and attack were excellent...Compared to the VTL300, the HCA-2200" had a greater sense of extension..."

Enough quotes. It's time to experience one yourself. Just visit your local Parasound dealer and learn that "benchmark" is the expert's way of saying you don't have to break the bank to get the best. And you can quote us on that.



"...prodigious bass output and sense of unlimited power and effortlessness," says Stereophile. And no wonder. It delivers over 90 amps of peak current per channel.



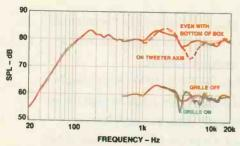


Fig. 1—On-axis frequency response.

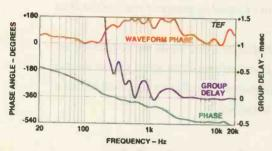


Fig. 2—On-axis phase response, group delay, and waveform phase (see text).

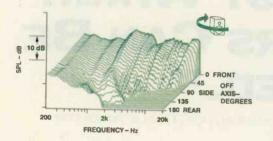


Fig. 3—Horizontal off-axis frequency responses.

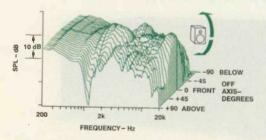


Fig. 4—Vertical off-axis frequency responses.

are through a pair of gold-plated, audiophile-grade terminals on the cabinet's bottom rear. (You may bi-wire the terminals; a single-wire version, the Model 10, is available.) Standard double-banana jacks and cable up to 0.3 inch in diameter (AWG #2!) are accepted.

## Measurements

I measured the NSM Model 10S's anechoic frequency response (Fig. 1) at a distance of 1 meter from the front of the cabinet and used a tenth-octave filter to smooth the curves. The top curves, taken without the speaker's grille, show the response at two locations: on the tweeter's axis, which yields a quite rough response through the crossover region, and at a point even with the bottom of the cabinet (the woofer end), which yields a much flatter response.

I experimented with different measurement locations because of the poor response I obtained on the tweeter's axis. That curve has an octave-wide hump of about 4 dB centered at about 2 kHz and a narrower, 7-dB dip at 5 kHz. If you exclude this hump and dip, however, the curve is fairly flat. To explore why this curve was so poor, I remeasured the response but reversed the tweeter connections. (I could do this easily by changing the speaker's bi-wire connections.) The curve (not shown) exhibited a significant reduction in level between 1 and 4 kHz but had much higher output between 4 and 8 kHz. This indicates that in the normal connection, the woofer and tweeter are approximately in phase in the lower frequency range but are significantly out of phase in the upper range, which can yield poor vertical coverage. The out-of-phase condition was responsible for the dip at 5 kHz. The wide range of interaction between the woofer and tweeter (the three octaves from 1 to 8 kHz) is a result of the gradual rolloffs of the speaker's first-order crossover and the drivers' consequent broad, overlapping responses.

I searched for other measurement locations that would yield flatter response through the crossover region when the drivers were connected in normal polarity and also yield a reduction in response through the same region when the drivers were connected in reverse. I obtained the desired results when I measured the 10S on the woofer's axis (or lower), at a point even with the bottom of the cabinet. The response (Fig. 1, top curve set) is much smoother than on the tweeter's axis. The hump at 2 kHz is reduced, and the dip at 5 kHz has disappeared. On this new axis but with the tweeter's connection reversed, there was a reduction of some 5 to 15 dB

THE NSM 10S SEEMED
QUITE SUBSTANTIAL
FOR ITS VERY
DIMINUTIVE SIZE.

from 1 to 8 kHz (response not shown), which is a good sign. Having the drivers more nearly in phase through the crossover range minimizes lobing and improves vertical coverage.

The 12-dB/octave rolloff in the bass is normal behavior for a closed-box speaker system. In the NSM 10S, this rolloff begins at a fairly high frequency (180 or 80 Hz, depending on whether you count its beginning from the slight upper-bass peak or from the -3 dB point relative to 1 kHz), but that would be inconsequential if the 10S were used with a subwoofer.

The lower set of curves in Fig. 1 demonstrates the effect of the speaker's grille. The grille significantly roughens the response above 2.5 kHz.

Averaged from 250 Hz to 4 kHz (with equal emphasis on each third-octave frequency band), the 10S's sensitivity was a very low 80.7 dB, about 3 dB below NSM's low, 84-dB, rating. The right and left speakers matched within a very close ±0.5 dB from 100 Hz to 20 kHz.

Figure 2 shows the phase and group-delay responses, referenced to the tweeter's arrival time. The phase curve is very well behaved and decreases only 90° between 1 and 10 kHz. When averaged from 1 to 4 kHz, the group-delay curve indicates a low offset of about 0.15 millisecond, with the woofer delayed relative to the tweeter.

Also shown in Fig. 2 is the waveform phase, which indicates whether waveshapes

CL-10: HDCD · 20 BIT · 5 DISCS

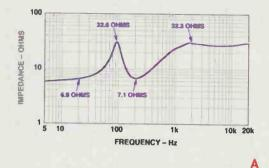
play on ...



# CALIFORNIA AUDIO LABS

714-833-3040 • 1751 Langley Avenue • Irvine, California 92714 http://calaudio.com/ • info@calaudio.com • Fax 714-833-1329 Quality You Can Hear®

CIRCLE NO. 7 ON READER SERVICE CARD



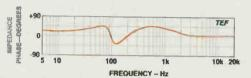


Fig. 5—Impedance B magnitude (A) and phase (B).

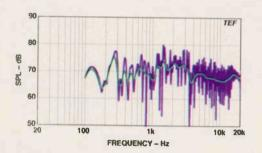


Fig. 6—Three-meter room responses.

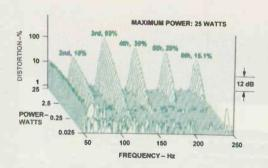


Fig. 7—Harmonic distortion for  $E_1$  (41.2 Hz).

will be preserved in specific frequency ranges. In previous reviews, I have plotted waveform phase on a wrapped  $\pm 180^{\circ}$  scale. However, here the graph shows the absolute value of the waveform phase, plotted on a scale from 0° to 180°. This eliminates the sharp transitions when the phase rotates from  $-180^{\circ}$  to  $+180^{\circ}$ . If the waveform phase is at or near 0° over a specific frequency range and the frequency response is rela-

tively flat over that range, waveforms will be preserved (and will be in proper polarity) if the signal's energy is constrained to that range. Likewise, if the waveform phase is at or near 180°, waveshapes will be preserved but inverted. For the NSM 10S, the curve of waveform phase indicates that waveshapes in the woofer's range from 300 Hz to 2.5 kHz will be somewhat preserved but will be inverted, while signals whose energy is constrained to higher and lower frequencies will come through in proper polarity. Odd as it may sound, this actually represents unusually good performance on the waveform phase test. Interestingly, when I examined the drivers' crossover connections, I found that the woofer was connected in reverse polarity and the tweeter in normal polarity.

Figure 3 shows the speaker's horizontal off-axis responses. (The bold curve at the rear is on-axis response.) The curves here and in Fig. 4 were obtained by rotating the speaker around the woofer's axis and measuring 1 meter in front of the 10S. The curve-to-curve uniformity in Fig. 3 indicates very even horizontal coverage; from 10 to about 18 kHz, only moderate narrowing is evident.

The 10S's vertical off-axis responses are shown in Fig. 4. (The bold curve in the middle of the graph was taken on the woofer's axis.) In the important range from on-axis to 15° above axis, the curves are quite uniform except for a dip between 4.5 and 7 kHz (which corresponds to the dip in Fig. 1 in the response taken on the

tweeter's axis). At downward angles in the same range, a broad depression between 1.8 and 7 kHz develops not far below the axis (not clearly seen in the graph). At angles far above the speaker's axis, a sharp dip develops at about 1.3 kHz. The vertical responses are quite asymmetrical, with the curves above axis much better than those below it.

At low frequencies, the NSM's impedance magnitude (Fig. 5A) exhibits the clas-

sic characteristic of a closed-box loudspeaker-a single peak. Here, the peak is at 90 Hz, the resonant frequency of the woofer in the closed box. At higher frequencies, the impedance reaches a minimum of 7.1 ohms at 200 Hz and then rises smoothly to about 32 ohms above 1.4 kHz. The high impedance at high frequencies is directly due to the crossover's resistor in series with the tweeter. Between 20 Hz and 20 kHz, a 32.6ohm maximum occurs at 90 Hz and a moderately low minimum of 6.9 ohms at 20 Hz. The max/min impedance variation is thus a moderate ratio of 4.7 to 1 (32.6 divided by 6.9). Cable series resistance should be limited to a maximum of about 0.1 ohm to prevent cable-drop effects from causing response peaks and dips greater than 0.1 dB.

APPEARANCE AND CONSTRUCTION WERE UPSCALE, WORTHY OF THE BEST HIGH-END SPEAKER SYSTEMS.

For a typical run of about 10 feet, therefore, you should use 16-gauge (or larger), low-inductance cable with the NSM 10S.

The impedance phase (Fig. 5B) stays within a moderate ±45° over the entire frequency range. Above 2 kHz, the phase is essentially 0°, which indicates a resistive load. The 10S should be no problem for any amplifier, and solid-state amplifiers should have no difficulty handling a pair of these speakers in parallel.

When I subjected the 10S to a high-level sine-wave sweep, the cabinet exhibited minimal side-wall vibrations. The maximum *linear* excursion of the woofer was about 0.25 inch, peak to peak; the absolute maximum excursion (with high third-harmonic distortion) was about 0.3 inch, peak to peak. I could not detect any sign of dynamic offset.

Figure 6 shows the 10S's 3-meter room response, with both raw and sixth-octave-smoothed data. The speaker was upright in the right-hand stereo position, mounted on the supplied 30-inch stand, and aimed laterally at the test microphone. I raised the front of the cabinet by about % inch so that the test mike was even with its bottom. The

Redefining Effortless Fidelity.



AJUNIO PESTAPEN H G H BARFARITION®

5740 Green Circle Drive / Minnel onka, Minnesota 55343-4424 / Phone: 61, 939-0600 FAX: 612-939-0604 circle No. 3 ON READER SERVICE CARD

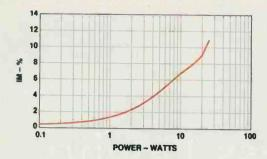


Fig. 8—IM distortion for  $A_4$  (440 Hz) and  $E_1$  (41.2 Hz).

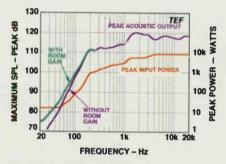


Fig. 9—Peak input power and sound output.

system was driven with a swept sine-wave signal of 2.83 volts rms (corresponding to 1 watt into the speaker's rated 8-ohm impedance). The direct sound and 13 milliseconds of the room's reverberation are included. If you exclude the range below 340 Hz, the smoothed curve fits a moderately tight, 7.5-dB window. This curve's distinguishing features are many small undulations, a dip at 190 Hz followed by a peak at 270 Hz, and a broad rise between about 1.2 and 3.4 kHz. Above 4 kHz, the curve fits a very tight, 3-dB window.

Figure 7 shows the Model 10S's E<sub>1</sub> (41.2-Hz) bass harmonic distortion; input power ranged from 0.025 to 25 watts (14.14 volts rms into 8 ohms). Even at the relatively low 25-watt input power level, the third harmonic reaches a very high 93%; this indicates hard symmetrical limiting in both directions of woofer excursion. Other results include 15% second harmonic, 39% fourth, 28% fifth, and 15% sixth. Clearly, this speaker is being overloaded by this amount of power at 41.2 Hz. Although the distortion at the E<sub>1</sub> tone was quite high, the speaker handled the overload well and did not sound excessively distressed.

The A<sub>2</sub> (110-Hz) bass harmonic distortion (not shown) rose to only moderate lev-

els at a 25-watt input. The maximum distortion was 8.9% second harmonic, with only 4.0% third and 2.7% fourth. The A<sub>4</sub> (440-Hz) harmonic distortion (also not shown) rose only to the low level of 1.6% second harmonic; higher harmonics were below the floor of my analyzer. It is obvious from the differences between the 41.2-Hz and 110-Hz distortion readings that the 10S would benefit greatly from being used with a subwoofer.

Figure 8 shows the IM versus power created by tones of 440 Hz (A<sub>4</sub>) and 41.2 Hz (E<sub>1</sub>) of equal power, over the range from 0.1 to 25 watts. The IM rises gradually and reaches 11% at full power. Although moderately high, 11% is a relatively low IM level for a speaker of this size that reproduces both tones from the same driver.

Figure 9 reveals the 10S's shortterm peak-power input and output capabilities. (The peak input pow-

er was calculated by assuming that the measured peak voltage was applied across the rated 8-ohm impedance.) The peak input

THE NSMs SOUNDED
BIGGER THAN THEY
LOOKED, WITH SMOOTH
AND EXTENDED HIGHS
AND SUPERB IMAGING.

power starts at a moderate 12 watts at 20 Hz, stays constant until 50 Hz, and then rises rapidly. It crosses 100 watts at 120 Hz and 1,000 watts at 300 Hz before leveling off at 6,000 watts above 4 kHz, in the tweeter's range. With room gain, the speaker's maximum peak SPL starts at an unusable 74 dB at 20 Hz and then rises rapidly. It crosses 90 dB at 60 Hz, 100 dB at 105 Hz, and 110 dB at 180 Hz before rising into the loud range of 115 to 119 dB SPL above 1.1 kHz. Although the 10S will play sufficiently loud above 180 Hz, its bass output is rather anemic; it is at the bottom of the list of all systems I have tested. However, the 10S is also the smallest speaker I've tested for Audio, and its low-frequency output competes

favorably with that of other speakers in its size range I have used.

Use and Listening Tests

The NSM 10S speakers arrived at my lab packed two to a box, in a carton whose size seemed more appropriate for a single small system. The diminutive size of the Model 10S must be seen to be appreciated. Although I could easily carry a pair under one arm, subjectively these speakers seemed quite substantial and weighty for their size. My review samples were finished in walnut, and their appearance and construction proclaimed a very upscale quality. Everything fit very well, including the grilles. Even the large, gold-plated bi-wirable terminals were worthy of the best high-end system.

For my listening tests, I mounted the NSMs on the 30-inch-high Matador stands. These stands, which must be assembled, came in a box more than twice the size of the speaker carton. And at nearly 20 pounds, each sand-filled stand weighs more than three times the speaker it supports! Each stand had four screw-in adjustable spikes, which came in quite handy when I needed to change vertical aiming. When the 10S is mounted on the Matador, the speaker's tweeter is approximately at ear height for a seated listener (37 inches).

The owner's manual goes into reasonable detail about unpacking, break-in, connections, bi-wiring, placement, use with subwoofers, and amplifier requirements. For best imaging, NSM suggests placing the systems on 30-inch stands, 2 feet or more from any walls, and about 8 feet apart. (My usual speaker locations conform to these guidelines.)

Hooking up the NSMs was a breeze, because their terminals are large and very accessible. I did not bi-wire them; instead I used supplied gold-plated straps. I connected the speakers to a Krell amp with Transparent Audio's Music Wave Reference cables. Other listening components included Onkyo and Rotel CD players, Krell's KRC preamp, and B&W's 801 Matrix Series 3 speakers for comparison.

I placed the NSMs in my customary positions: about 8 feet apart, well away from walls, and aimed toward my listening position (10 feet away). I conducted the listening tests both before and after the bench tests. One valuable piece of knowledge I

gained from the measurements was that the NSM's response could be improved by raising the speaker's axis so that a line extended from the bottom of the enclosure intersected my ear. To accomplish this, I tilted the stand backward and adjusted its spikes so that the stand's bottom was about 3% to ½ inch higher than the rear. This adjustment

provided an audible improvement when I was seated, and most of the following comments apply to the tilted-back configuration.

First listening to the NSMs revealed excellent imaging, smooth and extended highs,

and a much bigger sound than the speakers' size would suggest. However, their bass output was quite restricted compared to that of larger systems, and their sensitivity was significantly less than that of the B&W 801s. The B&Ws needed some 6 to 7 dB of level reduction, depending on the program material, to match the NSMs' acoustic output.

When I listened to jazz and pop that had significant bass, such as kick drum or bass guitar, the 10S speakers could not be turned up very loud before being overloaded in the bass range. On the title track of Dave Grusin's *Mountain Dance* (GRP GRD 9507), for example, I could turn these speakers up only to about 80 to 85 dB SPL before exceeding the woofers' linear excursion range. At this level, the output was quite satisfying, however; everything except the bass sounded very good.

On program material that had less bass content, the NSMs could generate much louder levels. On Benedetto Marcello's Four Sonatas and a Concerto for Harpsichord (Jecklin-Disco JD 5001), the NSMs generated a very usable 90 to 95 dB SPL before starting to sound congested. On their own, the 10S speakers are much better suited to this kind of music. They made the harpsichord sound convincingly alive, producing a full and well-balanced sound.

On other classical chamber music, such as Dvorak's *The Piano Quintets* (Dorian DOR-90221), the Model 10S speakers presented a very solid and well-defined sound-stage. The strings sounded quite convincing and realistic, and room ambience was excellent. The NSMs also did quite well on larg-

er-scale symphonic works, but only if I restricted them to moderate to low levels. The low end of the NSMs sounded quite lightweight compared to that of the B&Ws.

Since NSM primarily intends these speakers for use with a subwoofer, I also tried them with a Velodyne subwoofer connected to one channel. For simplicity's sake,

THE 10S MADE

HARPSICHORDS SOUND

CONVINCINGLY ALIVE.

WELL BALANCED,

AND FULL.

I kept the NSMs connected directly to the power amp, which meant that no high-pass filtering was provided. I was pleasantly surprised by how much the additional bass improved the sound,

even though the acoustic output of the NSMs was, obviously, unchanged.

On pink noise, the NSMs exhibited significant tonality, primarily an emphasis of the upper midrange. The lower two octaves of bass (the characteristic bass rumble of pink noise) were missing. These systems did do fairly well on the stand-up/sit-down test, exhibiting only moderate midrange tonal changes when I stood up. On third-octave band-limited pink noise, no usable output was produced at the 20-, 25-, 32-, and 40-Hz bands. At 50 and 63 Hz, there was some usable output, but these speakers could not be played very loud before they generated high levels of third-harmonic distortion. From 80 to 125 Hz, the usable output was much better, but I noticed a tendency to overload at high levels. On higher bands the output was quite acceptable. When I moved the 10S speakers closer to the wall behind them, the lows improved but at the expense of smoothness at higher frequencies.

On female vocals, the NSMs presented a significantly more forward sound than the B&Ws. Sibilants were reproduced properly, with no undue emphasis, and the overall sound was otherwise well balanced. On male speaking voice, I judged the NSMs' performance to be slightly better than that of the B&Ws. In my listening room, the 801s have a tendency to add some chestiness to male voice; the NSMs didn't do that.

If you need a very small speaker that has great looks and offers solid performance, consider the NSM Model 10S. A pair would work well in a small room or would be a fine choice as satellites coupled with a subwoofer.

AUDIO/APRIL 1996

# FREE Stereo Catalog

Get it before you choose your next home or car stereo

- Huge selection Hundreds of stereos to choose from for your home and car, plus home theater systems and the new digital satellite systems. Over 100 pages of components to fit any budget!
- Quality brands Sony, Bose, Kenwood, JVC, Yamaha, Pioneer, Carver, Polk, Advent, Infinity, NHT, Mitsubishi, Panasonic, and many more
- Complete information including unique comparison charts, helpful buying advice, and complete descriptions of features and specs. Get your catalog on its way today!

# Call Now! 1-800-955-9009 24 hours a day, 7 days a week On the Web — http://www.crutchfield.com or mail this coupon Name Address Apt. # City State Zip CRUTCHFIELD 1 Crutchfield Park, Dept. AU, Charlottesville, VA 22906

# EQUIPMENT PROFILE

EDWARD J. FOSTER

# YAMAHA RX-V2090 A/V RECEIVER AND DDP-1 AC-3 DECODER



YAMAHA'S DSP MODES

**USE SOUND-FIELD** 

**MEASUREMENTS** 

FROM REAL ACOUSTIC

ENVIRONMENTS.

amaha is among the first to ride the Dolby Digital AC-3 bandwagon. Like most companies introducing a new technology, Yamaha has put the new technology into an add-on component (the DDP-1) and adapted a more traditional product (the

RX-V2090 A/V receiver) to accept the addon—not that this receiver is all that traditional, as you'll soon see. At present, Dolby Digital sound is available only on laserdiscs that carry the AC-3 logo, and ex-

tracting the AC-3 data stream from them requires a special player (such as Yamaha's CDV-W901 CD/CDV/LD player). In the

future, however, Dolby Digital audio sources will include DVD, HDTV, and perhaps others, as well.

Although Yamaha has been making seven-channel A/V amplifiers for a while, the RX-V2090 is its first seven-channel receiver. (With 8-ohm loads, the three front chan-

nels are rated at 100 watts each, while the four effects channels are rated to put out 35 watts apiece.) This receiver is also the first Yamaha product that can accept five-channel audio from an AC-3 decoder. Be-

sides AC-3, the RX-V2090 offers digital sound-field processing (including Yamaha's Cinema DSP enhancement of Pro Logic)

plus a number of other features you'd hope to find in a top A/V receiver.

For Cinema DSP, Yamaha recommends that two front effects speakers be placed about 6 feet above the floor, to the outside of the main left/right pair, and about a foot behind the main speakers; two rear effects speakers are to be placed similarly, behind the listener. With Cinema DSP, these four speakers simulate an array of phantom speakers along the side and rear walls to create a sound pattern similar to what you'll hear in a first-run movie theater. However, although the objectives of Cinema DSP are similar in some respects to those of Home THX, the optimum speaker types and placements are different. Cinema DSP works best with "forward-radiating" speakers all around, not with the dipolar surround speakers that are recommended for Home THX, and the rear speakers are behind-rather than aligned with-the viewing position.

The RX-V2090's digital sound-field processing offers 10 program modes. Four modes are for film sound: Dolby Pro Logic, "Pro Logic Enhanced," "70mm Movie Theater," and "TV Theater." The remaining six modes are for audio only: "Sports," "Stadium," "Rock Concert," "Jazz Club," "Church," and "Concert Hall." These six modes are based on sound-field patterns measured in real acoustic environments; the cinema modes are based on the consensus of a group of recording engineers regarding ideal acoustic environments. With the exception of relative levels and sur-

## RECEIVER

Dimensions: 17% in. W x 6¾ in. H x 18½ in. D (43.5 cm x 17.1 cm x 47 cm).

Weight: 39.2 lbs. (17.8 kg).

Price: \$1,499.

# DECODER

Dimensions: 171/8 in. W x 5 in. H x 91/8 in. D (43.5 cm x 12.7 cm x 23.2 cm).

Weight: 131/2 lbs. (6.1 kg).

Price: \$599.

Company Address: 6660 Orangethorpe Ave., Buena Park, Cal. 90620; 800/ 492-6242.

For literature, circle No. 93

Photos: Michael Groen



# Where do you go to hear the best of all these?

Right here.



Are you a little bit country and a little bit rock 'n' roll? Jazz, pop, new age and a whole lot more? The New Music Series<sup>TM</sup> from Music Direct<sup>®</sup> delivers a wide variety of music you'll love discovering. The most exciting new music available anywhere from artists you know and artists you will want to know. With every issue you get our custom magazine and full length album sampler—a complete package chock full of inside information, photos and exclusive artist profiles where you'll discover the hottest new releases in the world of music. Every other month you can hear those new releases on our exclusive CD or cassette sampler... full length tracks from more than a dozen featured albums in many musical styles. There's simply no better way to discover new music. But, why not hear for yourself? For a limited time, you can sample the New Music Series<sup>TM</sup> from Music Direct<sup>®</sup> FREE\*



# Every Track Hits Home:

\*Regular price \$8.99 per issue. Shipping and handling \$3.96.

Published approximately every other month. Every issue includes full-length album sampler and custom insider's magazine. Featured alhums available from Music Direct\*. No obligation to purchase. Cancel any time.

Please allow 3-4 weeks for delivery of first issue.

Return the coupon below or call

# 1-800-567-MUSIC

Please rush me my FREE issue I understand that I will pay \$3.96 for shipping a new issue profiling a dozen of the best new re regular price of \$8.99 per issue plus s&h. I un anything from Music Direct*. If I am not comple	and hand leases app derstand	ling only. Theres proximately every that I will never	after, plea y other m r be oblig	onth for the
🔲 l prefer cassette sampler. 📮 Check enclosed.	VISA	MASTERCARD	AMEX	DISCOVER
Name	Number			

Address Exp. Date:

City State Zip Signature:

Return to: Music Direct, 8012 Brooks Chapel Road, Suite 402, Brentwood, TN 37027. AB02ZC01

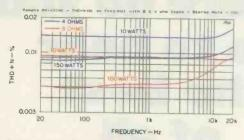


Fig. 1—Receiver's THD + N vs. frequency, stereo mode. (All graphs presented here are for the RX-V2090.)




Fig. 2—THD + N vs. output.

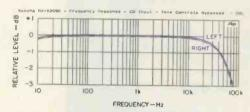


Fig. 3—Frequency response and channel balance via CD input.

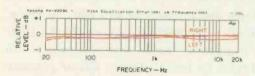


Fig. 4—RIAA equalization error.

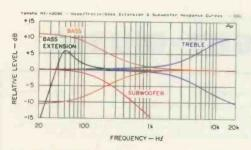


Fig. 5—Effects of tone controls, Bass Extension circuit, and subwoofer filter.

round-channel delay, you can't change the DSP parameters. Digital sound-field processing is defeated when the receiver is in the five-channel discrete (AC-3) mode, as are some functions not used with AC-3 (for example, center-mode selection and surround-channel delay).

Although Cinema DSP works best with a seven-speaker array, Yamaha provides a back-panel switch ("Front Mix") that, in the five-channel position, folds the front effects signals into the main front channels so the system can be used with a five-speaker array. The "Phantom" center option covers situations in which a center speaker isn't used, although I don't recommend doing without a center speaker.

The RX-V2090's back panel looks as if someone went crazy with a hole punch. In addition to the "5CH DISCRT Input" set, there are RCA (pin-jack) stereo inputs for MM phono, a CD player, two audio tape decks, two VCRs, and a laserdisc player (marked "LD/ TV"). You'll find audio outputs for recording on both tape decks and both VCRs, as well as line-level outputs for every channel so that you can upgrade to more powerful amplifiers. The main-channel left/right preamp outputs are externally linked to their respective power amp inputs; therefore, by removing the links and rewiring, you can use the receiver's 100-watt/ channel main front amplifiers for the front or rear effects channels if you do upgrade. A "Main Level" slide switch initiates a 10-dB change in amplifier gain, and a filtered "Low Pass" output will feed a powered subwoofer.

Additional preamp and composite-video output jacks enable you to drive an audio or A/V system in a second room, with independent source selection. The "Room 2" composite-video output is the only video jack not accompanied by an S-video connector. Inputs and out-

puts for both VCRs, the "LD/TV" input, and main "Monitor Out" have both composite- and S-video jacks. (Hear! Hear!)

Multiway binding posts are provided for all speakers, including sets for two pairs of front left/right speakers and for two center-channel speakers. You use buttons on the receiver's front panel to select either or both main speakers. A pushbutton near the center-speaker connectors selects a single center speaker or a pair; the latter arrangement enables you to flank your TV with two center-channel speakers if a single one won't fit



THE DDP-1'S CONTROL
MODES PROVIDE FOR
JUST ABOUT ANY
SPEAKER ARRAY
YOU MAY HAVE.

above or below it. If you use one center speaker, its minimum impedance should be 8 ohms; if you use two, they should be identical units, with a 4-ohm minimum impedance, as they're connected in series. The main front and center connectors are on standard 34-inch centers and can be used with dual-banana ("GR") plugs; the connectors for the effects speakers are not on standard centers. All back-panel connectors are base metal; a fourth video input, behind a hinged door on the front panel ("Video AUX"), is outfitted with gold-plated audio and composite-video pin jacks and a basemetal S-video connector. Completing the back-panel array are a 75-ohm FM antenna connector, wire clips for connecting the (supplied) AM loop antenna, a ground terminal for a turntable, one unswitched and two switched convenience outlets, and input and output remote-control jacks to send and receive signals between the receiver and a second room.

Two remotes are provided, one for each room. The secondary remote permits you to select program sources, choose among tuner presets, and control the basic func-

tions of other Yamaha components (a CD player, a laserdisc player, and two audio tape decks). The primary remote is more versatile and can be "taught" the control codes of other companies' components. It offers full access to the DSP selections as well as control of volume and relative levels in the center and the four effects channels. With the primary remote, you can initiate the speaker-balance test sequence for Dolby Pro Logic operation, activate a sleep timer, control power, and mute the sound. The primary remote also offers more complete control of auxiliary equipment-for example, search functions for CD and laserdisc players and record/pause and record/muting for tape

Although volume can be set from the primary remote, left/right balance and bass and treble are adjustable only from controls behind the hinged door on the receiver's

front panel. Here too is the "REC Out" selector, which can be set to record from any of the eight inputs while you listen to another or can be set to follow whatever source has been chosen by the main selector. "Tone Bypass" and "Bass Extension" switches also lie behind the door. I

EVERY VIDEO INPUT
AND OUTPUT EXCEPT
"ROOM 2" HAS BOTH
COMPOSITE- AND
S-VIDEO CONNECTIONS.

like having a separate recording selector (a Yamaha tradition) and the ability to bypass the tone controls, and Yamaha goes one better in the RX-V2090: "Tone Bypass" and "Bass Extension" are independent. In other words, you can bypass the bass and treble controls and still use "Bass Extension" to boost 50-Hz response in the main front speakers and interpose a sharp, high-pass filter below that frequency.

Relative channel levels are adjustable from the receiver's front panel as well as from the remote, although the test-tone sequence can be initiated only from the remote. "Center" mode ("Normal/Wide/

Phantom") and "Delay Time" are controlled exclusively via pads on the RX-V2090's front panel. Nine panel buttons choose the listening/viewing source; 10 others choose the digital sound-field processing mode, while an 11th ("Effect") enables you to bypass DSP and return to normal stereo.

The receiver's tuner section has automatic and manual tuning plus 40 station presets (which can be manually or automatically programmed). Stereo reception is possible only in the auto-tuning mode; mono reception prevails whenever the "Tuning Mode" switch is set to the manual position.

The DDP-1 decodes Dolby Digital AC-3 signals into their six components: five full-bandwidth channels (for left/center/right front and left and right surround) and one limited-bandwidth channel for low-frequency effects (LFE). Output connections are via base-metal RCA jacks on the back. This processor has two digital inputs and one pin-jack RF input specifically for connection to an AC-3-capable laserdisc player. One digital input is Toslink optical; the other is coaxial. These two inputs are intended for future Dolby Digital sources, which will have direct digital outputs instead of the RF output used for laserdisc. One unswitched convenience outlet is provided.

The DDP-1's controls are relatively straightforward. "Mode" cycles through three setup categories ("A," "B," and "C"), while "Menu" advances through the options within each category. Settings are changed with a "Parameter +/-" bar and are shown in the display.

Mode "A" adjusts center- and surround-channel delay. It also offers a choice between AC-3's two options for dynamic range: "Max," which affords full dynamic range on each channel, and "Standard," which compresses the dynamic range when you're listening at low levels. With "Standard" dynamics, you have five choices of high-level

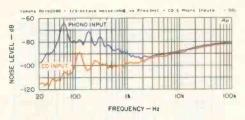


Fig. 6—Noise analysis.

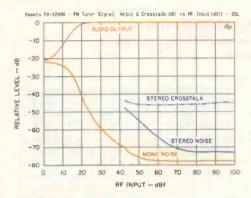


Fig. 7—FM tuner section's quieting characteristics and stereo crosstalk.

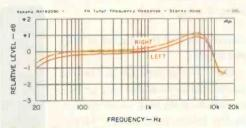


Fig. 8—Frequency response and channel balance, FM tuner section.

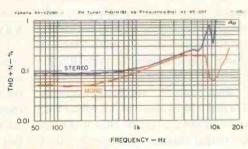


Fig. 9—THD + N vs. frequency, FM tuner section.

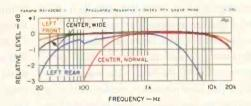


Fig. 10—Frequency response, Dolby Pro Logic mode.

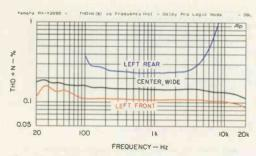


Fig. 11—THD + N vs. frequency, Dolby Pro Logic mode.

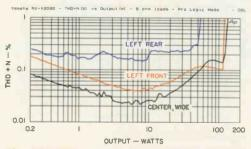


Fig. 12—THD + N vs. amplifier output, Dolby Pro Logic mode.

compression and five choices of lowlevel boost.

Mode "B" has five options. The first controls the internal test-tone generator, which cycles pink noise through the five full-range channels. "Menu" then accesses each channel in turn, so you can adjust speaker level with the

"Parameter" bar. With the next three "B" options, you can modify balance by individually adjusting the levels of the left and right surround channels and of the LFE channel. The final option in mode "B" is for trimming the level of all outputs.

Setup mode "C" also has five options. The first is input selection (RF, optical digital, or coaxial digital); the other four adapt the output channels' responses to match your speaker setup. The options for the center and the surround channels give you the choice of full-bandwidth output when the speakers are large enough to handle it or, if your speakers are small, let you redirect bass below 90 Hz. The center-speaker option also has a "Phantom" choice, which redirects center information to the main speakers if you have no center speaker. A similar option lets you redirect front left/right bass below 90 Hz to the subwoofer output. The final option allows you to select whether bass redirected in the previous options

goes to the main outputs or to the subwoofer output.

## Measurements

Although I used the RX-V2090 and DDP-1 in combination, I tested them individually—the RX-V2090 as a "standard" A/V receiver, the DDP-1 as a stand-alone AC-3 decoder.

Yamaha rates the RX-V2090 for 8- and 6-ohm loads, whereas I customarily use 8- and 4-ohm terminations. Yamaha specifies 120 watts/channel into 6 ohms; I made 4-ohm "full-power" tests at 100, 120, and 150 watts/channel to establish my own rating. The results for full-power output listed in "Measured Data," and the total harmonic distortion plus noise (THD + N) curves of Fig. 1, reflect the amp section's performance at 100 watts into 8 ohms and 150 watts into 4 ohms, in stereo mode with both channels driven. Curves taken at 10 watts also are included in Fig. 1. (I took data at 1 watt but have not included it since it showed mostly noise rather than distortion.) Needless to say, the data suggests excellent performance: The receiver's worst-case distortion at

an output of 10 watts into 8 ohms is less than 0.01% and barely more than that at full power.

Figure 2 shows the receiver's THD + N versus output at 1 and 20 kHz. (The 20-Hz curves, not shown, were almost identical to the 1-kHz plots.) Data was taken on the left channel, but both channels were driven for the test. From these curves, I determined that the clipping point at 1 kHz was 120 watts/ channel with 8-ohm loads and nearly twice that (200 watts/channel) with 4-ohm loads. Clearly, the RX-V2090 has no trouble driving 4-ohm speakers, even though Yamaha declined to rate it that way. On the IHF tone-burst signal, the receiver delivered 135 watts into 8 ohms and 225 watts into 4 ohms, for a "dynamic headroom" of +1.3 dB into 8 ohms. (I could not calculate dynamic headroom with 4-ohm loads since there's no manufacturer rating.)

Besides being competent power-wise, the RX-V2090's output stage had a high damp-

ing factor, and output impedance remained quite low to 10 kHz. I have found that these characteristics often correlate with better-than-average sound quality.

Figure 3 shows frequency response and channel balance of the RX-V2090's amp section, measured from the CD input with the tone controls bypassed, while Fig. 4 shows phono equalization error. As you can see, the channels are well balanced, equalization error is within ±0.23 dB, and basic response is reasonably flat to 20 kHz and relatively extended. Although the RX-V2090 is not the most wideband receiver I've tested, it's certainly capable of delivering everything my ears can hear.

Figure 5 shows the receiver's maximum tone-control range and the effect of the Bass Extension circuit; I've also overlaid the response curve taken at the subwoofer output by scaling the data to 0 dB at 20 Hz. The tone controls operate symmetrically and, for my taste, have more than adequate range. Bass Extension boosts 50-Hz output by almost 6 dB and rolls off the low bass sharply; it should prove valuable if you use small bookshelf-type speakers. The slope of the subwoofer low-pass filter is too gentle to be truly effective, but since powered subs usually have internal filters, this doesn't concern me.

Noise-spectrum analyses (Fig. 6) reveal a small amount of power-supply hum (-89 dBW at 120 Hz) from the CD input and (as is often the case) rather greater amounts of

FAR BETTER BASS AND A MORE BELIEVABLE, STABLE SOUND FIELD THAN PRO LOGIC.

magnetically induced hum at 60, 180, and 300 Hz from the phono input. On an A-weighted basis, output noise with the CD input came in at -81.7 dBW. From the phono input, S/N was 7.5 dB lower. Considering the circuitry in the RX-V2090, these figures don't strike me as worse than can be expected.

The Yamaha receiver's sensitivity and input impedance were within the normal range, and phono overload was adequate

# An offer we hope you can't resist!

We are offering the MMG with a 60 day satisfaction guarantee and up to 100% allowance if you trade them in on another pair of Magneplanars within one year.

Read what Bob O'Neil has to say about our new Maggies in his article in Bound for Sound.

For information call 1-800-474-1646

# The Audio Curmudgeon

Five-hundred bucks per pair is the price.

Magnepan is selling the MMG

That's right! By mail!!-or at least UPS

For only five-hundred bucks with a 60 day "if you don't like 'em send 'em back guarantee." You also get a 100% trade-in allowance if you buy another, presumably larger, pair at your dealer within one year. What a deal!

These Mini-Mags are the smallest speakers that Magnepan makes - they even have the great quasi-ribbon tweeter/mid-range. Their size may be small but their sound is BIG.

In preparation for this review, I listened to a number of speakers in the price range. (And remember, with ordinary box speakers you have to figure another one or two hundred dollars for stands. The MMG's are, of course, floor standing and thus require no stinking stands.) I have yet to hear any other competitive speakers that sound as real, or as natural as the Mini-Mags. In order to grab your

attention in a dealer show room, the box speakers have a boosted bass and exaggerated highs. Take one of these boxes home and see how long it takes you to tire of boomy

one note bass and ear splitting treble.

Let's face it, there are few - very few - good \$500 speakers out there. Most of them will make Bonnie Raitt sound like Lyle Lovett, and they will not have the definition and imagery, breadth or depth of sound stage that a planar speaker can give you. On the MMG's, a Steinway will sound like a Steinway and not like that old spinet in your

Buy these! They are one of the true bargains in audio. And then in three or four months when you've become as hooked on planar sound as I am, truck 'em on down to your Magneplanar dealer and trade 'em in (remember that 100% trade-in allowance) on some bigger and better

Maggies

Above article reprinted by permission **Bound for Sound** 220 N Main St - Kewanee IL 61443





The MMC is a full-range dipole with planar magnetic and quasi riboon drivers and the smallest speaker we have ever produced. We know from experience Magneplanar owners are loyal customers, and usually purchase another pair when they are ready to step up to something better. We also know the best place to become familiar with a speaker is in your home...at your leisure. As an introduction to the unique Magneplanar sound we have developed the MMG (Mini-Mag) at \$500 per pair. Available in natural or black solid oak trim with off-white, grey or black fabric. Offer available only in the United States.



1645 Ninth Street - White Bear Lake MN 55110

1-800-474-1646 for information

# MEASURED DATA

## RECEIVER, AMP SECTION

Output Power at Clipping (1 kHz, 1% THD): 8-ohm loads, 120 watts/channel (20.8 dBW); 4-ohm loads, 200 watts/channel (23 dBW).

Dynamic Output Power: 8-ohm loads, 135 watts/channel (21.3 dBW); 4-ohm loads, 225 watts/channel (23.5 dBW).

Dynamic Headroom re 8-Ohm Rating: +1.3 dB.

THD + N, 20 Hz to 20 kHz: 8-ohm loads, less than 0.0135% at rated output and less than 0.0092% at 10 watts/channel out; 4-ohm loads, less than 0.0116% at 150 watts/channel and less than 0.0165% at 10 watts/channel out.

Damping Factor re 8 Ohms: 410 at 50 Hz.

Output Impedance: At 1 kHz, 22 milliohms; at 5 kHz, 43 milliohms; at 10 kHz, 79 milliohms; at 20 kHz, 130 milliohms.

Frequency Response: Tone controls by-passed, 20 Hz to 20 kHz, +0, -0.24 dB (-3 dB at 10 Hz and 77.4 kHz); tone controls at detent, 20 Hz to 20 kHz, +0, -0.35 dB (-3 dB at 110 Hz and 62.5 kHz).

Tone-Control Range: Bass, +10.7, -11.1 dB at 100 Hz; treble, +8.5, -7.9 dB at 10 kHz.

Bass Extension: +5.8 dB at 51 Hz.

Subwoofer Crossover: -3 dB at 175 Hz and -6 dB at 305 Hz, 6-dB/octave slope. RIAA Equalization Error: ±0.23 dB, 20

Hz to 20 kHz.

Sensitivity: CD input, 16.8 mV for 0 dBW out and 168 mV for rated output; MM phono input, 0.277 mV for 0 dBW out and 2.77 mV for rated output.

A-Weighted Noise: CD input, -81.7 dBW; MM phono input, -74.2 dBW.

Input Impedance: CD input, 39.4 kilohms; MM phono input, 44.3 kilohms + 275 pF.

Input Overload for 1% THD at 1 kHz: CD input, 7 V; MM phono input, 120 mV.

Channel Separation: CD input, greater than 54.4 dB, 100 Hz to 10 kHz.

Channel Balance: CD input, ±0.03 dB.

Record Output Level: CD input, 0.488 V
for 0.5 V in; MM phono input, 0.292 V
out for 5 mV in at 1 kHz; FM tuner,
0.6 V.

Record Output Impedance: 1,080 ohms.

## RECEIVER.

**FM TUNER SECTION** 

50-dB Quieting Sensitivity: Mono, 23.8 dBf; stereo, 44.7 dBf.

S/N at 65 dBf: Mono, 77.7 dB; stereo, 68.5 dB.

Frequency Response: Stereo, 20 Hz to 15 kHz, +0.9, -1.3 dB.

Channel Balance: ±0.1 dB.

Channel Separation: Greater than 38 dB, 100 Hz to 10 kHz.

THD + N at 65 dBf, 100% Modulation: Mono, 0.049% at 100 Hz, 0.092% at 1 kHz, and 0.195% at 6 kHz; stereo, 0.087% at 100 Hz, 0.109% at 1 kHz, and 0.237% at 6 kHz.

Capture Ratio at 45 dBf: 1.4 dB.

Selectivity: Adjacent-channel, 5 dB; alternate-channel, 58.5 dB.

Image Rejection: 45.2 dB.

AM Rejection: 56.2 dB.

Stereo Pilot Rejection: 81.9 dB.

Stereo Subcarrier Rejection: 85.6 dB.

# RECEIVER,

DOLBY PRO LOGIC MODE

Output Power at Clipping, 8-Ohm

Loads: Main front channels, 120 watts/channel (20.8 dBW); center channel, 135 watts (21.3 dBW); rear channels, 52 watts/channel (17.2 dBW).

THD + N at Rated Output, 8-Ohm Loads: Main front channels, less than 0.112%, 75 Hz to 20 kHz; center channel, less than 0.171%, 70 Hz to 20 kHz; rear channels, less than 0.65%, 100 Hz to 7 kHz.

Frequency Response: Main front channels, 20 Hz to 20 kHz, +0, -0.59 dB (-3 dB below 10 Hz and at 46.8 kHz); center channel, wide mode, 20 Hz to 20 kHz, +0, -1.17 dB (-3 dB at 10.7 Hz and 34.6 kHz); center channel, normal mode, 100 Hz to 34.6 kHz, +0.04, -3 dB; rear channels, 18.5 Hz to 7.2 kHz, +0, -3 dB.

A-Weighted Noise: Main front channels, -79.4 dBW; center channel, wide mode, -83.8 dBW; rear channels, -73.7 dBW.

Channel Separation at 1 kHz: 48 dB or greater.

# AC-3 DECODER

Maximum Output Level: All front channels, 1.957 V for 1-kHz signal at 0 dBFS. Output Level re Left Front: Surround channels, -0.11 dB; LFE (low-frequency effects) channel, +9.85 dB.

Frequency Response: Main front channels, 20 Hz to 18.9 kHz, +0, -0.25 dB; center channel, 20 Hz to 18.4 kHz, +0, -0.42 dB; surround channels, 20 Hz to 16.8 kHz, +0, -0.28 dB; LFE, 20 to 61 Hz, +0.03, -0.33 dB.

THD + N at 0 dBFS: Front and surround channels, 0.007% or less at 1 kHz; LFE, 0.046% at 30 Hz.

Channel Separation at 1 kHz: 84.5 dB or greater.

for normal cartridges. The overload point of the CD input was more than you'll ever need. Recording output levels were typical, as was the source impedance of the output circuitry. Channel separation was better than 60 dB over the most meaningful range, which is pretty decent (and more than you need, in any event.)

I checked FM tuner performance at the RX-V2090's tape recorder outputs. The

tuner section proved less sensitive than I would have hoped (Fig. 7), possibly because my test sample was slightly mistuned. Mono "usable" sensitivity measured 20.3 dBf and improved by 1.3 dB when I adjusted my test generator to agree with the tuner. With auto tuning selected, the tuner shifts to stereo at 42.5 dBf, at which point channel separation and quieting are already quite good. The 50-dB quieting point is reached

with a 44.7-dBf stereo input or a 23.8-dBf mono input.

With adequate FM signal strength, the RX-V2090's tuner performs well. Frequency response (Fig. 8) is reasonably flat (±1 dB from 20 Hz to about 11 kHz), and channel balance is excellent. The S/N ratio at 65 dBf was almost 78 dB in mono and 68.5 dB in stereo. The THD + N (Fig. 9) is better than average for a tuner. Channel separa-

# SIOP SIOP

**CES® SPECIALTY AUDIO & HOME THEATER SHOW** 

May 23 - 25, 1996

Hilton at Walt Disney World Village

Orlando, Florida USA

FOR MORE INFORMATION,
RETURN BY FAX TO 703/907.7602

Name
Title
Company
Address
City/State/Zip
Telephone
Fax

To request a brochure email us at Internet: CESREG@EIA.ORG

Find the products that will increase your bottom line!
This exclusive trade-only event will let you see the latest high-fidelity audio, video and home theater products and technologies. Attend Specialty Audio & Home Theater and you will:

- discover the latest, most innovative products that will increase your profits;
- see and hear leading manufacturers in an intimate environment — free of consumer distraction; and
- Invest in your future by learning from our free seminars.

Plus, two concurrent events — for a complete view of the industry. All attendees will also receive admission into CES Orlando '96 and CES Habitech '96. CES Orlando showcases cutting edge digital products, while CES Habitech presents the networks and systems that are integrating products into today's homes.



CES is sponsored, produced and managed by the Consumer Electronics Manufacturers Association (CEMA), a sector of the Electronic Industries Association (EIA).







PLAN NOW TO BE IN ORLANDO THIS MAY!

tion was impressive—better than 40 dB from about 130 Hz to 9 kHz, worst case. Capture ratio was excellent. Selectivity and image-rejection ratios were modest; these tuner characteristics are less important in the home than in a car, so I'm willing to sacrifice them—especially since lower distortion and better channel separation usually result from doing so. The AM rejection was fine, and pilot rejection and subcarrier rejection were unbelievably good.

Figure 10 shows the RX-V2090's frequency response in Dolby Pro Logic mode. The results are classic and almost uniformly excellent. Main front response is nearly as broad and flat as that in stereo, although the center channel's response droops a bit more at 20 kHz. In the "Normal" center mode, response is down 3 dB at 100 Hz, as it should be, and rear-channel response rolls off above 7.2 kHz, again according to Dolby Labs norms. The A-weighted noise was greater in Pro Logic than in stereo mode, but that's to be expected. Referenced to rated power, S/N approached or exceeded 100 dB in the front channels and attained almost 90 dB in the rear channel. Steady-state separation at 1 kHz ranged from a low of 48.1 dB (between the rear and right front) to a high of greater than 100 dB (between the right front and the center). In general, separation approached 60 dB, which is excellent Pro Logic performance.

Figure 11 shows the receiver's THD + N versus frequency in Dolby Pro Logic mode; the results, once again, are far better than typical for an A/V receiver. In the front channels, distortion remains at or below 0.17% across the meaningful frequency range. In the rear, it's less than 0.3% from 120 Hz to above 3 kHz. The rapid rise in high-frequency THD + N in the rear channel is as much due to the fundamental rolloff called for by Dolby Labs standards as it is to an increase in the level of the distortion components. (Note that in Fig. 11, and in some of the prior figures, I've expanded the vertical scale to reflect the RX-V2090's superior performance and to allow you to see differences more readily.) Figure 12 shows THD + N versus output.

In Dolby Pro Logic mode, the receiver's output power at clipping (8-ohm loads) for the main front channels was 120 watts/channel, with 135 watts available in the center. The main front's clipping point was

precisely the same in Dolby Pro Logic mode as in stereo. The rear channel delivered 52 watts/channel at clipping, far above Yamaha's specified 35 watts/channel.

At present, AC-3 decoders are difficult to evaluate in a lab because the only available test disc is far from adequate. I was able to measure the DDP-1's output level and channel balance as well as make a stab at measuring the unit's frequency response, 1-kHz THD + N at 0 dBFS, and channel separation at 1 kHz. I found nothing to complain about in any respect.



YAMAHA'S "CINEMA DSP"
TRADES IMAGING
PRECISION FOR
A BROAD, ENVELOPING
SOUND FIELD.

I was unable to graph frequency response of the DDP-1's front and LFE channels, because my Audio Precision system can't track the test disc's fast sweep when levels change substantially. Nonetheless, I have reasonable assurance that the response was within +0, -0.25 dB from below 20 Hz to above 18 kHz in the main front channels and to almost 17 kHz in the surround channels. The center channel was down less than 0.5 dB at 18.4 kHz, and the LFE was essentially flat from below 20 Hz up to 60 Hz. The THD + N at 1 kHz and 0 dBFS was no more than 0.007% in all five main channels and was less than 0.05% at 30 Hz in the LFE channel. Output level in the main channels was about 2 volts, and all channels were balanced within ±0.055 dB. With its gain at maximum, the LFE channel's level was approximately 10 dB above that of the main

outputs. Channel separation in most cases exceeded 100 dB at 1 kHz; worst-case separation (between the right and left surround channels) was still greater than 84 dB.

# Use and Listening Tests

The main potential weakness in Yamaha's Dolby Digital AC-3 setup is that the RX-V2090's five discrete-channel inputs render the receiver unable to accept the DDP-1's subwoofer output. You must set up the DDP-1 so that it reroutes the LFE channel to the main front pair. (If you use small speakers, you must also set up the DDP-1 to strip the bass out of the center and effects channels.) True, you can connect a subwoofer to the RX-V2090's "Low Pass" output, but the bass will still remain in the main front channels, where it will place an additional burden on the main front amplifiers as well as on the speakers. It is imperative that those speakers be able to stand the gaff even if they can't reproduce the bass. (It's not feasible to connect a powered sub to the DDP-1's subwoofer output, since then the sub's level can't be adjusted with the receiver's volume control.)

It also should be noted that although the DDP-1 can switch among three Dolby Digital sources, it can't switch video. When Dolby Digital becomes available from DVD and satellite, you'll be able to decode the bitstream, but you'll have to rig a separate video switcher to keep the picture with it. What a nuisance.

Laying aside those negatives, I was quite pleased with the performance of the Yamaha combo. I set it up in my home theater and connected full-range tower speakers that could handle the bass (Paradigm 9se Mk3s) as the main front pair. Sometimes I also used Paradigm's PS-1000 subwoofer, and to maintain tonal balance, I used Paradigm's CC-300 speaker in the center.

You can toggle between AC-3 and Dolby Pro Logic with the RX-V2090's "LD/TV" pad. Out of the box, the sound level with AC-3 was higher than with Pro Logic, but I corrected this with the DDP-1's "Output Trim" function. Once I got the system balanced, I could make fairly direct comparisons of AC-3, Dolby Pro Logic, and Pro Logic with Cinema DSP.

On every disc I used, Dolby Digital AC-3 was cleaner and had deeper and stronger bass than Dolby Pro Logic (with or without

Cinema DSP). I always preferred AC-3 to Dolby Pro Logic; its sound field was notably more stable and believable, and it correlated better with the picture than Pro Logic's sound field did. Yet the degree of difference between the two depended on the disc. For example, although the flyovers in *Top Gun* had better left/right rear definition in AC-3 than in Pro Logic, the old system really did a fine job, too. (That's because the flyover sounds are the dominant signal, and Pro Logic has little trouble steering this signal appropriately—albeit, in this case, into a mono surround channel.)

Dolby Digital really showed its mettle in scenes where there was dominant on-screen action and subtle off-screen sounds. In a scene in *Rob Roy*, softly lowing cattle and bleating sheep are far in the distance while the main action takes place on-screen. AC-3 was able to place the animal sounds off-screen and distinguish between off-screen left and right, while Pro Logic just placed them in an anomalous and comparatively ill-defined world.

In some cases, the differences between AC-3 and Pro Logic were so apparent that I

wondered if the soundtracks had been mixed differently. I think of Gene Hackman standing in the rain while haranguing his submarine crew, an early scene in *Crimson Tide*. The Pro Logic mix has rain pretty much everywhere; in AC-3, I could hear individual raindrops plopping onto Hackman's umbrella amidst the background of rain. Wow!

Most of today's programs aren't encoded with AC-3, so I compared the RX-V2090's Pro Logic and Cinema DSP modes. I found its Pro Logic operation on a par with the finer surround systems I've used and far above that of run-of-the-mill A/V receivers. Cinema DSP broadened and widened the soundstage and made it more enveloping. This was especially noticeable in the 70mm mode, where sounds were placed considerably further off-screen and had more "wrap." However, I felt this widening was achieved at some sacrifice in the precision of on-screen sound images. On-screen sounds seemed more diffuse with Cinema DSP and occasionally could slip off-screen. Whether somewhat less precise sound placement is a worthwhile tradeoff for the more exciting and enveloping experience of Cinema DSP is a decision that you probably should make on a movie-by-movie basis.

The same can be said for the RX-V2090's music sound fields. Although you can't adjust these fields the way you can on some Yamaha stand-alone music processors, they sound better than most such processing programs and were quite enjoyable on the demo disc that Yamaha provided. Long-term, I might find the processing somewhat aggressive for everyday listening to classical music

Because the main front speakers I used had substantial bass, the RX-V2090's lack of an LFE input proved less of a problem than I thought it would. This is not a system to be used with weak-kneed main front speakers, so I give the RX-V2090/DDP-I combination my seal of approval only if you do use it with speakers that aren't bass-shy. It's always disappointing to find an otherwise first-rate product with a design flaw that could easily have been prevented. But I'm sure Yamaha will correct it in future products.



When you've got questions about Audio and Video,

# see a specialist

How do I provide from one audio system "high quality" stereo sound to more than one location within my home?

There are many ways to distribute stereo sound into remote locations within your home. The trick is in reproducing "high quality" sound. As in a single room application, source equipment, speaker selection/placement and cabling choices should be considered. Source equipment options can include a preamp with multiple outputs or a multi-room controller. Consider each room's individual decor, size and shape when selecting and placing speakers. In-wall speakers are discrete in appearance and work fine for background music environments. Where uncompromised sound quality is desired. any high quality mini-monitor or floor-standing speaker can be utilized. Due to the long lengths of wire involved, selection of interconnects and speaker cabling is just as important as it is n your primary audio system. Working with a reputable retailer is highly recommended as they can assist you in making the best possible choices.

-Peter Lee and Steve Toth Future Sound Audio Video Design Group Burlingame, California



FUTURE SOUND audio/video design groep

Now that I've bought a number of stereo components, how do I choose a cabinet?

The equipment stand is a surprisingly important part of any stereo/home theater system. Beyond aesthetics alone, there is performance and convenience to consider. "Open-air" cabinet designs-with no doors, sides or backs-are generally the best choice for both of those. Because there are no sides to interfere with the sound waves, the open-air designs lets the equipment run cooler, allows very easy access to the rear of the components, and does not reflect the sound coming from the speakers. In effect, the cabinet is nearly "invisible" to sound waves. Metal stands, with their weight and density, tend to perform better than wooden stands. Remember, vibration is detrimental to sound reproduction. The more vibration you can control, the better.

> -Scott Cray Hawkeye Audio Video Iowa City, Iowa



hawkeye



Each month, Aucio Magazine's newest feature "See a Specialist", will showcase some of the finest audio/video dealers from across the country. The dealers, chosen as a result of recommendations from equipment manufacturers, Audio Magazine staff and industry organizations, will exemplify the best audio/video dealers from New York to California. The chosen dealers will offer solutions to problems that can best be handled by a specialty audio/video retailer.

If you would like to submit questions to dealers in your area please write to: See a Specialist, c/o Audio Magazine, 1633 Broadway, NY, NY 10019

How good does my center channel speaker need to be?

Well, times have changed since Dolby Pro Logic's inception several years ago. Initially, it was understood that a center channel speaker's purpose in the Pro Logic scheme was to reproduce primar ly the dialog portion of a film. Therefore, a speaker of limited size and marginal quality would suffice in most cases. Today, the center channel speaker plays a far more c-itical role. Film producers are progressively putting greater demands on the center channel by "steering" dynamic special effects from side to side as well as relying on this speaker for dialog. These production techniques can be quite entertaining however, a "wimpy" center speaker could result in "clouding" of dialog and annoying inconsistencies throughout. We suggest that the center speaker be high quality and as closely matched to the left/right main speakers as space and budget will allow. If you purchased your center channel speaker some time ago, consider this component when upgrading your system. By cutting back here, you could be missing half of the fun that the film makers have cooked up for us!

-Joe =reppert and Brian Bowen
Audio King
St Louis Park, Minnesota



**QUDIO KING** 

They told me I could put my subwoofer anywhere in the room because bass is non-directional, but I hear midrange sound and voices coming from my subwoofer, how come?

In order to make a subwoofer truly non-directional, you must use a steep high pass filter. Most subwoofers have a shallow filter slope which allows audible information at 200Hz and above. This degrades the systems' overall sound quality and allows you to identify the location of the subwoofer. Some companies make high quality subwoofers that use steeper filters, thus making them truly non-directional. There is also an outboard filter that you can use with your powered subwoofers, assuming you are using the low level inputs. This high pass filter is available in both 2 and 3 channel versions.

-David Wexler
The Little Guys Home Electronics
Glenwood, Illinois





Presented by AUDIO

# AURICLE

ANTHONY H. CORDESMAN

# THETA DIGITAL DATA III CD TRANSPORT AND **DS PRO GENERATION V-a** D/A CONVERTER



oth the Theta Digital Data III CD transport (which can also be used as a laserdisc player) and DS Pro Generation V-a D/A converter are improved versions of components well known to many audiophiles. The new iteration of the DS Pro is the first D/A converter I've reviewed that offers both a separate computer and algorithm for digital processing and the option of an HDCD filter; this makes it possible

Company Address: 5330 Derry Ave., Suite R, Agoura Hills, Cal. 91301; phone, 818/597-9195; fax, 818/597-1079.

For literature, circle No. 94

to compare HDCD with Theta's fundamentally different type of digital processing. The Data III, a far more advanced transport than the earlier

Data II, utilizes Pioneer's top-of-the-line laserdisc mechanism, with separate loading drawers for CD and laserdisc. It now automatically plays

both sides of a laserdisc and offers a wide range of control features for movie buffs who like to dissect films frame by frame. By itself, the Data III can play only the analog tracks on a laserdisc; to hear the digital soundtrack, you need to add an external D/A converter.

The Data III transport, which sells for \$4,500, has three digital audio outputs (RCA coaxial, BNC coaxial, and AES/EBU balanced), with the option of adding an AT&T (\$300) or Theta's proprietary Laser Lingue (\$800) glass-optical output. There is also an RF output jack for AC-3, BNC and RCA composite-video outputs, and two S-video outputs. Loading time for CDs and laserdiscs is much faster than in previous Theta transports, and the ergonomics are very good. The front-panel controls are relatively simple, and the remote is reasonably easy to understand. (Any experienced Starship captain should be able to operate it after only a year of training at the Academy.) A switch turns off the panel display to avoid any interaction between the display circuitry and the audio and video signals; another switch can disable the video circuitry during CD playback. Both of these switches make slight, but noticeable, improvements in low-level detail and transparency and in the definition of depth and imaging.

In the Data III, Theta Digital has done a great deal more than simply adding digital outputs to a laserdisc player. One whole side of the interior is filled with five isolated, separately regulated power supplies for the video and audio sections. The digital audio output board contains a voltage-controlled crystal oscillator that

> is hand-calibrated, through the use of a high-resolution time-interval counter, to reduce jitter. All of the electrical digital outputs are pulse-trans-

former isolated and are driven by high-speed C-MOS logic gates. The & Data III's video circuitry carefully isolates vulnerable video lines to ward off pollution from nearby digital audio signals, and all of the a

THETA'S DATA III

**COMPARES FAVORABLY** 

WITH STATE-OF-THE-ART


CD TRANSPORTS AS WELL

AS LASERDISC MACHINES.

# A SPECIAL CD OFFER

# A SONIC MUSEUM

Renders Our Ontolly



He sits raptly in the pews of the old church while snow falls silently on the roof. Though midnight nears, the walls are painted with the hews of sunrise by light from golden chandeliers. The critic listens to the silence.

At a vast and ancient piano sits the artist. Almost imperceptibly, the maestro moves, and the stillness is gently probed by a shimmering rivulet of music. That stream becomes a brook, a river, a gulf and then a boundless concordant ocean. This is the sound that the composer Rossini said was "a nightingale cooing in a thunderstorm." The critic listens, not for an hour, not for an evening, but for many nights.

To his ears come the sounds of fourteen decades of musical history made by the instruments of one of the greatest names: Steinway. So it was that the critic, Edward Rothstein of *The New York Times*, wrote that he had visited "a sonic museum."

Now the same experience is available to you. You will hear the sounds of Steinways unheard for genera-

tions. A Steinway square from 1857 will bring to your home the gentle, crystalline sonorities beloved Victorian ladies. You may be surprised that a century-old Steinway upright has tonal richness equal to a grand.

Do, as some claim,

old Steinways sound better than the new? Are German Steinways superior to American? There is no need to accept others' opinions; with this recording you may listen and decide for yourself. Ten Steinway pianos — from old to new—were recorded in the same lush space under the same hands with the same state-of-theart, 20-bit system by a Grammy Award-winning production team.

Piano sound is greatly influenced by the player, and so an eminent artist was engaged. Jerome Lowenthal performs often with the world's great orchestras and chairs The Julliard School's piano department.

From his huge repertoire Mr. Lowenthal chose works that show the special qualities of each piano. The result is not a mere demonstration but a powerful musical experience, a journey through time into musical worlds both forgotten and familiar. An illustrated brochure will guide your tour.

This Compact Disc, Steinway Dynasty, is not available in stores. Its special price reflects the cooperation of the publisher of this magazine. To transform your listening room into a sonic museum requires only that you telephone:

1.800.505.6140

Your credit card will be billed \$9.95 plus \$3.00 per CD for shipping and handling, plus tax if applicable.

# A SONIC MUSEUM

# FOR OUR READERS ONLY!!!

If you wish, send check or money order with name and mailing address to:

Steinway Dynasty P.O. 2249 Livonia, Michigan 48151

NAME (please print)		
ADDRESS	STREET AND NUMBER	
CITY	STATE	ZIP

Residents of Michigan and New Jersey should add sales tax. Outside the United States shipping charges are \$5.00. Please allow four to slx weeks for delivery. Offer void after July 1, 1996. This production is Independent of any pianomaker.

# ProGola

# ADVANCED CONTACT TREATMENT

- ➤ Improves Conductivity
- > Reduces Noise & Distortion
- ➤ Improves Definition & Clarity
- > Extends Dynamic Range
- > Seals & Protects Surfaces

# The Only Product that Conditions & Protects Plated Surfaces <u>and</u> their Base Metals!

Even the finest equipment cannot guarantee noise and error-free operation. One "dirfy" connection anywhere in the signal path can cause unwanted noise, distortion, signal loss and data errors. Considering the hundreds (if not thousands) of connections in electronic equipment today, it is only a matter of time before they begin to fail.



Available in Environmentally-Safe Spray, Wipes, Pen, Precision Dispensers & Bulk Containers

# **How Does ProGold Actually Work?**

ProGold outperforms all other contact cleaners, enhancers and lubricants. Due to its unique properties, it deoxidizes and cleans surface contamination, <u>and</u> penetrates plated surfaces and molecularly bonds to the base metals • <u>NO</u> OTHER PRODUCT DOES THIS. ProGold fills

the gaps in the contact surfaces. increasing the effective surface area and current flow (conductivity). ProGold penetrates the plated surface and molecularly bonds to the base metal to seal and protect it. Conduction through a ProGold coated surface occurs in three ways. First, ProGold is displaced by electrical arc, shock wave or simple mechanical pressure and redistributes itself along the surface when the disturbance is removed. Second, a thin insulating film of ProGold is dispersed by an electrical field. Finally, conduction takes place through very thin films of ProGold by means of a quantum-mechanical phenomenon called "tunneling". Simply stated, electrons travel from one side of a thin film of ProGold to the other without passing through (this is the same effect that gave the tunnel diode its name).







# Why Use ProGold?

ProGold increases the performance and reliability of all electrical equipment. It improves conductivity for optimum signal quality, reduces noise & interference, lowers distortion and virtually eliminates intermittents. Unlike other products, it also stabilizes connections between similar and dissimilar metals. ProGold provides long-lasting protection (1-10 years), on gold, silver, rhodium, copper and nickel connections. Use ProGold on all connectors & contacts for maximum performance & protection.

# CAIG PRODUCTS ... USED BY THOSE WHO DEMAND THE BEST!

Ampex
Boeing
Diebold Inc.

Federal Express General Electric John Fluke Mfg. Hewlett Packard Honeywell McIntosh Labs Motoroia

Switchcraft Tektronix. Texas Inst. Xerox Corp.



16744 West Bernardo Drive San Diego, CA 92127-1904 TEL: (619) 451-1799 FAX: (619) 451-2799

1-800-CAIG-123
CIRCLE NO. 6 ON READER SERVICE CARD

units are hand-tweaked to improve picture quality.

The result is a truly outstanding transport. The Data III offers far better video performance than its predecessor and equals that of any laserdisc player I have used. It provides excellent tracking, lownoise playback, and fine resolution and color. I usually preferred the picture without the Data III's digital noise reduction, but this is true of such circuits in all of the

laserdisc players I have used. Its sound was consistently better than that of laserdisc players that had only low-quality Toslink outputs, even when I used an Audio Alchemy or a Theta Digital jitter-reduction device.

The Data III also produced cleaner sound than I have heard from stock laserdisc players that have coaxial digital outputs. The improvement showed up largely in low-level sonic detail, which affects depth, imaging, sweetness, and apparent dynamic range.

I also compared the Data III's performance in reproducing CDs with that of the Mark Levinson No. 31 and PS Audio Lambda transports and the Krell KPS-20i CD player used as a transport. The audible differences were slight and highly dependent on the D/A converter, cable, and interface I used. It seemed to me that each manufacturer had optimized its transport to sound best with its own D/A converter. But all four transports performed well with other brands of converters, particularly when I used a top-quality cable and the AES/EBU or AT&T interface. The Mark Levinson No. 31 did a slightly better job on CDs so badly made that any sane audiophile would discard them. But you'll seldom hear a musically meaningful difference between today's best transports, particularly with recent audiophile-quality CDs.

In short, I believe the Data III competes with the state of the art in CD transports. It may be the state of the art for those looking for the best possible sound from laserdiscs.

Theta Digital has made fewer improvements in its top-of-the-line DS Pro Generation V-a D/A converter. (I reviewed the previous version in the February 1995 issue.)

The analog section now uses six hand-selected sets of eight matched transistors, which Theta feels will improve sweetness and imaging detail. The company has also eliminated the inductors in its output filters, in an effort to reduce sibilance, tighten the focus of the imaging, and improve tonal quality.

The most important change in the Generation V-a is the availability of an HDCD filter/decoder as an option. This option

THE MAJOR CHANGE

IN THETA DIGITAL'S

DS PRO GENERATION V-a

D/A CONVERTER IS ITS

OPTIONAL HDCD FILTER.

adds \$459 to the price of the DS Pro Generation V-a D/A converter, which sells for \$3,795 with unbalanced connections and \$5,600 with balanced ones; an AT&T optical input costs an addi-

tional \$300, and Theta's Laser Linque input is \$800.

I auditioned two samples of the DS Pro Generation V-a, one with HDCD and one without, so I could analyze the value of the HDCD option. The unit without HDCD revealed a number of subtle but important improvements in sound quality. It was sweeter than its predecessor and more detailed. The noise floor seemed slightly lower, which improved the apparent dynamic range and soundstage detail. The upper midrange was more harmonic and musically natural with strings and woodwinds. Brass had a more musical bite, with less trace of digital edge, and good recordings of cymbals had a more natural shimmer and decay.

The DS Pro Generation V-a was not quite up to the Mark Levinson No. 30.5 in its ability to resolve upper-midrange and treble detail or to extract very low-level musical information. Yet it was richer in the midrange than the 30.5 and had more powerful and dynamic bass. Its bass was excellent, surpassed only by that of the converters in the Krell KPS-20i player. The Generation V-a was also slightly more dynamic than either the Mark Levinson or the Krell. It seemed state of the art in terms of depth and front-to-back imaging. Overall dynamics and soundstage perspective were typical of what you might hear on the main floor of a concert hall, about one-third to halfway from the stage.

The HDCD filter, which automatically decodes HDCD discs, proved a mixed blessing. It did reveal that HDCD recordings are getting better: Reference Recordings' Leos Janàcek (RR-65CD) and George Whitefield Chadwick (RR-64CD) discs, for example, are two of the finest recordings I have heard. But the HDCD setting forces you to use the digital filter in the HDCD chip and bypass the filtering system that is the heart and soul of the Generation V-a.

My listening panel and I mostly preferred to listen to HDCD recordings using the Generation V-a's native digital filtering rather than the HDCD option. Although the HDCD filter provided a bit more upper-octave detail, it was less musically natural and less warm; it spotlighted right-to-left imaging relative to depth. Blind listening tests with non-audiophiles produced roughly similar results. Opinions among my "guinea pigs" were divided, but most preferred the Theta filtering.

More broadly, I found no reason to prefer the sound of HDCD discs over others. Reference Recordings makes some of the world's best recorded CDs, but playing its


> THERE'S A SUPERB SYNERGY BETWEEN THE DATA III AND THE DS PRO GENERATION V-a.

HDCD recordings back through an HDCD decoder didn't yield sound better than that of well-made non-HDCD recordings played through conventional converters. I listened at length to Reference Recordings HDCD-encoded CDs and other audiophile CDs through the Theta DS Pro Generation V-a, with and without HDCD. Recent recordings from Chesky (Oregon's Beyond Words, JD130, and O Magnum Mysterium, CD83), Sheffield Labs (The Art of Fuguing, 10047-2-G, and Earth Chants, 10049-2-F), and Telarc (Oscar Peterson's The More I See You, CD-83370, and Jim Hall's Concierto, CD-83365) did not have the same sound character as the Reference Recordings CDs but were equally musical. The differences among discs from these labels seemed to be more the result of production values and

microphone choice and placement than of anything to do with HDCD. I also played good "extra-bit" recordings, including a Sony Classical Super Bit Mapped CD (two Mozart string quintets, SK-66259) and a Deutsche Grammophon Authentic Bit Imaging disc (Vivaldi's *The Four Seasons*, 43 9933). These recordings roughly equalled the HDCD recordings in most musically relevant aspects of sound quality. Consequently, I would buy the Generation V-a without the HDCD option and put that money toward something more useful. In

the Generation V-a, HDCD not only doesn't gild the lily but tends to diminsh its bloom.

The Data III is a tempting A/V crossover product. I occasionally use it in my A/V reference system, and I look forward to using it with AC-3 processors. I cannot, however, end this review without stressing the synergy between the Data III and DS Pro Generation V-a, using Theta Digital's Laser Linque glass-optical interface. The stereo sound from this combination is truly musically involving and offers an outstanding mix of musical nuances.



# AURICLE

JOHN SUNIFR

# NuREALITY VIVID 3D THEATER SRS PROCESSOR

espite the growing popularity of multichannel home theater systems, there are still many listeners who want surround effects yet don't want extra speakers. Realizing this, many companies have developed processors that attempt to create surround-like sound fields with just two front speakers.

tion of the sound source. Sounds

from different directions strike different areas of the head, shoulders, and pinnae (outer ears), all of which act as frequency-selective baffles. It's like having separately tuned bandpass filters for the azimuth and elevation of each sound we hear. Our brains use the resulting minute shifts in frequency spectra, phase, and level



One of the oldest, best-established techniques for doing this is the Sound Retrieval System (SRS), used by NuReality in its series of Vivid 3D processors. Invented by Arnold Klayman, SRS is said to use processing based on the psychoacoustics of head-related transfer functions. These functions help the brain localize sounds precisely, in all directions, because the spectral characteristics, or frequency content, of those sounds vary according to the direc-

Company Address: 2907 Daimler St., Santa Ana, Cal. 92705: 800/501-8086;

http://www.nureality.com For literature, circle No. 95

to augment the primary timing and level cues in order to localize sounds. We use these aural abilities to enjoy music in a space; our ancestors used

them to avoid attacks by tigers.

If moving a sound source in space changes its apparent spectral content, then changing its spectral content should

make it seem as if it's moved in space. Klayman says he has capitalized on this to "move" specific sounds out of the two stereo loudspeakers. By equalizing certain portions of the ambient field (the L - R

component of the stereo signal), SRS can place some sounds off to the sides of the listening area or even to the rear of it in some cases. The result is a seamless soundstage that wraps around much of the room and makes the pair of speakers seem to "disappear" sonically.

The first SRS processor was made by Hughes Corporation (Audio, April 1992). Klayman's SRS circuitry is now being used in high-end TVs by Thomson (RCA) and Sony, in home audio and home theater components by Nakamichi and Paramount, and in computer multimedia gear. NuReality's line of home SRS units ranges from a bare-bones computer multimedia model (the Vivid 3D Plus, \$79.95) to the Vivid 3D Theater processor reviewed here (\$249.95).

Like most sound processors, the Vivid 3D Theater is normally connected to the tape-monitor loop of a preamp or receiver. About 8 pounds in weight and 161/2 inches wide x 91/4 inches deep, the processor has its own rear-panel jacks for a loop connection, so an SRS unit plugged into your system's tape jacks won't keep you from using an equalizer, expander, or other processor. Since the output to the loop is SRS-processed when the circuit is engaged, you can also use a tape deck plugged into these jacks to make SRS-encoded tapes.

On the Vivid 3D Theater's front panel are buttons to switch on power

THE SWEET SPOT, WHERE

SOUND AND SPATIALITY

ARE MOST ENJOYABLE,

**WAS VERY WIDE** 

WITH THE VIVID 3D.

and the SRS effect (the only controls duplicated on the supplied remote), a display, and then three more buttons. These are used to select

mono or stereo, defeat the display (which uses amber and green arcs to show the extent of the center and surround images), and select or deselect the signal from the loop jacks on the rear panel.


# ORIGINAL MASTER RECORDING"



ORIGINAL MASTER RECORDING

B.B.King





UDCD 658














**NEW RELEASE UDCD 664** 



**NEW RELEASE UDCD 666** 



UDCD 659

**NEW RELEASE UDCD 2-660** 

# BETTER SOUNDING MUSIC. UPGRADE TO ULTRADISC IIT.

Your favorite artists sound surprisingly better on Ultradisc II™. Why? Because Mobile Fidelity's mastering technology is a cut above—and you can hear the difference. As the creators of the 24k gold audiophile ⊕, we have developed major advances such as The GAIN System, a proprietary mastering system that uses the highest grade of digital technology available. Starting with the original master tapes, we are able to apture every last nuance of the original recording. What does this mean? You'll hear music like you've never heard t before!

# Ultradisc II™ The Original 24K Gold Audiophile Compact Disc.

To receive a color catalog or The GAIN System" technical paper, call 800 • 423 • 5759.



105 Morris Street • Sebastopol, CA 95472 WWW URL address: http://www.mofi.com/ In Canada call 800-267-1216

CIRCLE NO. 16 ON READER SERVICE CARD

These great titles and more available at:

THE WALL

At the far right are two small knobs, "Center" and "Space," and a large "Volume" knob. The "Center" and "Space" controls affect the level of the sum (L + R) and difference (L - R) signals, respectively, before those signals undergo further processing. Turning "Center" up gives you a stronger center image, while turning "Space" up gives you more ambience. Turning "Center" all the way up and "Space" all the way down gives you an almost monophonic signal, while reversing those settings fades centered soloists out almost com-

pletely. I usually preferred the "Center" setting almost full up, with the "Space" knob at about the 3 o'clock position. However, I had to readjust these settings for almost every CD or FM program. Ironically, the smaller knobs needed frequent readjustment, while I normally set "Volume" once, for the highest level that left peaks undistorted, and then left it alone.

I evaluated the Vivid 3D Theater using my main audio system, a more modest home theater system, and via pairs of extension speakers throughout my house. Making A/B comparisons of the enhanced and unenhanced signals was difficult, even with the remote control, because the sound almost always became louder when the SRS function was on.

The SRS circuits are optimized for use with speakers spaced fairly close together. Luckily, I already had two mini-monitors spaced only 31/2 feet apart—the center pair of a four-speaker array used with a Cogent Research SPI processor. When I switched from the Cogent processor to NuReality's SRS box, I first thought that I was still hearing all four speakers. Not so; the two outside speakers were mute. Nevertheless, sitting 9 feet away, I heard a seamless soundstage that started almost directly to my left and ended almost directly to my right. The two speakers were even harder to localize than the four speakers used with the Cogent processor.

The SRS enhancement varied with different CDs and often required readjustment of the "Center" and "Space" controls from the approximately 2 o'clock settings recommended by NuReality. But that enhancement was impressive. Though frequent readjustment is an inconvenience, I especially appreciated the "Center" control and used it to modify overly aggressive multimiked recordings of solo instruments. The Cogent processor can make grand pianos seem 30 feet wide, but turning up the "Center" control on the NuReality processor reduced pianos to their proper size.

NuReality promises that SRS widens the "sweet spot," where sound and spatiality are most enjoyable. The Vivid 3D Theater delivered this, and very successfully. Many very expensive speakers have very small sweet spots, as do most binaural and "three-dimensional" audio processors. But if you are sitting at the far right of the room, SRS still enables you to hear a fairly good balance from the left side of the soundstage. This may be particularly noticeable when you're moving around. The wide sweet spot might even let you get away without a center-channel speaker in a modest home theater setup, since viewers at the sides of the room should still hear the opposite speaker quite clearly.

To determine how well the Vivid 3D Theater created pseudo-stereo from mono sources, I pressed its "Mono" button and played a CD reissue of some old jazz 78s. The



soundstage was spread widely, but bass was exaggerated (as was rumble, presumably from the original 78s) and distortion increased. A symphonic recording from the pre-stereo '50s worked better. However, on a concerto from that period, the piano sounded as if it were across the street. Unfortunately, the "Center" and "Space" controls are inoperative in mono mode, so I could not turn up the "Center" knob to place the piano on the stage with the other instruments.

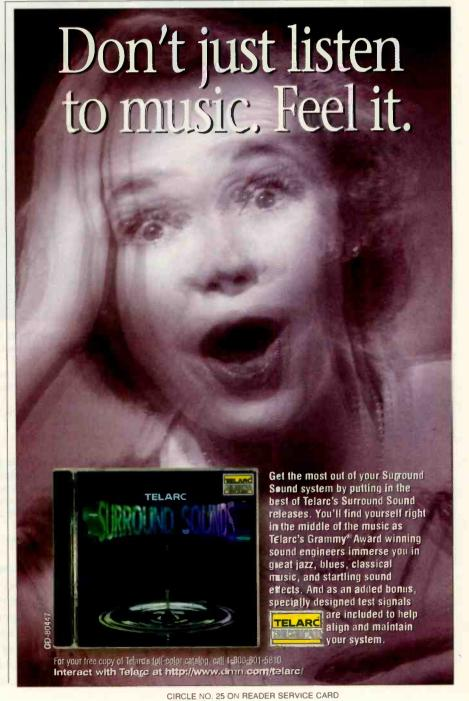
After using the Vivid 3D Theater with the two front speakers alone, I turned on my matching rear-channel speakers. These are fed via a PhaseAround passive processor, which derives an L – R signal from my preamp. With the preamp getting its signal from the NuReality processor, the most noticeable effect on the rear channels was a significant bass boost. Since the bass from these speakers did not need boosting, I preferred the sound with the surround-channel information tapped from a point upstream of the Vivid 3D Theater.

After more extensive A/B listening through my main audio setup, I began to notice changes in the front channels' frequency content. Literature from SRS Labs states that "the enhancement does not rely on encoding or decoding and it does not alter the original program material" except for the sound-field enhancement. I disagree: There were definite timbral changes on all recordings. And on a high-quality system, those changes muddy the sound.

Results were better with my home theater system (which uses Cambridge Sound-Works speakers); the pleasing spread of sounds throughout the room made up for a slight loss of transparency. Again, the bass level (in this case, from my subwoofer) had to be reduced when SRS was on. Using SRS with the "70mm" setting of a Fosgate/Harman Kardon Dolby Pro Logic processor achieved excellent surround effects from music and movies on laserdiscs and from telecasts. The signals were fed to the Vivid 3D Theater before going to the Pro Logic processor; Klayman says that SRS processing gives Dolby Pro Logic more information to use in steering sounds to the various speakers. Once, when I accidentally turned off the surround-channel amp, I was certain that the side speakers were still operating. On some video material, if "Space" was advanced too far or "Center" turned too far down, all sounds moved away from the screen and dialog no longer seemed to come from there.

The 3D Theater also proved a boon in other rooms. The sound coverage on my patio was better than ever. Radio Shack Minimus 7 speakers, mounted near my kitchen ceiling, gained enough bass and spread to sound nearly as good as the speakers in my home theater. In fact, my one ideal use of the Vivid 3D Theater would be to process the signal feeding the amp that powers my remote speakers.

The better your speakers and audio system, the less I think you'll gain from using the Vivid 3D Theater. Listeners with highend systems may find the timbral modifications unacceptable. True, these changes can be somewhat reduced by backing off the "Center" and "Space" controls, but this also reduces the enhancement, to the point that the NuReality processor might as well be out of the circuit. The more modest your speakers, however, the better I think you'll like the NuReality Vivid 3D Theater's SRS enhancement.



# CLASSICAL













# Bartók: The Wooden Prince; Music for Strings, Percussion, and Celesta

London Symphony Orchestra, Antal Dorati MERCURY LIVING PRESENCE 434 357, CD; ADD; 77:45 Sound: A, Performance: A

Janos Starker (Works by Chopin, Bartók, Mendelssohn, Martinu, Debussy, and Weiner)

Janos Starker, cello; Gyorgy Sebok, piano MERCURY LIVING PRESENCE 434 358, CD; ADD; 72:53 Sound: A, Performance: A

Ravel: Gaspard de la Nuit; Debussy: Three Preludes and Pour le Piano Suite; Stravinsky: Three Movements from Petrouchka

Gina Bachauer, piano; John Gielgud, reader (in Ravel) MERCURY LIVING PRESENCE 434 359, CD; ADD; 60:43 Sound: A, Performance: A+

# Grofé: Grand Canyon Suite and Mississippi Suite; Herbert: Cello Concerto No. 2

Georges Miquelle, cello (in Herbert); Eastman-Rochester Orchestra, Howard Hanson MERCURY LIVING PRESENCE 434 355, CD; ADD; 65:42 Sound: A, Performance: A

# Popovers II (Carousel Waltz and Other Orchestral Favorites)

London and Eastman-Rochester Pops Orchestras, Frederick Fennell MERCURY LIVING PRESENCE 434 356, CD; ADD; 64:42 Sound: A, Performance: A

hese essays in audio archeology are not without their pitfalls, but by and large they offer an exciting and engrossing sonic window on the way we were in the late '50s and into the '60s. With that in mind, I've graded them all A for

sound, despite some caveats; the grades you give them may differ, depending on your point of view and the degree to which you find certain anomalies disturbing. I've likewise given all but one of the performances an A. You may prefer Karajan or Bernstein to Dorati, for example, but all of the performers are acknowledged experts in the areas in which they are represented here. The one departure from an A rating is the A+ I've given to the Gina Bachauer disc, which, by a brilliant stroke of imagination, combines the Maurice Ravel suite with John Gielgud's readings of the Aloysius Bertrand poems (in English translations by Christopher Fry) that inspired it. The extra illumination that this sheds on the music demands the premium rating.

As a unique presentation of this often-recorded repertory, the Ravel elbows its way forward in the crowd, so to speak. To some extent the same might be said of Dorati's Bartók, though the presence of the relatively rare ballet score constitutes a stronger recommendation than the frequently recorded Music for Strings, Percussion, and Celesta. And Starker is Starker; what more need be said? From there it's downhill, musically. Ferde Grofé wears thin quickly (kudos to him for his brilliant orchestrations for George Gershwin, but his own music is decidedly shallow). The Victor Herbert concerto, though downplayed in the cover art and admittedly less colorful and bold, has somewhat more substance. And the Pops pieces are just that: fun, but less than great music.

The real focus of this Mercury series is on the sound, however. The orchestral pieces are captured with an extremely close-up perspective that appears to hover over the conductor's head. It enables you to hear the first-desk players plus the body of sound from behind them, almost as though each solo had its own touch-up mike. Actually, most or perhaps all of the tracks were captured with three mikes, each presumably feeding its own track on

# The Sweet Sound of Vinyl is Back!

- Original Generation Master Tape Source
- Half-Speed Mastered with The GAIN System.
- Specially Plated and Pressed on 200 grams of High Definition Viny
- Dust-Free, Static-Free Rice Paper Inner Sleeves
- Special Protective Board
- Heavy Duty Protective Packaging
- Super Fi Super Stars Limited Edition





MESL 2-239

Books and Soul



MFSL 1-247



MFSL 1-250



RELEASE MESL 1-240



MFSL 1-246



MFSL 2-248



MFSL 1-252



HEW RELEASE MESL 1 255



105 Morris Street • Sebastopo!, CA 95472 800-423-5759 e-mail: mofi@mofi.com

WWW URL address: http://www.moff.com/ In Canada phone (800) 267-1216

CIRCLE NO. 17 ON READER SERVICE CARD

half-inch, three-track tape. This technique can create a soundstage stability and believability that touch-up multimiking makes problematic. The tapestry of sound that is thus laid at your feet is what makes the orchestra recordings so exciting, but this sonic effect has nothing to do with the way you hear music in a hall. For that reason, it is radically unlike current recording technique, which seeks above all the "realism" of the ambience and listener perspective that the composer expected in creating the music.

That's not the only characteristic to which you may take exception. If you have the volume fairly high when you start the Dorati disc, for example, you will be reminded how noisy studio air-conditioning used to be. And the LP medium could barely contain a halfhour per side, even given fortuitous music timings, while these CDs all run more than an hour. Hence they combine material originally intended for issue on separate LPs. In the Pops, though two orchestras are involved, this makes little difference. But on the Bachauer disc, the disparity in her piano sound-between the London sessions and the Petrouchka transcriptions recorded in New York-is somewhat disturbing. In fact, only the Grofé/Herbert disc was recorded in a single venue, though the Herbert was originally on a separate LP. Finally, these are analog recordings that tend to lose clarity in the climaxes (notably on Dorati's Bartók) even when the pianissimos are deliciously captured.

"Audiophile" these recordings certainly are, though they don't represent an unassailable sonic ideal. Taken for what they are—or were—these albums are quite fascinating. But don't expect them to outclass the best of today's recordings, particularly if music rather than sound is your overriding reason for listening.

Robert Long

## Kuhnau: The Biblical Sonatas

John Butt, harpsichord, clavichord, and organ HARMONIA MUNDI FRANCE 907133 CD; DDD; 72:23 Sound: A, Performance: A+

Any previous impressions of Johann Kuhnau (1660-1722) as a boring predecessor of

J. S. Bach will be dispelled by this quirky collection of long-forgotten program music. This organist, writer, composer, theorist, language expert, church



music director, and practicing lawyer created some of the first verbal/musical illustrations of Biblical stories.

Each of the six keyboard sonatas illustrates a different Biblical story. Kuhnau provided a

# DODO BANTOCK DODO

# The Cyprian Goddess, Helena, and Dante and Beatrice

Royal Philharmonic Orchestra, Vernon Handley HYPERION CDA66810 CD; DDD; 69:17 Sound: A, Performance: A

Hearing Granville Bantock's extremely cinematic tone paintings

caused me to wonder if there might not be a screen image to go with these colorful works, even though two were written before movies existed. Bantock creates the feeling of an un-

folding story in "The Cyprian Goddess" and "Dante and Beatrice," where the programmatic style of Richard Strauss is wedded to French exoticism.

"The Cyprian Goddess" is really Bantock's Third Symphony. This British composer had a rather wide view of what a symphony is. The goddess is Aphrodite, and the work was inspired by two Latin verses dedicated to her. Bantock's wife is

the dedicatee of "Helena"; he called his "Dante" score a psychological study rather than a depiction of various Dantean episodes in detail.

This sumptuous off-thebeaten-path musical journey

is appropriately played and was cleanly recorded by engineer Tony Faulkner. John Sunier

German version of the verbal program, with details of the story prefacing each sonata, and written into the score is a text in Italian. He wrote that although music "directly parallels and affects the human emotions... the words in texted music make the primary emotional impression on the listener."

Organist John Butt chose three keyboard instruments, selecting the one he felt best fit each sonata. The organ of Hertz Hall at U.C. Berkeley is used for the First and Fourth Sonatas. The First, "The Combat Between David and Goliath," is a precursor of the many 19th-century battle pieces, with sounds of struggle verging on atonality, "travel music" as the Philistines are pursued, and victorious hoopla at the conclusion. There are even bird sounds, more expected from a Wurlitzer theater organ than from an authentic copy of a baroque organ!

The happy feeling of The Third Sonata, "The Wedding of Jacob," is given to the harp-sichord. The opening of the Second, "The Melancholy of Saul Assuaged by Means of Music," is a sentimental (in the best sense) depiction that calls on the clavichord's ability to "bend" notes. In the Fifth, "Gideon the Savior of the People of Israel," the clavichord conveys an unexpectedly wide range of sounds in another piece of battle music.

Don't raise the volume of the subtle clavichord sonatas, or the organ tracks will be excessive. Harmonia Mundi France is to be commended for keeping the level at a natural balance among the three instruments featured in this excellent collection of inventive keyboard gems.

John Sunier

# Where Shall I Fly (Mozart and Handel Arias)

Jennifer Larmore, mezzo-soprano; Lausanne Chamber Orchestra, Jesús Lopez-Corbos TELDEC 4509-96800, CD; 63:30 Sound: A-, Performance: A-

This is a remarkable recording, if you can stand the constant emoting or plan only to dip



into individual tracks. These high-power and devilishly difficult opera excerpts, many of them rarely performed these days, seem to hold no terrors for Jennifer Lar-

more. An occasionally intrusive flutter aside, her voice has all the qualities they demand: stamina, power, and flexibility. The accompaniments are fluent, lively, and precise. Somewhat annoyingly, the program intermixes Mozart and Handel. Sound balances and acoustics are fairly standard; Larmore's mezzo-soprano voice dominates preemptively. The booklet contains full texts and trilingual paraphrase/synopses. Robert Long

Pärt: Fratres; Cantus in Memory of Benjamin Britten; Summa; Festina Lente I Fiamminghi, Rudolf Werthen TELARC CD-80387, CD; DDD; 1:09:00

Sound: A+, Performance: A+

The Belgian chamber orchestra I Fiamminghi lends its rich string tone to Arvo

Pärt's "Fratres." This work is based on repeti-

tions of an austere, hymn-like theme and is played in six different ensemble versions. Inspiration for this piece was a procession of monks moving through an abbey by flickering



candlelight. Diverse aspects of the score are illuminated by the changing instrumentation.

The lengthy melody in "Festina Lente" is played simultaneously in

three different time values, one of the 15thcentury techniques borrowed by Pärt in his mystically introspective music. Velvety massed strings hallmark this meditative album; if even a hint of steeliness shows up, something in your system is likely at fault. John Sunier

# Zelenka: Six Trio Sonatas, ZWV 181; Missa Dei Patris; Confitebor; Laudate Pueri; Three Capricci

Soloists; Virtuosi Saxoniae, Ludwig Güttler BERLIN CLASSICS 0011502BC Four CDs; DDD; 4:08:36 Sound: A, Performance: A

What distinguishes Jan Dismas Zelenka from the plethora of baroque mediocrity available on CD? Well, Bach himself esteemed the music of the introverted Bohemian Catholic musician, and today his music is finding renewed acceptance for its great beauty and originality.

Handel or Bach may come to mind, but one soon senses Zelenka's highly individual style, which is less predictable than that of other composers of the period. The technical virtuosity required of some of the instrumental soloists is very high; bassoonists must love Zelenka for the workout they receive. Like Bach, he absorbed the total compositional knowledge of previous musical generations




and then put that knowledge to the test in his own works.

The Trio Sonatas, primarily for two oboes and continuo, are far from garden-party back-

ground music. Melodic and rhythmic patterns are varied and constantly changing. Italian opera was the model at the Dresden court, where Zelenka toiled, but in his 20 Masses he went his own way. The late ones, such as the "Dei Patris," go beyond opera influences, using a combination of mournfulness and ecstatic expression.

A single booklet, with all English notes in one spot, would make it easier for those wanting to learn more about Zelenka and his music. Otherwise, this CD set, with its attractive and very natural sound, is a commendable introduction to one of the most original composers of the baroque period. *John Sunier* 



CIRCLE NO. 11 ON READER SERVICE CARD

# Let Us Entertain You!

As a professional association of audio/video specialty stores, PARA sets the standards for high quality retail shopping. Member dealers know quality, service, and most of all, they know music and home theater.



# **PARA Home Theater Specialists**

- PARA stores will take the time to ask about what you already own and suggest home theater components that will integrate into your current system.
- PARA home entertainment professionals are educated to explain the newest technologies in clear, friendly language, helping you get the best value for your money.
- V Let us help you choose the system that's just right for you



CALL 1-800 4-PARA 94 to find the PARA dealer nearest you!

Professional AudioVideo Retailers Association

# $ROCK \sim P$




Intoxicated Mar Mick Harvey MUTE 9012-2, 44:46 Sound: B, Performanze: B

# Murder Ballads

Nick Cave and The Bac Seeds MUTE/REPRISE 2-46195, 56:36 Sound: B+, Performance: A

ey, they don't call 'em The Bad Seeds for nothing. Fishing around for album inspiration recently, bandleader Nick Cave chose the trusty old murder ballad; for his own album, his guitarist, Mick Harvey, settled on an



English translation of obscure French hepcat Serge Gainsbourg's cabaret-cool material from the '60s. Needless to say, the two projects are equally grim and gloomy.

Employing a healthy dose of wheedling organ, plus the sultry vocal talents of Anita Lane, Harvey succeeds in capturing that smoky Gitanes feel of his bohemian subject, especially on the seedier numbers ("Sex Shop," "69 Erotic Year," and "The Barrel of My 45"). His voice is not always up to the task, but in a duet with Lane, "Bonnie and Clyde" (originally done by Gainsbourg and Brigitte Bardot), he achieves a perfect, murmured balance in a celebration of the rakish gangster lifestyle. And one fact repeatedly surfaces throughout these facile readings: The record was obviously a labor of love for Harvey, who seems bent on hipping the world to France's own tortured take on Leonard Cohen beat-dom. Les Misérables, indeed.

Even on his best, most sunshiny day, however, Nick Cave will always be the baddest of The Bad Seeds. His voice is as deep and final as a casket lid slamming shut on Murder Ballads' sinister centerpiece, "O'Malley's Bar." This 15-minute tale of sin and salvation is about a town nobody who finally gets attention by systematically blowing away every patron at his neighborhood pub. It's a splatterfest that could only have come from the black-humored mind of Cave, who plays somber piano on the track to underscore the grue. There are no reporters here crying "Oh, the humanity!" There's just this lyrical vulture, repeatedly pecking at society's carcass with his amoral parables. As in classic Appalachian traditionals like "Knoxville Girl" and "Pretty Polly," Cave's characters kill each other for no apparent reason and display no remorse over their deeds. In the gorgeous processional "Where the Wild Roses Grow" (a duet with fellow Aussie Kylie Minogue), the protagonist finally gets a date with his object of desire, and what does he do? He lures her down to the riverbank and bashes her skull with a rock. The draped beauty of the music works in startling contrast to the creepy wordplay.

This disc is perhaps the apex of Cave's enduringly gothic shtick. He even finds morbid humor in Dylan's religious treatise "Death Is Not the End," letting just about every musician involved in the session sneer out a verse before hammering his cynicism home in the final join-hands chorus. And his sendup of the traditional vengeance yarn "Stagger Lee" is positively feral, with the singer crowing like a spurred rooster over his foe's lifeless body—all to a funky, minimalist backbeat. Cave is not afraid to deal himself some rough justice, either: "Henry Lee" finds the fickle fiend hacked to death with the penknife of co-vocalist Polly Jean Harvey, who will brook no infidelity at all.

And piano, either Cave's or Conway Savage's, is the signature instrument that inches this funereal pall along. There's so much of it that the , \$\vec{\varepsilon}\$ uninitiated might think Nick Cave has grown soft over the years. Far from it. He and The Bad Seeds are simply finding more latent, insidious ways to be ghoulish. Mock them at Tom Lanham your peril.

/IDEO/PROCESSORS/CAMCORDERS/VIDEO/C**am**eras/Portab RING MACHINES/CD PLAYERS (DEDC

# Receivers

MONITORS/COMPUTER

TOP RATED Technics



### Technics SA-GX490 **Home Theater Receiver**

oglc •Class H+ amplifier circuitry •37-key Mtr. List Price \$399.95

24995

Technics SA-GX190 \$15995 JVC RX-317 \$16995 Kenwood KRA-5070 \$19995

**Technics SA-GX790** \$37995 Denon DRA-835R 100 watts/ch., AV, 40-AM/FM presets, remote \$449°5

A Power Amp for Subwoofers!



# dbx XB150 Subwoofer Power Amplifier

 Designed to work with subwoofers only while main amp is free to power only the midrange and highs & thus work with less efort & distortion •Boosts bass with 140 watts RMS into 4 ohms from 20-200Hz and just 0.05% THD •Volume control

(DBX XB150)

# Separate Components

AudioSource



### AudioSource AMP One **Power Amplifier**

•80-watts/channel •Bridged power output of 200-watts mono •Toroidal power transformer Left/ right output controls plus separate dedicated high & medium level inputs

\$269<sup>95</sup>

(ASO AMP ONE)

Technics SE-A1000 \$35995 Proton AA-1660 \$59995 Luxman M-375 579995

AudioSource PRE ONE \$22995 AudioSource TNR ONE \$19995

JBL Loudspeakers

CD Players/Changers

### Technics



### Technics SL-MC50 Mega CD Changer

Changer holds 60 discs plus convenient single-disc play feature •32-track program-ming •MASH 1-bit D/A converter •Remote Mft List Price \$399.95

(TEC SLMC50)

Technics SL-PG450 513995 **Technics SL-PD787** 515995 JVC XI -F215 \$19995 Aiwa DX-C100M ng. remote \$34995 Denon DCD-3000 \$699°5

# Cassette/DCC Decks

# \*600 OFF PHILIPS

# Philips DCC900 Digital Compact Cassette

ttes using Dolby B & C • Auto-re erse •Headphone jack •F Mfr List Price \$799.95

	(FRI DCC900)
TEAC V-375 -Doiby 8, auto-tape selector	\$69°
Aiwa AD-F450 *3-heads, Dolby B.C. HX-Pro.	fine bias, remote \$129°5
+2 heads Dolby B.C. HX-Pro.	fine bias, remote \$229°5
*3-heads, Dolby S. B.C. HX-	Pro, remote\$289°5
Fostex XR7 -Multi-track 4-track 6-inputs	s, parametric EQ S52995

# **Double Cassette Decks**



### Aiwa AD-WX727 **Double Cassette Deck**

Deck #1: auto-rev. playback; deck #2: auto-rev. record & playback Dolby B/C/ HX-Pro

•High speed dubbling •Remote

Mtr. List Price \$300.00

(Alli Abii	1-161)
TEAC W-515R -Deck # 1: auto-reverse, Dolby 8	\$89°5
Technics RS-TR262  •Dual auto-rev , Delihy B/C/HX-Pro	\$159°5
TEAC W-850R  *Dual auto-rev, Lowy E. C. HX-Pro	. \$199°5

Technics RS-TR575

### 65% OFF Mfr. Sug. Retail

IJBL

JBL LX600 3-Way Speakers

•10" woofer •Titanium dome tweeter •200 watts power handling •8 ohm impedance eeter •200 Black cabinet Mfr. List Price \$858.00

# \$**999**95/pair

JBL PS120

(JBL LX600) JBL SC305 each \$12995 JBL Pro III Dair \$14995 JBL PS60 JBL PS100

### Turntables/Cartridges



THORENS

3-SPEEDS 33/45/78 RPM

### Thorens 180 3-Speed Belt Drive Turntable

 33, 45, 78 r.p.m. \*Automatic shut-off & auto-retract \*Synchronous motor \*Adjustable anti-skating \*External power supply \*Includes Stanton cartridge Mir. Sug. Retall \$429.95

\$29995

**Technics SL-BD20** 511995 **Technics SL-BD22K** \$14995

Thorens TD-318 MkIII \$52995 Audio Technica AT-311EP 52995

AudioTechnica AT-440ML Cartridge, standard mount, MicroLine stylus \$9995

# Mini Systems



### JVC MXC77 Remote Mini Audio System

•6-disc CD changer + separate single CD tray •Dual auto-rev. cassette with Dolby B&C -AM/FM tuner with 40 presets •Bi-amplified 18 watt/channel speakers/27-watt subwoofer

44995

(JVC MXC77)

ed speakers CALL

*3-disc CD, dual A/R cassette, AM/FM	°199°
Aiwa NSX-V10 •CD, dual A/R cassette, AM/FM, remote	\$219°
JVC UXT3-BK -CD A/R rec/play cannot te AM/FM	\$259°
Aiwa NSX-V150M -60+1 CD, dual A/R cussintin, AM/FM	\$49995
Yamaha GX-5 TOP RATED	

### **Speakers**

auto-rev. rec/play, Dolby B, C, HX-Po \$22995

Dolby B/C/HX-Pap \$ 19995



# Bose® 301® Series III

Direct/Reflecting® Speakers

Compact speakers that provide Stereo
Everywhere®- full stereo almos anywhere in ne room •8' woofer •Two 3' tweeters
pace" Array •Black or walnur grain

\$94095/pr. (808 301-III-BK)


Pinnacle PN5+/Oak pair \$9995 \*Compact, 2-way, diaduct port for for feeling and the Compact, 2-way, diaduct port feeling and and the Compact, 2-way, diaduct port feeling and and and and another feeling ano

**Technics SB-CSS70** \$12995 Bose 201°-III Was \$198/pr. \$159°5

Bose 501V par \$51800 ting", floor-standing

## **Mobile Fidelity**

er, 12' woofer, 100 watts each \$29995



Old Wavs **\$24**99

Also Availabe at \$24.99 per CD

R.E.M.: Murmur, MOB 642 Cat Stevens: Teaser & The Firecat, MOB 649

CALL TO ORDER MUSIC REVIEWED IN THIS ISSUE

## CALL US TOLL FREE FOR ITEMS NOT LISTED IN THIS AD

**SE HABLA ESPANOL** 

SEND MONEY ORDER, CERTIFIED OR CASHIER'S CHECK, MASTERCARD, VISA, AMERICAN EXPRESS or DISCOVER CARD (Include Interbank No. expiration date and signature) To: J&R Music World, Dept AU0496, 59-50 Queens Midtown Expwy, Maspeth, Queens, NY 11378. Personal and business checks must clear our Authorization Center before processing. Shipping, handling and Insurance Charge (Continental US) is 5% of the total order with a \$4.95 minimum for orders up to \$500; 4% for orders over \$500 to \$1000; and 3% for orders over \$1000. For heavyweight/over-sized items, shipment by air, or to Canada, Hawall, Alaska, Virgin Islands & Puerto Rico please call for Information. DO NOT SEND CASH. Sorry, no C. D's. NY residents please add sales tax. ORDERS SUBJECT TO VERIFICATION & ACCEPTANCE. NOT RESPONSIBLE FOR TYPOGRAPHICAL OR PICTORIAL ERRORS. ALL MERCHANDISE SHIPPED BRAND NEW, FACTORY FRESH AND 100% GUARANTEED. Some quantities may be limited. Copyright 1996 J&R Music World. City of NY Dept. of Consumer Affairs License Numbers 0900310/0900615/0900617



T Shop By Phone or to order a FREE CATOLOGUE 24 Hours A Day, 7 Days A Week

Visit RWORLD at 31 Park Row, NY, NY

-800-221-8180

### **Black Diamond**

Stan Ridgway BIRDCAGE 11007, 50:59 Sound: B, Performance: B+

Stan Ridgway is the music world's version of a character actor. With his carnival barker's phrasing and sardonic demeanor, he's like the instantly identifiable second banana who brightens the screen for a few minutes before the leading man steps back to the fore. Of course, Ridgway has the same predicament as any good character actor-he's typecast. People remember that yowling voice from his early '80s hits with Wall of Voodoo, "Mexican Radio" and "Ring of Fire," and it's because of



this distinctive instrument that his identity has frozen in time.

Black Diamond is Ridgway's conscious effort to stretch out and break ties with his histo-

ry. His first post-I.R.S. album is a low-budget production that finds the Los Angeles singer/ songwriter stripping down to spare guitar, keyboards, and percussion. In the process, he places greater emphasis on his songs, which he

sings as straight as possible. Certainly "Luther Played Guitar" and "Wild Bill Donovan" don't fit with Ridgway's New Wave past. The former finds the singer inhabiting the mind of Johnny Cash as he wistfully recalls his early sideman, Luther Perkins. The latter, a Warren Zevon-meets-Bob Dylan folk ballad, chronicles the exploits of one of America's seminal spies. Speaking of Dylan, Ridgway revives "As I Went Out One Morning" from John Wesley Harding, giving a refined reading to an intriguingly cryptic but seldom-covered song. "Gone the Distance" is yet another Kurt Cobain elegy. Black Diamond's seven other songs are less immediate but, in the long run, every bit as worthy.

This is the kind of album that's likely to slip through the cracks, which is unfortunate. Ridgway is by now a certifiable journeyman, but Black Diamond indicates his best work may lie ahead, even if he may be destined to be the rock 'n' roll Warren Oates. (Available from Birdcage Records, P.O. Box 784, Sierra Madre, Cal. 91024.) Steven Stolder

# The Valentine Tapes

Sharkboy NUDE 4CD, 39:33 Sound: B, Performance: B

Somewhere between the precious niceties of the 4AD label and the sleepy Gothic twang of Mazzy Star sits surreal U.K. combo Sharkboy. Wrapped around the unearthly moan of


soulless sister Avy, the music bounces through Duane Eddy-ish guitar boom and a general feeling of country loneliness. But unlike Mazzy's dour Hope San-



doval, Avy and Sharkboy have a selfdeprecating sense of humor, although the core of Sharkboy remains relatively shadowy. The band seems more concerned with pushing its parameters than settling on a recognizable style. Yet if you like your singers all dusky and magenta-hued, Avy's the gal for you. Like that old Halloween standby Elvira, she can chill your spine and tickle your funny bone simultaneously. Tom Lanham

# ................. **FAST TRACKS**

Rank & File: Mark Germino (Winter Harvest WH 3303, 57:43). Gruff-voiced Germino is one hell of a storytelling songman. On this "non-electric guitar album," as he calls it, his lyrics shine through the rock 'n' roll center stage. His melodies are toe-tapping catchy, and your attention will be rewarded by the stories he spins. M.T





# CALL 7 DAYS A WEEK • MON-FRI 9AM-8PM • SAT 10 AM-7PM • SUN 11AM-5PM



The Celestion 100 uses a 11/4" metal ome tweeter, unique bass driver materials, gold-plated binding posts and a high-quality crossover network containing two separate filters, allowing the pitters a circular separate.

for either a single or bl-wire arrangement



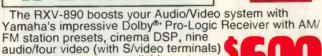
The 301 Series III is an efficient, high power system. It's attributes include Direct/Reflecting® Design for life-like sound, an 8-inch woofer and two 3-inch tweeters positioned in the Bose Free Space® array for clear, MSRP....\$369 accurate stereo sound



The M-363 packs 125 watts per channel of high power and excellent low impedance driving capability for speakers in this class A/B stereo power amplifier. Gold plated input terminals extend the life span of the

extend the life span of the input connection section.

MSRP.....\$795



- morie luis

inputs and remote controllable motordriven volume control with LED.



Experience the V-2030S remote three-head stereo, center-mounted cassette deck with headphone jack, Dolby B/C Noise Reduction, Dolby HX Pro Headroom extension, Dolby S and manual bias control. Antivibration construction for quality sound .....\$650

YOUR ACCESSORY HEADQUARTERS audioquest STRNIGHT WIRE MIDNS



Feel the power of Cerwin Vega's HT-12 PWR ported 12-inch subwoofer featuring a 150 watt internal amplifier, variable crossover, 12-inch dual voice coll drivers, clipping protection with Indicator, auto turn-on, phase reverse switch and remote motor-driven volume control. A five year limited warranty from the manufacturer

ensures your satisfaction. .....\$900 MSRP

The DCM-460 is equipped with a bi-directional carousel loading mechanism which accommodates up to five CDs. with continuous playback. A dual 20-bit Digital-To-Analog Converter delivers clear, natural sound at any signal level. MSRP. \$450

harman/kardon

The HD-7325 remote CD player with 3-D Bit-Stream DAC, 3-Beam Laser pick-up, audible two-speed cue and review, intro scan feature, auto search mode, Coaxial Digital Output and separate power supply for each section, uses discrete circuits along the analog audio signal path. MSRP....\$319



# VISIT ONE OF SIXTH


6 DAYS • SATURDAY 10-6 • MONDAY - FRIDAY 10-9:30 SATURDAY 10-6 • SUN 10-7 • MONDAY - FRIDAY 10-9:30 SATURDAY 10-6 · SUN 10-7 · MONDAY - FRIDAY 10-9:30 SATURDAY 10-6 • SUN 10-7 • MONDAY - FRIDAY 10-9:30 ANY ADVERTISED PRICE IN THIS MAGAZINE

NO RESTOCKING CHAR CHARGED WHEN SHIPP



# JAZZ~BLUES

ECORDING





Saga Randy Weston VERVE 314 529 237-2, 74:48 Sound: B, Performance: B+

andy Weston embodies jazz. His music is charged with the soul of African rhythms, his piano playing is stoked by boogie-woogie, and his arrangements are tinged with the air of

Ellington. Weston is a musician who is informed by the past but who doesn't live in it.

On Saga, Weston gathers a veteran group of musicians who sound like they're still hitting their stride. Trombonist Benny Powell and saxophonist Billy Harper, in particular, are revelations as they find new life in Weston's blues-inflected themes. On "The Beauty of It All," Harper's smoke-charred tenor blows smolder-

ing lines across Weston's open-ended phrasing. Another veteran, drummer Billy Higgins, teams up with the relatively young bassist Alex Blake, who plucks earthy pizzicatos and vamps furiously. Higgins can play at the edges of a rhythm while still making a band swing like furious pistons. Add to this alto saxophonist Talib Kibwe, who gives a wild, swirling solo on the samba-driven "Tangier Bay" and trades off with Harper on "Saucer Eyes."

Reminiscent of Thelonious Monk, Randy Weston is a transparent player who never calls attention to himself, even on the solo tracks. But suddenly you realize that he has taken you through some extraordinary harmonic changes. By extension, he rarely makes monumental albums. Instead, they insinuate themselves quietly, like Mona Lisa's smile. But she might have a slightly more joyous grin if she heard Saga. John Diliberto

# TAB BENOIT

Standing on the Bank

Tab Benoit
JUSTICE JR 1203, 1203-2, 50:38
Sound: A, Performance: B+

On his third release as a leader, guitarist Tab Benoit draws heavily on the influences of Albert King and Freddie King. A stripped down affair recorded live to two-track, Standing on the Bank showcases the South Central Louisiana native's soulful vocals and razor-sharp guitar work in a collection of originals and blues classics. While certain covers (Leon Russell's "Me and My Guitar," Willie Dixon's "The Seventh Son," Blind Lemon Jefferson's "Matchbox Blues," and the classic jamming vehicle "Going Down") come off as ordinary bar-band fare, Benoit makes more personal, dramatic statements on the powerful title track, a lowdown Delta-flavored original that bears the unmistakable stamp of John Lee Hooker, and on his unaccompanied country blues original "Still Going Down the Road."

Willie Nelson adds a nice touch with his signature vocals and nylonstring guitar work on "Rainy Day Blues," an intimate duet with Benoit (whose steady toe-tapping sets the tempo). "If I Could Quit You" is a sultry slow-dance vehicle in the vein of Earl King's "Those

Lonely Nights"; it is perfect for a hot August Saturday night at the Mid-City Rock 'n' Bowl, one of Benoit's favorite venues in



New Orleans. And his heartfelt rendition of "Laundromat Blues" contains some particularly toe-curling licks and direct guitar quotes from Albert King himself.

With Standing on the Bank, the 28-year-old Benoit distinguishes himself as a strong contender on the new blues-rock scene; he's got chops, plays with conviction, and above all has heart—a necessity for a bluesman.

Bill Milkowski

Jim Campilongo and The 10 Gallon Cats

BLUE HEN #1, 43:26 Sound: B, Performance: B+

Brisbane Bop: Western Swing, 1961-64

Jimmie Rivers and The Cherokees JOAQUIN JR2501, 71:20 Sound: C-, Performance: A-

People tend to put jazz and country at opposite ends of the spectrum, but there's long been a junction where the two mix it up. The resulting fracas, whether you call it western swing or cowboy jazz, has maintained loyal ad-



herents since Bob Wills and The Texas Playboys first rode the range more than 50 years ago.

Jim Campilongo and The 10 Gallon Cats represent the genre's cur-

rent state of the art. Campilongo, an accomplished and innovative guitarist, penned 11 instrumentals for the group's self-titled debut. (Stick around after the last track to hear "Ping-Pong," an unlisted bonus selection.) He and his sidemen—steel guitarist Joe Goldmark, bassist Chris Kee, and drummer Ken Owen—keep it clean, sweet, and snappy throughout. Only "Bully Cat," an intoxicatingly raunchy seven-minute roll in the mire,

stretches out at length; the rest of the cuts clock in at an average of three minutes each. Nary a word is sung, but the tunes are so varied and lively that vocals would



have spoiled the mood. Campilongo's playing reveals a range of influences stretching from Roy Buchanan to Chet Atkins. One highlight, "Swingin' with The Cats," pays homage to Jimmie Rivers, another Campilongo favorite, albeit one of considerably less acclaim.

Rivers was the leader of an eight-man, late '50s to early '60s house band at DeMarco's 23 Club, a Brisbane, California, nightspot. There, when they weren't backing Lefty Frizzell or Ernest Tubb, Rivers and the boys indulged their own whims. *Brisbane Bop* captures those flights of fancy, and it's a revelation.

Rivers is a sophisticated, fleet-fingered player with a fondness for Charlie Christian and Barney Kessel. His eclectic taste in material encompasses everything from pop standards to the odd Art Pepper cover. Brisbane Bop is culled from informal recordings made by Vance Terry, The Cherokees' steel guitarist. Although it's not clean by today's standards, the CD is eminently listenable and has its own kind of honky-tonk charm. The "whoops" from the crowd and on-stage announcements

("every Sunday we'll start at 7...so you can get drunk and go home early") gives the 19-song collection a roadhouse ambience.

The 70-year-old Jimmie Rivers doesn't play much anymore, but he sat in recently with The 10 Gallon Cats. Jim Campilongo, meanwhile, appears frequently at Rivers' old stomping ground, the 23 Club. What could be more natural than a collaborative album? We'll have to wait for that one, but in the meantime, these two collections should tide us over just fine. (Jim Campilongo and The 10 Gallon Cats is available from Blue Hen Records, 258 San Benito Road., Brisbane, Cal. 94005; Brisbane Bop: Western Swing, 1961-64 is available from Joaquin Records, 254 Scott St., San Francisco, Cal. 94117.)

# Puttin' It Down

Terry Evans
AUDIOQUEST AQ-CD 1038, 52:35
Sound: A+, Performance: A-

Maybe it's his Vicksburg, Mississippi, roots, or it might be that this "live"-in-the-studio recording presents such a clear portrait of a naturally gifted soul/blues singer. Whatever the reason, *Puttin' It Down* feels real. After 25 years on the L.A. club and session scene, Terry Evans has paid his dues through thousands of gigs and countless recordings as a backup vocalist. Now his deep, resonant voice is front and center, where it belongs.

To maintain the feel of his live shows, Evans used his touring band (smart) and added old buddy Ry Cooder (very smart), who contributes some of his best fretwork in years. Cooder's evocative guitar sound is more color and flavor than mere individual notes or chords. He's an intuitive player who bypasses the brain and heads straight to the spirit.

Evans and company pull out all the stops on "Down in Mississippi," a J. B. Lenoir tune that will send shivers down your spine. Evans preaches the potent southern imagery of the song as Cooder's guitar stings like a thousand bees and Jim Keltner's drums fuel volleys of thunder. The shuffle beat that percolates through "Rooftop Tomcat" gives Evans plenty of room to growl and howl. But the album's



finest moment is the final track, "Blues No More." Evans begins the song with his voice pulled way down low, drawing you in. Slowly, very slowly, he lets the

tension build, begging and pleading, but still manages to hold on to his dignity. It's a chilling performance.

Contemporary R&B artists rarely achieve the heights that Terry Evans and Ry Cooder have attained on *Puttin' It Down*. The interplay is magic. Steve Guttenberg

AUDIO/APRIL 1996



hvent · Audio Control · Aiwa · AKG · Altee Lansing · Audi
mology · BAK · BAO · Bazooka · BBE · Beyerdynamics
etti · Brother · Canon · Carver · Cerwin Vega · Celestion
gas · Canton · Cackalarm · CRD · Denon · Dynamat · Grad
flarmon/Kardon · Hitachi · Hughes · Infinity · Jamo · JB
vies · Canton · Ocealarm · Monitor Audio · Monster
viles · Committee · Misabishi · Monitor Audio · Monster
viles · Committee · Procean · PS Audio · Rane · Reckfort
e · Panamax · PPI · Procean · PS Audio · Rane · Reckfort
e · Runco · Sounderatismen · Soundstream · Sembeiser
wood · Slarp · Sony · Sonance · SSI · Stewart · Tannoy
Threat · Tahrica · Tannoy

# STORAG



SORICÉ SYSTEMS Include... Video, Cassette, LP, Laserdisc and Component Storage Units.

- Our A300 Model shown stores 300 CD's.
- Impeccably crafted in these Premium Solid Hardwoods: Oak, Walnut, Teak or Cherry.
- Adjustable Shelves store any combination of CD's, Videos & Cassettes - all in One cabinet
- Adjustable Solid Brass Bookends keep Discs & Tapes upright and in place.
- . Cabinets can be stacked, wall mounted or left free standing.
- . Optional Wood or Glass Doors are available.
- Enclosed back provides dust protection.
- ◆ Compact size: 391/2"H x 231/2"W x 71/2"D. Cabinet comes assembled.

PO Box 747-22, Nutley, NJ 07110

Credit Cards, Checks and Money Orders accepted 30 Day Money Back Guarantee and a Full One Year Warranty on all Models.

For FREE Color Literature & Prices on our Full Line of Quality Products

Call: 1-800-432-8005 Fax: 1-201-667-8688

# Storage Solutions



# CD, Audio and Video Storage

- » Fully Assembled! » 100% Solid Oak!

- » 30 Day Money Back Guarantee!
- » Made in U.S.A.
- » Smoked Glass Doors » A justable Shelves
- » No Hidden Costs

# Just One Low Price!

Call or write for a free color brochure

AGM Woodworking 870 Capitolio Way #5 San Luis Obispo, Ca. 93401 (805) 544-8668

1-800-858-9005 VISA



STORADISC "- See why CD Review picked our Library Series as their "top choice". Fine-furniture quality in a variety of finishes and sizes. Call or write DAVIDSON-WHITEHALL. 555 Whitehall Street, Atlanta, GA 30303, 1-800-848-9811

"We will even design a piece to your exact specifications!"





PRO AMP STAND



**■ COMPONENT CENTERS** 







Call us today for your local dealer and a copy of our detailed Newsletter with product photos and specifications...

4147 TRANSPORT STREET . VENTURA, CA 93003 (805) 644-2185 • FAX (805) 644-0434

# At last.....

the perpect way to store CD's; our CD box holds

### **60 CDS**

in light or dark oak @ \$69.00, or walnut. @ \$74.00, all plus \$7.00 for shipping & handling.



# Hills Products

P.O. Box 55 Candia, NH 03034 - call us at 1-800-247-2018 with orders - or for a free catalog of all our fine products!



America's best disc, tape and component storage system Free mailorder brochure

Per Madsen Design (415) 822-4883 P.O. Box 882464, San Francisco, CA 94188

# The AUDIO CD STORAGE CONNECTION

puts manufacturers of CD storage units in touch with the ideal audience... CD purchasers

unsurpassed in size, buying activity & the need for storage of their ever-growing CD collections!

Take advantage of this ideal opportunity to increase your company's sales by participating in the next

# CD STORAGE CONNECTION

For advertising information call:

1 • 800 • 445 • 6066

(Monday-Friday, 9-5 EST) Or Fax 212 • 767 • 5624

# HIGH - END !!!

Specializing in the finest home audio from around the world.

ACOUSTIC RESEARCH, ADCOM, APOGEE, AUDIO POWER INDUSTRIES, AUDIO RESEARCH, CALIFORNIA AUDIO LABS, AUDIOQUEST, CREEK, CWD, DAY SEQUERRA, ENERGY, EPOS, EXPOSURE, FORTE, KRELL, LINN, LEXICON, MAGNUM DYNALAB, MARANTZ, MIRAGE, NAKAMICHI, ROTEL, ROCK SOLID, TARA LABS, THIEL, WADIA AND MORE

REAL HIFI SYSTEMS

2734 West Bell Road, #1306 Phoenix, Arizona 85023

602-993-3351

We want to help you choose the best Hi Fi.

### CALIFORNIA

# We don't sell perfect systems.

After 15 years, we've learned no perfect system exists. It has to be builtto your specifications, within your budget.



310 317-1700 310 517-1732 f 18214 DALTON AVENUE, DEPT A

GARDENA, CA 90248



# MAINE

Acurus ... Aragon ... Audio Research ... Creek ... CWD ... Denon ... Grado ... Jamo ... JM Labs ... Jolida ... Lexicon ... Magneplaner ... Magnum Dynalab ... Mark Levinson ... NAD ... Prometheans ... PSB ... Revolver ... Rotel ... SME ... Sota ... Sound Connections ... Stax ... Stewart ... Sumiko ... Symdex ... Synergistic Research ... Thoren ... Transparent Audio ... And Much More!

# Hi Fi Exchange

FORESIDE MALL . ROUTE ONE FALMOUTH, ME 04105 (207) 781-2326

### CALIFORNIA

# save during our anniversary sellabration

some dealers seem to think low prices are all that matter, but anybody can buy cheap; our staff can help you sort through the hype to get what you need, at the right price. that's real value. especially now, with our in-store anniver sary give-aways and special buys!

AUTHORIZED DEALER: Acurus • Aragon • Marantz • Citation • ADA • EAD • PS Audio •

Threshold • Energy • Jamo • PSB Epos • Creek • Proton • NEW • Straightwire • Kimber • Synergistic Research · Audio Alchemy · Klipsch • JBL Synthesis • Meadowlark • Grado • B&K • Soundstream

SPECIAL CES DEMO DEALS WHILE THEY LASTI

Definition 2901 West 182nd St.
Redondo Beach AUDIO VIDEO CALL (310) 371-0019

Magro • Stax • Target & more!

California 90278

h

SHOW ROOM!

Retail Sales/Custom Installation/Acoustics

### COLORADO



# ine Audio

AMC • Amrita • Audio Alchemy • Audioquest • Bryston • Carver • Celeste • Continuum • Energy • Forte • Kenwood • Lexicon • Luxman • MicroMega • Monarchy • N.E.A.R. • Nitty-Gritty • Panamax • Philips • Pioneer • PowerWedge • PS Audio • Quicksilver • Sound Dynamics • Sound Lab Standesign • Sumiko • Sumo • Tara Labs • Target
 • Threshold • Toshiba • Totem • VTL

# Plus...

 A great selection of used high-end components . System design . Home theatre . Installation · Trade-ins welcome •

1881 South Broadway Denver, Colorado 80210 (303) 777-4449

# MASSACHUSETTS



CALIFORNIA

# UEARI


WE COMBINE EXCEPTIONAL PRODUCTS WITH DESIGN EXPERTISE TO CREATE HIGH PERFORMANCE SYSTEMS OF UNUSUAL VALUE. Factory Authorized Dealer for:

Adcom • Anfstrom • Atlantic Technology • Apogee · Audible Illusions Audiolab · Audioprism · AudioQuest · Definitive Technology . Denon . Grado . Hitachi • Lexicon • Lovan • Mc Cormack • Mod Squad • M&K NAD • NEAR • Paradigm • Parasound • Pioneer • Power Wedge • Rotel • Runco • Stax • Sumiko • Sunfire • Theta ·Totem · VAC · Velodyne · XLO & more!

(310) 370-8575 Sustems Design Group

1310 Kingsdale Ave. Redondo Bch., CA 90278 Tue-Fri 11am-7pm Sat 11am-6pm

### ILLINOIS



### MASSACHUSETTS

The Best Values In Hi End Hi-Fi.

# audio studio

Authorized sales and service for: Audible Illusions, Audioquest, B&K, Beyerdynamic, Counterpoint, Dual, Klyne, Maplenoll, Marantz, Mirage, Mission, Monster Cable, Morel, NAD, Nakamichi, Oideion Products, Ortofon, Project, Proton, QUAD, Renaissance Audio, Revox, Sennheiser, SME, Shure, Stax, Straight Wire, Sumiko, Thorens, Velodyne, VPI, and many more.

414 Harvard St., Brookline, MA 02146

(617) 277-0111 FAX (617) 277-2415

INTERNATIONAL BUSINESS ACCEPTED

1-800-562-9020

NEW JERSEY

# "We Design Your System And Save You Money!"

PEATURING:

- HIGH END AUDIO
- THEATER SYSTEMS
- MULTJ-ROOM SYSTEMS
- IN HOME SERVICE
- EXPERT ADVICE

TRADE-INS ACCEPTED PROFESSIONAL REPAIRS 20 Years of Sales & Service

201-744-0600



NEW YORK

# **ALPHA STEREO**

Quality Components, Professional Installation & Service







# "We are known for the companies we keep"

Atlantic Technologies, Audio Control, Audioquest, Denon, JVC, KEF, Kenwood, Kinergetics, Monster Cable, NAD, Near, Nokomichi, Onkyo, Ortofon, Polk Audio, PSB, Sennheiser, Sony, and Many More Products!

Northern NY's oldest & most renowned dealer. 57 Smithfield Blvd., Plattsburgh, NY 12901

> 518-561-2822 Fax: 518-561-2961

Monday-Friday 10am-8pm. Saturday 10am-6pm Mastercard, Visa, Discover, Amex

TEXAS

# FACTORY AUTHORIZED

CALL US NOW... WE DELIVER!

Mirage

Acurus Angstrom Aragon Arcam **AudioQuest** Bryston CAL Audio

Onkyo Paragon Parasound Quicksilver Ruark SharpVision Snell

Citation Enlightened Audio Denon Melos

Sonic Frontiers Stand Design Sunfire



(800) 285-5884

911 W. Anderson Ln. #116 Austin, TX 78757

### NEW YORK

# HIGH-END AUDIO... MADE EASIER

Serving the serious music lover since 1985, we have realized that High-End Audio has become a confusing term. Random matching of quality components, will not assure you of a system that can reproduce music. A call or visit to Audio Outlet will. We specialize in products that offer exceptional performance and value.

Give us a call, lets talk music. If you just want to know what we sell, call us and ask, or order a copy of our 96 page catalog. It's only \$4.00.



we., Mt. Kisco, NY 10549 914-666-0550 • FAX 914-666-0544

# NEW YORK



### VERMONT



NEW YORK

# FACTORY

ADS • BOSE • CARVER • DENON INFINITY • KENWOOD CAR NAK • NHT • ONKYO • SONANCE SONY ES • VELODYNE • YAMAHA

The Sound Approach 6067 Jericho Tpke., Commack, NY 11725

PENNSYLVANIA

# PHILADELPHIA AUDIOPHILES

. KIMBER KABLE

KINERGETICS

· JADIS

• KLYNE

KUZMA

· MELOS

• MUSE

· NAD

· NSM

. PASS LABS

• PLATINUM

. MERIDIAN

METAPHOR

MICROMEGA

MONITOR AUDIO

- · ACOUSTIC ENERGY · AIR TIGHT
- · AUDIBLE ILLUSIONS
- AUDIO ALCHEMY
- · AUDIOLAB
- AUDIOVECTOR
- . BENZ-MICRO · B+K COMPONENTS
- · CARY COUNTERPOINT
- · (RFFK
- DYNAVECTOR
- · EPOS
- · FANFARE FM
- GRADO
- GRAHAM
- GREEN MOUNTAIN

- HARBETH

- PLINIUS PRESENCE AUDIO

- - · PS AUDIO
  - David Lewis Audio LTD

• REFERENCE 3A

· SCI-FI

• SIGNET

• SPENDOR

· SOTA

· STAX

• TOTEM

· VAC

· VPI

• REGA RESEARCH

. SOUND VALVES

· STRAIGHT WIRE

• SYNERGISTIC

· UNITY AUDIO

· WADIA DIGITAL

WILSON-BENESCH

WHEATON

. WHITE LABS

8010 Bustleton Ave. Philadelphia, PA 19152

VIRGINIA



# Hi-Fi Farm

- Ouad Spendor
- · Accuphase · Alon
- Kimber · BEK
- Cardas EDOS
  - Tara Labs
- Acrotec · Sonic
- Von Schweikert
- Frontiers

Magnum

· Creek

· Coda

and many many more

# Also featuring high end used equipment fully guaranteed!

616 Plaza, Suite 5, Moneta, VA, 24121 Call For Information Toll Free:

1.800.752.4018

### Authorized Dealer For:

- ADCOM · KICKER ALTEC LANSING • LEXICON
- · MONSTER CABLE ATLANTIC TECHNIOLOGY HORTMODOICHA • MTX
- NAD CARVER - NAKAMICH CELESTION CLARION · NILES AUDIO
- · NITTY GRITTY GRADO OMNIMOUNT HARMAN KARDON · ONKYO · PANAMAY OMAL . KFF
  - . POLKAUDIO · PROAC
- · SONY ES · SONY VIDEO · SOUND ANCHORS SOUNDSTREAM · STAY . TARGET

· PSB

· RECOTON

· SONY DSS

• THORENS

· ROCKFORD FOSGATE

· SANUS SYSTEMS

2808 Cahill Road, P.O. Box 224 Marinette, WI 54143 • (715) 735-9002

1-800-826-0520

### WISCONSIN

# Audiophile's

One of the FINEST and LARGEST. individually owned

# **AUDIO/VIDEO SALONS**

in the Country.

# 15 Private Listening Rooms with 9 Home Theatre Rooms

Custom Design and Installation Specialists for over 22 years.

Sales and Service for Wisconsin and the Nation.

2014 Main St. (Hwy. 14) Cross Plains, WI 53528

> (608) 798-3455 FAX (608) 798-3359

### WISCONSIN

# lannvMedium

1-800-906-4434 1-800-906-HI-FI FAX 608-255-4425 Authoried Dealer For:

NILES AUDIO

\* OMNI-MOUNT

POLK ALIDIO

\* PSB

\* PROAC

\* SANUS

\* RECOTON

SONY DSS

\* SONY VIDEO \* SENNHEISER

SONY ES

TARGET

- \* ATLANTIC TECHNOLOGY · AVIA BANG & OLUFSEN
- \* CARVER CELESTION
- ENERGY **GRAOO**
- \* HARMAN KARDON \* JVC
- LEXICON . MONSTER CABLE
- " NAD NAKAMICH
- \* TERK \* THORENS

430 State St., Madison, WI 53703 608-255-2887

PLEASE NOTE: It is impossible for us to verify all of the claims of advertisers, including product availability and existence of warranties. To confirm that an advertiser is authorized to sell a product, we suggest you contact the manufacturer directly. Please review our Tips for Mail Order Purchasers in this section.

# **AUTHORIZED**

# **AUDIOPHILE & SCHOLAR**

UNIVERSITY AUDIO SHOP, MADISON, WI AUDIO RESEARCH, KRELL, Linn, YBA, Aragon, Acurus,

B&K, MARTIN LOGAN, VANDERSTEEN, NHT, PARA-DIGM, Spica, NEAR, Totem, JM Labs, EAD, Micromega, CAL Golden Tube Fourier, Tara Labs, Lexicon, (608) 284-0001. SPECIALS: AMC, Spica & Audio Alchemy.

AUDIO UNLIMITED in Colorado offers Accuphase, Acoustic Energy, Acrotec, AirTight, Airtangent, Audio Meca by Pierre Lurne, Audio Note, Basis, Benz-Micro, Bitwise, Chang, Charlo, CODA, Zoethecus, Day-Sequerra, Dynavector, Ensemble, Graham, Harbeth, Ikeda, JM Labs, Kuzma, Magnum Dynalab, Magro, Micromega, Wilson Benesch, Morch, Musical Design, Music Metre, Muse, Symphonic Line, Onix, RoomTunes, Solid Steel, Sonoran, Sound Anchor, SOTA, Decca, Totem, Unity Audio, Vimak, Wheaton Triplaner, YBA and more...PHONE/FAX John Barnes at (303) 691-3407. Audio Unlimited, 2341 West Yale Ave., Englewood, CO 80110. VISA and MC accepted.

STEREO WORLD IS YOUR DIS-COUNT SOUND SOURCE SUPER DEALS ON: SONY, PYLE, DENON, ADS, CLARION, JVC, HIFONICS, POLK, BLAUPUNKT, PIONEER, SCOSCHE EFX, ORION, KITS, BASSBOXES, AND MUCH MORE! CALL OR WRITE FOR FREE SALES FLYER, FREE UPS! OUR 8TH YEAR, VISA MC; COD. P.O. BOX 596, MONROE, NY 10950. (914)

AUDIO VIDEO SPECIALTIES. Authorized dealer for AMC · Arcam · Elac · Dynaudio · Hitachi · Jamo · Panamax · Pioneer · Platinum · Proton Audio · Sanus · Sonographe · Tributarles · PH: (414)963-9928. 3801 N. Oakland Ave., Shorewood, WI 53211.

AFFORDABLE HIGH END IN MICHIGAN. MCCORMACK, GOLDEN TUBE, CODA, MONARCHY, SYNERGISTIC RE-SEARCH, SPICA, ROSINANTE, HARBETH, BENZ-MICRO, BASIS, WELL TEMPERED, GRAHAM, WHEAT-ON, VAN DEN HUL, TOWNSHEND, SHAKTI STONES, REGA, AUDIO ARTISTRY, DCM. SALAMANDER STANDS AND MORE MC/VISA/DISCOVER SUPERIOR SIGHT & SOUND 810-626-2780

# **FOR SALE**

HI FI EXCHANGE. Large selection of quality USED highend components at huge discounts. We buy, sell & trade. Call for inventory llst. (718) 423-0400 or visit our showrooms at 251-11 Northern Blvd, Little Neck, NY 11363

CLEAN POWER, ACPEAM 951A series power line conditioner improves Sound Image, 30 day money-back guaranty. Manufacturer direct. Fax or Mail for information. ACPEAM Ent. Inc. 416-498-7915, Box 92215, 2900 Warden Avenue, Scarborough, Ontario M1W3Y9 Canada.

SAVE 40% ON HIGH-END home speakers, subwoofers, amplifiers. FREE CAT-ALOG, 3021 Sangamon Avenue, Springfield, IL 62702, 1-800-283-4644.

AUDIO BY VAN ALSTINE FET-VALVE hybrid tube DAC, amplifiers, and preamplifiers achieve ultimate faithfulness to the spirit of the music. Omega III active feedback amplifiers, full function buffered preamplifiers, and technically optimized parallel processing DACs provide stunning clarity with economical prices, striated heatslinks, rugged engineering, and no output failures in years! New DAC-preamplifiers, basic line-headphone preamplifiers, and phase inverters or your PAS, PAT-4, PAT-5, AND ST-70 recycled with AVA circuits (kit or wired) from \$199 including new cards and precision controls. Active feedback circuits for DYNACO and HAFLER AMPLIFIER chassis set new standards for transparency, dynamic range, and liquidity. Free Illustrated catalog. Audio by Van Alstine, 2202 River Hills Drive, Burnsville, MN 55337. (612) 890-3517. Fax: (612) 894-3675. E-mail avahifi@aol.com.

# TIPS FOR MAIL ORDER **PURCHASERS**

It is impossible for us to verify all of the claims of advertisers, including product availability and existence of warranties. Therefore, the following information is provided for your protection.

1. Confirm price and merchandise information with the seller, including brand, model, color or finish, accessories and rebates included in the price.

2. Understand the seller's return and refund-policy, including the allowable return period, who pays the postage for returned merchandise, and whether there is any "restocking"

charge

3. Understand the product's warranty. Is there a manufacturer's warranty, and if so, is it from a U.S. or foreign manufacturer? Note that many manufacturers assert that, even if the product comes with a U.S. manufacturers warranty card, if you purchase from an unauthorized dealer, you are not covered by the manufacturer's warranty. If in doubt, contact the manufacturer directly. In addition to, or instead of, the manufacturer's warranty, the seller may offer its own warranty. In either case, what is covered by warranty, how long is the warranty period, where will the product be serviced, what do you have to do, and will the product be repaired or replaced? You may want to receive a copy of the written warranty before placing your order.

4. Keep a copy of all transactions, including cancelled checks, receipts and correspondance. For phone orders, make a note of the order including merchandise ordered, price, order date, expected delivery date and

salesperson's name.

5. If the merchandise is not shipped within the promised time or if no time was promised, 30 days of receipt of the order, you generally have the right to cancel the order and get a refund.

6. Merchandise substitution without your express prior consent is not allowed.

7. If you have a problem with your order or the merchandise, write a letter to the seller with all the pertinent information and keep a copy

8. If you are unable to obtain satisfaction from the seller, contact the consumer protection agency in the seller's state or your local Post Office.

If, after following the above guidelines, you experience a problem with a mail order advertiser that you are unable to resolve, please let us know. WRITE to Susan Ross, Special Marketing, 45th floor, Hachette Filipacchi Magazines, 1633 Broadway, NY, NY 10019. Be sure to include copies of all correspondence.

DEMO/TRADE-IN SALE: Onkyo, Pioneer Elite, Rotel, 8&K, 8&W, ARC, CAL, Martin-Logan, McIntosh, Sonic Frontiers, and much, much more. Call for our list of high-quality demo and trade-In components. Champagne Audio: (217) 355-8826.

Hardbound AUDIO, annual bound volume editions, just like the ones in the Editor-in-Chler's office. Various years available in limited quantities, \$40.00 each. Also available: Hardbound October Annual Equipment Directories. Years 1992, 1991, 1990, 8 1987 \$15.95 each, and hardbound May Car Stereo Directories for years 1991, 1990, 1989 and 1985, 88.00 each. All prices include postage and handling. All orders postpaid. Check or money order only (no credit card orders) payable to AUDIO MAGAZINE. Send orders to AUDIO, 1633 Broadway, New York, N.Y. 10019. Attn: Michael Bieber, Or call 212/767-6301 for further information.

### MUSICAL CONCEPTS CD SOUND

ENIGMA, "Smooth, Transparent" \$695; EPOCH, Seductive, Naturalt" \$995; Highly-Reviewed CDT-4 transport \$695—"Musical Concepts has put the fun back into CD playback." says *The Audio Adventure*. Audio Alchemy mods, including DLC \$99-up. Marantz and Pioneer CD mods. Musical Concepts, \$749 Westwood Dr., St. Charles, MO 63304. (314) 447-0040.

### HYPE! HYPE! HYPE!

We've delivered something different for 16 years—natural, musical results! Adcom, B&K and Hafler modifications, rivaling expensive components. Adcom GFA-555 thru 5800 mods—Adcom preamps, tuner/preamps! Powerful, transparent B&K mods. NEW! PA-2 cascoded circuitry for Hafler amps—budget bliss! JuperConnect interconnect—naturalness, not hype! Musical Concepts, 5749 Westwood Dr., St. Charles, MO 63304. (314) 447-0040.

LOW PRICESII! ••• CALL!!! Velodyne, NHT, Snell, B&K, Polk, NAD, Carver, M&K, Parasound, KEF, Nakamichi, ONKYO, Denon, PSB, Sound Shop CALL! 360-692-8201

# **AUDIO NEXUS=QUALITY**

Featuring legendary VANDERSTEEN loudspeakers & ROTEL Components.

AMC · Apogee · Audio Alchemy · Audioquest · AudioStatic · B&K · Cardas · Cary · CWD · EAD · Epos · Exposure · Fanfare · Forte · Fried · Golden Tube · Grado · JM Lab · Klmber · Kinergetics · Lightspeed · Magnum-Dynalab · McCormack · Melos · Monarchy · Nakamichi · PSB · Rotel · Jeff Rowland · Vandersteen · VPI. SUMMIT, NJ (998)277-0333

ABARGAIN: STAX SIGN/LAMBDA \$1,350; OMEGA/ SRMT:1 \$2,900; SIGN/LAMBDA SRD/7 \$499; ED-1; AUDIO-TECHNICA AT-OC9 \$259; ALL UNUSED (212)966-1355.

ENJOY JITTER-FREE MUSIC! AT \$549 FOR THE BASIC PLAYER AND \$649 FOR THE REFERENCE ONE TRANSPORT. WE HAVE BROKEN THE PRICE BARRIER. ISOLATED STABLE CLOCK MODULES AND OTHER UPDATES STILL AVAILABLE. DEALER INQUIRIES WELCOME. G&D TRANSFORMS, (602) 650-1155.

# STEVE'S CONSIGNMENT

SHOP HI FI FARM AND STEVE'S AUDIO ADVICE NOW OFFERS CONSIGNMENT OPPORTUNITIES FOR THE USED AUDIO MARKET. TOP DOLLAR OFFERED. CALL FOR INFORMATION. NEW EQUIPMENT ALSO. CALL 1-800-752-4018.

# **AUDIO CABLES & MORE**



# DON'T PAY EXORBITANT PRICES ! FOR TOP QUALITY!

We have equaled the high-priced brands. Sonic equivalents at a fraction of their cost. We demystify wire technology. Ask for literature.

AND MORE! DACS, Anti-Jitter Units, CD Players/Transports, Speaker Stands, Speakers, Home Theater, Prologic, Accessories-& MORE. Call 800-321-2108 24hrs./day for free catalog.

### LATINTERNATIONAL

Dept. A 317 Provincetown Road Cherry Hill, NJ 08034

# **FOR SALE**

# AUDIO CLASSICS, LTD.

Clean, Tested, Guaranteed High End Audio Since 1979 Buy-Sell-Trade-Repair

# Over 16,000 items in stock.

Featuring products from: Accurus, Acoustic Research, Apogee, Audio Alchemy, Audio Control, AudioQuest, Audio Research, B&K, B&W, Cardas, Carver, Cary, Conrad-Johnson, Counterpoint, Crown, dbx, Dahlquist, Denon, Dunlavy, Duntech, Infinity, JBL, KEF, Klipsch, Krell, Levinson, Magnum-Dynalab, Marantz, Martin-Logan, McIntosh, Proac, Proceed, Quad, Rowland, Sequerra, Spectral, SOTA, Tannoy, Theta, Thiel, VAC, VTL, VPI, Vandersteen, Velodyne, Wadia, Western-Electric, Wilson & many more.

# Call for our FREE condensed catalog!

8AM-5PM ET M-F 607-865-7200 Fax: 607-865-7222

We'll mail it, fax it or you can see it on the web at: http://www.audioclassics.com

E-mail: info@audioclassics.com

34 Gardiner Place, Post Office Box 176AAA, Walton, NY 13856

AUDIO BEST: LA, ORANGE, SAN BERNADINO, CALI-FORNIA. PARASOUND, NEAR, COUNTERPOINT, AUDI-BLE ILLUSIONS, POWERWEDGE, SOTA, SPICA, VMPS, MAGNUM, SOUND DYNAMICS, SOUNDLAB, CELES-TION. (909)861-5413, APPOINTMENT.

FOR TWENTY YEARS WE HAVE BEEN THE SOURCE FOR ALL OF YOUR BLANK AUDIO/VIDEO TAPES AND ACCESSORIES, EVEN REEL-TO-REEL TAPES FOR STUDIOS, AT DISCOUNTED PRICES. CATALOG AVAILABLE. SOUND INVESTMENT CORPORATION, 3586 PIERCE DRIVE, CHAMBLEE, GA 30341. (800) 659-TAPE (8273), IN GA (770) 458-1679. FAX: (770) 458-0276.

# FREE SHIPPING! PLUS:

EXPERIENCED, FRIENDLY ADVICE! MIRAGE, PS, CWD, KEF, KINERGETICS, PHILIPS, AUDIOQUEST, FRIED, MONSTER. KIMBER KABLE, SPICA, CARY, STRAIGHTWIRE, QUAD, MOREI READ BROTHERS, 593 KING, CHARLESTON, SC 29403. (803) 723-7276

ECHO BUSTERS—\$119:95 treats your entire audio/video room. Control echoes, reflections, distortions with this 9-piece package. \$7.95 shipping. (516) 433-6990.

SAVE ON NEW/USED HI-END AUDIO/VIDEO COMPO-NENTS FROM DEALERI FAST DELIVERY, FREE ADVICE LINE, BRI-TECH AVV 800-467-7707

# DJ & Nightclub Sound, Lighting & Video CATALOG

FREE 88-Page Catalog with a

huge selection of name brand professional gear for DJ's, Clubs & Musicians all at discount prices!

Call Today 800-945-9300

Mail Order Center: 11711 Monarch St. Garden Grove, CA 92641 Retail Super Store: 13110 Magnolia St Garden Grove, CA 92644 (714)-530-6760



PRO SOUND OUR 20th & STAGE LIGHTING™ YEAR!

# MONEY SPENT SOUNDLY

# AUDIO EXCELLENCE, INC.

THE BEST AUDIO & VIDEO EQUIPMENT FROM ALL MAJOR MANUFACTURERS

| DENON | NAKAMICHI | ONKYO
| SONY ES | YAMAHA | BOSE | KLIPSCH

KEF • POLK • AND MORE!

SPECIALISTS IN HOME THEATRE SYSTEMS & HIGH-END AUDIO

CALL NOW (212) 229-1622

143 West 26th Street, New York, NY 10001 All Major Credit Cards Accepted



# **LOUDSPEAKERS**

LOUDSPEAKER COMPONENT - KITS. Audio Concepts, Dynaudio, Edipse, Eton, LPG, Vifa, morel Crossover parts, design books & repairs. Catalog \$2.00. MENISCUS, 2575 28th St., S.W., Dept. A, Wyoming, MI 49509, (616) 534-9121.

CUSTOM ACTIVE ELECTRONIC CROSSOVERS, 6 to 36 dB/Oct. Also Snell, Magnepan versions. DB SYSTEMS, POB 460, RINDGE, NH 03461. (603) 899-5121.

# **ROTTEN FOAM EDGES?**

SIMPLY SPEAKERSdoes professional foam replacements any size/brand. 7 Year Warranty. We sell DIY Foam Surround Kits for less! Speaker reconing. MC/VISA/DISCOVER/AMEX: 1-800-767-4041.





Peerless

L scan⋅speak

seas

# **SOLEN CROSSOVER** COMPONENTS CATALOGUES

HEPTA-LITZ INDUCTORS PERFECT LAY HEXAGONAL WINDING

STANDARD INDUCTORS PERFECT LAY HEXAGONAL WINDING

FAST CAPACITORS METALLIZED POLYPROPYLENE

SOLEN CROSSOVER & SPEAKER PARTS



SOLEN INC.

4470 Ave. Thibault St-Hubert QC J3Y 7T9 Canada

Tel: 514-656-2759 Fax: 514-443-4949

Catalogue US\$8.00 Refundable

# LOUDSPEAKERS

# D.I.Y. NEW FOAM KITS JOURNEY OF A 1000 HERTZ.

Speaker Repair & Replacement Parts Nationwide Service Since 1979

1-800-NEW-FOAM = 1-800-639-3626 NATIONWIDE SPEAKER REPAIR, PARTS, AND ACCESSORIES. Call us with your speaker problems. VISA/MC/AMEX/DISC.

STATE OF THE ART CROSSOVER NETWORKS. UPGRADE ANY SPEAKER. SOFTWARE AVAILABLE. FREE DESIGN GUIDE. ALLPASS TECHNOLOGIES, INC., 2844 CHARMONT DR., APOPKA, FL 32703-5972

VMPS factory assembled speakers. Lowest Prices, shipped direct to you. Free Price sheet. Arthur Morgan, 886 East Charing Cross Cir., Lake Mary, FL 32746.

# TRUE SUBWOOFER

With phenomenal true deep bass extending below 20Hz with low distortion at a very affordable price.

The HRSW12V will extend the bass of your stereo or video system for that air shaking all around you' effect



Here's what experts are saving about the HRSW12V:

the Hsu has to be considered an outstanding bargain." Robert Deutsch, Stereophile Guide to Home Theater Vol. 1 No. 2, 1995

Prodigious bass that shakes the walls\*...\*one heck of a thunder buster."

John E. Johnson, Jr., Secrets of Home Theatre and High Fidelity, May 1995

"...this wooter achieves a combination of extremely quick speed and gut massaging bass impact that I have seldom experienced from any subwooter." Peter Mitchell, Stereophile Vol. 18 No. 1, January 1995

has developed an enviable reputation in its few short years

of existence."
Thomas J. Norton, Stereophile Guide to Home Theater Vol 1 No. 1, 1995. "Hsu's HRSW12V is a wonderful subwoofer. It's good looking and simple to use, and its performance invites nothing less than superlatives, especially given its price from Nousaine, Sound & Image, February March 1995

"The HRSW12V is one of the most potent subwooters we have used. Sonically, it is all one could wish for, and the price is right." Julian Hirsch, Stereo Review. December 1994

all of the non-boomy, stomach-massaging bass energy was ming from a single 12-inch powered subwooler... Peter Mitchell, Stereophile Vol. 17 No. 4, April 1994

delivered enough punch to shake the sturdlest shelf..." Brent Butterworth, Video Magazine, April 1994

Send for full details on the 12V and the new 10V.



HSU RESEARCH 14946 Shoemaker Ave. Unit L Santa Fe Springs, CA 90670 1-800-554-0150 (Voice) 1-310-404-3848 (Voice/Fax)

Sold factory direct with a 30 day trial - money back guarantee, 5 year manufacturer's defect warranty.

GOETZ LOUDSPEAKERS. A NEW LINE OF AFFORD-ABLE HI-END LOUDSPEAKERS, USING THE FINEST DRIVERS AND COMPONENTS. FINISHED IN APPALA-CHIAN HARDWOODS, 704-884-9842, 704-884-7589.

## Repair Foam Rot Yourself!

- Save hundreds of dollars w/orig. kit!
   Kits to fit any speaker Advent, AR, JBL, Bose, Infin., EV, etc.
- Inc. surrounds, adhesive & instructions
   MC/VISA/Discover No CODs
- Call last for Best Price
   Order by phone 24 hrs. 704-697-9001

or call Toll Free 800-747-3692



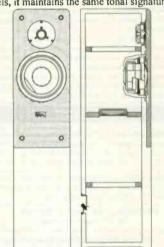
P.O. Box 1088 • Flat Rock, NC 28731 AUDIO TEC

Dynaudio and Madisound are proud to present the Aries speaker system.

The Aries showcases the newest Dynaudio loudspeakers, the Esotec D260 tweeter and Esotec 20W75 woofer, in a compact tower

The woofer is a cast frame 8" unit built around a 3" voice coil. The large voice coil design is a Dynaudio specialty and provides many advantages. The surface area of a large coil dissipates heat very well, reducing distortion. The large motor is very responsive, changing directions without lag time, even during the most demanding transients.

The tweeter is the famous Esotec D260 dome unit, which is well on its way to becoming the standard of comparison for high frequency drivers. The unique transmission line back chamber gives the D260 a totally clear and unrestrained sound, and even at high output levels, it maintains the same tonal signature.



The Aries crossover is a 6dB network, created and perfected by Dynaudio factory engineers. The tweeter has an all pass filter integrated for a flat phase response. The impedance is constant at  $4\Omega$ , through the use of RC and RCL The construction makes use of premium parts: metalized polypropylene capacitors, Lynk non-inductive resistors, and premium coils as specified by Dynaudio for quality and wire gauge.

The Aries system comes with prefinished oak veneered cabinets, in either a clear or black stained finish. The cabinets come with quarter round solid oak corners. Grills are included and attached with fastex fasteners; the black grill covers the drivers, leaving the wood visible on the lower third of the cabinet face. The dimensions of the cabinets we provide are: 9" wide x 37.75" tall x 11.25" deep.

If you choose to build your own cabinets, we can provide detailed drawings for guidance.

Aries kit with prefinished oak cabinets: \$980 / pair

Aries kit with all parts, except cabinets: \$580 / pair



MADISOUND SPEAKER COMPONENTS 8608 UNIVERSITY GREEN P.O. BOX 44283 MADISON, WI 53744-4283 U.S.A. TEL: 608-831-3433 FAX: 608-831-3771

# LOUDSPEAKERS



# \$400 OFF PAIRS OF JBL 4312

STUDIO MONITOR SPKRS! BRAND NEW! USED BY 70% OF ALL RECORDING STUDIOS FOR MIXING AND EVAL UATION. 3-WAY WITH 12" WOOFER, 5" MIDRANGE & DOME TWEETER. 100 WATT CAPACITY. \$595/PAIR! ORIGINAL REPRODUCTION HARTSFIELD 085s \$5999 PAIR. SHIPPED WORLDWIDE. VISA/MC. HAL COX, 1947 (415) 388-5711, FAX: (415) 388-3359. 164 TAMALPAIS AV-ENUE, MILL VALLEY, CA 94941. SAN FRANCISCO AREA

## **CD PLAYERS**

DIGITAL OR ANALOG? You've invested a lot in your system -- don't let awful digital sound ruin it. Now available: the new Daniels Audio Zero-One CD Player, "the closest thing to analog". Stands sonically shoulder-to-shoulder with Spectral, Levinson and Theta, but costs only \$750. Recent rave reviews In Chicago Tribune, other publications. No-obligation in-home audition. Also available: 5-disc CD Changer, \$798; phase coherent cables. Phone, FAX or write Daniels Audio Corporation, 178 North Ridgeland, Oak Park, IL 60302. FAX 312/263-2335, phone 708/383-3319

# **RECORDS**

LV/CD/RECORD COLLECTOR'S SUPPLIES. Jewel boxes. record jackets, sleeves, storage boxes, 78 sleeves, dividers, much more! Free brochure: CABCO PRODUCTS, ROOM 663, POB 8212, COLUMBUS, OH 43201. (614) 267-8468.

HALF MILE VINY L. Large Inventory Quality Preowened LP's cleaned and graded. Send SASE for catalog to Box 98, East Wareham, MA 02538. Call 508-295-2508

### PRESERVE + ENHANCE + RESTORE

We Sell Audio Dynamitel From Spinning 78's To The Outer Limits of Hi-Fidelity! Best Prices on Stanton •Goldring•Creek•Free Catalog•. KAB Electro-Acoustics P.O. Box 2922, Plainfield, NJ 07062-0922. (908)754-1479 ·Visa/MC

# **AUDIOPHILE RECORDS**

Analogue Productions
Mobile Fidelity - Wilson
Reference Recording - Chesky
Sheffield Lab - Harmonia Mundi
Proprus - RCA Living Stereo - Klavier
in and out of print recordings!

In USA - St. etc. - Vis. - The Control of the Control
In USA - St. - Control
In USA - Control
In USA - Control
In USA - C Catalog \$3 in USA, \$5 elsewhere - refundable

ACOUSTIC SOUNDS 1-800-525-1630 P. O. BOX 2043 • SALINA, KS 67402-2043 1-913-825-8609 • FAX: 1-913-825-0156 MasterCard

# **WANTED TO BUY**

CASH for USED AUDIO & VIDEO EQUIP. BUYING and SELLING by PHONE. CALL for HIGHEST QUOTE. (215) 886-1650 Since 1984. The Stereo Trading Outlet, 320 Old York Road, Jenkintown, PA 19046

MARANTZ & ALL VINTAGE EQUIPMENT, HIGH-END, No one pays MORE, working or not! N.Y.S.I. (718) 377-7282, 2-6pm, WEEKDAYS

Integrated buyer, David Yo, since 1977 always buying: vintage tube Marantz, McIntosh, ARC, Quad, Leak. Vintage speakers, units from Western Electric, JBL, EV, Jensen, Al tec, Tannoy, Thorens TD-124, Garrard 301, P.O. Box 80371 San Marino, Ca 91118-8371. Tel: 818/441-3942

COLLECTOR, PAYING TOP PRICE WILL TRAVEL, to pick up, working or not, MONO/Stereo: tube MARANTZ, McIntosh, TANNOY Spkrs, B&W, B&O, Sequerra Tuner, KRELL Levinson, etc. (718)387-7316 or (718)383-3205. NEW

## **WANTED TO BUY**

WANTED: TUBE HI FI, CORNER/HORN SPEAKERS! AItec, Jensen, Marantz, Leak, Quad, McIntosh, Western Electric, EV, JBL, Tannoy ETC. Sonny (405)737-3312. Fax 3355.

SCHEMATIC diagram for Reference 300R Receiver (Quadraflex) to repair same [sold by Pacific Stereo in late '70s] CALL DAVID COLLECT (713)332-8802

AUDIO CLASSICS BUYS-SELLS-TRADES-REPAIRS High End Audio Components. CALL for a quote. See our ad at the beginning of the classifieds. AUDIO CLASSICS, LTD., POB 176WB, Walton, NY 13856. Phone: 607-865-7200. 8AM-5PM EST Mon.-Fri., FAX: 607-865-7222

# CABLE TV

CABLE T.V. CONVERTERS & DF-SCRAMBLERS: Replacements for most models. 30 Day Trial-1 Year Warranty! Dealer Inquiries Invited. Visa/MC/Disc/ Amex/COD FOR QUALITY, PRICE & SER-VICE CALL: 1-800-259-1187. Eagle Electronics Inc., #1, 1301 Railhead Blvd., Naples, FL 33963. No Florida Sales.



Best Buys **Best Service Full Warranty** 

CABLE T.V. CONVERTERS & ACCESSORIES. Fair Prices, Quality Service, & 14 years Experience Gives Us The ADVANTAGE. CALL 1-800-952-3916 Visa/MC/Amex/ Disc/COD. ADVANTAGE ELECTRONICS, INC., 1125 Riverwood Dr., Burnsville, MN 55337. MEMBER OF NCCA

We have the best converters & decscrambers. 30 days's moneyback guarantee. One year warranty. Dealers welcomed. Call Fox Electronics, 1-800-888-5585.

CABLE TV CONVERTERS & DE-SCRAMBLERS. SAVE MONEY! CALL US LAST FOR THE BEST PRICES!! ALL BRANDS. 24 HOUR SHIPPING. VISA/MC/ AMEX/C.O.D. QUANTITY DISCOUNTS, VID-EO CONNECTIONS INC. 1-800-677-0321.

WE'LL BEAT ANY PRICE ON CABLE CONVERTERS & DESCRAMBLERS. SAVE ON EQUIPMENT, CABLE RENT-AL FEES, & CONNECTION CHARGES. STEALTHS, M-80, PIONEER, ETC. DEALER INQUIRES WELCOME. VISA/ MASTERCARD/DISCOVER/C.O.D. QUALITY ENTER-TAINMENT 1(800)-72-BOXES

CABLE TV DESCRAMBLERS—We beat all prices...get cable direct! All Boxes Guaranteed 2 years!! 24 Hour delivery! CABLE DI-RECT SOURCE: 1-800-540-3868; Ext. 61.

REVOLUTIONARY TECHNOLOGY. Does all Boxes For Free Catalog Please Call Mega Electronics 1-800-676-6342

# **SERVICES**

Amplifier Maintenance Specialists. All manufacturers. Flat rate repairs and preventive maintenance on Dynaco, Hafler and Phase Linear. Midwest Power, FAX/Phone: 614-351-0895. CompuServe 102461.3601

# **ACCUPHASE**

AUTHORIZED SERVICE AND PARTS for all Accuphase products. Contact: ACCUTECH, 206 E. Star of India Lane, Carson, CA 90746. TEL. (310) 324-7406, FAX (310) 324-7422. Hours: 9am-4pm Pacific Time

Audio Equipment Built, Repaired, Modified and Restored by Richard Modafferi, Independent consultant to Audio Classics, Ltd., inventor, and former Senior Engineer at McIntosh. AUDIO CLASSICS, LTD. POB 176RTM, Walton, NY 13856 Phone: 607-865-7200 8AM-5PM EST Mon.-Fri., FAX: 607-865-7222

# **MISCELLANEOUS**

Announcing HI-FI '96, The Home Theater & Specialty Audio Show, in New York, Academy Trade Days, May 29 & 30: Consumer Days, May 31 - June 2, 1996. At the Waldorf Astoria, 301 Park Avenue, in mid-town Manhattan. Our first New York Show in six years. See and hear the best In high-end hi-fi and home theater. 11 floors!! Enjoy live concerts, and attend lively seminars on the latest-breaking technologies. Shop from a large selection of LPs, CDs, and accessories. Trade badges are complimentary. Consumer tickets by mail, \$28; at the door, \$35. EACH TICKET IS VALID FOR ALL 3 SHOW DAYS. Write or Fax; HI-FI '96, 208 Delgado St., Santa Fe, NM 87501; Fax: (505) 989-8791

# **PARTS AND ACCESSORIES**

# **Premium Grade Parts** Don't Pay More!

Absolutely the best selection of audiophile grade parts at fair prices! Extensive deep in stock inventory featuring these vendors and many more. Free catalog! MIT MULTICAP, WONDER CAP, SOLEN, SCR. REL-CAP, NICHICON MUSE, BLACK GATE, CADDOCK, VISHAY, MILLS HOLCO, RESISTA, TDK, ALPS, NOBLE, EAR, DEFLEX PANELS, CARDAS, KIMBER, ACROTECH, & pure silver chassis wires HEXFRED diodes, Solo foil inductors, all types of audio connectors, silver contact toggle & rotary switches, stepped attenuator kits, hospital grade plugs, tubes, tools, IC's, super selection of damping materials & feet. International/overseas orders are especially welcome! thone (415) 669-7181 or fax (415) 669-7558 for a catal Michael Percy, Box 526, Inverness, CA 94937

# **WELBORNE LABS**

200 PAGE CATALOG and DESIGN MANUAL OF HIGH QUALITY AUDIO KITS and SUPPLIES!!! We've got Vacuum Tube and mosfet Amplifiers, Linestages Phonostages, Active Crossovers, Power Supplies, AC Line Conditioners and many other Audio Kits and Schematics.

Parts and Supplies

Hovland MusiCaps, Kimber Kaps, MIT MultiCaps, Solen WMM and Wonder InfiniCaps; Caddock, Holco, Mills and Resista resistors; Golden Dragon, NOS RAM Labs, Sovtek and Svettana tubes; Cardas, DH Labs, Kimber Kable Neutrik, Vampire and WBT connectors and wire; Alps Noble and stepped volume controls; Enclosures, Books and other Supplies for DIYers. International Orders Welcome. For our Catalog and Manual, send \$12 (US/Canada) \$18 (International) or call (303) 470-6585, fax (303) 791-5783 or e-mail to; wiabs@lx.netcom.com with your Visa/Mastercard.

WELBORNE LARS P.O. Box 260198, Littleton, CO 80126-0198 Visit our Website for more info: http://www.welbe

... audible results with the finest in connecting components!

SOUND CONNECTIONS INTERNATIONAL INC. 203 Flagship Dr.-Lutz, FL USA 33549 PH: 813-948-2707 Fax: 813-948-2907

# **BUSINESS OPPORTUNITIES**

MAKE YOUR DREAM COME TRUE. EARN \$90,000 YEAR-LY REPAIRING, NOT REPLACING, LARGE CRACKS IN WINDSHIELDS. TOLL FREE 1 800 826-8523 (U.S./ Canada). WRITE: GLASS MECHANIX, 4555 N.W. 103 AVE, SUITE 105 FT. LAUDERDALE, FL 33351

# **PUBLICATIONS**

Build a better loudspeaker...
than anything you can buy!

Speaker Builder can show you how.
Fax your request for a FREE ISSUE to

603-924-9467 or write to: PO Box 494 Dept AU6, Peterborough, NH 03458-0494 USA

# **BLANK TAPES**

1	1-800-TAPE WORLD or 1-800-245-6000 We'll beat any price! 5.95 SHIPPING • FREE CAT.							
	SONY DAT-120 DAT-124 PRO	5.99	MAXE XLII-90 XLII-100 XLII-5 90 T 120 HGX ST 120 DAT-124 PRO	1.59 1.99 1.99 2.49 6.99 7.99	D-90 SA-90 SAX-90 SAX-100 T 120 EHG	.79 1 49 1 99 2 49	FUJI SVHS-T120 HI 8 120 8MM-120 DCC-90 DR-I-90 JVC ST120 XEII-30 PRO	6.49 5.99 3.49 6.99
1	TAPE WORLD 220 SPRING ST., BUTLER PA 16003 FAX 412-283-8298 O'VER 500 DIFFERENT, SAME DAY SHIPPING, M-F, 8-5							

NOW! YOU CAN CHOOSE! Masters of Blank Tapes Mail Order! Maxell XLII and TDK PRO SA custom loaded high bias bulk cassettes. Unlabeled and un boxed. Custom lengths available. Cassette labels and Insert cards also available. Call for FREE AV catalog! NOW! Recording Systems, Inc. 32 West 39th Street, New York, NY 10018 Tel. (212)768-7800. (800)859-3579. fax (212)768-9740.

# **TUBE COMPONENTS**

SOUND VALVES™

AFFORDABLE TUBE COMPONENTS! (See our display ad October AUDIO.) Quality 100% Made-in-USA designs by Harry Klaus. Preamps \$699-up; Amplifiers \$899-up. MOSFET: Amplifiers \$499-up. Factory-direct sales welcomed! UPS COD. 30-day satisfaction guarantee. Sound Valves, 185 North Yale Avenue, Columbus, Ohio 43222-1146. Phone: 614-279-2383, 10-4 EST; Fax: 614-279-0368.

# **CABLE TV**



# **LOUDSPEAKERS**



Speaker Service, Upgrades and Trades. Ohm Acoustics, Corp. 241 Taafte Pl. Brooklyn, NY 11205. 800-873-1553, Fax 718-857-2472, emait FAX 718-857-2472. OHMSPEAKER@AOL.com WWW.OhmSpeaker.com

Copies of articles from this publication are now available from UMI Article Clearinghouse.

U·M·I

800-521-0600 toll-free 313-761-4700 collect from Alaska and Michigan 800-343-5299 toll-free from Canada

# AUDIO THE EQUIPMENT AUTHORITY

SUBSCRIBER SERVICE



**MOVING?** Please give us 8 weeks advance notice. Attach label with your old address, and write in new address below.

**RENEWING?** Check box below and attach label with corrections marked, if any.

**SUBSCRIBING?** Check box and fill in coupon. For gift subscriptions attach a separate sheet.

# Send Audio for 1 year at \$24.00 ☐ New subscription ☐ Renewal

☐ Payment enclosed ☐ Bill me Canadian orders add \$8 per year. Foreign orders add \$8 per year.
NAME
ADDRESS
CITY
STATE

1(303) 447-9330

**AUDIO** 

P.O. Box 52548 BOULDER, CO 80322

# AD INDEX

Firm (Reader Service No.) Adcom (1)	Page
Adcom (1)	
Audio Artistry (2)	10
Audjo Research (3)	Cover III
Box W Loudspeakers (4)	.Cover III
Bose/Wave Radio	1.4
Cris I showtonics (6)	72
Caig Laboratories (6). California Audio Labs (7) Cambridge SoundWorks (8)	53
Cantornia Audio Labs (/)	15
Cambridge Soundworks (6)	57
Crutchfield (9)	11 8- 1 42
Heffer (11)	81
Hafler (11)	23
Kimber Kable (13)	19
Vlime ab	45
Klipsch. Legacy Audio (14)	41
Lexicon (15)	47
Magnepan (29)	63
Mobile Fidelity (16, 17)	75 79
Music Direct	59
Music Interface Technologies (18)	5
Paradigm (19)	17
Parasound	51
Polk (20)	13
PSB Speakers (21)	73
Radio Shack	49
Radio Shack	7
Sennheiser (22)	67
Sixth Avenue Electronics	85
Smirnoff	39
Sound City (23)	87
Sound Dynamics (24)	8
Southern Comfort	Cover IV
Telarc (25)	77
Thiel	37
Toshiha (30)	10-11
Wireworld (26)	84
XLO Electric	43
Yakov Aronov (27)	76
Yamaha	21-24

AUDIO, April 1996, Volume 80, Number 4. AUDIO (ISSN 0004-752X, Dewey Decimal Number 621.381 or 778.5) is published monthly by Hachette Filipacchi Magazines, Inc., a wholly owned subsidiary of Hachette Filipacchi USA, Inc., at 1633 Broadway, New York, N.Y. 10019. Printed in U.S.A. at Dyersburg, Tenn. Distributed by Warner Publisher Services Inc. Second class postage paid at New York, N.Y. 10019 and additional mailing offices. Subscriptions in the United States, \$24.00 for one year, \$42.00 for two years, \$58.00 for three years; other countries except Canada, add \$8.00 per year; in Canada, \$32.00 for one year (includes 7% GST; Canadian GST registration number 126018209).

AUDIO® is a registered trademark of Hachette Filipacchi Magazines, Inc. ©1996, Hachette Filipacchi Magazines, Inc. All rights reserved. The Editor assumes no responsibility for manuscripts, photos, or artwork. The Publisher, at his sole discretion, reserves the right to reject any ad copy he deems inappropriate.

Subscription Service: Postmaster, please send change of address to AUDIO, P.O. Box 52548, Boulder, Colo. 80321-2548. Allow eight weeks for change of address. Include both old and new address and a recent address label. If you have a subscription problem, please write to the above address or call 303/604-1464; fax, 303/604-7455.

Back Issues: Available for \$6.95 each (\$8.25 Canada, \$13.25 other foreign) in U.S. funds. Please add \$1.00 for the Annual Equipment Directory (October issue). Send a check or money order to ISI/AUDIO Magazine, 30 Montgomery St., Jersey City, N.J. 07302, or call 201/451-9420.



# Audio Advisor [LFIX AC Polarity Tester

Audio Advisor's ELFIX polarity tester (\$29.95) is a handy device that checks for AC potential between the chassis of your audio components. This enables you to orient the prongs of each component's AC plug for minimum potential, reducing leakage current between your components and keeping hum in your system as low as possible. The ELFIX also tells you when you have oriented each component's AC plug so that potential between chassis and ground is at its minimum, the safest condition.

As you hold the ELFIX near a chassis, a red LED glows when AC potential is present. Reverse the AC power plug, and watch the LED: It glows with either AC plug polarity, but one polarity will cause the LED to glow only when the ELFIX is brought very close to the



GRADE: B

component. This is the polarity to use, because the chassis has the lowest AC potential. You can check each

component, one by one, as you plug it into an AC outlet. Some people contend that correct AC plug polarity improves perceived sound. Whether this is true or not, there's no disputing that it is the preferred AC polarity for safety.

Edward M. Long

For literature, circle No. 120



# AUDIO BY VAN ALSTINE

# Ωmega III 440hc Amp and FET Valve EC Preamp

Frank Van Alstine has quietly made affordable, audiophile-quality gear for years. The Ωmega III 440hc power amp (\$1,399) and the FET Valve EC hybrid preamp (\$999, plus \$199 for an optional phono stage) are two of his top-of-the-line products. Ergonomically, the FET Valve EC is a throwback to the days when preamps had abundant flexibility. It has defeatable tone controls.

muting, a high-cut filter, and a stereo/mono/left-only/right-only channel switch. There are also two tape loops and a processor loop, six line inputs, and a headphone amp. The Ωmega III 440hc

power amp is rated at 220 watts per channel.

Used together, the amp and preamp had excellent transparency and very good bass performance, and they revealed no harshness. With other amps, the preamp sound remained impressive on all kinds of recordings. Bass was a touch warm at times—but not "tubby," like the bass of other preamps I have heard that use tubes. The only anomaly



GRADF: A-

from either product was an almost melodic noise from the speakers that I heard about 10 seconds after turning off the amp. Van Alstine said the noise is a side effect of the amp's regulated power supply; it occurs at 0.01 watt out and did not affect normal operation.

John Gatski

For literature, circle No. 121

# Golden Sound DII Cones

DH cones are made of a ceramic material whose claimed hardness is surpassed only by that of diamond. Golden Sound says that placing three cones under your audio equipment, including loudspeakers, will make the sound more transparent, with tighter bass and better image stability. DH cones come in sets of three and are available in four sizes; a 1%-inch set is \$70, a 1-inch set is \$50, a %-inch set is \$40, and a %-inch set is \$20. The instructions tell you to place each cone's flat side under the equipment, with the pointed side against the floor or equipment cabinet.

I have tested a number of isolation devices by applying mechanical impulses and measuring the results with an accelerometer connected to a digital storage oscilloscope and an FFT analyzer. I've found that conical feet, made of various materials, do affect the

vibrational energy in both the time and frequency domains. They all cause a delay in energy transmission, but there are



subtle differences between them. The Golden Sound DH cones do change the sound slightly; whether the sound is better or worse is a matter of

subjective judgment. I suggest that you obtain return privileges if you buy them.

Edward M. Long

For literature, circle No. 122

# A bullet-proof argument for the new B&W 600 Series.

KEVLAR® IS USED IN BULLET-

PROOF VESTS AND HIGH-END

B&W LOUDSPEAKERS LIKE THE

LEGENDARY B&W MATRIX 801

AND CELEBRATED SILVER

SIGNATURE. ITS MAGIC LIES IN

ITS ABILITY TO ELIMINATE THE

EFFECTS OF RESONANCE AND

STANDING WAVES. ESPECIALLY

IN CRITICAL MID-RANGE FRE-

QUENCIES. SO ALL YOU HEAR

IS PURE, UNCOLORED MUSIC.

The use of our patented Kevlar® cones is reason enough to choose the new B&W 600 Series.

After all, Kevlar has always been the standard

in B&W's best and most expensive loudspeakers.

But that's just the start of our bulletproof argument. Because B&W's top-gun engineers loaded a Barrage of technical innovations into an entire family of affordable, high performance speakers the B&W 600 Series.

- Our metal dome tweeters—borrowed from the Matrix \$01s—provide nearperfect response to well beyond audibility.
- Beveled cabinet edges and solidly braced enclosures minimize box resonance and the effects of diffraction for truly transparent sound.
- Gold-plated speaker terminals allow for hiwiring to reduce component cross-talk.
- You can choose from a full line of speakers ranging from bookshelf to floor standing, center channel to surround sound, even an active subwoofer.
- Prices start at just \$400 a pair.

End of argument. Any questions? Fire away. Call 1-800-370-3740.



The new B&W 600 Series



Listen and You'll See

**B&W Loudspeakers of America**, 54 Concord Street, North Reading, MA 01864

tel 1-800-370-3740 fax 508-664-4109 Keylar is a registered trademark of Dupont

global jazz grooves (CD) for info: 312.880.5379 fax <staves@interaccess.com>

